EXPERIENCING URBAN AIR MOBILITY: HOW PASSENGERS EVALUATE A SIMULATED FLIGHT WITH AN AIR TAXI

A. Papenfuss¹ (https://orcid.org/0000-0002-0686-7006), M. Stolz¹, N. Riedesel¹ F. Dunkel¹(https://orcid.org/0009-0008-3281-4689), J. M. Ernst¹ (https://orcid.org/0000-0001-8238-3671), T. Laudien¹ (https://orcid.org/0009-0005-9178-115X), H. Lenz¹, A. Korkmaz¹ A. End² (https://orcid.org/0000-0002-9837-9762), and B. Schuchardt¹ (https://orcid.org/0000-0003-1251-3594)

¹DLR Institute of Flight Guidance

German Aerospace Center

Lilienthalplatz 7, 38108 Braunschweig, Germany

²DLR Institute of Aerospace Medicine

German Aerospace Center

Sportallee 54a, 22335 Hamburg

Contact: anne.papenfuss@dlr.de

Abstract

For the successful development and implementation of novel concepts and technology, the acceptance of potential users is crucial. Therefore, within the project HorizonUAM, we investigated passengers' acceptance of air taxis. One challenge is that not many people have real experiences with urban air mobility (UAM) at the moment and thus requirements formulated by potential users refer to rather abstract concepts. To allow participants to gain realistic impressions of UAM concepts, a Mixed Reality Air Taxi Simulator was set up. It allows participants to experience an inner-city business shuttle flight. A study with 30 participants assessed the information needs and the influence of another person on board on wellbeing in nominal situations (experiment 1) as well as one non-nominal situation (experiment 2). For the latter, participants experienced a re-routing of the flight due to an unavailability of landing sites at the vertidrome. During and after the flights, participants answered questionnaires and extensive interviews were conducted. The study produced first empirical data on relevant factors regarding interaction, information needs and comfort within an air taxi. The findings show that passengers want to be informed about intentions of the vehicle. The presence of a steward on board is not necessary but can increase wellbeing especially during non-nominal situations.

Keywords: urban air mobility, acceptance, Human-in-the-loop simulation, human factors

Nomenclature

HITL Human-in-the-Loop MR Mixed Reality

TAM Technology Acceptance Model UAM Urban Air Mobility

UTM Unmanned Aircraft Systems Traffic Management

Virtual Reality

VR

MOTIVATION 1

Urban Air Mobility as a concept raises the promise to have benefits for the society, for example by introducing new services for passenger transport or deliveries of goods [1]. In the context of drone deliveries, a resulting reduction in traffic and congestion in city-centers is seen as beneficial by the public [2]. However, the work and developments being conducted in this field also foster innovations among others - in the technological fields of electric flying and fully automating air traffic control [3]. In general, new entrants with different safety requirements will be integrated into air traffic management [4]. Besides technological advancements, societal acceptance is seen as a crucial enabler for UAM to become reality.

One approach to achieve public acceptance is to convince the public of the benefits of UAM through successful demonstrations. A second approach, which is followed in the research presented here, is to understand requirements of potential users of air taxis (i.e. the passengers), in order to shape the concepts at early design phases so that they actually meet the needs of future air taxi passengers. One challenge in urban air mobility is that many people neither have a clear understanding of the service, nor did they have access to the technology or were able to experience a flight in an air taxi. As a result, requirements would most likely be fuzzy and it would be unclear on which visions they are based.

For this reason, a Human-in-the-Loop (HITL) simulator representing an air taxi cabin was set up within the project HorizonUAM. The simulator allows people to experience the flight within an air taxi as realistically as possible. Besides aspects like cabin design, such an environment allows to represent variables of an UAM concept like flight maneuvers, approach and departure procedures, in-flight adaptations of the flight plan and the role of the passengers in these situations in a realistic manner. Based on this experience, users can give valuable feedback. By adapting this approach, valid requirements for flight guidance aspects of UAM can be derived.

The simulator was used in the reported research. The goal was to assess the impact of factors such as interaction and the presence of another person during a flight on perceived wellbeing. First, a theoretical background on concepts of air taxi operations from a passenger view point, on acceptance research and on human factors in this context is given. In the following chapter the research questions that guided the current study are presented, followed by a description of the study setup and the procedure. Next, the results are presented and finally discussed and a conclusion is given.

2 THEORETICAL BACKGROUND

2.1 Concepts for air taxi operations from a passenger view point

The following paragraph summarizes aspects of air taxi operations that are considered to be relevant for passengers, beside the actual cost of an air taxi flight. To gain the required high level of automation reliability, to gain experiences and also to gain trust by passengers, stepwise approaches to introduce air taxis as a service are foreseen [5]. For the scope of this paper, two possible configurations were selected that are part of NASA's vision on introducing unmanned traffic [6]. These configurations are the foreseen initial state (a) and a more mature state (b), referenced as UML 4 [5].

For the introduction and demonstration of operations in the initial state it is foreseen that a person from the crew is on board of the vehicle. Although there are different concepts for the role of this crew member, they have in common that they involve interaction with the passengers. During the later state b, it is expected that the entire aircraft crew is on the ground without a member of them on board of the vehicle. All available space should be usable to transport passengers in order to generate more income.

In all stages the vision includes an aircraft crew that is responsible for the operation, the safety of the flight and the wellbeing of passengers. The air crew consists of at least a pilot in command, who holds final authority and responsibility for the operation and safety of the flight.

Operational concepts consider a significant level of automation on board of the air taxi, an integrated air traffic control service within the system (UTM) [7] and some kind of remote-control center for the air taxis. In case no pilot is onboard, during the flight the vehicle is connected to that control center via a secured datalink and passengers on board could talk to personnel at this center at any time. In the later state b, air taxis are capable of performing most interactions with minimal human interaction. For nonnominal or contingency scenarios, the aircraft crew (being on ground) is responsible to manage the situation and especially keep the onboard passengers informed. As becomes visible in these stages, the presence of members of the crew on board of the air vehicle and keeping passengers informed are seen as important factors from the passenger view point.

2.2 Methods of Acceptance Research

In the research field of urban air mobility, public acceptance is seen as a crucial success factor [8]. The Technology Acceptance Model (TAM) [9, 10] is a model in the field of information systems that explains how users come to accept and use a technology. The model suggests that when users are presented with a new technology, a number of factors influence their decision about how and when they will use it. These factors include perceived usefulness, perceived ease of use, and other external factors such as social influence and facilitating conditions.

While perceived usefulness refers to the benefits that result from using a particular technology, perceived ease of use describes the subjective effort involved in using that technology.

The model was further advanced to capture the acceptance of drones and the following three factors are identified as relevant for the intention to use drones: perceived benefits, perceived risks and perceived control. The latter refers to the perceived

controllability of the use of a technology. Especially perceived control and perceived benefits of a technology depends on the operational concepts and features of the technology [11]. So, it should be possible to shape operational concepts and technologies in a manner that they are accepted by the end users.

Several research activities are conducted to assess current levels of acceptances, e.g. [12] [13]. Regarding the methods used to assess acceptance, surveys are conducted, either by telephone or online, e.g. [14] or - where possible - during events where air taxis can be experienced [15]. In other areas of aviation research, table top exercises [16] are conducted to develop concepts that meet the requirements of the stakeholders and users. Last but not least, studies with end-users featuring so-called human-in-the-loop simulations have tradition in the assessment of acceptance towards new technologies, for instance [17]. The aim of simulation studies is to allow participants to not only evaluate a concept in an abstract manner but to experience it and by this rather think about the situation in the world [18].

2.3 Human Factors for autonomous operations

As already discussed, the acceptance of new technologies is an essential factor in their successful implementation and therefore is regarded as an important human factor for autonomous operations like UAM. In a market study from 2021 conducted in Hamburg, Germany, 53% of the respondents considered themselves at that time unlikely to try out air taxis [13]. Acceptance is considered to be a multi-dimensional concept, and besides the factors of the TAM model, other human factors known from aviation research contribute to it. A market study named trust as one key factor that influences the acceptance of UAM [1]. Trust is also a relevant concept for professionals dealing with higher levels of automation [19].

Trust is a psychological construct associated with relinquishing control of a situation to another person or object under the assumption that the situation will be executed safely and well [20]. For UAM deployment to succeed, the public's trust needs to be gained, for instance by showcasing that travel using UAM aircraft will be safe and reliable [1]. In a systematic review, Hoff and Basir developed a model that differentiates situational trust, dispositional trust and learned trust as three types of trust in automation and identified influencing factors [21]. For instance, dispositional trust is influenced by culture, age, gender, and personal traits. Situational trust is affected by the setting, difficulty, task, and risk. Initial learned trust is based on pre-existing knowledge. Dynamic learned trust is dependent on system performance, reliability, validity, and errors [21].Trust can be developed over time, for instance through experiences and interaction and more familiarity with a new system [22].

Furthermore, support for autonomous systems is known to rely mainly on six factors: reliability,

predictability, trust in the engineering, technical capabilities, system failures, and risk [23]. People had a more negative view of automated cockpits and preferred a human pilot, even in cases where monetary discounts would be offered to fly in autopilot systems [24]. Given the option of flying in piloted aircraft of various cockpit configurations or flying in an automated aircraft (with no human pilot in the cockpit), survey respondents were least willing to fly on automated airplanes [22].

The definition of autonomous concepts also raises the question of how the role of passengers is defined, for instance if interaction from the passenger is required. Keeping the passenger in the loop of the operation might be considered, as the aviation concept of crew resource management (CRM) states that to enhance safety one should make use of all resources available [25]. Therefore, the passenger could be regarded as a resource to enhance safety of flight operation.

For this reason, interaction of the passenger with the air taxi and with a control center is one factor that should be considered. Beside the potential safety gain, experienced comfort and safety of the passenger itself is important to keep in mind when designing the interaction between users and autonomous vehicles. One aspect of comfort is the feeling of safety, which is related to the human factors concept of trust [26].

3 RESEARCH QUESTIONS

Overall, acceptance and trust are complex but important concepts in the context of comfort and safety. For example, the presence of a flight attendant on board may increase perceived control and trust, but it may also have cost implications for the airline. Developing familiarity and providing perceived control can help to increase trust and improve acceptance and wellbeing. However, the cost versus impact of measures to increase trust is an important trade-off that should also be considered when developing operational concepts. For this initial study with the air taxi simulator as part of the project HorizonUAM it was of interest to select factors which most likely influence acceptance and that are relevant for the introduction of air taxi services.

A group of four human factors experts selected research questions from a pool of relevant aspects related to social acceptance of air taxi operations. Here, the necessity of crew members on board for experienced wellbeing, information needs and the experience of maneuvers were selected to be investigated.

Furthermore, it was of interest to understand the influence of non-nominal situations on passenger's acceptance. In conventional aviation with the high need for safety, considerations of non-nominal situations are often conducted as they represent operational limits. Moreover, concepts and technology also need to incorporate non-nominal situations in order to allow sufficient performance under these conditions. For this reason, a rerouting situation of the air taxi was included as a non-nominal condition. A more general question was

related to the air taxi simulator itself and the experience participants make, whether this influences their attitudes regarding the subject of investigation.

The study was designed to provide empirical results for the following research questions:

- How do participants experience typical flight maneuvers of an air taxi, especially takeoff, landing, climbs and descents and turns?
- What is the influence of one person belonging to the aircrew being on board on the experience of the air taxi flight?
- How do participants experience the information regarding the flight status?
- How do participants experience the active interaction with the aircrew in a rerouting situation (non-nominal situation)?
- Does taking part in the simulation change the participant's attitude towards air taxis?

4 METHOD AND APPARATUS

4.1 Air Taxi Simulator

Air Taxi Cabin and Mixed Reality Simulation

4.1.1

For the presented study a mixed reality (MR) air taxi simulator was used. The simulation hardware comprises a real-size mockup of a four-seated air taxi and a Varjo XR-3 head-mounted display (HMD) [27] connected to a graphics PC. The Varjo XR-3 is a video-see-through HMD that features two cameras mounted to the front to capture a video stream of the surroundings. Blending this real-world imagery with computer-generated virtual content creates a mixed reality. Further technical specifications of the Varjo XR-3 are listed in Table 1 [27].

During the flight a user can interact with a user interface (depicted in Figure 1) shown on a panelmounted tablet computer. Ernst et al. [28] provide an exhaustive description of the entire simulator setup as well as a primer on mixed reality for further reading.

In case of the air taxi simulator a user can see the mockup representing a cabin interior but also see a computer-generated world through the windows of the mockup. The out-the-window view is rendered via a software implemented with Unreal Engine 4 [29]. The rendered city is partly auto-genetated from OpenStreetMap [30] data, partly in-house modeled. For example, the vertiports as well as nearby buildings are handmade in the 3D graphics software Blender [31]. The air taxi movements, as they can be experienced in mixed reality, come from a prerecorded flight with an EC135 helicopter inside X-Plane 11 [32]. The aircraft state data from the recording is sent via a RabbitMQ [33] message broker to the graphics PC to move the virtual air taxi accordingly.

 Table 1 Technical specifications of the Varjo XR-3

 helmet-mounted display

	Varjo XR-3				
	70 PPD in focus area (27°				
Angular Resolution	× 27°),				
	≈30 PPD in peripheral area				
Field of View	115° horizontal				
Display Type	uOLED (inner) & LCD				
	(outer)				
Display Refresh	90 Hz				
Rate					
See-Through	12 MP at 90 Hz				
Cameras					
Head Tracking	SteamVR 2.0				
Hand Tracking	Ultraleap Gemini				
Eye Tracking	200 Hz, sub-degree				
	accuracy				
Depth Sensing	LiDAR and RGB fusion				
Data Interfaces	2x DisplayPort, 2x USB 3.0				
Weight	980 g				



Figure 1 View on the participant within the air taxi simulator wearing the MR device, bottom: the view participants experience

Cockpit Interface and Information

The cockpit interface was designed to be displayed on a Microsoft surface tablet. The interface informs passengers and allows them to contact and to be contacted by the aircraft crew on ground. It was specifically designed for this study [34] and therefore only includes information that were identified as being relevant for the study (i.e. the airport shuttle use case and the research questions). The interface featured four pages that could be accessed by tabs located at the bottom of the display (Figure 2). These pages were an introduction / welcome page, a page with information regarding the actual flight and its status, a page with information about the departures at the airport (connections), and a page that enabled interaction with the control center.

Information about the actual flight included a map with the actual position of the air taxi fixed at the center of the map and a part of the planned route. Furthermore, planned arrival and remaining flight time, actual speed in kilometers per hour and flight height above ground in meter were displayed.



Figure 2 Cockpit interface with page summarizing flight status information

The tab leading to the page that enabled interaction with the control center was visualized by the golden bell on the right side of the tab menu. This page provided the name and a pictogram of the contact person. On this page, the participants could call the control center. In case the control center contacted the air taxi, a sound was raised and the page would pop out and participants could press a button to start the voice connection.

4.2 Scenario

Several assumptions were made to create a logical and realistic air taxi scenario that also allowed to answer the research questions. Where available, results from other studies and work conducted in the HorizonUAM project were incorporated. The air taxi took a route from an (future) inner city vertidrome to a vertiport located next to Hamburg Airport. The locations of these vertiports derived from other studies modelling passenger demand [35] and a position at the airport that allows integration of air taxi traffic with minimal disturbance of conventional traffic [36]. The route is visualized in Figure 3.

The route was planned to minimize ground risk, which was achieved by planning the route along the subway tracks. A flight height of 150 m above ground in cruise flight was assumed. The speed was set to 120 kilometers per hour. This led to a flight time of 10 minutes. Realistic departure and arrival routes and maneuvers were incorporated. The take-off maneuver combined a vertical segment with a climb segment, the landing maneuver was a linear descent steeper than 3 degree and a short vertical descent to land on the vertipad. The route was calculated with a drone flight management system representing a Volo2X drone by Volocopter. Prior to the study trials, the flight trajectory was flown manually with an EC 135 helicopter model and the flight was recorded. The playback of this recording was used to move the air taxi. Typical maneuvers like climb, turns and descents were incorporated in the flight. For instance, the flight included a maneuver where the air taxi climbed in cruise to 300 meters and descended back to 150 meters afterwards in order to manage a potential conflict with another air taxi, which was crossing the route. The other air taxi was visible in the simulation.

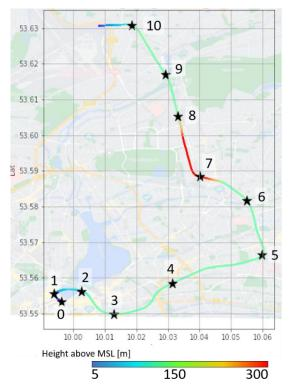


Figure 3 Route of the air taxi chosen for the study

For all conducted simulation flights (cf. Table 2, chapter 4.3), the same route of the air taxi was chosen. In the last scenario, which presented the non-nominal situation, the re-routing was initiated through a call from the control center to the air cabin which was timed around event five (cf. Table 3). In this call the participants were informed that the planned arrival vertidrome was closed due to technical issues with another air taxi. They were told that the air taxi would land at another vertistop next to the subway and that the participants could take a train from there, arriving at the airport three minutes later than planned. Participants had to confirm that they understood this message. Later, timed between event seven and eight, the passengers were informed that the original landing spot was available again and that the air taxi would proceed as planned.

4.3 Procedure

At the beginning, each participant received a briefing about urban air mobility, the motivation for this study and about the procedure of the day. Following this, they answered a first questionnaire regarding their attitude towards air taxis. Then, they got information about the simulator, the MR-equipment, the procedure of eye tracking calibration, the cockpit interface and the assessment of wellbeing during the flight. They also had a hands-on test of the MR-equipment to familiarize with the simulator whilst not flying.

Then, a vignette was given to the participants. They were told that they were on a business trip from Hamburg downtown to the airport in order to catch a flight for an important business trip to stress the importance of being punctual. Because time is scarce, their company booked an air taxi for them to be at the airport in time. Participants were told that they had already passed check-in and security and their luggage was stored for.

After this introduction, the air taxi simulation flights started. The participants experienced the simulation a total of four times under varying conditions (cf. Table 2) During each flight, they had to fill out the wellbeing assessment and afterwards a questionnaire and a short interview.

The first flight was used as training. For the following two flights all participants experienced one accompanied flight with a flight attendant and one unaccompanied one (Experiment 1). The order of the assignments was balanced.

Each block (simulation, questionnaire and interview) lasted about 20 minutes. After the third block, they answered two further questionnaires, one regarding attitudes towards air taxis and one regarding aspects of the cabin design.

For the fourth scenario, each participant experienced the re-routing, either with or without flight attendant on board (Experiment 2). There was a final interview and a demographic questionnaire. The whole procedure lasted between 2.5 and 3.5 hours, depending on the breaks the participants needed to mitigate slight effects of simulation sickness.

The study was approved by the ethics commission of the German Aerospace Center.

Expe rime nt	Flight	Condition	Description
	1	Training	Without a flight attendant on board
1	2	Accomp. condition*	Flight attendant on board
	3	Unaccom- panied condition*	Flight attendant not on board
2	4	Non-nominal condition	Re-routing with flight attendant on board or not

*The assignment whether the flight was accompanied in flight two or in flight three was balanced.

4.4 Independent Variables

Factor: Maneuvers

The simulation included 10 events representing different maneuvers of the air taxi plus one baseline measurement (event 0) (Table 3) . The header includes the ten events and rows indicate the event type. Events were not designed systematically but taken from the route described above. Therefore, events do not represent levels of a factor; but to better understand the specifics of the events, the actions of the air taxi are detailed. Event 1 was triggered during the take-off of the air taxi, so it included turns and a climb phase. In a similar manner, event 10 represents the landing including a turn and a descent. Cells are marked when they correspond to a specific event type (e.g. event 4 included a turn).

Event	0	1	2	3	4	5	6	7	8	9	1 0
Baselin e	х										
Turn		Х	х	Х	Х	х	Х				Х
Climb		Х						Х			
Descent									Х		Х
Passing Water										Х	
Other Air Taxi								х			
Rerouti ng						х	х	х			

Factor: "Flight Attendant on Board"

The flight attendant's role was taken over by two members of the experimental crew. The majority of runs was conducted by one crew member, for practical reasons (unavailability of that person) the second crew member replaced her in two cases. To control for unconscious biases regarding age and gender, two women aged between 25 and 30 played that role.

Originally, the role of the flight attendant was defined as being responsible for the safety and wellbeing during the flight. The main focus was to have the social presence of another person on board. The flight attendant should not provide any additional information or services to the passenger proactively. In case participants sought contact, the flight attendant could answer and also engage in small talk. A photo of that situation is provided by Figure 4.

However, it turned out during pre-tests of the study that this approach was not feasible and the role was changed into being a competent person with responsibility for the simulated flight. First, it became apparent that the MR-device limits the field of view of the participants and by this their possibility to sense the flight attendant in the peripheral view. So, it was decided that the flight attendant provides more cues for its presence to overcome this limitation, by moving the chair into the field of view and by giving the flight attendant the role of accompanying the participant to and from the air taxi cabin. Furthermore, the crew member and its role were explicitly mentioned within instructions. The flight attendant also helped with adjusting the MR-device and always wished a good journey and gave the final go to start the flight. This interaction took place in all conditions, even if the attendant was not on board during the flight.

When being on board (called "accompanied condition", cf. Table 2), the attendant was equipped with a tablet computer that displayed a primary flight display (PFD) and allowed to start and stop the simulation. The PFD turned out to be necessary, as the flight attendant needed some situational information about the flight progress, as the whole MR-view was only available to the participant.



Figure 4 view inside the air taxi cabin with aircrew on board (right) and participant wearing the MR-equipment. Photo made by DLR.

During the re-routing scenario, the flight attendant would react upon the notification in the cockpit and guide the participants through the situation. In the unaccompanied condition, the crew member would provide the information and the interaction via a voice-over-IP voice connection between a separate computer and the air taxi cabin.

4.5.14.5 Dependent Variables

Attitude towards air taxis (Questionnaires)

Attitude towards air taxis was assessed with a questionnaire that was delivered before and after experiencing the nominal flights (flights one to three). Furthermore, the general attitude was assessed with a structured interview after experiment 2. Notes were taken by the study crew during the interviews. Content analysis was conducted based on these

4.5.2 notes and categorized. Categories were developed during the coding process based on the content provided by participants. Categorization was conducted by three study crew members to ensure objectivity.

Rating of individual wellbeing during flight

During the simulated flight participants were asked to rate their wellbeing at that specific moment (compare events described in chapter 4.4.1). The scale was presented on the interface in front of the participants. Participants were briefed that these questions were part of the experimental procedure and not part of the foreseen interaction concept. The idea and procedure of the instantaneous self-assessment (ISA) scale [37] for workload was chosen as basis and adapted to the concept of wellbeing.

To allow a quick and intuitive answer, icons were used that represent grades of wellbeing (cf. Figure 5). The left-most red icon was anchored in the instructions as "I feel nervous, worried, uneasy". The right, green, smiling icon was anchored as "I feel comfortable, safe, relaxed". The descriptors were selected from the stress-dimension of the SACL questionnaire [38, 39]. Answers were coded as numerical values ranging from one (red, uncomfortable) to five (green, comfortable). In both experiments all ratings of the events were related to the air taxis' maneuvers.



Figure 5 Icons used to rate perceived wellbeing during the simulated flight

Rating of individual wellbeing after the flight

Additionally, participants answered a questionnaire after each simulation run, asking for aspects of comfort, namely sound and wellbeing (cf. Table 4). The items were rated on a 5-point-Likert scale, with 1 representing "does not apply at all" and five "applies completely".

Information needs

Information needs were also assessed after each simulated flight with seven items representing aspects of information and interface quality (cf. Table 5). Items were rated on a 5-point Likert-scale, with 1 representing "does not apply at all" and five "applies completely".

Table 4 Items to assess sound (s) and wellbeing (w)
 after flight

Α	ltem	Label	Poling
s	The sound in the cabin bothered	Sound- Bothered	-
	me.	Bothered	
	The sound in the	Sound-	-
	cabin was too loud.	TooLoud	
	The nature of the	Sound-	+
	sound in the cabin was pleasant.	Pleasant	
w	The events	EventUnpre-	+
	seemed unpredictable.	dictable	
	I felt good.	FeltGood	+
	l felt nervous.	FeltNervous	-
	I felt safe.	FeltSafe	+
	I felt alert.	FeltAlert	-
	I felt worried.	FeltWorried	-
	I felt relaxed.	FeltRelaxed	+
	I felt	FeltUncomfor-	-
	uncomfortable.	table	

 Table 5 Items to assess information needs (i)

Α	ltem	Label	Poling
i	It was easy to find the information I needed.	FindEasy	+
	I often received too much information during the flight.	InfTooMuch	-
	The information I received during the flight was generally accurate and clear.	InfAccurate	+
	I was satisfied with the given information.	InfSatisfied	+
	I would have liked more information.	InfMoreNeeed	-
	Sometimes I felt insufficiently informed.	InfNotSufficient	-
	I felt adequately informed throughout the flight.	Adequately- Informed	+

4.6 Description of the sample

30 persons (14 women) took part in the study. The goal was to get results from the general public. Demographic data (cf. Table 6) shows that the sample was quite heterogeneous with regards to age (M = 41 years, SD = 18), with younger people being slightly overrepresented. Additionally, to the demographic data also participants' attitudes and experiences with aviation and technology (cf. 4.6.1), experienced fear of flying (cf. 4.6.2), and preferences for mode of transportation (cf. 4.6.2) were assessed. Participants were recruited via a platform for small 4.6.1 ads and to also engage the elderly population by

personal contact. Participants received a compensation of ten euros per hour.

Personal attitudes and experiences with aviation and technology

Attitude towards aviation, towards technology in general and towards traveling were assessed on a 10-point Likert-scale, with 1 representing low interest and 10 high interest. As participation was on a voluntary base, a selection bias is expected.

Participants had a rather positive attitude towards aviation with ten participants having the most positive attitude (cf. Table 7). Furthermore, they were rather interested in traveling and their interest in technology was rather high. On average the sample was neither very experienced nor inexperienced as aircraft passengers. With 13 participants rating their experience above eight on a 10-point Likert-Scale the sample is rather heterogeneous.
 Table 6 Sociodemographic profile off the sample

	Total	Women	Men
Age			
<20	2	0	2
20-29	8	3	5
30-39	6	4	2
40-49	5	1	4
50-59	3	2 3	1
60-69	4		1
70-79	1	1	0
>79	1	0	1
Total	30	14	16
Education			
None	1	1	0
secondary school	2	1	1
A-Levels	6	2	4
Vocational training	5	1	4
university degree	15	8	7
PhD	1	1	0
Occupation			
occupationally disabled	1	0	1
Houseman / Housewife	1	1	0
Retired	3	2	1
employed part-time	5	3	2 5 2 3
employed full time	8	3	5
self-employed	3	1	2
in education	3	0	3
others	6	4	2
Monthly Income			
no indication	5	1	4
< 500 €	1	0	1
500 - 1000 €	3	1	2
1001 - 1499 €	1	0	2 1 3 3
1500 - 2000 €	4	1	3
2001 - 3000 €	9	6	3
3001 - 4000 €	0	0	0
4001 - 5000 €	2	1	1
> 5000 €	5	4	1

Table 7 Attitudes of the sample

Attitude towards	М	SD	med	min	max
Aviation	7.73	2.29	8	3	10
Technology	7.73	2.28	8	2	10
Travel	9.17	1.53	10	4	10
Experience as aircraft passenger	5.9	3.02	5.5	1	10

Experiencing fear of flying

Furthermore, to assess fear of flying, the flight anxiety situations questionnaires and the flight anxiety modality questionnaire were used where 20 items assess aspects of that fear on a 5-point Likert-scale ranging from 0 to 4 [40]. Results show that fear of flying was rather low in the sample. Here, a selection bias is likely as people with strong fear of flying won't take part in the study and were informed in the recruitment text that the study involves flying. The average rating was 0.38 (SD = 0.44). The items with the highest rating were "aircraft shakes because of wind" (M = 0.97, SD = 1.13) and "strong vibrations of aircraft due to turbulences" (M = 1.4, SD = 1.16).

Personal preferences for mode of transportation:

Participants mainly use cars and bicycles, both for their private and professional traveling, followed by public transportation modes (see Figure 6). Taxis are used in average never or seldom. 28 of the participants held a license to drive a car, and two of 4.6.3 the participants held a license to fly an aircraft on a non-commercial basis. Only a small amount of the sample is used to taking an aircraft for business

travel. Furthermore, personal preferences for transportation modes were assessed. 9 participants preferred cars, 10 participants bicycles and 11 other modes of transportation. Most participants came from the city of Brunswick where many people use bicycles in their daily life.

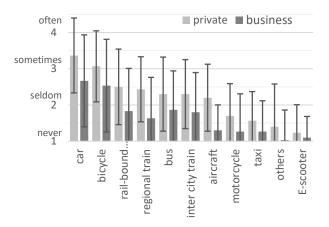


Figure 6 Preferences for modes of transportation

5 RESULTS

In this chapter, results are reported. For each research question, data from questionnaires and ratings are summarized and are supported by data gathered in interviews.

5.1 How do participants experience typical flight maneuvers of an air taxi?

Experienced wellbeing was assessed within each flight. Due to technical reasons, some ratings were missing. Over all conditions, 1309 ratings from 30 participants were derived. For the nominal flights, a histogram of ratings per event is visualized in Figure 6, labels refer to the subjective wellbeing as described in chapter 4.5.2, with one referring to feeling uncomfortable and unsafe and five to feeling completely comfortable and safe. As the histogram shows, most often (in 87 % to 61% of all cases) participants of the study rated their subjective wellbeing as category five.

Descriptively, events 7, 5 and 10 had the lowest share of the maximum rating (61% for event 7, 70% for event 5 and 72% for event 10). These events referred to the climbing because of another air taxi, a sharp turn and the descent during the landing.

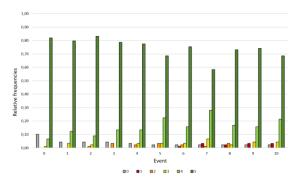


Figure 7 Histogram of ratings per event

Subjective data derived from the interviews mirror these findings as 19 participants stated that maneuvers caused discomfort, with 16 participants naming turns of the air taxi. Four participants stated, that maneuvers were unpredictable to them and that this caused discomfort, for instance the climb phase of the air taxi during the flight. Participants mentioned that explanations given by the vehicle might mitigate that feeling.

In the final interviews, ten participants mentioned that they would change the general flight route. More in detail, four participants wanted more diversity in flight routes (which might be explained by the nature of the study), a more direct flight route and no diversions (n = 2), as well as the avoidance of city area by flying over water or more across free land (n = 1) and a flight route that minimizes noise disturbance (n = 1).

5.2 What is the influence of one person belonging to the Air Crew being on board on the experience of the air taxi flight?

First, ratings of the subjective wellbeing during the flight were analyzed. A repeated measurement ANOVA with within treatment factors scenario and event was conducted. To substitute missing values for the statistical analysis, mean values were used, differentiated for the baseline rating (M = 4.92, SD =0.29) and all other events (M = 4.67, SD = 0.77). Analysis revealed significant effects both for condition (F(2, 58) = 6.24, p = .004) and event (F(1.94, 56.15) = 4.73, p = .013). The interaction of condition and event was not significant. Bonferroniadjusted post-hoc tests show that the accompanied condition with flight attendant on board did significantly (p = .015) differ from the training and subjective wellbeing was rated best in this condition $(M_{\text{Diff}} = 0.218, 95\%$ -CI[0.035, 0.4]).

With regards to the wellbeing experienced after each flight, mean values for each item are summarized in Table 8. A two-sided paired t-Test between conditions accompanied and unaccompanied flight were conducted for each item, none of the tests showed a significant difference between the two conditions.

The items relating to experienced wellbeing were on average all rated above four indicating a high level of subjective wellbeing, with the exception of the feeling of being alert. Descriptively, here feeling of alertness was less in the accompanied condition, even though

the difference is not statistically significant.

	Table 8	Overview of	of wellbeing	ratings after	the flight
--	---------	-------------	--------------	---------------	------------

Item	Trai	ning	Accompanied		Unaccompanied		Re-Re accompanied		outing unaccompanied	
			м		м		accomp	anieu	unaccom	panieu
			(n =		(n =		М		м	
	М	SD	30)	SD	30)	SD	(<i>n</i> = 15)	SD	(<i>n</i> = 15)	SD
SoundBothered	1.41	0.98	1.50	0.86	1.73	1.14	1.93	1.28	1.53	1.06
SoundTooLoud	1.17	0.38	1.43	0.63	1.60	0.93	1.67	0.90	1.33	0.49
SoundPleasant*	2.52	1.45	2.33	1.37	2.60	1.40	2.40	1.35	1.93	1.10
EventUnpredictable*	3.76	1.43	4.27	1.17	4.20	1.21	3.87	1.06	3.67	1.54
FeltGood	4.03	1.24	4.40	1.07	4.40	1.04	4.47	0.83	4.07	1.03
FeltNervous*	4.10	1.11	4.60	0.97	4.60	0.89	4.60	0.63	4.13	1.25
FeltSafe	4.41	0.95	4.57	0.97	4.43	0.97	4.73	0.59	4.47	0.92
FeltAlert*	2.21	1.15	3.10	1.56	2.87	1.22	3.27	1.33	3.07	1.28
FeltWorried*	4.24	1.12	4.60	1.00	4.47	1.01	4.47	0.74	4.13	1.13
FeltRelaxed	3.97	1.30	4.30	1.09	4.33	0.88	3.80	1.15	3.53	1.36
FeltUncomfortable*	4.17	1.07	4.43	0.97	4.57	0.82	4.53	0.74	4.33	1.11
FindEasy	3.97	1.24	4.40	1.04	4.10	1.16	4.87	0.35	3.93	1.44
InfTooMuch*	3.69	1.54	4.20	1.21	4.10	1.18	4.53	0.92	3.73	1.75
InfAccurate	3.48	1.48	3.77	1.41	3.57	1.61	4.20	1.26	3.53	1.81
InfSatisfied	3.86	1.13	4.30	1.02	3.97	1.22	4.67	0.82	3.93	1.33
InfMoreNeeed*	4.41	0.91	4.23	1.30	4.57	0.77	4.80	0.56	4.20	1.21
InfNotSufficient*	4.83	0.76	4.97	0.18	5.00	0.00	4.67	1.05	5.00	0.00
AdequatelyInformed	4.17	1.26	4.50	1.01	4.43	1.04	4.80	0.56	4.13	1.25

Within the interviews, 16 of 30 participants stated that a flight attendant would not be necessary for them, for four participants (13%) a flight attendant would be required. Eight participants saw the flight attendant required for the introduction phase of air taxis, one for special situations.

Nevertheless, nine participants (30%) stated that a flight attendant conveys safety. Within the sample, 20 participants (66%) stated they could imagine flying without a pilot on board, seven could not imagine this situation, three were indifferent. A prerequisite for this would be safety and security of the operations (n = 6), general trust (n = 2), no negative experiences (n = 2), personnel on board (n = 2) and aspects of the operation of air taxi like information, a control center and possibilities of intervention (n = 1 each).

5.3 How do participants experience the information regarding the flight status?

After each flight, participants also rated the information they received during the flight (cf. Table 8). On a descriptive level, all items were rated above four with the exception of the information during flight being accurate ($M_{acc} = 3.77$, SD = 1.41, $M_{unacc} = 3.57$, SD = 1.61). Regarding the satisfaction with information received, in the unaccompanied condition rating was below four ($M_{acc} = 4.30$, SD = 1.02, $M_{unacc} = 3.97$, SD = 1.22). A two-sided paired t-Test was conducted to assess the influence of the flight attendant on board on feeling adequately informed. None of the items was rated differently (on a significant level) between the two conditions.

Participants were asked to judge their focus of attention on the display during the flight (Figure 8), where nine participants mentioned time and eight flight altitude, followed by travel speed and the map. In questionnaires after the study, participants rated different information regarding their importance that this information is available in the air taxi (Figure 9). The top three most important information were travel time, changes of the flight route and the flight route itself. Within interviews, participants stated that they want to be informed about expected and future maneuvers of the air taxi. Participants mentioned that the air taxi's climb during the cruise flight was unexpected. This experience explains some information needs that participants stated, like explanations of the vehicle for maneuvers (n = 4) and additional information, like announcing other crossing traffic.

During the interviews, participants could state change requests, and information to the passenger was the main point here. 13 mentioned information about flight route, with a special focus on how the map and the presented route in the display could be changed. For instance, having the whole route with origin and destination visible and to use the map to highlight other traffic. Furthermore, in the re-routing scenario information need was high and information should be as specific as possible. Two participants mentioned announcements and explanations of flight maneuvers. As additional information categories, eleven participants (36%) mentioned sightseeing information as part of entertainment within the air cabin and seven (23%) information about safety and safety instructions.

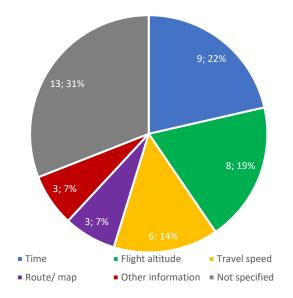


Figure 8 Reported focus of attention during flight

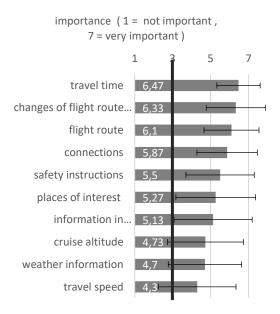


Figure 9 Rating of importance of information during flight

5.4 How do participants experience the active interaction with the aircrew in a rerouting situation?

In the second experiment, participants experienced a re-routing of the air taxi. Here, factor flight attendant on board was a between subject factor. Averages of the subjective wellbeing ratings during the flight are depicted in Figure 9. As explained in chapter 4.2, the re-routing was a verbal instruction and took place in the interaction with the participants whilst the actual flight route was similar. From a timing point of view, re-routing took place between events five and seven. As a manipulation check, during the interviews 13 participants stated that the re-routing caused discomfort for them. For four it was the nature of the alert, for nine the change to public transport caused discomfort. As one reason, the necessity to reorient was mentioned. One literal quote was "you actually get into [an air taxi] to avoid all obstacles and then there is one after all..."

As can be seen in Figure 10 the events during the rerouting were also rated less positive in both conditions, especially in event five. With the announcement of the re-routing the ratings dropped. A repeated measurement ANOVA with betweensubject factor condition and within subject factor events showed a significant effect that event five is rated worse than the baseline (F(2.46, 66.47) = 6.97, p = .001). Furthermore, there is a tendency that events are rated better when the flight attendant was on board (F(1, 27) = 3.16, p = .086).

Nevertheless, the post-hoc items on perceived wellbeing (cf. Table 8) did not statistically differ between the two conditions, so there is no clear effect of the flight attendant on perceived wellbeing rated after the flight.

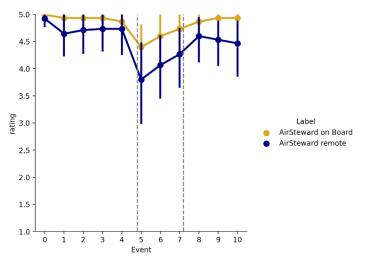
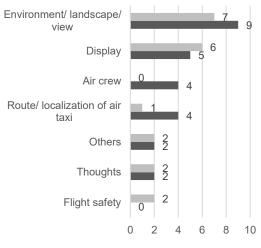


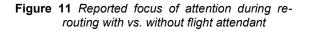
Figure 10 Subjective wellbeing in re-routing scenario

After each scenario participants could give open feedback. After the re-routing scenarios, three participants mentioned the flight attendant and that they felt comfortable with this person during the rerouting.

Within the interviews, participants were asked where their focus of attention was on. Answers were categorized and are visualized in Figure 11. On a descriptive basis in both conditions most participants had their attention on the outside view, followed by the display. If the flight attendant was on board the participants' attention was also on her. The category flight safety was only mentioned by two participants in the unaccompanied condition (without air crew).



without air crew (n = 15) with air crew (n = 15)



5.5 Does taking part in the simulation changes the participants attitude towards air taxis?

Participants were asked where their focus of attention was during the simulations. Accordingly, a content analysis and categorization of the answers were conducted. Participants could mention several categories. As Figure 11 visualizes, most participants mentioned the environment and view outside the cabin. Over the course of the experiment (from flight one to four) attention was shifted more towards other elements of the flight, like the simulation itself or towards the own thoughts. In case the flight was accompanied, also the air crew member received attention. A similar finding from the interviews shows that participants reported a change in perception (n = 6), such as changed sense of time, new sounds, changing routes, and later encounter with the other air taxi. When asked about their experience, some participants described it as routine (n = 5), boring (n = 4) or increasingly better (n = 9).

Furthermore, it was assessed if the attitude of participants towards air taxis and urban air mobility changed during the course of experiencing the experiment. Therefore, answers of questionnaires before and after the study were compared. Participants rate their own attitude in the majority of cases (n = 21) to be more positive, only one participant rated that they see air taxis much more negative, for 7 participants their attitude stayed similar.

In the comparison before and after the study, interviews showed a similar expression of more positive ratings. It was possible to extract which parts of the air taxi concept were rated more positively. In this regard, participants named a greater variety of use cases for air taxis, more experiences and a more relaxed feeling after the scenarios. However, some participants were more skeptical regarding the overall concept of air taxis, but not with regards to their personal experience. It was also noted that the

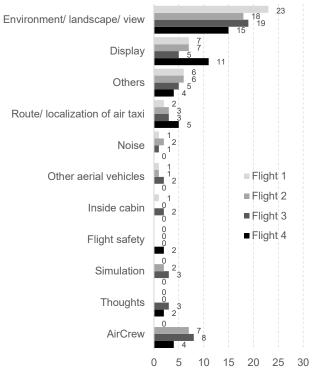


Figure 12 Reported focus of attention during flights one to four (n = 30)

concept of air taxis was not as well knows as drones.

One participant had a worse impression of air taxis after the study, having experienced the flight as very frightening and uncomfortable. It is possible that the cabin design and the specific configuration of the simulator played a role in this. This participant experienced discomfort while flying, with its attention always focused on the city, and sometimes even closing their eyes. Despite being open to the technology, this participant did not have a pronounced fear of flying. They reported that the flight altitude was too close to high-rise buildings, and that they were concerned that the pilot could not fly properly. The curves were particularly difficult for this participant. A possible solution could be to have more flights over fields and villages, where narrowing the field of view could be helpful.

When asked about their experience, some participants reported discomfort or problems due to the MR headset and simulation (n = 2). When asked about discomfort, some participants mentioned the MR headset (n = 4), stating that head movements were uncomfortable, the view was distorted when looking out of the window, and the image was jerky in curves. Some participants also reported discomfort due to the sounds (n = 3).

When asked about changes they would like to see, many participants mentioned the simulation (n = 10), including suggestions for more noticeable movement (n = 1), a more detailed simulation (n = 7), more air traffic (n = 1), varying the position of the air taxis in the simulation (n = 1) and better call quality for the service call (n = 1). Some participants also mentioned changes they would like to see in the scenario (n = 3), including less frequent use of the wellbeing scale (n = 1), a bad weather scenario with re-planning (n = 1), and a shorter flight duration (n = 1).

6 DISCUSSION AND OUTLOOK

This paper reports results from a human-in-the-loop study using a simulator of an air taxi cabin. 30 participants experienced the use-case airport shuttle as passengers in a future air taxi. The study investigated several factors that are supposed to influence acceptance regarding being an air taxi passenger. More precisely, information needs, the influence of maneuvers and the influence of a crew member on board in nominal and non-nominal flight situations were assessed. First, the results are discussed with regards to the research questions of the study. Second, the paper concludes with relating these findings to the over-arching factors trust and perceived controllability of the TAM model.

6.1 Discussion of research questions

First, it was assessed how participants experienced typical flight maneuvers of an air taxi. Results from the subjectively experienced wellbeing during the flight and results from the interview show that in most events most participants gave the best rating. The relative comparison shows that turns, the climb phase during the flight and the landing were rated less positive, even so the average experience was still on a medium – thus acceptable - level. Overall, it can be concluded that the average experience was very good with sharp turns and unexpected movements causing some discomfort. Here, more information on the planned route might mitigate some discomfort.

Nevertheless, the methodology and the simulation set-up chosen for this study was not ideal to measure the impact of maneuvers on felt well-being with high accuracy. Being a fixed-base system, the simulator can only produce visual motion cues, no vestibular cues, which leads to an incomplete experience. Furthermore, the contradicting sensory information may lead to sickness symptoms, which might be even aggravated by the MR setup (``cybersickness", ``VR sickness"). Thus, no occurrence of sickness symptoms does not guarantee that this might not be an issue in reality. And vice versa, sickness symptoms in the simulator does not necessarily mean that the user will have problems in actual flight.

Furthermore, participants might have felt social desirability during the study and gave high ratings. Furthermore, in the study the reason for the measurement – that they refer to the maneuvers – was masked to the participants to prevent that they pay extra attention to the maneuvers. In future studies, participants could explicitly be instructed to rate maneuvers. Ideally, this would be done in a simulator providing motion queues and eliminating any influence of cyber- or motion sickness.

<u>Second</u>, the study aimed to investigate the importance of a member of the air crew being on board. The focus here was on the social presence of another person. Overall, results indicate that the

presence of a flight attendant did not have a significant effect on aspects of perceived wellbeing. With the experience during the flight, the accompanied flight was only rated better compared to the first training flight. Qualitative results from the interview provide some explanations. It became clear, that only the presence of another person within the air taxi cabin did not influence the experienced wellbeing. Especially, the role of that person was unclear for some participants, some described the situation even as unpleasant and compared it with being in an elevator with another person. The chosen mixed-reality set-up might also have had an influence on the possibility to perceive the presence of another person.

<u>Third, information needs</u> from the participants were assessed. The information chosen for the initial version of the passenger interface were regarded as sufficient. It also became clear, that participants were mostly interested in information regarding their punctuality but also in the route of the air taxi and to be informed about the reasons for unexpected maneuvers, like a climb or a turn. These findings can be interpreted, that participants – on average – wanted to be somehow kept in the loop of the flight. Most participants prefer to use cars or bicycles as mode of transportation. Here, they are in control of their ride and are in an active role.

Fourth, a non-nominal situation (a re-routing) and the influence of a crew member on board on perceived wellbeing was assessed. In both conditions, the rerouting was experienced as more annoying and uncomfortable, highlighting that the simulation set-up was able to evoke emotional reactions of the participants. Furthermore, there was a significant effect of the flight attendant on ratings given by the participants during the re-routing situation. More precisely, ratings were better, when the flight attendant was present, even though the rating after the flights did not differ significantly. It is not possible to differentiate, whether participants felt less discomfort with the other person on board or if the presence of the flight crew prevented them from giving more negative ratings (social desirability). Regardless of the underlying reasons for the more positive reasons with a member of the flight crew being present, this presence might be a mean to mitigate emotions experienced in case of changes to the planned flight route.

In future studies, more scenarios with non-nominal situations should be considered. This was also remarked by the participants. To further enhance the experience of realistic emotions, in future studies participants could be involved even more into the situation. For instance, participants could book the flight on their own or different use-cases could be simulated. Overall, participants reported that they felt more familiar after experiencing the same flight four times, so different flight routes should be considered for future studies.

Lastly, it was of interest to understand if taking part in the study changes the participants attitude towards air taxis. The majority of participants rated their attitude as more positive after taking part in the study. They also reported that they familiarized with the set-up and that over the course of the study their focus of attention changed and that they felt to have routine with flying an air taxi. After the study participants rated more use-cases for air taxis as realistic and that they are more familiar with the concept of air taxis. It can be concluded, that simulations can help future users of air taxis to build up an opinion about air taxis and to be less undecided about that use-case.

6.2 Conclusion

The results of the study indicate that participants want to be somewhat in the loop of the flight. When the air taxi cannot proceed as planned, interaction with a person on board of the air taxi can mitigate some of the stress and negative emotions passengers experience in these situations. These results can be related to the aspect of perceived controllability of an air taxi flight. Therefore, future research should focus on the interaction concept between passengers and the automated vehicle and/or the crew. For a majority of the participants, taking part in the simulation study lead to a more positive attitude, especially perceived usefulness of air-taxis was affected. Future research should differentiate between a general perceived usefulness and whether participants also perceive themselves as potential users, e.g. of airport shuttle flights.

The study and results reported here focused on factors relevant for well-being and interaction during the flight of an air taxis. As mentioned before, both concepts of trust and acceptance are complex. multidimensional and influenced by many variables and they are not static. Therefore, the results gained in this study contribute only to a section of these concepts. Mixed-method approaches should be followed to derive urban air mobility concepts that are accepted by the society. Furthermore, future studies aiming at high levels of realism should also control other aspects of trust and comfort. For instance, aspects of cabin design and information about the operational concepts and their trustworthiness as part of initial learned trust will influence acceptance and therefore need be to carefully designed [26].

The results also show that mixed-reality simulations are a fruitful tool to investigate aspects of acceptance to further shape interaction concepts between passengers of air taxis and highly automated transport systems. For future studies it is worth to further mature the simulator itself but also the operational concepts, especially the interaction concepts. Furthermore, the simulation-set-up could be used to test different concepts of passenger involvement in fully automated vehicles and effect on trust and perceived levels of controllability.

With regard to human factors research in aviation, passengers and their role are not as well studied as pilots or air traffic controllers. Here it is of interest to what extent concepts like situation awareness are relevant in this context. Furthermore, the role of a passenger in an air taxi should be further defined and simulation studies can be used to clarify these concepts. For instance, some participants thought the flight already as autonomous, so it is of interest to understand where and how differences for the passenger can occur if the vehicle is controlled remotely or controls itself.

COMPETING INTEREST

B.I. Schuchardt and A. End are also guest editor for the CEAS Aeronautical Journal for the special issue on the HorizonUAM project but have not been involved in the review of this manuscript. The other authors have no competing interests to declare that are relevant to the content of this article.

REFERENCES

- Booz Allen Hamilton, Urban Air Mobility (UAM) Market Study - Final Report.
 2018, National Aeronautics and Space Administration (NASA). p. 160.
- 2. Silva, A.T., et al., Attitudes towards Urban Air Mobility for E-Commerce Deliveries: An Exploratory Survey Comparing European Regions. Aerospace, 2023. **10**(6): p. 536.
- Pons-Prats, J., T. Živojinović, and J. Kuljanin, On the understanding of the current status of urban air mobility development and its future prospects: Commuting in a flying vehicle as a new paradigm. Transportation Research Part E: Logistics and Transportation Review, 2022. 166: p. 102868.
- 4. Cain, S., et al. *Standards for UAS -Acceptable Means of Compliance for Low Risk SORA Operations*. in *AIAA Scitech 2021 Forum*. 2020. All-virtual event.
- 5. Deloitte Consulting LLP, UAM Vision Concept of Operations (ConOps) UAM Maturity Level (UML) 4. 2021, NASA.
- 6. Goodrich, K.H. and C.R. Theodore, Description of the NASA Urban Air Mobility Maturity Level (UML) Scale, in AIAA Aviation Forum 2020. 2020, AIAA: virtual.
- 7. ICAO, Unmanned Aircraft Systems Traffic Management (UTM) - A Common Framework with Core Principles for Global Harmonization. Edition 4. 2023, ICAO.
- Straubinger, A., et al., An overview of current research and developments in urban air mobility – Setting the scene for UAM introduction. Journal of Air Transport Management, 2020. 87: p. 101852.
- 9. Davis, F.D., *Perceived Usefulness, Perceived Ease of Use, and User*

Acceptance of Information Technology. MIS Quarterly, 1989. **13**(3): p. 319-340.

- 10. Taherdoost, H., *A review of technology acceptance and adoption models and theories.* Procedia Manufacturing, 2018. **22**(2018): p. 960-967.
- 11. Chamata, J. and J. Winterton, *A Conceptual Framekwork for the Acceptance of Drones.* The International Technology Management Review, 2018. **7**(1): p. 34 - 46.
- 12. Stegmüller, S. and F. Braun, Akzeptanzstudie FlyingCab: Experimentelle Akzeptanzerhebung im Kontext Urban Air Mobility. 2020, Fraunhofer Institut für Arbeitswissenschaft und Organisation (IAO): Stuttgart.
- 13. McKinsey & Company, Study on the societal acceptance of Urban Air Mobility in Europe. 2021, EASA: Cologne.
- 14. Eißfeldt, H., et al., *The acceptance of civil drones in Germany.* CEAS Aeronautical Journal, 2020. **11**(3): p. 665-676.
- Planing, P. and Y. Pinar, Acceptance of air taxis - A field study during the first flight of an air taxi in a European city.
 2019, Hochschule für Technik Stuttgart: Stuttgart.
- 16. Smith, J.F., et al., *Tabletop and Full-Scale Emergency Exercises for General Aviation, Non-Hub, and Small Hub Airports: A Synthesis of Airport Practice.* 2016, Transport Research Board: Washington, VA, USA.
- Papenfuss, A. and C. Moehlenbrink, Assessing Operational Validity of Remote Tower Control in High-Fidelity Simulation, in Virtual and Remote Control Tower: Research, Design, Development and Validation, N. Fürstenau, Editor. 2016, Springer: Cham, Switzerland. p. 87-113.
- Bjørner, T. A Priori User Acceptance and the Perceived Driving Pleasure in Semi-autonomous and Autonomous Vehicles. in European Transport Conference. 2015. Frankfurt, Germany.
- 19. Langan-Fox, J., M.J. Sankey, and J.M. Canty, *Human Factors Measurement for Future Air Traffic Control Systems.* Human Factors: The Journal of the

Human Factors and Ergonomics Society, 2009. **51**(5): p. 595-637.

- 20. Mayer, R.C., J.H. Davis, and F.D. Schoorman, *An Integrative Model of Organizational Trust.* The Academy of Management Review, 1995. **20**(3): p. 709 734.
- 21. Hoff, K.A. and M.N. Bashir, *Trust in Automation.* The Journal of Human Factors and Ergonomics Society, 2015. **57**: p. 407 434.
- Mehta, R., et al., *Perceptions of cockpit configurations: a culture and gender analysis.* The International Journal of Aerospace Psychology, 2017. 27(1-2): p. 57 63.
- 23. Desai, M., et al. Effects of Changing Reliability on Trust of Robot Systems. in Seventh annual ACM/IEEE international conference on Human-Robot Interaction. 2012. Boston, MA: ACM.
- Hughes, J.S., et al., The automated cockpit: A comparison of attitudes towards human and automated pilots. Transportation Research Part F: Traffic Psychology and Behaviour, 2009.
 12(5): p. 428 - 439.
- Kanki, B., G., R.L. Helmreich, and J. Anca, *Crew Ressource Management*.
 ed. 2010, San Diego: Academic Press.
- 26. Diels, C., et al., Designing for Comfort in Shared and Automated Vehicles (SAV): a Conceptual Framework, in 1st International Comfort Congress. 2017: Salerno, IT.
- 27. ; Available from: <u>https://varjo.com/products/xr-</u> <u>3/#fulltechspecs</u>.
- 28. Ernst, J.M., T. Laudien, and H. Lenz, How does t feel to fly in an air taxi? -Exploring modern head-mouned display capabilities for mixed reality flight simulation. CEAS Aeronautical Journal, in press.
- 29. EpicGames. Unreal Engine. 4.27:[Available from: https://docs.unrealengine.com/4.27/en -US/.
- OpenStreetMap contributors. Planet dump retrieved from <u>https://planet.osm.org</u>. 2022; Available from: <u>https://www.openstreetmap.org</u>.

- Blender Online Community, Blender a 3D modelling and rendering package. 2022, Stitching Blender Foundation: Amsterdam.
- 32. *X-Plane* 11. Available from: <u>https://www.x-plane.com</u>.
- 33. RabbitMQ. Available from: <u>https://www.rabbitmq.com/</u>.
- 34. Vieler, J., Design and Implementation of a User Interface for an Airtaxi Simulator, in Industrial Design. 2022, Saxion University of Applied Sciences: Netherlands.
- 35. Naser, F. and S.I.M. Prinz, *On Urban Air Mobility Networks*, in *HorizonUAM Symposium 2021*. 2021, DLR: all virtual.
- 36. Ahrenhold, N., O. Pohling, and S. Schier, *Impacts of Air Taxis on Air Traffic in the Vicinity of Airports.* Infrastructures, 2021. **6**(10).
- 37. Stanton, N.A., et al., *Human factors methods: a practical guide for engineering*. 2005, Aldershot: Ashgate.
- Mccormick, I., F.H. Walkey, and A.J.W. Taylor, *The Stress Arousal Checklist: An Independent Analysis.* ducational and Psychological Measurement, 1985. 45(1): p. 143 - 146.
- Gotts, G. and T. Cox, Stress and Arousal Checklist: A Manual for its Administration, Scoring and Interpretation. 1988, Melbourne, Australia: Swineburne Press.
- Nousi, A., L.J. van Gerwen, and P. Spinhoven, The Flight Anxiety Situations Questionnaire and the Flight Anxiety Modality Questionnaire: Norms for people with fear of flying. Travel Medicine and Infectious Disease, 2008. 6(5): p. 305 - 310.