Sentiment Analysis in Digital Spaces: An Overview of Reviews

Sentiment Analysis in Digital Spaces

Laura, E. M., Äyräväinen* University of Bath, lema21@bath.ac.uk Joanne, Hinds University of Bath, jh945@bath.ac.uk Brittany, I., Davidson University of Bath, bid23@bath.ac.uk

Digital data generated via social media have become a prosperous entity for sentiment analysis (SA) researchers seeking to understand individuals' feelings, attitudes, and emotions. Numerous systematic reviews have sought to synthesize the diverse contexts, media, and methodologies studied across a variety of applications. While these reviews are useful for synthesizing *what* work has been conducted, they rarely address questions about validity of SA methods or critical assessment of scientific practices. Our overview of 38 reviews, comprises 2,275 primary studies using SA to dissect online digital data. We provide a high-level overview of current applications, methods, outcomes, and common challenges in SA research. A bespoke quality assessment framework was designed to assess the rigor and quality of systematic reviews methodologies and reporting standards. We found diverse applications, methods, outcomes, and persistent challenges outlined in the reviews, which we discuss in relation to validity of SA research. Importantly, the methodological rigor of the reviews was limited, which we therefore discuss considering how existing systematic reviews might influence our understanding of the field and impact the subsequent decisions that researchers and practitioners may take. We discuss how future research can address these issues and highlight their importance across numerous societal applications.

CCS CONCEPTS • Computing methodologies • Artificial intelligence • Natural language processing

Additional Keywords and Phrases: Sentiment analysis, review methodology, psychology, digital data, social media

ACM Reference Format:

1 INTRODUCTION

The proliferation of the internet, social media, and digital devices have resulted in the generation of vast amounts of data. For example, language, or textual data published across websites, online communities, news sites, and social media platforms can reflect individuals' subjective states, such as emotions, opinions, and attitudes (e.g., Giachanou & Crestani,

^{*} Place the footnote text for the author (if applicable) here.

2016; Qiu et al. 2010; Xu et al. 2012). Since the early 2000's the popularity of sentiment analysis (SA) has grown substantially; where researchers can access sentiment data from diverse populations (i.e., individuals that may be difficult to access otherwise and from countries around the world) at scale. Such data can offer vast insights into feelings about, and public opinions on the societal issues of our time. For example, investigations into people's sentiments during infectious disease outbreaks, epidemics, and pandemics including Ebola and Covid-19 have contributed to a deeper understanding of people's sentiments toward unfolding events, the spread of misinformation, and the prevalence of fake news (e.g., Bangyal et al. 2021; Iwendi et al. 2022). As other examples, research of student feedback in massive open online courses (MOOCS) has been used to leverage insights into dropout rates and influence policies in higher education (e.g., Crossley et al. 2016; Kastrati et al. 2021) and investigations into emotions derived from social media posts have been used to predict behavior on the stock market (e.g., Bollen et al. 2011; Pagolu et al. 2016).

The rapid rise of SA applications has prompted multiple systematic reviews seeking to synthesize existing work in particular domains. Such reviews have covered topics including online reviews and public opinion (Jain et al. 2021; Kumar & Sharma, 2017; Skoric et al. 2020), Covid-19 (e.g., Aljedaani et al., 2022; Alamoodi et el., 2021), and SA in different languages (e.g., Handayani et al. 2018; Ghallab et al. 2020; Obiedat et al. 2021; Osorio Angel et al. 2021). A common approach applied involves reviewing what methods have been employed in previous research, for instance those used for data collection, data processing, and the models used for prediction (e.g., Asghar et al. 2014; Yadav & Vishwakarma, 2020; Zad et al. 2021). While such approaches are often useful for summarizing methods and for creating taxonomies of the findings across specific applications or sub-disciplines of SA (e.g., Alamoodi et al. 2021; Ghallab et al. 2020), they rarely provide insights into or critical assessment of the validity of different SA methods, such as inspection of how the construct of interest ('sentiment') is defined and operationalized in extant literature, or the extent to which proposed SA systems can be used beyond their original target population, context, or time period. Further, the guidance on performing and reporting systematic reviews in computer science is limited; researchers often consult guidelines provided from medicine (such as the Cochrane Collaboration, e.g., Chalmers, 1993, the EQUATOR network, https://www.equator-network.org/) or software engineering (Kitchenham, 2004; Kitchenham & Charters, 2007), which may not be entirely appropriate or applicable to SA contexts. Consequently, research may be inadequately synthesized, analyzed, and reported, which could weaken the evidence presented, impacting subsequent research decisions and directions. Insights could also misdirect policy and implementations of SA-based tools if synthesized findings are unreliable.

1.1 Sentiment analysis in digital spaces: the need for an overview of reviews

Digital spaces encompass a vast range of media from which researchers aim to infer individuals' emotions and attitudes, via social media, blogs, online communities, and news sites. Each of these platforms introduces unique contextual nuances; for instance, the way users communicate and present themselves on Instagram may greatly differ from their interactions on TikTok (Davidson & Joinson, 2021). These disparities are shaped by community norms, established conventions (e.g., De Souza & Preece 2004; Preece & Shneiderman, 2009), and design affordances that influence users' interactions (e.g., Chen et al. 2019; Norman, 1998; Zhao et al. 2013). For example, users of online health communities may be motivated to gain reputation points, prompting them to write informative and supportive posts (e.g., Chen et al. 2019), while users on X (formerly known as Twitter) may seek to generate viral content by creating highly contentious messages (e.g., Pressgrove et al. 2018). The digital landscape also facilitates multimodal communication, where SA can span diverse sources such as conversational/audio data from videos, alongside textual data, likes, emojis and so forth (e.g., Abdu et al. 2021; Perdana & Pinandito, 2018; Shiha & Ayvaz, 2017). Indeed, these distinctive contexts and data modalities diverge significantly from offline or alternative forms of media such as essays (Rude et al. 2004), stories (Alm et al. 2005),

and conversations (Huddar et al. 2021; Shenoy & Sardana, 2020), which comprise different styles of writing or speech and tend to focus on language only. The characteristics of online content make it a rich source of data for SA, while also posing specific challenges, such as variation in language use (e.g., misspellings, slang). As such, our overview targets online content, due to its popularity, potential, and persisting challenges for SA.

Although the majority of SA research tends to revolve around discussions embedded within computer science communities, the study of language and emotions in psychology (for example see the work by Pennebaker and colleagues; Chung & Pennebaker, 2011; Pennebaker et al. 2003; Tausczik & Pennebaker, 2010) could provide valuable insights into the way in which researchers conceptualize and operationalize individuals' sentiments in their research. As such, we explore how researchers define sentiment in systematic reviews to investigate (and search for evidence on) particular topics because SA has been applied widely across applied disciplines (e.g., politics), and increasingly SA is being used as a tool within mental health diagnostics (e.g., Rajput, 2020; Wang et al., 2020; Yeow & Chua, 2022), which suffer with their own inconsistences of definitions and therefore measurement of mental health symptomologies (Fried, 2017). Hence, definitions are critical for research because they lay the foundations for scientific inquiry and are influenced by prior evidence or theory or even cultural differences (Fried, 2017; Lim 2016)—this is critical in clinical settings or when working with vulnerable people.

Thus, without formal definitions and consensus regarding how we understand a construct, such as sentiment, the ways to measure it across contexts (e.g., verbal cues, body language, in text, audio, video) will likely be inconsistent and incomparable. Further, a lack of 'ground truth' for sentiment (or emotion or feeling more generally) is an example of issues related to a latent construct, wherein lies difficulty in measuring something inherently unobservable. Therefore, our conceptualizations, definitions, and measurement of sentiment rely on natural language (akin to much of psychological constructs), meaning that our consistency of measurement remains questionable and thus will have a knock-on impact on reproducing, replicating, and generalizing from current work (Bollen, 2002; Yarkoni, 2020).

Systematic reviews are often considered to be the most valid approaches for evaluating research findings, according to the so-called "hierarchy of evidence" that appraises different methodologies in terms of their effectiveness, appropriateness, and feasibility (e.g., Evans, 2003; Kitchenham, 2004). By providing a "complete" picture of evidence on a given topic, readers can evaluate the strengths and weaknesses of existing research to make informed decisions about future actions (MacKenzie et al., 2012). Systematic reviews can therefore be highly informative for the study of SA in digital spaces because they can educate readers on the most effective techniques and strategies for analysis and can identify gaps in current findings, guiding future researchers to address them. This is especially pertinent given the many varied data modalities and platforms that evolve rapidly amidst technological advances and unfolding events. Thus, systematic reviews can provide cutting-edge insights into public opinion and sentiments surrounding societal and global issues. They can inform policy makers' decisions and responses to public events, such as political developments, natural disasters, the spread of misinformation and hate speech. Systematic reviews can also direct technical decisions, designs, and implementations based on a collection of evidence that should provide direction on what has worked well and what has been less successful, thus providing evidence to help research focus on fruitful avenues of work. An overview of reviews can therefore synthesize a broad array of evidence and identify key trends, gaps and persistent challenges across an entire field that could not be identified otherwise. We therefore investigate the topics, methods, findings, and challenges identified in systematic reviews of SA in digital spaces.

It is critical that systematic reviews are performed meticulously and comprehensively in order to effectively use their findings in evidence-based decision making and in subsequent research (note - this also applies to the insights derived from an overview of reviews). In the fields of medicine and healthcare (from where systematic reviews originated, Cochrane,

1972; Chalmers, 1993) it is widely expected that researchers will adhere to strict protocols when performing systematic reviews (MacKenzie, 2012; Moher et al. 2015; Page et al. 2021). However, fields outside of medicine often have no (or limited) discipline-specific guidelines for conducting systematic reviews, creating situations where researchers commonly consult guidelines from medicine and adjust them to suit their project needs. Moreover, researchers performing systematic reviews of SA often possess expertise in SA or computer science methodologies rather than systematic reviewing techniques. This stands in contrast to medical researchers who are typically specialists in systematic reviews. Consequently, SA researchers might lack the experience and expertise required to formulate new protocols tailored toward reviewing SA in digital spaces. For instance, a researcher conducting a risk of bias assessment may attempt to deconstruct the reporting of methodological procedures such as the model set up, tuning processes, data processing and evaluation to investigate the factors that may influence the validity of the findings, and whether publication bias may exist. However, they may not have systematic reviewing expertise to formulate and apply such criteria in this context. Similarly, SA experts may not have the expertise, awareness, or motivation to document their methods and findings in a way that supports the detail and transparency required to perform a systematic review. Researchers conducting systematic reviews may therefore misinterpret the methods and results or incorrectly apply systematic reviewing protocols to existing work. As a result, the quality and rigor of the procedures applied may be compromised, leading to inconsistent interpretation and application of existing frameworks. Alternatively, some researchers might even resort to devising their own reviewing protocols, or in some cases overlook the application of protocols entirely.

Adhering to procedures that are well-defined and structured ensures that the review is systematic, as well as replicable and free from bias (e.g., Page & Moher, 2017; Sarkis-Onofre et al. 2021). Effective systematic reviews are therefore reliant on the detailed and thorough reporting of the research, from the conceptualization of the research questions, through to the findings and conclusions. Concerns over the inaccurate, misleading, or incomplete reporting of machine learning models are being increasingly reported in fields such as medicine (e.g., Christodoulou et al. 2019; DeMassi et al. 2017; Faes et al. 2020; Yusuf et al. 2020). These have been reflected in increasing calls for computer scientists to document their methods transparently, for instance see "model cards for model reporting" (a framework for documenting the detailed performance of model characteristics, Mitchell et al. 2019) and "datasheets for datasets" (a framework for the documenting the provenance, creation, and use of machine learning datasets to avoid discriminatory outcomes, Gebru et al. 2021) amidst changes in journal policies to promote computational reproducibility (the sharing of data and code to support the replication of the published findings, Stodden et al. 2018). However, we do not currently know the extent to which systematic reviewing procedures are followed, or how transparently methods and findings are reported within the context of SA in digital spaces.

This article therefore aims to address this gap by presenting an overview of reviews (i.e., a review of systematic reviews) that synthesizes existing systematic reviews. As such, we first investigate the current state-of-the-art of research by collating the diverse range of topics, methods, findings, and challenges of SA research. We then develop a bespoke quality assessment framework designed to assess the rigor and quality of systematic review methodologies and reporting standards of existing research. This evaluation is further complemented with inspection of how the construct of interest ('sentiment') is defined and the extent to which open science practices are followed in the current research. By evaluating the quality of research, we discuss the strength of existing findings and identify directions for future research. Our findings provide a comprehensive resource that can aid researchers, practitioners, data scientists, and policy makers in making decisions surrounding research design and the application of SA in digital spaces in future work.

2 METHOD

An overview of reviews is a synthesis of results from several systematic reviews and meta-analyses on a particular topic. The purpose of an overview of reviews is to summarize and evaluate research evidence at a broad level, and to provide an "entry point" for readers to access more detailed findings reported in the systematic reviews and primary studies (Caird et al. 2015; Hunt et al. 2018). Accordingly, to synthesize existing systematic reviews, we followed the Preferred Reporting of Items for Overviews of Reviews (PRIOR) (Gates et al. 2022), which is akin to the PRISMA protocol (Page et al., 2021). The PRIOR checklist outlining where the present overview meets each of the criteria is available on the Open Science Framework (OSF, here), along with all supplementary materials associated with this project.

Protocol and Pre-registration. The research protocol was pre-registered before data extraction and analysis (available <u>here</u>). During our research, we found it necessary to update and make a. number of deviations from our original pre-registered protocol. These modifications were essential to extract more detailed and suitable information from the reviews. A detailed overview of these deviations are listed in a separate document on OSF (file Protocol_Amendments.xlsx, <u>here</u>).

Eligibility criteria. Only systematic reviews, meta-analyses or mapping studies were included, which we defined as studies that report a reproducible search strategy implemented in at least one database, including year range, clearly outlined search terms and inclusion/exclusion criteria for the primary studies. Additionally, the inclusion criteria for the reviews were that they (i) evaluate, summarize or compare SA tools, (ii) include primary studies that use digital data (e.g., from online platforms or devices) and (iii) include empirical studies. During our full-text eligibility assessment, we enforced an additional requirement: the study's search terms had to align with one of our search terms for sentiment analysis (see below in Search Strategy) or a synonym of these terms. This criterion was included to ensure that we capture only studies that aimed to review SA methods, rather than studies with a broader focus on natural language processing (NLP) or social media analytics. All studies reported in English and available on the final date of search (31st of January 2023) were included. The eligibility of articles was not restricted by publication status; both published and unpublished documents were included (e.g., peer-reviewed journal articles, preprints, and dissertations). Studies examining any human populations, regardless of age, gender, or geographic location were included.

Information sources. We consulted four electronic databases in performing our search. These included: ACM Digital Library, IEEE Xplore, PsychInfo (including PsychExtra for unpublished papers) and Scopus. This combination of databases enabled us to perform an exhaustive search, and to capture a breadth of literature on SA across the computational (ACM Digital Library and IEEE Xplore) and psychological (PsychInfo and PsychExtra) sciences as well as across other disciplines that may have conducted such work (Scopus).

Search Strategy. Our first step was to search for all overviews of reviews of SA across all online domains and to note the general topics and findings reported. This was to ensure that we did not duplicate existing overviews of reviews that had already been conducted. Our findings here informed any changes to our pre-registration and allowed us to focus more specifically on certain aspects of SA. This process resulted in the identification of one previous overview of reviews of SA by Lighthart et al. (2021), which focused on systematic reviews of text-based SA. Our overview differs from theirs in that (1) we synthesized only systematic reviews conducting SA with online data, (2) we did not restrict data modality to text-based SA and (3) we focused on the methodological and reporting quality of the reviews by developing a quality assessment framework.

The final search string was arrived at after pilot-testing several search string variations. The aim of this exercise was to capture as many relevant documents as possible, while excluding documents that were irrelevant for our research aims. For instance, the preliminary searches revealed a significant number of survey papers. Browsing through several of these documents led us to exclude 'survey' as one of our search terms because these articles tended to be non-systematic in

nature (e.g., narrative reviews, editorials, or commentaries). This exercise also revealed that several studies used the terms "sentiment analysis" and "opinion mining" interchangeably. Thus, we included both terms in our search (see section 4.1.1 for discussion). After iterative testing of different search term combinations, our final search string consisted of three clauses of search terms, which focused on sentiment analysis, online contexts, and types of reviews, as follows:

"sentiment analysis" OR "sentiment detection" OR "sentiment classification" OR "opinion mining" AND online OR platform OR community OR forum OR "social network*" OR "social media" OR facebook OR twitter AND SLR OR "Systematic review" OR "systematic literature review" OR "systematic mapping" OR "mapping study" OR "meta analysis" OR "meta-analysis" OR "taxonomy" OR "scoping review"

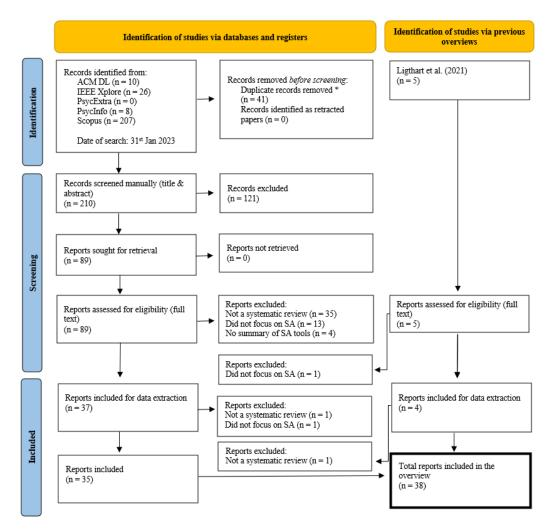
Papers with titles or abstracts that contained at least one term listed in each search clause were included (e.g., a paper including "sentiment analysis", "social network" and "systematic review" in its title or abstract). Finally, we conducted a further search for systematic reviews by extracting the citations of systematic reviews analyzed in other overviews of reviews. This resulted in searching through the systematic reviews studied in the one overview study identified (i.e., by Ligthart et al., 2021).

2.1 Selection process

The documents identified via the literature search were imported into Zotero and duplicates were removed. The documents were then screened for inclusion, first based on titles and abstracts, and then based on the full text of the documents. Figure 1 depicts a PRISMA flowchart of the study selection process.

Document inclusion. In the title-abstract phase, the first author (LA) screened all 210 documents. A sample of 82 documents were then screened by the other two reviewers (second and third authors, henceforth JH and BID), 41 unique documents each. Half of these 82 documents were categorized as 'maybe' by LA and were used as a basis for the calibration discussions. The remaining 41 documents were used to assess inter-rater agreement. Cohen's $\kappa = 0.72$ for 21 documents screened by LA and JH and 0.6 for 20 documents screened by LA and BID indicated a moderate and substantial agreement between raters, respectively (Landis & Koch, 1977). Discrepancies were discussed and addressed by the reviewer team, after which the remaining documents were screened again by LA.

In the full text phase, 94 documents (including additional five documents from Ligthart et al., 2021, see Figure 1) were screened by LA. A sample of 54 documents were then screened by JH and BID, where again 20 documents marked as 'maybe' by LA were used as a calibration exercise (5 screened by all three reviewers, 8 by LA and JH and 7 by LA and BID) and the remaining 34 documents were used to assess inter-rater agreement. Cohen's $\kappa = 0.88$ for 17 documents screened by LA and JH and 0.76 for 17 documents screened by LA and BID indicated substantial agreement between raters. Discrepancies from the screening were discussed by the reviewer team before the rest of the documents were screened again by LA. 41 documents were included in the data extraction phase, but three of these documents were later deemed not eligible during the data extraction process, after a discussion with LA, JH, and BID. This was because more thorough examination of these documents revealed that two of them were not strictly systematic based on our criteria and one of them did not focus on SA. Hence, we then proceeded with 38 documents. Figure 2 displays the screening process and the full list of excluded studies with reasons for exclusion are available on OSF (file Full_Text_Exclusion.xlsx, here).



*Records automatically identified as duplicates in Zotero were checked manually before removal

Figure 1: PRISMA flow chart of study selection

Overlap of reviews. The list of primary studies included in each of the reviews were extracted and compared by LA. Overall and pairwise overlap percentages, estimated as corrected covered area (CCA) were then calculated using the ccaR package (Bougioukas et al. 2023) on R (version 4.2.0). The overlap of primary studies was assessed for all the primary studies that could be confirmed from the reviews. A total of 127 primary studies were missing due to insufficient reporting in the reviews, including all of the primary studies for one review. Thus, 37 reviews were included in this assessment. The analysis consisted of 2,148 primary studies, of which 1,935 were unique. The primary studies across reviews were matched based on first author, year and title. The form of the citations was unified by removing special characters, typographical errors and by capitalizing the author-year-title strings.

2.2 Extraction and Coding of Study Data

Data collection process. The data from the studies were extracted by LA, and a sample of 10 reviews was validated by JH and BID. In the event of discrepant data for the same primary study presented in different reviews, we consulted the original primary study for each review (e.g., the version of the primary study used for data extraction), and if necessary, contacted the authors of the reviews reporting discrepant data.

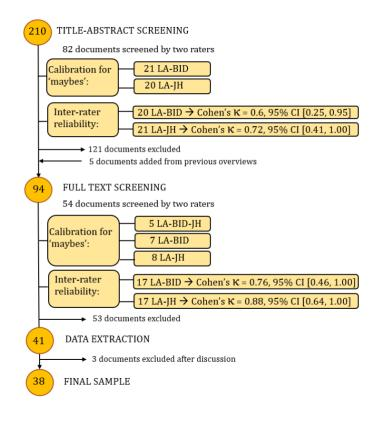


Figure 2: The process of document screening

Data items. The following basic descriptors of the records were extracted: Authors, year, title of the study, publication status, journal name (for published articles) and DOI. Additionally, the following characteristics were extracted from the reviews to summarize the key findings regarding SA methods, applications and challenges discussed in the reviews:

- Data source, modality, and language used in the primary studies (Table 3)
- Pre-processing steps and features extracted in the primary studies (Table 4)
- Sentiment classifiers and lexicons used in the primary studies (Table 4)
- Applications and outcomes of SA in the primary studies (Table 5)
- Challenges discussed in the reviews (section 3.3)

All data extraction was performed by LA. Extracted data regarding SA methods, applications and outcomes were then summarized and tabulated. For the extracts about challenges discussed in the reviews, the discussion points were first inspected and grouped into themes before tabulation.

2.3 Quality assessment framework

To assess the methodological quality of the reviews, we developed a framework that assessed the design, method, implementation, and reporting presented in each article. The need to improve reporting and data sharing has been widely discussed in fields including medicine and psychology (for example see Patzer et al., 2021; Roche et al., 2015; Towse et al., 2021; Yusuf et al., 2020). However, related discussions or recommendations for reporting research are not prevalent within computer science communities (to our knowledge). Similarly, there are no guidelines/frameworks for assessing the risk of bias or the methodological quality of computer science reviews. We therefore consulted a range of frameworks and checklists from different disciplines and applied/adapted relevant criteria to the present study. These included Hinds et al.'s (2021) framework that assesses reporting standards and the practical utility of automated approaches to predicting personality, as well as the PRISMA (Page et al., 2020) and PRIOR (Gates et al. 2022) guidelines, which delineate protocols for reporting systematic and overviews of reviews respectively. For each criterion, we extracted associated data and developed a scoring system that assessed whether each criterion was reported (yes/no, or yes/partly/no – Table 1 provides a breakdown of the scoring system applied). To explore the influence of review guidelines on the quality of the reviews, we also compared the quality of reviews based on whether and which review guidelines were used in each review.

2.4 Open science, reproducibility, and replicability

We further inspected how the term 'sentiment' was defined in the reviews, to gauge the level of consensus about this core concept of the field, as unclear definitions may lead to inconsistent operationalization of constructs of interest, thus hindering replicability of research. This involved extracting any definitions provided in the reviews and grouping this information based on whether a definition was provided, and how it was defined (i.e., which terms were used to define sentiment). We also tracked the accessibility of the reviews (i.e., whether the reviews were open access or otherwise freely available) and any related materials (e.g., whether any protocols or code were shared), as additional indicators of open science practices in SA research. This is because by nature systematic reviews (and any systematic methods such as meta-analyses) should be open and reproducible. This is critically important to ensure the way in which the project was composed and executed is credible and verifiable. Hence, we deemed it important to capture how open, reproducible, and replicable the reviews are. The full list of extracted data is presented in supplementary materials on OSF (file Data_Extraction.xlsx, here).

Quality criterion	Yes	Partly	No
Guidelines	The systematic review is informed by review	The systematic review cites other reviews as inspiration	The systematic review cites no other sources or
	guidelines (such as those written by Kitchenham,	and/or uses the PICOC framework to formulate a research	guidelines in performing the review
	2004, Tranfield et al., 2003, or the PRISMA	question but does not use any specific guidelines.	whatsoever.
	framework, Page et al., 2020).		
Rationale	A clear and well supported rationale for conducting	A rationale for performing the systematic review is	A clear justification for conducting the
	the systematic review is provided.	provided but is limited in terms of the importance of the	systematic review is missing.
		topic or need for a systematic review.	
Objective	A clear list of research questions/aims is provided.	A clear list of research questions is missing but the general	The aim of the review is unclear
		aim of the review is expressed	
Inclusion/Exclusion	Inclusion/exclusion criteria for the systematic review	-	Inclusion/exclusion criteria for the systematic
	are specified.		review are not specified.
Search Strategy: Study	An exhaustive search strategy to identify studies is	A search strategy is employed but may not be exhaustive	A search strategy is not reported.
Identification	reported. This includes the adoption of multiple	based on the detail reported. For instance, a systematic	
	approaches, which may include (some combination	review may report a single database search with no further	
	of) searching multiple databases, forward/backward	searches.	
	searching, announcements (making calls for papers),		
	and manual searching.		
Search Strategy: Search	A clear and exhaustive list of search terms is reported,	Search terms are clearly reported but their relationship	A complete list of search terms is missing from
Terms	including specification of the relationship of the terms	(e.g., Boolean operators) is unclear.	the systematic review.
	(e.g., use of Boolean operators).		
Search Strategy: Search	The date of the search is reported and includes the	The date of the search is reported and includes the year that	The date of the search is not reported.
dates	month and year that the search was performed.	the search was performed.	

Table 1: Scoring	criteria o	of the	quality	assessment framework	

Quality criterion	Yes	Partly	No
Included Studies	information provided in the systematic review. For example, this could include tables that present	All the primary studies are identifiable but only by inferring information provided in the article. For example, this could include a table reporting some of the study characteristics, or from a summary describing aspects of the studies included.	
Validity of Screening: Methods	A method (or multiple methods) to check for/assess the validity of screening is reported. These methods could include calibration exercises, voting, screening, or equivalent procedures performed by multiple reviewers. Clear information about the number of	A method (or multiple methods) to check for/assess the validity of screening are reported. These methods could include calibration exercises, voting, screening, or equivalent procedures performed by multiple reviewers. However, information about the number of studies included, the number of reviewers involved, and the way	the validity of the screening process is
Validity of Screening: Inter-rater Reliability	Interrater reliabilities are reported.	-	Interrater reliabilities are not reported.
Validity of Data Extraction	the validity of data extraction from the primary studies is reported. These methods could include calibration exercises, voting, data extraction, or equivalent procedures performed by multiple	A method (or multiple methods) to check for/assess the validity of data extraction are reported. These methods could include calibration exercises, voting, data extraction, or equivalent procedures performed by multiple reviewers. However, information about the number of studies included, the number of reviewers involved, and the way discrepancies were handled is incomplete or missing.	the validity of the data extraction process is
Quality Assessment of the Primary Studies		An assessment of the quality of the primary studies is performed using an approach designed by the researchers, but the approach may be limited or invalid (for example using journal selection as a means to assess quality). Alternatively, a reasonable justification was provided for not performing a quality assessment.	
Limitations	A discussion of the limitations of the systematic review is reported.	-	A discussion of the limitations of the systematic review is not reported.
Sampling	Whether there was any discussion regarding sampling in the review (yes/no).	-	No discussion regarding sampling was present in the review
Pre-registration	The systematic review reports details of pre- registration on a relevant website such as PROSPERO, or OSF.	-	The systematic review reports no details of pre- registration.

3 RESULTS

3.1 Characteristics of the reviews

Our final sample comprised 38 articles in total, which included 33 systematic reviews, two scoping reviews, two systematic mapping studies and one meta-analysis (we refer to these collectively as reviews). The key information for each review is provided in Table 2 and the full reference list of each included review is provided in Appendix A.

As seen in Table 2, the majority of the 38 reviews were published in 2020 or later; 70% of these were published between 2020-2022, and the earliest review was published in 2013. The temporal coverage of the reviews ranged from two to 13 years, and the year 2013 was most often covered in different reviews (10 reviews). Based on the subject areas listed for each journal in Scopus, the most common disciplines in which the reviews were published (including multidisciplinary journals/conferences) were computer science (85%) and engineering (40%). Five reviews were excluded from these calculations (Agustiningsih et al. 2021; Elnagar et al. 2021; Handayani et al. 2018; Pinto et al. 2021; Tho et al. 2020), as these were published in conferences for which the subject area was not listed in Scopus.

The overlap of primary studies across the reviews was estimated as overall and pairwise CCA. The overall CCA across the 37 reviews was 0.3%, and is considered slight following Pieper et al. (2014) thresholds. Four review pairs shared a moderate overlap (6-10%) and one review pair reached an overlap of 28.7%, considered very high. All the review pairs with moderate or higher overlap were in the health domain. See Figure 3 for a heatmap depicting each pairwise CCA.

Study	Study ID	Primary	Year range of		Article type	Discipline	Inclusion
		studies	included studies	type			
Abdullah & Rusli 2021	S1	45	2011-2018	SLR	Journal	AgriBioSci; ChemEng; CompSci; EnvirSci	Studies using multilingual SA, published 2010-2019
Agustiningsih et al. 2021	S2	21	2020-2021	SLR	Conference	-	Studies using SA on Covid-19 vaccine posts in Twitter published 2020-2021
Ahmad et al. 2018	S 3	8	2013-2016	SLR	Journal	CompSci	Studies using SVM for SA, published 2012-2017
Alamoodi et al. 2021a	S4	33	2017-2021	SLR	Journal	CompSci; Med	Studies using SA on vaccine hesitancy, published 2010 2021
Alamoodi et al. 2021b	S5	28	2013-2020	SLR	Journal	CompSci; Eng	Studies using SA on infectious diseases, published 2010 2020
Aljedaani et al. 2022	S 6	47	2020-2022	SLR	Journal	ComSci; Eng; Math	Studies using AI techniques for SA about Covid-1 vaccine, published 2020-2021
Al-Moslmi et al. 2017	S 7	28	2010-2016	SLR	Journal	ComSci; Eng; MatSci	Studies using cross-domain SA, published 2010-2016
Cortis & Davis 2021	S8	485	2010-2018	SLR	Journal	A&H CompSci; SocSci	Studies using opinion mining or SA on social media data published 2007-2018
Dalipi et al. 2021	S9	40	2014-2021	SLR	Journal	CompSci	Studies using SA on MOOC student feedback, publisher 2015-2021
de Oliveira Lima et al. 2018	S10	29	2013-2018	SM	Conference	CompSci; Math	Studies using opinion mining on online hotel reviews published 2013-2017
Elnagar et al. 2021	S11	60	2012-2020	SLR	Conference	-	Studies using ML for Arabic SA, published 2012-2020
Ghallab et al. 2020	S12	108	2013-2018	SLR	Journal	CompSci; Eng	Studies using Arabic SA, published 2013-2018
Hajiali 2020	S13	23	2014-2019	SLR	Journal	CompSci; Math	Studies using big data and SA, published 2005-2019
Handayani et al. 2018	S14	10	2013-2017	SLR	Conference	-	Studies using Malay SA, published 2008-2018
He et al. 2021	S15	89	2011-2019	SLR	Journal	Med	Studies using computational SA methods on English soci media about health topics, published 2010-2019
Ibrahim & Salim 2013	S16	65	2009-2013	SLR	Journal	CompSci; Math	Studies using SA on Twitter, published 2003-2013

Table 2: Key information of the reviews

Study	Study ID	Primary studies	Year range of included studies		Article type	Discipline	Inclusion
Jain et al. 2021	S17	68	2017-2020	SLR	Journal	CompSci; Math	Studies using ML methods for consumer SA on online reviews in English, specifically about hospitality and tourism, published 2017-2020
Kastrati et al. 2021	S18	92	2015-2020	SM	Journal	CompSci; ChemEng; Eng; MatSci; Phys & Astron	Studies using SA on student feedback for online learning published 2015-2020
Kumar & Garg 2020	S19	37	2009-2018	SLR	Journal	CompSci; Eng	Studies about context-based SA, published 2006-2017
Kumar & Jaiswal 2020	S20	60	2012-2018	SLR	Journal	CompSci; Math	Studies using supervised ML or hybrid methods of SA or Twitter text data, published 2012-2018
Kumar & Sharma 2017	S21	194	2011-2017	SLR	Journal	CompSci; DeciSci; SocSci	Studies about opinion mining, published 2011-2017
Mirzaalian & Halpenny 2019	S22	85	2008-2018	SLR	Journal	BMA; CompSci	Studies using social media analytics in hospitality and tourism, published 2000-2018
Nassif et al. 2021	S23	77	2015-2020	SLR	Journal	CompSci	Studies using deep learning Arabic SA, published 2000-2020
Nelci et al. 2022	S24	10	2016-2019	SLR	Conference	CompSci; Eng	Studies using Arabic SA, published 2015-2020
Obiedat et al. 2021	S25	21	2015-2021	SLR	Journal	CompSci; Eng; MatSci	Studies using Arabic ABSA, published 2015-2021
Osorio Angel et al. 2021	S26	47	2012-2020	SLR	Journal	CompSci; SocSci	Studies using Spanish SA, published 2012-2019
Pinto et al. 2021	S27	57	2015-2020	SLR	Conference	-	Studies using SA, text mining and time series to predic stock market, published 2015-2019
Polisena et al. 2021	S28	12	2015-2020	SCR	Journal	CompSci; Eng; MatSci	Studies using SA to assess health technologies, published 2015-2020
Qazi et al. 2017	S29	24	2002-2014	SLR	Journal	EEF; SocSci	Studies using machine learning and concept-based SA methods on different opinion types, published 2002-2014
Rana et al. 2016	S30	16	2010-2014	SLR	Journal	CompSci; DeciSci; Eng	Studies using ABSA or topic modelling for online reviews published 2010-2014
Salah et al. 2019	S31	65	2004-2016	SLR	Journal	DeciSci; BMA	Studies using SA or opinion mining on social media data published 2004-2016
Shamsi & Abdallah 2022	S32	38	2015-2021	SLR	Conference	CompSci; Eng	Studies using Arabic SA, published 2015-2021
Sharma et al. 2020	S 33	10	2013-2018	SCR	Journal	NeuroSci; PTP	Studies using SA on social media posts regarding pharmacotherapy, published 2002-2019
Shayaa et al. 2018	S34	58	2008-2016	SLR	Journal	CompSci; Eng; MatSci	Studies using SA or opinion mining, published 2001-2016
Skoric et al. 2020	S35	74	2007-2019	MA	Journal	CompSci	Studies using social media data to predict offline politica behavior, published 2007-2018.
Tho et al. 2020	S36	12	2016-2020	SLR	Conference	-	Studies using ML SA on code-mixed data, published 2016-2020

Study	Study ID	Primary	Year range of l	Review	Article type	Discipline	Inclusion
		studies	included studies t	type			
Vencovsky 2020	S37	13	2008-2019	SLR	Conference	BMA; CompSci; Eng; I	Studies using text mining on service quality, published 2008-2019
Zunic et al. 2020	S38	86	2011-2019	SLR	Journal	HProf; Med	Studies using automatic SA methods on personal experiences related to health in text format, published 2000-2019

Note. SLR = systematic literature review; SM = systematic mapping study; SCR = scoping review; MA = meta-analysis; Discipline = the main disciplines of the journal/conference based on subject areas listed in Scopus, when available; AgriBioSci = Agricultural and Biological Sciences; A&H = Arts and Humanities; BMA = Business, Management and Accounting; CompSci = Computer Science; ChemEng = Chemical Engineering; DeciSci = Decision Sciences; EEF = Economics, Econometrics and Finance; Eng = Engineering; EnvirSci = Environmental Science; Hprof = Health Professions; Math = Mathematics; MatSci = Materials Science; Med = Medicine; NeuroSci = Neuroscience; Phys & Astron = Physics and Astronomy; PTP = Pharmacology, Toxicology and Pharmaceutics; SocSci = Social Science; Inclusion = key inclusion criteria for each review.

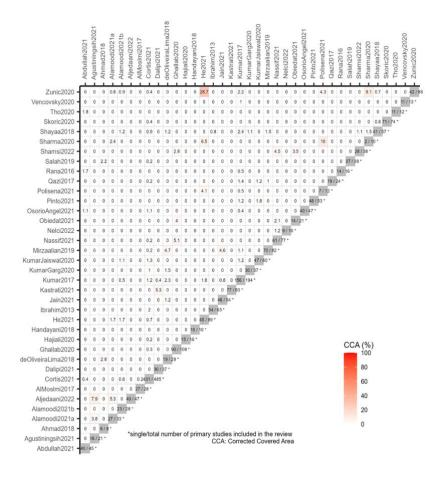


Figure 3: The pairwise corrected covered area (CCA) of the reviews

3.2 Specific sentiment analysis methods

SA methods were summarized and compared in varied levels of detail in the selected reviews. Furthermore, most reviews focused on a particular domain or method/s, such as SA in health or SA using deep learning methods. Table 3 summarizes the foci of the reviews, along with the most common sources, languages and modalities of the data studied.

Table 4 summarizes the most common characteristics of the SA methods, such as the pre-processing steps and classifiers used. Due to the variability in the level of detail provided, and with the aim to provide a concise overview of the key characteristics in SA methods (e.g., data sources, classifiers), we summarized the top 3 most common characteristics within each review. Similar choices for summarizing the diverse field of SA have been made in previous literature syntheses, for instance, Cortis and Davis (2021) report the top 6 most used lexicons, stating that 55 unique lexicons across studies were used, and an additional 19 studies created their own lexicons. We opted for summarizing the top 3 characteristics (e.g., data sources, classifiers), rather than the top 6, top 10 etc., due to a large variety of methods and the small number of primary studies in some of the reviews, as this would result in listing methods that were only used in a single or a handful of studies. These summaries were created to the best of our understanding, given the varying level of detail provided in the reviews. Finally, Table 5 contains brief summaries of the applications and outcomes of SA, when available. Further, see Appendix B for definitions of the technical terms used in the following summaries.

The key insights from Table 3 reveal that the reviews gauge SA literature from a variety of perspectives; the most common categories were reviews in a particular language (11 reviews), reviews of specific SA methods (10 reviews) and reviews in the health domain (8 reviews). The most common data sources in the reviews, quantified as those occurring in the top 3 sources within each review, were Twitter (22 reviews), Facebook (11 reviews) and user reviews (5 reviews), excluding reviews with a particular data source as an inclusion criterion. The languages of the data most often in the top 3 were English (7 reviews), and Chinese (5 reviews). Notably, Arabic was an inclusion criterion for seven reviews. The modality of the data was predominantly text, when specified or implied in the reviews (6 reviews). A further seven reviews only included studies using textual data.

The key insights from Table 4 are that pre-processing steps in SA were not reported in sufficient detail in the majority of the reviews (29 reviews). When these were reported, the most frequently mentioned in the top 3 were tokenization (6 reviews) and stop word removal (4 reviews). The most common features extracted for SA were TF-IDF (6 reviews), BoW, n-grams and WE (5 reviews of each), whereas features were reported in insufficient detail in 26 reviews. The ML classifiers that were most frequently reported in the top 3 were SVM (24 reviews), NB (22 reviews) and KNN (7 reviews), while the most common deep learning methods were LSTM and CNN (6 reviews each) and Bi-LSTM (3 reviews). Finally, lexicons were often not reported in detail (27 reviews), however when reported, a variety of different lexicons, including language specific lexicons, were described. The lexicons most often in the top 3 were SentiWordNet (6 reviews), LIWC, VADER and TexBlob (3 reviews each).

The key insights from Table 5 are that SA has been applied in several different domains, and a considerable number of reviews (15 reviews) did not provide systematic summaries of the applications. The applications in reviews focusing on health-related SA were more homogenous, revolving around opinions and experiences about epidemics, health services and treatments (including different medicines and vaccines). By contrast, the applications for language-focused reviews were often not specified in detail (7/11 reviews), and the remaining reviews listed varied application areas, such as economy, social and politics, or SA method development in a given language. In the reviews of specific SA methods, SA was applied in diverse settings, most notably marketing and sales, and method assessment or development. The remaining reviews were in domains of education, finance, politics, and services and tourism, with too few reviews per domain to arrive at a meaningful summary of the applications. The outcomes of SA were either summarized as the conclusions drawn from SA in the subject area (i.e., whether public opinion on Covid-19 vaccines was generally positive or negative) or as comparisons or strengths and weaknesses of different SA methods, with 20 reviews not providing synthesis of the outcomes. Method comparisons appeared particularly fragmented, such that several reviews did not provide a synthesis of the varied approaches taken in the primary studies (see section 3.3).

Study ID	Review focus	Data source	Modality	Language
S1	Language	-	-	1. English + others 2. English + Chinese + others ^c
S2	Health	Twitter (required)	-	1. English 2. Indonesian
S3	SA methods	Twitter, User reviews, Student comments	-	-
S4	Health	1. Twitter 2. Facebook 3. Scholarly journals	-	1. English
S5	Health	1. Twitter 2. Facebook 2. Sina Weibo	1. Text 2. Image	1. English 2. Arabic 3. Chinese
S6	Health	1. Twitter 2. Online survey 3. Reddit	-	1. English 2. Chinese, Japanese, Hinglish (Hindi English Turkish
S7	SA methods	1. Amazon reviews	-	1. English 2. Chinese 3. Norwegian
S8	SA methods	1. Twitter 2. Sina Weibo 3. Facebook	1. Text 2. Text & image	1. English 2. Chinese 3. Spanish
S9	Education	1. Twitter	1. Text	-
S10	Services & tourism	-	Text only (required)	-
S11	Language	1. Twitter 2. Text corpus 3. User reviews	-	Arabic (required)
S12	Language	1. Twitter 2. User reviews 3. Facebook	-	Arabic (required)
S13	SA methods	-	Text only (required)	-
S14	Language	1. Twitter 2. Facebook	-	Malay (required)
S15	Health	1. Twitter 2. Health-specific online communities 3. Facebook	Text only (required)	English (required)
S16	Language	Twitter (required)	-	Arabic (required)
S17	Services & tourism	1. Tripadvisor.com 2. Yelp.com 3. Online surveys	1. Text	English (required)
S18	Education	1. Surveys & questionnaires 2. MOOC platforms 3. Social media & blogs and forums	Text only (required)	English, Chinese
S19	SA methods	1. Twitter 2. Imdb 3. Amazon	-	-
S20	SA methods	Twitter (required)	Text only (required)	English (required)
S21	Political	1. Twitter ^a	Text only (required)	-
S22	Services & tourism	1. Tripadvisor and Daodao.com 2. Twitter and Sina Weibo 3. Flickr ^b	-	-

Table 3: Characteristics of SA data reported in the selected reviews

Study ID	Review focus	Data source	Modality	Language
S23	Language	1. Twitter 2. User reviews 3. Facebook	-	Arabic (required)
S24	Language	-	-	Arabic (required)
S25	Language	1. Twitter 2. Facebook 3. Forums, Youtube, Websites	-	Arabic (required)
S26	Language	1. Twitter	1. Text	Spanish (required)
S27	Finance	Twitter, News	-	-
S28	Health	1. Twitter 2. Blogs and forums 3. Youtube, Facebook,	-	-
		Sina Weibo		
S29	SA methods	-	-	-
S30	SA methods	1. User reviews	-	1. English 2. Chinese/ 2. multi-language
S31	SA methods	-	-	-
S32	Language	1. Twitter 2. Websites (blogs, book reviews etc.) 3.	-	Arabic (required)
		Facebook		
S33	Health	1. Twitter 2. Health-related forums	-	-
S34	SA methods	1. Twitter 2. Movie reviews 3. Amazon	-	-
S35	Political	Twitter, Facebook, Forums, Blogs, Youtube	-	-
S36	Language	1. Twitter	-	1. English-Hindi 2. English-Bengali 3. English-Telugu
S37	Services & tourism	1. User reviews 2. Twitter 3. Questionnaires	1. Text	-
S38	Health	1. Twitter 2. Health-specific online communities 3.	Text only (required)	English (required)
		Facebook 3. Youtube		

Note. 1./2. /3. = the most/ the second/ the third most common data source, modality or language; when these are listed without the ranking numbers, their frequency was not clear from the review. '-' = no mention/insufficient or unsystematic description. (required) = the given data source, modality or language was an inclusion criterion for the review. ^a only a subset of 17 primary studies with focus on government intelligence, not for the full set of 194 studies. ^b for social media analytics in general, unclear what the sources for SA in particular were. ^c only multilingual primary studies were included.

Study ID	Pre-processing	Features	ML	DL	Transfer	Lexicons
S1	1. Machine translation 2.	-	1. SVM 2. NB 3. KNN	-	-	-
	Tokenization 3. N-gram					
S2	1. Stop word removal 2.	1. BoW / 1. TF-IDF	1. NB 2. SVM 3. RF	1. Bi-LSTM 2. LSTM / 2. CNN	1. BERT	-
	Punctuation and link removal 3.					
	Case folding / 3. Tokenization					
S 3	-	-	SVM (required)	-	-	-
S 4	-	-	-	-	-	-
S5	-	-	-	-	-	-
S 6	-	1. BoW / 1. TF-IDF	1. SVM / 1. RF 2. NB 3. KNN /	1. BERT 2. Bi-LSTM	-	1. VADER 2. TextBlob 3. LIWC
		2. Word2Vec	3. LR			/ 3. AmazonComprehend

Table 4: Characteristics of SA methods reported in the selected reviews

Study ID	Pre-processing	Features	ML	DL	Transfer	Lexicons
S7	-	-	-	-	-	-
S8	Tokenization,Stemming,Lemmatization,NER,Dictionaries for stop words,acronyms and slang words	WE	1. NB 2. SVM 3. LR	1. LSTM 2. CNN 3. RNN	-	1. SentiWordNet 2. Hu & Liu 3 AFINN/ 3. SentiStrength
S9	-	-	1. NN 2. NB 3. SVM	-	-	1. VADER 2. TextBlob 3 SentiWordNet
S10	-	-	1. SVM 2. NB 3. LDA	-	-	1. SentiWordNet
S11	-	-	1. SVM 2. NB 3. KNN	1. LSTM 2. CNN	-	-
S12	1. Stemming 2. Normalization 3. Tokenization	1. N-grams 2. TF- IDF 3. Information gain / 3. WE	1. SVM 2. NB 3. KNN	-	-	-
S13	-	-	-	-	-	-
S14	-	-	1. KNN 2. SVM / 2. NB	-	-	1. Opinion corpus for Malay
S15	-	1. BoW 2. WE/ 2. Linguistic features (e.g., PoS and post length)	1. SVM / 1. NB 2. LR 3. AdaBoost	-	-	1. LIWC 2. SentimentStrength 3 LabMT
S16	-	1.N-grams2.Combinedfeatures3.TF-IDF / 3.BoW	 SVM 2. Combined classifiers NB 	-	-	-
S17	-	-	1. Regression 2. SVM 3. NB / 3. LR	-	-	-
S18	Tokenization, pos, Normalization, Text cleaning	-	1. NB 2. SVM 3. DT / 3. NN	-	-	1. VADER 2. SentiWordNet TextBlob / 3. Semantria
S19	-	-	1. SVM 2. LB including hybrid 3. NB	-	-	-
S20	-	-	1. SVM 2. NB 3. Ensemble methods	-	-	-
S21	-	-	-	-	-	-
S22	-	-	-	-	-	-
S23	-	1. WE	-	1. CNN 2. LSTM 3. Bi-LSTM	-	-
S24	-	-	-	-	-	-
S25	1. Tokenization / 1. Normalization 2. Stop word removal 3. Stemming		1. SVM 2. RNN 3. CNN / 3. NB / 3. KNN / 3. DT	-	-	1. Arabic Sentiment Lexicon SentiWordNet / 2. ABRL lexico
S26	1. Tokenization 2. Pos 3. Stop word removal	1. N-grams 2. TF- IDF 3. BoW	1. SVM 2. Multinomial NB 3. LR	1. CNN 2. LSTM (alone or in combination)	-	1. LIWC 1. SOL/eSOL/iSOL

Study ID	Pre-processing	Features	ML	DL	Transfer	Lexicons
S27	-	-	1. SVM 2. DL 3. NN	-	-	-
S28	-	-	-	-	-	-
S29	-	-	1. SVM 2. NB 3. Maximum entropy / 3. Unsupervised	-	-	-
			information extraction / 3.			
			Relaxation labelling			
S30	-	-	1. LDA 2. Probabilistic latent semantic analysis	-	-	-
S31	-	1. PoS 2. Frequency / 2. Syntax 3.	1. Dictionaries 2. SVM 3. NB	-	-	-
		Negation Syntax 3.				
S32	-	-	1. SVM 2. NB 3. KNN	1. CNN 2. LSTM		-
S33	Tokenization	-	1. SVM 2. AdaBoost	-	-	1. Hu & Liu's opinion lexicon
S34	-	-	-	-	-	-
S35	-	-	-	-	-	-
S36	1. Tokenization 2. Emoticon processing / 2. URL removal 3. Stop word removal	1. N-grams	1. SVM 2. LR / 2. NB	-	-	-
S37	-	1. TF-IDF / 1. Absolute term frequency	-	-	-	-
S38	-	-	1. SVM 2. NB 3. DT	-	-	1. SentiWordNet 2. Opinion lexicon 3. WordNet-Affect / 3. Multi-Perspective Question Answering

Note. 1./2. /3. = the most/ the second/ the third most common characteristic of SA method; when these are listed without the ranking numbers, their frequency was not clear from the review. '-' = no mention/insufficient or unsystematic description. (required) = the given SA method was an inclusion criterion for the review.

Table 5: Applications and	outcomes of SA reported in the selected reviews
---------------------------	---

Study ID	Application	Outcomes
S 1	-	
S2	Classifying public opinion on covid-19 vaccines using twitter data	76% of studies report higher positive than negative sentiment
S 3	-	Accuracy of results depends on multiple factors (e.g., pre-processing, input dataset).
		Multiple techniques may outperform a single technique.
S 4	Discovering public opinion about vaccines, understanding concerns about vaccines,	-

etc.

Study ID	Application	Outcomes
S5	Tracking epidemics, studying public response to outbreaks and to related interventions, etc.	-
S 6	Classifying/understanding public opinion on covid-19 vaccines	Some method comparisons: e.g., SVM and LR highly accurate, BERT outperforms ML models. Perception of covid vaccines varies by region
S7	-	Pros and cons of baseline methods listed
S8	About 50% of studies focused on real-world applications. Most common were politics (9%), marketing, advertising & sales (6%), technology industry (5%), finance (4%), film industry and healthcare (3% each).	Performance metrics from different studies that used the same dataset reported
S9	SA effectiveness (25%), MOOC content evaluation (15%), SA via social media posts and understanding course performance and dropouts (13% each), etc.	The course content was generally rated favorably by learners across reviews
S10	-	
S11	-	
S12	Most common: business and economy (37%) and social and politics domains (36%). Least common: education, health, and travel and tourism (3% each).	Model comparisons, e.g., SVM and NB compared in several studies, SVM achieved higher accuracy in 29 studies, NB had higher accuracy in 22 studies
S13	-	Pros and cons: Centralized methods have high precision, are scalable, and have better performance. Distributed approaches achieve low response time, excellent scalability, and better execution time, but in some cases, low accuracy.
S14	SA method development or enhancement in Malay	
S15		
S16	-	
S17	SA, fake reviews detection and predictive recommendation	-
S18	Analyzing opinions about teachers (81%), more general opinions about teachers, courses and institutions (13%) and opinions about institutions (6%).	Comparing a sub-set of 19 high-quality papers, SA performance has mostly improved over time, due to the recent advancements (deep learning models and NLP representation techniques).
S19	-	Context-based SA achieved on average 8-9% higher accuracy than SA methods not considering context and nearly 80% of studies showed the benefit of context compared to traditional SA
S20	SA method improvements, assisting in decision making, enhancing intelligent analytics and personalized web experience	-
S21	Market intelligence (41%), smart society services (22%), sub-component technology (13%), information and security analysis (11%), government intelligence (8%), business intelligence (4%)	-
S22	Opinion mining (57/85), travel patterns (19/85), method performance testing and visitation prediction (6/85 each), where SA was barely used in the travel patterns and method performance testing	-
S23	Most common: social media (59%), health services (10%), news and media (9%)	Deep learning methods tend to outperform classical classifiers
S24	-	

Study ID	Application	Outcomes
S25	Most common domains of the datasets were hotel reviews (43%) and book reviews	Studies using ML had better accuracy than studies with LB approaches, but LB studies
	(19%)	had better F-score than ML studies
S26	-	ML typically outperforms LB approaches for specific domains, but LB performs better in open domains (especially in emotion detection). DL approaches more adaptable to other domains, compared to ML
S27	Predicting stock market behavior	-
S28	Assessment of patient opinions on different treatments, including vaccinations and	
	drug therapies	
S29	-	-
S 30	Most common domains of the datasets were product, hotel and restaurant reviews	Due to diversity of the approaches in the review, comparison of similar techniques, datasets and languages was performed
S31	Identifying user behaviors in social networks, developing marketing strategies by assessing public attitudes toward products and services, analyzing opinions on news websites, etc.	General pros and cons of ML and LB methods listed: ML: more suitable for specific domains, affected by linguistic variations problems; LB: no training required, lacks context or domain-based classification ability
S32	-	
S33	Classifying opinions about a specific medication (70%), identifying adverse drug reactions (30%), analyzing sentiment dynamics in cancer forums (30%).	-
S34	Most common: method assessment (28%) customer reviews (16%), marketing & sales (12%), Identifying/locating/forecasting (9%)	-
S35	Using social media data to predict or gauge political behavior	ML-based SA tends to produce more precise predictions than LB SA, but typically explains less variance. Combination of ML and structural features of social network produces the most accurate predictions out of all individual approaches compared. Blogs were the best source of data for predicting political outcomes.
S36	-	SVM had the highest performance (33%), followed by LR and NB (17% each)
S 37	-	-
S38	Studying patient online communities around different health conditions, experiences of health care services (patient reviews), common obstacles for health-interventions	SVM outperformed NB (6 studies) and RF (3 studies), although SVM was also outperformed by NB (2 studies), maximum entropy and DT (1 study each).

Note. Percentages refer to the percentage of primary studies in each review. '-' = no mention/insufficient or unsystematic description.

3.3 Challenges discussed in the reviews

Diverse discussion points relating to challenges and areas of improvement in future studies on SA were discussed in our selected reviews. Here we outline the most discussed issues. Firstly, the characteristics of natural language data, such as slang, negation, and spelling errors were recognized as a challenge in 12 reviews. Particularly, sarcasm and irony were considered an issue for SA systems (6 reviews). The general need for SA resources was also voiced in several reviews, such as the need for larger and publicly available datasets (6 reviews) and lexicons for specific languages and domains (5 reviews). Another common theme discussed was the need for more studies and resources in languages other than English (10 reviews), including research efforts on SA in multilingual or code-switched (i.e., alternating between two or more languages in a conversation) settings.

Importantly, 15 reviews touched the topic of difficulties in SA method comparisons, either by acknowledging factors that influence method performance and how these factors vary across studies, by noting that performance metrics were reported rarely or in varied ways, or by suggesting solutions for improving method comparison in the future. More specifically, the need for standardization in SA research was discussed (13 reviews), particularly in terms of datasets used for evaluating SA methods (6 reviews). Other concerns relating to standardization focused on reporting (6 reviews), especially regarding performance metrics – several primary studies did not report these at all, or the variability of the metrics used across studies made quantitative comparisons between SA systems difficult. These commonly recognized issues in method comparisons and standardization may explain why outcomes of SA studies regarding methods were rarely reported or summarized in the included reviews.

3.4 Quality of the selected reviews

We assessed the methodological and reporting quality of the selected reviews against our quality assessment framework (Table 1). We also inspected which guidelines are commonly followed in conducting SA literature reviews, and whether the use of guidelines was related to the quality of the reviews. Based on our quality assessment of the selected reviews (Table 6, scoring for each individual review is available on OSF, file Quality_Assessment.xlsx, here), the methodological rigor in synthesizing SA literature is limited. This is seen most acutely in the reporting validity of screening and data extraction, the quality assessment of primary studies, in the critical assessment of the review itself (i.e., limitations), sampling, and pre-registration of the review. These methodological steps were either not conducted or reported at all, or they were not reported in sufficient detail in over 60% of the reviews. Conversely, research objectives, inclusion/exclusion criteria and search terms were generally reported adequately, in over 65% of the reviews. Below, we outline the most critical areas of the review quality and discuss these further in section 4.3.

Quality Assessment Criterion	Yes	Partly	No
Guidelines	24	8	6
Rationale	15	13	10

Quality Assessment Criterion	Yes	Partly	No
Objectives	33	5	0
Inclusion/Exclusion	38	-	0
Search Strategy: Study identification	33	5	0
Search Strategy: Search terms	26	7	5
Search Strategy: Search date	17	2	19
Included Studies	25	3	10
Validity of Screening: Methods	9	5	24
Validity of Screening: Inter-rater reliability	2	0	36
Validity of Data Extraction	3	6	29
Quality Assessment of the primary studies	10	3	25
Limitations	14	0	24
Sampling	7	0	31
Pre-registration	0	0	38

3.4.1Guidelines followed in the reviews.

A variety of guidelines for conducting a review were followed in the selected studies. The most mentioned guideline (13 reviews) was that of Kitchenham (2004) and its updated version Kitchenham & Charters (2007), which outlines steps in conducting a systematic review in software engineering. A further eight reviews applied the PRISMA protocol, and three studies followed other guidelines (Tranfield et al., 2003, Denyer & Transfield, 2009, Arksey & O'Malley, 2005). We inspected visually whether using a guideline was associated with improved quality of the reviews and if so, whether the type of guideline used was important. To this end, the reviews were grouped as those using a guideline (Yes) and those that did not (Partly and No, see Table 1). The reviews following a guideline were further grouped into those following Kitchenham's guidelines and those following the PRISMA framework – the most common guidelines adopted in our sample. The quality of the reviews in each of these four groups ("Yes", "Partly and No", "Kitchenham", and "PRISMA", see Figure 4) were quantified as the proportion of reviews scored as 'yes' in our quality assessment. As seen in Figure 4, while following existing guidelines generally resulted in a higher quality of the reviews than not using guidelines, this was not completely consistent, and the quality of the reviews remained low for several items even when guidelines were followed. Furthermore, the review quality was not clearly associated with a particular review guideline followed (Kitchenham or PRISMA).

3.4.2Search strategy and included studies.

The majority of the reviews reported appropriate search strategies and clearly defined search terms. However, the time of the search performed was not reported clearly in 19 of the reviews. This hinders attempts to replicate these literature searches. Furthermore, identifying some of the included primary studies was not possible from 10 of the reviews, which prevents verifying, assessing or replicating these reviews in full.

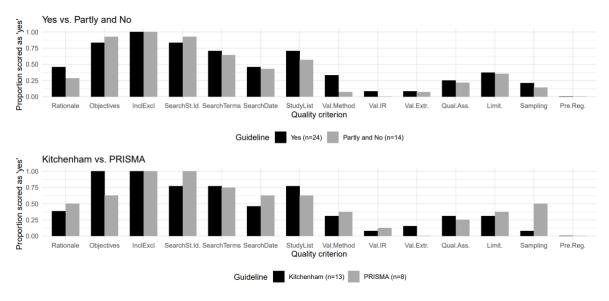


Figure 4: Proportion of reviews scored as 'yes' for each quality assessment criteria by guideline use (refer to Appendix C for a table containing the information in this bar plot)

3.4.3Validity of screening and data extraction.

Only nine reviews clearly reported the measures taken to ensure valid study screening, and only two studies included a measure of inter-rater reliability of this process. As study screening has an element of subjectivity to it, valid screening approaches (such as calibration exercises or involvement of multiple reviewers) are essential for minimizing errors and bias in the study selection process (e.g., Higgins et al., 2023; Kitchenham & Charters, 2007; Xiao & Watson, 2019). As these procedures were generally reported inadequately or not at all in our selected reviews, it is unclear how representative the samples of the primary studies are in these reviews. Furthermore, only three reviews provide a clear description of measures taken to ensure validity of data extraction from the primary studies. As data extraction is also a process that is prone to errors and bias, it should involve calibration exercises or the involvement of multiple reviewers (e.g., Higgins et al., 2023; Kitchenham & Charters, 2007; Xiao & Watson, 2019). As this step of the review process was generally neglected, the reliability of the outcomes in the selected reviews may be compromised due to this shortcoming.

3.4.4Quality assessment and limitations.

Quality assessment or risk of bias assessment of the selected primary studies can serve several functions, and it is recommended as the final stage of study screening or as a guide for interpreting findings (e.g., Higgins et al., 2023; Kitchenham & Charters, 2007; Xiao & Watson, 2019). Whether quality assessment was used for gaining a better picture of the potential limitations of the included studies or as a final screening for inclusion, this step of the review process was reported in only 14 reviews. This finding, coupled with the general lack of critical evaluation of the reviews themselves (reported in 10 reviews), indicates that methodological considerations do not receive enough attention in SA literature syntheses. As such, assessing the trustworthiness of the conclusions from these reviews is compromised.

3.4.5Sampling and pre-registration.

Only seven reviews contained some discussion of sampling, primarily in terms of data representativeness of online data. However, more critical considerations, such as risk of bias due to samples used in the primary studies were not discussed. Finally, pre-registration was not mentioned in any of the 38 reviews. As such, it is unclear how systematic the review processes were, particularly regarding whether methodological choices were pre-determined or made on an ad hoc basis. One of the benefits of pre-registering a review protocol is that it reduces the risk of bias during the review, for example in primary study inclusion (e.g., Higgins et al., 2023). Developing a protocol is also recommended in disciplines outside of medicine, although pre-registration is not considered mandatory (Kitchenham & Charters, 2007; Xiao & Watson, 2019).

3.5 Open science, reproducibility, and replicability

In addition to our quality assessment framework, we considered three important aspects of the reviews – the definitions of the core concept in the reviews (i.e., 'sentiment'), accessibility of the reviews and any shared material. Although these are not strictly required in some review guidelines (e.g., Kitchenham & Charters, 2007, cf. Page et al., 2021 for publicly available materials), they are nevertheless a crucial part of good scientific practices, as clear definitions of the concept of interest directly relates to construct validity of SA research (see section 4.1.1) and accessibility of the reviews and related materials promotes transparency and inclusivity of the information provided in the reviews.

3.5.1Definitions of sentiment.

Inspecting whether and how the core concept of sentiment was defined in the selected reviews, we found that this term was defined explicitly in only seven reviews (Kumar & Garg, 2020; Osorio Angel et al., 2021; Qazi et al., 2017). Although these definitions differed from one another, sentiment was typically described as a closely related term to opinion, attitude, emotion, feeling etc., while pointing out that these terms have subtle differences in their meanings. In 20 reviews, the meaning of sentiment was implied via description of what is analyzed in SA (e.g., Dalipi et al., 2021; Ghallab et al., 2020; Shamsi & Abdallah 2022). In these types of definitions, what was being analyzed differed across reviews, but was often equated with opinions (17 reviews), emotions (12 reviews), attitudes (9 reviews) or feelings (5 reviews). For instance, that SA is used "to analyze people's opinions and feelings about organizations, services provided, and products." (Shamsi & Abdallah 2022). The remaining 11 reviews provided uninformative, circular or no definitions for sentiment (e.g., Ahmad et al., 2018; de Oliveira Lima et al., 2018; Zunic et al., 2020). For instance, the aim of SA was described as "to automatically classify the sentiment expressed in a free text." (Zunic et al., 2020). Overall, our sample of reviews does not demonstrate consensus regarding how sentiment is defined. Explicit definitions of the term were rare, and the definitions (explicit or implied) differed from one another. However, several reviews appeared to equate sentiment with opinion, emotion, or attitude (see section 4.1.1 for discussion). These variances in definition and comprehension of what 'sentiment' actually is will have a knock-on impact regarding how we operationalize and thus measure sentiment, which is important for the inferences and conclusions made about people and data (Davidson, 2022).

3.5.2Accessibility of the reviews and related materials.

Out of 38 reviews, 20 were accessible from the publisher's website, and an additional four reviews were available from another source, e.g., as a pre-print. Full access to the remaining 14 articles was paywalled or subscription based. Only three reviews provided related material, such as details about the screening process or data extraction sheets. These were available upon request from authors for two reviews (Dalipi et al. 2021; Sharma et al. 2020) and provided as supplementary material for one review (He et al., 2021), which, however, was not an open access article. Overall, open science practices

were widely neglected in our sample of reviews. Nearly 40% of the reviews were not freely accessible, and over 90% of the reviews lacked any supporting material that would allow full assessment and replication of the reviews.

4 DISCUSSION

In this overview, we synthesized the key applications, methods, outcomes, and common challenges in SA research in digital spaces, and evaluated the quality of reviews in the field. Below, we focus on considering our findings relative to the validity of SA research, expanding on commonly raised challenges in SA research and discussing the quality of literature syntheses in the SA field. This is followed by recommendation for future research for SA and NLP more broadly. We then outline limitations of this overview and end this section with concluding remarks.

4.1 Validity in SA research

For a method to be useful, it must be valid. For the purposes of discussing validity in SA research, we focus on construct validity, i.e., whether the method measures the phenomenon or construct it was intended to measure (e.g., Cronbach & Meehl, 1955; Bollen, 2002), concurrent validity, i.e., whether the outcome of the method correlates with that of another accepted criterion (Cronbach & Meehl, 1955), and external validity, i.e., whether the method performance can be generalized to different settings and populations (e.g., Bracht & Glass, 1968; Campbell & Stanley, 2015).

4.1.1Construct validity.

The central concept SA systems aim to detect and classify is sentiment, which is not directly measurable (Bollen, 2002), but which should be adequately operationalized using measurable indicators of sentiment. Determining such indicators requires a clear definition of the concept of interest (Sjøberg & Bergersen, 2022). This has been largely neglected in SA literature, as no consensus on the definition of the core concepts exists. This is exemplified by our finding of missing or insufficient and diverse definitions for sentiment in the selected reviews (section 3.1.2). The lack of consensus in the terms used not only creates further incongruity in primary studies but also impacts synthesizing evidence in the field.

Munezero et al. (2014) provide an in-depth examination of concepts referring to subjectivity, such as affect, emotion, feeling, sentiment and opinion. These concepts often share synonyms in dictionary definitions, making it difficult to capture the exact differences and similarities of the phenomena these concepts refer to. Munzenero and colleagues (2014) describe how in psychological literature, more fine-grained definitions are suggested, which outline differences in the level of consciousness, duration of time and cultural influence associated with the subjective states. For example, sentiments are characterized as longer lasting and requiring an object, whereas emotions are shorter in duration and might be general rather than towards a particular object (e.g., waking up feeling sad for no clear reason). While these two subjective states are described as influenced by cultural context, opinions, by contrast, are defined as "personal interpretations of information that may or may not be emotionally charged" (Munzenero et al., 2014). Compared to these distinctions in psychological and related disciplines, more coarse measures of subjectivity appear to be adopted in NLP research, as demonstrated, for example, by commonly interchangeable use of the terms sentiment and opinion. This is why we also used both terms during our literature search, to capture as much of the relevant literature as possible.

The distinction between subjective states is not trivial when SA is used for predicting behavior, because different subjective states are associated with behavior in different ways. For example, stable attitudes are more predictive of behavior than those with less temporal stability (Doll & Ajzen, 1992; Glasman & Albarracín, 2006). Expressions of negative and positive mood online have also been shown to vary by circadian rhythm (Golder & Macy, 2011). Thus, operationalizing sentiment as any indication of subjectivity becomes problematic, as it adds noise to the analysis. For

instance, if both transient expressions of emotions and longer-lasting sentiments towards a political party are equated with sentiment in SA for political forecasting, this can lead to limited predictive power and misleading results. Hence, it is critical to have agreed-upon definitions and conceptualizations of latent constructs, such as sentiment, to ensure these are measured consistently. However, akin to much of psychology, which relies heavily on natural language for theory, measurement and conceptualization, the ability to generalize findings remains much to be desired (Yarkoni, 2020). This has a domino effect when we start to look at data from people digitally and at-scale, because the way in which people use and behave across various digital devices and services changes (Davidson & Joinson, 2021) and the affordances associated with digital engagement influence behavior (Brown et al., 2022). This complicates whether and how we can capture one's sentiment consistently and accurately.

In addition to coarse definitions of sentiment, operationalizing sentiment has largely consisted of binary (positive, negative) or three-class (positive, neutral, negative) approaches. However, finer-grained classification of subjectivity is necessary for many applications. For instance, investigations on the public view of the COVID-19 vaccines would benefit from more detailed categories of emotions, such as fear and anticipation, to inform the best strategies for increasing vaccine acceptance and trust, as also discussed in Karafillakis and colleagues (2021). As such, developing more valid and effective SA systems requires a clear understanding of what exactly these systems classify, and what level of detail is needed for the systems to effectively serve their purpose.

4.1.2Concurrent validity.

It is customary to compare the classification of SA systems to that of human annotators for a particular dataset, which can be considered an evaluation of the concurrent validity of the system. However, the accepted external criterion for SA method evaluation (i.e., the dataset) is not well-established in the field. Instead, varied datasets are used for testing SA systems, which severely compromises comparisons of different SA methods (as frequently discussed in our selected reviews, section 3.3). Lack of standardization in method evaluations ultimately hinders progress in SA research, as the relative success of different SA systems is crucial for informing further method development. Overlooking the importance of standardized method assessment risks misplaced trust in a system's capabilities as a result of inappropriate method evaluation, and misleading conclusions if unsuitable SA systems are applied in real-world settings.

Apart from a lack of consensus on which evaluation datasets to use, the quality of these datasets also varies, which further amplifies the differences in SA method assessments. That is, some datasets used as ground-truth are more reliable than others. For instance, employing user-annotated datasets (such as star ratings of product reviews) or crowdsourced datasets where each item is labelled by a single annotator are less reliable than agreement-based, multi-annotator datasets, where only unanimous or majority annotations for each item are included (Van Atteveldt et al., 2021). Even with multiple, trained annotators, the inter-annotator agreement likely remains low, especially for more complex constructs (e.g., anxious writing rather than angry or sad or worrisome; similar to how well we can identify sarcasm if we are not part of an ingroup). If we have labelled data that is not inherently reliable, any issues with these labels will feed into later training of SA systems. Further, it is important to note that cultural differences could easily come into play when labelling datasets, as the way in which emotions are described and expressed can differ between cultures (Jackson et al., 2019; Mesquita et al., 2016).

Even though several benchmark datasets for different SA tasks exist, such as the SemEval series (e.g., Pontiki et al., 2016; Rosenthal et al., 2017), Stanford Sentiment Treebank (Socher et al., 2013), and STS-Gold (Saif et al., 2013), researchers may opt to not use them for several reasons, such as their unsuitability for the specific task, language or domain of a particular SA system, or if the research targets a specific group online. This issue can be further exacerbated by the

increased difficulty to obtain digital data from some online platforms, where APIs are being monetized and data access being restricted (Davidson et al., 2023). Further, it is not uncommon for digital platforms to restrict the use of data. For example, Reddit does not allow employing user-generated content for training data for machine learning, while X no longer allows inferring characteristics (e.g., political affiliation, health statuses, sexual orientation) on the individual level using their data (Davidson et al., 2023).

4.1.3External validity.

This dimension of validity, relating to the generalizability of a method, is also largely neglected in SA research (Wijnhoven & Bloemen, 2014). A focus on external validity is particularly crucial when a method is applied in domains in which it was not developed or evaluated (van Atteveldt et al., 2021). For instance, investigations on general-purpose SA classifiers applied in the medical field point to high inconsistencies in method validity (He & Zheng, 2019; Weissman et al., 2019). While developing a general SA system may not even be a feasible goal due to differences in domains, cultural expressions of subjectivity (section 4.2.3) and linguistic variation in online communities (section 4.2.2), external validity of SA systems requires much more attention from the research community, so that the scope of each system is well understood and only applied in appropriate settings.

Our overview shows employment of homogenous online data sources (Twitter), language (English) and modality (text), which likely hinders the generalizability of findings from method assessments. This is because user demographics differ across social media platforms (e.g., Auxier & Anderson, 2021; Duggan & Brenner, 2013) and linguistic norms differ across online communities (Lucy & Bamman, 2021). As such, a well-performing SA system in one linguistic context may not be suitable in another (see section 4.2.2). Therefore, more comprehensive method evaluations are needed, especially regarding the types of datasets used. As SA systems are typically not tested with a variety of datasets and across domains, this likely leads to overestimation of the systems' success. Similar observations have been made about evaluation of NLP systems more generally. For instance, evaluation datasets are often "clean" (e.g., without misspellings), and as such do not resemble the type of data systems should handle in real life scenarios (Belinkov & Bisk, 2018; Rychalska et al., 2019).

4.2 Challenges in SA research

The most commonly mentioned challenges for SA research in our selected reviews were specific characteristics of the natural language (e.g., sarcasm, variations in spelling), need for more non-English resources (such as publicly available lexicons and datasets) and, most importantly, the need for standardization in SA research. The lack of standardization was discussed in terms of method evaluation metrics, evaluation datasets and reporting. Below, we discuss these challenges.

4.2.1Sarcasm.

A common challenge recognized in SA research is detecting sentiment from utterances using figurative language, such as sarcasm (e.g., Kastrati et al., 2021; Kumar & Garg, 2020; Poria et al., 2023). This is because sarcastic comments often express the opposite sentiment to what a literal interpretation of the comment might suggest. For instance, a comment "I love this phone, it only worked for two hours!" only contains positive words, yet the sentiment it conveys is negative. Given the background knowledge that phones are expected to last longer than two hours suggests that the comment was intended to ridicule the quality of the phone rather than praise it. The human ability to correctly interpret sarcastic expressions often relies on this type of background knowledge, or world knowledge (i.e., extra-linguistic information about entities, concepts, relationships, and facts about the world). Drawing from what is known about human language processing is likely beneficial for developing more efficient sarcasm detection in NLP systems. For example, the influence of world

knowledge in human language processing is demonstrated in psychological research on human sarcasm comprehension, which points to an involvement of a variety of contextual cues, such as social-cultural stereotypes regarding gender (Colston & Lee, 2004) and occupation (Katz & Pexman, 1997; Pexman & Olineck, 2002). These stereotypes are used as an aid in interpreting potentially sarcastic messages, e.g., that males are more likely to use sarcasm, or that comedians are more likely to use irony than doctors. This type of world knowledge, formed based on personal and cultural experience, is typically not available in world knowledge implemented in NLP systems, via knowledge bases, such as Wikidata (Vrandečić & Krötzsch, 2014), ConceptNet (Liu & Singh, 2004) and Atomic (Sap et al., 2019).

Apart from world knowledge, accurate interpretation of sarcasm often requires wider context than the comment or sentence of interest. For instance, determining whether the comment "he sure played well!" is sarcastic requires further context, such as "his team lost today". Sarcasm detection is particularly challenging in online content such as tweets, where contextual cues facilitating correct interpretation are often lacking due to limited length of the content.

Thus, development of more accurate NLP systems could mean 1) additional, psychologically grounded contextual/user information utilized in enhancing the reliability of sarcasm detection and 2) world knowledge representations that capture more nuanced relationships between concepts, such as those acquired in a particular cultural context.

4.2.2Linguistic variation.

Language use in digital spaces is diverse and varies across different online platforms and communities (Lucy & Bamman, 2021; Nguyen et al., 2016). For instance, different subreddits contain specific communication norms and specialized lingo that might be difficult to comprehend by individuals outside of the community (Robards, 2018). These community-specific language and specialized terms pose a challenge to accurate sentiment extraction if inappropriate SA resources are used. For instance, untrained or untuned language models would likely be less effective in these settings, leading to inaccurate predictions.

Apart from online language being diverse, it is also dynamic. That is, language and linguistic norms within online language communities are constantly evolving (Al-Kadi et al., 2018; Danescu-Niculescu-Mizil et al., 2013). It is therefore important to consider when the used SA resources were developed and whether the linguistic style or norms have changed since then in the intended target population. Updating resources such as lexicons and training data are important considerations in SA research and relevant aspects to report for the adequate evaluation of SA studies.

Analyzing online content is also challenging due to it containing non-standard spelling, vocabulary and syntax. Increasing the accuracy of automatic text analysis in the presence of these variations of language has been approached with normalization, that is, converting non-standard language into standard language (e.g., "imma" into "I'm going to"). However, it is not straightforward to determine where the boundaries of non-standard language lie and what exactly the standard language that online content should conform to. For instance, should "flvr" be converted in to "flavor" or "flavour"? (Eisenstein, 2013). It is also worth asking whether the process of normalization results in excluding information embedded in linguistic style that may carry meaning, such as signaling identity (Nguyen et al., 2016).

Indeed, some commonly adopted approaches in SA research may in fact hinder the ultimate goal of detecting subjective states from the content of interest. For example, stop word removal is a frequently performed pre-processing step, during which function words, such as articles (a, the), pronouns (I, he, she) and prepositions (in, on, at) are removed from the data. However, removing function words excludes potentially valuable information for the task at hand. For instance, there is evidence to suggest that the frequency of using the first person singular ("I") is a better indicator of a depressed state than analysis of negative emotion words (Chung & Pennebaker, 2011), consistent with psychological evidence linking depression/negative affect with self-focus (e.g., Pyszczynski & Greenberg, 1987; Mor & Winquist, 2002). Drawing from

literature in psychological research on the purpose of function words and what they can reveal about subjective states of language users could thus be highly informative. Before function words are disregarded as noise, it would be wise to reconsider in which situations they might add to the efficiency and accuracy of NLP systems.

4.2.3Non-English language resources.

Our work suggests that SA has mainly been applied in English online content and, more recently, in Arabic. A focus on English is a common finding in other literature syntheses on SA (e.g., Cui et al., 2023; Ligthart et al., 2021), as well as in NLP research more generally (e.g., Blasi et al. 2022; Joshi et al., 2020). As NLP technologies occupy an increasingly significant place in today's societies, neglecting low-resource languages in this development risks silencing less central communities and hindering representation of diverse voices. For example, research in the field of international relations is largely reduced to Western- and Anglo-centric investigations, due to limited non-English language resources (Windsor, 2022). As another example, when NLP solutions provide more accurate results in resource-rich languages, the utility of technological innovation mostly serves the members of the larger language communities, creating inequality in access to economic opportunities (Weidinger et al., 2021).

In SA research, attempts to by-pass the lack of resources in certain languages has been to use machine translation, although there is some evidence suggesting that this approach decreases the quality of SA, compared to language-specific SA (e.g., Balamurali et al., 2013; Saadany & Orašan, 2020). Furthermore, the availability of language resources remains an issue in machine translation, particularly for low-resource language-pairs, hindering development of quality translation as well as the evaluation of it (see Haddow et al., 2022 for a survey). A related challenge is that concepts and their relationships are culture-specific and language-specific. As relationships between concepts differ across languages, translation equivalents may be used in different situations across languages, including concepts communicating emotion (e.g., Kollareth et al., 2018; Jackson et al., 2019). This highlights the complexity of SA across languages and suggests that mere parallel datasets for machine translation are not enough, as these mostly lack the culture-specific aspects of the given language (e.g., Akinade et al., 2023; Yao et al., 2023).

Whether increasing language diversity in NLP research is attempted by more developed machine translation or language-specific resources, these endeavors require more involvement from agents with expertise in the target languages. Some promising approaches for this are Nekoto and colleagues' (2020) participatory research in African languages, in which the participants contributed to different stages of the language resource development pipeline, such as dataset curation and benchmarking. Importantly, this project also included knowledge sharing and mentorship between international researchers and the participants with expertise in the local languages. Together these elements of the project addressed both the need for NLP technology know-how in low-resource language communities as well as the need for language and cultural expertise in each point of the language resource development.

4.2.4Lack of standardization in method evaluation.

Apart from a lack of consensus on the evaluation datasets that should be used in SA research (discussed in section 4.1.3), the field needs standardized procedures for method evaluation in general. This includes performance metrics used and the level of detail in reporting in SA studies (section 3.3). Inconsistent evaluation procedures and insufficient reporting of SA systems not only prevent appropriate comparison of these systems, but also the accumulation of knowledge, as replication of different studies, or further development of different systems is rendered impossible in the absence of sufficient information. This is exemplified with our finding that, for instance, pre-processing steps were not reported in sufficient detail in majority of the reviews, which may be indicative of neglecting the importance of this information, or

insufficient reporting in the primary studies. These issues are prevalent in NLP field more broadly (e.g., Escartín et al., 2021; Fokkens et al., 2013; Van Miltenburg et al., 2021).

Furthermore, a deeper understanding of how different NLP systems perform and where their weaknesses lie requires method evaluation that goes beyond commonly used performance metrics (e.g., precision, recall, accuracy, F1-score, etc.). This is needed both for more realistic assessment of the systems' capabilities as well as more informative diagnostics of the systems (Ribeiro et al., 2020). For instance, detailed error analysis can offer valuable insights into when NLP systems fail, which areas of method improvement should be focused on next, and whether the errors produced by an NLP system are qualitatively similar to errors made by humans (for error analysis in SA research, see, for example, Xing et al., 2020; Zimbra et al., 2018). Apart from error analysis, more comprehensive evaluation frameworks have been developed, with focus on general linguistic capabilities of systems (Ribeiro et al., 2020) or their robustness for handling naturally occurring noise in real-life data (Rychalska et al., 2019). These types of evaluation processes should be adopted as a default approach in NLP studies, in order to achieve more reliable method assessment and to maximize the information value from method evaluations.

4.3 Methodological quality of literature reviews in SA

With the large and increasing volume of literature on SA, systematic literature reviews in this area are undoubtedly needed. However, the reviews should be conducted with adequate methodological rigor and transparency to avoid inaccurate representation of the accumulated knowledge in the field. The methodological rigor required in systematic reviews is essential for reducing bias (Higgins et al., 2023) and for allowing evaluation and replication of the reviews (Kitchenham & Charters, 2007; Xiao & Watson, 2019).

The methodological shortcomings we found in SA literature reviews (reported in section 3.4) raise concerns about the extent of bias introduced at different stages of the review process, such as sampling primary studies. These shortcomings also cast doubt on the reliability of the findings in the reviews, making interpretation of the conclusions from these reviews problematic. Furthermore, the issues of methodological transparency may render replication attempts impossible, thus impeding scientific progress and leading to wasted research efforts and resources (sections 3.4 and 3.5).

As researchers and policy makers rely on high quality overviews of the current state-of-the-art, unreliable systematic reviews risk misplaced research efforts and misguided policies. For instance, employing SA methods to inform government decision making without accurate knowledge of the capabilities and limitations of these methods can lead to initiatives that do not yield meaningful outcomes, thus wasting taxpayers' money and government resources. In public health, misguided policies can have direct health consequences. For example, they may lead to delayed or inappropriate responses to health crises, inadequate support service allocation, or insufficient public health measures, potentially causing harm or loss of life. These examples highlight the potential consequences of low methodological quality in SA literature reviews, and why reliable literature syntheses are paramount for evidence-based decisions on if and when to employ SA in real-life applications.

We found methodological shortcomings in several reviews, regardless of whether or which guidelines (e.g., PRISMA, Kitchenham & Charters, 2007) were followed in conducting the review. Kitchenham and colleagues (2009) also found that the quality of literature reviews in software engineering was not related to whether these reviews cited review guidelines or not. It is unclear why the quality of many reviews in these fields appears to not benefit from consulting review guidelines. This may be due to lack of expertise in review methodology or difficulties in adapting quality criteria from guidelines in different disciplines. We acknowledge that different guidelines contain different requirements for conducting a review, and that our framework for quality assessment borrows heavily from medical and health research standards (e.g.,

PRISMA). However, many of these standards of quality could be applied in SA research, either directly or with minor adaptations. It is also worth noting that the most common issues identified via application of our quality assessment framework are requirements included in review guidelines for different disciplines, such as medical and health research (Higgins et al., 2023), software engineering (Kitchemham & Charters, 2007) and planning research (Xiao & Watson, 2019).

Different publication outlets also differ in the requirements for methodological rigor, which also adds to the variability in the quality of published reviews. Some obstacles in full reporting of reviews may stem from journals' restrictions in word count or supplementary materials (Page & Moher, 2017). In fields like SA research, the issue of review quality is likely also related to the lack of widely accepted standards for reviews. Even in the case of the PRISMA reporting standards, which is widely adopted in the health and medical fields, the adherence to the reporting standards was still found suboptimal in MEDLINE publications (Page & Moher, 2017). To remedy the situation, Page and Moher suggested up-dated and clearer guidelines as well as more intense endorsement of the PRISMA statement by journals. Similarly, Stevens and colleagues (2014) point out that how journals endorse the use of guidelines is unknown, and that one possibility for ensuring adherence to guidelines would be to require reviewers to check this during peer-review process. Review and reporting guidelines have a longer history and widespread acceptance in health and medical fields, yet adherence to these guidelines still has room for improvement. Research in SA clearly has even further to go, but some of the ideas outlined above for improving adherence to review guidelines could also be implemented in the SA context, such as stricter methodological requirements evaluated as part of the peer-review process.

4.4 Future directions

We have discussed SA in digital spaces particularly regarding insufficient focus on different types of validity of SA research, specific challenges in SA and limited methodological and reporting quality of literature syntheses on SA.

Future work in SA should draw more heavily from psychology and related fields for clearer and more suitable definitions and operationalization of subjectivity terms of interest. Several challenges in SA due to the nature of natural language should also be re-considered from a more psychologically grounded perspective – for instance, what information is lost when normalization and stop word removal are applied to data, or how sarcasm detection could be improved. Approaching SA problems from a multidisciplinary perspective would mean not only that development of SA systems should draw from psychological research, but also that psychological research should target questions relevant to SA system development. These joint efforts would at best lead to advancement of the goals in each field. We further urge researchers to consider the variability in online data, both in terms of platform, group, and cultural differences, and in terms of change over time. At the very least, this should involve documenting these aspects of data, to allow more informed decisions regarding the appropriateness of their use in different contexts.

There is a need for commonly accepted benchmark datasets, which should be from varied sources and representative of the real-world online data (i.e., data from different online platforms and language communities, which contain misspellings and other commonly occurring characteristics of natural language in digital spaces). If suitable evaluation sets are not available, then appropriate, multi-rater annotated datasets should be created and made publicly available to allow further comparisons and thus aid moving the field forward rather than creating further fragmentation in the field.

Research in SA is plagued with non-standard and often shallow evaluations of the SA systems. For the field to move towards better understanding of the best performing and appropriate SA methods, far more focus on comprehensive and informative testing of SA systems is needed. As some examples, this could include detailed error analysis as a part of any SA study, as well as stricter requirements for full reporting and open data/code, endorsed by publication outlets.

At present, as no broadly recognized guidelines exist specifically for SA research, or NLP research more generally, development of such a guideline is paramount for improving the methodological and reporting quality in these fields. This type of guideline should include items relevant particularly for NLP work, such as detailed requirements for how to report datasets, pre-processing procedures, characteristics of the algorithms and ground truth. In the absence of a comprehensive guideline, a starting point for these improvements would be to follow existing recommendations for a dataset (Gebru et al., 2021) and model documentation (Mitchell et al., 2019). Guidelines for literature reviews should also take the specific characteristics of the field into account, to provide clear and easily applied methodology for researchers that may not be experts in literature synthesis. Another avenue for improving the quality of reviews (and primary studies) in NLP research is stricter methodological requirements as part of the peer-review process, as suggested for health research by Stevens and colleagues (2014).

4.5 Limitations

Systematic reviews arise when there is a need or a certain amount of evidence that warrants performing a review on a particular topic. As our overview only included systematic reviews, the topics covered here are limited to the areas of SA that have been reviewed thus far. As such, we cannot provide a complete picture of SA, particularly regarding application areas, for which we recommend the reader to consult recent reviews with particular focus on application areas (e.g., Cui et al., 2023; Kumar & Sharma, 2017; Mäntylä et al., 2018). Similarly, this overview does not represent all tasks in SA, which, as noted by Poria et al. (2023) include most of the core problems tackled by NLP in general, such as fake review detection, negation processing and domain adaptation, to name a few.

The balance between inclusion of high-quality reviews and synthesizing a representative sample of the literature is often difficult to find. This was also the case in the current overview, where our criteria for the quality of the reviews occasionally resulted in difficult decisions regarding the inclusion of reviews – some otherwise interesting works were excluded due to this and may be worth considering in broader overviews in this area. Some such reviews are Adak and colleagues' (2022) review focusing on deep learning and explainable AI used for SA on customer reviews, Kumar and colleagues' (2021) review in text mining, which included automated analyses to investigate the application domains and thematic foci of the reviews, and the review by Genc-Nayebi and Abran (2017) on text mining in mobile app store reviews.

Similarly, our focus on SA in online spaces resulted in exclusion of reviews or surveys that may still be relevant (e.g., Alshuwaier et al., 2022; Alyami et al., 2022; Mehraliyev et al., 2022), especially given that a large portion of SA research today is conducted using online content (Ligthart et al., 2021; Palanivinayagam et al., 2023), which may lead to authors not explicitly mentioning online data in the article's title or abstract.

4.6 Conclusion

Sentiment analysis research is a dynamic field, characterized by its diverse methodologies and wide-ranging application domains, with great promise for harnessing the rich information available in digital environments. Before we can fully embrace the potential of sentiment analysis, however, various challenges need to be addressed. These include thorough evaluation and comparison of methods, careful consideration of the scope of the methods (such as the appropriate domain and populations the methods are applied to) and commitment to sound methodological procedures and transparent reporting in both primary studies and literature reviews. These improvements should facilitate progress in the field and generate SA methodology that can be used in real-world settings with confidence and accountability.

ACKNOWLEDGMENTS

This work has been funded by the UK Government awarded to BID & JH. The funders had no role in study design, data collection and analysis, decision to publish, or preparation of the manuscript.

REFERENCES

Abdu, S. A., Yousef, A. H., & Salem, A. (2021). Multimodal video sentiment analysis using deep learning approaches, a survey. Information Fusion, 76, 204-226.

- Adak, A., Pradhan, B., & Shukla, N. (2022). Sentiment analysis of customer reviews of food delivery services using deep learning and explainable artificial intelligence: Systematic review. Foods, 11(10), 1500.
- Akinade, I., Alabi, J., Adelani, D., Odoje, C., & Klakow, D. (2023). \$\mathcal {E} \$ KÚ [MASK]: Integrating Yorùbá cultural greetings into machine translation. arXiv e-prints, arXiv-2303.
- Al-Kadi, A. M. T., & Ahmed, R. A. (2018). Evolution of English in the internet age. Indonesian Journal of Applied Linguistics, 7(3), 727-736.
- Alm, C. O., Roth, D., & Sproat, R. (2005, October). Emotions from text: machine learning for text-based emotion prediction. In Proceedings of human language technology conference and conference on empirical methods in natural language processing (pp. 579-586).
- Alshuwaier, F., Areshey, A., & Poon, J. (2022). Applications and Enhancement of Document-Based Sentiment Analysis in Deep learning Methods: Systematic Literature Review. Intelligent Systems with Applications, 15, 200090.
- Alyami, S., Alhothali, A., & Jamal, A. (2022). Systematic literature review of Arabic aspect-based sentiment analysis. Journal of King Saud University-Computer and Information Sciences, 34(9), 6524-6551.
- Arksey, H., & O'Malley, L. (2005). Scoping studies: towards a methodological framework. International journal of social research methodology, 8(1), 19-32.
- Asghar, M. Z., Khan, A., Ahmad, S., & Kundi, F. M. (2014). A review of feature extraction in sentiment analysis. Journal of Basic and Applied Scientific Research, 4(3), 181-186.

Auxier, B., & Anderson, M. (2021). Social media use in 2021. Pew Research Center, 1, 1-4.

- Balamurali, A., Khapra, M. M., and Bhattacharyya, P. (2013). Lost in translation: viability of machine translation for cross language sentiment analysis. In Computational Linguistics and Intelligent Text Processing: 14th International Conference, CICLing 2013, Samos, Greece, March 24-30, 2013, Proceedings, Part II 14 (pp. 38-49). Springer Berlin Heidelberg.
- Bangyal, W. H., Qasim, R., Rehman, N. U., Ahmad, Z., Dar, H., Rukhsar, L., ... & Ahmad, J. (2021). Detection of fake news text classification on COVID-19 using deep learning approaches. Computational and mathematical methods in medicine, 2021, 1-14.
- Belinkov, Y., & Bisk, Y. (2018, February). Synthetic and Natural Noise Both Break Neural Machine Translation. In International Conference on Learning Representations.
- Blasi, D., Anastasopoulos, A., & Neubig, G. (2022, May). Systematic Inequalities in Language Technology Performance across the World's Languages. In Proceedings of the 60th Annual Meeting of the Association for Computational Linguistics (Volume 1: Long Papers) (pp. 5486-5505).
- Bollen K. A. Latent Variables in Psychology and the Social Sciences. Annual Review of Psychology. 2002;53(1):605-34.
- Bollen, J., Mao, H., & Zeng, X. (2011). Twitter mood predicts the stock market. Journal of computational science, 2(1), 1-8.
- Bougioukas, K. I., Diakonidis, T., Mavromanoli, A. C., & Haidich, A. B. (2023). ccaR: a package for assessing primary study overlap across systematic reviews in overviews. Research Synthesis Methods, 14(3), 443-454.
- Bracht, G. H., & Glass, G. V. (1968). The external validity of experiments. American educational research journal, 5(4), 437-474.
- Brown, O., Smith, L. G., Davidson, B. I., & Ellis, D. A. (2022). The problem with the internet: An affordance-based approach for psychological research on networked technologies. Acta Psychologica, 228, 103650.
- Caird, J., Sutcliffe, K., Kwan, I., Dickson, K., & Thomas, J. (2015). Mediating policy-relevant evidence at speed: are systematic reviews of systematic reviews a useful approach?. Evidence & Policy, 11(1), 81-97.
- Campbell, D. T., & Stanley, J. C. (2015). Experimental and quasi-experimental designs for research. Ravenio books.
- Chalmers, I. (1993). The Cochrane collaboration: preparing, maintaining, and disseminating systematic reviews of the effects of health care. Annals of the New York Academy of Sciences, 703, 156-63.
- Chen, L., Baird, A., & Straub, D. (2019). Why do participants continue to contribute? Evaluation of usefulness voting and commenting motivational affordances within an online knowledge community. Decision Support Systems, 118, 21-32
- Christodoulou, E., Ma, J., Collins, G. S., Steyerberg, E. W., Verbakel, J. Y., & Van Calster, B. (2019). A systematic review shows no performance benefit of machine learning over logistic regression for clinical prediction models. Journal of clinical epidemiology, 110, 12-22
- Chung, C., & Pennebaker, J. (2011). The psychological functions of function words. In Social communication (pp. 343-359). Psychology Press
- Cochrane, A. L. (1972). Effectiveness and efficiency: random reflections on health services.
- Colston, H. L., & Lee, S. Y. (2004). Gender differences in verbal irony use. Metaphor and Symbol, 19(4), 289-306.

Cronbach, L. J., & Meehl, P. E. (1955). Construct validity in psychological tests. Psychological bulletin, 52(4), 281.

Crossley, S., Paquette, L., Dascalu, M., McNamara, D. S., & Baker, R. S. (2016, April). Combining click-stream data with NLP tools to better understand MOOC completion. In Proceedings of the sixth international conference on learning analytics & knowledge (pp. 6-14).

- Cui, J., Wang, Z., Ho, S. B., & Cambria, E. (2023). Survey on sentiment analysis: evolution of research methods and topics. Artificial Intelligence Review, 1-42.
- Danescu-Niculescu-Mizil, C., West, R., Jurafsky, D., Leskovec, J., & Potts, C. (2013, May). No country for old members: User lifecycle and linguistic change in online communities. In Proceedings of the 22nd international conference on World Wide Web (pp. 307-318).

Davidson, B. I. (2022). The crossroads of digital phenotyping. General Hospital Psychiatry, 74, 126-132.

- Davidson, B. I., & Joinson, A. N. (2021). Shape shifting across social media. Social Media+ Society, 7(1), 2056305121990632.
- Davidson, B.I., Wischerath, D., Racek, D., Parry, D.A., Godwin, E., Hinds, J., van der Linden, D., Roscoe, J.F., Ayravainen, L., Cork, A.G. (2023). Platformcontrolled social media APIs threaten Open Science. Nature Human Behaviour. http://dx.doi.org/10.1038/s41562-023-01750-2
- De Souza, C. S., & Preece, J. (2004). A framework for analyzing and understanding online communities. Interacting with computers, 16(3), 579-610.
- Doll, J., & Ajzen, I. (1992). Accessibility and stability of predictors in the theory of planned behavior. Journal of personality and social psychology, 63(5), 754.
- Duggan, M., & Brenner, J. (2013). The demographics of social media users, 2012 (Vol. 14). Washington, DC: Pew Research Center's Internet & American Life Project.
- Denyer, D., & Tranfield, D. (2009). Producing a systematic review. In D. A. Buchanan & A. Bryman (Eds.), The Sage handbook of organizational research methods (pp. 671–689). Sage Publications Ldt.
- Eisenstein, J. (2013, June). What to do about bad language on the internet. In Proceedings of the 2013 conference of the North American Chapter of the association for computational linguistics: Human language technologies (pp. 359-369).

Escartín, C. P., Lynn, T., Moorkens, J., & Dunne, J. (2021). Towards transparency in NLP shared tasks. arXiv preprint arXiv:2105.05020.

- Evans, D. (2003). Hierarchy of evidence: a framework for ranking evidence evaluating healthcare interventions. Journal of clinical nursing, 12(1), 77-84.
- Faes, L., Liu, X., Wagner, S. K., Fu, D. J., Balaskas, K., Sim, D. A., ... & Denniston, A. K. (2020). A clinician's guide to artificial intelligence: how to critically appraise machine learning studies. Translational vision science & technology, 9(2), 7-7.
- Fokkens, A., Van Erp, M., Postma, M., Pedersen, T., Vossen, P., & Freire, N. (2013, August). Offspring from reproduction problems: What replication failure teaches us. In Proceedings of the 51st Annual Meeting of the Association for Computational Linguistics (Volume 1: Long Papers) (pp. 1691-1701).
- Fried, E. I. (2017). The 52 symptoms of major depression: Lack of content overlap among seven common depression scales. Journal of affective disorders, 208, 191-197.
- Gates, M., Gates, A., Pieper, D., Fernandes, R. M., Tricco, A. C., Moher, D., ... & Hartling, L. (2022). Reporting guideline for overviews of reviews of healthcare interventions: development of the PRIOR statement. bmj, 378.
- Gebru, T., Morgenstern, J., Vecchione, B., Vaughan, J. W., Wallach, H., Iii, H. D., & Crawford, K. (2021). Datasheets for datasets. Communications of the ACM, 64(12), 86-92.
- Genc-Nayebi, N., & Abran, A. (2017). A systematic literature review: Opinion mining studies from mobile app store user reviews. Journal of Systems and Software, 125, 207-219.
- Giachanou, A., & Crestani, F. (2016). Like it or not: A survey of twitter sentiment analysis methods. ACM Computing Surveys (CSUR), 49(2), 1-41.
- Glasman, L. R., & Albarracín, D. (2006). Forming attitudes that predict future behavior: a meta-analysis of the attitude-behavior relation. Psychological bulletin, 132(5), 778.
- Golder, S. A., & Macy, M. W. (2011). Diurnal and seasonal mood vary with work, sleep, and daylength across diverse cultures. Science, 333(6051), 1878-1881.
- Haddow, B., Bawden, R., Barone, A. V. M., Helcl, J., & Birch, A. (2022). Survey of low-resource machine translation. Computational Linguistics, 48(3), 673-732.
- He, L., & Zheng, K. (2019). How do general-purpose sentiment analyzers perform when applied to health-related online social media data?. Studies in health technology and informatics, 264, 1208.
- Higgins J.P.T., Thomas J., Chandler J., Cumpston M., Li T., Page M.J., Welch V.A. (editors). Cochrane Handbook for Systematic Reviews of Interventions version 6.4 (updated August 2023). Cochrane, 2023. Available from www.training.cochrane.org/handbook.
- Hinds, J., Parkhouse, T., & Hotchin, V. (2021). Assessing the quality of studies using machine learning for personality assessment: A systematic review.
- Horwitz, A. V. (2010). An overview of sociological perspectives on the definitions, causes, and responses to mental health and illness. A handbook for the study of mental health, 6-19.
- Huddar, M. G., Sannakki, S. S., & Rajpurohit, V. S. (2021). Attention-based multi-modal sentiment analysis and emotion detection in conversation using RNN.
- Hunt, H., Pollock, A., Campbell, P., Estcourt, L., & Brunton, G. (2018). An introduction to overviews of reviews: planning a relevant research question and objective for an overview. Systematic reviews, 7(1), 1-9.
- Iwendi, C., Mohan, S., Ibeke, E., Ahmadian, A., & Ciano, T. (2022). Covid-19 fake news sentiment analysis. Computers and electrical engineering, 101, 107967
- Jackson, J. C., Watts, J., Henry, T. R., List, J. M., Forkel, R., Mucha, P. J., ... & Lindquist, K. A. (2019). Emotion semantics show both cultural variation and universal structure. Science, 366(6472), 1517-1522.
- Joshi, P., Santy, S., Budhiraja, A., Bali, K., & Choudhury, M. (2020, July). The State and Fate of Linguistic Diversity and Inclusion in the NLP World. In Proceedings of the 58th Annual Meeting of the Association for Computational Linguistics (pp. 6282-6293).

- Karafillakis, E., Martin, S., Simas, C., Olsson, K., Takacs, J., Dada, S., & Larson, H. J. (2021). Methods for social media monitoring related to vaccination: systematic scoping review. JMIR public health and surveillance, 7(2), e17149.
- Kastrati, Z., Dalipi, F., Imran, A. S., Pireva Nuci, K., and Wani, M. A. (2021). Sentiment Analysis of Students' Feedback with NLP and Deep Learning: A Systematic Mapping Study. Appl. Sci. 11, 3986. doi:10.3390/app11093986
- Katz, A. N., & Pexman, P. M. (1997). Interpreting figurative statements: Speaker occupation can change metaphor to irony. Metaphor and Symbol, 12(1), 19-41.
- Kitchenham, B. (2004). Procedures for performing systematic reviews. Keele, UK, Keele University, 33(2004), 1-26.
- Kitchenham, B., Brereton, O. P., Budgen, D., Turner, M., Bailey, J., & Linkman, S. (2009). Systematic literature reviews in software engineering–a systematic literature review. Information and software technology, 51(1), 7-15.
- Kitchenham, B., & Charters, S. (2007). Guidelines for performing systematic literature reviews in software engineering. (Publication No. EBSE-2007-01) Keele University, University of Durham. https://www.elsevier.com/__data/promis_misc/525444systematicreviewsguide.pdf
- Kollareth, D., Fernandez-Dols, J. M., & Russell, J. A. (2018). Shame as a culture-specific emotion concept. Journal of Cognition and Culture, 18(3-4), 274-292.
- Kumar, S., Kar, A. K., & Ilavarasan, P. V. (2021). Applications of text mining in services management: A systematic literature review. International Journal of Information Management Data Insights, 1(1), 100008.
- Landis, J. R., & Koch, G. G. (1977). The measurement of observer agreement for categorical data. biometrics, 159-174.
- Ligthart, A., Catal, C., & Tekinerdogan, B. (2021). Systematic reviews in sentiment analysis: a tertiary study. Artificial Intelligence Review, 1-57.
- Lim, N. (2016). Cultural differences in emotion: differences in emotional arousal level between the East and the West. Integrative medicine research, 5(2), 105-109.
- Liu, H., & Singh, P. (2004). ConceptNet-a practical commonsense reasoning tool-kit. BT technology journal, 22(4), 211-226.
- Lucy, L., & Bamman, D. (2021). Characterizing English variation across social media communities with BERT. Transactions of the Association for Computational Linguistics, 9, 538-556.
- MacKenzie, H., Dewey, A., Drahota, A., Kilburn, S., Kalra, P., Fogg, C., & Zachariah, D. (2012). Systematic reviews: what they are, why they are important, and how to get involved. Journal of Clinical and Preventive Cardiology, 1(4), 193-202.
- Mäntylä, M. V., Graziotin, D., & Kuutila, M. (2018). The evolution of sentiment analysis—A review of research topics, venues, and top cited papers. Computer Science Review, 27, 16-32.
- Mehraliyev, F., Chan, I. C. C., & Kirilenko, A. P. (2022). Sentiment analysis in hospitality and tourism: a thematic and methodological review. International Journal of Contemporary Hospitality Management, 34(1), 46-77.
- Mesquita, B., Boiger, M., & De Leersnyder, J. (2016). The cultural construction of emotions. Current opinion in psychology, 8, 31-36.
- Mitchell, M., Wu, S., Zaldivar, A., Barnes, P., Vasserman, L., Hutchinson, B., ... & Gebru, T. (2019, January). Model cards for model reporting. In Proceedings of the conference on fairness, accountability, and transparency (pp. 220-229)
- Moher, D., Shamseer, L., Clarke, M., Ghersi, D., Liberati, A., Petticrew, M., ... & Stewart, L. A. (2015). Preferred reporting items for systematic review and meta-analysis protocols (PRISMA-P) 2015 statement. Systematic reviews, 4(1), 1-9.
- Mor, N., & Winquist, J. (2002). Self-focused attention and negative affect: a meta-analysis. Psychological bulletin, 128(4), 638.
- Munezero, M., Montero, C. S., Sutinen, E., & Pajunen, J. (2014). Are they different? Affect, feeling, emotion, sentiment, and opinion detection in text. IEEE transactions on affective computing, 5(2), 101-111.
- Nekoto, W., Marivate, V., Matsila, T., Fasubaa, T., Fagbohungbe, T., Akinola, S. O., ... & Bashir, A. (2020, November). Participatory Research for Lowresourced Machine Translation: A Case Study in African Languages. In Findings of the Association for Computational Linguistics: EMNLP 2020 (pp. 2144-2160).
- Nguyen, D., Doğruöz, A. S., Rosé, C. P., & De Jong, F. (2016). Computational sociolinguistics: A survey. Computational linguistics, 42(3), 537-593.
- Norman, D. A. (1998). The design of everyday things. London: MIT.
- Page, M. J., McKenzie, J. E., Bossuyt, P. M., Boutron, I., Hoffmann, T. C., Mulrow, C. D., ... & Moher, D. (2021). The PRISMA 2020 statement: an updated guideline for reporting systematic reviews. International journal of surgery, 88, 105906.
- Page, M. J., & Moher, D. (2017). Evaluations of the uptake and impact of the Preferred Reporting Items for Systematic reviews and Meta-Analyses (PRISMA) Statement and extensions: a scoping review. Systematic reviews, 6(1), 1-14.
- Pagolu, V. S., Reddy, K. N., Panda, G., & Majhi, B. (2016, October). Sentiment analysis of Twitter data for predicting stock market movements. In 2016 international conference on signal processing, communication, power and embedded system (SCOPES) (pp. 1345-1350). IEEE.
- Palanivinayagam, Ashokkumar, Claude Ziad El-Bayeh, and Robertas Damaševičius. "Twenty Years of Machine-Learning-Based Text Classification: A Systematic Review." Algorithms 16.5 (2023): 236.
- Patzer, R. E., Kaji, A. H., & Fong, Y. (2021). TRIPOD reporting guidelines for diagnostic and prognostic studies. JAMA surgery, 156(7), 675-676.
- Pennebaker, J. W., Mehl, M. R., & Niederhoffer, K. G. (2003). Psychological aspects of natural language use: Our words, our selves. Annual review of psychology, 54(1), 547-577.
- Perdana, R. S., & Pinandito, A. (2018). Combining likes-retweet analysis and naive bayes classifier within twitter for sentiment analysis. Journal of Telecommunication, Electronic and Computer Engineering (JTEC), 10(1-8), 41-46.
- Pexman, P. M., & Olineck, K. M. (2002). Understanding irony: How do stereotypes cue speaker intent?. Journal of language and social psychology, 21(3),

245-274.

preprint arXiv:2002.08267.

- Pieper, D., Antoine, S. L., Mathes, T., Neugebauer, E. A., & Eikermann, M. (2014). Systematic review finds overlapping reviews were not mentioned in every other overview. Journal of clinical epidemiology, 67(4), 368-375.
- Pinto, N., da Silva Figueiredo, L., & Garcia, A. C. (2021, May). Automatic Prediction of Stock Market Behavior Based on Time Series, Text Mining and Sentiment Analysis: A Systematic Review. In 2021 IEEE 24th International Conference on Computer Supported Cooperative Work in Design (CSCWD) (pp. 1203-1208). IEEE.
- Pontiki, M., Galanis, D., Papageorgiou, H., Androutsopoulos, I., Manandhar, S., AL-Smadi, M., ... & Eryiğit, G. (2016). Semeval-2016 task 5: Aspect based sentiment analysis. In ProWorkshop on Semantic Evaluation (SemEval-2016) (pp. 19-30). Association for Computational Linguistics.
- Poria, S., Hazarika, D., Majumder, N., & Mihalcea, R. (2023). Beneath the Tip of the Iceberg: Current Challenges and New Directions in Sentiment Analysis Research. IEEE Transactions on Affective Computing, 14(1), 108-132.
- Precee, J., & Shneiderman, B. (2009). The reader-to-leader framework: Motivating technology-mediated social participation. AIS transactions on humancomputer interaction, 1(1), 13-32.
- Pressgrove, G., McKeever, B. W., & Jang, S. M. (2018). What is Contagious? Exploring why content goes viral on Twitter: A case study of the ALS Ice Bucket Challenge. International Journal of Nonprofit and Voluntary Sector Marketing, 23(1), e1586.
- Pyszczynski, T., & Greenberg, J. (1987). Self-regulatory perseveration and the depressive self-focusing style: a self-awareness theory of reactive depression. Psychological bulletin, 102(1), 122.
- Qiu, G., He, X., Zhang, F., Shi, Y., Bu, J., & Chen, C. (2010). DASA: dissatisfaction-oriented advertising based on sentiment analysis. Expert Systems with Applications, 37(9), 6182-6191.
- Rajput, A. (2020). Natural language processing, sentiment analysis, and clinical analytics. In Innovation in health informatics (pp. 79-97). Academic Press.
- Ribeiro, M. T., Wu, T., Guestrin, C., & Singh, S. (2020, July). Beyond Accuracy: Behavioral Testing of NLP Models with CheckList. In Proceedings of the 58th Annual Meeting of the Association for Computational Linguistics (pp. 4902-4912).
- Roche, D. G., Kruuk, L. E., Lanfear, R., & Binning, S. A. (2015). Public data archiving in ecology and evolution: how well are we doing?. PLoS biology, 13(11), e1002295.
- Rosenthal, S., Farra, N., & Nakov, P. (2017, August). SemEval-2017 Task 4: Sentiment Analysis in Twitter. In Proceedings of the 11th International Workshop on Semantic Evaluation (SemEval-2017) (pp. 502-518).
- Rude, S., Gortner, E. M., & Pennebaker, J. (2004). Language use of depressed and depression-vulnerable college students. Cognition & Emotion, 18(8), 1121-1133.
- Rychalska, B., Basaj, D., Gosiewska, A., & Biecek, P. (2019). Models in the wild: On corruption robustness of neural nlp systems. In Neural Information Processing: 26th International Conference, ICONIP 2019, Sydney, NSW, Australia, December 12–15, 2019, Proceedings, Part III 26 (pp. 235-247). Springer International Publishing.
- Saadany, H., & Orašan, C. (2020, December). Is it Great or Terrible? Preserving Sentiment in Neural Machine Translation of Arabic Reviews. In Proceedings of the Fifth Arabic Natural Language Processing Workshop (pp. 24-37).
- Saif, H., Fernandez, M., He, Y., & Alani, H. (2013). Evaluation datasets for Twitter sentiment analysis: a survey and a new dataset, the STS-Gold. In: 1st Interantional Workshop on Emotion and Sentiment in Social and Expressive Media: Approaches and Perspectives from AI (ESSEM 2013), 3 Dec 2013, Turin, Italy.
- Sap, M., Le Bras, R., Allaway, E., Bhagavatula, C., Lourie, N., Rashkin, H., ... & Choi, Y. (2019, July). Atomic: An atlas of machine commonsense for ifthen reasoning. In Proceedings of the AAAI conference on artificial intelligence (Vol. 33, No. 01, pp. 3027-3035).
- Sarkis-Onofre, R., Catalá-López, F., Aromataris, E., & Lockwood, C. (2021). How to properly use the PRISMA Statement. Systematic Reviews, 10(1), 1-3 Shenoy, A., & Sardana, A. (2020). Multilogue-net: A context aware rnn for multi-modal emotion detection and sentiment analysis in conversation. arXiv
- Shiha, M., & Ayvaz, S. (2017). The effects of emoji in sentiment analysis. Int. J. Comput. Electr. Eng.(IJCEE.), 9(1), 360-369.
- Sjøberg, D. I., & Bergersen, G. R. (2022). Construct validity in software engineering. IEEE Transactions on Software Engineering, 49(3), 1374-1396.
- Socher, R., Perelygin, A., Wu, J., Chuang, J., Manning, C. D., Ng, A. Y., & Potts, C. (2013, October). Recursive deep models for semantic compositionality over a sentiment treebank. In Proceedings of the 2013 conference on empirical methods in natural language processing (pp. 1631-1642).
- Stevens, A., Shamseer, L., Weinstein, E., Yazdi, F., Turner, L., Thielman, J., ... & Moher, D. (2014). Relation of completeness of reporting of health research to journals' endorsement of reporting guidelines: systematic review. Bmj, 348.
- Stodden, V., Seiler, J., & Ma, Z. (2018). An empirical analysis of journal policy effectiveness for computational reproducibility. Proceedings of the National Academy of Sciences, 115(11), 2584-2589.
- Tausczik, Y. R., & Pennebaker, J. W. (2010). The psychological meaning of words: LIWC and computerized text analysis methods. Journal of language and social psychology, 29(1), 24-54.
- Towse, J. N., Ellis, D. A., & Towse, A. S. (2021). Opening Pandora's Box: Peeking inside Psychology's data sharing practices, and seven recommendations for change. Behavior Research Methods, 53, 1455-1468.
- Tranfield, D., Denyer, D., & Smart, P. (2003). Towards a methodology for developing evidence-informed management knowledge by means of systematic review. British journal of management, 14(3), 207-222.
- Van Atteveldt, W., Van der Velden, M. A., & Boukes, M. (2021). The validity of sentiment analysis: Comparing manual annotation, crowd-coding, dictionary approaches, and machine learning algorithms. Communication Methods and Measures, 15(2), 121-140.

Van Miltenburg, E., van der Lee, C., & Krahmer, E. (2021, June). Preregistering NLP research. In Proceedings of the 2021 Conference of the North American Chapter of the Association for Computational Linguistics: Human Language Technologies (pp. 613-623).

Vrandečić, D., & Krötzsch, M. (2014). Wikidata: a free collaborative knowledgebase. Communications of the ACM, 57(10), 78-85.

Wang, L., Liu, H., & Zhou, T. (2020). A sequential emotion approach for diagnosing mental disorder on social media. Applied Sciences, 10(5), 1647.

- Weidinger, L., Mellor, J., Rauh, M., Griffin, C., Uesato, J., Huang, P. S., ... & Gabriel, I. (2021). Ethical and social risks of harm from language models. arXiv preprint arXiv:2112.04359.
- Weissman, G. E., Ungar, L. H., Harhay, M. O., Courtright, K. R., & Halpern, S. D. (2019). Construct validity of six sentiment analysis methods in the text of encounter notes of patients with critical illness. Journal of biomedical informatics, 89, 114-121.
- Wijnhoven, F., & Bloemen, O. (2014). External validity of sentiment mining reports: Can current methods identify demographic biases, event biases, and manipulation of reviews?. Decision support systems, 59, 262-273.

Windsor, L. C. (2022). Bias in Text Analysis for International Relations Research. Global Studies Quarterly, 2(3), ksac021.

- Xiao, Y., & Watson, M. (2019). Guidance on conducting a systematic literature review. Journal of planning education and research, 39(1), 93-112.
- Xing, F., Malandri, L., Zhang, Y., & Cambria, E. (2020, December). Financial sentiment analysis: an investigation into common mistakes and silver bullets. In Proceedings of the 28th international conference on computational linguistics (pp. 978-987).
- Xu, T., Peng, Q., & Cheng, Y. (2012). Identifying the semantic orientation of terms using S-HAL for sentiment analysis. Knowledge-Based Systems, 35, 279-289.
- Yadav, A., & Vishwakarma, D. K. (2020). Sentiment analysis using deep learning architectures: a review. Artificial Intelligence Review, 53(6), 4335-4385.
- Yao, B., Jiang, M., Yang, D., & Hu, J. (2023). Empowering LLM-based Machine Translation with Cultural Awareness. arXiv preprint arXiv:2305.14328. Yarkoni T. The generalizability crisis. Behav Brain Sci. 2020 Dec 21;1–37.
- Yeow, B. Z., & Chua, H. N. (2022). A depression diagnostic system using lexicon-based text sentiment analysis. International Journal on Perceptive and Cognitive Computing, 8(1), 29-39.
- Yusuf, M., Atal, I., Li, J., Smith, P., Ravaud, P., Fergie, M., ... & Selfe, J. (2020). Reporting quality of studies using machine learning models for medical diagnosis: a systematic review. BMJ open, 10(3), e034568.
- Zad, S., Heidari, M., Jones, J. H., & Uzuner, O. (2021, May). A survey on concept-level sentiment analysis techniques of textual data. In 2021 IEEE World AI IoT Congress (AIIoT) (pp. 0285-0291). IEEE
- Zhao, Y., Liu, J., Tang, J., & Zhu, Q. (2013, March). Conceptualizing perceived affordances in social media interaction design. In Aslib Proceedings (Vol. 65, No. 3, pp. 289-303). Emerald Group Publishing Limited.
- Zimbra, D., Abbasi, A., Zeng, D., & Chen, H. (2018). The state-of-the-art in Twitter sentiment analysis: A review and benchmark evaluation. ACM Transactions on Management Information Systems (TMIS), 9(2), 1-29.

Zunic, A., Corcoran, P., & Spasic, I. (2020). Sentiment analysis in health and well-being: systematic review. JMIR medical informatics, 8(1), e16023.

Electronic Supplementary material (p. 40-44)

Appendix A

Appendix A Table A: Review studies included in the overview of reviews

Study	Review Study
ID	
S 1	Abdullah, N. A. S., & Rusli, N. I. A. (2021). Multilingual Sentiment Analysis: A Systematic Literature Review. Pertanika
	Journal of Science & Technology, 29(1).
S2	Agustiningsih, K. K., Utami, E., & Al Fatta, H. (2021, November). Sentiment analysis of COVID-19 vaccine on Twitter

- S2 Agustningsin, K. K., Utami, E., & Al Fatta, H. (2021, November). Sentiment analysis of COVID-19 vaccine on Twitter social media: systematic literature review. In 2021 IEEE 5th International Conference on Information Technology, Information Systems and Electrical Engineering (ICITISEE) (pp. 121-126). IEEE.
- S3 Ahmad, M., Aftab, S., Bashir, M. S., & Hameed, N. (2018). Sentiment analysis using SVM: a systematic literature review. International Journal of Advanced Computer Science and Applications, 9(2).
- S4 Alamoodi, A. H., Zaidan, B. B., Al-Masawa, M., Taresh, S. M., Noman, S., Ahmaro, I. Y., ... & Salahaldin, A. (2021a). Multi-perspectives systematic review on the applications of sentiment analysis for vaccine hesitancy. Computers in Biology and Medicine, 139, 104957.
- S5 Alamoodi, A. H., Zaidan, B. B., Zaidan, A. A., Albahri, O. S., Mohammed, K. I., Malik, R. Q., ... & Alaa, M. (2021b). Sentiment analysis and its applications in fighting COVID-19 and infectious diseases: A systematic review. Expert systems with applications, 167, 114155.
- S6 Aljedaani, W., Saad, E., Rustam, F., de la Torre Díez, I., & Ashraf, I. (2022). Role of Artificial Intelligence for Analysis of COVID-19 Vaccination-Related Tweets: Opportunities, Challenges, and Future Trends. Mathematics, 10(17), 3199.

	Study	Review Study
ID		
	S 7	Al-Moslmi, T., Omar, N., Abdullah, S., & Albared, M. (2017). Approaches to cross-domain sentiment analysis: A systematic
		literature review. IEEE Access, 5, 16173-16192.
	S 8	Cortis, K., & Davis, B. (2021). Over a decade of social opinion mining: a systematic review. Artificial intelligence review,
		54(7), 4873-4965.
	S9	Dalipi, F., Zdravkova, K., & Ahlgren, F. (2021). Sentiment analysis of students' feedback in MOOCs: A systematic literature
	C10	review. Frontiers in Artificial Intelligence, 4, 728708.
	S10	de Oliveira Lima, T., Colaco Junior, M., & Nunes, M. A. S. (2018). Mining on line general opinions about sustainability of hotels: a systematic literature mapping. In Computational Science and Its Applications–ICCSA 2018: 18th International
		Conference, Melbourne, VIC, Australia, July 2-5, 2018, Proceedings, Part I 18 (pp. 558-574). Springer International
		Publishing.
	S11	Elnagar, A., Yagi, S., Nassif, A. B., Shahin, I., & Salloum, S. A. (2021). Sentiment analysis in dialectal Arabic: a systematic
	511	review. Advanced Machine Learning Technologies and Applications: Proceedings of AMLTA 2021, 407-417.
	S12	Ghallab, A., Mohsen, A., & Ali, Y. (2020). Arabic sentiment analysis: A systematic literature review. Applied Computational
	512	Intelligence and Soft Computing, 2020, 1-21.
	S13	Hajiali, M. (2020). Big data and sentiment analysis: A comprehensive and systematic literature review. Concurrency and
		Computation: Practice and Experience, 32(14), e5671.
	S14	Handayani, D., Bakar, N. S. A. A., Yaacob, H., & Abuzaraida, M. A. (2018, July). Sentiment analysis for Malay language:
		Systematic literature review. In 2018 International Conference on Information and Communication Technology for the
		Muslim World (ICT4M) (pp. 305-310). IEEE.
	S15	He, L., Yin, T., Hu, Z., Chen, Y., Hanauer, D. A., & Zheng, K. (2021). Developing a standardized protocol for computational
		sentiment analysis research using health-related social media data. Journal of the American Medical Informatics Association,
		28(6), 1125-1134.
	S16	Ibrahim, M. A., & Salim, N. (2013). Opinion analysis for twitter and arabic tweets: A systematic literature review. Journal of
		Theoretical & Applied Information Technology, 56(3).
	S17	Jain, P. K., Pamula, R., & Srivastava, G. (2021). A systematic literature review on machine learning applications for consumer
	C10	sentiment analysis using online reviews. Computer science review, 41, 100413.
	S18	Kastrati, Z., Dalipi, F., Imran, A. S., Pireva Nuci, K., & Wani, M. A. (2021). Sentiment analysis of students' feedback with NLP and deep learning: A systematic mapping study. Applied Sciences, 11(9), 3986.
	S19	Kumar, A., & Garg, G. (2020). Systematic literature review on context-based sentiment analysis in social multimedia.
	519	Multimedia tools and Applications, 79, 15349-15380.
	S20	Kumar, A., & Jaiswal, A. (2020). Systematic literature review of sentiment analysis on Twitter using soft computing
	520	techniques. Concurrency and Computation: Practice and Experience, 32(1), e5107.
	S21	Kumar, A., & Sharma, A. (2017). Systematic Literature Review on Opinion Mining of Big Data for Government Intelligence.
		Webology, 14(2).
	S22	Mirzaalian, F., & Halpenny, E. (2019). Social media analytics in hospitality and tourism: A systematic literature review and
		future trends. Journal of Hospitality and Tourism Technology, 10(4), 764-790.
	S23	Nassif, A. B., Elnagar, A., Shahin, I., & Henno, S. (2021). Deep learning for Arabic subjective sentiment analysis: Challenges
		and research opportunities. Applied Soft Computing, 98, 106836.
	S24	Nelci, J., Salloum, S. A., & Shaalan, K. (2022). An overview of sentiment analysis with dialectical processing. In Proceedings
		of International Conference on Emerging Technologies and Intelligent Systems: ICETIS 2021 (Volume 1) (pp. 3-12).
		Springer International Publishing.
	S25	Obiedat, R., Al-Darras, D., Alzaghoul, E., & Harfoushi, O. (2021). Arabic aspect-based sentiment analysis: A systematic
		literature review. IEEE Access, 9, 152628-152645.
	S26	Osorio Angel, S., Pena Perez Negron, A., & Espinoza-Valdez, A. (2021). Systematic literature review of sentiment analysis
	G 95	in the Spanish language. Data Technologies and Applications, 55(4), 461-479.
	S27	Pinto, N., da Silva Figueiredo, L., & Garcia, A. C. (2021, May). Automatic Prediction of Stock Market Behavior Based on
		Time Series, Text Mining and Sentiment Analysis: A Systematic Review. In 2021 IEEE 24th International Conference on
		Computer Supported Cooperative Work in Design (CSCWD) (pp. 1203-1208). IEEE.

Study	Review Study
)	
S28	Polisena, J., Andellini, M., Salerno, P., Borsci, S., Pecchia, L., & Iadanza, E. (2021). Case Studies on the Use of Sentimer Analysis to Assess the Effectiveness and Safety of Health Technologies: A Scoping Review. IEEE Access, 9, 66043-66051
S29	Qazi, A., Raj, R. G., Hardaker, G., & Standing, C. (2017). A systematic literature review on opinion types and sentimer analysis techniques: Tasks and challenges. Internet Research.
S30	Rana, T. A., Cheah, Y. N., & Letchmunan, S. (2016). Topic Modeling in Sentiment Analysis: A Systematic Review. Journa of ICT Research & Applications, 10(1).
S31	Salah, Z., Al-Ghuwairi, A. R. F., Baarah, A., Aloqaily, A., Qadoumi, B. A., Alhayek, M., & Alhijawi, B. (2019). A systemati review on opinion mining and sentiment analysis in social media. International Journal of Business Information System 31(4), 530-554.
S 32	Al Shamsi, A. A., & Abdallah, S. (2022). A Systematic Review for Sentiment Analysis of Arabic Dialect Texts Researche In Proceedings of International Conference on Emerging Technologies and Intelligent Systems: ICETIS 2021 Volume 2 (p. 291-309). Springer International Publishing.
S33	Sharma, C., Whittle, S., Haghighi, P. D., Burstein, F., & Keen, H. (2020). Sentiment analysis of social media posts of pharmacotherapy: A scoping review. Pharmacology Research & Perspectives, 8(5), e00640.
S34	Shayaa, S., Jaafar, N. I., Bahri, S., Sulaiman, A., Wai, P. S., Chung, Y. W., & Al-Garadi, M. A. (2018). Sentiment analys of big data: methods, applications, and open challenges. IEEE Access, 6, 37807-37827.
S35	Skoric, M. M., Liu, J., & Jaidka, K. (2020). Electoral and public opinion forecasts with social media data: A meta-analysi Information, 11(4), 187.
S36	Tho, C., Warnars, H. L. H. S., Soewito, B., & Gaol, F. L. (2020, November). Code-Mixed Sentiment Analysis Using Machir Learning Approach–A Systematic Literature Review. In 2020 4th International Conference on Informatics and Computation Sciences (ICICoS) (pp. 1-6). IEEE.
S37	Vencovský, F. (2020). Service quality evaluation using text mining: A systematic literature review. In Perspectives Business Informatics Research: 19th International Conference on Business Informatics Research, BIR 2020, Vienna, Austri September 21–23, 2020, Proceedings 19 (pp. 159-173). Springer International Publishing.
S38	Zunic, A., Corcoran, P., & Spasic, I. (2020). Sentiment analysis in health and well-being: systematic review. JMIR medic informatics, 8(1), e16023

Appendix B

General Definitions of Technical Terms Used in Studies

Appendix B Table B: Definitions of technical terms used in studies

Abbreviation	Full version	Brief Definition
AdaBoost	Adaptive	AdaBoost combines multiple "weak" learners (e.g., decision trees) to create a strong classifier. By
	Boosting	doing this, it can build a powerful ensemble model that performs well on complex classification problems.
Bi-LSTM	Bidirectional	The process of making neural networks to be able to sequence information in both directions
	Long-Short Term	(backwards and forwards). Hence, input flows in two directions thus making them unique from
	Memory	(unidirectional) LSTM networks.
BoW	Bag of Words	An approach to text representation used in natural language processing (NLP) and information
		retrieval (IR). Text (e.g., sentences, social media posts, documents) is represented as the bag (or
		multiset) of its words, whereby we disregard grammar and word order without compromising multiplicity.
BERT	Bidirectional	A deep learning model, specifically designed for sequence transduction tasks, such as language
	Encoder	translation and text generation. BERT can consider both the left and right context of a word during
	Representations	training, allowing it to capture the contextual information of words more effectively than models
	from	that only consider the left or right context.
	Transformers	

Abbreviation	Full version	Brief Definition
CNN	Convolutional	A CNN is a type of artificial neural network, typically applied to image analysis. They consist of
	Neural Network	multiple layers, including hidden layers, where at least one of those hidden layers will b
		convolutional layers.
DL	Deep Learning	DL is a type of machine learning that uses increasing numbers of layers to extract higher-level
		features from the raw input. These were based on CNNs.
DT	Decision Tree	DTs are a type of algorithm used in supervised machine learning approaches. DTs can have
		categorical/discrete target variable (e.g., colour, gender) known as a classification tree, or DTs ca
		have a continuous target variable (e.g., price, height) known as a regression tree. They an
		particularly interpretable and simple to understand due to the tree-like rules they produce.
EC	Evolutionary	EC is a set of algorithms typically associated with optimization problems. In essence, a E
	Computing	algorithm will produce an initial set of solutions and it is iteratively updated. Hence, it generates
	1 0	population of solutions, which are iteratively subject to natural selection (artificial selection) an
		mutation over time to find an optimal (or other) solution.
EM	Ensemble	EMs use multiple machine learning algorithms to improve predictive performance in supervise
	Methods	problems. For example, a Random Forest is an ensemble method that generates n trees and the
		most common prediction is taken (in a classification setting). There are many types of ensemble
		methods, e.g., bagging or boosting.
FL	Fuzzy Logic	FL has a variety of applications. In its main form, it acts as a way to convey partial truth, wher
	r ally logic	the truth of the variable is any real number between 0 and 1.
GB	Gradient	GB is a type of machine learning algorithm used for regression and classification tasks. It is a type
02	Boosting	of ensemble method, typically using DTs.
GRU	•	GRU is a gating mechanism in RNNs. They are similar to LSTMs, where they have forget gate
one	Unit	(which determines what information can be transferred), however GRUs have less parameters an
	Olint	no output gate.
KNN	K Nearest	KNN is a supervised machine learning algorithm, which can be applied to classification an
	Neighbours	regression problems. It is a type of lazy learner, whereby it only stores the training dataset
	Reighbours	verbatim, rather than having two distinct stages of training and testing.
LDA	Latent Dirichlet	In NLP, LDA is a generative statistical model that aims to explain a set of observations vi
LDA	Allocation	unobserved groups. Hence, it is conceptually similar to cluster analysis. It is commonly used i
	Anocation	NLP for topic modelling, where observations (e.g., words, sentences) are collated into document
		and the words are then attributed to topics across the documents.
LB	Lexicon-based	LB approaches in sentiment analysis (SA) is an approach that helps to classify text into sentiment
LD	Lexicon-based	
		- positive through to negative. Typically, these rely on the words themselves and they find the
		sentiment score of the words themselves and aggregates to the observation level (e.g., post-
ID	T:	sentences)
LR	Logistic	A type of model that models the probability of an event taking place, where the log odds for the
	Regression	event are a linear combination of the feature variables. These have binary target variables.
LSTM	•	Are a type of Recurrent Neural Network (RNN), which was developed to avoid long-ter
	Memory	dependency problems. Hence, LSTM networks are able to remember information for long period
	(networks)	
ML	Machine	ML is a wide field that is interested in being able to extract knowledge via patterns in the raw data
	Learning	There are many subdomains of this, including unsupervised learning (clustering), supervise
		learning, and reinforcement learning.
MLP	Multilayer	MLPs are a type of feedforward artificial neural network with fully connected layers.
	Perceptron	
NB	Naïve Bayes	NB is a type of probabilistic classifier based on Bayes' theorem. They work well with multi-class
		problems and are scalable, however they require independence assumptions to be met betwee
		features.
NER	•	NER seeks to identify and classify named entities in unstructured text (e.g., documents, social
	Recognition	media posts) into predefined categories (e.g., names, organisations)

Abbreviation	Full version	Brief Definition
NN	Neural Network	NN also known as artificial neural networks (ANNs) are algorithms inspired by the brain. The consist of connected nodes (artificial neurons) and their connections (synapses) transmit signals to other neurons thus conceptually similar to the brain. Neurons are aggregated into layers: input and output, with some having multiple layers in between (e.g., hidden layers, convolutional layers).
PR	Probabilistic Reasoning	PR uses probability and logic to handle uncertainty.
RF	Random Forest	A RF is an ensemble method for classification and regression tasks. For classification tasks, th most common class is selected (mode), and for regression trees the mean or average prediction i taken (mean). They are often provide a good performance from the outset.
SVM	Support Vector Machine	SVMs are a form of supervised learning, different kinds can perform both classification and regression tasks. Different forms of kernels can be used, which allows SVMs to tackle both linearly separable and non-linearly separable problems with a relatively small number of trainin examples.
Т	Transformers	A transformer is a type of DL architecture increasingly used in NLP. They process tex directionally, which provides more context and information about the sentence. Their in-built self attention mechanisms allow the model to differentially weightings the significance across inputs thus allowing insight into the relationships between words and phrases across the documents.
TF-IDF	Term Frequency- Inverse Document Frequency	TF-IDF is a statistic that reflects the importance of words to a document or corpus. This consider both the term frequency (TF), which would highlight very common words (e.g., the) and th inverse document frequency (IDF), which when incorporated with TF diminishes the weight of terms occurring highly often. Hence, this helps adjust words that are highly used against rare words.
WE	Word Embedding	In NLP, WBs are representations of words that are used for a variety of later analyses. Thes representations encode the meaning of the word so words that are closer in the vector space ar likely to have similar meaning.

Appendix C

Table containing the information presented in Figure 4: Proportion of reviews scored as 'yes' for each quality assessment criteria by guideline use (Yes, Partly and No, Kitchenham, and PRISMA)

Quality criterion	Yes (n=24)	Partly and No (n=14)	Kitchenham (n=13)	PRISMA (n=8)
Rationale	0.46	0.29	0.38	0.50
Objective	0.83	0.93	1.00	0.63
Inclusion/Exclusion	1.00	1.00	1.00	1.00
Search Strategy: Study Identification	0.83	0.93	0.77	1.00
Search Strategy: Search Terms	0.71	0.64	0.77	0.75
Search Strategy: Search dates	0.46	0.43	0.46	0.63
Included Studies	0.71	0.57	0.77	0.63
Validity of Screening: Methods	0.33	0.07	0.31	0.38
Validity of Screening: Inter-rater Reliability	0.08	0.00	0.08	0.13
Validity of Data Extraction	0.08	0.07	0.15	0.00
Quality Assessment of the Primary Studies	0.25	0.21	0.31	0.25
Limitations	0.38	0.36	0.31	0.38
Sampling	0.21	0.14	0.08	0.50
Pre-registration	0.00	0.00	0.00	0.00