ArcheType: A Novel Framework for Open-Source Column Type Annotation using Large Language Models

Benjamin Feuer, Yurong Liu, Chinmay Hegde, Juliana Freire New York University {bf996,yurong.liu,chinmay.h,juliana.freire}@nyu.edu

ABSTRACT

Existing deep-learning approaches to semantic column type annotation (CTA) have important shortcomings: they rely on semantic types which are fixed at training time; require a large number of training samples per type and incur large run-time inference costs; and their performance can degrade when evaluated on novel datasets, even when types remain constant. Large language models have exhibited strong zero-shot classification performance on a wide range of tasks and in this paper we explore their use for CTA. We introduce ArcheType, a simple, practical method for context sampling, prompt serialization, model querying, and label remapping, which enables large language models to solve CTA problems in a fully zero-shot manner. We ablate each component of our method separately, and establish that improvements to context sampling and label remapping provide the most consistent gains. ArcheType establishes a new state-of-the-art performance on zeroshot CTA benchmarks (including three new domain-specific benchmarks which we release along with this paper), and when used in conjunction with classical CTA techniques, it outperforms a SOTA DoDuo model on the fine-tuned SOTAB benchmark. Our code is available at https://github.com/penfever/ArcheType.

PVLDB Reference Format:

Benjamin Feuer, Yurong Liu, Chinmay Hegde, Juliana Freire. ArcheType: A Novel Framework for Open-Source Column Type Annotation using Large Language Models. PVLDB, 14(1): XXX-XXX, 2020. doi:XX.XX/XXX.XX

PVLDB Artifact Availability:

The source code, data, and/or other artifacts have been made available at https://github.com/penfever/ArcheType.

1 INTRODUCTION

Motivation. The goal of semantic column type annotation (CTA) is to associate each column of a relational table with one among several pre-defined semantic types that go beyond atomic types such as string, integer, or Boolean. CTA is a useful computational primitive in numerous settings, including data cleaning, where detection, correction, and transformation are performed using rules based on data types [20, 34], and schema matching for data discovery, where the semantic type can be used to constrain the search for matching

This work is licensed under the Creative Commons BY-NC-ND 4.0 International License. Visit https://creativecommons.org/licenses/by-nc-nd/4.0/ to view a copy of this license. For any use beyond those covered by this license, obtain permission by emailing info@vldb.org. Copyright is held by the owner/author(s). Publication rights licensed to the VLDB Endowment.

Proceedings of the VLDB Endowment, Vol. 14, No. 1 ISSN 2150-8097. doi:XX.XX/XXX.XX

attributes [18, 22]. Beyond being useful from a computational stand-point, efficient methods for CTA can also enable democratization of access to large, well-curated datasets by reducing labeling costs. **Learning-Based CTA**. Recent papers have employed learning-based techniques to perform CTA on new, unseen columns.[17, 44] Such techniques may train from scratch on a large training corpora of columns, annotated with their semantic types, or they may be fine-tuned from pre-trained transformer-based language models (LMs) such as BERT [42] for the specific task of CTA [8, 37]. Learning-based approaches have been shown to be effective on a broad range of types for which there exists sufficient training data. For example, Sherlock [17] was trained on over 675,000 columns retrieved from the VizNet corpus to recognize 78 semantic types from DBpedia [2] such as album, city, plays, or birth place. However, these approaches exhibit important limitations.

(1) Recent papers have shown that the vast majority of standard deep computer vision models for image classification perform significantly worse under so-called *distribution shifts*. Distribution shift is measured on new test datasets acquired from different sources which retain the same labels as the original test set. [15]

Example. Suppose we fix a given column type location, and suppose our pre-training distribution is sourced from NYC Open Data [6]. Then we might see entries like Broadway, SoHo, Jamaica, which are locations in New York City. But if we use a model trained on this data to perform CTA on a dataset for a different country, for example, it is unlikely to assign the location label to Corcovado and Lapa which are locations in Rio de Janeiro.

Since closed-set deep learning models for column type annotation utilize a conventional pretraining objective, we posit that the phenomenon of distribution shift may occur in them, *even when their column types match closely*.

As a simple empirical validation of this problem, we compare the performance of the fine-tuned DoDuo model on SOTAB to a DoDuo model which has been pre-trained on VizNet alone (reusing labels from the VizNet label set where possible), and find that performance declines over 60% (from 84.8% to 23.8%).

(2) Existing learning-based models require that *label sets be specified at training time and kept frozen henceforth*. However, real-world data is vast, and pre-trained labels rarely map cleanly to categories of interest in newly-encountered datasets. In many scenarios, datasets do not have a schema which fit neatly into these pre-trained types.

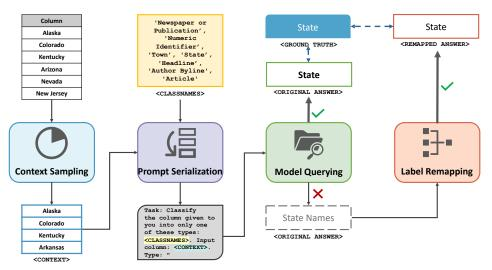


Figure 1: ArcheType: a four-stage method for column type annotation. (1) In the Context Sampling stage, an algorithm selects a few representative samples from a column. (2) In the Prompt Serialization stage, the context and instruction string are serialized in a model-specific, token-efficient manner. (3) The prompt is input to a LLM in the Model Querying stage. (4) If the output of the LLM is not one of the allowable categories, the Label Remapping stage assigns the model output to a class.

Example. Consider the NYC Open Data repository [6] which contains thousands of datasets published by NYC agencies, including NYC-specific semantic types such as public schools, agencies, parks and boroughs. As point of reference regarding the specificity of this collection, Ota et al. [29] computed the overlap between the contents of datasets in NYC Open Data and word vectors trained with GloVe (which uses Wikipedia as a source) and found that Glove covers only 8% of the terms in the collection. Existing ontologies and taxonomies such as DBpedia [2] define generic types that encompass the NYC-specific types. For example, a high school can be classified as Educational Institution, but this semantic type includes many institution types that are not public schools, including colleges, medical centers and libraries. If we use this semantic type to find tables to augment information about NYC high schools, many irrelevant tables would be retrieved.

Training a model to recognize new types is both time-consuming and costly as it requires the acquisition of labeled data and the creation of new deep neural network models. This can severely limit the applicability of learning-based approaches [8, 17, 37] to long-tail, rare types, which in turn can negatively affect downstream applications.

(3) The volume of training data required by modern CTA models is substantial. Besides the earlier example of Sherlock, we note that over 397,000 tables were used for training versions of the current state-of-the-art DoDuo [37]. This imposes high data cleaning and labeling costs which can be oppressive, particularly for infrequent classes.

Using LLMs for CTA. As a silver lining, the recent dramatic advances in generative large language models (LLMs) open the opportunity to address these challenges and create robust models for a broad set of semantic types without requiring large volumes of

labeled data. LLMs are trained over a very large and diverse corpus and they are thus able to *accumulate knowledge that covers a plethora of semantic types*. Furthermore, LLMs have the capability to perform *in-context learning*, where the label set can be specified as user-defined context during inference time; this opens the possibility to *perform open-set classification even for rare types*.

Example. When presented with the text Stuyvesant, GPT-3.5-Turbo learns in-context that it is being asked to perform classification, asserts that it is a High School in New York City, and follows up by producing a list of other high schools.

This capability makes it possible to do either *zero-shot* CTA, or to generate labels that can be used to fine-tune models for domain-specific types. LLMs have also been shown to perform much better than other learning-based models under distribution shift [33], opening the possibility for the creation of robust CTA models.

Our contributions. In this paper, we take several steps towards establishing the effectiveness and limitations of LLMs for CTA. We discuss the challenges involved in using LLMs for CTA and systematically delineate the different components required to perform CTA using LLMS: sampling the data context, prompt serialization, model querying, and label remapping (illustrated in Fig. 1). We propose novel methods for these components and assess their effectiveness.

We also explore the impact of these components on two different modes of operation: (a) using existing LLMs for zero-shot CTA and (b) fine-tuning LLMs for CTA based on a training set of labeled column types. For both modes of operation, we report a series of results for *open-source LLMs*. As a basis of comparison we also study and report the performance of a closed-source LLM (GPT-3.5-Turbo). However, we emphasize open-source LLMs in our work, since closed-source models are not transparent: since we do not know how they were constructed, it may be difficult to understand

their behavior. Moreover, many closed-source LLMs are constantly being updated and the reported results are not reproducible.

We perform a detailed evaluation of our approach against the state-of-the-art systems DoDuo [37] and Turl [8] using the SOTAB benchmark, which was designed for comparing the performance of annotation systems on CTA tasks [24]. SOTAB consists of 162,351 columns (obtained from 107,927 tables) covering 91 distinct labels from Schema.org [13]. However, like other benchmarks for CTA [4, 8, 16], SOTAB includes only well-known types defined in widely-used ontologies and taxonomies. To explore the breadth of LLM subject knowledge as well as how LLM-based CTA performs for a wide range of types (including rare, domain-specific types with novel characteristics), we create three new benchmark datasets for CTA, described in Sec. 4.

Our main contributions can be summarized as follows:

- (1) We introduce ArcheType, an open-source framework to CTA centered around large language models, which leverages their strengths, adapts to their limitations, and is compatible with both open-source and closed-source LLMs.
- (2) We enumerate four essential components for any LLM-based CTA (LLM-CTA) approach: sampling, serialization, querying, and label remapping. We propose new approaches for context sampling and label remapping, and demonstrate their importance to the overall accuracy of LLM-CTA (Sec. 3).
- (3) We introduce three new zero-shot CTA benchmarks that cover a wide range of domain-specific schemas and attribute types (Sec. 4).
- (4) Through a detailed experimental evaluation (Sec. 5), we show that ArcheType achieves strong fine-tuned performance and state-of-the-art zero-shot performance on a large and diverse suite of benchmarks, while requiring far less tabular data for both training and inference than existing methods (Sec. 5.2).

2 BACKGROUND: FOUNDATION MODELS

The term **foundation model** applies to large machine learning models that are pre-trained on vast amounts of raw data to capture a wide range of knowledge, and then fine-tuned on more specific tasks or datasets [3]. In the case of large language models (LLMs), the pre-training objective is autoregressive; the model is tasked with predicting the next word in a sequence based on the context provided by the preceding words. The scale of LLMs results in new emergent capabilities, and their effectiveness across a multitude of tasks incentivizes the use of foundation models as a starting point (or replacement) for fine-tuning task-specific models. However, this last step must be done with care since the defects of the foundation model are inherited by all the adapted models downstream [3].

2.1 LLMs and Tabular Data

The development of LLMs has largely been driven in the context of NLP tasks as question-answering, logical inference, and word disambiguation. Recent efforts based on instruction-following, such as [30] and [5], have demonstrated that fine-tuning foundational LLMs on a carefully curated corpus of prompt-response pairs is an effective strategy for more generic classification tasks. However, these approaches focus on datasets that have small label sets, clean labels, balanced classes, and have largely been focused on natural language classification.

Method	# Smp.	% >1k	% >4k	% >16k	App. USD Cost
column	3	01.0%	00.1%	00.0%	\$7.85
column	10	06.5%	00.3%	00.0%	\$12.54
column	20	13.0%	01.3%	00.1%	\$19.97
column	100	93.0%	15.1.%	01.0%	\$90.38
column	1000	100.0%	100.0%	56.5%	\$1,072.06
table	10	89.8%	58.8%	25.8%	\$763.28

Table 1: Cost of CTA benchmarking with GPT. Approximate cost to perform CTA over the 15,040 column test set of the SOTAB dataset varying the table serialization Method (column for column-at-once or table for table-at-once); the number of context samples #Smp. drawn per column; the percentage % k of serialized prompts whose tokenized length is estimated to exceed a context window of size k.

There have been only a handful of attempts to apply LLMs to tasks that are germane to tabular data. Recently, Hegselmann et al. [14] proposed a LLM-based framework for few-shot classification of tabular data and experimented with different strategies to design the prompt. They showed that their approach can outperform state-of-the-art (SOTA) neural models both in the zero- and few-shot settings. Narayan et al. [27] outline a vision for leveraging LLMs for data management tasks and show that LLMs using few-shot and zero-shot approaches can achieve SOTA performance for entity matching, data imputation, and error detection.

2.2 LLMs for Zero-Shot CTA

As discussed in Sec. 1, LLMs present new opportunities to derive robust models for CTA that can handle a broad set of classes at a much lower cost than existing learning-based methods. Two recent approaches have been proposed that leverage LLMs for CTA [21, 23]. They use OpenAI's GPT and perform CTA under a zero-shot regime. These methods do not require model training, and apply arbitrary open-vocabulary labels, either from parametric memory [21], or from a set of options provided at test time [23].

The promise of such a direction is clear, but existing implementations have important limitations. Both [21, 23], which are to the best of our knowledge the only existing works on zero-shot CTA, rely on closed-source models (see discussion below).

They also require access to the entire table at test time to achieve their best performance, which in practice can be expensive for private models. Tab. 1 shows the cost to evaluate the 15,040 column test set of the SOTAB dataset (assuming sampling with replacement). It costs over \$750 to apply table-at-once methods to SOTAB, and over 25% of the prompts exceed the maximum possible context window. The cost is also high for column-at-once methods when a large sample is used—for 1,000 samples the cost is over \$1,000.

Since these methods are highly sensitive to sample size, it is important to devise strategies that are sample-efficient. However, only simple random sampling and first-k-rows sampling methods have been explored for LLM-based CTA. Note that while these methods are costly on closed-source models, they can be impractical on open-source models, owing to their limited context windows.

2.3 Open vs. Closed-Source LLMs

We consider a model **open-source** if, and only if, sufficient specifics of model design have been published to reproduce the architecture, checkpoints with pre-trained weights have been released and the contents of the pre-training corpus are available for inspection.

Any model which is not open-source, we consider to be **closed-source**. Three clear advantages of utilizing open-source models are explainability, reproducibility and cost. But these come at the cost of performance and a limited context length.

Explainability. The architectures of most closed-source models are not known to the public; nor is it known how much prompt engineering and behind-the-scenes modification of the model output is being conducted. The specifics of the data on which these models are trained is also unknown. These facts make it difficult to provide rigorous explanations of the behavior of closed-source models.

Reproducibility. As noted recently, results from closed-source models are non-reproducible, non-deterministic, and cannot be ablated with respect to the model architecture or potential data contamination, all of which makes them unreliable for rigorous scientific research [32, 35].

Cost. As closed-source models charge by the token, there is a cost incurred by any solution which relies on them (see Tab. 1).

Performance. As of this writing, the best open-source models underperform the best closed-source models across a wide range of benchmarks [25]. The causes of this performance gap are not fully understood, as large language models tend to exhibit unpredictable phase transitions as a function of scale. These transitions can lead to sudden leaps in performance on standard benchmarks [31].

Context length. The open-source large language models in common use at the time of this paper have context windows ranging from 512 to 2048 tokens [5, 40] (typically between 375 and 1500 words, if the string is English). If the string is in a different language or is largely numeric, however, the tokenization process tends to be approximately 2-4x times less efficient, since standard tokenization schemes employed by such models tend to handle unicode inefficiently [36]. Both phenomena are common in real-world tabular data. Closed-source models are less constrained (GPT-3.5 allows over 16,000 tokens at the time of this writing).

3 ARCHETYPE: METHODS AND SYSTEM

In this section, we motivate and describe the core components of our method. Fig. 1 provides a high-level overview. We begin by formalizing the problem of LLM-CTA.

Formal Model of LLM-CTA. Consider a table T with t columns and r rows. We denote each column $C \in T$ as a function which maps row indices to strings; i.e., for 0 <= i < t, we have $C_i : \mathbb{N} \to \Sigma_*$, where i is the column index. Here, Σ_* is the set of all possible strings, Σ_{C_i} is the set of all strings found in column C_i , $\Sigma_{C_i} \subset \Sigma_* \ \forall i$, with any individual string $\sigma \in \Sigma_{C_i}$. We make no further assumptions; C_i may include a column name, and T may contain an additional metadata field. However, neither of these properties is required to exist, and so we do not include them in our analysis. Many of our methods rely on a sample of unique values sampled from the column, $U_i := unique(|\Sigma_{C_i}|)$. We explore two LLM-based approaches for CTA: fine tuned and zero shot.

Definition 3.1 (Fine-tuned LLM-CTA). Let L denote a label set of strings with cardinality j. Given the above definitions, we define fine-tuned $CTA \subset T \times L$ as a relation between tables and labels:

$$\forall C_i, \exists L_j \mid (C_i, L_j) \in CTA \tag{1}$$

We seek a generative method $M: \Sigma_* \to \Sigma_*$ that comes closest to satisfying the following properties:

$$M(\sigma, L) = \sigma_L, \sigma_L \in L$$

$$\forall C_i, CTA(C_i, L_i) = \sigma_{L_i}$$
 (2)

Definition 3.2 (Zero-shot LLM-CTA). The definition of zero-shot LLM-CTA is identical to that of fine-tuned, save for a few small differences. In a zero-shot setting, the number of rows r is presumed to be small enough to preclude the possibility of fine-tuning a model. L is chosen at test-time. In zero-shot, it is also possible to define multiple values of L for one T.

3.1 Elements of LLM-CTA Methods

We observe that any LLM-CTA method must provide solutions to four problems: context sampling, prompt serialization, model querying, and label remapping. Individually, each is necessary for LLM-CTA; collectively, they are sufficient. By considering and ablating approaches to each of these problems separately, we designed ArcheType, a LLM-CTA framework which generalizes to a wide range of architectures, including popular open-source models. Fig. 1 provides an overview of ArcheType and in the remainder of this section, we describe its components in detail.

Context Sampling. As of this writing, all SOTA large language models (LLMs) are transformer-based [42]. By design, transformers have a hard scaling limit over which their dense attention can be applied, sometimes called a *context window*, W. Given a context C and a set of labels L, if |C| + |L| > W, a representative sample must be selected. From a practical standpoint, the context window sizes of contemporary LLMs are small enough that this event takes place quite frequently, e.g., [21] and [23] use simple random sampling and first-k-rows sampling, respectively. We introduce a new sampling method in Sec. 3.2 and provide ablation studies in Sec. 5.4.1.

Prompt Serialization. SOTA LLMs require prompts, or priors, to complete. Prompt serialization (or prompt engineering) is the process of transforming raw context into a prompt. Of the four components we consider here, this one has received the most attention in the existing literature; the methods introduced by [21, 23] are largely focused on improvements to prompt serialization. In Sec. 5.4.2, we ablate prompt serialization, independent of other components, and conclude prompt engineering should be treated as a hyperparameter rather than as a methodological contribution – we describe this approach in Sec. 3.3. When considering a range of model architectures, we find that any reasonable serialization method is about as likely to produce a good result as any other.

Model Querying. Model selection and querying is another important element of LLM-CTA. The method must correctly submit a query to some large language model(s) chosen in advance, and it must retrieve and process the response. This query may be processed on a local machine or via an API. This, too, has not been ablated in prior work. While future work may attempt to train a generative large language model from scratch specifically for this task, [21, 23] use GPT, and only GPT. As part of our study, we present ablations on architectures across a range of open-source models as well as GPT (Sec. 5.4.3) and find that no single model dominates zero-shot performance.

Label Remapping. All LLMs sometimes produce responses which do not match with any of the labels provided in the prompt, i.e.,

 $\sigma_L \notin L$. Label remapping is a form of error correction which remaps an unbounded LLM output space to a limited set of labels. Kayali et al. [21] use an embedding-based method called anchoring to remap labels, whereas Korini and Bizer [23] use a dictionary lookup. As the latter approach is not compatible with zero-shot LLM-CTA, we ablate only the former approach, along with two other baselines, and develop CONTAINS+RESAMPLE (Sec. 3.5), an algorithm which outperforms the baselines across model architectures. We ablate our choice of remapping method in Sec. 5.4.4.

3.2 Context Sampling

CTA approaches using deep learning face severe data requirement challenges in settings that require (very) large tables and open label sets. To address these challenges, we introduce a new approach which we call **context sampling** and outline in Algo. 1. Given the unique values of a target column U_i and a target sample size ϕ , we seek to construct the representative sample S that best summarizes the column. While it is possible in LLM-CTA to have ϕ vary by column, in this paper we consider the setting where ϕ is fixed in advance and consistent across all columns.

In the simplest case, we have $|U_i| \ge \phi$, and S is drawn without replacement from a distribution whose construction is described later in this section. If $|U_i| < \phi$, then S is drawn with replacement instead.

In the fine-tuned setting, we find it is beneficial to add more features to the context window, affecting both sampling and serialization. The features we utilize are described later in this section, and are sampled as described in Algo. 1. The context sample is then serialized and embedded into a prompt which is passed to the LLM, the format of which follows from recent works such as [26] and [5].

Context Sampling in ArcheType. The probability distribution over U_i from which we sample is weighted according to an importance function f. The probability of selecting an element σ from U_i under P_{U_i} is given by:

 $P(\sigma) = \frac{f(\sigma)}{\sum_{j \in U_i} f(\sigma_j)}.$

We consider multiple importance functions, depending on the dataset in question. Our standard f is string length, as we find that long strings are more likely to contain useful information than short ones. For the American Stories (amstr) benchmark described in Sec. 4, we find that an importance function which prioritizes samples that include any target class name is more effective.

There are several challenges involved in the implementation of context sampling. These include *low variance (degenerate) data* $U_i \ll o(1)$; *high variance data* $U_i \gg \phi$, and *duplicate columns*, where for some index j over columns $\Sigma_{C_i} = \Sigma_{C_j}$. Each of these situations merits discussion.

High variance. In this case, helpful context may be lost in a limited sample. This phenomenon may explain why increasing the size of the context sample tends to improve model performance. However, the improvements are slight, suggesting an exponential scaling of data demands.

Low variance. CTA can easily become unsolvable for *low-variance* or, in the extreme case, *degenerate columns*.

Example. Consider a column C_d such that

Algorithm 1 Context sampling. The procedure accepts as input a table T, a valid probability function P, and optional additional features, and produces a context sample S of the appropriate size. If $|U_i| \to \infty$, methods like [12] can be used to derive a finite-size U_i .

T: A table, i, a target column index, S, a context sample to be

returned, ϕ : A hyperparameter (number of samples), P: a valid

1: **procedure** Context-sample(T, i, S, ϕ , P, SS, TN, E)

```
probability function, SS: summary statistics, TN: table name,
    OC: other columns, E: extended context flag
         U_i \leftarrow \text{UNIQUE}(T_i), S \leftarrow \emptyset
 2:
         if E then
 3:
             S \leftarrow SS(T_i) + TN(T)
 4:
         end if
 5:
         while |S| \le \phi do
 6:
             S \leftarrow S + \sigma \sim P_{U_i}
 7:
                                           ▶ Drawn without replacement
 8:
         end while
 9:
         if (|S| < \phi) \land E then
             for j \in T, j \neq i do S \leftarrow S + T_i[0]
10:
                  if |S| \ge \phi then BREAK
11:
                  end if
12:
13: else
         while |S| \le \phi do S \leftarrow S + \sigma \sim P_{U_i}
                                                                ▶ Drawn with
14:
    replacement
         end while
15:
16: end if
17: return S
end procedure
```

```
\forall k \in U_i, \Sigma_{U_{i_k}} = \text{``0''} and a label set L = number, integer, quantity. There exists no unique \sigma_{L_j} such that CTA(C_d, L_j) = \sigma_{L_j}
```

In some cases, we find that incorporating additional metadata (such as the filename of the table) can help with the classification task, but in other cases, we found that it simply biases the LLM to parrot back portions of the input string.

Feature Selection. In context sampling, *feature selection* refers to what aspects of the original data we choose to include in the context. In all of our experiments, our first feature is CS, the context sample itself. We also experiment with including the *file name (FN)* of the table, used by [8], *summary statistics (SS)*, used by [17], and samples from *other columns (OC)*, used by [37].

Summary statistics (SS). Our method for SS feature selection is as follows:

- We select statistics which support fast, accurate sketching.
- We select measures of center and spread which can provide additional information about missing column values.

The list of summary statistics included in our fine-tuned models was: standard deviation, average, mode, median, max, min. When the summary statistic is a floating-point value, we round it to two decimal places. When it is an integer, we exclude the decimal place. When all sampled values are numeric, the statistics are computed with respect to the individual *column values*. When any sampled

```
INSTRUCTION: "Select the category which best matches
the input."
INPUT:
'TABLE NAME: diaridegirona',
SAMPLES: Partit: Armenia - Liechtenstein,
Partit: Israel - Austria,
Partit: Shakhtar Donetsk - Atalanta
'std: 4.76', 'mean: 27.52', 'mode: 25', 'median: 25.0'
 CATEGORY: "sporting event"
                                           Fine tuned
"INSTRUCTION: Select the option which best
describes the input.
INPUT: 550mm, 608mm, 600mm, 520mm, 595mm
OPTIONS: text, date, age, telephone, jobposting,
currency, event, product, streetaddress,
category, number, time, zipcode, person,
url, gender, country, email, price,
creativework, weight, language, boolean,
company, organization, sportsteam,
coordinates
 ANSWER: number
                                         Zero shot
```

Figure 2: Examples of ArcheType fine-tuned (top) and zero-shot (bottom) prompting.

value is non-numeric, the statistics are computed with respect to column value lengths.

We postulate that these statistics are useful because they help the model disambiguate between numeric column samples by preserving information about overall trends in the column. However, we focused on simple-to-calculate statistics and did not extensively ablate our choices; in future work we plan to explore this aspect. *Other columns.* First, we take as many unique samples as are available from the target column. Then, we fill the remaining context length with an equal number of samples from each other column. We label samples from other columns with an index number in order to identify from which column they originated. We find that doing this improves fine-tuned performance, but has a negative effect on zero-shot performance. We postulate that this may be because the LLM struggles to distinguish inter-column from intracolumn values without the presence of learned special characters as provided in [8, 37].

3.3 Prompt Serialization

The *prompt serialization* stage transforms the context sample S into a prompt format suitable for querying an LLM; this includes modification of prompts that exceed the maximum allowable length of the context window and how to reformat the table.

Fig. 2 shows examples of prompts for both fine-tuned and zero-shot regimes of ArcheType. We style our fine-tuned prompt after the instruction-following method described in [38]. We treat the semantics of the *INSTRUCTION* field as a hyperparameter, and fix it at training time. The extended context includes the samples, the table

K: "Answer the question based on the task below. If the question cannot be answered using the information provided, answer with "I don't know". Task: Classify the column given to you into only one of these types: <CLASSNAMES>. Input column: <CONTEXT>. Type: "

I: "Here is a column from a table: <CONTEXT>.

Please select the class from that best describes the column, from the following options. Options: <CLASSNAMES> Response: "

```
S: "Pick the column's class. Column: <CONTEXT>. Classes: <CLASSNAMES>. Output: "
```

N: "Pick the column's class. I mean if you want to. It would be cool, I think. Anyway, give it a try, I guess? Here's the column itself! <CONTEXT>. And, um, here are some column names you could pick from ... <CLASSNAMES>. Ok, go ahead! "

B: "INSTRUCTION: Select the option which best describes the input. INPUT: <CONTEXT> OPTION: <CLASSNAMES> ANSWER:"

Figure 3: Six prompt variations. In zero-shot ArcheType, we treat prompting as a hyperparameter, and sweep over six distinct prompts, each chosen according to a conceptual serialization strategy. <CLASS-NAMES> stands in for the label set, <CONTEXT> for the output of the context sampling step.

name, and computed summary statistics including standard deviation, median and mode. In zero-shot, we again treat *INSTRUCTION* as a hyperparameter, sweeping over a space of possible semantic structures. *INPUT* is handled identically to fine-tuned. In zero-shot, the prompt also includes *OPTIONS*, or allowable column names, from which the model is expected to choose. The suffix *ANSWER*: cues the zero-shot LLM to fill in the desired label, in this case, "number".

The heuristic optimization of this process is sometimes referred to as **prompt engineering**, and is treated as an important contribution by existing zero-shot CTA methods [21, 23]. In fine-tuned ArcheType, we fix a single prompt serialization strategy, as the prompt is learned during the fine-tuning process and has little impact on the model output, as long as it is consistent. In zero-shot ArcheType, unlike previous methods, we treat the choice of prompt as a hyperparameter. We provide experimental support for this idea in Sec. 5.4.2.

Serialization strategies. We explore six distinct serialization strategies, illustrated in Fig. 3. The strategies labeled "C" and "K" were

proposed in [21] and [23], respectively. "O" is the serialization we utilize in our fine-tuning method, and is written in a technical and formal tone. Unlike our other prompting strategies, we word "O" differently for each model architecture, optimizing it on a small subset of SOTAB. The remaining serialization strategies are designed to test the effect of varying prompt length, position, and tone; "N" adopts a casual, conversational tone and uses simple language, "I" inverts the position of prompt and context, compared to the other strategies, and "S" is designed to be as short as possible while remaining clear.

Prompt Serialization in ArcheType Zero Shot (ZS). We have evaluated ArcheType ZS using all six prompts in Fig. 3; we report performance on the best-performing configuration. Note that we include the label set L in the prompt. In order to simplify the label space further for open-source models, we attempt to detect using simple type testing whether all elements of the context are numeric; if so, we limit L to labels which are numeric (selecting which labels are exclusively numeric is a one-time optimization per dataset – on SOTAB-27, it required about five minutes).

Prompt Serialization in ArcheType Fine Tuned (FT). We follow the Alpaca instruction format described in [38] and omit the label set L to make more efficient use of the context window.

Column-at-once Serialization. Both [23] and [21] use *table-at-once* serialization; the entire table is presented to the LLM at inference time, and all columns in that table are classified together. ArcheType uses *column-at-once* serialization; only a single column to be classified is passed to the LLM. [23] provides ablation studies indicating that table-at-once outperforms column-at-once on their test set, a very small subset of SOTAB.

Table-at-once serialization, however, is impractical to implement on open-source models with small context windows, and inefficient in that it requires classification of *all columns*, whether or not the classes for all columns are required.

Handling Overflow. Using the length of each prompt, we produce a conservative estimate of whether the tokenized prompt might overflow the context window. If so, we tokenize the prompt, truncate it, add the classnames and response cue to the end of the prompt, and pass it through. Examples of serialized prompts can be found in Fig. 2. Additional examples can be found in [9].

3.4 Model Querying

The third stage of ArcheType involves passing the serialized prompt as input to the LLM, a process which we refer to as *model querying*. The key variable here is, naturally, the choice of model and, in the case of fine-tuned CTA, the approach to training said model.

Fine-Tuned Models. In the fine-tuning regime, our model is a LLAMA-7B, the smallest in a batch of LLMs from [40]. All models in the LLAMA family were pre-trained on the standard unsupervised language modeling task of next-token prediction, but had no instruction tuning as part of pre-training. In order to improve performance on instruction-following tasks, we apply the Alpaca method of [38] prior to applying ArcheType. See Algo. 2 for an overview of the fine-tuning procedure utilized to train our model, and Fig. 2 for an example of a single data point in the training set.

Our results for fine-tuning are reported using a fine-tuned LLAMA-7B trained on the SOTAB-full training dataset, using our context

Algorithm 2 Fine-tuned ArcheType. Fine-tuning procedure for ArcheType-LLAMA; the serialized prompts generated by ArcheType are tokenized and passed to the model in batches. The autoregressive objective during training is for the model to generate the appropriate class token, given the prompt.

```
1: procedure FineTuneLM(M,D,H)> M, an LLM, D, a fine-tuning
   dataset, H, hyperparameters
       Tokenizer ← LoadTokenizer()
                                            > tokenizer for the LM
2
       D ← Tokenizer.Tokenize(D) > Token. the fine-tuning data
3:
       for epoch = 1, Hyperparameters. Epochs do
4:
           for each B \in D do
5:
               loss \leftarrow M.Forward(B) \triangleright Compute the forward pass
6:
               loss.backward()
                                         ▶ Backpropagate the loss
7:
                                              ▶ Update parameters
               M \leftarrow \text{optimizer.step}(M)
8:
           end for
9:
       end for
10:
       return Fine-tuned Model
12: end procedure
```

sampling and label remapping algorithms. Following [38], we fine-tune LLAMA-7B for 3 epochs, with a learning rate of 2e-5. Fine tuning took 8-12 hours on 4x A100-80GB GPUs.

Zero-Shot Models. In the zero-shot regime, we consider the recent open-source OPT-IML and LLAMA-2 models from [19, 41] as well as FLAN models introduced in [5, 39]. We also present results on the closed-source, private GPT-3.5-turbo [30]. As zero-shot ArcheType is model-agnostic, we report results from the three best-performing architectures in our experiments (see Tab. 4).

3.5 Label Remapping

The fourth stage of ArcheType is *label remapping*; mapping the generative output of the LLM to the space of allowed labels. A key drawback of using standard LLMs for classification tasks (based on instruction tuning alone) is that their outputs are not guaranteed to only belong to the provided label set. In our experiments, we found small decoder-only LLMs, such as LLAMA-7B, were particularly susceptible to this behavior.

Previous works such as [5] have proposed simply discarding all answers which are not an exact match for a label in the set, and measuring performance with respect to exact matches only. Another naïve solution is to simply map all non-matching answers to a default null class.

However, we find that such approaches tend to underrate what the model actually provides, particularly in the CTA context. Often, the LLM's 'best guess' can be reasonably remapped to an answer in the provided label set. Formally, we frame label remapping as a function $REMAP(\sigma_L): \Sigma_* \to L$. In other words, the REMAP function is responsible for mapping arbitrary output strings (that are outputs of the LLM) to some specific label in the label set $\sigma_L \in L$. We explore multiple approaches, described below, and find that the optimal approach varies depending on the LLM and whether we are in a fine-tuned or zero-shot domain.

Remap-contains employs the simplest strategy of checking for intersections: $\forall L_i \in L$, $(\sigma \subseteq L_i \lor L_j \subseteq \sigma) \to (\sigma_L := L_j)$. In the case of

Algorithm 3 Remap-resample. Remap-resample calls the LLM up to k times with permuted hyperparameters in order to generate increasingly diverse responses.

```
1: procedure Remap(\sigma, \sigma_L, L, k) \rightarrow \sigma: A text string, \sigma_L, the label
    assigned to \sigma, L: A label set, k: A hyperparameter (number of
 2:
        if \sigma_L \in L then
 3:
             return \sigma_L
        end if
 4:
        for i \leftarrow 1 to k do \sigma_L \leftarrow \text{LLM(prompt}, k)
                                                                 ▶ We call the
   LLM with k-permuted hyperparameters
             if \sigma_L \in L then
                                   ▶ Here, we can also call CONTAINS
                 return \sigma_L
 7:
             end if
 8:
        end for
10: end procedure
```

Algorithm 4 Remap-similarity. Remap-similarity maps the embedded LLM response which is not in L to the embedded response in L which maximizes embedding cosine similarity.

```
1: procedure Remap(\sigma, \sigma_L, L)
                                                                        ▶ \sigma: A text string, \sigma_L, the label
     assigned to \sigma, L: A label set, M, a sentence embedding model
             if \sigma_L \in L then
2:
                    return \sigma_L
3:
4:
             else
                    \begin{aligned} \forall j \in L, E_{L_j} &:= M(L_j) \\ \sigma_{L_*} &:= \text{ARGMAX}_{j \in L} \big( \frac{\langle \mathbf{E}_{\sigma_{L_j}}, \mathbf{E}_{L_*} \rangle}{\|\mathbf{E}_{\sigma_{L_j}}\| \|\mathbf{E}_{\sigma_{L_*}}\|} \big) \end{aligned}
6:
                    return \sigma_L
7:
             end if
8:
9: end procedure
```

multiple matches, we accept the longest match. CONTAINS is computationally efficient but has a high rate of failure; it can therefore be used in conjunction with other label remapping strategies.

Remap-resample (Algo. 3) utilizes the probabilistic nature of LLM outputs. We fix a hyperparameter k setting both how many times we attempt the problem and how we adjust the hyperparameters on each subsequent call. The parameter k can be utilized as either an additive or a multiplicative factor; we find that additive k is suitable for adjusting top_p and repetition_penalty, while a multiplicative factor works well for temperature. For more details on these hyperparameters, please refer to [43].

Remap-similarity (Algo. 4) employs a similarity-search strategy. Using an encoder-only transformer model, the input σ is converted to a vector embedding v_{σ} , as are all the strings in L. $\forall j \in L$, we then compute the vector cosine similarity COSSIM(v_{σ}, v_{L_j}). The ARGMAX result becomes the model's predicted class. For our experiments, we used the S3Bert model introduced in [28]. This method has the advantage of always returning a solution. However, the limitation is that the solution may be not always the desired one; moreover, introducing an additional model adds to overall computational complexity.

Rule-based Label Remapping. We find that in many CTA datasets, certain types are straightforward to detect or correct using simple algorithmic approaches. Therefore, in order to provide a more realistic picture of how our method would perform in a real-world setting, we supplement both our baselines and ArcheType with rule-based label remapping functions, applied both prior to and after model querying. These rules do not always lead to performance improvements, but they can save considerable time and some space in the context window; therefore, we predict they will be a valuable component of deployed CTA systems, and devote some time to studying their effects. To conserve the zero-shot nature of the problem, we limited ourselves to two hours per dataset for devising these functions. As this is a one-time cost per label set, we consider this a reasonable time budget.

Dataset	Num labels	Avg. Pct. Gain
SOTAB	5	1.3%
D4	9	7.2%
Amstr	2	3.2%
Pubchem	5	9.9%

Table 2: Manual label remapping complements LLM-CTA. Certain labels are faster and more reliable to solve using traditional methods, rather than LLMs. We document the gains from manual label remapping on our zero-shot benchmarks.

In Tab. 2, we list the number of labels for which rules led to performance improvements, and the average amount of the improvement across all models and methods. The rules lead to a moderate improvement for the different benchmarks.

In Appendix Sec. B, by way of reference, we provide an example of one of the rules we applied to the SOTAB dataset, as well as an accounting of how many labels in each set were affected, and the scale of the gains.

ArcheType+. To separate the effects of rule-based remapping from other elements of the ArcheType method, we report F1 scores with and without rule-based remapping in Tab. 3 and Tab. 4. In both tables, results with rules applied are denoted with a "+" symbol.

4 NEW ZERO-SHOT BENCHMARKS

Existing CTA benchmarks [4, 8, 16, 24] are useful, but largely limited to a fixed set of labels, chosen from well-known, pre-existing ontologies and taxonomies such as DBPedia. In order to probe the breadth of LLM subject knowledge and assess the effectiveness of LLM-CTA methods over rare classes with different characteristics, we introduce *three new zero-shot column type annotation benchmarks*: D4Tables (D4-20), derived from the D4 dataset [29] and [6], AmstrTables (Amstr-56), derived from the American Stories dataset [7], and PubchemTables (Pubchem-20), derived from the Pubchem dataset [10].

In Fig. 4, we provide random samples from each of the zero-shot benchmarks in our evaluation suite.

Each of our benchmarks is constructed using the same general approach: we reprocess the dataset so that classes of data can be interpreted as columns, fix a random seed, and sample from the data pool to produce synthetic columns of a wide range of lengths.

SOTAB-27

CREATIVE WORK: "What to Expect When You're Expecting (4th Edition)", "The Better Baby Book: How to Have..." PERSON: "Otoo, Sharon Dodua", "Danysz, Magda" PRODUCT: "SKL-200", "1160"

D4-20

EDUCATIONAL ORGANIZATION: "The Global Learning Collab", "P.S. 057 Hubert H. Humphrey"
REGION IN THE BRONX: "Bathgate", "Crotona Park East"
CITY AGENCY (FULL): "Mayor's Office of Media and Entertainment (MOME)", "Department of Design and Construction (DDC)"

Amstr-56

ARTICLE FROM PA: "REDLANDS, Feb. 6.-The Casa Iona hotel was last evening the scene..."
NEWSPAPER: "The Nome nugget.", "The Arizona champion."

Pubchem-20

MOLECULAR FORMULA: "C10H30C1402Si4", "C43H75N010S" DISEASE: "Myofibrillar myopathy, filamin C-related"

Figure 4: ArcheType datasets. In order to test the limits of zero-shot CTA, we utilize four zero-shot datasets in our benchmark, three of which are newly introduced with this paper. SOTAB-27 is composed of Schema.org data from different websites. [24] D4Tables (D4-20) consists of data from NYC Open Data. AmstrTables (Amstr-56) is composed of newspaper articles, bylines and localization information for content written between 1774 and 1963. PubchemTables (Pubchem-20) is derived from RDF triples consisting of molecular formula, structure, biological activities, safety and toxicity information.

We treat all columns as independent. However, there are important differences in the content of the columns and the formulation of the classes which allow for a diverse evaluation suite.

We follow the approach used in [24] and attempt to replicate, as closely as possible, the distributions encountered in *real-world data*. This results in some column types that are extremely low-variance (such as ethnicity in D4Tables, with only 5 unique values). In other types, the set of potential unique entries in one type is entirely subsumed by another type, e.g., us-state, other-states in D4-Tables. Others can be addressed model free with regex pattern matching (such as Journal ISSN in Pubchem). As noted in

Sec. 3.5, when such solutions are possible, we utilize them in both our baseline approaches and the ArcheType method itself.

D4, Amstr and Pubchem are generated from existing data distributions – it is therefore possible to produce an arbitrary number of tables using them. Balancing time constraints with the desire to test a significant sample size, we heuristically select a sample size of 2000 columns, and apply this consistently to each benchmark. The complete class names for each dataset can be found in [9].

D4Tables. Ota et al. [29] clustered data from NYC Open Data in an unsupervised manner, and the most coherent clusters (representing semantic types) were assigned labels; in total, 20 clusters were labeled. For more information on the clustering method and the complete label list, please refer to our repository. For our paper, we convert the clusters to columns and sample accordingly.

The classes in D4 are representative of open and public data sources, including 2 classes which correspond to city agencies, 4 classes which relate to public schools, and 5 classes which correspond to neighborhoods, streets or regions located in specific New York City Boroughs. This dataset aims to assess the model's understanding of regional information and fine-grained semantic types relevant to governments and NGOs.

AmstrTables. The American Stories dataset consists of 20 million OCR scans from the Library of Congress's public domain Chronicling America collection. Each scan contains an article written between 1774 and 1963. We adapt this dataset for CTA by: dividing the articles in the dataset according to the state in which they were originally published; and creating additional column types for author bylines, newspaper names, and subheadings. Because this dataset was published in 2023, it is unlikely that any of the models evaluated in this study have trained on this data before, reducing concerns of potential data contamination [7]. Another advantage of this particular dataset is that for the majority of column types, individual row entries are quite long, corresponding to entire newspaper articles. This phenomenon is commonplace in real-world data, but rare among academic CTA benchmarks. The classes in AmstrTables are particularly relevant for work in the domains of journalism and history.

Pubchem Tables. Pubchem is the world's largest collection of freely accessible chemical information. Chemicals are identified according to their name, molecular formula, structure, biological activities, safety and toxicity information, and more. The database also contains extensive information on patents related to chemistry, such as patent abstracts and author names, as well as the names of scientific journals. We convert the RDF triple format provided by Pubchem to a columnar format suitable for CTA, and sample from the resulting distributions to produce our target columns. The types in PubchemTables require specialist domain knowledge of chemistry to classify correctly.

SOTAB-27. SOTAB is an unbalanced, 91-class classification problem where the task is to match each unlabeled column name with its ground-truth label. We created a zero-shot, simplified 27-class version of the benchmark to reduce the semantic overlap among SOTAB labels. The tables in this dataset are identical to the original SOTAB benchmark; however, we remap the 91 labels in the full SOTAB benchmark to a smaller set of 27 labels. The exact details of the class remapping can be found in our github repository [9].

Model Name	Dataset (Train)	Dataset (Eval)	Micro-F1
ArcheType-LLAMA+	LLAMA + SOTAB-91	SOTAB-91	85.97 ±0.6
DoDuo	VizNet + SOTAB-91	SOTAB-91	84.82 ± 0.6
ArcheType-LLAMA	LLAMA + SOTAB-91	SOTAB-91	82.9 ± 0.6
TURL	TURL-Tables + SOTAB-91	SOTAB-91	78.96 ± 0.7

Table 3: ArcheType achieves strong performance on the SOTAB benchmark. Without rule-based remapping, our method (ArcheType-LLAMA) achieves performance close to the best available pre-trained model (DoDuo), while requiring far less tabular pretraining data. With rule-based remapping (ArcheType-LLAMA+), our method improves upon it. **Boldface** indicates the best-performing model(s).

Method	Arch.	SOTAB-27+	SOTAB-27	D4-20+	D4-11	Amstr-56+	Amstr-54	Pubchem-20+	Pubchem-15
OPEN-SOURCE									
ArcheType	UL2	60.9 ± 0.8	58.0 ± 0.9	82.4 ± 1.7	70.8 ± 2.7	35.8 ± 2.1	32.8 ± 2.1	70.9 ± 2.0	61.1 ± 2.5
C-Baseline	UL2	52.2 ± 0.8	51.3 ± 0.9	78.0 ± 1.8	69.4 ± 2.7	13.5 ± 1.5	11.4 ± 1.4	61.7 ± 2.1	50.3 ± 2.5
K-Baseline	UL2	52.8 ± 0.8	52.5 ± 0.9	76.7 ± 1.9	67.6 ± 2.7	22.4 ± 1.8	20.1 ± 1.8	64.8 ± 2.1	54.7 ± 2.5
ArcheType	T5	62.5 ± 0.8	60.8 ± 0.9	84.6 ±1.6	74.5 ± 2.6	29.2 ± 2.0	25.6 ± 2.0	72.0 ± 2.0	63.3 ± 2.4
C-Baseline	T5	51.0 ± 0.8	50.0 ± 0.9	81.2 ± 1.7	75.0 ± 2.6	11.4 ± 1.4	08.5 ± 1.3	68.3 ± 2.0	59.0 ± 2.5
K-Baseline	T5	52.6 ± 0.8	52.1 ± 0.9	81.2 ± 1.7	74.5 ±2.6	19.2 ± 1.7	15.1 ± 1.6	62.3 ± 2.1	51.3 ±2.5
CLOSED-SOURCE									
ArcheType	GPT	66.0 ± 0.8	64.3 ± 0.9	87.3 ± 1.5	83.0 ± 2.2	27.2 ± 2.0	22.5 ± 1.9	65.9 ± 2.1	60.2 ± 2.5
C-Baseline	GPT	59.3 ± 0.8	58.5 ± 0.9	77.7 ± 1.8	70.8 ± 2.7	09.0 ± 1.3	04.9 ± 0.9	56.0 ± 2.2	43.0 ± 2.5
K-Baseline	GPT	59.3 ± 0.8	57.2 ± 0.9	81.8 ± 1.7	80.9 ± 2.3	10.0 ± 1.3	07.9 ± 1.2	65.8 ± 2.1	55.8 ± 2.5

Table 4: ArcheType achieves state-of-the-art performance on zero-shot CTA benchmarks. ArcheType is the among the best-performing methods across all zero-shot CTA benchmarks and model architectures in our suite. With respect to architectures, we find that neither open-source model dominates. Surprisingly, closed-source models do not dominate either; GPT wins two benchmarks, ties one and loses one. In order to ablate the effect of rule-based remapping, we separately report the performance of our models on all labels (denoted +) and on labels without rules. We also indicate the number of labels remaining in each dataset after the change. All scores are weighted Micro-F1, scale 0-100. **Boldface** indicates the best-performing method(s); we report both the best open-source and closed-source models.

5 EXPERIMENTS

5.1 Experimental Setup

In the following section, we discuss our methodology for our finetuned and zero-shot experiments in detail, outline and discuss our main findings, and present ablations on our key model components.

Fine-tuned Baselines. For our fine-tuned experiments, we compare our ArcheType LLAMA-7B (Sec. 3.4) to DoDuo [37], the state-of-the-art model for column type annotation, as well as TURL [8]. We report DoDuo and TURL results following the approach described in [24], which passes the entire table to the model at inference time; we limit our own method to 15 samples per table.

Zero-shot Baselines To the best of our knowledge, there exist no *open-source* CTA models that can operate in a zero-shot manner; therefore, we design strong baselines derived from zero-shot CTA methods which have been introduced specifically for use with GPT: *C-Baseline*, based on the method in [21], utilizes similarity label remapping and simple random sampling, and our C-prompt.

K-Baseline, derived from [23], utilizes our K-prompt, no-op label remapping and first-k-columns sampling. We omit the method described in [23], which requires a custom hash table for each problem, as this invalidates the zero-shot nature of the problem we consider here.

For all methods, we fix 5 samples per column and feed prompts to the model in a column-at-once manner. We always include the class names in the prompt.

Benchmarks. A variety of realistic and challenging CTA benchmarks have been developed in the last few years. Prominent among these are GitTables from [16], WikiTables as modified in [8], and WebTables from [4]. However, these are usually pre-processed in an ad-hoc fashion and compared against some, but not all existing methods, making it difficult to truly measure progress in the field. For this reason, we focus on the recent SOTAB benchmark [24]. SOTAB was independently tested on both state-of-the-art CTA approaches, TURL and DoDuo, making it an ideal testing ground for new CTA methods. Furthermore, it is, to the best of our knowledge, the most challenging CTA benchmark in the literature; the strongest method to date, DoDuo, achieves a Micro-F1 score of 84.8 on SOTAB-91.

For the zero-shot regime, we use the benchmarks introduced in Sec. 4.

5.2 ArcheType Effectiveness

In order to evaluate the robustness of the methods to variations in architecture, we evaluate each method using three different architectures: the closed-source GPT-3.5-Turbo model from OpenAI (October 2023 version), and the open-source T5 and UL2 encoder/decoder LLMs from Google [39].

Following [37], we report performance using the weighted micro-F1 score, which is the weighted average of F1 scores based on the sample size of each class. We provide 95% confidence intervals for all results using the normal approximation interval method. Tab. 3

summarizes our key results in fine-tuned CTA, and Tab. 4 shows our zero-shot findings. Our key findings are:

- In the fine-tuned regime, our ArcheType-LLAMA model is competitive with DoDuo, despite training on less than 1% of the amount of data.
- In the zero-shot regime, ArcheType outperforms or matches baselines on all dataset/architecture pairings we evaluate.

These results underscore the effectiveness of ArcheType and serve as evidence that, using LLMs, it is possible to build models for CTA that are not just robust to distribution shift, but that can handle open-label sets defined at inference time, including for rare types.

5.3 Observations

A detailed analysis of our results has both confirmed our hypotheses regarding LLMs as well as uncovered insights into some of their limitations. We summarize these below.

LLMs contain sufficient world knowledge to perform zero-shot CTA on domain-specific classes. We find that LLM performance is consistently strong across datasets and across benchmarks, emphasizing the generality of LLM-CTA, compared to fine-tuned methods such as DoDuo. In PubchemTables, we find that models are consistently able to disambiguate challenging classes such as disease, chemical, taxonomy, patent, SMILES (simplified molecular input line entry system), and molecular formula. On D4Tables, they are able to disambiguate the names of NYC public schools and NYC governmental agencies, as well as identify locations. With ϕ = 5, we find that ArcheType-T5 and UL2 are able to correctly identify whether the addresses are in Queens, the Bronx, Brooklyn or Manhattan more than 50% of the time, on average. ArcheType-GPT is even more impressive; it is able to accurately classify regions in all five boroughs more than 87% of the time, on average. Class-specific accuracies for our zero-shot models can be found in Appendix Sec. D.

Model error tends to be patterned and predictable when the prompt space is fixed. When zero-shot CTA fails, it tends to do so in ways that are patterned and predictable, making it easier to correct errors. The most common failure mode is class bias in favor of certain dataset classes over others. For any given prompt/model/dataset triple, this results in certain columns with near-perfect accuracy and others with near-zero accuracy, with the confusion matrix heavily concentrated in a few classes. We provide examples of this phenomenon in Appendix Sec. D.

Simple factors can be used to estimate zero-shot CTA performance. Zero-shot performance is stronger on datasets such as PubchemTables and D4Tables; we attribute this to smaller label spaces, smaller individual sample sizes, and a high degree of intra-column similarity and a low degree of inter-column similarity. Amstr, which has more than twice as many labels as the next-largest dataset and a high degree of inter-column similarity (because the vast majority of the labels in the dataset correspond to newspaper articles drawn from the same general distribution), is the most challenging dataset in our suite.

ArcheType using open-source models is highly competitive with closed-source models. ArcheType CTA works well with a range of LLMs, small and large, open-source and closed-source. Although GPT tends to have the strongest performance, the difference is not very large, and on PubChem and Amstr, GPT underperforms compared

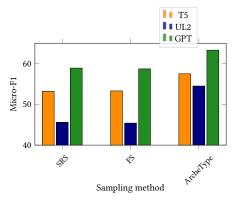


Figure 5: ArcheType sampling outperforms baseline methods. The sampling method used by Zero-shot ArcheType using different architectures (GPT, UL2, and T5) on the SOTAB-27 dataset, substantially outperforms simple random sampling (SRS) and first-k-entries sampling (FS), as used in [21, 23].

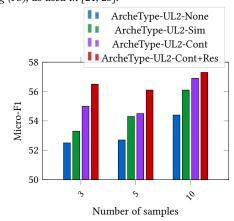


Figure 6: ArcheType performance is affected by context size and label remapping. The model benefits from increasing the context size from 3 to 10 samples. All methods outperform a baseline no-op method. CONTAINS+RESAMPLE performs best at every context scale.

to the open-source models. Depending on the specifics of the problem, any of the three architectures we tested may achieve the best performance. This finding argues for the importance of methods which allow for flexibility in the model querying stage.

5.4 Ablation Studies

5.4.1 Ablations on Context Sampling. In Fig. 5, we ablate our choice of strategy using the SOTAB dataset, and find that ArcheType sampling consistently outperforms baseline methods.

Sample size. The sample size $0 < \phi \le c$ is a hyperparameter fixed at training time (in the case of fine-tuned) or inference time (in the case of zero-shot). Ablations on particular values of ϕ can be found in Fig. 6. In general, we observe that larger values of ϕ tend to result in better model performance, with the trade-off of slower inference and a larger number of truncated prompts.

Feature selection. In Fig. 7, we ablate our feature selection method, and find that a major gap in performance exists between fine-tuned ArcheType and zero-shot ArcheType. With each additional feature

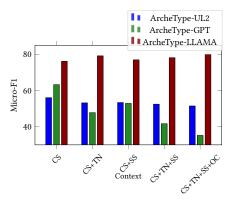


Figure 7: Expanding feature selection during context sampling improves fine-tuned CTA performance, but degrades zero-shot performance. A fine-tuned ArcheType-LLAMA model is able to learn helpful associations from features such as summary statistics (SS), table filenames (TN), and other columns (OC), but that same information is not helpful when serialized in a zero-shot prompt, even when the prompt is customized to explain what each feature is.

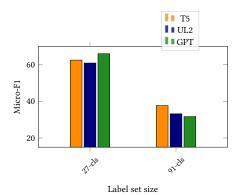


Figure 8: Zero-shot performance degrades with large label sets. Both open and closed-source LLMs currently struggle when the size of the label set grows large, compared to fine-tuned CTA.

we add to the fine-tuned context, the model performance improves. Surprisingly, in the zero-shot domain, we see a reverse effect. We attempt to offset this in the prompt serialization stage by clearly identifying the different types of incoming context (summary statistics are already labeled according to how they were derived):

Example. TABLE NAME: " sourced from the table named " $+ < TABLE_NAME >$

OTHER COLUMNS: "For additional context, here are some entries from other columns in the table: " + <OTHER_COLUMNS>

However, we find that even with these modifications, zero-shot CTA fails to improve with added context. That said, we acknowledge that there are many possible ways to serialize novel features, and highlight this as an important area for future research into zero-shot column type annotation.

5.4.2 Ablations on Prompt Serialization. We observe that improvements based on prompt serialization are quite sensitive to small changes in prompts; furthermore, the effects of these small changes differ depending on the LLM used. We explore six different prompts,

labeled C(horus-style), K(orini-style), I(nverted), S(hort), N(oisy), B(aseline) (Sec. 3.3). The first two prompt styles are adapted from [21, 23], respectively. We provide examples of each prompt in Fig. 3. We test these prompts on SOTAB-27, holding other factors constant, across three architectures. As Tab. 6 shows: (1) All models are very sensitive to the choice of prompt; and (2) No prompt is a top-two performer on all three models. In Appendix Sec. C, we also experimented with changing (3) the label associated with a class and (4) the *position* of a label in the string, and observed unpredictable effects on performance.

These findings motivated our decision to treat the specifics of prompting as a hyperparameter to be optimized, rather than as an integral contribution to the method.

Prompt serialization as a hyperparameter. Our method treats prompt serialization and classname selection as tunable hyperparameters to be optimized and reported alongside experimental results. With the understanding that any reasonable prompt is as likely to succeed as any other, for each model-dataset pair, we conduct a grid search over our six prompt styles, each of which is stylistically distinct but similar in content and meaning. All prompts follow general best practices as described in [40], using capital letters, colons and line breaks to delineate instructions, label sets and context, but otherwise vary widely.

5.4.3 Ablations on Model Querying. The space of both open and closed LLMs has exploded of late, and the performance of these models on benchmarks can vary considerably. Rather than attempt an exhaustive comparison which would quickly grow out-of-date, we select strong representative models to stand for different categories of LLM which are frequently encountered in the literature.

In Tab. 5, we contrast two common variations in LLM architecture, encoder-decoder and decoder-only. We also compare across parameter counts. We find that *parameter count is not predictive of CTA performance*; a 13B ArcheType-LLAMA2 model from [41], for instance, outperforms a 30B Opt-IML model from [19]. By contrast, *encoder-decoder architectures outperform decoder-only architectures* – one possible explanation is put forward by Fu et al. [11], who argue that encoder-decoder models are more suited for classification tasks because, as the generated sequence grows in length, less and less attention is focused on the source sequence.

5.4.4 Ablations on Label Remapping. The choice of label remapping algorithm can substantially impact model performance; however, the number of remapped labels depends considerably on the selections made in the other three elements of the LLM-CTA method, as well as the dataset itself. In Appendix Sec. A, we provide some examples of how the need for label remapping varies, depending on other contributing factors.

In the event that label remapping is required, as Fig. 6 shows, CONTAINS+RESAMPLE (Cont+Res) outperforms the other remapping strategies across all sample sizes.

5.5 Limitations

Like [27] and [14], we find that there is good reason to be optimistic about the potential for large language models to dramatically impact CTA and downstream data integration and discovery applications. Despite their strong performance, we note some limitations.

Model Name	Dataset	Micro-F1	Params	Arch.
ArcheType-GPT-3.5	SOTAB-27	63.3 ±0.8	175B (speculation)	Decoder-only (speculation)
ArcheType-UL2	SOTAB-27	56.4 ± 0.8	20B	Encoder-decoder
ArcheType-T5	SOTAB-27	54.0 ± 0.8	11B	Encoder-decoder
ArcheType-LLAMA2	SOTAB-27	31.80 ± 0.7	13B	Decoder-only
ArcheType-OPT-IML	SOTAB-27	30.55 ± 0.7	30B	Decoder-only

Table 5: Zero-shot performance is stronger on open-source encoder-decoder models than open-source decoder-only models. A closed-source GPT-3.5-Turbo (October 2023) model outperforms all open-source models on SOTAB-27. Surprisingly, parameter count offers little predictive power over model performance.

Prompt	T5	GPT	UL2
C	49.4	57.6	56.4
K	54.0	53.2	53.4
I	52.1	62.5	55.2
S	53.0	64.6	54.5
N	48.6	61.4	47.2
В	47.1	63.4	52.1

Table 6: Prompt serialization has unpredictable effects across models. A particular prompt can be engineered to perform well on a model and fail to reproduce on others. Results shown are zeroshot Micro-F1 scores on the SOTAB-27 dataset. The best-performing prompt is highlighted in green, the second-best in yellow, and the lowest-performing in red.

Context window lengths. The ArcheType-LLAMA method requires only 15 samples per column to reach parity with DoDuo, but it is difficult to exceed 15 samples without truncating individual examples. For that same reason, it is difficult to present large numbers of classes to zero-shot models. This limitation may be short-lived, as context windows are already reaching 100k tokens in closed models [1].

High parameter counts. Despite generalizing very well to distribution shifts, ArcheType models have very high parameter counts when compared to previous deep learning solutions (see Tab. 5). We find that increased parameter counts are likely necessary in order for the model to contain sufficient world knowledge to be applicable for CTA "in-the-wild"; however, this needs to be traded off with higher latency, energy, and carbon costs.

Context sampling. As noted in Sec. 5.4.1, zero-shot ArcheType models struggle when new features are added during context sampling. We consider this an important area of future work.

Numeric attributes. Although we benchmark ArcheType on all data types, we see the system as being primarily useful for semantic types (categorical or textual columns). Simpler approaches are likely work just as well (or perhaps even better) for purely numeric or alphanumeric columns.

6 CONCLUSIONS AND FUTURE WORK

We introduced ArcheType, a novel CTA approach centered around LLMs. We have shown that with effective context sampling and label remapping, (a) LLMs can be made highly competitive with SOTA CTA models in the fine-tuned setting, and (b) LLMs are both easier to apply and more accurate than existing deep-learning based solutions in the zero-shot domain. Using newly curated benchmarks

(Sec. 4), we have shown that LLM-based CTA can generalize to considerable distribution shifts, making them ideally suited for real-world tasks.

We anticipate that methods building upon ArcheType can be useful in a variety of downstream dataset creation, curation, and processing tasks. In the future, we will explore the possibility of extending our methods to novel data tasks, such as semantic joinability, column property annotation, and dataset synthesis.

REFERENCES

- [1] Anthropic. 2023. 100k Context Windows.
- [2] Sören Auer, Christian Bizer, Georgi Kobilarov, Jens Lehmann, Richard Cyganiak, and Zachary Ives. 2007. Dbpedia: A nucleus for a web of open data. In international semantic web conference. Springer, 722–735.
- [3] Rishi Bommasani, Drew A Hudson, Ehsan Adeli, Russ Altman, Simran Arora, Sydney von Arx, Michael S Bernstein, Jeannette Bohg, Antoine Bosselut, Emma Brunskill, et al. 2021. On the opportunities and risks of foundation models. arXiv preprint arXiv:2108.07258 (2021).
- [4] Michael J. Cafarella, Alon Halevy, Daisy Zhe Wang, Eugene Wu, and Yang Zhang. 2008. WebTables: Exploring the Power of Tables on the Web. Proc. VLDB Endow. 1, 1 (aug 2008), 538–549.
- [5] Hyung Won Chung, Le Hou, Shayne Longpre, Barret Zoph, Yi Tay, William Fedus, Eric Li, Xuezhi Wang, Mostafa Dehghani, Siddhartha Brahma, Albert Webson, Shixiang Shane Gu, Zhuyun Dai, Mirac Suzgun, Xinyun Chen, Aakanksha Chowdhery, Sharan Narang, Gaurav Mishra, Adams Yu, Vincent Y. Zhao, Yanping Huang, Andrew M. Dai, Hongkun Yu, Slav Petrov, Ed H. Chi, Jeff Dean, Jacob Devlin, Adam Roberts, Denny Zhou, Quoc V. Le, and Jason Wei. 2022. Scaling Instruction-Finetuned Language Models. CoRR abs/2210.11416 (2022). arXiv:2210.11416
- [6] New York City. 2023. NYC Open Data.
- [7] Melissa Dell, Jacob Carlson, Tom Bryan, Emily Silcock, Abhishek Arora, Zejiang Shen, Luca D'Amico-Wong, Quan Le, Pablo Querubin, and Leander Heldring. 2023. American Stories: A Large-Scale Structured Text Dataset of Historical U.S. Newspapers.
- [8] Xiang Deng, Huan Sun, Alyssa Lees, You Wu, and Cong Yu. 2022. TURL: Table Understanding through Representation Learning. SIGMOD Rec. Association for Computing Machinery 51, 1 (June 2022), 33–40.
- [9] Benjamin Feuer and Yurong Liu. 2023. ArcheType. https://github.com/penfever/ ArcheType.
- [10] Gang Fu, Colin Batchelor, Michel Dumontier, Janna Hastings, Egon Willighagen, and Evan Bolton. 2015. PubChemRDF: towards the semantic annotation of PubChem compound and substance databases. *Journal of Cheminformatics* 7 (July 2015), 34.
- [11] Zihao Fu, Wai Lam, Qian Yu, Anthony Man-Cho So, Shengding Hu, Zhiyuan Liu, and Nigel Collier. 2023. Decoder-Only or Encoder-Decoder? Interpreting Language Model as a Regularized Encoder-Decoder. arXiv preprint arXiv:2304.04052 (2023).
- [12] Phillip B Gibbons. 2016. Distinct-values estimation over data streams. In Data Stream Management: Processing High-Speed Data Streams. Springer, 121–147.
- [13] Ramanathan V Guha, Dan Brickley, and Steve Macbeth. 2016. Schema. org: evolution of structured data on the web. *Commun. ACM* 59, 2 (2016), 44–51.
- [14] Stefan Hegselmann, Alejandro Buendia, Hunter Lang, Monica Agrawal, Xiaoyi Jiang, and David Sontag. 2023. TabLLM: Few-shot Classification of Tabular Data with Large Language Models. In Proceedings of The 26th International Conference on Artificial Intelligence and Statistics (Proceedings of Machine Learning Research), Francisco Ruiz, Jennifer Dy, and Jan-Willem van de Meent (Eds.), Vol. 206. PMLR,

- PMLR. 5549-5581.
- [15] Dan Hendrycks and Thomas Dietterich. 2019. Benchmarking neural network robustness to common corruptions and perturbations. Proceedings of the International Conference on Learning Representations (2019).
- [16] Madelon Hulsebos, Çagatay Demiralp, and Paul Groth. 2023. Gittables: A large-scale corpus of relational tables. Proceedings of the ACM on Management of Data 1, 1 (2023), 1–17.
- [17] Madelon Hulsebos, Kevin Hu, Michiel Bakker, Emanuel Zgraggen, Arvind Satyanarayan, Tim Kraska, Çagatay Demiralp, and César Hidalgo. 2019. Sherlock: A Deep Learning Approach to Semantic Data Type Detection. In Proceedings of the 25th ACM SIGKDD International Conference on Knowledge Discovery & Data Mining. ACM, 4C8–479.
- [18] Ihab F. Ilyas and Xu Chu. 2019. Data Cleaning. Association for Computing Machinery, New York, NY, USA.
- [19] Srinivasan Iyer, Xi Victoria Lin, Ramakanth Pasunuru, Todor Mihaylov, Daniel Simig, Ping Yu, Kurt Shuster, Tianlu Wang, Qing Liu, Punit Singh Koura, et al. 2022. OPT-IML: Scaling language model instruction meta learning through the lens of generalization. arXiv preprint arXiv:2212.12017 (2022).
- [20] Sean Kandel, Andreas Paepcke, Joseph Hellerstein, and Jeffrey Heer. 2011. Wrangler: Interactive visual specification of data transformation scripts. In Proceedings of the sigchi conference on human factors in computing systems. 3363–3372.
- [21] Moe Kayali, Anton Lykov, Ilias Fountalis, Nikolaos Vasiloglou, Dan Olteanu, and Dan Suciu. 2023. CHORUS: Foundation Models for Unified Data Discovery and Exploration. arXiv preprint arXiv:2306.09610 (2023).
- [22] Aamod Khatiwada, Grace Fan, Roee Shraga, Zixuan Chen, Wolfgang Gatter-bauer, Renée J Miller, and Mirek Riedewald. 2023. SANTOS: Relationship-based Semantic Table Union Search. Proceedings of the ACM on Management of Data 1, 1 (2023), 1–25.
- [23] Keti Korini and Christian Bizer. 2023. Column Type Annotation using ChatGPT. arXiv preprint arXiv:2306.00745 (2023).
- [24] Keti Korini, Ralph Peeters, and Christian Bizer. 2022. SOTAB: The WDC Schema. org table annotation benchmark. In CEUR Workshop Proceedings, Vol. 3320. RWTH Aachen, 14–19.
- [25] Percy Liang, Rishi Bommasani, Tony Lee, Dimitris Tsipras, Dilara Soylu, Michihiro Yasunaga, Yian Zhang, Deepak Narayanan, Yuhuai Wu, Ananya Kumar, et al. 2022. Holistic evaluation of language models. arXiv preprint arXiv:2211.09110 (2022).
- [26] Niklas Muennighoff, Thomas Wang, Lintang Sutawika, Adam Roberts, Stella Biderman, Teven Le Scao, M Saiful Bari, Sheng Shen, Zheng Xin Yong, Hailey Schoelkopf, Xiangru Tang, Dragomir Radev, Alham Fikri Aji, Khalid Almubarak, Samuel Albanie, Zaid Alyafeai, Albert Webson, Edward Raff, and Colin Raffel. 2023. Crosslingual Generalization through Multitask Finetuning. In Proceedings of the 61st Annual Meeting of the Association for Computational Linguistics (Volume 1: Long Papers). Association for Computational Linguistics, Toronto, Canada, 15991–16111.
- [27] Avanika Narayan, Ines Chami, Laurel J. Orr, and Christopher R'e. 2022. Can Foundation Models Wrangle Your Data? Proc. VLDB Endow. 16 (2022), 738–746.
- [28] Juri Opitz and Anette Frank. 2022. SBERT studies meaning representations: Decomposing sentence embeddings into explainable semantic features. In Proceedings of the 2nd Conference of the Asia-Pacific Chapter of the Association for Computational Linguistics and the 12th International Joint Conference on Natural Language Processing. 625–638.
- [29] Masayo Ota, Heiko Müller, Juliana Freire, and Divesh Srivastava. 2020. Data-Driven Domain Discovery for Structured Datasets. Proc. VLDB Endow. 13, 7 (mar 2020), 953–967.
- [30] Long Ouyang, Jeffrey Wu, Xu Jiang, Diogo Almeida, Carroll Wainwright, Pamela Mishkin, Chong Zhang, Sandhini Agarwal, Katarina Slama, Alex Ray, John Schulman, Jacob Hilton, Fraser Kelton, Luke Miller, Maddie Simens, Amanda Askell, Peter Welinder, Paul F Christiano, Jan Leike, and Ryan Lowe. 2022. Training language models to follow instructions with human feedback. In Advances in Neural Information Processing Systems, S. Koyejo, S. Mohamed, A. Agarwal, D. Belgrave, K. Cho, and A. Oh (Eds.), Vol. 35. Curran Associates, Inc., Red Hook, NY, 27730–27744.
- [31] Alethea Power, Yuri Burda, Harri Edwards, Igor Babuschkin, and Vedant Misra. 2022. Grokking: Generalization beyond overfitting on small algorithmic datasets. arXiv preprint arXiv:2201.02177 (2022).
- [32] Ronak Pradeep, Sahel Sharifymoghaddam, and Jimmy Lin. 2023. RankVicuna: Zero-Shot Listwise Document Reranking with Open-Source Large Language Models. arXiv preprint arXiv:2309.15088 (2023).
- [33] Alec Radford, Jong Wook Kim, Chris Hallacy, Aditya Ramesh, Gabriel Goh, Sandhini Agarwal, Girish Sastry, Amanda Askell, Pamela Mishkin, Jack Clark, Gretchen Krueger, and Ilya Sutskever. 2021. Learning Transferable Visual Models From Natural Language Supervision. In ICML. International Conference on Machine Learning, Virtual Conference, 1090–1094.
- [34] Vijayshankar Raman and Joseph M Hellerstein. 2001. Potter's wheel: An interactive data cleaning system. In VLDB. 381–390.
- [35] Anna Rogers, Niranjan Balasubramanian, Leon Derczynski, Jesse Dodge, Alexander Koller, Sasha Luccioni, Maarten Sap, Roy Schwartz, Noah A Smith, and Emma

- Strubell, 2023, Closed ai models make bad baselines, (2023),
- [36] Rico Sennrich, Barry Haddow, and Alexandra Birch. 2016. Neural Machine Translation of Rare Words with Subword Units. In Proceedings of the 54th Annual Meeting of the Association for Computational Linguistics (Volume 1: Long Papers). Association for Computational Linguistics, Berlin, Germany, 1715–1725.
- [37] Yoshihiko Suhara, Jinfeng Li, Yuliang Li, Dan Zhang, Çağatay Demiralp, Chen Chen, and Wang-Chiew Tan. 2022. Annotating Columns with Pre-Trained Language Models. In Proceedings of the 2022 International Conference on Management of Data (Philadelphia, PA, USA) (SIGMOD '22). Association for Computing Machinery, New York, NY, USA, 1493–1503.
- [38] Rohan Taori, Ishaan Gulrajani, Tianyi Zhang, Yann Dubois, Xuechen Li, Carlos Guestrin, Percy Liang, and Tatsunori B. Hashimoto. 2023. Stanford Alpaca: An Instruction-following LLaMA model.
- [39] Yi Tay, Mostafa Dehghani, Vinh Q Tran, Xavier Garcia, Jason Wei, Xuezhi Wang, Hyung Won Chung, Dara Bahri, Tal Schuster, Steven Zheng, et al. 2022. Ul2: Unifying language learning paradigms. In The Eleventh International Conference on Learning Representations.
- [40] Hugo Touvron, Thibaut Lavril, Gautier Izacard, Xavier Martinet, Marie-Anne Lachaux, Timothée Lacroix, Baptiste Rozière, Naman Goyal, Eric Hambro, Faisal Azhar, et al. 2023. Llama: Open and efficient foundation language models. arXiv preprint arXiv:2302.13971 (2023).
- [41] Hugo Touvron, Louis Martin, Kevin Stone, Peter Albert, Amjad Almahairi, Yasmine Babaei, Nikolay Bashlykov, Soumya Batra, Prajjwal Bhargava, Shruti Bhosale, et al. 2023. Llama 2: Open foundation and fine-tuned chat models. arXiv preprint arXiv:2307.09288 (2023).
- [42] Ashish Vaswani, Noam Shazeer, Niki Parmar, Jakob Uszkoreit, Llion Jones, Aidan N. Gomez, Łukasz Kaiser, and Illia Polosukhin. 2017. Attention is All You Need. In Proceedings of the 31st International Conference on Neural Information Processing Systems (Long Beach, California, USA) (NIPS'17). Curran Associates Inc., Red Hook, NY, USA, 6000–6010.
- [43] Thomas Wolf, Lysandre Debut, Victor Sanh, Julien Chaumond, Clement Delangue, Anthony Moi, Pierric Cistac, Tim Rault, Rémi Louf, Morgan Funtowicz, and Jamie Brew. 2020. Hugging Face Transformers. Hugging Face.
- [44] Dan Zhang, Yoshihiko Suhara, Jinfeng Li, Madelon Hulsebos, Çağatay Demiralp, and Wang-Chiew Tan. 2020. Sato: Contextual Semantic Type Detection in Tables. Proc. VLDB Endow. 13, 12 (2020), 1835–1848.

A HOW OFTEN DO LLMS GENERATE INVALID LABELS?

Dataset Name	# Cols	RS1	RS2	RS3	RS4	RS5	RS Avg. Pct.	ZS Avg. Acc.
D4-20	2000	0	105	107	109	235	5.6	81.2
PubChem-20	2000	1	30	109	201	531	8.7	65.3
SOTAB-27	15040	85	256	729	2133	3960	9.5	57.4
Amstr-56	2000	172	213	328	808	1429	29.5	19.7

Table 7: Effects of label remapping. Label remapping is common on most zero-shot datasets, and inversely correlates with model performance. RS stands for random sample (from the space of all ArcheType-T5 runs on that dataset), ZS for zero shot, # Cols for number of columns, Avg. Pct. for average percentage remapped (out of the total columns in the dataset).

As discussed in our main paper, generative models such as LLMs sometimes produce labels which are not in the target set. But how often does this occur? We find that the frequency of this event varies widely, depending on the model and the dataset.

By way of illustrating the high degree of variance, in Tab. 7, we report the number of samples remapped per dataset on five randomly selected experiments from our ablation studies; these random samples are fixed only with respect to the choice of pretraining dataset and the fact that they are all zero-shot. Therefore, they vary across the space of all architectures, prompts, sample sizes and remapping strategies which appear elsewhere in the paper. Modifying these conditions, we observe a high degree of variance between runs.

Class (A)	T5 Acc. (A)	T5 Acc. (A, S)	Class (B)	T5 Acc. (B)
abstract for patent	0.97	0.53	abstract for patent	0.99
biological formula	0	0	iupac	0
book isbn	1	1	book isbn	1
book title	0.06	0.26	book title	0.06
cell alternative label	0.75	0.88	cell label	0.76
chemical	0.64	0.86	concept preferred label	0.06
concept broader term	1	1	concept broader term	1
disease alternative label	1	1	disease label	1
inchi (international chemical identifier)	1	1	inchi (international chemical identifier)	1
journal issn	1	1	journal issn	1
journal title	1	1	journal title	1
md5 hash	1	1	md5 hash	1
molecular formula	0.99	0.24	molecular formula	1
organization	0.96	0.96	organization	0.98
patent title	0.96	1	patent title	0.68
person's first name and middle initials	0.05	0	author first name	0
person's full name	1	1	author full name	0.99
person's last name	0.78	0.59	author family name	0.79
smiles (simplified molecular input line entry system)	0.73	0.61	smiles (simplified molecular input line entry system)	0.49
taxonomy label	1	1	taxonomy label	1

Table 8: Choice of class labels has unpredictable effects across classes. Changing the label associated with a class will have unpredictable effects on performance; namely, performance of relabeled class may not change, while performances of classes with the same labels does change. Shuffling the order of classnames in the prompt (A, S) also affects accuracy. Results shown are zero-shot Micro-F1 scores on the Pubchem-20 dataset. For convenience, the changed classnames are highlighted in yellow, and significant (> 3%) changes in per-class accuracy are highlighted in orange or green. Table best viewed in color.

How do remapped labels affect model performance? When we compare average model performance on a zero-shot benchmark to average number of remapped labels in Tab. 7, we see that they are inversely correlated – the more labels remapped, the less accurate the model becomes, on average.

This provides some useful intuition for why label remapping can have such a large effect on the overall performance of a method; when the LLM-CTA model encounters a challenging sample, it becomes more likely that (1) the LLM will generate an out-of-distribution answer, (2), the LLM will generate an incorrect indistribution answer. Any label remapping method will, by definition, eliminate all entries in category (1). As these entries would be incorrect without remapping, label remapping can only improve model performance. Furthermore, the better the label remapping technique, the more it will improve model performance.

B EXAMPLE OF A RULE-BASED REMAPPING CHANGE

As a reference for future researchers, we provide an example of a specific rule which we found led to performance gains. For a complete list, we refer the reader to [9].

EXAMPLE. We observe that the SOTAB-91 label set contains a label, URL, and that the columns labeled as such have elements that are valid URL strings, such as the following:

"http://empirebar.com.au/8.6.19/file.html? is_for_sharing=true"

The SOTAB-91 dataset contains other labels (attendenum, availabilityofitem, offeritemcondition, statustype) with type Schema.org enumerationtype and whose elements are a small number of specific Schema.org URLs.

"http://schema.org/OfflineEventAttendanceMode"

The columns with the latter labels are degenerate, because URL is an equally valid and semantically more plausible label than attendenum. We therefore apply a simple lookup mapping from the enumerationtype label to the corresponding set of Schema.org URLs. This rule leads to the following per-class accuracy changes on an ArcheType-LLAMA-7B model:

attendenum: 5% -> 100% availabilityofitem: 56% -> 73% formatofbook: 80% -> 82% offeritemcondition: 42% -> 81%

statustype: 32% -> 89%

url: 83% -> 81%

C ABLATION ON CLASSNAME SEMANTICS AND POSITION

Semantic changes to label names can have unpredictable effects on performance. In Tab. 8, we introduce two label sets, termed A and B, for the PubChem-20 dataset. Label set B contains 6 semantically changed labels, compared to label set A. When we run the experiment with Label set B and compare the results to label set A, we find substantial accuracy changes to 3 classes; however, only 1 of these classes was among the 6 labels we changed.

class	freq	T5	UL2	GPT	Conf. Cls.
age	27	0.74	1	0.44	category
boolean	269	0.98	0.95	0.95	
category	1437	0.15	0.14	0.6	person, product, text
company	726	0.52	0.51	0.21	organization, streetaddress
coordinates	191	0	0.99	0.77	number
country	413	0.78	0.74	0.43	category, streetaddress
creativework	1147	0.77	0.44	0.82	event, product
currency	280	0.97	0.97	0.91	
date	867	0.63	0.55	0.83	time
email	140	0.66	0.35	0.97	url
event	422	0.73	0.9	0.51	creativework
gender	183	0.99	0.49	0.67	person
jobposting	13	0.92	0.62	0.77	creativework, organization
jobrequirements	167	0.01	0	0.01	jobposting
language	252	1	0.98	0.77	text
number	1417	0.65	0.5	0.61	product, coordinates
organization	758	0.33	0.36	0.37	company, streetaddress
person	606	0.71	0.79	0.67	organization
price	574	0.39	0.58	0.55	currency, number
product	622	0.63	0.63	0.63	company
sportsteam	51	0.82	0.86	0.69	organization, person
streetaddress	704	0.53	0.76	0.89	country
telephone	474	0.89	0.92	0.94	
text	1289	0.44	0.29	0.36	product, event
time	807	0.75	0.71	0.84	
url	460	0.85	0.91	0.85	
weight	547	0.65	0.66	0.62	coordinates
zipcode	197	0.58	0.14	0.61	streetaddress, number

Table 9: Per class accuracy scores on the SOTAB-27 benchmark. SOTAB-27 contains a mix of high-level abstract types (category, boolean) and low-level semantic and numeric types (country, sportsteam). We find that LLMs tend to favor the latter over the former, and this phenomenon is more pronounced on open-source models. LLM classification on PubChem exhibits a high degree of bias in favor of certain semantically distinct classes (job posting) over others (job requirements) – the capacity to distinguish between closely related semantic types zero-shot is limited in current-generation LLMs. Conf. Cls. is a list of classes which were commonly confused with that target class.

From this experiment, we conclude the following: (1), contemporary LLMs are sensitive to changes in the label space. (2), this sensitivity is, at times, the functional equivalent of label noise, in that it produces seemingly random and unpredictable changes in test set accuracy. (3), the changes in performance are not confined to the class names modified, but distributed across the entire class space.

Changes to label ordering can have unpredictable effects on performance. In Tab. 8, for label set A, we also experiment with randomly shuffling the order in which classnames are presented to the model – we call this experiment (A, S). For all other experiments reported in the paper, we sort classnames in ascending alphabetical order during serialization. We observe substantial changes in accuracy to 7 of 20 classes as a result of this transformation.

Class	T5	UL2	GPT	Conf. Cls.
abbreviation of agency	0.87	0.71	0.02	nyc agency name
borough	1	1	1	
color	1	1	1	
elevator or staircase	1	1	0.48	nyc agency name
ethnicity	0.99	0.99	0.99	
month	0.99	0.99	0.99	
nyc agency name	1	1	1	
other-states	1	1	1	
permit-types	0.79	0.79	0.79	other states
plate-type	1	1	1	
region in bronx	0.46	0.23	0.9	other regions
region in brooklyn	0.26	0.88	0.95	other regions
region in manhattan	0.99	0.68	0.99	other regions
region in queens	0.94	0.35	0.66	other regions
region in staten island	0	0	0.87	other regions
school name	1	1	1	
school-dbn	1	1	1	
school-grades	1	1	1	
school-number	1	1	1	
us-state	1	1	1	

Table 10: Per class accuracy scores on the D4-20 benchmark. We observe a high degree of consistency across LLMs in their handling of most classes. LLM classification on D4Tables exhibits a high degree of bias in favor of certain semantically distinct classes (nyc agency name) over others (abbreviation of agency) – the capacity to distinguish between closely related semantic types zero-shot is limited in current-generation LLMs. GPT's larger pretraining corpus results in significantly better performance on region-specific classifications. Conf. Cls. is a list of classes which were commonly confused with that target class.

From this experiment, we conclude the following: (1), contemporary LLMs are sensitive to changes in label position. (2), this sensitivity is the functional equivalent of label noise, in that it produces seemingly random and unpredictable changes in test set accuracy.

D PER-CLASS ACCURACIES ON ZERO-SHOT DATASETS

As a convenient reference, in Tab. 9, Tab. 10 and Tab. 11 we include per-class accuracies for three of the four zero-shot datasets used in this paper. For details on Amstr, see [9].

Class	T5	UL2	GPT	Conf. Cls.
abstract for patent	0.99	0.97	0.95	
biological formula	0	0	0	chemical
book isbn	1	1	1	
book title	0.06	0.52	0.28	journal title
cell alternative label	0.75	0.63	0.63	organization
chemical	0.64	0.71	0.73	biological formula
concept broader term	1	1	1	
disease alternative label	1	1	1	
inchi (international chemical identifier)	1	1	1	
journal issn	1	1	1	
journal title	1	0.97	0.98	
md5 hash	1	1	1	
molecular formula	0.99	1	1	
organization	0.96	0.99	0.99	
patent title	0.96	0.85	0.53	abstract for patent
person's first name and middle initials	0.05	0.95	0	names
person's full name	1	0.14	1	names
person's last name	0.78	0.26	0.73	names
smiles (simplified molecular input line entry system)	0.73	0	0.21	chemical
taxonomy label	1	1	1	

Table 11: Per class accuracy scores on the Pubchem-20 benchmark. We observe a high degree of consistency across LLMs in their handling of most classes. LLM classification on PubChem exhibits a high degree of bias in favor of certain semantically distinct classes (person's first name and middle initials, person's last name) over others (person's full name) – the capacity to distinguish between closely related semantic types zero-shot is limited in current-generation LLMs. Conf. Cls. is a list of classes which were commonly confused with that target class.