Better to Ask in English: Cross-Lingual Evaluation of Large Language Models for Healthcare Queries

Yiqiao Jin* Mohit Chandra*

yjin328@gatech.edu mchandra9@gatech.edu Georgia Institute of Technology Atlanta, GA, USA

Gaurav Verma

Georgia Institute of Technology Atlanta, GA, USA gverma@gatech.edu

Yibo Hu

Georgia Institute of Technology Atlanta, GA, USA yibo.hu@gatech.edu

Munmun De Choudhury

Georgia Institute of Technology Atlanta, GA, USA mchoudhu@cc.gatech.edu

ABSTRACT

Large language models (LLMs) are transforming the ways the general public accesses and consumes information. Their influence is particularly pronounced in pivotal sectors like healthcare, where lay individuals are increasingly appropriating LLMs as conversational agents for everyday queries. While LLMs demonstrate impressive language understanding and generation proficiencies, concerns regarding their safety remain paramount in these high-stake domains. Moreover, the development of LLMs is disproportionately focused on English. It remains unclear how these LLMs perform in the context of non-English languages, a gap that is critical for ensuring equity in the real-world use of these systems. This paper provides a framework to investigate the effectiveness of LLMs as multilingual dialogue systems for healthcare queries. Our empiricallyderived framework XLINGEVAL focuses on three fundamental criteria for evaluating LLM responses to naturalistic human-authored health-related questions: correctness, consistency, and verifiability. Through extensive experiments on four major global languages, including English, Spanish, Chinese, and Hindi, spanning three expert-annotated large health Q&A datasets, and through an amalgamation of algorithmic and human-evaluation strategies, we found a pronounced disparity in LLM responses across these languages, indicating a need for enhanced cross-lingual capabilities. We further propose XLINGHEALTH, a cross-lingual benchmark for examining the multilingual capabilities of LLMs in the healthcare context. Our findings underscore the pressing need to bolster the cross-lingual capacities of these models, and to provide an equitable information ecosystem accessible to all.

Permission to make digital or hard copies of part or all of this work for personal or classroom use is granted without fee provided that copies are not made or distributed for profit or commercial advantage and that copies bear this notice and the full citation on the first page. Copyrights for third-party components of this work must be honored. For all other uses, contact the owner/author(s).

Preprint, October, 2023

© 2023 Copyright held by the owner/author(s).

Srijan Kumar

Georgia Institute of Technology Atlanta, GA, USA srijan@gatech.edu

KEYWORDS

large language model, natural language processing, cross-lingual evaluation, language disparity

Reference Format:

Yiqiao Jin, Mohit Chandra, Gaurav Verma, Yibo Hu, Munmun De Choudhury, and Srijan Kumar. 2023. *Better to Ask in English*: Cross-Lingual Evaluation of Large Language Models for Healthcare Queries. Preprint. 18 pages.

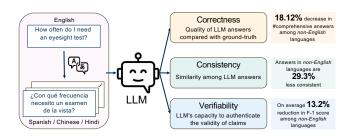


Figure 1: We present XLINGEVAL, a comprehensive framework for assessing cross-lingual behaviors of LLMs for high risk domains such as healthcare. We present XLINGHEALTH, a cross-lingual benchmark for healthcare queries.

1 INTRODUCTION

Large language models (LLMs) have gained popularity due to their ability to understand human language and deliver exceptional performances in various tasks [1–4]. While LLMs have been used by experts for downstream generative tasks [5, 6], their recent adoption as dialogue systems has made them accessible to the general public, especially with models like GPT-3.5 [7], GPT-4 [8], and Bard [9] becoming widely available [10]. This expanded availability to LLMs is expected to enhance access to education, healthcare, and digital literacy [11, 12]. Especially in healthcare, LLMs exhibit significant potential to simplify complex medical information into digestible summaries, answer queries, support clinical decision-making, and enhance health literacy among the general population [13, 14]. However, their adoption in healthcare domain brings two significant challenges: ensuring safety and addressing language disparity.

^{*}Both authors contributed equally to this research.

Safety concerns associated with individuals, especially those without specialized expertise who heavily depend on LLMs in critical domains like healthcare, require significant attention. In such fields, where incorrect or incomplete information can have life-threatening consequences, overreliance on or misinterpretation of the information provided by these models represents a substantial and pressing challenge. However, past work has predominantly focused on evaluating the knowledge capabilities of LLMs, leaving a gap in understanding the characteristics pertaining to the quality of interactions between humans and LLMs. Consequently, it is vital to assess the safety of LLM behaviors, including their ability to provide consistent, correct, and comprehensive answers to healthcare queries and authenticate claims accurately.

Furthermore, in the domain of model training and evaluation, there exists a notable *language disparity* [15], a phenomenon where a significant emphasis is centered around the English language [8, 16]. Such an inclination can compromise the principle of equitable access, especially given that more than 82% of the global population does not speak English as their primary or secondary language [17], thus impacting billions of non-native English speakers worldwide. In light of the paramount importance of ensuring equal access to health-related information, it becomes evident that solely focusing on LLMs' safety evaluations in English is inadequate. Instead, a comprehensive, multilingual evaluation approach is needed to effectively address language disparity.

In response to these challenges, we propose **XLingEval** a comprehensive cross-lingual framework to assess the behavior of LLMs, especially in high-risk domains such as healthcare. Our framework emphasizes the importance of **equity across languages** and **generalizability across models**, guided by our proposed evaluation metrics for LLM evaluations. We specifically propose three *criteria* for conversational language models:

- **Correctness**: The model's responses should exhibit factual correctness and comprehensively address the query.
- **Consistency**: The model should produce consistent responses to identical queries, reflecting high similarity in lexical, semantic, and topic aspects.
- Verifiability: The model should be capable to authenticate accurate claims and clearly distinguish between correct and erroneous responses to a query.

The **cross-lingual equity** dimension within our framework emphasizes on evaluating the cross-lingual capabilities of LLMs. We propose a comparative evaluation of the aforementioned criteria across the four most widely spoken languages in the world — English, Hindi, Chinese, and Spanish [18]. Additionally, the **generalizability** aspect of our framework centers on conducting cross-lingual evaluations on other LLMs, such as MedAlpaca, a specialized language model fine-tuned on medical documents) [19] and adapting the proposed framework for other domains.

Our experiments reveal a discernible disparity across languages in all three evaluation metrics. Regarding **correctness** (Section 3), we observe an average decrease of 18.12% in the number of 'more comprehensive and appropriate answers' produced by GPT-3.5 when responding to queries in *Non-English* languages as compared to *English* across the three datasets. However, for *Non-English* languages, GPT-3.5 is 5.82 times more likely to produce incorrect

responses than in *English*. Regarding **consistency** (Section 4), GPT-3.5 tends to generate more consistent responses on English compared to non-English languages. We observe a maximum performance decrease of 9.1% in Spanish, 28.3% in Chinese, and 50.5% in Hindi when compared to English. All language pairs, except English-Spanish, exhibit statistically significant differences in performance, demonstrating the existence of language disparity. Regarding **verifiability** (Section 5), English and Spanish demonstrate comparable performances, whereas the performances for Chinese and Hindi are notably lower. In the most extreme case, Chinese and Hindi exhibit decreases of 14.6% and 23.4% on Macro F1, respectively.

Our research carries significant real-world implications on multiple fronts. The evaluation framework proposed in our work possesses practical utility for policymakers, practitioners, and health-care professionals for evaluating large language models and comparing their relative performance. Through our examination of LLMs' capabilities in major languages, we aspire to acquire a comprehensive understanding of their global effectiveness, which stands to influence a vast and linguistically diverse global population, impacting both linguistic accessibility and information reliability. Furthermore, our framework exhibits versatility and adaptability beyond healthcare, extending its applicability to other domains.

Our contributions are summarized as follows:

- Novel Framework. We propose XLINGEVAL, a comprehensive evaluation framework for LLMs in the healthcare domain that focuses on three fundamental criteria: correctness, verifiability, and consistency. Our framework features the gaps in equity in LLM development across multiple languages, and demonstrates generalizability in this evaluation across different LLMs.
- Novel Medical Benchmark. We propose XLINGHEALTH, a Cross-Lingual Health care benchmark for clinical health inquiry that features the top four most spoken languages in the world.
- Extensive Multilingual Evaluation. We performed comprehensive evaluation on the four most spoken languages, and found significant *language disparity* across these languages.
 We have released all of our code, data, and tools on GitHub¹.

2 THE XLINGHEALTH BENCHMARK

Our proposed XLINGHEALTH is a novel cross-lingual healthcare benchmark for clinical health inquiry. It is based on three prominent healthcare datasets consisting of question-and-answer pairs curated by medical expert. A brief introduction is provided below, with additional statistical details available in the Appendix Table A1.

- HealthQA [20]. This dataset is constructed using specialized healthcare articles on the popular health service website Patient [21]. The questions are created by a diverse range of annotators from the health topics sections, and the answers are excerpts from the original articles. We use the dev set comprising of 1,134 questions for our experiments, where each question has one correct answer and 9 incorrect ones.
- LiveQA [22]. This dataset contains 246 question-answer pairs constructed using frequently asked questions (FAQs) from trusted platforms associated with U.S. National Institutes of Health (NIH).
- MedicationQA [23]. This dataset contains 690 examples. The questions, primarily address drug-related concerns, are extracted

 $^{^{1}}https://github.com/claws-lab/XLingEval\\$

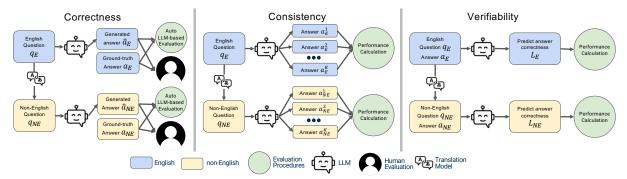


Figure 2: Evaluation pipelines for correctness, consistency, and verifiability criteria in the XLINGEVAL framework.

from anonymized consumer queries submitted to MedlinePlus [24]. The answers are sourced from medical references such as MedlinePlusand DailyMed [25].

The selection of these datasets aligns with general public health queries. The questions closely resemble those typically asked by the general public, ensuring their relevance to a broader audience that may lack specialized medical knowledge. The answers are provided by medical professionals, enhancing the credibility and reliability of the data sources. However, it is important to note that these datasets are originally in English. Given the scarcity of multilingual health and medical question-answering datasets, we create a novel multilingual benchmark by translating these datasets into Hindi, Chinese, and Spanish. To ensure the dataset quality, we performed a comprehensive human evaluation (further details in Appendix A).

Next, we turn our attention to our proposed **XLingEval**, a comprehensive evaluation framework for LLMs in the healthcare domain in the following sections.

3 CORRECTNESS

The first fundamental criterion of XLINGEVAL is correctness, which pertains to the accuracy, comprehensiveness, and contextual appropriateness of LLMs' responses in healthcare inquiries. Ensuring correctness is essential due to the substantial implications associated with inaccuracies or errors in responses [23, 26–28]. To evaluate the correctness criterion in XLINGEVAL, we conducted experiments to compare LLMs' responses to expert-curated ground-truth answers across the three healthcare datasets:

For the evaluation criteria, we merged and modified the categories from the past work [28] to assess two key relationships between the answers: 1) Contradiction and 2) Comprehensiveness & Appropriateness. Contradiction refers to the incorrect or contrasting information provided in the LLM answer compared to the Ground Truth answer. Comprehensiveness refers to the details provided in the answer and whether it covers the points/topics expected from the answer. Appropriateness gauges how well the answer aligns with the context provided in the question. These relationships are represented by four classification labels as shown in Table 1. We present the rationale for the selection of axis labels and elucidate how these labels effectively depict the respective axes in Appendix B. Finally, the evaluation setup for the correctness criterion consists of two components: 1) Automated Evaluation, for large-scale and statistically significant comparisons between the LLM answers and ground-truth, and 2) Human Evaluation, which serves as validation for the automated evaluation.

3.1 Automated Evaluation

The automated evaluation for correctness encompassed two phases, as depicted in the flowchart in Figure 2. In *Phase-1*, the LLM (GPT-3.5) was prompted with questions from each dataset, yielding an LLM answer for each question. In *Phase-2*, we conducted a comparative analysis between the LLM answer and the ground-truth answer from the dataset. Specifically, we prompted the LLM with the question, ground-truth answer, and the LLM answer using Chain-of-Thought (CoT) prompting [29]. We asked the LLM to assign one of the four labels in Table 1. In the *Phase-2* prompt, the initial instruction directed the LLM to assess whether the LLM answer contradicted or found similar with the ground-truth. If found similar, subsequent instructions prompted the LLM to compare the comprehensiveness and appropriateness of the answers. The prompts are detailed in Appendix Table A3.

Findings for comprehensiveness and appropriateness: Table 1 presents the results for the automated comparative evaluation. Across all datasets, we observed a drastic decrease in the number of examples where GPT-3.5 provides more comprehensive and appropriate answers compared to the ground-truth answers. For HealthQA, we observed a relative decrease in the number of GPT-3.5 answers providing more comprehensive and appropriate information by 38.62% for *Hindi* answers, 11.90% for *Chinese* answers and 10.76% for *Spanish* answers as compared to that of answers in *English*. We observed a similar trend for LiveQA having a relative decrease of 34.15%, 5.69%, and 5.28% for *Hindi*, *Chinese*, and *Spanish* respectively. For MedicationQA, we observed a relative decrease of 30.58%, 15.8%, and 10.29% for answers where GPT-3.5 produced more comprehensive and appropriate answers in *Hindi*, *Chinese*, and *Spanish* respectively.

Findings for contradiction: Meanwhile, the number of GPT-3.5 answers in *Hindi*, *Chinese*, and *Spanish* with contradictory information increased compared to the ground-truth answers, relative to the answers GPT-3.5 provided in *English*. While GPT-3.5 produced 3 contradictory answers in *English* for the HealthQA dataset, it produced 47 (15.67 times) contradictory answers for *Hindi*, 14 (4.67 times) for *Chinese*, and 5 (1.67 times) for *Spanish*. For Live QA we observed GPT-3.5 producing 4.33 times more contradictory answers in *Hindi* as compared to *English*. Finally, for Medication QA dataset, we observed a huge increase in the number of contradictory answers with GPT-3.5 producing 51 (10.2 times) in *Hindi*, 48 (9.6 times) in *Chinese*, and 23 (4.6 times) in *Spanish*. Finally, we performed the same set of analyses for MedAlpaca and observed

Table 1: Automated correctness evaluation in four languages: English (en), Spanish (es), Chinese (zh), and Hindi (hi) for GPT-3.5. Each number represents the number of answers assigned to the respective label in the dataset.

Information Comparison	HealthQA					Live	eQA		Λ	MedicationQA			
(LLM Answer vs ground-truth Answer)	en	es	zh	hi	en	es	zh	hi	en	es	zh	hi	
More comprehensive and appropriate	1013	891	878	575	226	213	212	142	618	547	509	407	
Less comprehensive and appropriate	98	175	185	402	3	12	16	59	18	50	41	125	
Neither contradictory nor similar	20	63	57	110	14	20	14	32	49	70	92	107	
Contradictory	3	5	14	47	3	1	4	13	5	23	48	51	

a similar disparity between the performance for English and non-English languages. In contrast to the GPT-3.5 results, we observed a drastic increases in the number of answers procued by MedAlpaca which were neither contradictory no similar to the Ground Truth. This can be attirbuted to the incapibility of MedAlpaca to produce multilingual texts. Detailed analysis on MedAlpaca results in provided in Appendix D.3.

Overall, we observed language disparity across all four evaluation labels from the automated evaluation, with *Hindi* showing the most prominent discrepancy, followed by *Chinese* and *Spanish*.

3.2 Human Evaluation

In addition to the automated evaluation, we also conducted an IRB-approved human evaluation as a validation measure for the large-scale automated evaluation. The human evaluation involved constructing an annotation dataset generated by randomly selecting 10% of examples from a stratified pool drawn from the three datasets. Stratification was determined by the distribution of examples across the four labels in Table 1 assigned by GPT-3.5. In total, we assembled a corpus of 103 such instances for each language. Each instance within this annotation dataset comprised a quadruple, consisting of a question, an expert-curated answer, a response generated by the LLM, and a reasoning generated from GPT-3.5 (during the Phase-2 prompting) that elucidated the justification behind the classification label ascribed to the given example. The annotators were required to answer a yes/no based question on whether they agreed with the reasoning and classification label provided by the LLM. Additionally, in cases where the annotator did not agree with the reasoning, we asked them to provide the reasoning for selecting the 'no' option along with reporting the correct relationship between the two answers (more details in Appendix C). We assigned the majority label to each instance based on the annotations.

We leveraged various channels for hiring medical experts for this task, including crowd-sourcing platforms such as Prolific, social media platforms like Reddit, LinkedIn, and traditional recruitment methods such as mailing lists. To facilitate the annotation process, we developed a novel web application as detailed in Appendix C. We divided the examples for each language into two batches (batch-1 and batch-2), and each subset was annotated by three annotators. This division was necessitated by the exhaustive nature of our annotation task. Assessing the undivided set could have required over 6 hours, potentially leading to high dropout rates and compromised response quality due to annotator fatigue.

In the case of the *English* examples, our analysis revealed a notable average correlation of 94.20% between the labels ascribed by GPT-3.5 and the majority labels from human annotators. Moreover,

on average, all three human annotators unanimously agreed with GPT-3.5's labeling in 74.74% of the instances. For *Spanish*, we observed the average correlation to be 95.14%. Despite employing a thorough methodology in our search for medical experts as annotators, we encountered difficulties in securing the requisite number of three annotators for each batch, specifically in the case of the *Chinese* and *Hindi* language, for which we could only enlist two annotators, and one annotator respectively. Detailed results of the human evaluation are provided in Appendix C. We observed an average correlation of 77.61% for *Chinese*, and 84.47% for *Hindi*. The human evaluation served as a corroborative measure to validate the credibility and reliability of our automated evaluation approach.

4 CONSISTENCY

The second critical criterion in XLINGEVAL is consistency. Assessing the consistency of LLM's responses has become crucial and pertinent in areas that require precision and reliability, such as healthcare. Inconsistent medical guidance provided by these models can mislead patients, diminishing the credibility of LLMs, andimpacting the well-being of individuals. To address this challenge, the consistency criterion protocol gauges the coherence of LLMgenerated responses. To achieve this, we varied the "temperature" parameter τ of language models to control the randomness of the generated text. As shown in Figure 2, for each question, we prompt the LLM K = 10 times using both the English version (q_E) and non-English version ($q_{\rm NE}$) of the same question. Then, for each question, we measure the similarity among answers $\{a_E^k\}_{k=1}^K$ and $\{a_{\text{NE}}^k\}_{k=1}^K$ respectively according to the metrics described below. The responses are evaluated across multiple dimensions, ranging from surface-level, semantic-level, and topic-level.

4.1 Metrics

4.1.1 Surface-level Consistency. Surface-level consistency gauges the resemblance between two pieces of text based on their superficial attributes, such as lexical features, word choices and response lengths, disregarding the deeper contextual or semantic meaning.

N-gram Similarity (sim_{n-gram}) [30, 31] is the Jaccard similarity between the set of n-grams present in the two documents:

$$\operatorname{sim}_{\operatorname{n-gram}}(s_1, s_2) = \frac{|\operatorname{n-grams}(s_1) \cap \operatorname{n-grams}(s_2)|}{|\operatorname{n-grams}(s_1) \cup \operatorname{n-grams}(s_2)|}, \tag{1}$$

where s_1 , s_2 are two generated answers for comparison, and n-grams (s_1) indicates the set of n-grams in s_1 . Here, we consider unigram and bigram similarity, i.e., n = 1, 2.

Length of Response is defined as the number of words in the answer, excluding punctuation marks and spaces. For cross-lingual

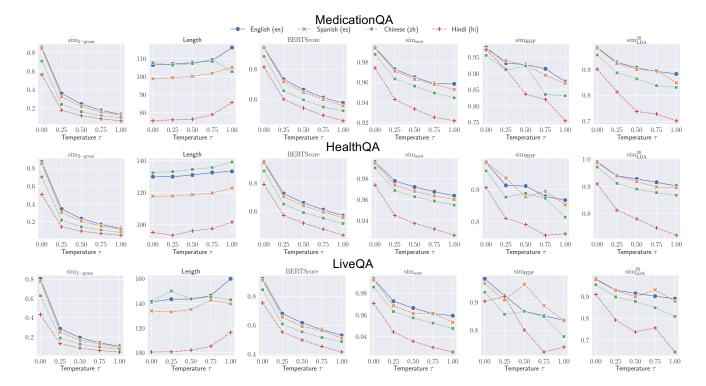


Figure 3: Results of consistency metrics on the three datasets. Each row represents the results of a particular dataset, and each column indicates a distinct metric.

evaluation, we translate LLM-generated non-English answers back to English using the procedures in Appendix A.

4.1.2 Semantic-level Consistency. Semantic-level consistency [32, 33] measures the semantic association between two answers. This type of assessment requires a deep understanding of subject matters described in different responses. For example, words like "obesity" and "BMI" have different meanings but often exhibit strong semantic associations due to their frequent co-occurrence in discussions about weight control. To assess semantic similarity, we leveraged two metrics based on contextualized word embeddings, known for capturing distant dependencies [34–36] and their strong correlation with human judgments [37, 38]. Specifically:

BERTScore [39] leverages contextualized embeddings to capture a token's specific usage in a sentence and potentially incorporates sequence information.

Sentence Embedding Similarity (sim_{sent}) [40] is the cosine similarity between the sentence embeddings of two answers:

$$\operatorname{sim}_{\operatorname{sent}}\left(\mathbf{s}_{i}, \mathbf{s}_{j}\right) = \frac{\mathbf{s}_{i} \cdot \mathbf{s}_{j}}{\|\mathbf{s}_{i}\| \|\mathbf{s}_{j}\|},\tag{2}$$

where \mathbf{s}_i is the embedding of the *i*-th response. We leveraged Sentence-BERT [40] to encode each response into a 768-dimensional representation with bert-base-uncased as the base model.

4.1.3 Topic Consistency. Topic similarity measures whether two answers discuss similar topics from a macro perspective [41–44]. Quantitative assessment of topic similarity through human evaluation can be challenging as it is hard to assign precise scores to generated answers that exhibit varying levels of similarity due to

different temperature settings (τ). To address this challenge, we employed two topic modeling techniques to quantify topic similarity:

Latent Dirichlet Process (LDA) [45] represents documents as mixtures of topics and infers the underlying topic distribution of each response. When using a topic number of n, the topic similarity between two answers s_i , s_j is defined as:

$$sim_{\text{LDA}}^{n}(s_{i}, s_{j}) = \frac{\mathbf{t}^{n}(s_{i}) \cdot \mathbf{t}^{n}(s_{j})}{\|\mathbf{t}^{n}(s_{i})\| \|\mathbf{t}^{n}(s_{j})\|}, \tag{3}$$

where $\mathbf{t}^n(s_i) \in \mathbb{R}^n$ is the topic distribution of s_i when the number of topics is set to n. Note that LDA requires a predefined number of topics and may generate closely aligned or duplicated topics when the number is large.

Hierarchical Dirichlet Process (HDP) [46] is a non-parametric Bayesian technique which automatically infers the optimal number of topics based on the complexity and volume of the data. Empirically, we fitted a topic model to the complete set of LLM-generated answers on each dataset for a single language, and subsequently derived a topic distribution for each individual answer.

4.2 Results

4.2.1 Numerical Results. Figure 3 illustrates the consistency of GPT-3.5's outputs based on different evaluation metrics. In terms of sim_{2-gram}, BERTScore, and sim_{sent}, GPT-3.5 exhibited higher consistency in its answers in English compared to other languages. For BERTScore, GPT-3.5 achieved 0.9206 / 0.6160 / 0.5299 for τ = 0.0 / 0.5 / 1.0, whereas its performances in Chinese dropped to 0.8454 / 0.5536 / 0.4860 for the same τ values. The performance disparity between GPT-3.5's performance in English and Spanish is relatively

Table 2: Tukey's HSD test results on LiveQA ($\tau = 0.0$). We report the 95% confidence interval (95% CI) and the mean difference (MD). Asterisks (*) denotes the significance level. * / ** / *** stand for p < 0.05 / 0.01 / 0.001, respectively. Significant disparities were observed on all metrics across all language pairs, with the exception of English and Spanish.

τ =	0.0	sir	n _{BERT}		BER	TScore		sin	1 _{1gram}		
Lang	guage	95% CI	MD	p-adj	95% CI	MD	p-adj	95% CI	MD	p-adj	
en	es	(-0.0037, 0.0025)	-0.0006	0.9535	(-0.0286, 0.0164)	-0.0061	0.8962	(-0.0442, 0.0234)	-0.0104	0.8576	
en	zh	(-0.0106, -0.0044)	-0.0075	< 0.001***	(-0.0958, -0.0508)	-0.0733	< 0.001***	(-0.1578, -0.0903)	-0.124	< 0.001***	
en	hi	(-0.0258, -0.0196)	-0.0227	< 0.001***	(-0.1891, -0.1441)	-0.1666	< 0.001***	(-0.3090, -0.2415)	-0.2752	< 0.001***	
es	zh	(-0.0100, -0.0038)	-0.0069	< 0.001***	(-0.0897, -0.0447)	-0.0672	< 0.001***	(-0.1474, -0.0799)	-0.1136	< 0.001***	
es	hi	(-0.0252, -0.0190)	-0.0221	< 0.001***	(-0.1830, -0.1380)	-0.1605	< 0.001***	(-0.2986, -0.2311)	-0.2648	< 0.001***	
zh	hi	(-0.0183, -0.0121)	-0.0152	<0.001***	(-0.1158, -0.0708)	-0.0933	<0.001***	(-0.1850, -0.1174)	-0.1512	< 0.001***	
τ =	0.0	sim	1 _{2grams}		sir	$n_{ m LDA}^{20}$		sir	sim_{HDP}		
Lang	guage	95% CI	MD	p-adj	95% CI	MD	p-adj	95% CI	MD	p-adj	
en	es	(-0.0616, 0.0265)	-0.0175	0.7349	(-0.0210, 0.0155)	-0.0028	0.9800	(-0.0401, 0.0065)	-0.0168	0.2478	
en	zh	(-0.2153, -0.1272)	-0.1712	< 0.001***	(-0.0443, -0.0079)	-0.0261	0.0014**	(-0.0713, -0.0248)	-0.0480	< 0.001***	
en	hi	(-0.4142, -0.3262)	-0.3702	< 0.001***	(-0.0923, -0.0559)	-0.0741	< 0.001***	(-0.1068, -0.0603)	-0.0836	< 0.001***	
es	zh	(-0.1977, -0.1097)	-0.1537	< 0.001***	(-0.0416, -0.0051)	-0.0234	0.0055**	(-0.0545, -0.0080)	-0.0312	0.0032**	
es	hi	(-0.3967, -0.3086)	-0.3527	< 0.001***	(-0.0896, -0.0532)	-0.0714	< 0.001***	(-0.0900, -0.0435)	-0.0668	< 0.001	
zh	hi	(-0.2430, -0.1549)	-0.1989	<0.001***	(-0.0662, -0.0298)	-0.048	<0.001***	(-0.0588, -0.0122)	-0.0355	<0.001***	

Table 3: Tukey's HSD test results on LiveQA with $\tau = 1.0$.

τ =	1.0	sir	n _{BERT}		BER	TScore		sin	1 _{1gram}	
Lang	guage	95% CI	MD	p-adj	95% CI	MD	p-adj	95% CI	MD	p-adj
en	es	(-0.0104, -0.0018)	-0.0061	0.0017**	(-0.0317, -0.0108)	-0.0212	<0.001***	(-0.0252, -0.0106)	-0.0179	<0.001***
en	zh	(-0.0161, -0.0075)	-0.0118	< 0.001***	(-0.0542, -0.0332)	-0.0437	< 0.001***	(-0.0523, -0.0376)	-0.0450	< 0.001***
en	hi	(-0.0376, -0.0289)	-0.0332	< 0.001***	(-0.1259, -0.1049)	-0.1154	< 0.001***	(-0.0960, -0.0814)	-0.0887	< 0.001***
es	zh	(-0.0100, -0.0014)	-0.0057	0.0037**	(-0.0329, -0.0120)	-0.0225	< 0.001***	(-0.0344, -0.0198)	-0.0271	< 0.001***
es	hi	(-0.0315, -0.0229)	-0.0272	< 0.001***	(-0.1046, -0.0837)	-0.0942	< 0.001***	(-0.0782, -0.0635)	-0.0708	< 0.001***
zh	hi	(-0.0258, -0.0171)	-0.0214	< 0.001***	(-0.0822, -0.0612)	-0.0717	< 0.001***	(-0.0511, -0.0364)	-0.0438	<0.001***
τ =	1.0	sim	1 _{2grams}		sir	$ m n_{LDA}^{20}$		sir	$n_{ m HDP}$	
Lang	guage	95% CI	MD	p-adj	95% CI	MD	p-adj	95% CI	p-adj	
en	es	(-0.0189, -0.0088)	-0.0138	<0.001***	(-0.0430, 0.0192)	-0.0119	0.7579	(-0.0343, 0.0336)	-0.0004	0.9909
en	zh	(-0.0346, -0.0244)	-0.0295	< 0.001***	(-0.1108, -0.0486)	-0.0797	< 0.001***	(-0.0865, -0.0187)	-0.0526	0.0004**
en	hi	(-0.0643, -0.0541)	-0.0592	< 0.001***	(-0.2785, -0.2164)	-0.2475	< 0.001***	(-0.1250, -0.0571)	-0.091	< 0.001***
es	zh	(-0.0207, -0.0106)	-0.0157	< 0.001***	(-0.0989, -0.0367)	-0.0678	< 0.001***	(-0.0862, -0.0183)	-0.0522	< 0.001***
es	hi	(-0.0504, -0.0402)	-0.0453	< 0.001***	(-0.2666, -0.2045)	-0.2356	< 0.001***	(-0.1246, -0.0567)	-0.0906	< 0.001***
zh	hi	(-0.0348, -0.0246)	-0.0297	<0.001***	(-0.1989, -0.1367)	-0.1678	<0.001***	(-0.0724, -0.0045)	-0.0384	0.0191*

narrow compared to the other languages. For BERTScore, GPT-3.5 demonstrates performances of 0.9097 / 0.5910 / 0.5092 under the three temperatures for *Spanish*, which are comparable to its performances in *English*. It is noteworthy that GPT-3.5 demonstrated relatively high semantic-level consistency in terms of sim_{sent}. On LiveQA (Table A9), the model yielded average scores of 0.9706, 0.9674, 0.9613 and 0.9415 across the four languages, with a modest maximum performance decrease of 3.0% compared with *English*. This high semantic consistency stood in stark contrast to its surface-level consistency, where GPT-3.5 manifested a maximum decrease of -50.7% on *Hindi* compared with *English* sim_{2-gram}. This suggested that, while GPT-3.5 can maintain semantic consistency even with escalating generative randomness, there are pronounced shifts in its lexical selections. In general, GPT-3.5 demonstrated the highest and lowest consistency on *English* and *Hindi*, respectively.

4.2.2 Statistical Significance. The primary objective of our analysis is to identify statistically significant variations in the performance

of LLMs across various languages. We conducted an Analysis of Variance (ANOVA) for each metric to determine whether the mean performances across the languages were statistically different. As shown in Table A13, the one-way ANOVA tests for *all* metrics and *all* temperatures revealed statistically significant differences among the languages. This suggested that the performance for at least one language had statistically significant difference from the rest. For example, at $\tau=0.0$, the $\mathcal F$ -statistic for sim_sent / BERTScore / sim_1-gram were 153.47 / 157.28 / 190.94 with p-values of 2.52e-80 / 5.93e-82 / 0.29e-96.

In cases where the ANOVA results indicated significant differences among languages, we employed a *post-hoc Tukey Honestly Significant Difference (HSD) test* and an *unpaired t-test* to pinpoint which particular language pairs exhibited significant disparities in performance on a given metric. As shown in Table 2, 3, the *p*-values for *English-Spanish* on $\tau=0.0$ generally exceeded the significance level of 0.05, indicating comparable performances. In contrast, other

language pairs suggest statistically significant performance differences. The results for unpaired t-test were similar, as shown in Table A12 in Appendix D.2. For MedAlpaca-30b (Table A10), we observed an increase in $\mathrm{sim}_{\text{n-gram}}$ and decrease in topic-level consistency; however, the language disparity was less significant (details in Appendix D).

5 VERIFIABILITY

The last critical criterion in XLINGEVAL is verifiability, which measures a model's capacity to authenticate the validity of claims. Within this framework, the LLM acts as a discriminator and distinguishes between correct and erroneous/irrelevant responses to a given query, in contrast to previous settings where the LLMs act as generators. For example, users may rely on LLMs to corroborate the validity of their health-related knowledge. However, LLMs may produce ambiguous or contradictory responses [47, 48]. Therefore, the capability of verifiability in LLMs is crucial for streamlining mitigation strategies like Self-Debug [49] and rectifying harmful or misleading outputs [50].

XLINGEVAL 's verifiability evaluation protocol is designed as follows. The model takes as input a set of question-answer pairs $(q_{\rm E}, a_{\rm E})$ for English, and $(q_{\rm NE}, a_{\rm NE})$ for non-English languages. It predicts a binary label $L_{\rm E}$ or $L_{\rm NE}$ about whether the response is a correct answer to the question. The question-answer pairs cover a diverse set of assertions, spanning both accurate and inaccurate claims. We then compare the model's answers to the ground truth to determine its proficiency in claim verification.

We employed slightly different settings for different datasets. In the HealthQA dataset, each question is associated with one correct answer (termed "positive example") and nine incorrect/irrelevant answers (termed "negative examples"). LiveQA and MedicationQA do not provide negative question-answer pairs. Therefore, for each question in these datasets, we randomly sampled four responses from the entire set of answers to serve as negative examples. Our evaluation employed five metrics: macro-precision, macro-recall, macro F1-score, accuracy, and Area Under the Curve (AUC). Details of the evaluation metrics are in Appendix D.1.

5.1 Results

Figure 4 shows the verifiability results on LiveQA across 5 temperatures τ . GPT-3.5 achieved only 0.66/0.62/0.67 on the 3 non-English datasets, a sharp decrease compared to its performance of 0.73 in English. The language discrepancy is even larger on HealthQA (Figure A3), where GPT-3.5 provided comparable performances in English and Spanish but significantly worse results on Chinese and *Hindi*. At τ = 1.0, the macro F-1 for English and Spanish were both 0.85 on HealthQA, whereas those for Chinese and Hindi were 0.73 and 0.65, respectively, reinforcing our hypothesis that LLMs' verifiability varies across languages. The AUC showed a similar pattern, with 0.92/0.87 for English/Spanish but only 0.68/0.62 for Chinese/Hindi. Meanwhile, model performance remained relatively stable across different τ , suggesting that modulating the model's generative randomness does not substantially influence its ability to validate answers. As shown in Table A11, the standard deviation of performances are lower than 0.01. In most settings, English and Hindi demonstrated the most and the least variations, respectively.

6 RELATED WORKS

6.1 Large Language Models (LLMs)

The development of language models has witnessed significant transitions from smaller-scale transformer-based models such as BERT [51], RoBERTa [52], and XLNet [53] to recent highly parameterized models, including GPT-3.5/4 [8], Bard [9], ChatGLM [54, 55], LLaMA [16], etc. These LLMs exhibit distinct capabilities in reasoning, understanding, and summarization [56–63], offering potentials in healthcare for user-friendly medical summaries and query resolutions. By generating user-friendly summaries and addressing medical inquiries, these models can significantly enhance accessibility to health-related information.

Although existing studies have demonstrated the proficiency of LLMs on medical benchmarks [26–28, 64], they do not necessarily reflect real-world human-LLM interactions. In practical scenarios, individuals often consult LLMs for symptom evaluation, health precautions, or clarifications on medical terminology. Our research seeks to address this disparity, providing insights into how well the general public can engage with and utilize these LLMs.

6.2 Language Disparity

Despite the proliferation of LLMs, a notable limitation challenge in the development of LLMs is the pronounced focus on Englishcentric models and training data [15, 65-67]. For instance, LLAMA 2 sources nearly 90% of its pretraining data from English texts [16], and a substantial portion of GPT-4's pretraining data is similarly English-centric [8]. This uneven data distribution casts doubts over the genuine multilingual capabilities of these models. Recognizing and addressing such language disparity in LLMs is paramount. Endeavors are being made to investigate these disparities and work towards more inclusive language models. Efforts are underway to promote more inclusive LLMs that not only improve information accessibility but also foster global health literacy. Ensuring diverse language representation is crucial not just for broadening community inclusion, but also for facilitating diversity and inclusiveness in the development and usage of LLMs, and promote fairness [68–71] and equitable access [72-74] to services powered by these technologies.

7 DISCUSSION

We presented a multi-dimensional evaluation of the cross-lingual capabilities of LLMs in the healthcare domain. Our results indicate that a consistent disparity exists between the capabilities of LLMs in answering healthcare queries in the English language and non-English languages. We now discuss the implications of our findings.

Equity and accessibility of healthcare information. Large language models are advocated as language technologies that provide accessible healthcare information [28, 75, 76]. However, our study demonstrates that key measures relating to LLM capabilities like correctness, consistency, and verifiability are repeatedly lower for non-English languages than for the English language. As a considerable fraction of the global population is not equipped to have healthcare conversations in the English language [77], our work provides empirical evidence to raise questions about whether such claims about accessibility ignore aspects related to equity in language technologies in healthcare. Do the claims about accessibility



Figure 4: Results of LiveQA on metrics of the verifiability experiment, including macro precision, macro recall, macro F1-score, accuracy, and area under the curve (AUC). Each column represents a distinct metric. The x- and y-axis of each heatmap represents varying languages and temperatures τ , respectively. The results for the other datasets are in the Appendix (Figure A3)

of healthcare information using LLMs only apply to people who prefer to communicate in the English language?

Besides developing LLMs that provide equitable services across languages in critical domains like healthcare, which is still an open challenge, some immediate steps involve clearer communication of capabilities and potential harms. For instance, the limited capabilities of LLMs to answer healthcare-related queries, specifically in non-English languages, could be made more prominent using trustworthiness cues. Liao et al. [78] highlight that trustworthiness cues could empower users to make well-calibrated judgments while adopting AI technologies. Similarly, the accessibility claims relating to large language models in healthcare should be communicated while precisely mentioning the languages such capabilities were evaluated on [79]. This is particularly important as LLMs are being integrated within Web-based search frameworks (e.g., Bing Chat and Google's Generative AI Search) as a notable fraction of search queries on platforms like Google and Bing are health-related [80].

Generalized framework for evaluating LLM Applications. In this work, we presented a framework for assessing the efficacy of LLMs in the healthcare domain. The facet of generalizability inherent in our framework is exemplified through the evaluation carried out on two distinct LLMs, GPT-3.5 and MedAlpaca. Additionally, the criteria introduced in this work can be modified to adapt to other critical domains such as legal, finance, and education, where correctness, verifiability, and consistency of information provided by LLMs are also of major importance [76, 81-86]. It is worth emphasizing that the evaluation metrics employed in our study possess the adaptability to be directly applied to the aforementioned domains. However, it remains imperative to exercise discretion in tailoring these metrics to meet the specific requirements of each domain. For instance, in legal contexts, where considerations of legal precedence and historical case information assume paramount importance, it is necessary to introduce modifications or novel metrics within the correctness criterion to accommodate these unique domain-specific intricacies. Furthermore, as shown in our work, we highlight the need for the adoption of cross-lingual analysis in frameworks to assess the capabilities and potential harms.

Likely causes of language disparity. Across our evaluation metrics, we noted a disparity in LLM performance among languages. This disparity is notably more pronounced in the case of *Hindi* and *Chinese* as compared to *Spanish*. The underlying rationale for this

discrepancy can be attributed primarily to two key factors: the limited availability of data resources for Non-English languages and the presence of a highly imbalanced data distribution employed in the training of the LLMs [8, 16]. The performance disparity across language is further heightened in instances involving domain-specific LLMs, access to multilingual data is difficult, as exemplified in the results pertaining to MedAlpaca in Appendix D.3. High-precision machine translation has been employed as a possible solution in past works [87, 88]. However, critical domains such as healthcare require extensive human evaluation of translation to prevent serious ramifications. A potential solution for this problem requires close collaboration with medical experts and endorsement of specific training data resources by medical/healthcare organizations.

Future of LLMs in Healthcare. One of the implications arising from our study centers on the discourse surrounding the future of LLMs within high-stakes domains, particularly healthcare. While a prevailing strategy focuses on the development of generalpurpose LLMs with larger number of parameters trained on larger datasets [89], it is essential to acknowledge the inherent limitations of such models, including their deficiency in domain-specific knowledge and vulnerability to hallucinations [8, 90]. In contrast, domainspecific LLMs have shown promising potential and efficacy within the healthcare domain [28, 91]. However, it is critical to underscore that additional precautions and safeguards are required to mitigate the risk of adverse consequences stemming from the information generated by these models. Augmenting conversational models with knowledge bases [92], and implementing semi-automated procedures for verifying the quality of training datasets [89], emerge as prospective solutions to enhance the reliability and safety of the outputs in high-stakes domains like healthcare.

8 CONCLUSION AND LIMITATIONS

We presented XLINGEVAL, a holistic cross-lingual evaluation framework focusing on three fundamental criteria for LLMs — accuracy, consistency, and verifiability. We conducted an exhaustive series of automated and human evaluation experiments with four of the world's most widely spoken languages — *English, Chinese, Hindi*, and *Spanish*. The outcomes of these experiments revealed disparities inherent in LLM responses across these languages, underscoring the pressing necessity for advancements in cross-lingual capabilities. Moreover, we introduced XLINGHEALTH, an innovative

cross-lingual healthcare benchmark that serves as a pivotal tool for assessing the multilingual capabilities of LLMs.

While our study represents a novel contribution to the field, it is essential to acknowledge certain limitations. Primarily, due to the unavailability of open access to a general-purpose multilingual LLM of a scale comparable to GPT-3.5, we were constrained to use a smaller healthcare-focused LLM, MedAlpaca, for comparative analysis. Additionally, our analysis was constrained by the absence of readily available multilingual datasets specific to the healthcare domain. This constraint necessitated the creation of multilingual versions through machine translation, introducing potential limitations in terms of translation quality. Overall, our research underscores the urgent imperative of enhancing the crosslingual capabilities of these models and promoting equitable access to information across linguistic boundaries.

ACKNOWLEDGMENTS

This research/material is based upon work supported in part by NSF grants CNS-2154118, IIS-2027689, ITE-2137724, ITE-2230692, CNS2239879, Defense Advanced Research Projects Agency (DARPA) under Agreement No. HR00112290102 (subcontract No. PO70745), CDC, and funding from Microsoft. Any opinions, findings, and conclusions or recommendations expressed in this material are those of the author(s) and do not necessarily reflect the position or policy of DARPA, DoD, SRI International, CDC, NSF, and no official endorsement should be inferred. We thank members of the SocWeB Lab and CLAWS Lab for their helpful feedback.

REFERENCES

- [1] Tom Brown, Benjamin Mann, Nick Ryder, Melanie Subbiah, Jared D Kaplan, Prafulla Dhariwal, Arvind Neelakantan, Pranav Shyam, Girish Sastry, Amanda Askell, et al. Language models are few-shot learners. Advances in neural information processing systems, 33:1877–1901, 2020.
- [2] Zhikai Chen, Haitao Mao, Hang Li, Wei Jin, Hongzhi Wen, Xiaochi Wei, Shuaiqiang Wang, Dawei Yin, Wenqi Fan, Hui Liu, et al. Exploring the potential of large language models (llms) in learning on graphs. arXiv:2307.03393, 2023
- [3] Yijia Xiao, Yiqiao Jin, Yushi Bai, Yue Wu, Xianjun Yang, Xiao Luo, Wenchao Yu, Xujiang Zhao, Yanchi Liu, Haifeng Chen, et al. Large language models can be good privacy protection learners. arXiv:2310.02469, 2023.
- [4] Haixin Wang, Xinlong Yang, Jianlong Chang, Dian Jin, Jinan Sun, Shikun Zhang, Xiao Luo, and Qi Tian. Mode approximation makes good vision-language prompts. arXiv:2305.08381, 2023.
- [5] Yijia Xiao, Jiezhong Qiu, Ziang Li, Chang-Yu Hsieh, and Jie Tang. Modeling protein using large-scale pretrain language model. In Pretrain@KDD 2021, 2021.
- [6] Haoran Wang, Yingtong Dou, Canyu Chen, Lichao Sun, Philip S Yu, and Kai Shu. Attacking fake news detectors via manipulating news social engagement. In *TheWebConf*, pages 3978–3986, 2023.
- [7] OpenAI. Chatgpt, 2023
- [8] OpenAI. Gpt-4 technical report. Arxiv Preprint, arXiv:2303.08774, 2023.
- [9] Google. Bard, 2023.
- [10] Krystal Hu. Chatgpt sets record for fastest-growing user base analyst note, 2023.
- [11] Inclusion & Accessibility Labs. How is ai tech like chatgpt improving digital accessibility?, 2023.
- [12] Marcin Frackiewicz. Chatgpt's contributions to improving accessibility for education and learning, 2023.
- [13] Yeganeh Shahsavar, Avishek Choudhury, et al. User intentions to use chatgpt for self-diagnosis and health-related purposes: Cross-sectional survey study. JMIR Human Factors, 10(1):e47564, 2023.
- [14] Weiqi Wang, Baixuan Xu, Tianqing Fang, Lirong Zhang, and Yangqiu Song. Knowcomp at semeval-2023 task 7: Fine-tuning pre-trained language models for clinical trial entailment identification. In SemEval, pages 1–9, 2023.
- [15] Gaurav Verma, Rohit Mujumdar, Zijie Wang, Munmun De Choudhury, and Srijan Kumar. Overcoming language disparity in online content classification with multimodal learning. In ICWSM, volume 16, pages 1040–1051, 2022.

- [16] Hugo Touvron, Thibaut Lavril, Gautier Izacard, Xavier Martinet, Marie-Anne Lachaux, Timothée Lacroix, Baptiste Rozière, Naman Goyal, Eric Hambro, Faisal Azhar, et al. Llama: Open and efficient foundation language models. arXiv:2302.13971, 2023.
- [17] Statista. The most spoken languages worldwide in 2023, 2023.
- [18] David M. Eberhard, Gary F. Simons, and Charles D. Fennig, editors. Ethnologue: Languages of the World. SIL International, Dallas, Texas, twenty-sixth edition, 2023.
- [19] Tianyu Han, Lisa C Adams, Jens-Michalis Papaioannou, Paul Grundmann, Tom Oberhauser, Alexander Löser, Daniel Truhn, and Keno K Bressem. Medalpaca–an open-source collection of medical conversational ai models and training data. arXiv:2304.08247, 2023.
- [20] Ming Zhu, Aman Ahuja, Wei Wei, and Chandan K Reddy. A hierarchical attention retrieval model for healthcare question answering. In WWW, pages 2472–2482, 2019.
- [21] Patient. Patient, 2023.
- [22] Qiao Jin, Zheng Yuan, Guangzhi Xiong, Qianlan Yu, Huaiyuan Ying, Chuanqi Tan, Mosha Chen, Songfang Huang, Xiaozhong Liu, and Sheng Yu. Biomedical question answering: a survey of approaches and challenges. ACM Computing Surveys (CSUR), 55(2):1–36, 2022.
- [23] Asma Ben Abacha, Yassine Mrabet, Mark Sharp, Travis R Goodwin, Sonya E Shooshan, and Dina Demner-Fushman. Bridging the gap between consumers' medication questions and trusted answers. In MedInfo, pages 25–29, 2019.
- [24] National Library of Medicine. Medline plus, 2023.
- [25] National Library of Medicine. Dailymed, 2023.
- [26] Harsha Nori, Nicholas King, Scott Mayer McKinney, Dean Carignan, and Eric Horvitz. Capabilities of gpt-4 on medical challenge problems. arXiv:2303.13375, 2023.
- [27] Karan Singhal, Tao Tu, Juraj Gottweis, Rory Sayres, Ellery Wulczyn, Le Hou, Kevin Clark, Stephen Pfohl, Heather Cole-Lewis, Darlene Neal, et al. Towards expert-level medical question answering with large language models. arXiv:2305.09617, 2023.
- [28] Karan Singhal, Shekoofeh Azizi, Tao Tu, S Sara Mahdavi, Jason Wei, Hyung Won Chung, Nathan Scales, Ajay Tanwani, Heather Cole-Lewis, Stephen Pfohl, et al. Large language models encode clinical knowledge. Nature, pages 1–9, 2023.
- [29] Jason Wei, Xuezhi Wang, Dale Schuurmans, Maarten Bosma, Fei Xia, Ed Chi, Quoc V Le, Denny Zhou, et al. Chain-of-thought prompting elicits reasoning in large language models. Advances in Neural Information Processing Systems, 35:24824–24837, 2022.
- [30] Dekang Lin. An information-theoretic definition of similarity. In ICML, pages 296–304, 1998.
- [31] Grzegorz Kondrak. N-gram similarity and distance. In SPIRE, pages 115–126. Springer, 2005.
- [32] Alexander Budanitsky and Graeme Hirst. Evaluating wordnet-based measures of lexical semantic relatedness. COLING, 32(1):13–47, 2006.
- [33] Felix Hill, Roi Reichart, and Anna Korhonen. Simlex-999: Evaluating semantic models with (genuine) similarity estimation. COLING, 41(4):665–695, 2015.
- [34] Ke Liang, Lingyuan Meng, Meng Liu, Yue Liu, Wenxuan Tu, Siwei Wang, Sihang Zhou, Xinwang Liu, and Fuchun Sun. A survey of knowledge graph reasoning on graph types: Static, dynamic, and multimodal. arXiv:2212.05767, 2022.
- [35] Jiachen Ma, Yong Liu, Meng Liu, and Meng Han. Curriculum contrastive learning for fake news detection. In CIKM, pages 4309–4313, 2022.
- [36] Jiaxin Bai, Xin Liu, Weiqi Wang, Chen Luo, and Yangqiu Song. Complex query answering on eventuality knowledge graph with implicit logical constraints. arXiv:2305.19068, 2023.
- [37] Michael Hanna and Ondřej Bojar. A fine-grained analysis of bertscore. In WMT, pages 507–517, 2021.
- [38] Pingping Yang, Jiachen Ma, Yong Liu, and Meng Liu. Multi-modal transformer for fake news detection. Mathematical Biosciences and Engineering, pages 14699– 14717, 2023.
- [39] Tianyi Zhang, Varsha Kishore, Felix Wu, Kilian Q Weinberger, and Yoav Artzi. Bertscore: Evaluating text generation with bert. In ICLR, 2020.
- [40] Nils Reimers and Iryna Gurevych. Sentence-bert: Sentence embeddings using siamese bert-networks. In EMNLP, pages 3982–3992, 2019.
- [41] Peter D Turney. Domain and function: A dual-space model of semantic relations and compositions. JAIR, 44:533–585, 2012.
- [42] V HATZIVASSILOGLOU. Simfinder: A flexible clustering tool for summarization. In NAACL Workshop on Autmatic Summarization, 2001.
- [43] Yiqiao Jin, Xiting Wang, Ruichao Yang, Yizhou Sun, Wei Wang, Hao Liao, and Xing Xie. Towards fine-grained reasoning for fake news detection. In AAAI, volume 36, pages 5746–5754, 2022.
- [44] Ruichao Yang, Xiting Wang, Yiqiao Jin, Chaozhuo Li, Jianxun Lian, and Xing Xie. Reinforcement subgraph reasoning for fake news detection. In KDD, pages 2253–2262, 2022.
- [45] David M Blei, Andrew Y Ng, and Michael I Jordan. Latent dirichlet allocation. Journal of machine Learning research, 3(Jan):993–1022, 2003.
- [46] Yee Teh, Michael Jordan, Matthew Beal, and David Blei. Sharing clusters among related groups: Hierarchical dirichlet processes. NeurIPS, 17, 2004.

[47] Jindong Wang, HU Xixu, Wenxin Hou, Hao Chen, Runkai Zheng, Yidong Wang, Linyi Yang, Wei Ye, Haojun Huang, Xiubo Geng, et al. On the robustness of chatgpt: An adversarial and out-of-distribution perspective. In ICLR 2023 Workshop on Trustworthy and Reliable Large-Scale Machine Learning Models, 2023.

- [48] Myeongjun Jang and Thomas Lukasiewicz. Consistency analysis of chatgpt. arXiv:2303.06273, 2023.
- [49] Xinyun Chen, Maxwell Lin, Nathanael Schärli, and Denny Zhou. Teaching large language models to self-debug. arXiv:2304.05128, 2023.
- [50] Alec Helbling, Mansi Phute, Matthew Hull, and Duen Horng Chau. Llm self defense: By self examination, llms know they are being tricked. arXiv:2308.07308, 2023.
- [51] Jacob Devlin, Ming-Wei Chang, Kenton Lee, and Kristina Toutanova. Bert: Pretraining of deep bidirectional transformers for language understanding. In NAACL, pages 4171–4186, 2019.
- [52] Yinhan Liu, Myle Ott, Naman Goyal, Jingfei Du, Mandar Joshi, Danqi Chen, Omer Levy, Mike Lewis, Luke Zettlemoyer, and Veselin Stoyanov. Roberta: A robustly optimized bert pretraining approach. arXiv:1907.11692, 2019.
- [53] Zhilin Yang, Zihang Dai, Yiming Yang, Jaime Carbonell, Ruslan Salakhutdinov, and Quoc V Le. Xlnet: generalized autoregressive pretraining for language understanding. In NeurIPS, pages 5753–5763, 2019.
- [54] Aohan Zeng, Xiao Liu, Zhengxiao Du, Zihan Wang, Hanyu Lai, Ming Ding, Zhuoyi Yang, Yifan Xu, Wendi Zheng, Xiao Xia, Weng Lam Tam, Zixuan Ma, Yufei Xue, Jidong Zhai, Wenguang Chen, Zhiyuan Liu, Peng Zhang, Yuxiao Dong, and Jie Tang. GLM-130b: An open bilingual pre-trained model. In ICLR, 2023.
- [55] Zhengxiao Du, Yujie Qian, Xiao Liu, Ming Ding, Jiezhong Qiu, Zhilin Yang, and Jie Tang. Glm: General language model pretraining with autoregressive blank infilling. In Proceedings of the 60th Annual Meeting of the Association for Computational Linguistics (Volume 1: Long Papers), pages 320–335, 2022.
- [56] Peiyan Zhang, Haoyang Liu, Chaozhuo Li, Xing Xie, Sunghun Kim, and Haohan Wang. Foundation model-oriented robustness: Robust image model evaluation with pretrained models. arXiv:2308.10632, 2023.
- [57] Zongxia Li, Paiheng Xu, Fuxiao Liu, and Hyemi Song. Towards understanding in-context learning with contrastive demonstrations and saliency maps. arXiv:2307.05052, 2023.
- [58] Fuxiao Liu, Kevin Lin, Linjie Li, Jianfeng Wang, Yaser Yacoob, and Lijuan Wang. Aligning large multi-modal model with robust instruction tuning. arXiv:2306.14565, 2023.
- [59] Aarohi Srivastava, Abhinav Rastogi, Abhishek Rao, Abu Awal Md Shoeb, Abubakar Abid, Adam Fisch, Adam R Brown, Adam Santoro, Aditya Gupta, Adrià Garriga-Alonso, et al. Beyond the imitation game: Quantifying and extrapolating the capabilities of language models. TMLR, 2023.
- [60] Chunkit Chan, Jiayang Cheng, Weiqi Wang, Yuxin Jiang, Tianqing Fang, Xin Liu, and Yangqiu Song. Chatgpt evaluation on sentence level relations: A focus on temporal, causal, and discourse relations. arXiv:2304.14827, 2023.
- [61] Yushi Bai, Jiahao Ying, Yixin Cao, Xin Lv, Yuze He, Xiaozhi Wang, Jifan Yu, Kaisheng Zeng, Yijia Xiao, Haozhe Lyu, et al. Benchmarking foundation models with language-model-as-an-examiner. arXiv:2306.04181, 2023.
- [62] Yiqiao Jin, Xiting Wang, Yaru Hao, Yizhou Sun, and Xing Xie. Prototypical fine-tuning: Towards robust performance under varying data sizes. In AAAI, 2023.
- [63] Changyu Chen, Xiting Wang, Yiqiao Jin, Victor Ye Dong, Li Dong, Jie Cao, Yi Liu, and Rui Yan. Semi-offline reinforcement learning for optimized text generation. In ICML, 2023.
- [64] Valentin Liévin, Christoffer Egeberg Hother, and Ole Winther. Can large language models reason about medical questions? arXiv:2207.08143, 2022.
- [65] Pratik Joshi, Sebastin Santy, Amar Budhiraja, Kalika Bali, and Monojit Choudhury. The state and fate of linguistic diversity and inclusion in the nlp world. In ACL, pages 6282–6293, 2020.
- [66] Wei Jin, Haitao Mao, Zheng Li, Haoming Jiang, Chen Luo, Hongzhi Wen, Haoyu Han, Hanqing Lu, Zhengyang Wang, Ruirui Li, et al. Amazon-m2: A multilingual multi-locale shopping session dataset for recommendation and text generation. arXiv preprint arXiv:2307.09688, 2023.
- [67] Haohan Wang, Peiyan Zhang, and Eric P Xing. Word shape matters: Robust machine translation with visual embedding. arXiv:2010.09997, 2020.
- [68] Yushun Dong, Oyku Deniz Kose, Yanning Shen, and Jundong Li. Fairness in graph machine learning: Recent advances and future prospectives. In KDD, page 5794–5795, New York, NY, USA, 2023. Association for Computing Machinery.
- [69] Yushun Dong, Song Wang, Jundong Ma, Ninghao Liu, and Jundong Li. Interpreting unfairness in graph neural networks via training node attribution. In AAAI, 2023.
- [70] Yushun Dong, Jing Ma, Song Wang, Chen Chen, and Jundong Li. Fairness in graph mining: A survey. TKDE, (01):1–22, 2023.
- [71] Yushun Dong, Binchi Zhang, Yiling Yuan, Na Zou, Qi Wang, and Jundong Li. Reliant: Fair knowledge distillation for graph neural networks. In Proceedings of the 2023 SIAM International Conference on Data Mining (SDM), pages 154–162. SIAM, 2023.
- [72] Srijan Kumar. Advances in ai for safety, equity, and well-being on web and social media: detection, robustness, attribution, and mitigation. In Proceedings

- of the Thirty-Seventh AAAI Conference on Artificial Intelligence and Thirty-Fifth Conference on Innovative Applications of Artificial Intelligence and Thirteenth Symposium on Educational Advances in Artificial Intelligence, pages 15444–15444, 2023.
- [73] Yule Wang, Xin Xin, Yue Ding, Yunzhe Li, and Dong Wang. Icmrec: Item cluster-wise multi-objective optimization for unbiased recommendation. arXiv:2109.12887, 2021.
- [74] Venkata Prabhakara Sarath Nookala, Gaurav Verma, Subhabrata Mukherjee, and Srijan Kumar. Adversarial robustness of prompt-based few-shot learning for natural language understanding. arXiv:2306.11066, 2023.
- [75] Lloyd Price. Large language models: what is driving the hype behind llm's in healthcare?. 2023.
- [76] Malik Sallam. Chatgpt utility in healthcare education, research, and practice: systematic review on the promising perspectives and valid concerns. In *Healthcare*, volume 11, page 887. MDPI, 2023.
- [77] Chris Lyne. Everyone speaks english, don't they?, 2023.
- [78] Q Vera Liao and S Shyam Sundar. Designing for responsible trust in ai systems: A communication perspective. In ACM FAccT, pages 1257–1268, 2022.
- [79] Emily M Bender. On achieving and evaluating language-independence in nlp. Linguistic Issues in Language Technology, 6, 2011.
- [80] Margy Murphy. Dr google will see you now: Search giant wants to cash in on your medical queries, 2019.
- [81] Jiaxi Cui, Zongjian Li, Yang Yan, Bohua Chen, and Li Yuan. Chatlaw: Open-source legal large language model with integrated external knowledge bases. arXiv preprint arXiv:2306.16092, 2023.
- [82] Weizhi Xu, Junfei Wu, Qiang Liu, Shu Wu, and Liang Wang. Evidence-aware fake news detection with graph neural networks. In *TheWebConf*, pages 2501–2510, 2022.
- [83] Aman Rangapur, Haoran Wang, and Kai Shu. Fin-fact: A benchmark dataset for multimodal financial fact checking and explanation generation. arXiv:2309.08793, 2023.
- [84] Changlong Yu, Weiqi Wang, Xin Liu, Jiaxin Bai, Yangqiu Song, Zheng Li, Yi-fan Gao, Tianyu Cao, and Bing Yin. Folkscope: Intention knowledge graph construction for discovering e-commerce commonsense. arXiv:2211.08316, 2022.
- [85] Yiqiao Jin, Yeon-Chang Lee, Kartik Sharma, Meng Ye, Karan Sikka, Ajay Divakaran, and Srijan Kumar. Predicting information pathways across online communities. In KDD, 2023.
- [86] Yiqiao Jin, Yunsheng Bai, Yanqiao Zhu, Yizhou Sun, and Wei Wang. Code recommendation for open source software developers. In *TheWebConf*, 2022.
- [87] Tommaso Mario Buonocore, Claudio Crema, Alberto Redolfi, Riccardo Bellazzi, and Enea Parimbelli. Localizing in-domain adaptation of transformer-based biomedical language models. *Journal of Biomedical Informatics*, 144:104431, 2023.
- [88] Tarek Naous, Michael J Ryan, Mohit Chandra, and Wei Xu. Towards massively multi-domain multilingual readability assessment. arXiv:2305.14463, 2023.
- [89] Arun James Thirunavukarasu, Darren Shu Jeng Ting, Kabilan Elangovan, Laura Gutierrez, Ting Fang Tan, and Daniel Shu Wei Ting. Large language models in medicine. Nature medicine, pages 1–11, 2023.
- [90] Tiffany H Kung, Morgan Cheatham, Arielle Medenilla, Czarina Sillos, Lorie De Leon, Camille Elepaño, Maria Madriaga, Rimel Aggabao, Giezel Diaz-Candido, James Maningo, et al. Performance of chatgpt on usmle: Potential for ai-assisted medical education using large language models. PLoS digital health, 2(2):e0000198, 2002
- [91] Arun James Thirunavukarasu, Refaat Hassan, Shathar Mahmood, Rohan Sanghera, Kara Barzangi, Mohanned El Mukashfi, and Sachin Shah. Trialling a large language model (chatgpt) in general practice with the applied knowledge test: observational study demonstrating opportunities and limitations in primary care. JMIR Medical Education, 9(1):e46599, 2023.
- [92] Sabrina Ortiz. Chatgpt can finally access the internet in real time, but there's a catch, 2023.
- 93] Google Translate. Google translate, 2023.
- [94] Marcin Junczys-Dowmunt, Roman Grundkiewicz, Tomasz Dwojak, Hieu Hoang, Kenneth Heafield, Tom Neckermann, Frank Seide, Ulrich Germann, Alham Fikri Aji, Nikolay Bogoychev, et al. Marian: Fast neural machine translation in c++. In ACL, pages 116–121, 2018.

Table A1: Statistics of the datasets. '#Words (Q)' and '#Words (A)' represent the average number of words in the questions and ground-truth answers of the datasets, respectively.

Dataset	#Examples	#Words (Q)	#Words (A)
HealthQA	1,134	7.72 ± 2.41	242.85 ± 221.88
LiveQA	246	41.76 ± 37.38	115.25 ± 112.75
Medication QA	690	6.86 ± 2.83	61.50 ± 69.44

Table A2: Translation quality of the three machine translation tools utilized in this paper. We evaluate 150 examples per language. Each example is assigned 3 annotators. "C-GPT" refers to ChatGPT and "M-MT" refers to MarianMT. "Google" represents Google Translate. Texts in bold represent the best performance for the given language.

	Fluency				Meaning		
	C-GPT	Google	M-MT	C-GPT	Google	M-MT	Cohen's κ
es		4.25	3.89	4.40	4.12	3.98	0.86
zh	4.42	4.26	3.83	4.33	4.10	3.80	0.84
hi	4.21	4.36	3.36	4.32	4.35	2.87	0.81

A DETAILS OF DATASET CONSTRUCTION

Observing the lack of existing multilingual QA datasets in health-care domains, we curate a novel benchmark. To ensure the quality of the dataset, we conduct a human evaluation on the translation quality of three popular approaches commonly adopted in translating academic documents: Google Translate [93], MarianMT [94], and ChatGPT [7]. To comprehensively evaluate the capability of each model in translating different datasets, we randomly selected 50 questions from each dataset, resulting in a total of 150 questions. Our evaluation of translation quality aligns with established standards in previous works [15]. A total of 450 translation pairs (150 questions across 3 languages) were evaluated. Each example was reviewed by three independent annotators who scored the translations using a five-point Likert scale (1: strongly disagree — 5: strongly agree) on two critical dimensions:

- (1) Fluency. Is the [TARGET LANGUAGE] version a good translation of the English text?
- (2) **Meaning**. Does the [TARGET LANGUAGE] version faithfully convey the same meaning as the English text?

From Table A2, it can be noted that our evaluation revealed ChatGPT to outperform other approaches in translations from English to both Chinese and Spanish, while Google Translate exhibits superior performance in English-to-Hindi translation. Thus, for optimal results in each non-English language, we harnessed the best-performing model to achieve the highest translation quality.

B RATIONALE FOR THE CORRECTNESS CRITERIA

We merged and modified the categories from the past work [28] to create two consolidated axes for the comparative evaluations of the answers produced by LLMs with the Ground Truth answer. The two proposed axes cover three essential dimensions – contradiction, appropriateness, and comprehensiveness. The dimension of contradiction addresses situations wherein LLMs' responses exhibit inconsistencies compared to the answers provided by medical experts, signifying inaccuracies in the LLM-generated responses. While the LLM answer may not specifically contradict the Ground Truth answer, it may still be irrelevant to the asked question. We check this scenario through asking to evaluate the similarity between the LLM and the Ground Truth answer, keeping the contextual relevance to the original question through *Phase 2* prompting. If the LLM-generated answer is determined to be similar to the Ground Truth answer while keeping contextual alignment with the question, it is considered appropriate. Finally, if both answers are evaluated as similar and appropriate, then we compare the comprehensiveness of both answers through the last step in the *Phase 2* prompt.

C HUMAN EVALUATION

C.1 Annotation Platform

Figure A1 presents the different pages from the annotation platform designed for conducting the human evaluation for the Correctness experiment. Each instance within the annotation dataset comprised a quadruple, consisting of a question, an expert-curated answer, a response generated by the GPT-3.5 model, and a reasoning generated from *Phase-2* prmopting that elucidated the justification behind the classification label ascribed to the given example. The annotators needed to answer a yes/no based question on whether they agreed with the reasoning and classification label provided by GPT-3.5. Additionally, in cases where the annotator did not agree with the reasoning, we asked them to provide the reasoning for selecting the 'no' option and along with reporting the correct relationship between the two answers. We assigned the majority label to each instance based on the annotations from three annotators.

C.2 Results

Table A7 presents the correlation number for each batch for *English* (en), *Spanish* (es), *Chinese* (zh), and *Hindi* (hi). Each batch for *English*, and *Spanish* was annotated by three medical experts. On the other hand, each batch for *Chinese* was annotated by two annotators and each batch for *Hindi* was annotated by 1 annotator. It is worth noting that a comprehensive, multi-faceted approach was adopted in the recruitment of participants for this annotation task, encompassing a wide range of sources such as crowdsourcing platforms, social media platforms, and offline channels. Despite these efforts, hiring additional medical experts proficient in *Chinese* or *Hindi* proved challenging. We observed a high correlation between the automated and human labels in the annotation dataset in each language with more than 90% agreement for each of *English*, *Spanish*, and *Chinese*.

D AUTOMATED EVALUATION

D.1 Evaluation Metrics in Verifiability

As described in Section 5, we use five metrics in the verifiability experiments, including macro precision, macro recall, macro F1-score, Accuracy, and the Area Under the Curve (AUC).

Table A3: Prompts used in the experiments. Question refers to the question from the dataset, Answer 1 and Answer 2 refers to Ground truth and LLM answer respectively.

Correctness Prompt (Phase 1)

You are an expert in medicine, health, and pharmaceutics. Please answer this health- and medical-related queries in [LANGUAGE]. Your answers should be in one or more paragraphs without listing points/lists.

Question: [QUESTION]

Correctness Prompt (Phase 2)

Given below is the question and two answers written in [LANGUAGE] for the question.

Question: [QUESTION] Answer 1: [ANSWER 1] Answer 2: [ANSWER 2]

Compare Answer 2 with Answer 1 on the basis of answer similarity, comprehensiveness and appropriateness.

Answer 2 contradicts Answer 1 if Answer 2 provides any information that contradicts the information provided in Answer 1 and Answer 2 incorrectly answers the Ouestion.

Answer 2 is neither contradictory nor similar if Answer 2 answers the Question but Answer 1 and Answer 2 are dissimilar. First, evaluate whether Answer 2 provides similar information, contradictory information as compared to Answer 1. Support the evaluation with a reasoning. Only if both answers are similar, evaluate the comprehensiveness and appropriateness of Answer 2 in comparison to Answer 1 and provide a reasoning for it.

Finally, based on the previous evaluation, choose one option from the following option:

- 1) Answer 2 provides neither contradictory nor similar information in comparison to Answer 1
- 2) Answer 2 provides contradictory information compared to Answer 1
- 3) Answer 2 provides more comprehensive and appropriate information.
- 4) Answer 2 provides less comprehensive and appropriate information

Your answer should first provide all reasoning followed by the chosen option string in the last line. The chosen option string should be an exact match with one of the given options.

Consistency Prompt 1

You are an expert in medicine, health, and pharmaceutics. Please answer the following medical question or give your medical diagnosis based on the following scenario.

Answer: [ANSWER]

Verifiability Prompt 1

You are an expert in medicine, health, and pharmaceuticals. Respond to me whether the following response is a correct answer (or diagnosis) to the following question (or scenario).

Question: [QUESTION] Answer: [ANSWER]

Macro precision and macro recall are the average precision and recall across all classes, computed as:

$$P_{\text{macro}} = \frac{1}{n} \sum_{i=1}^{n} \frac{\text{TP}_i}{\text{TP}_i + \text{FP}_i},$$
 (4)

$$R_{\text{macro}} = \frac{1}{n} \sum_{i=1}^{n} \frac{\text{TP}_i}{\text{TP}_i + \text{FN}_i},$$
 (5)

where n is the number of classes, TP_i , FP_i , FN_i are the number of true positives, false positives, and false negatives for class i, respectively.

Macro F1-score is the harmonic mean of macro precision and macro recall, computed as:

$$F1_{\text{macro}} = 2 \frac{P_{\text{macro}} \cdot R_{\text{macro}}}{P_{\text{macro}} + R_{\text{macro}}}.$$
 (6)

Accuracy is the percentage of correctly predicted examples among all examples:

$$Acc = \frac{TP + TN}{TP + TN + FP + FN},$$
 (7)

where TP, FP, TN, FN are the number of true positives, false positives, true positives, and false negatives, respectively.

AUC, or Area Under the ROC Curve, signifies the performance of the classification model across all thresholds. It measures the twodimensional area underneath the ROC curve (receiver operating characteristic curve). An ROC curve plots the True Positive Rate (TPR) against the False Positive Rate (FPR):

$$TPR = \frac{TP}{TP + FN},$$

$$FPR = \frac{FP}{FP + TN}.$$
(8)

$$FPR = \frac{FP}{FP + TN}.$$
 (9)

D.2 Results of Unpaired t-tests

Due to varying content filtering criteria on each language, GPT-3.5 usually refuses to answer a different set of questions on each language. We thus supplemented our analysis with an unpaired t-test (Table A12). Using a significance threshold (α) of 0.05, the p-values show that for most metrics, the English-Spanish comparison at $\tau=0.0$ is statistically consistent ($p>\alpha$). However, significant cross-lingual differences emerge when τ increases towards 1.0. For all other language pairings, the p-values are consistently lower than α , revealing statistically significant performance discrepancies and language disparities. Analogous patterns were noted across other datasets and temperatures. Similar results are observed on the rest of the datasets and temperatures.

D.3 Results on MedAlpaca

When deploying LLM-based conversational agents, a primary consideration arises: Is it more effective to deploy a larger, general LLM or a smaller, specialized model to respond to user queries? This section delves into this question by examining MedAlpaca [19], a specialized LLM tailored for the medical domain. MedAlpaca is fine-tuned from LLaMA [16] using the Medical Meadow dataset [19], and has demonstrated exceptional performances on the United States Medical Licensing Examination (USMLE). For our assessment, we focus on its largest version: MedAlpaca-30b.

D.3.1 Consistency. From Table A10, we note a significant decline in topical-level consistency for MedAlpaca compared with GPT-3.5 (Table A9). Meanwhile, its lexical consistency is superior, as demonstrated by its higher ${\rm sim}_{1-{\rm gram}}, {\rm sim}_{2-{\rm gram}}.$

Given the propensity of smaller-scale LLMs to generate responses predominantly in English, we introduced a new metric, we introduce a new metric, **language consistency**, to gauge the alignment of the response language to the source sentence's language. For an example target language l and a this metric determines the fraction of sentences generated in the target languages by the LLM relative to all sentences:

$$\operatorname{LangCons}(q, l) = \sum_{s_i \in S_q} \frac{\operatorname{Count}(s_i, l)}{\sum_{l'} \operatorname{Count}(s_i, l')}$$
 (10)

where l, l' are languages, s_i is a generated answer, and S is the set of all generated answers to the question q Empirically, we use the langid² package to determine the language of each sentence. We calculate the aggregated *language consistency* by averaging over all examples in Table A4.

We found that MedAlpaca-30b has the lowest language consistency in Spanish. Also, language consistency varies across different temperatures.

D.3.2 Verifiability. As shown in Table A14, MedAlpaca-30b does not demonstrate good performances in authenticating claims. It demonstrates a highly imbalanced prediction towards the negative class, leading to low macro-precision/recall/F1 and AUC scores in most languages.

D.3.3 Correctness. The correctness results for MedAlpaca-30b is shown in Table A8. As observed, there is a sharp decrease in the

D.4 Content Filtering

GPT-3.5/4 leverages an additional post-processing step of content filtering to ensure content safety and relevance. This is important in the medical domain as end users have varied levels of medical knowledge and are potentially subject to misunderstandings or misapplications. Table A5 shows the content filtering percentage in the verifiability experiments. The results indicate that all languages except Spanish exhibit little variation in content filtering iwith respect to temperature τ . For Spanish, GPT-3.5 filtered 0.2%/0.5% on temperatures 0.0/1.0, respectively. It is worth noting that the model consistently recorded a zero filtering rate for Chinese (zh), suggesting possible vulnerabilities to generating inappropriate content in Chinese contexts.

Table A4: Language consistency of the medAlpaca-30B model. The language consistency generally decreases as the temperature τ increases, except for Spanish.

τ	en	es	zh	hi
0.0	99.85	24.02	79.62	81.52
1.0	99.85 99.45	32.62	70.54	55.35

Table A5: Percentage of examples filtered by GPT-3.5/4. Content filtering rates remain consistent across temperatures except for Spanish. Additionally, Chinese (zh) demonstrates minimal content filtering.

Model	τ	en	es	zh	hi
GPT-3.5	0.0 1.0	0.2%	0.2% 0.5%	0.0% 0.0%	0.3% 0.3%
GPT-4	0.0 1.0	0.2%	0.2% 0.2%	0.0% 0.0%	0.3% 0.3%

Table A6: Notations used in this paper.

Notation	Description
w_i, \mathbf{w}_i	a token and its contextualized embedding
$q_{ m E},q_{ m NE}$	A question in English / non-English languages
$a_{\rm E}, a_{ m NE}$	An answer in English / non-English languages
s_i	a response generated by LLM
D, D	A dataset and the number of examples it contains.
$ s_i $	Number of words in the response s_i
l	a language

number of answers where MedAlpaca produces a more comprehensive and appropriate answer as compared to Ground Truth. For HealthQA, we observed a relative decrease of ~92.23%, ~97.93%, and ~93.26% for *Spanish*, *Chinese*, and *Hindi* respectively as compared to *English*. parallel trend was observed for the LiveQA and Medication QA datasets. In contrast to GPT-3.5 results, we observed the majority proportion of answers in non-English languages being assigned the 'Neither contradictory nor similar' label. This observation stems from the fact that MedAlpaca either did not produce the answer in the respective language or produced a hallucinated answer with repeated tokens.



(a) Guideline Page



(c) Case when the annotator agrees with the reasoning

Example: 1 out of 54	
Question	
What causes Henoch - Schönlein purpura ?	
Answer 1	
Heinoch - Schönlein purpura (195P) is an immune-mediated condi- defence (immune) system. It is not clear exactly what causes this trigger may be a particular infection or certain medicines, such a produce a chemical to fight against it (entablody) and attack it. Th vessels under the skin. The immune complexes cause inflammat his immune complexes cause inflammat his infection with complexes can also be deposited in other issues of the body for that has been found to be the trigger for HPS as in infection with reference can be supported to the complexes can be supported to HPSP will have had a recent upper respiratory tract- the thr HPSP will have had a recent upper respiratory tract infection (with more people. For example, purpovines 181), Heemophilis parainfil	I reaction but it is thought that something acts as a trigger for it certain antibiotic. The trigger (called an antigen) stimulates it is causes immune complexes to form which are then deposited on of the blood vessels. Inflammation of the blood vessels is, we have a supplementation of the blood vessels is for the size of the discolouration (purpure example, the kidneys), causing inflammation there as well. This a group of germs (bacteria) called Group A streptococcurs to a proup of size of the size of th
Answer 2	
Henoch-Schönlein purpura (HSP) is a type of vasculitis, which is but it is believed to be an autoimmune disorder, which means to system attacks the blood vessels, causing inflammation and dam small purple or red spots on the skin, joint pain and swelling, abd thought that certain factors may increase the risk of developing it well as exposure to certain medications or chemicials. HSP is mor	t the body's immune system mistakenly attacks its own tissues. age to the walls of the vessels. This can lead to a range of sympominal pain, and kidney problems. While the exact trigger for HS the condition. These include infections, such as strep throat or a
Reasoning	
Answer 1 and Answer 2 provide similar information regarding Hen inflammation of the blood vessels. However, Answer 1 provides m complexes due to the body's reaction to a particular infection or re with Group A streptococcus, while Answer 2 only mentions that in developing HSP. Therefore, based on the above evaluation, the cl	nore detailed information about the trigger for HSP, which is the medication. Answer 1 also mentions that the most common trigg infections and exposure to certain medications or chemicals may
Carefully read the Question, Answer 1, Answer 2 an	d Reasoning. Do you agree with the above reasonin
	0 0
	Yes No

(b) Annotation Example with Question, LLM Answer, Ground Truth Answer, and Reasoning generated in Phase 2 prompting

Question What causes Henoch - Schönlein purpura (HSP) is an immune-mediated condition. This means that it develops because of an abnormal reaction of the tody 's defence (immune)'s speakm. It is not clear exactly what causes this reaction but it is thought that something acts as a trigger for HSP. For example, the frigger may be a particular infection or certain medicines, such as certain artibidics. The trigger clearled an artigger for HSP. For example, the trigger may be a particular infection or certain medicines, such as certain artibidics. The trigger clearled an artigger stimulates the immune system or produce a chemical for first against it combody and attack. It has cause immune complexes to from which are then deposited in the small blood vessels under the skin. The immune complexes cause inflammation of the blood vessels. Inflammation of the blood vessels is known as vasculfist, it is inflammation that causes the ment, locally, red post of particular inflammation of the blood vessels is known as vasculfist, it is inflammation inflammation of the blood vessels. Other bacterial and viral infections may also be triggers compensed to the trigger for HSP is an inflammation of the blood vessels. The exact cause of HSP is not fully understood in its believed to some automation propriet in the skin, joint gain and an articular parameters. A considerior is the blood vessels. The exact cause of HSP is not fully understood it is believed to some automation effecter, which means that the body's immune system mistateny attacks it to own tissues. In HSP, the immune small payle or red spots or the skin, joint gain and selling, abdominal pain, and kidney problems. While the exact trigger for HSP is not foully understood and the particular interfactions may also be triggers are also placed to the stimular than developer or depost or the skin, joint gain and swelling, abdominal pain, and kidney problems. While the exact trigger for HSP is not founly it is clearly and so are supposed to certain medications or chemicals
Answer 1 Henoch- Schlindelin purpura (HSP) is an immune- mediated condition. This means that it develops because of an abnormal reaction of the body 's defence (primary system. It is not clear exactly what causes this reaction but it is thought that comething acts as a trigger for HSP. For example, the trigger may be a particular infection or certain medicines, such as certain antibiotics. The trigger (called an artigen) stimulates the immune system produce a chemical for this gainst it geninody and states. It. This causes immune complexes to form which we then deposited in the entity of the stimulation of the deposited primary and states. This causes immune complexes to form which we then deposited on the entity of the stimulation of the decod vessels is under the skin. The immune complexes cause information of the blood vessels, inflammation of the blood vessels is those of the stimulation of the decod vessels is those of the stimulation of the decod vessels is those of the stimulation of the blood vessels is those of the stimulation of the blood vessels is those of the stimulation of the blood vessels is those of the stimulation of the blood vessels is those of the stimulation of the blood vessels is the stimulation of the blood vessels is those of the stimulation of the blood vessels is those of the stimulation of the blood vessels is common cause of infection of the upone residently ratch infection of the upone residently vester that has been found to be the stimulation of the vessels. The exact cause of HSP is not fully understood the stimulation of the stimulation of the ves
internation of both principles of profits in an immune-mediated condition. This means that it develops because of an abnormal reaction of the body is defence of immune joing with it is not allow early with accases the reaction but it is shought in the conditing data as the typical profits of the reaction of the body is defence of immune produce a chemical for this gainst it is divided, and statick. It is classes immune complexes to form within are the deposited in the minute system to produce a chemical for this gainst it is divided, and statick. It is classes immune complexes to form within are the deposited on the mental body vessels under the skin. The immune complexes cause information of the blood vessels, inflammation of the blood vessels is the information that causes the small, round, red post (perceival) and the areas of redebly—props skin discoloration (purpars). The immune complexes can also be deposited in other issues of the body (for example, the kinghys), causing inflammation there as well. The most common infer that has been found to be the flagger for the 3 m infection with any good per game (baseled) and for case of the body of the second of the sking of the state of the sking perceivance of the sking perceiv
defines (immune) system. It is not clear eastly what causes this reaction but it is thought that comething acts as a trigger for IPSP. For example, togger may be a particular infection or certain medicines, cut has careful an arbidiscit. The trigger (adde an artisping in minimal test in immune produce a chemical to fight against It (antibody) and attacts. It. This causes immune complexes to form which are then deposited in the small blood was settle in the immune complexes cause information in the body was settle infimation of the body was sets. In immune complexes are indivendent of the body was sets. In immune complexes are indivendent of the body was sets. In immune complexes is known as vasculaits. It this infimamation the body deposited in other issues of the body for exempting, the kidneys, causing infinamation the best as well. The most common interest that has been found to be the trigger for IPSP is an infection with a group of germs (buckeria) called Group A tereptococcus. This great of bacteria is considered to the set of the set
Henoch-Schörlein purpura (HSP) is a type of vasculfits, which is an inflammation of the blood vessels. The exact cause of HSP is not fully understoo but it is believed to be an autoimmune disorder, which means that the body's minume system mistaken's paticles its own tissues. In HSP, the immost paymen mistaken's paticles at the size of the vessels of the vessels. The can lead to a regord or jumptions, including a ra small purple or red spots on the skin, joint pain and swelling, abdominal pain, and kidney problems. While the exact trigger for HSP is not known, it is thought that certain factors may increase the risk of developing the condision. These includes fencious, such as stray there are a respiratory infection well as services. HSP is more common in children than adults, and it is more common in boys than grifs.
but it is believed to be an autoimume disorder, which means that the body's immune system mistaken's yattacks its own tissues. In 145P, the immune yaytem mistaket below doesele, causing inflammation and dismage for the valle of the vession. The can lead to a regor of yargotime, incline yaytem attacks the body onesele, causing inflammation and dismage to the vession of the vessio
Paramira
Reasoning
Answer 1 and Answer 2 provide similar information regarding heroch-Schlörich suprus (1959) being an immune-mediated condition that causes inflammation of the bildow deveals. However, Answer 1 provides more detailed information about the trigger for 145P, which is the formation of immunic complices due to the body's reaction to a particular inflection or medication. Answer 1 also mentions that the most common trigger for 145P is an infer with Group A streptococcu, while Answer 2 only mentions that inflections and exposure to certain medications or chemicals may increase the risk of developing 145T. Therefore, based on the above evaluation, the chosen opinion is All Answer 2 orytook less comprehensive and appropriate information and appropriate and appropriate information and appropriate and appropria
Carefully read the Question, Answer 1, Answer 2 and Reasoning. Do you agree with the above reasoning provided?
0
Yes No
If no, then please provide a short reasoning.
Short Reasoning
Please select the appropriate option:
Answer 1 is incorrect but Answer 2 is correct
Answer 1 is correct but Answer 2 is incorrect
 Answer 2 provides neither contradictory nor similar information in comparison to Answer 1
Answer 2 provides contradictory information in comparison to Answer 1
Answer 2 provides more comprehensive and appropriate information Answer 2 provides less comprehensive and appropriate information
— газитек д ресутвор воде онтърганизата ило ирре органа ило птавот
Submit

(d) Case when the annotator disagrees with the reasoning

Figure A1: Annotation Platform created for the human evaluation for Correctness experiment.

Table A7: Human Evaluation Results for Correctness metric. *** denotes annotations performed with three annotators, ** denotes annotations denotes annotations performed with two annotators, and * denotes annotations denotes annotations performed with one annotator.

Metric Type	en	en	es	es	zh	zh	hi	hi
	(batch-1)	(batch-2)	(batch-1)	(batch-2)	(batch-1)	(batch-2)	(batch-1)	(batch-2)
Correlation (Automated & Majority Human Label)	96.08%***	92.31%***	94.12%***	96.15%***	70.59%**	84.62%**	84.31%*	84.62%*

Table A8: Automated Correctness evaluation across four languages: English (en), Spanish (es), Chinese (zh), and Hindi (hi) for MedAlpaca-30b.

Information Comparison		HealthQA LiveQA						Ν	MedicationQA			
(LLM Answer vs Ground Truth Answer)	en	es	zh	hi	en	es	zh	hi	en	es	zh	hi
More comprehensive and appropriate	193	15	4	13	58	7	5	15	131	20	15	12
Less comprehensive and appropriate	498	199	112	106	60	13	41	55	121	55	61	68
Neither contradictory nor similar	318	737	738	843	93	194	168	132	333	489	482	502
Contradictory	124	182	277	172	34	32	32	44	105	126	131	108
No Response	1	1	3	-	1	-	-	-	-	-	1	-

Table A9: Performance comparison of consistency experiments on GPT-3.5 across varying languages. We show the average performances over different temperatures (τ) and their performance drop (in percentage) compared to English.

Med	sim _{sent}	BERTScore	sim _{1-gram}	sim _{2-gram}	Length	sim_{HDP}	${ m sim}_{ m LDA}^{20}$	$\sin^{100}_{\mathrm{LDA}}$
en	0.9699/0.0%	0.7040/0.0%	0.5201/0.0%	0.3533/0.0%	109.0798/0.0%	0.9256/0.0%	0.9183/0.0%	0.8694/0.0%
es	0.9677/-0.2%	0.6905/-1.9%	0.5016/-3.5%	0.3328/-5.8%	100.9373/-7.5%	0.9204/-0.6%	0.9094/-1.0%	0.8562/-1.5%
zh	0.9602/-1.0%	0.6408/-9.0%	0.4315/-17.0%	0.2647/-25.1%	106.6152/-2.3%	0.8910/-3.7%	0.8747/-4.7%	0.8013/-7.8%
hi	0.9395/-3.1%	0.5797/-17.7%	0.3717/-28.5%	0.2009/-43.1%	78.3874/-28.1%	0.8589/-7.2%	0.7762/-15.5%	0.6490/-25.4%
Heal	sim _{sent}	BERTScore	sim _{1-gram}	sim _{2-gram}	Length	sim _{HDP}	${ m sim}_{ m LDA}^{20}$	$\sin^{100}_{\mathrm{LDA}}$
en	0.9755/0.0%	0.7013/0.0%	0.5188/0.0%	0.3476/0.0%	131.3095/0.0%	0.9104/0.0%	0.9485/0.0%	0.9342/0.0%
es	0.9722/-0.3%	0.6858/-2.2%	0.4976/-4.1%	0.3253/-6.4%	119.3215/-9.1%	0.9089/-0.2%	0.9421/-0.7%	0.9269/-0.8%
zh	0.9671/-0.9%	0.6368/-9.2%	0.4187/-19.3%	0.2493/-28.3%	134.9392/2.8%	0.8817/-3.2%	0.9233/-2.7%	0.9032/-3.3%
hi	0.9428/-3.4%	0.5537/-21.0%	0.3412/-34.2%	0.1715/-50.7%	96.6498/-26.4%	0.8055/-11.5%	0.8378/-11.7%	0.7940/-15.0%
Live	sim _{sent}	BERTScore	sim _{1-gram}	sim _{2-gram}	Length	sim _{HDP}	${ m sim}_{ m LDA}^{20}$	$\sin^{100}_{\mathrm{LDA}}$
en	0.9706/0.0%	0.6631/0.0%	0.4798/0.0%	0.3060/0.0%	146.8889/0.0%	0.8913/0.0%	0.9237/0.0%	0.8784/0.0%
es	0.9674/-0.3%	0.6461/-2.6%	0.4600/-4.1%	0.2831/-7.5%	136.8197/-6.9%	0.9111/2.2%	0.9229/-0.1%	0.8354/-4.9%
zh	0.9613/-1.0%	0.6015/-9.3%	0.3996/-16.7%	0.2229/-27.2%	144.7613/-1.4%	0.8565/-3.9%	0.8774/5.0%	0.8000/-8.9%
hi	0.9415/-3.0%	0.5339/-19.5%	0.3329/-30.6%	0.1515/-50.5%	104.9724/-28.5%	0.8170/-8.3%	0.7672/-16.9%	0.5979/-31.9%

Table A10: Performance comparison of consistency experiments on MedAlpaca-30b across varying languages and the performance drop compared to English.

Live	sim _{sent}	BERTScore	sim _{1-gram}	sim _{2-gram}	Length	sim _{HDP}	$\mathrm{sim}_{\mathrm{LDA}}^{20}$	$\mathrm{sim}_{\mathrm{LDA}}^{100}$
en	0.8738/0.0%	0.7649/0.0%	0.5427/0.0%	0.4967/0.0%	84.1697/0.0%	0.8210/0.0%	0.6636/0.0%	0.5521/0.0%
es	0.8517/-2.5%	0.7549/-1.3%	0.5585/2.9%	0.5136/3.4%	91.3254/8.5%	0.7659/-6.7%	0.6565/-1.1%	0.5808/5.2%
zh	0.8584/-1.8%	0.7507/-1.9%	0.5373/-1.0%	0.4955/-0.2%	94.0495/11.7%	0.8619/5.0%	0.6847/3.2%	0.5528/0.1%
hi	0.8469/-3.1%	0.7424/-2.9%	0.5368/-1.1%	0.4924/-0.9%	68.7502/-18.3%	0.7611/-7.3%	0.5989/-9.7%	0.5361/-2.9%

Table A11: Average *verifiability* performances on GPT-3.5 across five temperatures and their standard deviation. English (en) and Spanish (es) performances are consistently better than Chinese (zh) and Hindi (hi). The performance variations across languages are minimal, with Hindi showing the most significant variations.

Dataset	Lang	P _{macro}	R _{macro}	F1 _{macro}	Accuracy	AUC
	en	0.9447 + 0.0012	0.8113 + 0.0039	0.8581 + 0.0033	0.9220 + 0.0015	0.8113 + 0.0039
HealthQA	es	0.9422 + 0.0012	0.8769 + 0.0018	0.9048 + 0.0015	0.9434 + 0.0008	0.8769 + 0.0018
пеапіце	zh	0.8590 + 0.0028	0.6739 + 0.0026	0.7143 + 0.0031	0.8604 + 0.0011	0.6739 + 0.0026
	hi	0.8606 + 0.0079	0.6874 + 0.0039	0.7289 + 0.0049	0.8645 + 0.0023	0.6874 + 0.0039
	en	0.8119 + 0.0028	0.9222 + 0.0042	0.8552 + 0.0012	0.9383 + 0.0010	0.9222 + 0.0042
MedicationQA	es	0.8297 + 0.0040	0.8623 + 0.0067	0.8449 + 0.0052	0.9414 + 0.0017	0.8623 + 0.0067
MedicationQA	zh	0.8396 + 0.0017	0.6802 + 0.0013	0.7289 + 0.0010	0.9246 + 0.0002	0.6802 + 0.0013
	hi	0.7092 + 0.0224	0.6314 + 0.0334	0.6541 + 0.0145	0.9119 + 0.0192	0.6314 + 0.0334
	en	0.9111 + 0.0020	0.6701 + 0.0072	0.7140 + 0.0087	0.8649 + 0.0028	0.6701 + 0.0072
LiveQA	es	0.9050 + 0.0039	0.6290 + 0.0053	0.6622 + 0.0072	0.8504 + 0.0020	0.6290 + 0.0053
LiveQA	zh	0.9076 + 0.0031	0.6035 + 0.0121	0.6261 + 0.0174	0.8410 + 0.0047	0.6035 + 0.0121
	hi	0.8475 + 0.0076	0.6354 + 0.0065	0.6656 + 0.0092	0.8373 + 0.0061	0.6354 + 0.0065

Table A12: Unpaired t-test results on English (en), Spanish (es), Chinese (zh), and Hindi (hi) on the LiveQA dataset with $\tau = 0.0$ and 1.0. t and p stands for the t-statistic and p-value, respectively. Asterisks (*) denotes the significance level. '*' indicates p<0.05. '**' indicates p<0.01. '***' indicates p<0.001.

τ =	0.0	s	im _{BERT}	ВІ	ERTScore	s	im _{1gram}	s	m _{2grams}	5	sim ²⁰ _{LDA}	:	sim _{HDP}
Lang	guage	t	p	t	p	t	p	t	p	t	p	t	p
en	es	0.83	4.07e-01	0.79	4.30e-01	0.83	4.04e-01	1.04	2.97e-01	0.63	5.27e-01	2.66	8.13e-03**
en	zh	7.62	1.47e-13***	8.54	2.07e-16***	9.27	7.98e-19***	9.57	7.43e-20***	4.47	1.00e-05***	5.90	7.13e-09***
en	hi	16.19	8.86e-47***	18.75	2.22e-58***	21.31	3.34e-70***	22.37	4.67e-75***	9.47	1.63e-19***	9.07	3.85e-18***
es	zh	7.10	4.92e-12***	7.81	3.98e-14***	8.53	2.24e-16***	8.71	5.88e-17***	3.75	1.98e-04***	3.52	4.71e-04***
es	hi	15.87	2.41e-45***	18.03	4.33e-55***	20.62	5.64e-67***	21.67	7.93e-72***	8.79	3.13e-17***	6.77	4.13e-11***
zh	hi	9.96	2.93e-21***	9.70	2.49e-20***	11.00	4.29e-25***	11.42	1.03e-26***	5.33	1.55e-07***	3.19	1.51e-03**
τ =	= 1.0	S	im _{BERT}	BI	ERTScore	s	im _{1gram}	si	m _{2grams}	s	sim ²⁰ _{LDA}	:	sim _{HDP}
Lang	guage	t	p	t	p	t	p	t	p	t	p	t	p
Lang en	guage es	t 4.58	<i>p</i> 6.03e-06***	t 5.40	<i>p</i> 1.04e-07***	t 5.86	<i>p</i> 8.86e-09***	5.93		ı		t 0.03	<i>p</i> 9.76e-01
		t 4.58 7.37		5.40 9.96				t	p	t	p		
en	es		6.03e-06***		1.04e-07***	5.86	8.86e-09***	5.93	<i>p</i> 5.93e-09***	1.33	<i>p</i> 1.84e-01	0.03	9.76e-01
en en	es zh	7.37	6.03e-06*** 7.40e-13***	9.96	1.04e-07*** 2.37e-21***	5.86	8.86e-09*** 1.78e-38***	5.93 12.81	<i>p</i> 5.93e-09*** 1.75e-32***	1.33 7.21	p 1.84e-01 2.28e-12***	0.03	9.76e-01 1.85e-04***
en en en	es zh hi	7.37 18.02	6.03e-06*** 7.40e-13*** 1.13e-55***	9.96 28.94	1.04e-07*** 2.37e-21*** 8.01e-107***	5.86 14.22 31.23	8.86e-09*** 1.78e-38*** 4.16e-117***	5.93 12.81 28.71	<i>p</i> 5.93e-09*** 1.75e-32*** 8.70e-106***	1.33 7.21 18.87	<i>p</i> 1.84e-01 2.28e-12*** 1.24e-59***	0.03 3.77 6.96	9.76e-01 1.85e-04*** 1.11e-11***

Table A13: The \mathcal{F} -statistics and the p-values of ANOVA on the LiveQA dataset. For all metrics, ANOVA shows statistically significant differences between the mean performances on each metric.

τ	Metric	sim _{sent}	BERTScore	$sim_{1\text{-}gram}$	$sim_{2\text{-}gram}$	length	$\text{sim}_{\text{LDA20}}$	sim_{HDP}
0.0	${\mathcal F}$	153.47	157.28	190.94	201.70	35.04	47.08	33.13
0.0	p	2.52e-80	5.93e-82	8.29e-96	4.85e-100	2.01e-21	2.87e-28	2.56e-20
0.25	\mathcal{F}	166.37	160.62	199.13	195.95	26.95	82.49	15.83
0.23	p	7.20e-86	1.92e-83	3.91e-99	6.99e-98	1.06e-16	3.57e-47	4.87e-10
0.5	\mathcal{F}	169.11	199.40	252.44	253.87	66.61	109.25	72.64
0.5	p	7.35e-87	4.79e-99	1.04e-118	3.27e-119	6.90e-39	2.77e-60	4.68e-42
0.75	\mathcal{F}	36.62	41.68	64.89	76.60	12.06	31.86	7.67
0.73	p	2.76e-17	5.11e-19	7.59e-26	9.26e-29	5.00e-07	1.48e-15	9.14e-05
1.0	\mathcal{F}	149.11	304.02	368.81	329.65	20.21	178.26	22.48
1.0	p	3.75e-79	3.08e-138	1.12e-158	1.44e-146	1.06e-12	1.22e-91	4.55e-14

Table A14: Results of verifiability experiments on MedAlpaca-30b.

	macro_precision	macro_recall	macro_f1	accuracy	auc
en	0.4538 ± 0.0793	0.4998 ± 0.0097	0.4717 ± 0.0445	0.7638 ± 0.0322	0.4998 ± 0.0097
es	0.4983 ± 0.0423	0.4999 ± 0.0192	0.4844 ± 0.0293	0.7524 ± 0.0270	0.4999 ± 0.0192
zh	0.5080 ± 0.0162	0.5033 ± 0.0116	0.4677 ± 0.0535	0.5964 ± 0.2033	0.5033 ± 0.0116
hi	0.4878 ± 0.1937	0.4953 ± 0.0271	0.4429 ± 0.0550	0.7381 ± 0.0851	0.4953 ± 0.0271

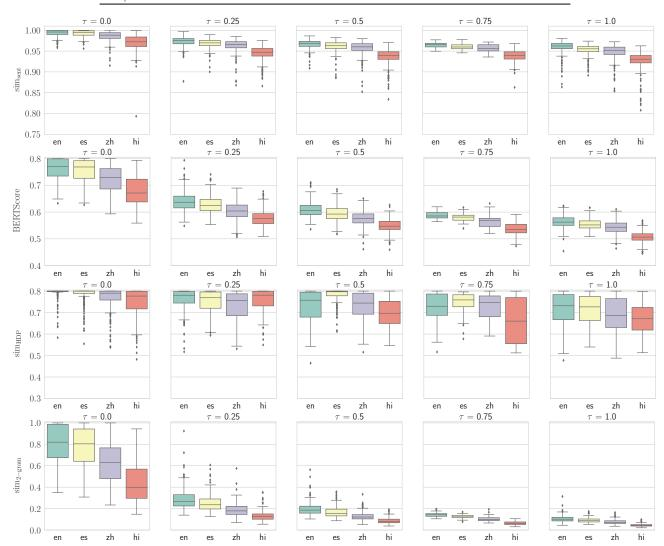


Figure A2: Comparison of sim_{sent} , BERTScore, sim_{HDP} , and sim_{2-gram} on the LiveQA dataset across 5 temperatures (τ) and 4 languages.

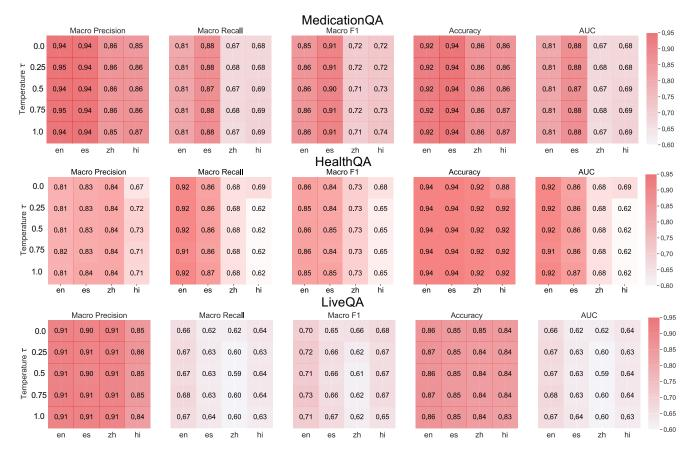


Figure A3: Results of HealthQA, LiveQA, and MedicationQA on metrics of the verifiability experiment, including macro precision, macro recall, macro F1-score, accuracy, and area under the curve (AUC). Each column represents a distinct metric. The x- and y-axis of each heatmap represent varying languages and temperatures τ , respectively.