# arXiv:2310.10934v2 [cond-mat.stat-mech] 17 Jan 2024

# Optimizing the random search of a finite-lived target by a Lévy flight

Denis Boyer<sup>1</sup>,\* Gabriel Mercado-Vásquez<sup>2</sup>,<sup>†</sup> Satya N. Majumdar<sup>3</sup>,<sup>‡</sup> and Grégory Schehr<sup>4</sup>§

<sup>1</sup>Instituto de Física, Universidad Nacional Autónoma de México, Ciudad de México 04510, México

<sup>2</sup>Pritzker School of Molecular Engineering, University of Chicago, Chicago, IL, 60637, USA

<sup>3</sup>LPTMS, CNRS, Univ. Paris-Sud, Université Paris-Saclay, 91405 Orsay, France and

Sorbonne Université, Laboratoire de Physique Théorique et Hautes Energies,

CNRS UMR 7589, 4 Place Jussieu, 75252 Paris Cedex 05, France

(Dated: January 19, 2024)

In many random search processes of interest in chemistry, biology or during rescue operations, an entity must find a specific target site before the latter becomes inactive, no longer available for reaction or lost. We present exact results on a minimal model system, a one-dimensional searcher performing a discrete time random walk or Lévy flight. In contrast with the case of a permanent target, the capture probability and the conditional mean first passage time can be optimized. The optimal Lévy index takes a non-trivial value, even in the long lifetime limit, and exhibits an abrupt transition as the initial distance to the target is varied. Depending on the target lifetime, this transition is discontinuous or continuous, separated by a non-conventional tricritical point. These results pave the way to the optimization of search processes under time constraints.

Random search processes are ubiquitous in nature, such as animals searching for food [1, 2], rescue operations looking for survivors after a shipwreck [3, 4] or even searches for a lost object like a key or a wallet. In typical search models, one considers the targets to be "immortal", *i.e.*, they do not disappear after a certain time. During the last decades, several models of random search of infinitely lived targets have been studied. The most popular among them is the search by a random walker, either diffusive or performing Lévy flights where the jumps are long-ranged. Several strategies have been incorporated to make the search by a random walker optimal. Lévy walks with certain exponent values can maximize the capture rate by a forager of dispersed resources [5–12]. Another well known strategy is the intermittent search process where short range and long range moves alternate to locate a single target [13, 14]. A popular model that has received much attention in recent years is a resetting random walker, where the walker goes back to its starting point with a finite probability after every step and restarts the search process [15–22]. In this case, it turns out that the mean time to find an infinitely lived target can be minimized by choosing an optimal resetting probability [15, 16, 21, 23–32]. This fact has also been verified in recent experiments in optical traps [33–35].

However, there are many instances where the target has a finite but random lifetime. For instance, ripe fruits in a tree rot in a few days. The lifetime of a fruit is typically random since it depends on the nature of the tree and the weather [36]. Similarly, after a shipwreck, a survivor can last in the water only a finite amount of time, which is random as it depends on the general health of the person and sea conditions [37]. Inside a cell, target sites along the DNA are often blocked for long periods of time, which gives a limited random time to the transcription factors to bind to them [38–40]. In many examples, the searcher has to capture the target before it disappears or

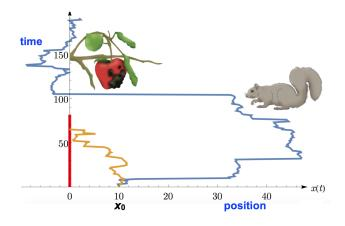


FIG. 1. A searcher, performing a Lévy flight in onedimension, is looking for a non-permanent target (*i.e.*, a ripe fruit) located at the origin. At each time step, the target (in red) stays active with probability a < 1, while the searcher performs a random step. If the searcher finds the target in the active state, the search is successful (orange trajectory). In contrast, if the target dies (rots) before being found by the searcher, the search is unsuccessful (blue trajectory).

dies. Alternatively, in a dual view, one can consider the target as permanent and the walker with a strong time constraint, as an aerial rescue vehicle having a limited flight time [41]. The termination of the search at a random time also appears in the context of foraging theory, where a searcher abandons a patch at any time with a certain give up probability [42]. For a mortal searcher performing a lattice random walk [43] or Brownian motion [44], the capture probability and conditional mean first-passage time cannot be optimized, or only with an infinite diffusion coefficient. If a resetting mechanism is further implemented, though, a non-zero resetting rate can be optimal provided the mortality rate is not too high [45, 46].

A general question then is: is there any way to optimize the search success for a non-permanent target with a random lifetime? A natural generalization of the Brownian case is to investigate the search by a Lévy flight with a Lévy exponent  $0 < \mu < 2$ . One can then ask whether there is an optimal value of  $\mu$  that minimizes the conditional search time or, alternatively, maximizes the capture probability of the mortal target. In this Letter, we address this problem for a one-dimensional Lévy flight (see Fig. 1). In our model, the target is fixed at the origin and its lifetime n is distributed geometrically via  $p(n) = (1 - a) a^n$  where 0 < a < 1, i.e., at each discrete step, the target dies with probability 1-a and keeps alive with the complementary probability a. We assume that the Lévy searcher starts from  $x_0 > 0$  and subsequently evolves in discrete time via

$$x_n = x_{n-1} + \eta_n \tag{1}$$

where  $\eta_n$ 's are independent and identically distributed jump variables, each distributed via the probability distribution function  $f(\eta)$ , which we assume to be symmetric and continuous with a power-law tail  $\propto 1/|\eta|^{1+\mu}$ where  $\mu \in (0, 2)$ . Note that both parameters  $x_0$  and a are given numbers and the searcher has no control in optimizing with respect to them. Thus the only parameter that the searcher has in her disposal to optimize is  $\mu$ , since it is associated with her motion. The search is successful only if the walker crosses the origin for the first time (takes  $x_n < 0$ ) while the target is still alive. We characterize the search success by two different observables: (i)the capture probability of the target and (ii) the conditional mean first-passage time (CMFPT), *i.e.*, the mean search time conditioned to finding the target alive. We find that, for fixed  $x_0$  and a, these two quantities can be optimized by varying the Lévy index  $\mu$ . The two optimal parameters  $\mu_{cap}^{\star}(x_0, a)$  and  $\mu_{FP}^{\star}(x_0, a)$  exhibit very rich phase diagrams in the  $(x_0, a)$  plane.

Our results, obtained analytically and numerically, are summarized schematically in Fig. 2 for the capture probability. For any fixed  $a < a_1 = 2 e (\sqrt{15} - 2)/11 =$  $0.925690\ldots$ , the index  $\mu^{\star}_{cap}(x_0, a)$  decreases monotonically as a function of  $x_0$ , and jumps to zero abruptly at a critical value  $x_0 = x_c(a)$ . This signals a firstorder transition. In contrast, for any  $a > a_1$ ,  $\mu_{cap}^{\star}(x_0, a)$ again decreases with  $x_0$  but vanishes continuously at  $x_c(a)$ , signaling a second-order transition. In the case  $a > a_1$ , the critical value  $x_c(a)$  freezes to a constant value  $x_c(a) = x_m = 0.561459...$  Thus  $(x_m, a_1)$ , shown by a red dot in Fig. 2, is a tricritical point that sits at the junction of a 1<sup>st</sup> and 2<sup>nd</sup>-order transition. The green line  $x_0 \rightarrow 0$  is obtained analytically in the Supplemental Material [47]. A qualitatively similar diagram can be drawn for  $\mu_{FP}^{\star}(x_0, a)$ , with a tricritical point at a slightly larger value  $a_2 = 0.973989 \dots [47]$ .

Both observables, the capture probability and the CMFPT, can be related to one fundamental quantity

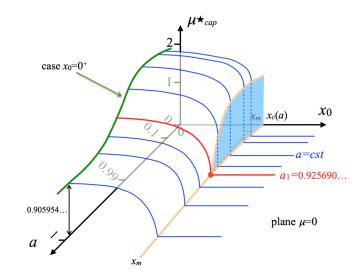


FIG. 2. Schematic phase diagram of the optimal Lévy index  $\mu_{cap}^*$  in the  $(x_0, a)$  plane. For fixed a, as a function of  $x_0$ , the optimal  $\mu_{cap}^*$  undergoes a first-order transition at  $x_0 = x_c(a)$  (for  $a < a_1$ ) which changes to a 2<sup>nd</sup>-order transition for  $a > a_1$ . The critical line  $x_c(a)$  freezes to  $x_m = 0.561459...$  for  $a > a_1$ . The point that separates the first-order and second-order transitions is a tricritical point (shown by the red dot).

 $Q_{\mu}(x_0, n)$  associated with the random walk, denoting the probability that a Lévy walker with index  $\mu$ , starting at  $x_0 \geq 0$ , does not cross 0 up to step n [48–57]. Consequently,  $Q_{\mu}(x_0, n-1) - Q_{\mu}(x_0, n)$  is the probability that the Lévy flight crosses the origin for the first time at the n-th step, with  $Q_{\mu}(x_0, n = 0) = 1$ . Thus for the target to be captured at the n-th step, it has to remain alive at least up to step n-1, which occurs with probability  $a^{n-1}$ . Therefore the capture probability  $C_{\mu}(x_0, a)$ , defined as the probability that the searcher starting at  $x_0$  finds the target before the latter becomes inactive, is given by  $C_{\mu}(x_0, a) = \sum_{n=1}^{\infty} a^{n-1} [Q_{\mu}(x_0, n-1) - Q_{\mu}(x_0, n)]$ . This sum can be rewritten as

$$C_{\mu}(x_0, a) = \frac{1 - (1 - a)\widetilde{Q}_{\mu}(x_0, s = a)}{a}, \qquad (2)$$

where  $\widetilde{Q}_{\mu}(x_0, s) \equiv \sum_{n=0}^{\infty} s^n Q_{\mu}(x_0, n)$  is the generating function of  $Q_{\mu}(x_0, n)$ . Similarly, the CMFPT  $T_{\mu}(x_0, a)$ , the mean time taken by the successful trajectories to locate the target [44], can be expressed as  $T_{\mu}(x_0, a) = \sum_{n=1}^{\infty} na^{n-1} [Q_{\mu}(x_0, n-1) - Q_{\mu}(x_0, n)] / C_{\mu}(x_0, a)$ ,

where  $C_{\mu}(x_0, a)$  acts as a normalization factor. This can also be rewritten again in terms of the generating function of the survival probability

$$T_{\mu}(x_0, a) = a \frac{\partial}{\partial a} \ln \left[ 1 - (1 - a) \widetilde{Q}_{\mu}(x_0, s = a) \right].$$
(3)

Thus to analyze either  $C_{\mu}(x_0, a)$  or  $T_{\mu}(x_0, a)$ , we need the generating function  $\widetilde{Q}_{\mu}(x_0, s)$  for Lévy flights. Unfortunately, there is no simple expression for  $\widetilde{Q}_{\mu}(x_0, s)$ .

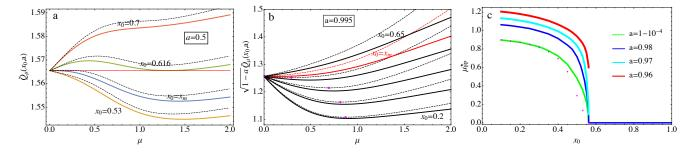


FIG. 3. (a) Discontinuous transition with short-lived targets (a = 0.5): numerical  $\tilde{Q}_{\mu}(x_0, a)$  vs.  $\mu$  for different starting positions close to  $x_m$ . (b) Continuous transition for long-lived targets (a close to 1):  $\sqrt{1-a}\tilde{Q}_{\mu}(x_0, a)$  as a function of  $\mu$  and for several  $x_0$ around  $x_m$ . In (a) and (b) the dotted lines represent the concavity approximation (12). (c) Optimal exponent for the CMFPT as a function of  $x_0$  for various a. Below  $a_2 = 0.973989...$  the transition is discontinuous (a = 0.97), while it is continuous above (a = 0.98). The dots correspond to the minima in (b). The index  $\mu^*_{cap}(x_0, a)$  has analogous variations near  $a_1$ .

However its Laplace transform with respect to  $x_0$  is given by the exact Pollaczek-Spitzer formula [48, 50],

$$\int_0^\infty \widetilde{Q}_\mu(x_0,s) \, e^{-\lambda x_0} dx_0 = \frac{1}{\lambda \sqrt{1-s}} \varphi(\lambda,s) \tag{4}$$

with 
$$\varphi(\lambda, s) = \exp\left[-\frac{\lambda}{\pi} \int_0^\infty \frac{\ln[1 - s\hat{f}(k)]}{\lambda^2 + k^2} dk\right]$$
, (5)

where  $\hat{f}(k) = \int_{-\infty}^{\infty} f(\eta) e^{ik\eta} d\eta$  is the Fourier transform of the step distribution. Here we will focus on Lévy stable jump distribution, with  $\hat{f}(k) = e^{-|k|^{\mu}}$  with  $0 < \mu \leq 2$ .

With an infinite-lived target (a = 1), recall that  $C_{\mu} = 1$ , owing to the recurrence property of 1*d* random walks, while  $T_{\mu} = \infty$ , independently of  $x_0$  and  $f(\eta)$  [58]. Hence, there is no option of optimizing them by varying  $\mu$ . However, for a finite-lived target where a < 1, both quantities become nontrivial functions of  $\mu$  and can be optimized by choosing  $\mu$  appropriately with optimal values  $\mu_{cap}^{\star}(x_0, a)$  and  $\mu_{FP}^{\star}(x_0, a)$ . One finds that, even for short-lived targets,  $C_{\mu}$  at optimality can be larger than the maximal value 1/2 that could be achieved by a naive ballistic strategy (see [47]).

In order to maximize the capture probability in Eq. (2) by varying  $\mu$ , for fixed  $x_0$  and a, it turns out that we need to minimize  $\widetilde{Q}_{\mu}(x_0, s = a)$  with respect to  $\mu$ . We will study the exact relation in Eq. (4), both analytically in certain limits and numerically by inverting the Laplace transform in Eq. (4) using the Gaver-Stehfest method [59, 60], which we explain in [47].

We start by plotting the numerically obtained  $\widetilde{Q}_{\mu}(x_0, a)$  as a function of  $\mu$ , for fixed  $x_0$  and a. In Fig. 3a we show the data for a = 0.5 and four different values of  $x_0$ . For small  $x_0$ , the curve has a single minimum at a nonzero value of  $\mu_{cap}^{\star}(x_0, a)$ , while there is a local maximum at  $\mu = 0$ . As  $x_0$  increases to some value  $x_m$ , the derivative of  $\widetilde{Q}_{\mu}(x_0, a)$  with respect to  $\mu$  at  $\mu = 0^+$  [61] vanishes, *i.e.*,  $\partial_{\mu}\widetilde{Q}_{\mu}(x_m, a)\Big|_{\mu=0} = 0$ . This value of  $x_m$  can be determined analytically [see Eq. (7) below] and is given by  $x_m = e^{-\gamma_E} = 0.561459\ldots$ , where

 $\gamma_E$  is the Euler constant. When  $x_0$  slightly exceeds  $x_m$ , the curve has two minima: one at  $\mu = 0^+$  and one at  $\mu = \mu_{cap}^*(x_0, a)$ , but the value at  $\mu = 0^+$  is higher. This situation persists for  $x_m < x_0 < x_c(a)$ . When  $x_0$  exceeds  $x_c(a)$ , the local minimum at  $\mu = 0^+$  becomes the global one and  $\mu_{cap}^*(x_0, a)$  drops to  $0^+$ , triggering a first-order transition. The point  $x_c(a)$  is thus determined by

$$\partial_{\mu}\widetilde{Q}_{\mu}(x_{c},a)\Big|_{\mu^{\star}_{cap}(x_{c})} = 0, \quad \widetilde{Q}_{\mu}(x_{c},a)\Big|_{\mu^{\star}_{cap}(x_{c})} = q_{0}, \quad (6)$$

where  $q_0 \equiv \widetilde{Q}_{\mu=0}(x_c, a)$ . From Eq. (4),  $q_0 = 1/\sqrt{(1-a)(1-ae^{-1})}$ , independent of the position (see [47]). This scenario presented above for a = 0.5 continues to hold up to  $a = a_1 \approx 0.926$ .

For  $a > a_1$ , a different scenario occurs as displayed in Fig. 3b where again  $\tilde{Q}_{\mu}(x_0, a)$  is plotted as a function of  $\mu$  for different values of  $x_0$ . In contrast to Fig. 3a, the curves always have a single minimum at  $\mu = \mu_{cap}^{\star}(x_0, a)$ that decreases continuously to  $0^+$  as  $x_0$  approaches a critical value  $x_c(a) = x_m$ , signaling a second-order phase transition. Thus the first and second-order phase transitions merge at  $a = a_1$ , making it a tricritical point. These numerical observations lead to the phase diagram presented in Fig. 2.

The CMFPT exhibits the same qualitative features as above, with a tricritical point now located at  $a = a_2 \approx$ 0.974... In Fig. 3c, we plot  $\mu_{FP}^*(x_0, a)$  as a function of  $x_0$  for four different values of a close to  $a_2$ . The jump discontinuity at  $x_0 = x_c(a)$  is finite for  $a < a_2$  while it vanishes for  $a \ge a_2$ , confirming indeed that  $(x_0 =$  $x_m, a = a_2)$  is a tricritical point for  $\mu_{FP}^*(x_0, a)$  in the  $(x_0, a)$  plane.

We show how  $a_1$  and  $a_2$  can be computed analytically using a standard Landau-like expansion well known in critical phenomena. There, by expanding the free energy in powers of the order parameter, the Landau theory gives access to the phase diagram close to a continuous critical/tricritical point. Here we follow the same spirit with  $\mu$  playing the role of the "order parameter". We then expand  $\tilde{Q}_{\mu}$  in powers of  $\mu$  near  $\mu = 0^+$ :  $\tilde{Q}_{\mu}(x_0, a) = q_0 + q_1\mu + q_2\mu^2/2! + q_3\mu^3/3! + q_4\mu^4/4! + \dots$ , where the dependence of the  $q_i$ 's on  $x_0$  and a is implicit. Depending on these parameters, the signs of  $q_i$ 's in this expansion may change, leading either to a first or second order transition and also to the possibility of a tricritical point. In the standard Landau's theory with a positive order parameter it is enough to keep terms up to order  $O(\mu^3)$  and a tricritical point occurs when  $q_1 = q_2 = 0$ while  $q_3 > 0$  [62] (see also [63] in the context of stochastic resetting). However, in our case, the dependence of  $q_i$ 's on  $x_0$  and a are such that this standard scenario is not realized and one needs to keep terms up to order  $O(\mu^4)$ . From Eq. (4), we show that [47]

$$q_1 = \frac{ae^{-1}}{2\sqrt{1-a}(1-ae^{-1})^{3/2}}(\ln x_0 + \gamma_E)$$
(7)

$$q_2 = \frac{3\sqrt{ea^2}}{4\sqrt{1-a(e-a)^{5/2}}} (\ln x_0 + \gamma_E)^2 .$$
 (8)

For  $x_0 < x_m = e^{-\gamma_E}$ , we have  $q_1 < 0$  and  $q_2 > 0$ . In contrast, for  $x_0 > x_m$ , we have both  $q_1, q_2 > 0$  and both of them vanish simultaneously at  $x_0 = x_m$ , for any a. The tricritical point thus occurs when  $q_3(x_m, a)$  changes sign. We have [47]

$$q_3(x_m, a) = \frac{a\sqrt{eK}}{8\sqrt{1-a(e-a)^{7/2}}} (11a^2 + 8ea - 4e^2) , \quad (9)$$

where  $K = 2\zeta(3) = 2.40411...$  Thus  $q_3(x_m, a) < 0$  for  $a < a_1$  where  $a_1 = 2e(\sqrt{15} - 2)/11$  is the unique root of  $11a^2 + 8ea - 4e^2 = 0$  in (0, 1). At the transition point  $x_0 = x_c(a)$  and for  $a < a_1$ , since  $q_3 < 0$ , we need to keep terms up to order  $O(\mu^4)$  (assuming that  $q_4 > 0$  in the Landau expansion). From Eqs. (6), the first-order jump discontinuity  $\Delta(a) \equiv \mu^*_{cap}(x_c(a), a)$  is given by [47]

$$\Delta(a) = \frac{2}{3q_4} \left( 2|q_3| + \sqrt{4q_3^2 - 9q_2q_4} \right) \Big|_{x_0 = x_c(a)} , \quad (10)$$

This discontinuity vanishes when  $q_3 \rightarrow 0$  and  $q_2 \rightarrow 0$ which occurs at the point  $(x_0 = x_m, a = a_1)$ , indicating that this is a tricritical point. If  $a > a_1$  then  $q_2 > 0$  and  $q_3 > 0$ : when  $q_1$  changes sign (always at  $x_0 = x_m$ ), a  $2^{nd}$  order transition occurs. Hence  $x_c(a)$  freezes to  $x_m$  for  $a > a_1$ . A similar Landau-like expansion can be carried out exactly for the CMFPT, which leads to the same qualitative conclusions, with  $a_2 = 0.973989...$  [47].

As mentioned before, for a permanent target (a = 1), there is no optimal strategy since the capture probability is 1 and the CMFPT infinite, irrespective of  $\mu$ . However, surprisingly, for long-lived targets, there is a nontrivial optimal strategy characterized by the same  $\mu_{cap}^* = \mu_{FP}^*$  for both observables. As  $a \to 1$ , Eqs. (4) and (3) imply  $\tilde{Q}_{\mu}(x_0, a) \approx g_{\mu}(x_0)/\sqrt{1-a}$  and  $T_{\mu(x_0,a)} \approx g_{\mu}(x_0)/(2\sqrt{1-a})$ , where  $g_{\mu}(x_0)$  is independent of a. Hence, both the capture probability and the CMFPT are optimized by minimizing  $g_{\mu}(x_0)$  with respect to  $\mu$ . Since the expression of  $g_{\mu}(x_0)$  is complicated, it is hard to obtain the full functional form of  $\mu_{cap}^* = \mu_{FP}^*$  for all  $x_0$ . However, close to the transition point  $x_m$ , where  $\mu_{cap}^*$  is expected to be small due to the continuous transition,  $g_{\mu}$  directly follows from the small  $\mu$  expansion of  $Q_{\mu}$  above. Using Eqs. (7) and (9), we obtain exactly to leading order for small  $(x_m - x_0)/x_m$ 

$$\mu_{cap}^* = \mu_{FP}^* \approx A \left(\frac{x_m - x_0}{x_m}\right)^{1/2} , \ x_0 < x_m , \quad (11)$$

where  $A = 2(e-1)/\sqrt{\zeta(3)(11+8e-4e^2)} = 1.7549...$ (see SM [47] for more details). This shows that the limit  $a \to 1$  does allow an optimization with respect to  $\mu$ .

So far, we have analyzed the exact formula in Eq. (4) in the small  $\mu$  limit. When  $a \to 1$  and  $x_0 \to 0$ , far from  $x_m$ , a small  $x_0$  expansion in [47] gives  $\mu_{cap}^* \to 0.905954...$ , as indicated in Fig. 2. But to obtain analytically the full curves in Figs. 3a and 3b, as a function of  $\mu$ from Eq. (4) for any  $(x_0, a)$  is extremely hard. Yet, we have found a concavity approximation allowing a very accurate analytical estimate of  $\tilde{Q}_{\mu}(x_0, a)$ . Starting from the concavity of the logarithm, we approximate  $\sum_i w_i \ln(r_i) \approx \ln(\sum_i w_i r_i)$  for any set of positive reals  $r_i$ and normalized weights  $\sum_i w_i = 1$ . With this, one can perform the inverse Laplace transform in Eq. (4) and deduce the general expression

$$\widetilde{Q}_{\mu,approx}(x_0,s) = \frac{1}{\sqrt{1-s}} e^{-\frac{1}{\pi} \int_0^\infty \ln[1-s\widehat{f}(k)] \frac{\sin(kx_0)}{k} dk} ,$$
(12)

where we have used the identity  $\mathcal{L}^{-1}[k/(\lambda^2 + k^2)] = \sin(kx_0)$  for  $x_0 > 0$  (see also [47]). Eq. (12) is easy to evaluate numerically. Interestingly, the first two terms of its small  $\mu$  expansion coincide with the exact expressions  $q_0$  and  $q_1$  above, as well as the first terms of its small  $x_0$ expansion [47]. Consequently, Eq. (12) gives the correct slope-change point  $x_m$  and also captures qualitatively the order of the transitions (see the dashed lines in Figs. 3a and 3b), along with the existence of a tricritical point.

We conclude with the remark that this problem of a finite-lived target is reminiscent of a Lévy flight subject to resetting with a probability r to its initial position. The mean first-passage time (MFPT) to find a permanent target at the origin was computed for the resetting Lévy flight [56] where the walker has two parameters  $\mu$  and r that can be used to optimize the MFPT (see also [64] for a related problem). Indeed, the optimal pair  $(\mu^*, r^*)$  was computed and found to undergo a first-order transition at a critical value of the initial distance  $x_0$  from the target. This is rather different from our problem where the Lévy flight has only a single parameter  $\mu$ , which it can vary to optimize the MFPT. In our model, the walker has no control over the parameter a associated with the lifetime of the target. Hence, here we optimize the search strategy by varying only  $\mu$  for *fixed* a, which leads to a new phase diagram with a tricritical point.

In summary, we have studied a simple model of a Lévy flight of index  $\mu$  in one-dimension searching for a *finite-lived* target at the origin with mean lifetime 1/(1-a). We have shown that the capture probability of the target can be maximized by choosing an optimal  $\mu_{cap}^{\star}$  for fixed a and  $x_0$  (where  $x_0$  denotes the initial distance from the target). The presence of a finite life-time leads to a very rich and nontrivial phase diagram for  $\mu_{cap}^{\star}$  in the  $(x_0, a)$  plane. This work opens up many interesting possibilities for future works. For instance, it would be interesting to find the optimal strategy in higher dimensions, for multiple Lévy flights and for the case where the distribution of the target lifetime is non-exponential.

DB acknowledges support from the LPTMS at the Université Paris-Saclay (France) and from CONACYT (Mexico) grant Ciencia de Frontera 2019/10872. We thank Lya Naranjo for illustration support in Fig. 1.

- \* boyer@fisica.unam.mx
- <sup>†</sup> gabrielmv.fisica@gmail.com
- <sup>‡</sup> satya.majumdar@universite-paris-saclay.fr
- <sup>§</sup> gregory.schehr@u-psud.fr
- F. Bartumeus and J. Catalan, Optimal search behavior and classic foraging theory, Journal of Physics A: Mathematical and Theoretical 42, 434002 (2009).
- [2] G. M. Viswanathan, M. G. da Luz, E. P. Raposo, and H. E. Stanley, *The physics of foraging: an introduction* to random searches and biological encounters (Cambridge University Press, 2011).
- [3] M. Serra, P. Sathe, I. Rypina, A. Kirincich, S. D. Ross, P. Lermusiaux, A. Allen, T. Peacock, and G. Haller, Search and rescue at sea aided by hidden flow structures, Nature Communications 11, 2525 (2020).
- [4] V. Kosmas, M. Acciaro, and M. Besiou, Saving migrants' lives at sea: Improving search and rescue operations, Production and Operations Management **31**, 1872 (2022).
- [5] M. F. Shlesinger and J. Klafter, Lévy walks versus Lévy flights, in On growth and form: Fractal and non-fractal patterns in physics (Springer, 1986) pp. 279–283.
- [6] G. M. Viswanathan, S. V. Buldyrev, S. Havlin, M. G. E. da Luz, E. P. Raposo, and H. E. Stanley, Optimizing the success of random searches, Nature 401, 911 (1999).
- [7] F. Bartumeus and S. A. Levin, Fractal reorientation clocks: Linking animal behavior to statistical patterns of search, Proceedings of the National Academy of Sciences 105, 19072 (2008).
- [8] N. Levernier, J. Textor, O. Bénichou, and R. Voituriez, Inverse square Lévy walks are not optimal search strategies for  $d \ge 2$ , Physical Review Letters **124**, 080601 (2020).
- [9] S. V. Buldyrev, E. P. Raposo, F. Bartumeus, S. Havlin, F. R. Rusch, M. G. E. da Luz, and G. M. Viswanathan, Comment on "Inverse square Lévy walks are not optimal search strategies for  $d \ge 2$ ", Physical Review Letters **126**, 048901 (2021).
- [10] N. Levernier, J. Textor, O. Bénichou, and R. Voituriez,

Reply to "Comment on 'Inverse square Lévy walks are not optimal search strategies for  $d \ge 2$ "', Physical Review Letters **126**, 048902 (2021).

- [11] B. Guinard and A. Korman, Intermittent inverse-square Lévy walks are optimal for finding targets of all sizes, Science Advances 7, eabe8211 (2021).
- [12] A. Clementi, F. d'Amore, G. Giakkoupis, and E. Natale, Search via parallel Lévy walks on Z<sup>2</sup>, in *Proceedings of* the 2021 ACM Symposium on Principles of Distributed Computing (2021) pp. 81–91.
- [13] G. Oshanin, H. Wio, K. Lindenberg, and S. Burlatsky, Intermittent random walks for an optimal search strategy: one-dimensional case, Journal of Physics: Condensed Matter 19, 065142 (2007).
- [14] O. Bénichou, C. Loverdo, M. Moreau, and R. Voituriez, Intermittent search strategies, Reviews of Modern Physics 83, 81 (2011).
- [15] M. R. Evans and S. N. Majumdar, Diffusion with stochastic resetting, Physical Review Letters 106, 160601 (2011).
- [16] M. R. Evans and S. N. Majumdar, Diffusion with optimal resetting, Journal of Physics A: Mathematical and Theoretical 44, 435001 (2011).
- [17] S. Reuveni, M. Urbakh, and J. Klafter, Role of substrate unbinding in Michaelis–Menten enzymatic reactions, Proceedings of the National Academy of Sciences 111, 4391 (2014).
- [18] E. Roldán, A. Lisica, D. Sánchez-Taltavull, and S. W. Grill, Stochastic resetting in backtrack recovery by RNA polymerases, Physical Review E 93, 062411 (2016).
- [19] A. Pal and S. Reuveni, First passage under restart, Physical Review Letters 118, 030603 (2017).
- [20] A. Falcón-Cortés, D. Boyer, L. Giuggioli, and S. N. Majumdar, Localization transition induced by learning in random searches, Physical Review Letters **119**, 140603 (2017).
- [21] M. R. Evans, S. N. Majumdar, and G. Schehr, Stochastic resetting and applications, Journal of Physics A: Mathematical and Theoretical 53, 193001 (2020).
- [22] A. Pal, S. Kostinski, and S. Reuveni, The inspection paradox in stochastic resetting, Journal of Physics A: Mathematical and Theoretical 55, 021001 (2022).
- [23] M. R. Evans and S. N. Majumdar, Diffusion with resetting in arbitrary spatial dimension, Journal of Physics A: Mathematical and Theoretical 47, 285001 (2014).
- [24] A. Pal, A. Kundu, and M. R. Evans, Diffusion under time-dependent resetting, Journal of Physics A: Mathematical and Theoretical 49, 225001 (2016).
- [25] S. Reuveni, Optimal stochastic restart renders fluctuations in first passage times universal, Physical Review Letters 116, 170601 (2016).
- [26] M. Montero and J. Villarroel, Directed random walk with random restarts: The Sisyphus random walk, Physical Review E 94, 032132 (2016).
- [27] U. Bhat, C. De Bacco, and S. Redner, Stochastic search with Poisson and deterministic resetting, Journal of Statistical Mechanics: Theory and Experiment 2016, 083401 (2016).
- [28] G. Mercado-Vásquez, D. Boyer, S. N. Majumdar, and G. Schehr, Intermittent resetting potentials, Journal of Statistical Mechanics: Theory and Experiment 2020, 113203 (2020).
- [29] P. C. Bressloff, Diffusive search for a stochastically-gated target with resetting, Journal of Physics A: Mathematical

and Theoretical 53, 425001 (2020).

- [30] B. De Bruyne, S. N. Majumdar, and G. Schehr, Optimal resetting Brownian bridges via enhanced fluctuations, Physical Review Letters 128, 200603 (2022).
- [31] G. Mercado-Vásquez, D. Boyer, and S. N. Majumdar, Reducing mean first passage times with intermittent confining potentials: a realization of resetting processes, Journal of Statistical Mechanics: Theory and Experiment 2022, 093202 (2022).
- [32] M. Biroli, S. N. Majumdar, and G. Schehr, Critical number of walkers for diffusive search processes with resetting, Physical Review E 107, 064141 (2023).
- [33] O. Tal-Friedman, A. Pal, A. Sekhon, S. Reuveni, and Y. Roichman, Experimental realization of diffusion with stochastic resetting, The Journal of Physical Chemistry Letters 11, 7350 (2020).
- [34] B. Besga, A. Bovon, A. Petrosyan, S. N. Majumdar, and S. Ciliberto, Optimal mean first-passage time for a Brownian searcher subjected to resetting: experimental and theoretical results, Physical Review Research 2, 032029(R) (2020).
- [35] F. Faisant, B. Besga, A. Petrosyan, S. Ciliberto, and S. N. Majumdar, Optimal mean first-passage time of a Brownian searcher with resetting in one and two dimensions: experiments, theory and numerical tests, Journal of Statistical Mechanics: Theory and Experiment **2021**, 113203 (2021).
- [36] K. R. Janmaat, R. W. Byrne, and K. Zuberbühler, Primates take weather into account when searching for fruits, Current Biology 16, 1232 (2006).
- [37] P. Tikuisis, Prediction of survival time at sea based on observed body cooling rates, Aviation, Space, and Environmental Medicine 68, 441 (1997).
- [38] I. Golding, J. Paulsson, S. M. Zawilski, and E. C. Cox, Real-time kinetics of gene activity in individual bacteria, Cell **123**, 1025 (2005).
- [39] O. K. Wong, M. Guthold, D. A. Erie, and J. Gelles, Interconvertible lac repressor–DNA loops revealed by singlemolecule experiments, PLoS biology 6, e232 (2008).
- [40] Y.-J. Chen, S. Johnson, P. Mulligan, A. J. Spakowitz, and R. Phillips, Modulation of DNA loop lifetimes by the free energy of loop formation, Proceedings of the National Academy of Sciences 111, 17396 (2014).
- [41] S. Waharte and N. Trigoni, Supporting search and rescue operations with UAVs, in 2010 international conference on emerging security technologies (IEEE, 2010) pp. 142– 147.
- [42] E. L. Charnov, Optimal foraging, the marginal value theorem, Theoretical Population Biology 9, 129 (1976).
- [43] S. B. Yuste, E. Abad, and K. Lindenberg, Exploration and trapping of mortal random walkers, Physical Review Letters 110, 220603 (2013).
- [44] B. Meerson and S. Redner, Mortality, redundancy, and diversity in stochastic search, Physical Review Letters 114, 198101 (2015).
- [45] S. Belan, Restart could optimize the probability of success in a bernoulli trial, Phys. Rev. Lett. 120, 080601 (2018).
- [46] M. Radice, Effects of mortality on stochastic search pro-

cesses with resetting, Phys. Rev. E 107, 024136 (2023).

- [47] D. Boyer, G. Mercado-Vásquez, S. N. Majumdar, and G. Schehr, Supplemental Material, (2023).
- [48] F. Pollaczek, Fonctions caractéristiques de certaines répartitions définies au moyen de la notion d'ordre. Application à la théories des attentes, C. R. Acad. Sci. Paris 234, 2334 (1952).
- [49] E. S. Andersen, On the fluctuations of sums of random variables II, Mathematica Scandinavica 2, 195 (1954).
- [50] F. Spitzer, A combinatorial lemma and its application to probability theory, Transactions of the American Mathematical Society 82, 323 (1956).
- [51] S. Redner, A guide to first-passage processes (Cambridge University Press, 2001).
- [52] A. Comtet and S. N. Majumdar, Precise asymptotics for a random walkerÍs maximum, Journal of Statistical Mechanics: Theory and Experiment 2005, P06013 (2005).
- [53] S. N. Majumdar, Universal first-passage properties of discrete-time random walks and Lévy flights on a line: Statistics of the global maximum and records, Physica A: Statistical Mechanics and its Applications **389**, 4299 (2010).
- [54] A. J. Bray, S. N. Majumdar, and G. Schehr, Persistence and first-passage properties in nonequilibrium systems, Advances in Physics 62, 225 (2013).
- [55] S. N. Majumdar, P. Mounaix, and G. Schehr, Survival probability of random walks and Lévy flights on a semiinfinite line, Journal of Physics A: Mathematical and Theoretical 50, 465002 (2017).
- [56] L. Kusmierz, S. N. Majumdar, S. Sabhapandit, and G. Schehr, First order transition for the optimal search time of Lévy flights with resetting, Physical Review Letters 113, 220602 (2014).
- [57] J. Klinger, R. Voituriez, and O. Bénichou, Splitting probabilities of symmetric jump processes, Physical Review Letters 129, 140603 (2022).
- [58] W. Feller, An introduction to probability theory and its applications, vol 1 (John Wiley & Sons, 2008).
- [59] H. Stehfest, Algorithm 368: Numerical inversion of Laplace transforms [d5], Commun. ACM 13, 47 (1970).
- [60] K. L. Kuhlman, Review of inverse Laplace transform algorithms for Laplace-space numerical approaches, Numerical Algorithms 63, 339 (2013).
- [61] Here we consider the  $\mu \to 0^+$  limit (and not strictly  $\mu = 0$ ). In the limit  $\mu \to 0^+$  the jump distribution is normalizable but not when  $\mu = 0$  exactly. Hence we restrict only to the case  $\mu \to 0^+$ .
- [62] J. M. Kincaid and E. G. D. Cohen, Phase diagrams of liquid helium mixtures and metamagnets: experiment and mean field theory, Physics Reports 22, 57 (1975).
- [63] A. Pal and V. V. Prasad, Landau-like expansion for phase transitions in stochastic resetting, Physical Review Research 1, 032001(R) (2019).
- [64] D. Campos and V. Méndez, Phase transitions in optimal search times: How random walkers should combine resetting and flight scales, Physical Review E 92, 062115 (2015).

Supplemental Material of "Optimizing the random search of a finite-lived target by a Lévy flight" D. Bover, G. Mercado-Vásquez, S. N. Majumdar and G. Schehr

### I. NUMERICAL INVERSION OF LAPLACE TRANSFORMS

The generating function  $\widehat{Q}_{\mu}(x_0, s)$  appearing in the Pollaczek-Spitzer formula given by Eqs. (4)-(5) of the Main text was numerically computed by means of the Gaver-Stehfest method. This methods provides a rapid and easy-to-implement way of inverting Laplace transforms [1, 2]. An arbitrary function G(t) is approximately deduced from its Laplace transform  $g(s) = \int_0^\infty e^{-st} G(t) dt$  as [2]

$$G(t) = \frac{\ln 2}{t} \sum_{k=1}^{N} V_k g\left(k\frac{\ln 2}{t}\right) \tag{1}$$

where

$$V_k = (-1)^{k+N/2} \sum_{j=\lfloor (k+1)/2 \rfloor}^{\min(k,N/2)} \frac{j^{N/2}(2j)!}{(N/2-j)!j!(j-1)!(k-j)!(2j-k)!}.$$
(2)

The number N above must be even and its choice depends on the behavior of g(s). Generally, it is sufficient to set  $N \leq 16$  for achieving double precision. After testing several values of N we found that N = 6 was good enough to compute a solution with the desired accuracy in our problem.

We recall that the Pollaczek-Spitzer formula is expressed as

$$\int_0^\infty \widetilde{Q}_\mu(x_0,s) e^{-\lambda x_0} dx_0 = \frac{1}{\lambda\sqrt{1-s}} \exp\left[-\frac{\lambda}{\pi} \int_0^\infty \frac{\ln[1-s\widehat{f}(k)]}{\lambda^2 + k^2} dk\right],\tag{3}$$

where  $x_0 > 0$  is the starting position of the searcher. Prior to the inversion as in Eq. (1), one needs to compute the Fourier integral in the right side of Eq. (3), assuming that the Fourier transform  $\hat{f}(k)$  of the step distribution is known. To avoid dealing with the infinite integration domain and to reduce the accumulation of errors, for the Lévy stable distribution with  $\hat{f}(k) = e^{-k^{\mu}}$  we can make the change of variable  $u = e^{-k^{\mu}}$  and express the integral as

$$\int_{0}^{\infty} \frac{\ln[1 - s\hat{f}(k)]}{\lambda^{2} + k^{2}} dk = \int_{0}^{1} \frac{\ln[1 - su]}{\mu \left[\lambda^{2} + (-\ln u)^{2/\mu}\right] (-\ln u)^{\frac{\mu - 1}{\mu}} u} du,$$
(4)

which is well defined in the interval  $\mu \in (0, 2]$ . The singularity at  $\mu = 0$  is computed analytically and inverted as  $q_0(x_0, s)$  in Eq. (13) below. The integral (4) can now be solved by standard algorithms or with Mathematica. For each different value of  $x_0$  or  $\mu$  in which the Pollaczek-Spitzer formula is to be inverted, N integrals must be calculated. The Gaver-Stehfest method is not too time-consuming and remains suitable for optimization with respect to  $\mu$ .

# II. LANDAU-LIKE EXPANSION OF $\tilde{Q}_{\mu}(x_0, s = a)$ IN POWERS OF $\mu$

Let us set s = a in Eq. (3), where a is the living probability of the target, and consider the expansion of  $Q_{\mu}(x_0, a)$  in powers of  $\mu$  near  $\mu = 0$ ,

$$\widetilde{Q}_{\mu}(x_0,a) = q_0(x_0,a) + q_1(x_0,a)\mu + \frac{1}{2!}q_2(x_0,a)\mu^2 + \frac{1}{3!}q_3(x_0,a)\mu^3 + \frac{1}{4!}q_4(x_0,a)\mu^4 + \cdots$$
(5)

In the subsection following the next one, we will calculate the coefficients  $q_i$ 's explicitly. In the next subsection, we consider the general scenario, assuming that the  $q_i$ 's are given.

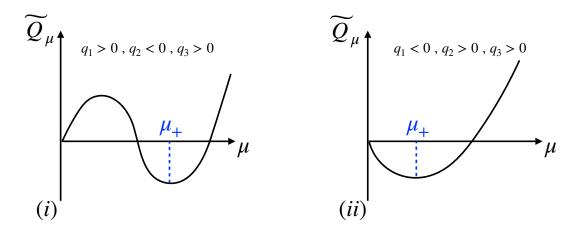


FIG. 1: Left panel: A schematic plot of  $\widetilde{Q}_{\mu}$  vs  $\mu$  in Eq. (5) with  $q_0 = 0$  and keeping terms up to order  $O(\mu^3)$  for the case when  $q_1 > 0$ ,  $q_2 < 0$  and  $q_3 > 0$ . Right panel: the same curve for  $q_1 < 0$ ,  $q_2 > 0$  and  $q_3 > 0$ .

### A. General consideration

In the standard Landau's theory of tricritical point with positive order parameter, it is usually enough to keep terms only to order  $O(\mu^3)$ , but here we will see that we need to keep terms up to order  $O(\mu^4)$ . It is useful to first recall briefly the standard theory of tricritical phase diagram within the Landau expansion, where  $\mu$  is treated as the order parameter and one restricts the expansion up to order  $O(\mu^3)$ . Usually, there are two competing scenarios leading to either a (i) first-order or (ii) a second-order transition, depending on the coefficients  $q_1, q_2$  and  $q_3$ . We consider the two scenarios separately:

(i) Consider the case when  $q_1 > 0$  and  $q_3 > 0$  and  $q_2 < 0$ . In this case, the curve  $\tilde{Q}_{\mu}$  as a function of  $\mu$  is schematically shown in the left panel of Fig. 1. Here the function has a global minimum at  $\mu = \mu_+$ . As we change the coefficients (for instance the slope at the origin), the value of the global minimum increases and, at some point, it hits the value 0 where the minimum at  $\mu = \mu_+$  and the one at  $\mu = 0$  coexist. Beyond this point, the minimum at  $\mu = 0$  is the global minimum. Thus the value of the order parameter jumps from  $\mu_+$  to 0, signalling a first-order phase transition. Exactly at the transition point (when the two minima coexist), we thus have two conditions

$$\widetilde{Q}_{\mu=\mu_{+}} = \widetilde{Q}_{\mu=0} \implies q_{1}\mu + q_{2}\frac{\mu^{2}}{2} + q_{3}\frac{\mu^{3}}{6} = 0$$
(6)

$$\frac{\partial Q_{\mu}}{\partial \mu}\Big|_{\mu=0} = 0 \implies q_1 + q_2\mu + q_3\frac{\mu^2}{2} = 0.$$

$$\tag{7}$$

Solving this pair of equations, one gets the jump at the first-order transition

$$\Delta = \mu_{+} = -\frac{3q_2}{2q_3} , \qquad (8)$$

which is clearly positive only when  $q_2 < 0$  (given that  $q_3 > 0$ ).

(*ii*) Consider now the case where  $q_1 < 0$ ,  $q_2 > 0$  and  $q_3 > 0$ , which corresponds to the right panel of Fig. 1. Here, when  $q_1$  changes sign from negative to positive, i.e., when  $q_1 = 0$ , the minimum  $\mu_+$  vanishes continuously, signalling a second-order transition.

Finally, a tricritical point in the phase diagram occurs when the first-order transition merges with the second-order transition. This happens when the first-order jump discontinuity vanishes, i.e., at  $q_2 = 0$ . Thus the locus of the tricritical point is then given by  $q_1 = 0$  and  $q_2 = 0$ .

This standard scenario does not hold in our case. We recall that here the underlying parameters are  $x_0$  and a, and we are investigating how the minimum  $\mu_{cap}^{\star}$  of  $\tilde{Q}_{\mu}(x_0, a)$  behaves in the  $(x_0, a)$  plane (see Fig. 2 of the main text). In the next section, we will carry out the small  $\mu$  expansion of  $\tilde{Q}_{\mu}(x_0, a)$ , starting from the exact Pollaczeck-Spitzer formula and this will allow us to obtain the coefficients  $q_i$ 's as explicit functions of  $x_0$  and a. Here we present the

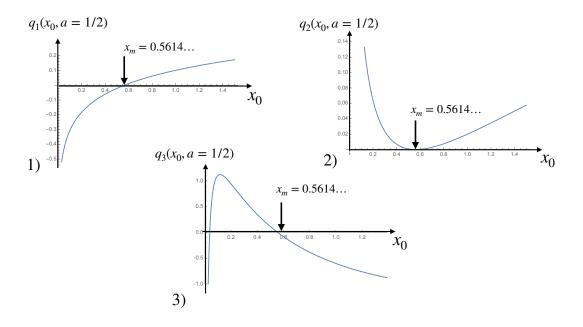


FIG. 2: The coefficients  $q_1(x_0, a)$  in Eq. (16),  $q_2(x_0, a)$  in Eq. (20) and  $q_3(x_0, a)$  in Eq. (32) plotted as a function of  $x_0$  for fixed a = 1/2. For  $x_0 = x_m = e^{-\gamma_E} = 0.5614...$ , both  $q_1$  and  $q_2$  vanish while  $q_3 < 0$ .

general scenario that emerges and allows us to access the tricritical point explicitly as functions of these coefficients  $q_i$ 's. It turns out from these calculations that, as  $x_0$  increases, for fixed a, the coefficient  $q_1 < 0$  for  $x_0 < x_m = e^{-\gamma_E}$  and is positive for  $x_0 > x_m$  (see panel 1) of Fig. 2). The coefficient  $q_2$ , in contrast, is always positive, except at  $x_0 = x_m$  where it also vanishes (see panel 2) of Fig. 2). Furthermore, at  $x_0 = x_m$ , the coefficient  $q_3$  turns out to be negative for a smaller than some critical value  $a_1$  (see panel 3) of Fig. 2 where the case a = 1/2 is represented). Therefore, if we want to investigate the phase diagram in the vicinity of  $x_0 = x_m$  and  $a < a_1$ , we need to keep terms up to order  $O(\mu^4)$  in the small- $\mu$  expansion (5). This is because when  $q_3 < 0$ , in order to have a nonzero minimum, the function  $\tilde{Q}_{\mu}$  must have a  $q_4 \, \mu^4/4!$  term with  $q_4 > 0$ . In this case, assuming  $a < a_1$  where  $q_3 < 0$  and  $x_0 > x_m$  (the last condition ensures that  $q_1 > 0$ ), there is a nontrivial global minimum at  $\mu^*$  (see Fig. 3a of the Main Text). As  $x_0$  hits  $x_c(a) > x_m$ , the height of this global minimum becomes equal to  $\tilde{Q}_{\mu=0}$ , so that the minimum at  $\mu^*$  coexists with the one at  $\mu = 0$ . When  $x_0$  exceeds  $x_c(a)$ , the minimum jumps to  $\mu^* = 0$ , signalling a first-order phase transition. This jump discontinuity at  $x_0 = x_c(a)$  can again be computed from the pair of equations analogous to Eq. (6), namely,

$$\widetilde{Q}_{\mu=\mu_{+}} = \widetilde{Q}_{\mu=0} \implies q_{1}\mu + q_{2}\frac{\mu^{2}}{2} + q_{3}\frac{\mu^{3}}{6} + q_{4}\frac{\mu^{4}}{24} = 0$$
(9)

$$\frac{\partial \tilde{Q}_{\mu}}{\partial \mu}\Big|_{\mu=0} = 0 \implies q_1 + q_2 \mu + q_3 \frac{\mu^2}{2} + q_4 \frac{\mu^3}{6} = 0.$$
 (10)

Solving this pair of equations, one gets the jump-discontinuity

$$\Delta(a) = \frac{2}{3q_4} \left( 2|q_3| + \sqrt{4q_3^2 - 9q_2q_4} \right) \Big|_{x_0 = x_c(a)}$$
(11)

If we now approach the point  $(x_0 = x_m, a = a_1)$  in the phase diagram, both coefficients  $q_2$  and  $q_3$  vanish, indicating that the jump discontinuity  $\Delta$  also vanishes. This is indeed the tricritical point. Indeed, for  $a \ge a_1$ , the critical curve  $x_c(a)$  freezes to  $x_c(a) = x_m$  (as in Fig. 2 of the Main Text).

### B. Computation of the coefficients of the Landau expansion for small $\mu$

To obtain the coefficients  $\{q_i\}$  above, one needs to expand Eq. (3) in powers of  $\mu$  and invert, if possible, the corresponding coefficients back to the real space variable  $x_0$ . Noting that  $\lim_{\mu\to 0} k^{\mu} = 1$  for all k (except in a

vanishing region near k = 0 which does not contribute to the integral), one obtains

$$\int_{0}^{\infty} \widetilde{Q}_{\mu}(x_{0}, a) e^{-\lambda x_{0}} dx_{0} \bigg|_{\mu=0} = \frac{1}{\lambda \sqrt{1-a}} \exp\left[-\frac{1}{2} \ln[1-ae^{-1}]\right],$$
(12)

where we have used the identity  $\int_0^\infty \frac{1}{\lambda^2 + k^2} dk = \frac{\pi}{2\lambda}$ . Denoting the inverse Laplace transform as  $\mathcal{L}_{\lambda \to x_0}^{-1}$  and using the fact that  $\mathcal{L}_{\lambda \to x_0}^{-1}(1/\lambda) = 1$ , one deduces

$$q_0(x_0, a) = \left. \widetilde{Q}_{\mu}(x_0, a) \right|_{\mu=0} = \frac{1}{\sqrt{(1-a)(1-ae^{-1})}},\tag{13}$$

as reported in the Main Text. Notably, this expression is independent of the starting position  $x_0$ .

To calculate  $q_1$ , we start by taking the first derivative of Eq. (3) and use  $\partial_{\mu}e^{-k^{\mu}} = -k^{\mu}e^{-k^{\mu}} \ln k$ . Exchanging the order of the derivative and integral operators, one obtains

$$\int_{0}^{\infty} \frac{\partial \widetilde{Q}_{\mu}(x_{0},a)}{\partial \mu} \bigg|_{\mu=0} e^{-\lambda x_{0}} dx_{0} = -\frac{ae^{-1}}{\pi \sqrt{1-a}(1-ae^{-1})^{3/2}} \int_{0}^{\infty} \frac{\ln k}{\lambda^{2}+k^{2}} dk = -\frac{ae^{-1}}{2\sqrt{1-a}(1-ae^{-1})^{3/2}} \frac{\ln \lambda}{\lambda} .$$
(14)

Using the inverse Laplace transform

$$\mathcal{L}_{\lambda \to x_0}^{-1} \left( \frac{\ln \lambda}{\lambda} \right) = -(\gamma_E + \ln x_0) , \qquad (15)$$

where  $\gamma_E = 0.5772...$  is the Euler constant. This gives

$$q_1(x_0, a) = \left. \frac{\partial \tilde{Q}_{\mu}(x_0, a)}{\partial \mu} \right|_{\mu=0} = \frac{ae^{-1}}{2\sqrt{1-a}(1-ae^{-1})^{3/2}} (\gamma_E + \ln x_0), \tag{16}$$

which is the expression (7) of the Main Text. A plot of  $q_1(x_0, a)$  vs  $x_0$  for fixed a = 1/2 is given in Fig. 2. The coefficient  $q_1$  changes from negative to positive as  $x_0$  crosses the value  $x_m = e^{-\gamma_E}$ , independently of a.

To calculate  $q_2$ , we derive twice Eq. (3) with respect to  $\mu$ , set  $\mu = 0$ , and obtain after some steps

$$\int_{0}^{\infty} \frac{\partial^{2} \widetilde{Q}_{\mu}(x_{0}, a)}{\partial \mu^{2}} \bigg|_{\mu=0} e^{-\lambda x_{0}} dx_{0} = \frac{a^{2} \sqrt{e}}{\sqrt{1-a(e-a)^{5/2}}} \left[ \frac{\lambda}{\pi^{2}} \left( \int_{0}^{\infty} \frac{\ln^{2} k}{\lambda^{2}+k^{2}} dk \right)^{2} + \frac{1}{\pi} \int_{0}^{\infty} \frac{\ln^{2} k}{\lambda^{2}+k^{2}} \right].$$
(17)

We next make use of the identities  $\int_0^\infty \frac{\ln k}{\lambda^2 + k^2} dk = \frac{\pi \ln \lambda}{2\lambda}$  and  $\int_0^\infty \frac{\ln^2 k}{\lambda^2 + k^2} dk = \frac{\pi^3 + 4\pi \ln^2 \lambda}{8\lambda}$ . The above expression becomes

$$\int_0^\infty \frac{\partial^2 \widetilde{Q}_\mu(x_0, a)}{\partial \mu^2} \bigg|_{\mu=0} e^{-\lambda x_0} dx_0 = \frac{a^2 \sqrt{e}}{\sqrt{1-a}(e-a)^{5/2}} \left[ \frac{3\ln^2 \lambda}{4\lambda} + \frac{\pi^2}{8\lambda} \right].$$
(18)

The r.h.s. of this equation can be inverted exactly owing to the fact that

$$\mathcal{L}_{\lambda \to x_0}^{-1} \left( \frac{\ln^2 \lambda}{\lambda} \right) = (\gamma_E + \ln x_0)^2 - \frac{\pi^2}{6} .$$
(19)

One then finds,

$$q_2(x_0, a) = \left. \frac{\partial^2 \widetilde{Q}_{\mu}(x_0, a)}{\partial \mu^2} \right|_{\mu=0} = \frac{3a^2 \sqrt{e}}{4\sqrt{1-a(e-a)^{5/2}}} (\gamma_E + \ln x_0)^2,$$
(20)

as in Eq. (8) of the Main Text. A plot of  $q_2(x_0, a)$  vs  $x_0$  for fixed a = 1/2 is shown in Fig. 2. It turns out that  $q_2(x_0, a)$  also vanishes at  $x_0 = x_m$ , for all a, as for  $q_1(x_0, a)$ . We then need to proceed to the third order calculation to conclude about the curvature of  $\tilde{Q}_{\mu}$  at  $\mu = 0$ .

We derive Eq. (3) three times with respect to  $\mu$  and set  $\mu = 0$ . The resulting expression can be written as

$$\int_{0}^{\infty} \left. \frac{\partial^{3} \widetilde{Q}(x_{0}, a)}{\partial \mu^{3}} \right|_{\mu=0} e^{-\lambda x_{0}} dx_{0} = \frac{1}{\lambda \sqrt{(1-a)(1-ae^{-1})}} (I_{3} + 3I_{1}I_{2} + I_{1}^{3}), \tag{21}$$

where

$$I_{\ell} = \int_0^\infty \left. \frac{\partial^{\ell} h_{\mu}(k)}{\partial \mu^{\ell}} \right|_{\mu=0} dk \tag{22}$$

with

$$h_{\mu}(k) = -\frac{\lambda}{\pi} \frac{\ln(1 - ae^{-k^{\mu}})}{\lambda^2 + k^2}.$$
(23)

These integrals can be calculated exactly and the expression simplified with the help of Mathematica. One obtains

$$\int_0^\infty \left. \frac{\partial^3 \widetilde{Q}(x_0, a)}{\partial \mu^3} \right|_{\mu=0} e^{-\lambda x_0} dx_0 = -\frac{a\sqrt{e}}{16\sqrt{1-a}(e-a)^{7/2}} \left( G(a) \frac{\ln\lambda}{\lambda} + F(a) \frac{\ln^3\lambda}{\lambda} \right),\tag{24}$$

where

$$G(a) = 3\pi^{2}(3a^{2} + 4ea - 2e^{2})$$
(25)

$$F(a) = 2(11a^2 + 8ea - 4e^2).$$
<sup>(26)</sup>

The inverse Laplace transform of the first term is again  $\mathcal{L}_{\lambda \to x_0}^{-1} \left(\frac{\ln \lambda}{\lambda}\right) = -\gamma_E - \ln x_0$  from Eq. (15), which vanishes at  $x_0 = x_m$ . To invert the second term, we first define a function W(x) such that

$$\int_0^\infty W(x) \, e^{-\lambda x} \, dx = \frac{\ln^3 \lambda}{\lambda} \,. \tag{27}$$

Directly inverting this Laplace transform is difficult. We actually use a convolution trick as follows. First, we take a derivative with respect to  $\lambda$  to obtain

$$\int_0^\infty x W(x) e^{-\lambda x} dx = \frac{1}{\lambda^2} \ln^3 \lambda - \frac{3}{\lambda^2} \ln^2 \lambda$$
(28)

$$= \frac{\ln\lambda}{\lambda} \frac{\ln^2\lambda}{\lambda} - \frac{3}{\lambda} \frac{\ln^2\lambda}{\lambda} .$$
(29)

Expressed in this form, we can now invert each term on the r.h.s. using the convolution theorem and the results from Eqs. (15) and (19). This gives

$$W(x) = -\frac{1}{x} \int_0^x dy \left(\gamma_E + \ln y\right) \left( \left(\gamma_E + \ln(x - y)\right)^2 - \frac{\pi^2}{6} \right) - \frac{3}{x} \int_0^x dy \left( \left(\gamma_E + \ln y\right)^2 - \frac{\pi^2}{6} \right) \right).$$
(30)

Performing the integral using Mathematica, we get

$$\mathcal{L}_{\lambda \to x_0}^{-1} \left( \frac{\ln^3 \lambda}{\lambda} \right) = -\frac{1}{2} \left( \gamma_E + \ln x_0 \right) \left( 2\gamma_E^2 - \pi^3 + 2\ln x_0 \left( 2\gamma_E + \ln x_0 \right) \right) - 2\zeta(3) , \qquad (31)$$

where  $\zeta(3) = 1.20205690...$  is the Apéry's constant. Inserting this result in Eq. (24) we get

$$q_{3}(x_{0},a) = \frac{\partial^{3} \tilde{Q}_{\mu}(x_{0},a)}{\partial \mu^{3}}\Big|_{\mu=0} \\ = -\frac{a\sqrt{e}}{16\sqrt{1-a}(e-a)^{7/2}} \left[ (\gamma_{E} + \ln x_{0}) \left( G(a) + \frac{1}{2}F(a) \left( 2\gamma_{E}^{2} - \pi^{3} + 2\ln x_{0}(2\gamma_{E} + \ln x_{0}) \right) \right) + 2\zeta(3) \right] (32)$$

where G(a) and F(a) are given in Eqs. (25) and (26) respectively. A plot of  $q_3(x_0, a)$  vs  $x_0$  for fixed a = 1/2 is shown in Fig. 2. Evaluating this at  $x_0 = x_m = e^{-\gamma_E}$ , we get a simpler expression

$$q_3(x_0 = x_m, a) = \frac{\partial^3 \widetilde{Q}(x_m, a)}{\partial \mu^3} \bigg|_{\mu=0} = \frac{a\sqrt{eK}}{8\sqrt{1 - a(e-a)^{7/2}}} (11a^2 + 8ea - 4e^2),$$
(33)

where

$$K \equiv -\mathcal{L}_{\lambda \to x_0}^{-1} \left( \frac{\ln^3 \lambda}{\lambda} \right) \Big|_{x_0 = x_m} = 2\zeta(3) = 2.4041138\dots$$
(34)

We checked this result numerically using the Gaver-Stehfest method described in Section I. The result in Eq. (33) appeared in the Main Text as Eq. (9). The polynomial F(a) has only one root in the interval [0, 1], given by

$$a_1 = \frac{2e}{11}(\sqrt{15} - 2) = 0.925690... \tag{35}$$

Hence a tricritical point is located at  $(a_1, x_m)$  in the  $(a, x_0)$ -plane. For  $0 < a < a_1$ ,  $q_3(x_0 = x_m, a) < 0$  and the transition is first order, while for  $a_1 < a < 1$ ,  $q_3(x_0 = x_m, a) > 0$  and the transition is second order. In

# III. EXPANSION OF THE CONDITIONAL MFPT $T_{\mu}(x_0, s = a)$ IN POWERS OF $\mu$

Recalling the identity that relates the CMFPT to  $Q_{\mu}$ ,

$$T_{\mu}(x_0, a) = a \frac{\partial}{\partial a} \ln \left[ 1 - (1 - a) \widetilde{Q}_{\mu}(x_0, s = a) \right],$$
(36)

it is possible to expand  $T_{\mu}(x_0, a)$  in powers of  $\mu$ ,

$$T_{\mu}(x_0, a) = t_0(x_0, a) + t_1(x_0, a)\mu + \frac{1}{2!}t_2(x_0, a)\mu^2 + \frac{1}{3!}t_3(x_0, a)\mu^3 + \dots$$
(37)

from the knowledge of the coefficients  $\{q_i\}$  previously determined. The leading term follows from Eq. (13),

$$t_0(x_0, a) = T_{\mu=0}(x_0, a) = \frac{a(1 - e^{-1})}{2\left[\sqrt{(1 - ae^{-1})(1 - a)} - 1 + a\right](1 - ae^{-1})},$$
(38)

and is independent of  $x_0$ .

It is easy to see that the two following terms  $t_1$  and  $t_2$  will have the same behaviors with respect to  $x_0$  than  $q_1$  and  $q_2$ , respectively:

$$t_1(x_0, a) = \left. \frac{\partial T_\mu(x_0, a)}{\partial \mu} \right|_{\mu=0} \propto \ln x_0 + \gamma_E \tag{39}$$

and

$$t_2(x_0, a) = \left. \frac{\partial^2 T_\mu(x_0, a)}{\partial \mu^2} \right|_{\mu=0} \propto (\ln x_0 + \gamma_E)^2.$$
(40)

The proportionality constants in the two above expressions are functions of a only. Therefore the slope at the origin  $t_1(x_0, a)$  also changes sign at the position  $x_0 = x_m$  for all a [like  $q_1(x_0, a)$ ], while  $t_2(x_0, a)$  vanishes at the same point, too. We therefore need to proceed to the third order to determine whether  $T_{\mu}(x_m, a)$  increases or decreases with  $\mu$  at small  $\mu$ . By taking the third derivative of Eq. (36), setting  $\mu = 0$  and then  $x_0 = x_m$ , only the terms involving  $q_0$  and  $q_3$  are non-zero,

$$t_3(x_0 = x_m, a) = \frac{\partial^3 T_\mu(x_0, a)}{\partial \mu^3} \Big|_{\mu = 0, x_0 = x_m} = -\frac{a\partial_a((1-a)q_3)}{[1-(1-a)q_0]} \Big|_{x_0 = x_m} - \frac{a(1-a)q_3\partial_a((1-a)q_0)}{[1-(1-a)q_0]^2} \Big|_{x_0 = x_m}.$$
 (41)

Using the expressions for  $q_0$  and  $q_3$  given in Eq. (13) and (33), respectively, one obtains,

$$t_{3}(x_{0} = x_{m}, a) = \frac{a\sqrt{eK}}{16(1 - (1 - a)q_{0})^{2}(e - a)^{5}} \left\{ a(e - 1)\sqrt{e}(11a^{2} + 8ea - 4e^{2}) + (\sqrt{e} - \sqrt{e - a}/\sqrt{1 - a}) \left[ (11 - 93e)a^{3} + 6(15 - 4e)ea^{2} + 12e^{2}(e + 1)a - 8e^{3} \right] \right\},$$
(42)

where  $K = 2\zeta(3)$  as in Eq. (34). Eq. (42) has one unique root in the interval (0,1), which is found numerically to be  $a_2 = 0.973989...$  For  $0 < a < a_2$ ,  $t_3(x_0 = x_m, a) < 0$  and the transition is discontinuous, while for  $a_2 < a < 1$ ,  $t_3(x_0 = x_m, a) > 0$  and the transition is continuous. In Figure 3, we summarize the properties of the optimal exponent in the  $(x_0, a)$  plane.

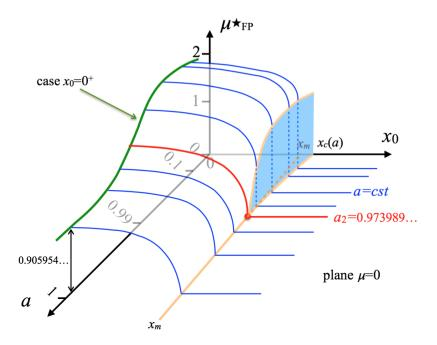


FIG. 3: Phase diagram for the Lévy index  $\mu_{FP}^{*}$  that minimizes the conditional mean first passage time, as a function of the living probability *a* and the initial position  $x_0$ .

# IV. OPTIMAL STRATEGY WHEN $a \rightarrow 1$

In the limit of permanent targets,  $a \to 1$ , the Pollaczek-Spitzer formula (3) indicates that  $\widetilde{Q}_{\mu}(x_0, a) \simeq g_{\mu}(x_0)/\sqrt{1-a}$ where  $g_{\mu}(x_0)$  is a function of order one. While  $\widetilde{Q}_{\mu}$  diverges as  $(1-a)^{-1/2}$ , the capture probability in Eq. (2) of the Main Text takes the form

$$C_{\mu}(x_0, a) = \frac{\left[1 - (1 - a)\tilde{Q}_{\mu}(x_0, a)\right]}{a} \simeq 1 - \sqrt{1 - a} g_{\mu}(x_0) + \mathcal{O}(1 - a) , \qquad (43)$$

which is very close to unity independently of the choice of  $\mu$ . Regarding the CMFPT, the situation is quite different and the choice of  $\mu$  is important even in the limit  $a \to 1$ , as shown below. From Eq. (36), and using  $\tilde{Q}_{\mu}(x_0, a) \simeq g_{\mu}(x_0)/\sqrt{1-a}$ , we find

$$T_{\mu}(x_0, a) \simeq \frac{1}{2\sqrt{1-a}} g_{\mu}(x_0).$$
 (44)

The CMFPT is large, although much smaller than the target lifetime  $(1-a)^{-1}$ . Notice that  $g_{\mu}(x_0)$  appears at leading order in the expression of  $T_{\mu}$ , instead of being a sub-leading contribution as in Eq. (43) for  $C_{\mu}$ . This function has a non-trivial behavior, with significant variations with respect to  $\mu$ , at fixed  $x_0$ . Consequently its minimization makes sense for the vast majority of trajectories that capture the target. The small  $\mu$  behavior of  $g_{\mu}(x_0)$  up to third order is straightforwardly obtained from Eqs. (5), (13), (16), (20) and (33), and its minimization yields  $\mu_{FP}^*$  (or  $\mu_{cap}^*$ ). Introducing the reduced position to the transition point as

$$\epsilon \equiv \frac{x_0 - x_m}{x_m},\tag{45}$$

we have, for  $|\epsilon| \ll 1$ ,

$$g_{\mu}(x_0) = \frac{1}{\sqrt{1 - e^{-1}}} + \frac{e^{-1}\epsilon}{2(1 - e^{-1})^{3/2}}\mu + \frac{K(11 + 8e - 4e^2)}{8e^3(1 - e^{-1})^{7/2}}\frac{\mu^3}{3!} + \dots,$$
(46)

where we have neglected the term  $q_2$  which is of order  $\epsilon^2$ . The minimization of this quantity with respect to  $\mu$  gives

$$\mu_{cap}^{\star} = \mu_{FP}^{\star} = 0 \quad \text{if} \quad \epsilon \ge 0, \tag{47}$$

and

$$\mu_{cap}^{\star} = \mu_{FP}^{\star} = 2(e-1)\sqrt{\frac{2}{K(11+8e-4e^2)}} |\epsilon|^{1/2} \simeq 1.7549|\epsilon|^{1/2} \quad \text{if} \quad \epsilon < 0$$
(48)

Hence there exists a non-trivial optimal search strategy of long-lived targets for  $x_0 < x_m$ . The optimal Lévy exponent is independent of the target lifetime and persists in the limit of permanent targets. Evaluating the numerical constants appearing in Eq. (46), one obtains from Eq. (44),

$$T_{\mu}(x_0, a) \simeq \frac{1}{\sqrt{1-a}} (0.62888 + 0.18299\epsilon\mu + 0.01980\mu^3 + \dots).$$
(49)

At the optimum parameter  $\mu = \mu_{FP}^{\star}$ , the CMFPT is

$$T^{\star}_{\mu}(x_0, a) \simeq \frac{1}{\sqrt{1-a}} (0.62888 - 0.21411 |\epsilon|^{3/2} + ...).$$
 (50)

for  $\epsilon < 0$ .

## V. CONCAVITY APPROXIMATION OF THE POLLACZECK-SPITZER FORMULA

We start with the Pollaczeck-Spitzer, given in Eq. (4)-(5) of the Main Text. As mentioned earlier, the main difficulty with this exact formula is that, inverting the Laplace transform with respect to  $\lambda$  is very hard. To circumvent this difficulty, we use a concavity approximation. Using the concavity of the logarithm, *i.e.*, the inequality  $\sum_i w_i \ln(r_i) \leq \ln(\sum_i w_i r_i)$  for any set of positive reals  $r_i$  and normalized positive weights satisfying  $\sum_i w_i = 1$ , one gets

$$\lambda \int_0^\infty \ln[\widetilde{Q}(x_0, s)] e^{-\lambda x_0} dx_0 \le \ln\left[\lambda \int_0^\infty \widetilde{Q}(x_0, s) e^{-\lambda x_0} dx_0\right] \,. \tag{51}$$

By replacing the  $\leq$  above by an "=" sign, one can perform the inverse Laplace transform in Eq. (4) and deduce a general expression

$$\widetilde{Q}_{\mu,approx}(x_0,s) = \frac{1}{\sqrt{1-s}} e^{-\frac{1}{\pi} \int_0^\infty \ln[1-s\widehat{f}(k)] \frac{\sin(kx_0)}{k} dk} , \qquad (52)$$

where we have used the identity  $\mathcal{L}^{-1}[k/(\lambda^2 + k^2)] = \sin(kx_0)$  for  $x_0 > 0$ . Eq. (52) is easy to evaluate numerically. Interestingly, the first two terms of its small  $\mu$  expansion coincide with the exact expressions  $q_0$  and  $q_1$  given respectively in Eqs. (13) and (16), as well as the first terms terms of its small  $x_0$  expansion discussed below. Consequently, Eq. (52) gives the correct slope-change point  $x_m$  and also captures qualitatively the different curves in Figs. 3a, 3b and 3c of the Main Text.

# VI. SMALL $x_0$ BEHAVIOR OF $\tilde{Q}_{\mu}(x_0, a)$ AND $\mu^{\star}_{cap}(x_0, a)$

The case  $x_0 \ll 1$  can be studied from the large  $\lambda$  expansion of  $\tilde{Q}(x_0, s)$  (see [3] for a similar calculation in the context of resetting processes). The fact that the first passage properties of the walk depend on the step length distribution for  $x_0 > 0$  implies that the optimization process becomes non-trivial already for close-by targets. Let us expand Eq. (3) up to second order in  $1/\lambda$ ,

$$\int_0^\infty \widetilde{Q}(x_0,s)e^{-\lambda x_0}dx_0 \simeq \frac{1}{\lambda\sqrt{1-s}} - \frac{1}{\lambda^2\pi\sqrt{1-s}}\int_0^\infty \ln\left(1-se^{-|bk|^{\mu}}\right)dk + \mathcal{O}(1/\lambda^3),\tag{53}$$

which is inverted as

$$\widetilde{Q}(x_0,s) \simeq \frac{1}{\sqrt{1-s}} - x_0 \, \frac{1}{\pi\sqrt{1-s}} \int_0^\infty \ln\left(1 - se^{-|k|^{\mu}}\right) dk + \mathcal{O}(x_0^2). \tag{54}$$

Notice that the same first order expansion is obtained from the concavity approximation [Eq. (12) of Main Text]. Using the general expression for the capture probability [Eq. (2) in Main Text], one deduces from Eq. (54)

$$C_{\mu}(x_0, a) \simeq \frac{1}{1 + \sqrt{1 - a}} + x_0 \ \mathcal{T}_{\mu}(a) + \mathcal{O}(x_0^2).$$
 (55)

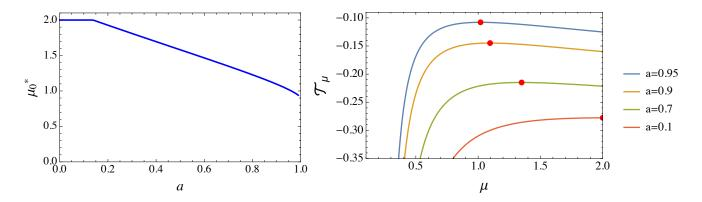


FIG. 4: (Right:) Optimal Lévy exponent as a function of the living probability a for walks starting very close to the origin  $(x_0 \ll 1)$ . (Left:)  $\mu$ -dependent correction to the capture probability in this regime for several a [see Eqs. (55)-(56)]. The dots indicate the maxima at  $\mu_0^*$ .

with

$$\mathcal{T}_{\mu}(a) = \frac{\sqrt{1-a}}{a\pi} \int_{0}^{\infty} \ln\left[1 - ae^{-|k|^{\mu}}\right] dk.$$
(56)

One checks that  $C_{\mu}(x_0 = 0^+, a)$  is independent of the jump distribution, which is a consequence of the Sparre Andersen theorem [4]. One also notices that  $C_{\mu}(x_0 = 0^+, a) < 1$  (except if a = 1), since the walker must cross the origin (take a strictly negative position) to find the target, which may disappear before this happens. If the target is alive during only the first step (a = 0), then  $C_{\mu}(x_0 = 0^+, a = 0) = 1/2$ , as expected from the symmetry of the step length distribution.

For  $0 < x_0 \ll 1$ , the optimal exponent value is the one that maximizes  $\mathcal{T}_{\mu}(a)$ . It is independent of  $x_0$  and we re-note  $\mu_{cap}^*(x_0 \ll 1, a)$  as  $\mu_0^*(a)$ . Setting  $\partial_{\mu} \mathcal{T}_{\mu}(a) = 0$ , one obtains a transcendental equation,

$$\int_0^\infty dk \frac{k^{\mu_0^*} \ln k}{e^{k^{\mu_0^*}} - a} = 0.$$
(57)

By solving numerically Eq. (57), one finds that  $\mu_0^*(a)$  decreases monotonically, as displayed in Figure 4-Left. In particular,  $\mu_0^*$  tends to a non-trivial value for long-lived targets,

$$\lim_{a \to 1} \mu_0^*(a) = 0.905954...,\tag{58}$$

which is rather close to the Cauchy case  $\mu = 1$ . Let us keep in mind that the largest acceptable exponent is  $\mu = 2$ , which corresponds the the Gaussian distribution. Interestingly this value is reached at a particular  $a_G > 0$ . Setting  $\mu_0^* = 2$  into Eq. (57) one finds

$$a_G = 0.1381...$$
 (59)

Therefore the optimal distribution remains Gaussian for smaller living probabilities, *i.e.*,  $\mu_0^*(a) = 2$  in the interval  $0 \le a \le a_G$ . We conclude that if the searcher starts very close to the target, Gaussian walks are optimal for very short-lived targets, whereas Lévy flights are advantageous for long-lived targets.

Of course, in the limit  $a \to 1$ , the prefactor in front of the integral in Eq. (56) vanishes, therefore the advantage brought by the optimal exponent compared to other values of  $\mu$  becomes negligible and all the strategies have a  $C_{\mu}(x_0, a)$  very close to 1. The non-monotonic (monotonic) variations of the corrective factor  $\mathcal{T}_{\mu}(a)$  for  $0 < a < a_0$  $(a > a_0, \text{ respectively})$  are shown in Figure 4-Right.

<sup>[1]</sup> H. Stehfest, Algorithm 368: Numerical inversion of Laplace transforms [d5], Commun. ACM 13, 47 (1970).

K. L. Kuhlman, Review of inverse Laplace transform algorithms for Laplace-space numerical approaches, Numerical Algorithms 63, 339 (2013).

<sup>[3]</sup> L. Kusmierz, S. N. Majumdar, S. Sabhapandit, and G. Schehr, First order transition for the optimal search time of Lévy flights with resetting, Physical Review Letters 113, 220602 (2014).

<sup>[4]</sup> E. S. Andersen, On the fluctuations of sums of random variables II, Mathematica Scandinavica 2, 195 (1954)