# Exploring the Power of Graph Neural Networks in Solving Linear Optimization Problems

Chendi Qian RWTH Aachen University **Didier Chételat** Polytechnique Montréal Christopher Morris RWTH Aachen University

Recently, machine learning, particularly messagepassing graph neural networks (MPNNs), has gained traction in enhancing exact optimization algorithms. For example, MPNNs speed up solving mixed-integer optimization problems by imitating computational intensive heuristics like strong branching, which entails solving multiple linear optimization problems (LPs). Despite the empirical success, the reasons behind MPNNs' effectiveness in emulating linear optimization remain largely unclear. Here, we show that MPNNs can simulate standard interior-point methods for LPs, explaining their practical success. Furthermore, we highlight how MPNNs can serve as a lightweight proxy for solving LPs, adapting to a given problem instance distribution. Empirically, we show that MPNNs solve LP relaxations of standard combinatorial optimization problems close to optimality, often surpassing conventional solvers and competing approaches in solving time.

### 1 INTRODUCTION

Recently, there has been a surge of interest in training message-passing graph neural networks (MPNNs) to imitate steps of classical algorithms, such as for shortest-path problems Cappart et al. (2021); Veličković et al. (2020). As many of those problems can be formulated as linear optimization problems (LPs), it is natural to ask whether MPNNs could be trained to solve general LPs, at least approximately.

Another recent line of research makes this question particularly intriguing. In integer linear optimization, state-of-the-art solvers all rely on the branch-and-bound algorithm, in which one must repeatedly select variables, subdividing the search space. The best-known heuristic for variable selection is known as "strong branching," which entails solving LPs to score the variables. This heuristic is, unfortunately, too computationally expensive to use in practice. However, in recent years, there has been a collection of works (Gasse et al., 2019; Gupta et al., 2020, 2022; Nair et al., 2020; Seyfi et al., 2023) that have proposed to use MPNNs

to imitate strong branching, with impressive success. No theoretical explanation has ever been put forward to explain this success. However, perhaps the most straightforward explanation would be that MPNNs implicitly learn to imitate the LP solving underlying strong branching.

Chen et al. (2023) provide a first step towards an explanation. In this work, the authors propose to encode LPs as bipartite graphs in the spirit of (Gasse et al., 2019) and show that MPNNs, in principle, can learn to predict the optimal solution of an LP instance up to arbitrary small  $\varepsilon$  concerning the supremum norm. They also provide some small-scale experiments suggesting that MPNNs can learn to approximate LP solutions surprisingly well. While a step in the right direction, their theoretical result heavily relies on invoking the universal approximation theorem for multi-layer perceptrons Cybenko (1992); Leshno et al. (1993), and therefore does not explain why modestly-sized MPNNs could be particularly effective LP solvers in practice.

In this paper, we present instead a more specific explanation. We show that several variants of interior-point methods (IPMs) Gondzio (2012); Nocedal and Wright (2006), an established class of polynomial-time algorithms for solving LPs, can be interpreted as an MPNN with a specific architecture and choice of parameters that takes as input a graph representation of the LP. Specifically, for two common IPM variants, we show that a sequence of standard MPNN steps can emulate a single iteration of the algorithm on a tripartite (rather than bipartite) graph representation of the LP. This novel theoretical result suggests several conclusions. First, it indicates that MPNNs appear successful at imitating LP solving because they might often be imitating IPMs and that there is a close connection between MPNNs and this specific LP algorithm. Secondly, although the MPNN's architecture in our theoretical result involves many MPNN layers, MPNNs are a natural choice of machine learning model for LP solving. It is likely possible to approximately solve LPs with fewer layers.

To prove the last hypothesis, we train MPNNs with sev-

eral layers less than predicted by our theoretical results to imitate the output of a practical IPM algorithm for LP solving, resulting in the *IPM-MPNN* architecture. Our empirical results show that IPM-MPNNs can lead to reduced solving times compared to a state-of-the-art LP solver with time constraints and competing neural network-based approaches; see Figure 1b for an overview of our approach.

In summary, our findings significantly contribute to the theoretical framework of data-driven exact optimization using MPNNs, and we also showcase the potential of MPNNs in serving as a light-weight proxy for solving LPs.

#### 1.1 Additional related works

In the following, we discuss relevant related work.

MPNNs MPNNs (Gilmer et al., 2017; Scarselli et al., 2009) have emerged as a flexible framework for machine learning on graphs and relational data. Notable instances of this architecture include, e.g., Duvenaud et al. (2015); Hamilton et al. (2017); Veličković et al. (2018), and the spectral approaches proposed in, e.g., Bruna et al. (2014); Defferrard et al. (2016); Kipf and Welling (2017)—all of which descend from early work in Baskin et al. (1997); Kireev (1995); Merkwirth and Lengauer (2005); Micheli (2009); Micheli and Sestito (2005); Scarselli et al. (2009); Sperduti and Starita (1997).

Machine learning for combinatorial optimization Bengio et al. (2021) discuss and review machine learning approaches to enhance combinatorial optimization (CO). Concrete examples include the imitation of computationally intensive variable selection rules within the branch-and-cut framework (Khalil et al., 2016; Zarpellon et al., 2020), learning to run (primal) heuristics (Khalil et al., 2017; Chmiela et al., 2021), learning decompositions of large MILPs for scalable heuristic solving (Song et al., 2020), learning to generate cutting planes (Deza and Khalil, 2023) or leveraging machine learning to find (primal) solutions to stochastic integer problems quickly (Bengio et al., 2020)—see Kotary et al. (2021) for a high-level overview of recent advances.

MPNNs for CO Many prominent CO problems involve graph or relational structures, either directly given as input or induced by the variable-constraint interactions. Recent progress in using MPNNs to bridge the gap between machine learning and combinatorial optimization is surveyed in Cappart et al. (2021).

Most relevant to the present work, Gasse et al. (2019) proposed to encode the variable-constraint interaction of a mixed-integer linear optimization problem as a

bipartite graph and trained MPNNs in a supervised fashion to imitate the costly strong branching heuristic, which entails solving multiple linear optimization problems, within the branch-and-cut framework (Achterberg et al., 2005). Building on that, Gupta et al. (2020) proposed a hybrid branching model using an MPNN at the initial decision point and a light multi-layer perceptron for subsequent steps, showing improvements on pure CPU machines. Subsequently, Nair et al. (2020) expanded the MPNN approach to branching by implementing a GPU-friendly parallel linear programming solver using the alternating direction method of multipliers that allows scaling the strong branching expert to substantially larger instances, also combining this innovation with a novel MPNN approach to diving. For all the above works, it remains largely unclear why MPNNs are good at (approximately) predicting strong branching scores. Moreover, Khalil et al. (2022) used MPNNs to predict the probability of variables being assigned to 0 or 1 in near-optimal solutions of binary-integer linear optimization problems.

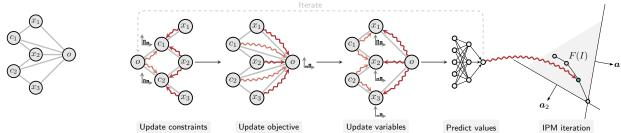
Ding et al. (2020) used MPNNs on a tripartite graph consisting of variables, constraints, and a single objective node enriched with hand-crafted node features. The target is to predict the 0-1 values of the so-called stable variables, i.e., variables whose assignment does not change over a set of pre-computed feasible solutions. Li et al. (2022) used MPNNs on a bipartite graph together with a pointer network (Bello et al., 2016) to reorder the variables of a given LP instance, resulting in reduced solving time. Fan et al. (2023) leveraged MPNNs to find good initial basis solutions for the Simplex algorithm.

Finally Wu and Lisser (2023) expressed an LP as an ordinary differential equations system whose state solution converges to the LP's optimal solution and trained a feed-forward neural network to approximate this state solution. However, their approach hinges on the need to compute the Jacobian matrix, rendering its training phase computationally costly.

### 2 BACKGROUND

In the following, we describe the necessary background.

**Notation** Let  $\mathbb{N} := \{1, 2, 3, \dots\}$ . For  $n \geq 1$ , let  $[n] := \{1, \dots, n\} \subset \mathbb{N}$ . We use  $\{\{\dots\}\}$  to denote multisets, i.e., the generalization of sets allowing for multiple instances for each of its elements. A graph G is a pair (V(G), E(G)) with finite sets of vertices or nodes V(G) and edges  $E(G) \subseteq \{\{u, v\} \subseteq V(G) \mid u \neq v\}$ . For ease of notation, we denote the edge  $\{u, v\}$  in E(G) by (u, v) or (v, u). Throughout the paper, we use standard notation, e.g., we denote the neighborhood of a node v by N(v), and so on; see Appendix A for details. Moreover,



(a) Representing an LP instance with two constraints and three variables as a tripartite graph.

(b) IPM-MPNNs emulate interior-point methods.

Figure 1: Overview of our IPM-MPNN framework.

let  $\boldsymbol{x} \in \mathbb{R}^{1 \times d}$ , then  $\boldsymbol{D}(\boldsymbol{x})$  denotes the diagonal matrix with diagonal  $\boldsymbol{x}$ ,  $\boldsymbol{0}$  and  $\boldsymbol{1}$  denote the vector of zero and ones, respectively, with an appropriate number of entries. By default, a vector  $\boldsymbol{x} \in \mathbb{R}^d$  is a column vector.

Linear optimization problems A linear optimization problem (LP) aims at optimizing a linear function over a feasible set described as the intersection of finitely many half-spaces, i.e., a polyhedron. We restrict our attention to feasible and bounded LPs. Formally, an instance I of an LP is a tuple (A, b, c), where A is a matrix in  $\mathbb{Q}^{m \times n}$ , and b and c are vectors in  $\mathbb{Q}^m$  and  $\mathbb{Q}^n$ , respectively. We aim at finding a vector  $x^*$  in  $\mathbb{Q}^n$  that minimizes  $c^T x^*$  over the feasible set

$$F(I) = \{ \boldsymbol{x} \in \mathbb{Q}^n \mid \boldsymbol{A}_j \boldsymbol{x} \le b_j \text{ for } j \in [m] \text{ and }$$
$$x_i \ge 0 \text{ for } i \in [n] \}.$$
(1)

In practice, LPs are solved using the Simplex method or polynomial-time IPMs (Nocedal and Wright, 2006).

We now detail the theoretical result that motivates our approach. We first summarize both interior point methods for linear optimization and MPNNs and then prove a theorem that relates the two.

# Interior-point methods for linear optimization

IPMs are algorithms for solving constrained optimization problems. They are particularly efficient for linear optimization, where they were first developed as a (polynomial-time) alternative to the Simplex methods. Variants of the algorithm differ in theoretical guarantees and empirical performance but revolve around the same core approach (Shanno, 2012). In short, the LP to solve is replaced by a perturbed family of problems where a barrier penalty has replaced hard constraints with a parameter  $\mu > 0$ . IPMs alternate between taking a Newton step to solve this perturbed problem and decreasing this parameter  $\mu > 0$ , eventually converging to the optimal solution of the original problem.

For concreteness, we present two variants of the ap-

proach, an algorithm with theoretical guarantees and a practical algorithm that could be used in practice, following Nocedal and Wright (2006, Chapter 14) and Gondzio (2012), respectively. In the next section, we will show that both algorithms can be connected to MPNNs.

The core idea of IPMs is as follows. First, we consider a perturbed version of the LP (1),

$$\min_{\boldsymbol{x} \in \mathbb{Q}^n} \boldsymbol{c}^\mathsf{T} \boldsymbol{x} - \mu [\mathbf{1}^\mathsf{T} \log(\boldsymbol{A} \boldsymbol{x} - \boldsymbol{b}) + \mathbf{1}^\mathsf{T} \log(\boldsymbol{x})]$$
 (2)

for some  $\mu > 0$ . By introducing the variables  $s_i = \mu/x_i$ ,  $r_j = A_j x - b_j$  and  $w_j = \mu/r_j$ , the first-order optimality conditions for (2) can be written as a system

$$egin{aligned} & Ax^* - r^* = b \ & A^{\mathsf{T}}w^* + s^* = c \ & x_i^*s_i^* = \mu & i \in [n], \ & w_i^*r_i^* = \mu & j \in [m], \end{aligned}$$

with  $x^*, w^*, s^*, r^* \geq 0$ . Let  $\sigma \in (0,1)$  be another hyperparameter. The two algorithms start from an initial positive point  $(x_0, w_0, s_0, r_0) > 0$ , and alternate between computing the Newton step for the perturbed problem (2) at barrier parameter  $\sigma \mu$ 

$$\begin{bmatrix} A & 0 & 0 & -I \\ 0 & A^\mathsf{T} & I & 0 \\ D(s) & 0 & D(x) & 0 \\ 0 & D(r) & 0 & D(w) \end{bmatrix} \begin{bmatrix} \Delta x \\ \Delta w \\ \Delta s \\ \Delta r \end{bmatrix} = \begin{bmatrix} b - Ax + r \\ c - A^\mathsf{T}w - s \\ \sigma \mu \mathbf{1} - D(x)D(s)\mathbf{1} \\ \sigma \mu \mathbf{1} - D(w)D(r)\mathbf{1} \end{bmatrix},$$

and taking a step in that direction with length  $\alpha > 0$ , such that the resulting point  $(x', w', s', r') = (x, w, s, r) + \alpha(\Delta x, \Delta w, \Delta s, \Delta r)$  satisfies (x', w', s', r') > 0.

The above system can be simplified as follows. First, we can infer that

$$\Delta s = \sigma \mu \mathbf{D}(\mathbf{x})^{-1} \mathbf{1} - \mathbf{s} - \mathbf{D}(\mathbf{x})^{-1} \mathbf{D}(\mathbf{s}) \Delta \mathbf{x}, \quad (3)$$

$$\Delta \mathbf{r} = \sigma \mu \mathbf{D}(\mathbf{w})^{-1} \mathbf{1} - \mathbf{r} - \mathbf{D}(\mathbf{w})^{-1} \mathbf{D}(\mathbf{r}) \Delta \mathbf{w}, \quad (4)$$

which implies that

$$A\Delta x + D(w)^{-1}D(r)\Delta w = b - Ax + \sigma\mu D(w)^{-1}1,$$
  
 $A^{\mathsf{T}}\Delta w - D(x)^{-1}D(s)\Delta x = c - A^{\mathsf{T}}w - \sigma\mu D(x)^{-1}1.$ 

Therefore,  $\Delta x =$ 

$$D(s)^{-1}D(x)[A^{\mathsf{T}}\Delta w - c + A^{\mathsf{T}}w + \sigma\mu D(x)^{-1}\mathbf{1}]$$
(5)  

$$Q\Delta w = b - Ax + \sigma\mu D(w)^{-1}\mathbf{1}$$
(6)  

$$+ AD(s)^{-1}D(x)[c - A^{\mathsf{T}}w - \sigma\mu D(x)^{-1}\mathbf{1}]$$

for  $Q = AD(s)^{-1}D(x)A^{\mathsf{T}} + D(w)^{-1}D(r)$ . Thus, by solving the linear system in Equation (6), we can find  $\Delta w$ , then  $\Delta x$ ,  $\Delta r$ , and  $\Delta s$  through Equations (3)-(5).

The two algorithms we consider only differ in how they compute  $\mu$  and  $\alpha$ . The theoretical algorithm recomputes, at every iteration,  $\mu = (\boldsymbol{x}^{\mathsf{T}}\boldsymbol{s} + \boldsymbol{w}^{\mathsf{T}}\boldsymbol{r})/(n+m)$ , and chooses  $\alpha$  to be the largest  $\alpha < 1$  such that  $x_i's_i' \geq \gamma(\boldsymbol{x}'^{\mathsf{T}}\boldsymbol{s}' + \boldsymbol{w}'^{\mathsf{T}}\boldsymbol{r}')/(n+m)$  and  $w_j'r_j' \geq \gamma(\boldsymbol{x}'^{\mathsf{T}}\boldsymbol{s}' + \boldsymbol{w}'^{\mathsf{T}}\boldsymbol{r}')/(n+m)$  for  $i \in [n]$  and  $j \in [m]$  for some hyperparameter  $\gamma \in (0,1]$  (Nocedal and Wright, 2006, Algorithm 14.2). The practical algorithm instead picks  $\mu_0 = (\boldsymbol{x}_0^{\mathsf{T}}\boldsymbol{s}_0 + \boldsymbol{w}_0^{\mathsf{T}}\boldsymbol{r}_0)/(n+m)$  initially, for  $(\boldsymbol{x}_0, \boldsymbol{w}_0, \boldsymbol{s}_0, \boldsymbol{r}_0)$  the initial point, and thereafter decreases  $\mu$  as  $\mu' = \sigma \mu$  at every iteration, while choosing  $\alpha$  to be  $\alpha = 0.99\alpha'$  for  $\alpha$  the largest  $\alpha > 0$  such that  $x_i's_i' > 0$ ,  $w_j'r_j' > 0$ . The two algorithms are summarized in Algorithms 1 and 2.

Algorithm 1 is guaranteed to converge to an  $\epsilon$ -accurate solution in  $\mathcal{O}((n+m)\log(1/\epsilon))$  iterations (Nocedal and Wright, 2006, Theorem 14.3), that is, to a number of iterations proportional to the problem size. Algorithm 2, in contrast, does not come with any theoretical guarantees but is typical of practical IPM algorithms, which tend to converge in an almost constant number of iterations—usually within 30-40 iterations, irrespective of problem size (Gondzio, 2012; Colombo and Gondzio, 2008).

Message-passing graph neural networks Intuitively, MPNNs learn node features or attributes, i.e., a d-element real-valued vector, representing each node in a graph by aggregating information from neighboring nodes. Let  $\mathbf{G} = (G, \mathbf{L})$  be an attributed graph, following, Gilmer et al. (2017) and Scarselli et al. (2009), in each layer, t > 0, we update node attributes or features

$$\boldsymbol{h}_{v}^{(t)} \coloneqq \mathsf{UPD}^{(t)} \Big(\boldsymbol{h}_{v}^{(t-1)}, \mathsf{MSG}^{(t)} \big( \{\!\!\{ \boldsymbol{h}_{u}^{(t-1)} \mid u \in N(v) \}\!\!\} \big) \Big),$$

and  $h_v^{(0)} := L_v$ . Here, the message function  $\mathsf{MSG}^{(t)}$  is a parameterized function, e.g., a neural network, mapping the multiset of neighboring node features to a single vectorial representation. We can easily adapt a message function to incorporate possible edge features or weights. Similarly, the update function  $\mathsf{UPD}^{(t)}$  is a parameterized function mapping the previous node

### Algorithm 1 Theoretical IPM for LPs

Input: An LP instance  $(\boldsymbol{A}, \boldsymbol{b}, \boldsymbol{c})$ , a barrier reduction hyperparameter  $\sigma \in (0, 1)$ , a neighborhood hyperparameter  $\gamma \in (0, 1]$  and initial values  $(\boldsymbol{x}_0, \boldsymbol{w}_0, \boldsymbol{s}_0, \boldsymbol{r}_0)$  such that  $\boldsymbol{A}\boldsymbol{x}_0 - \boldsymbol{r}_0 = \boldsymbol{b}, \boldsymbol{A}^\mathsf{T}\boldsymbol{w}_0 + \boldsymbol{s}_0 = \boldsymbol{c}, (\boldsymbol{x}_0, \boldsymbol{w}_0, \boldsymbol{s}_0, \boldsymbol{r}_0) > 0$  and  $\min_i x_{0i} w_{0i} \geq \gamma \mu_0$ ,  $\min_i w_{0i} r_{0i} \geq \gamma \mu_0$  for  $\mu_0 = (\boldsymbol{x}_0^\mathsf{T} \boldsymbol{s}_0 + (\boldsymbol{w}_0^\mathsf{T})_0)/(n+m)$ .

- 1: repeat
- 2:  $\mu \leftarrow (\boldsymbol{x}^T \boldsymbol{s} + \boldsymbol{w}^\mathsf{T} \boldsymbol{r})/(n+m)$
- 3: Compute  $\Delta w$  by solving the linear system  $Q\Delta w = b Ax + \sigma \mu D(w)^{-1} \mathbf{1} + AD(s)^{-1}D(x)[c A^{\mathsf{T}}w \sigma \mu D(x)^{-1}\mathbf{1}]$

$$ext{for } oldsymbol{Q} = oldsymbol{A} oldsymbol{D}(oldsymbol{s})^{-1} oldsymbol{D}(oldsymbol{x}) oldsymbol{A}^{\mathsf{T}} + oldsymbol{D}(oldsymbol{w})^{-1} oldsymbol{D}(oldsymbol{r}) \\ au oldsymbol{\omega} oldsymbol{D}(oldsymbol{s})^{-1} oldsymbol{D}(oldsymbol{x}) oldsymbol{A}^{\mathsf{T}} oldsymbol{\Delta} oldsymbol{w} - oldsymbol{c} + oldsymbol{A}^{\mathsf{T}} oldsymbol{w} - oldsymbol{c} + oldsymbol{A}^{\mathsf{T}} oldsymbol{w} + oldsymbol{c} oldsymbol{D}(oldsymbol{s})^{-1} oldsymbol{D}(oldsymbol{x}) oldsymbol{D}(oldsymbol{x}) oldsymbol{A}^{\mathsf{T}} oldsymbol{D}(oldsymbol{x}) oldsymbol{A}^{\mathsf{T}} oldsymbol{D}(oldsymbol{x}) oldsymbol{A}^{\mathsf{T}} oldsymbol{D}(oldsymbol{x}) oldsymbol{A}^{\mathsf{T}} oldsymbol{D}(oldsymbol{x}) oldsymbol{A}^{\mathsf{T}} oldsymbol{D}(oldsymbol{x}) oldsymbol{A}^{\mathsf{T}} oldsymbol{D}(oldsymbol{x}) oldsymbol{D}(oldsymbol{x}) oldsymbol{A}^{\mathsf{T}} oldsymbol{D}(oldsymbol{x}) oldsymbol{A}^{\mathsf{T}} oldsymbol{D}(oldsymbol{x}) oldsymbol{A}^{\mathsf{T}} oldsymbol{D}(oldsymbol{x}) oldsymbol{D}(oldsymbol{x}) oldsymbol{A}^{\mathsf{T}} oldsymbol{A}^{\mathsf{T}} oldsymbol{D}(oldsymbol{x}) oldsymbol{D}(oldsymbol{x}) oldsymbol{A}^{\mathsf{T}} oldsymbol{A}^{\mathsf{T}} oldsymbol{D}(oldsymbol{x}) oldsymbol{A}^{\mathsf{T}} oldsymbol{D}(oldsymbol{x}) oldsymbol{A}^{\mathsf{T}} oldsymbol{D}(oldsymbol{x}) oldsymbol{A}^{\mathsf{T}} oldsy$$

- 5:  $\Delta s \leftarrow \sigma \mu D(x)^{-1} \mathbf{1} s D(x)^{-1} D(s) \Delta x$
- 6:  $\Delta r \leftarrow \sigma \mu D(w)^{-1} \mathbf{1} r D(w)^{-1} D(r) \Delta w$
- 7: Compute the largest  $\alpha \in (0, 1)$  such that

$$\min_{i,j} \{ (\boldsymbol{x} + \alpha \Delta \boldsymbol{x})_i (\boldsymbol{s} + \alpha \Delta \boldsymbol{s})_i, (\boldsymbol{w} + \alpha \Delta \boldsymbol{w})_j (\boldsymbol{r} + \alpha \Delta \boldsymbol{r})_j \}$$

$$\geq \gamma \frac{(\boldsymbol{x} + \alpha \Delta \boldsymbol{x})^\mathsf{T} (\boldsymbol{s} + \alpha \Delta \boldsymbol{s}) + (\boldsymbol{w} + \alpha \Delta \boldsymbol{w})^\mathsf{T} (\boldsymbol{r} + \alpha \Delta \boldsymbol{r})}{n + m}.$$

- 8: Update  $(\boldsymbol{x}, \boldsymbol{w}, \boldsymbol{s}, \boldsymbol{r}) += \alpha(\Delta \boldsymbol{x}, \Delta \boldsymbol{w}, \Delta \boldsymbol{s}, \Delta \boldsymbol{r})$
- 9: **until** convergence of (x, w, s, r)
- 10: **return** the point x, which solves 1.

# Algorithm 2 Practical IPM for LPs

Input: An LP instance  $(\boldsymbol{A}, \boldsymbol{b}, \boldsymbol{c})$ , a barrier reduction hyperparameter  $\sigma \in (0, 1)$  and initial values  $(\boldsymbol{x}_0, \boldsymbol{w}_0, \boldsymbol{s}_0, \boldsymbol{r}_0, \mu_0)$  such that  $(\boldsymbol{x}_0, \boldsymbol{w}_0, \boldsymbol{s}_0, \boldsymbol{r}_0) > 0$  and  $\mu_0 = (\boldsymbol{x}_0^{\mathsf{T}} \boldsymbol{s}_0 + \boldsymbol{w}_0^{\mathsf{T}} \boldsymbol{r}_0)/(n+m)$ .

- 1: repeat
- 2: Compute  $\Delta w$  by solving the linear system  $Q\Delta w = b Ax + \sigma\mu D(w)^{-1}\mathbf{1} + AD(s)^{-1}D(x)[c A^{\mathsf{T}}w \sigma\mu D(x)^{-1}\mathbf{1}]$  for  $Q = AD(s)^{-1}D(x)A^{\mathsf{T}} + D(w)^{-1}D(r)$ .
- 3:  $\Delta x \leftarrow D(s)^{-1}D(x)[A^{\mathsf{T}}\Delta w c + A^{\mathsf{T}}w + \sigma\mu D(x)^{-1}1]$
- 4:  $\Delta s \leftarrow \sigma \mu D(x)^{-1} \mathbf{1} s D(x)^{-1} D(s) \Delta x$
- 5:  $\Delta r \leftarrow \sigma \mu D(w)^{-1} \mathbf{1} r D(w)^{-1} D(r) \Delta w$ 
  - : Find the largest  $\alpha > 0$  such that

$$\min_{i,j} \{ (\boldsymbol{x} + \alpha \Delta \boldsymbol{x})_i (\boldsymbol{s} + \alpha \Delta \boldsymbol{s})_i, \\ (\boldsymbol{w} + \alpha \Delta \boldsymbol{w})_j (\boldsymbol{r} + \alpha \Delta \boldsymbol{r})_j \} > 0$$

- 7: Update  $(\boldsymbol{x}, \boldsymbol{w}, \boldsymbol{s}, \boldsymbol{r}) += 0.99\alpha(\Delta \boldsymbol{x}, \Delta \boldsymbol{w}, \Delta \boldsymbol{s}, \Delta \boldsymbol{r})$
- 8:  $\mu \leftarrow \sigma \mu$
- 9: until convergence of (x, w, s, r)
- 10: **return** the point x, which solves 1.

features, and the output of  $\mathsf{MSG}^{(t)}$  to a single vectorial representation.

To adapt the parameters of the above functions, they are optimized end-to-end, usually through a variant of stochastic gradient descent, e.g., Kingma and Ba (2015), together with the parameters of a neural network used for classification or regression. In the following, we define a message-passing step as the application of a message and update function.

#### 3 SIMULATING IPMs VIA MPNNs

We now show that there exist MPNNs, with specific architecture and choices of parameters, such that Algorithms 1 and 2 can be interpreted as inference over these MPNNs for a specific tripartite graph encoding the LP as input.

Representing LPs as graphs Let I = (A, b, c)be an instance of LP. Similar to the setting of Ding et al. (2020), we model the instances with an (undirected) weighted tripartite graph G(I) := $(V(I), C(I), \{o\}, E(I)_{vc}, E(I)_{vc}, E(I)_{co}).$  Here, the node set  $V(I) := \{v_i \mid i \in [n]\}$  represents the variables of I, the node set  $C(I) := \{c_i \mid i \in [m]\}$ represents the constraints of I, and the node o represents the objective. Further, the first edge set  $E(I)_{vc}$  models the variable-constraint interaction, i.e.,  $E(I)_{vc} := \{(v_i, c_j) \mid A_{ij} \neq 0\}, \text{ where each such edge }$  $(v_i, c_i)$  is annotated with the weight  $A_{ij}$ . Further, the objective node o is connected to all other nodes in the graphs, i.e.,  $E(I)_{vo} := \{(o, v_i) \mid v_i \in V(I)\}$ and  $E(I)_{co} := \{(o, c_i) \mid c_i \in C(I)\}$ . Each edge  $(o, v_i) \in E(I)_{vo}$  is annotated with the weight  $c_i$ . Similarly, each edge  $(o, c_i) \in E(I)_{co}$  is annotated with the weight  $b_i$ . The resulting graph is illustrated in Fig-

Theoretical results We now state the main results of this paper. To describe them, first notice that Algorithms 1 and 2 operate by taking an initial point  $(\boldsymbol{x}_0, \boldsymbol{w}_0, \boldsymbol{s}_0, \boldsymbol{r}_0)$  and a duality measure  $\mu_0$ , and updating them after every iteration, yielding a sequence of points  $(\boldsymbol{x}_t, \boldsymbol{w}_t, \boldsymbol{s}_t, \boldsymbol{r}_t)$  and duality measure  $\mu_t$  for iterations t > 0. The following result shows that Algorithm 1 can be reproduced by a specific MPNN, in the sense that a fixed-depth MPNN can reproduce each of its iterations.

**Theorem 1.** There exists an MPNN  $f_{\mathsf{MPNN},\mathsf{IPM1}}$  composed of  $\mathcal{O}(m)$  message-passing steps that reproduces an iteration of Algorithm 1, in the sense that for any LP instance  $I = (\boldsymbol{A}, \boldsymbol{b}, \boldsymbol{c})$  and any iteration step  $t \geq 0$ ,  $f_{\mathsf{MPNN},\mathsf{IPM1}}$  maps the graph G(I) carrying  $[\boldsymbol{x}_t, \boldsymbol{s}_t]$  on the variable nodes and  $[\boldsymbol{w}_t, \boldsymbol{r}_t]$  on the constraint nodes to the same graph G(I) carrying  $[\boldsymbol{x}_{t+1}, \boldsymbol{s}_{t+1}]$  on the

variable nodes and  $[\boldsymbol{w}_{t+1}, \boldsymbol{r}_{t+1}]$  on the constraint nodes.

This implies, by composing several instances of  $f_{\text{MPNN,IPM1}}$ , that Algorithm 1 can be simulated by an MPNN with a number of layers proportional to the number of iterations taken by the algorithm.

**Proposition 2.** There exists an MPNN  $f_{\mathsf{MPNN},\mathsf{IPM2}}$  composed of  $\mathcal{O}(m)$  message-passing steps that reproduces each iteration of Algorithm 2, in the sense that for any LP instance I = (A, b, c) and any iteration step  $t \geq 0$ ,  $f_{\mathsf{MPNN},\mathsf{IPM2}}$  maps the graph G(I) carrying  $[x_t, s_t]$  on the variable nodes,  $[w_t, r_t]$  on the constraint nodes and  $[\mu_t]$  on the objective node to the same graph G(I) carrying  $[x_{t+1}, s_{t+1}]$  on the variable nodes,  $[w_{t+1}, r_{t+1}]$  on the constraint nodes and  $[\mu_{t+1}]$  on the objective node.

Similarly, this implies, by composing several instances of  $f_{\text{MPNN,IPM2}}$ , that Algorithm 2 can be simulated by an MPNN with a number of layers proportional to the number of iterations taken by the algorithm.

Implication of the theoretical results Theorem 1 and Proposition 2 show that MPNNs are, in principle, capable of simulating modern IPMs. That is, they are capable of solving LPs to optimality. Hence, our findings shed light on the recent success of MPNN-based neural architectures by Gasse et al. (2019) and similar approaches, which use MPNNs to mimic strong branching within the branch-and-bound framework for solving mixed-integer linear optimization problems. Moreover, in the following section, we derive MPNN architectures that act as lightweight proxies for solving LPs while being able to adapt to the given problem instance distributions. We verify their effectiveness empirically on real-world LP instances stemming from relaxing mixedinteger linear formulations of well-known combinatorial optimization problems.

# 4 IPM-MPNNs: MPNNs FOR LPs

Inspired by the theoretical alignment of IPMs and MPNNs derived above, we outline our IPM-MPNN framework, allowing for solving LP instances while adapting to a given problem instance distribution.

Given an LP instance I, we now outline an asynchronous MPNN operating on the tripartite graph G(I); see Section 3. Let  $\mathbf{h}_c^{(t)} \in \mathbb{R}^d$ , d > 0, be the node features of a constraint node  $c \in C(I)$  at iteration t > 0, and let  $\mathbf{h}_v^{(t)} \in \mathbb{R}^d$  and  $\mathbf{h}_o^{(t)} \in \mathbb{R}^d$  be the node features of a variable node  $v \in V(I)$  and the objective node o at iteration t, respectively. Moreover, let  $\mathbf{e}_{co}, \mathbf{e}_{vc}, \mathbf{e}_{vo}$  denote the edge weights. Initially, at t = 0, we set the node features by applying a linear mapping to the raw node features  $\mathbf{x}_v$ ,  $\mathbf{x}_c$  or  $\mathbf{x}_o$ , extracted from

the instance I; see Section 5 for details.

All three node types are updated in three separate update passes. In the first pass, we update the embeddings of constraint nodes from the embeddings of the variable nodes and of the objective node. That is, let  $c \in C(I)$  be a constraint node and let t > 0, then

$$\begin{split} \boldsymbol{h}_{c}^{(t)} \coloneqq & \mathsf{UPD}_{c}^{(t)} \Big[ \boldsymbol{h}_{c}^{(t-1)}, \mathsf{MSG}_{o \rightarrow c}^{(t)} \Big( \boldsymbol{h}_{o}^{(t-1)}, \boldsymbol{e}_{oc} \Big), \\ & \mathsf{MSG}_{v \rightarrow c}^{(t)} \Big( \big\{\!\!\big\{ (\boldsymbol{h}_{v}^{(t-1)}, \boldsymbol{e}_{vc}) \mid v \in N(c) \cap V(I) \big\}\!\!\big\} \Big) \Big]. \end{split}$$

Here, the parameterized message function  $\mathsf{MSG}^{(t)}_{\mathsf{v}\to\mathsf{c}}$  maps a multiset of vectors, i.e., variable node features and corresponding edge features  $e_{vc}$ , to a vector in  $\mathbb{R}^d$ . Similarly, the parameterized function  $\mathsf{MSG}_{\mathsf{o}\to\mathsf{c}}$  maps the current node features of the objective node and edge features  $e_{oc}$  to a vector in  $\mathbb{R}^d$ . Finally, the parameterized function  $\mathsf{UPD}^{(t)}_{\mathsf{c}}$  maps the constraint node's previous features, the outputs of  $\mathsf{MSG}^{(t)}_{\mathsf{o}\to\mathsf{c}}$  and  $\mathsf{MSG}^{(t)}_{\mathsf{v}\to\mathsf{c}}$  to vector in  $\mathbb{R}^d$ .

Next, similarly to the above, we update the objective node's features depending on variable and constraint node features,

$$\begin{split} \boldsymbol{h}_{\mathrm{o}}^{(t)} \coloneqq \mathrm{UPD}_{\mathrm{o}}^{(t)} \Big[ \boldsymbol{h}_{o}^{(t-1)}, \mathrm{MSG}_{\mathrm{c} \to \mathrm{o}}^{(t)} \Big( \{\!\!\{ \boldsymbol{h}_{c}^{(t)}, \boldsymbol{e}_{co} \mid c \in C(I) \}\!\!\} \Big), \\ \mathrm{MSG}_{\mathrm{v} \to \mathrm{o}}^{(t)} \Big( \{\!\!\{ \boldsymbol{h}_{v}^{(t-1)}, \boldsymbol{e}_{vo} \mid v \in V(I) \}\!\!\} \Big) \Big]. \end{split}$$

Finally, analogously to the update of the constraint nodes' features, we update the representation of a variable node  $v \in V(I)$  from the constraints nodes and objective node,

$$\begin{split} \boldsymbol{h}_{v}^{(t)} \coloneqq & \mathsf{UPD}_{v}^{(t)} \Big[ \boldsymbol{h}_{v}^{(t-1)}, \mathsf{MSG}_{\mathsf{o} \to v}^{(t)} \Big( \boldsymbol{h}_{o}^{(t)}, \boldsymbol{e}_{ov} \Big), \\ & \mathsf{MSG}_{\mathsf{c} \to v}^{(t)} \Big( \big\{\!\!\big\{ \boldsymbol{h}_{c}^{(t)}, \boldsymbol{e}_{cv} \mid c \in N(v) \cap V(C) \big\}\!\!\big\} \Big) \Big]. \end{split}$$

The entire process is executed asynchronously, in that the nodes updated later incorporate the most recent features updates from preceding nodes. We map each variable node feature  $\boldsymbol{h}_v^{(t)}$  to  $\mathsf{MLP}(\boldsymbol{h}_v^{(t)}) \in \mathbb{R}$ , where MLP is a multi-layer perceptron, and concatenate the resulting real numbers over all variable nodes columnwise, resulting in the final prediction  $\boldsymbol{z}^{(t)} \in \mathbb{R}^n$ .

In the experiments in Section 5, we probe various message-passing layers to express the various message and update functions. Concretely, we leverage the GCN (Kipf and Welling, 2017), GIN (Xu et al., 2019), and GEN (Li et al., 2020) MPNN layers, respectively; see Appendix C for details.

We train the above IPM-MPNN architecture, i.e., adapt its parameters, in a supervised fashion. Below, we outline the three components constituting our training loss function. To that, let  $(\boldsymbol{A}, \boldsymbol{b}, \boldsymbol{c})$  be an LP instance.

Variable supervision As discussed above, our IPM-MPNN aims to simulate the solving steps provided by a standard IPM. Thus, aligned with Theorem 1 and Proposition 2, a perfectly parameterized MPNN is expected to follow the steps without deviation for all T iterations. We maintain the intermediate outputs  $\mathbf{z}^{(t)} \in \mathbb{R}^n$  of each MPNN layer and calculate the mean squared error (MSE) loss between every pair of the expert solution  $\mathbf{y}^{(t)} \in \mathbb{R}^n$  and MPNN prediction  $\mathbf{z}^{(t)}$ . Moreover, we introduce a step decay factor  $\alpha \in [0,1]$  so that early steps play a less important role, resulting in the following loss function.

$$\mathcal{L}_{\text{var}} := \frac{1}{N} \sum_{i=1}^{N} \sum_{t=1}^{T} \alpha^{T-t} \| \boldsymbol{y}_{i}^{(t)} - \boldsymbol{z}_{i}^{(t)} \|_{2}^{2}, \qquad (7)$$

where N denotes the number of training samples.

Objective supervision We use regularization on the prediction regarding the ground-truth objective values at every step. Empirically, this regularization term helps with convergence and helps finding more feasible solutions that minimize the objective in case the LP instance has multiple solutions. Note that we do not predict the objective directly with our MPNNs but calculate it via  $c^{\mathsf{T}}z^{(t)}$  instead. Suppose the ground-truth values are given by  $c^{\mathsf{T}}y^{(t)}$ , we have

$$\mathcal{L}_{\text{obj}} := \frac{1}{N} \sum_{i=1}^{N} \sum_{t=1}^{T} \alpha^{T-t} \left[ \boldsymbol{c}^{\mathsf{T}} (\boldsymbol{y}_{i}^{(t)} - \boldsymbol{z}_{i}^{(t)}) \right]^{2}. \tag{8}$$

Constraint supervision Finally, we aim for the IPM-MPNN to predict an optimal solution regarding the objective value while satisfying all the constraints. To that, we introduce a regularization penalizing constraint violations, i.e.,

$$\mathcal{L}_{\text{cons}} := \frac{1}{N} \sum_{i=1}^{N} \sum_{t=1}^{T} \alpha^{T-t} \| \text{ReLU}(\boldsymbol{A}_{i} \boldsymbol{z}_{i}^{(t)} - \boldsymbol{b}_{i}) \|_{2}^{2}. \quad (9)$$

Finally, we combine the above three loss terms into the loss function

$$\mathcal{L} := w_{\text{var}} \mathcal{L}_{\text{var}} + w_{\text{obj}} \mathcal{L}_{\text{obj}} + w_{\text{cons}} \mathcal{L}_{\text{cons}}, \quad (10)$$

where we treat  $w_{\text{var}}, w_{\text{obj}}$ , and  $w_{\text{cons}} > 0$  as hyperparamters.

At test time, given an LP instance I, we construct the tripartite graph G(I) as outlined above and use the trained MPNN to predict the variables' values.

### 5 EXPERIMENTAL STUDY

Here, we empirically evaluate the ability of IPM-MPNNs to predict the optimal solutions of LPs. In particular, we aim to answer the following questions.

Table 1: Results of our proposed IPM-MPNNs ( $\checkmark$ ) versus bipartite representation ablations ( $\checkmark$ ). We report the relative objective gap and the constraint violation, averaged over all three runs. We print the best results per target in bold.

	m .	MPNN		Small in	stances		Large instances					
	Tri.	MPNN	Setcover	Indset	Cauc	Fac	Setcover	Indset	Cauc	Fac		
Objective gap [%]	1	GEN GCN GIN	$0.319 \pm 0.020$ $0.418 \pm 0.008$ $0.478 \pm 0.038$	$0.119\pm0.003$ $0.103\pm0.006$ $0.146\pm0.011$	$\begin{array}{c} \textbf{0.612} {\pm 0.049} \\ 0.682 {\pm 0.029} \\ 0.632 {\pm 0.036} \end{array}$	$0.549\pm0.112$ $0.578\pm0.015$ $0.810\pm0.221$	0.629±0.086 <b>0.420</b> ±0.047 0.711±0.115	$0.158 \pm 0.035$ $0.094 \pm 0.005$ $0.126 \pm 0.021$	$0.306 \pm 0.047$ $0.407 \pm 0.038$ $0.378 \pm 0.052$	$0.747 \pm 0.083$ $0.914 \pm 0.141$ $0.911 \pm 0.132$		
	х	GEN GCN GIN	$\begin{array}{c} 8.310{\pm}1.269 \\ 5.523{\pm}0.133 \\ 5.592{\pm}0.179 \end{array}$	$\begin{array}{c} 0.735 {\pm} 0.032 \\ 0.639 {\pm} 0.009 \\ 0.634 {\pm} 0.021 \end{array}$	$\substack{1.417 \pm 0.009\\1.394 \pm 0.081\\1.202 \pm 0.016}$	$\substack{2.976 \pm 0.013\\3.031 \pm 0.059\\2.996 \pm 0.031}$	$\begin{array}{c} 15.170{\pm}6.844 \\ 6.092{\pm}0.456 \\ 5.835{\pm}1.917 \end{array}$	$\begin{array}{c} 0.320{\pm0.008} \\ 0.298{\pm0.009} \\ 0.290{\pm0.005} \end{array}$	$\begin{array}{c} 0.851 {\pm} 0.122 \\ 0.766 {\pm} 0.093 \\ 0.810 {\pm} 0.140 \end{array}$	$\substack{2.531 \pm 0.025 \\ 2.535 \pm 0.034 \\ 2.660 \pm 0.062}$		
t violation	1	GEN GCN GIN	$\begin{array}{c} \textbf{0.002} {\pm 0.0002} \\ 0.002 {\pm 0.001} \\ 0.004 {\pm 0.001} \end{array}$	0.0006±0.00003 <b>0.0003</b> ±0.0001 0.0006±0.00008	$0.003 \pm 0.0007 \\ 0.002 \pm 0.00007 \\ 0.001 \pm 0.0001$	$0.002 {\pm} 0.001 \\ 0.002 {\pm} 0.0002 \\ 0.002 {\pm} 0.0005$	0.009±0.001 0.009±0.001 0.008±0.002	$\begin{array}{c} 0.0015 {\pm} 0.0003 \\ \textbf{0.0005} {\pm} 0.00004 \\ 0.0006 {\pm} 0.0001 \end{array}$	$\begin{array}{c} \textbf{0.0004} {\pm 0.0002} \\ 0.001 {\pm 0.0005} \\ 0.002 {\pm 0.0008} \end{array}$	$\begin{array}{c} 0.002{\pm}0.001 \\ \textbf{0.001}{\pm}\textbf{0.0004} \\ 0.002{\pm}0.0007 \end{array}$		
Constraint	х	GEN GCN GIN	$\begin{array}{c} 0.181 {\pm} 0.023 \\ 0.207 {\pm} 0.006 \\ 0.211 {\pm} 0.007 \end{array}$	$\begin{array}{c} 0.006 \pm 0.0003 \\ 0.004 \pm 0.001 \\ 0.003 \pm 0.0002 \end{array}$	$\begin{array}{c} 0.006 {\pm} 0.001 \\ 0.002 {\pm} 0.001 \\ 0.003 {\pm} 0.001 \end{array}$	$\begin{array}{c} 0.011{\pm}0.004 \\ 0.006{\pm}0.0003 \\ 0.008{\pm}0.002 \end{array}$	$\begin{array}{c} 0.309 {\pm} 0.025 \\ 0.267 {\pm} 0.049 \\ 0.236 {\pm} 0.014 \end{array}$	$\begin{array}{c} 0.004 {\pm} 0.0002 \\ 0.003 {\pm} 0.0004 \\ 0.003 {\pm} 0.0004 \end{array}$	$\begin{array}{c} 0.006 {\pm} 0.001 \\ 0.004 {\pm} 0.001 \\ 0.004 {\pm} 0.002 \end{array}$	$\begin{array}{c} 0.003 \pm 0.001 \\ 0.002 \pm 0.0003 \\ 0.003 \pm 0.0002 \end{array}$		

**Q1** Can MPNNs properly imitate the performance of IPM solvers in practice?

**Q2** How is MPNNs' performance compared with competing neural-network-based solutions?

Q3 What advantage does our MPNN architecture hold compared with traditional IPM solvers?

Q4 Do MPNNs generalize to instances larger than seen during training?

Our experimental results are reproducible with the code available at https://github.com/chendiqian/IPM\_MPNN.

Datasets We obtain LP instances from mixed-integer optimization instances by dropping the integrality constraints over variables. Following Gasse et al. (2019), we use four classes of problems, namely set covering, maximal independent set, combinatorial auction, and capacitated facility location. For each problem type, we generate small- and large-size instances. We describe the datasets and our parameters for dataset generation in Appendix D. From each LP instance I = (A, b, c), we generate a tripartite graph G(I), following Section 3, and construct initial node and edge features as follows. We indicate the *i*th row of the constraint matrix  $\boldsymbol{A}$  as  $A_i$  and the jth column as  $A_{\cdot,j}$ . For a given variable node  $v_i \in V(I)$ , its initial node features are set to the mean and standard deviation of the column vector  $\mathbf{A}_{\cdot,j}$ , resulting in two features. Analogously, for a constraint node  $c_i \in C(I)$ , we derive initial features from the statistical properties of the row vector  $A_i$ . For the objective node o, the features are characterized in a corresponding manner using the vector  $\boldsymbol{c}$ . In the supervised learning regime, it is mandatory to have ground truth labels to guide the model predictions. For our IPM-MPNNs, the outputs of each layer t are the prediction of the variables' value  $z^{(t)}$ . Consequently, we utilize the intermediate variable values  $\boldsymbol{y}^{(t)}$ , as provided by the solver, to serve as our ground truth. However,

to prevent the MPNN from becoming excessively deep, we sample the ground truth steps, i.e., we adopt an equidistant sampling strategy for the solver's steps, ensuring that the number of sampled steps aligns with the depth of the corresponding MPNN. We split the graph datasets into train, validation, and test splits with ratios 0.8, 0.1, and 0.1. We conducted the experiments by evaluating each dataset multiple times, performing three independent runs with distinct random seeds. The reported results represent the average numbers over the test set across these runs and the corresponding standard deviations. We executed all experiments on a single NVIDIA A100 80GB GPU card—see Appendix E for training-related hyperparameters.

IPM-MPNNs' ability to solve LPs (Q1) We collect and organize the results of our MPNN method in Table 1. We report the numbers on the four types of relaxed MILP instances, each with small and large sizes. As explained in Section 4, we leverage three types of MPNN layers, GCN (Kipf and Welling, 2017), GIN (Xu et al., 2019), and GEN (Li et al., 2020), as the backbone of our MPNN architectures. We split the table into two main parts, namely the mean absolute relative objective gap

$$\frac{1}{N} \sum_{i=1}^{N} \left| \frac{\boldsymbol{c}^{\mathsf{T}} (\boldsymbol{y}_{i}^{(T)} - \boldsymbol{z}_{i}^{(T)})}{\boldsymbol{c}^{\mathsf{T}} \boldsymbol{y}_{i}^{(T)}} \right| \times 100$$

of the last step T over the test set, and the mean absolute constraint violation of the last step

$$\frac{1}{N} \sum_{i=1}^{N} \frac{1}{m_i} \| \text{reLU}(\boldsymbol{A}_i \boldsymbol{z}_i^{(T)} - \boldsymbol{b}_i) \|_1,$$

where the normalization term  $m_i$  is the number of constraints of the *i*th instance. As seen, our IPM-MPNN architectures consistently align with the IPM solver

at the last converged step, with marginal constraint violation. Moreover, the relative objective gaps of our method are all under 1%. The GCN-based IPM-MPNNs perform best on large maximal independent set relaxation instances at 0.094  $\pm$  0.005%. Overall, GEN and GCN perform better than GIN layers among the three graph convolutions. The absolute constraint violations are mostly at the  $1\times 10^{-3}$  level, with the best  $(0.0003\pm0.0001)$  achieved by GCN on small maximal independent set relaxation instances.

Baselines (Q2) To answer question Q2, we compare IPM-MPNNs to two baselines. First, we compare our IPM-MPNNs to Chen et al. (2023), where the authors proposed encoding LP instances as bipartite graphs. In Table 1, the rows with a cross mark (X) on the left are the bipartite baselines. As seen in this table, our IPM-MPNNs outperform the bipartite architectures in all instances with all types of MPNNs. Most relative objective gaps lie above 1\%, except on the maximal independent set and large combinatorial auction relaxation instances. The largest gap is observed on the small set covering relaxation instances by GEN, with the baseline reporting as much as  $26.1 \times$  higher constraint violation number. Hence, our results indicate that IPM-MPNNs's tripartite representation is crucial. We also compare our IPM-MPNNs to a neural-ODE-based approach (Wu and Lisser, 2023). Since their approach is quite expensive during training by means of both time and GPU memory, we generate 1000 mini-sized instances. Due to the architectureagnostic property of their approach, we embed our MPNNs in their training pipeline. When presenting the runtime and GPU usage, we use the same batch size as the baseline method on our MPNN approach for a fair comparison, even though our method can scale to a much larger batch size in practice. We report results in Table 2. Taking the GEN layer as an example, our method shows consistently better results than the neural-ODE baseline method by reaching at most  $14.2\times$  lower relative objective gap,  $8.6\times$  faster training, and 300.8× less memory on the mini-sized capacitated facility location relaxation instances.

Inference time profiling (Q3) We also compare IPM-MPNN's performance to exact IPM solvers. Thereto, we compare the time required to solve an instance between traditional solvers, namely SciPy's IPM solver and a Python-based custom-build one, and our IPM-MPNN. We run the solvers and our MPNNs on the test set of each dataset and report the mean and standard deviation in seconds. According to Table 3, our MPNN clearly outperforms the SciPy IPM solver on all large instances. Further, IPM-MPNNs beat our Python-based IPM solver described in Algorithm 2 on all instances. It is worth noting that both IPM solvers

Table 2: Comparing between IPM-MPNNs and the Wu and Lisser (2023) method on 1000 mini-sized instances. We report the average relative objective gap, constraint violation, training time over three runs, and maximal GPU memory allocated. We print the best results per target in bold.

	Method	MPNN	Setcover	Indset	Cauc	Fac
gap [%]	ODE	GEN GCN GIN	$\substack{14.915 \pm 0.425\\14.545 \pm 0.055\\15.050 \pm 0.228}$	$6.225\pm0.097$ $6.148\pm0.071$ $6.474\pm0.114$	$\substack{13.845 \pm 0.554 \\ 12.945 \pm 0.385 \\ 13.470 \pm 1.145}$	$\begin{array}{c} 20.560{\scriptstyle \pm 0.059} \\ 20.690{\scriptstyle \pm 0.037} \\ 21.010{\scriptstyle \pm 0.529} \end{array}$
Obj. g	Ours	GEN GCN GIN	$2.555\pm0.122$ $2.375\pm0.062$ $2.740\pm0.3184$	$1.580\pm0.095$ $1.447\pm0.152$ $1.404\pm0.153$	2.733±0.074 2.769±0.091 2.847±0.091	$\substack{1.449 \pm 0.255\\1.478 \pm 0.154\\\textbf{1.328} \pm \textbf{0.201}}$
Constraint vio.	ODE	GEN GCN GIN	$\begin{array}{c} 0.072 {\pm} 0.006 \\ 0.049 {\pm} 0.012 \\ 0.064 {\pm} 0.005 \end{array}$	$\begin{array}{c} 0.046 {\pm} 0.002 \\ 0.048 {\pm} 0.008 \\ 0.043 {\pm} 0.008 \end{array}$	$\begin{array}{c} 0.025{\pm}0.008 \\ 0.025{\pm}0.0002 \\ 0.024{\pm}0.005 \end{array}$	$\begin{array}{c} 0.020{\scriptstyle \pm 0.001} \\ 0.020{\scriptstyle \pm 0.0005} \\ 0.014{\scriptstyle \pm 0.004} \end{array}$
Constra	Ours	GEN GCN GIN	$\begin{array}{c} \textbf{0.023} {\pm 0.002} \\ 0.030 {\pm 0.003} \\ 0.023 {\pm 0.005} \end{array}$	$\begin{array}{c} 0.005 \pm 0.0001 \\ 0.005 \pm 0.0006 \\ \textbf{0.005} \pm 0.0003 \end{array}$	$\substack{0.015 \pm 0.003 \\ 0.017 \pm 0.002 \\ \textbf{0.014} \pm \textbf{0.001}}$	$\begin{array}{c} 0.013 \pm 0.003 \\ \textbf{0.005} \pm 0.0006 \\ 0.006 \pm 0.0006 \end{array}$
le [s]	ODE	GEN GCN GIN	47.829 57.196 55.918	51.283 80.133 64.628	63.068 79.606 39.904	96.298 34.297 62.448
Time	Ours	GEN GCN GIN	10.177 18.964 <b>6.042</b>	9.617 8.688 <b>8.096</b>	9.946 <b>7.368</b> 8.881	11.124 <b>8.834</b> 10.771
Memory (GB)	ODE	GEN GCN GIN	16.455 16.489 18.238	25.931 34.003 30.101	23.354 23.805 13.482	44.520 10.640 24.713
Memor	Ours	GEN GCN GIN	0.091 0.201 0.094	0.088 0.134 <b>0.073</b>	0.101 <b>0.069</b> 0.148	0.148 <b>0.142</b> 0.187

Table 3: Comparing IPM-MPNNs' inference time to SciPy's IPM implementation and our Python-based IPM solver. We report mean and standard deviation in seconds over three runs. We print the best results per target in bold.

Instances	SciPy Solver	Our Solver	GEN	GCN	GIN
Small setcover Large setcover	0.006±0.004 0.390±0.098	$\substack{0.071 \pm 0.015 \\ 3.696 \pm 2.141}$	$0.033{\scriptstyle \pm 0.001}\atop0.033{\scriptstyle \pm 0.001}$	$0.029{\scriptstyle \pm 0.001}\atop0.030{\scriptstyle \pm 0.001}$	$\substack{0.017 \pm 0.001 \\ 0.021 \pm 0.001}$
Small indset Large indset	0.008±0.067 0.226±0.087	$0.089{\scriptstyle \pm 0.024}\atop 1.053{\scriptstyle \pm 0.281}$	$0.033{\scriptstyle \pm 0.001}\atop0.033{\scriptstyle \pm 0.002}$	$0.031{\scriptstyle \pm 0.002}\atop0.030{\scriptstyle \pm 0.001}$	$0.021 \pm 0.001$ $0.021 \pm 0.001$
Small cauc Large cauc	0.012±0.005 0.282±0.065	$\substack{0.151 \pm 0.035 \\ 3.148 \pm 0.880}$	$\substack{0.033 \pm 0.001 \\ 0.033 \pm 0.001}$	$\substack{0.028 \pm 0.001 \\ 0.029 \pm 0.001}$	0.021±0.001 <b>0.021</b> ±0.001
Small fac Large fac	0.017±0.011 0.732±0.324	$\substack{2.025 \pm 1.854 \\ 6.229 \pm 2.672}$	$0.029\pm0.001 \atop 0.030\pm0.001$	$\substack{0.029 \pm 0.001 \\ 0.031 \pm 0.001}$	0.022±0.001 <b>0.022</b> ±0.001

exhibit sensitivity to problem sizes. For example, the SciPy solver sees a performance degradation of approximately  $65.0\times$  when transitioning from small to large set covering problems. In contrast, our MPNN method demonstrates a more consistent behavior across varying problem sizes, showing only  $1.2\times$  slowdown for the analogous instances. Hence, we can positively answer question Q3.

Size generalization (Q4) We investigate the possibility of generalizing our pre-trained MPNNs to larger instances than encountered during training. To that, we generate new sets of novel instances, each with the same number of instances as the test set. In Table 11 in the appendix, we list our training instance sizes and a collection of test instance sizes. Taking GEN on set covering relaxation problems as an example, as the in-

ference size grows, the relative objective gap increases a bit, while the constraint violations are overall worse than on the training set. Notably, for the training size [600,800], which is at least  $1.37 \times$  larger than the training instances, the objective gap is merely 0.28% worse than [500,700] size. For question  $\mathbf{Q4}$ , we can conclude that our pre-trained MPNNs can generalize to unseen, larger instances to some extent.

# 6 CONCLUSION

In summary, our study establishes a strong connection between (MPNNs and IPMs for LPs. We have shown that MPNNs can effectively simulate IPM iterations, revealing their potential in emulating strong branching within the branch-and-bound framework, as demonstrated by Gasse et al. (2019). In addition, building on this connection, we proposed IPM-MPNNs for learning to solve large-scale LP instances approximately, surpassing neural baselines and exact IPM solvers in terms of solving time across various problem domains. Looking forward, promising avenues for further research involve expanding our theoretical framework to encompass a broader range of convex optimization problems.

#### Acknowledgments

CQ and CM are partially funded by a DFG Emmy Noether grant (468502433) and RWTH Junior Principal Investigator Fellowship under Germany's Excellence Strategy.

#### References

- Achterberg, T., Koch, T., and Martin, A. (2005). Branching rules revisited. *Operations Research Letters*, 33(1):42–54.
- Baskin, I. I., Palyulin, V. A., and Zefirov, N. S. (1997). A neural device for searching direct correlations between structures and properties of chemical compounds. *Journal of Chemical Information and Computer Sciences*, 37(4):715–721.
- Bello, I., Pham, H., Le, Q. V., Norouzi, M., and Bengio, S. (2016). Neural combinatorial optimization with reinforcement learning. CoRR, abs/1611.09940.
- Bengio, Y., Frejinger, E., Lodi, A., Patel, R., and Sankaranarayanan, S. (2020). A learning-based algorithm to quickly compute good primal solutions for stochastic integer programs. In *International Conference on Integration of Constraint Programming, Artificial Intelligence, and Operations Research*, pages 99–111.
- Bengio, Y., Lodi, A., and Prouvost, A. (2021). Machine learning for combinatorial optimization: A

- methodological tour d'horizon.  $Eur.\ J.\ Oper.\ Res.$ , 290(2):405-421.
- Bruna, J., Zaremba, W., Szlam, A., and LeCun, Y. (2014). Spectral networks and deep locally connected networks on graphs. In *International Conference on Learning Representation*.
- Cappart, Q., Chételat, D., Khalil, E. B., Lodi, A., Morris, C., and Veličković, P. (2021). Combinatorial optimization and reasoning with graph neural networks. In *Joint Conference on Artificial Intelligence*, pages 4348–4355.
- Chen, Z., Liu, J., Wang, X., and Yin, W. (2023). On representing linear programs by graph neural networks. In *International Conference on Learning Representations*.
- Chmiela, A., Khalil, E., Gleixner, A., Lodi, A., and Pokutta, S. (2021). Learning to schedule heuristics in branch and bound. Advances in Neural Information Processing Systems, 34.
- Colombo, M. and Gondzio, J. (2008). Further development of multiple centrality correctors for interior point methods. Computational Optimization and Applications, 41:277–305.
- Cybenko, G. (1992). Approximation by superpositions of a sigmoidal function. *Math. Control. Signals Syst.*, 5(4):455.
- Defferrard, M., Bresson, X., and Vandergheynst, P. (2016). Convolutional neural networks on graphs with fast localized spectral filtering. In *Advances in Neural Information Processing Systems*, pages 3837–3845.
- Deza, A. and Khalil, E. B. (2023). Machine learning for cutting planes in integer programming: A survey. In *Joint Conference on Artificial Intelligence*, pages 6592–6600.
- Ding, J.-Y., Zhang, C., Shen, L., Li, S., Wang, B., Xu, Y., and Song, L. (2020). Accelerating primal solution findings for mixed integer programs based on solution prediction. In AAAI Conference on Artificial Intelligence.
- Duvenaud, D., Maclaurin, D., Aguilera-Iparraguirre, J., Gómez-Bombarelli, R., Hirzel, T., Aspuru-Guzik, A., and Adams, R. P. (2015). Convolutional networks on graphs for learning molecular fingerprints. In *Advances in Neural Information Processing Systems*, pages 2224–2232.
- Fan, Z., Wang, X., Yakovenko, O., Sivas, A. A., Ren, O., Zhang, Y., and Zhou, Z. (2023). Smart initial basis selection for linear programs. In *International* Conference on Machine Learning, volume 202, pages 9650–9664.

- Gasse, M., Chételat, D., Ferroni, N., Charlin, L., and Lodi, A. (2019). Exact combinatorial optimization with graph convolutional neural networks. In Advances in Neural Information Processing Systems, pages 15554–15566.
- Gilmer, J., Schoenholz, S. S., Riley, P. F., Vinyals, O., and Dahl, G. E. (2017). Neural message passing for quantum chemistry. In *International Conference on Machine Learning*, pages 1263–1272.
- Gondzio, J. (2012). Interior point methods 25 years later. European Journal of Operational Research, 218:587–601.
- Gupta, P., Gasse, M., Khalil, E. B., Mudigonda, P. K., Lodi, A., and Bengio, Y. (2020). Hybrid models for learning to branch. In Advances in Neural Information Processing Systems 33.
- Gupta, P., Khalil, E. B., Chételat, D., Gasse, M., Lodi, A., Bengio, Y., and Kumar, M. P. (2022). Lookback for learning to branch. *Transactions on Machine Learning Research*, 2022.
- Hamilton, W. L., Ying, Z., and Leskovec, J. (2017). Inductive representation learning on large graphs. In Advances in Neural Information Processing Systems, pages 1024–1034.
- Khalil, E. B., Bodic, P. L., Song, L., Nemhauser, G. L., and Dilkina, B. (2016). Learning to branch in mixed integer programming. In AAAI Conference on Artificial Intelligence, pages 724–731.
- Khalil, E. B., Dilkina, B., Nemhauser, G. L., Ahmed, S., and Shao, Y. (2017). Learning to run heuristics in tree search. In *International Joint Conference on Artificial Intelligence*, pages 659–666.
- Khalil, E. B., Morris, C., and Lodi, A. (2022). MIP-GNN: A data-driven framework for guiding combinatorial solvers. In AAAI Conference on Artificial Intelligence, pages 10219–10227.
- Kingma, D. P. and Ba, J. (2015). Adam: A method for stochastic optimization. In *International Conference* on Learning Representations.
- Kipf, T. N. and Welling, M. (2017). Semi-supervised classification with graph convolutional networks. In International Conference on Learning Representations.
- Kireev, D. B. (1995). Chemnet: A novel neural network based method for graph/property mapping. *Journal of Chemical Information and Computer Sciences*, 35(2):175–180.
- Kotary, J., Fioretto, F., Van Hentenryck, P., and Wilder, B. (2021). End-to-end constrained optimization learning: A survey. CoRR, abs/2103.16378.
- Leshno, M., Lin, V. Y., Pinkus, A., and Schocken, S. (1993). Multilayer feedforward networks with a

- nonpolynomial activation function can approximate any function. *Neural Networks*, 6(6):861–867.
- Li, G., Xiong, C., Thabet, A., and Ghanem, B. (2020). Deepergen: All you need to train deeper GCNs. CoRR, abs/2006.07739.
- Li, X., Qu, Q., Zhu, F., Zeng, J., Yuan, M., Mao, K., and Wang, J. (2022). Learning to reformulate for linear programming. *CoRR*, *abs/2201.06216*.
- Merkwirth, C. and Lengauer, T. (2005). Automatic generation of complementary descriptors with molecular graph networks. *Journal of Chemical Information and Modeling*, 45(5):1159–1168.
- Micheli, A. (2009). Neural network for graphs: A contextual constructive approach. *IEEE Transactions on Neural Networks*, 20(3):498–511.
- Micheli, A. and Sestito, A. S. (2005). A new neural network model for contextual processing of graphs. In *Italian Workshop on Neural Nets Neural Nets and International Workshop on Natural and Artificial Immune Systems*, pages 10–17.
- Nair, V., Bartunov, S., Gimeno, F., von Glehn, I., Lichocki, P., Lobov, I., O'Donoghue, B., Sonnerat, N., Tjandraatmadja, C., Wang, P., Addanki, R., Hapuarachchi, T., Keck, T., Keeling, J., Kohli, P., Ktena, I., Li, Y., Vinyals, O., and Zwols, Y. (2020). Solving mixed integer programs using neural networks. CoRR, abs/2012.13349.
- Nocedal, J. and Wright, S. J. (2006). *Numerical optimization*. Springer, 2 edition.
- Scarselli, F., Gori, M., Tsoi, A. C., Hagenbuchner, M., and Monfardini, G. (2009). The graph neural network model. *IEEE Transactions on Neural Networks*, 20(1):61–80.
- Seyfi, M., Banitalebi-Dehkordi, A., Zhou, Z., and Zhang, Y. (2023). Exact combinatorial optimization with temporo-attentional graph neural networks. In European Conference on Machine Learning and Knowledge Discovery in Databases, pages 268–283.
- Shanno, D. F. (2012). Who invented the interior-point method?
- Song, J., Lanka, R., Yue, Y., and Dilkina, B. (2020). A general large neighborhood search framework for solving integer linear programs. In *Advances in Neural Information Processing Systems*.
- Sperduti, A. and Starita, A. (1997). Supervised neural networks for the classification of structures. *IEEE Transactions on Neural Networks*, 8(3):714–35.
- Veličković, P., Ying, R., Padovano, M., Hadsell, R., and Blundell, C. (2020). Neural execution of graph algorithms. In *International Conference on Learning Representations*.

- Veličković, P., Cucurull, G., Casanova, A., Romero, A., Liò, P., and Bengio, Y. (2018). Graph attention networks. In *International Conference on Learning Representations*.
- Wu, D. and Lisser, A. (2023). A deep learning approach for solving linear programming problems. *Neurocomputing*, 520:15–24.
- Xu, K., Hu, W., Leskovec, J., and Jegelka, S. (2019). How powerful are graph neural networks? In *International Conference on Learning Representations*.
- Zarpellon, G., Jo, J., Lodi, A., and Bengio, Y. (2020). Parameterizing branch-and-bound search trees to learn branching policies. *CoRR*, abs/2002.05120.

### **Algorithm 3** Conjugate gradient algorithm for IPMs

```
Input: An instance I = (A, b, c) and a point (x, w, s, r) > 0.
  1: p \leftarrow b - Ax + \sigma \mu D(w)^{-1} 1 + AD(s)^{-1} D(x) [c - A^{\mathsf{T}}w - \sigma \mu D(x)^{-1} 1]
  2: \boldsymbol{v} \leftarrow -\boldsymbol{p}
  3: \Delta w \leftarrow 0
  4: for m iterations do
               oldsymbol{u} \leftarrow [oldsymbol{A} oldsymbol{D}(oldsymbol{s})^{-1} oldsymbol{D}(oldsymbol{x}) oldsymbol{A}^\mathsf{T} + oldsymbol{D}(oldsymbol{w})^{-1} oldsymbol{D}(oldsymbol{r})] oldsymbol{p}
               \alpha \leftarrow \boldsymbol{v}^\mathsf{T} \boldsymbol{v} / \boldsymbol{p}^\mathsf{T} \boldsymbol{u}
                \Delta \boldsymbol{w} += \alpha \boldsymbol{p}
  7:
               \boldsymbol{v}_{\text{new}} \leftarrow \boldsymbol{v} + \alpha \boldsymbol{u}
  8:
               \beta \leftarrow \boldsymbol{v}_{\mathrm{new}}^{\mathsf{T}} \boldsymbol{v}_{\mathrm{new}} / \boldsymbol{v}^{\mathsf{T}} \boldsymbol{v}
  9:
               oldsymbol{v} \leftarrow oldsymbol{v}_{	ext{new}}
10:
               \boldsymbol{p} \leftarrow -\boldsymbol{v} + \beta \boldsymbol{p}
11:
12: end for
13: return A direction \Delta w that solves the system (6).
```

### A Extended notation

A graph G is a pair (V(G), E(G)) with finite sets of vertices or nodes V(G) and edges  $E(G) \subseteq \{\{u, v\} \subseteq V(G) \mid u \neq v\}$ . An attributed graph G is a triple (V(G), E(G), a) with a graph (V(G), E(G)) and (vertex)attribute function  $a: V(G) \to \mathbb{R}^{1 \times d}$ , for some d > 0. Then a(v) are an node attributes or features of v, for v in V(G). Equivalently, we define an n-vertex attributed graph G := (V(G), E(G), a) as a pair G = (G, L), where G = (V(G), E(G)) and G = (G, L) is a node attribute matrix. Here, we identify V(G) with [n]. For a matrix G = (I) in G = (I) is an G = (I) in G = (I) the G = (I) is denoted by G = (I) in G = (I) is denoted by G = (I) in G = (I) is denoted by G = (I) in G = (I)

# B Missing proofs

In this section, we prove Theorem 1 and Proposition 2. To do so, first notice the following. In Step 3 of Algorithm 1 and Step 2 of Algorithm 2, we must solve the system Equation (6). This can be done as follows. Since  $(x, w, s, r) \ge 0$  at any step of the algorithm, the matrix  $Q = AD(s)^{-1}D(x)A^{\mathsf{T}} + D(w)^{-1}D(r)$  is always symmetric and positive definite. Therefore, we can solve the system with the conjugate gradient algorithm (Nocedal and Wright, 2006, Algorithm 5.2), say with initial point set at  $\Delta w_0 = 0$  for simplicity. A specialization of the algorithm to the problem of solving Equation (6) is described as Algorithm 3.

**Lemma 3.** There exists a MPNN  $f_{\mathsf{MPNN,CG}}$  composed of a  $\mathcal{O}(m)$  successive message-passing steps that reproduces Algorithm 3, in the sense which for any LP instance  $I = (\boldsymbol{A}, \boldsymbol{b}, \boldsymbol{c})$  and any point  $(\boldsymbol{x}, \boldsymbol{s}, \boldsymbol{w}, \boldsymbol{r}) > \boldsymbol{0}$ ,  $f_{\mathsf{MPNN,CG}}$  maps the graph G(I) carrying  $[\boldsymbol{x}, \boldsymbol{s}]$  on the variable nodes,  $[\boldsymbol{w}, \boldsymbol{r}]$  on the constraint nodes and  $[\mu]$  on the objective node to the same graph G(I) carrying the output  $[\Delta \boldsymbol{w}]$  of Algorithm 3 on the constraint nodes.

*Proof.* We will go through every step of the algorithm and show that it can be computed by message-passing steps on G(I).

- For Step 1, the computation can be broken down as follows. First, we can compute  $h_1 \leftarrow A^T w$ ,  $h_2 \leftarrow \mu \mathbf{1}_n$  and  $h_3 \leftarrow c$  by a constraints-to-variables and two objective-to-variables message-passing steps, respectively. Next, one can compute  $h_4 = -x + D(s)^{-1}D(x)[h_3 h_1 \sigma D(x)^{-1}h_2]$  as a local operation on variable nodes. Then we can compute  $h_5 \leftarrow Ah_4$ ,  $h_6 \leftarrow \mu \mathbf{1}_m$  and  $h_7 \leftarrow b$  as a variables-to-constraints and two objective-to-constraints message-passing steps, respectively. Finally, we can compute  $p \leftarrow h_7 + h_5 + \sigma D(w)^{-1}h_6$  as a local operation on constraint nodes.
- Steps 2 and 3 are just local operations on constraint nodes.
- Step 5 can be broken down as  $h_1 \leftarrow A^T p$ ,  $h_2 \leftarrow D(s)^{-1} D(x) h_1$ ,  $h_3 \leftarrow A h_2$ ,  $u \leftarrow h_3 + D(w)^{-1} D(r) p$ . This can be realized as a constraints-to-variables message-passing step, a local operation on variable nodes, a variables-to-constraints message-passing step, and a local operation on constraint nodes.

- Step 6 can be broken down as  $h_1 \leftarrow v^{\mathsf{T}}v$ ,  $h_2 \leftarrow p^{\mathsf{T}}u$ ,  $\alpha \leftarrow h_1/h_2$ . This can be realized as a constraints-to-objective message-passing step, and a local operation on the objective node.
- Step 7 can be broken down as a message-passing step from the objective node to the constraint nodes  $h_1 \leftarrow \alpha 1$ , followed by a local operation on the constraint nodes  $\Delta w \leftarrow \Delta w + D(h_1)p$ .
- Similarly, step 8 can be written an objective-to-constraints message-passing step  $h_1 \leftarrow \alpha 1$ , followed by a local operation on constraint nodes  $\Delta v_{\text{new}} \leftarrow v + D(h_1)u$ .
- Step 9 can be broken down as  $h_1 \leftarrow v_{\text{new}}^\mathsf{T} v_{\text{new}}$ ,  $h_2 \leftarrow v^\mathsf{T} v$ ,  $\beta \leftarrow h_1/h_2$ . This can be realized as a constraints-to-objective message-passing step, and a local operation on the objective node.
- Step 10 is a local operation on constraint nodes.
- Finally, step 11 can be written an objective-to-constraints message-passing step  $h_1 \leftarrow \beta \mathbf{1}$ , followed by a local operation on constraint nodes  $\Delta p \leftarrow -v + D(h_1)p$ .

Counting the number of successive message-passing steps, we find that Steps 1-3 can be realized in 8 message-passing steps, while each iteration, comprised of Steps 5-11, can be realized in 9 message-passing steps, completing the proof.

We now move on with the proofs of Theorem 1 and Proposition 2.

**Theorem 4.** There exists an MPNN  $f_{\text{MPNN,IPM1}}$  composed of  $\mathcal{O}(m)$  message-passing steps that reproduces an iteration of Algorithm 1, in the sense that for any LP instance  $I = (\boldsymbol{A}, \boldsymbol{b}, \boldsymbol{c})$  and any iteration step  $t \geq 0$ ,  $f_{\text{MPNN,IPM1}}$  maps the graph G(I) carrying  $[\boldsymbol{x}_t, \boldsymbol{s}_t]$  on the variable nodes and  $[\boldsymbol{w}_t, \boldsymbol{r}_t]$  on the constraint nodes to the same graph G(I) carrying  $[\boldsymbol{x}_{t+1}, \boldsymbol{s}_{t+1}]$  on the variable nodes and  $[\boldsymbol{w}_{t+1}, \boldsymbol{r}_{t+1}]$  on the constraint nodes.

*Proof.* We need to check that every step can be computed by message-passing steps over G(I).

- Step 2 can be written as  $h_1 \leftarrow x^T s$ ,  $h_2 \leftarrow w^T r$ ,  $\mu = (h_1 + h_2)/(n + m)$ . These can be realized as a variable-to-objective message-passing step, a constraints-to-objective message-passing step, and a local operation on the objective node, respectively.
- Step 3 can be written as message-passing steps by Lemma 3.
- Step 4 can be broken down as follows. We can compute  $h_1 \leftarrow A^{\mathsf{T}}[w + \Delta w]$ ,  $h_2 \leftarrow \mu \mathbf{1}_n$  and  $h_3 \leftarrow c$  by a constraints-to-variables and two objective-to-variables message-passing steps, respectively. Then, one can compute  $\Delta x \leftarrow D(s)^{-1}D(x)h_1 h_3 + \sigma D(x)^{-1}h_2$  by a local operation on variable nodes.
- Step 5 can be realized by taking an objective-to-variables message-passing step  $h_1 \leftarrow \mu \mathbf{1}_n$ , and computing  $\Delta s \leftarrow \sigma D(x)^{-1} h_1 s D(x)^{-1} D(s) \Delta x$ .
- Step 6 can be realized by taking an objective-to-constraints message-passing step  $h_1 \leftarrow \mu \mathbf{1}_m$ , and computing  $\Delta r \leftarrow \sigma D(w)^{-1} h_1 r D(w)^{-1} D(r) \Delta w$ .
- Step 7 can be performed by message-passing steps as follows. We need to find the largest  $\alpha \in (0,1)$  such that

$$(\mathbf{x} + \alpha \Delta \mathbf{x})_i (\mathbf{s} + \alpha \Delta \mathbf{s})_i \tag{11}$$

$$\geq \gamma \frac{(\boldsymbol{x} + \alpha \Delta \boldsymbol{x})^{\mathsf{T}} (\boldsymbol{s} + \alpha \Delta \boldsymbol{s}) + (\boldsymbol{w} + \alpha \Delta \boldsymbol{w})^{\mathsf{T}} (\boldsymbol{r} + \alpha \Delta \boldsymbol{r})}{n+m}$$
(12)

for every  $i \in [n]$  and

$$(\boldsymbol{w} + \alpha \Delta \boldsymbol{w})_{i} (\boldsymbol{r} + \alpha \Delta \boldsymbol{r})_{i}$$

$$(13)$$

$$\geq \gamma \frac{(\boldsymbol{x} + \alpha \Delta \boldsymbol{x})^{\mathsf{T}} (\boldsymbol{s} + \alpha \Delta \boldsymbol{s}) + (\boldsymbol{w} + \alpha \Delta \boldsymbol{w})^{\mathsf{T}} (\boldsymbol{r} + \alpha \Delta \boldsymbol{r})}{n+m}$$
(14)

for every  $j \in [m]$ . Equivalently, for each  $i \in [n]$ , we can find the largest  $\alpha_i < 1$  such that 12 holds, that is such that

$$\alpha_i^2 \left( \Delta x_i \Delta s_i - \gamma \frac{\Delta \mathbf{x}^\mathsf{T} \Delta s + \Delta \mathbf{w}^\mathsf{T} \Delta \mathbf{r}}{n+m} \right)$$

$$+ \alpha_i \left( x_i \Delta s_i + \Delta x_i s_i - \gamma \frac{\mathbf{x}^\mathsf{T} \Delta s + \Delta \mathbf{x}^\mathsf{T} s + \mathbf{w}^\mathsf{T} \Delta \mathbf{r} + \Delta \mathbf{w}^\mathsf{T} \mathbf{r}}{n+m} \right)$$

$$+ \left( x_i s_i - \gamma \frac{\mathbf{x}^\mathsf{T} s + \mathbf{w}^\mathsf{T} \mathbf{r}}{n+m} \right) \ge 0$$

holds; and similarly, find the largest  $\bar{\alpha}_i < 1$  such that 14 holds, that is such that

$$\bar{\alpha}_{j}^{2} \left( \Delta w_{j} \Delta r_{j} - \gamma \frac{\Delta \boldsymbol{x}^{\mathsf{T}} \Delta \boldsymbol{s} + \Delta \boldsymbol{w}^{\mathsf{T}} \Delta \boldsymbol{r}}{n+m} \right)$$

$$+ \bar{\alpha}_{j} \left( w_{j} \Delta r_{j} + \Delta w_{j} r_{j} - \gamma \frac{\boldsymbol{x}^{\mathsf{T}} \Delta \boldsymbol{s} + \Delta \boldsymbol{x}^{\mathsf{T}} \boldsymbol{s} + \boldsymbol{w}^{\mathsf{T}} \Delta \boldsymbol{r} + \Delta \boldsymbol{w}^{\mathsf{T}} \boldsymbol{r}}{n+m} \right)$$

$$+ \left( w_{j} r_{j} - \gamma \frac{\boldsymbol{x}^{\mathsf{T}} \boldsymbol{s} + \boldsymbol{w}^{\mathsf{T}} \boldsymbol{r}}{n+m} \right) \geq 0$$

holds; then  $\alpha = \min_{i,j} \{\alpha_i, \bar{\alpha}_j\}.$ 

This can be computed by message-passing steps as follows. First, we can compute  $\mathbf{h}_1 \leftarrow \Delta \mathbf{x}^{\mathsf{T}} \Delta \mathbf{s}$ ,  $\mathbf{h}_2 \leftarrow \Delta \mathbf{x}^{\mathsf{T}} \mathbf{s}$ ,  $\mathbf{h}_3 \leftarrow \mathbf{x}^{\mathsf{T}} \Delta \mathbf{s}$  and  $\mathbf{h}_4 \leftarrow \mathbf{x}^{\mathsf{T}} \mathbf{s}$  by variable-to-objective message-passing steps; and similarly  $\bar{\mathbf{h}}_1 \leftarrow \Delta \mathbf{w}^{\mathsf{T}} \Delta \mathbf{r}$ ,  $\bar{\mathbf{h}}_2 \leftarrow \Delta \mathbf{w}^{\mathsf{T}} \mathbf{r}$ ,  $\bar{\mathbf{h}}_3 \leftarrow \mathbf{w}^{\mathsf{T}} \Delta \mathbf{r}$ ,  $\bar{\mathbf{h}}_4 \leftarrow \mathbf{w}^{\mathsf{T}} \mathbf{r}$  by constraints-to-objective message-passing steps. The quantities  $t_1 \leftarrow \gamma(\mathbf{h}_1 + \bar{\mathbf{h}}_1)/(n+m)$ ,  $t_2 \leftarrow \gamma(\mathbf{h}_2 + \mathbf{h}_3 + \bar{\mathbf{h}}_2 + \bar{\mathbf{h}}_3)/(n+m)$  and  $t_3 \leftarrow \gamma(\mathbf{h}_4 + \bar{\mathbf{h}}_4)/(n+m)$  can then be computed by local operations on the objective node, and returned to the variable and constraint nodes by objective-to-variables message-passing steps  $t_1 \leftarrow t_1 \mathbf{1}_n$ ,  $t_2 \leftarrow t_2 \mathbf{1}_n$ ,  $t_3 \leftarrow t_3 \mathbf{1}_n$  and objective-to-constraint message-passing steps  $\bar{t}_1 \leftarrow t_1 \mathbf{1}_n$ ,  $\bar{t}_2 \leftarrow t_2 \mathbf{1}_n$ ,  $\bar{t}_3 \leftarrow t_3 \mathbf{1}_n$ . Then, on each variable node  $v_i$ , we can solve

$$\alpha_{i} = \max\{\alpha \in (0,1) \mid \alpha^{2}(\Delta x_{i} \Delta s_{i} - t_{1i}) + \alpha(x_{i} \Delta s_{i} + \Delta x_{i} s_{i} - t_{2i}) + (x_{i} s_{i} - t_{3i}) \ge 0\}$$

as a local operation, and similarly, on each constraint node  $c_i$ , we can find

$$\bar{\alpha}_j = \max\{\alpha \in (0,1) \mid \alpha^2(\Delta w_i \Delta r_i - \bar{t}_{1i}) + \alpha(w_i \Delta r_i + \Delta w_i r_i - \bar{t}_{2i}) + (w_i r_i - \bar{t}_{3i}) \ge 0\}$$

as a local operation. Finally, we can compute  $\alpha_v \leftarrow \min_i \alpha_i$  as a variables-to-objective message-passing step, and  $\alpha_c \leftarrow \min_j \bar{\alpha}_j$  as a constraints-to-objective message-passing step, and finally take  $\alpha = \min(\alpha_v, \alpha_c)$  as a local operation on the objective node.

• Finally, step 8 can be performed by taking objective-to-variables, objective-to-constraints message-passing steps  $h_1 \leftarrow \alpha \mathbf{1}_n$ ,  $\bar{h}_1 \leftarrow \alpha \mathbf{1}_m$ , and taking local operations  $(x, s) \leftarrow (x + D(h_1)\Delta x, s + D(h_1)\Delta s)$  and  $(w, r) \leftarrow (w + D(\bar{h}_1)\Delta w, r + D(\bar{h}_1)\Delta r)$  on variable and constraint nodes respectively.

Counting the number of successive message-passing steps, we find that all steps can be realized in 23 message-passing steps, plus the  $\mathcal{O}(m)$  steps of Step 3, completing the proof.

Further, we show an analogous result for Algorithm 2.

**Proposition 5.** There exists an MPNN  $f_{\mathsf{MPNN,IPM2}}$  composed of  $\mathcal{O}(m)$  message-passing steps that reproduces each iteration of Algorithm 2, in the sense that for any LP instance I = (A, b, c) and any iteration step  $t \geq 0$ ,  $f_{\mathsf{MPNN,IPM2}}$  maps the graph G(I) carrying  $[x_t, s_t]$  on the variable nodes,  $[w_t, r_t]$  on the constraint nodes and  $[\mu_t]$  on the objective node to the same graph G(I) carrying  $[x_{t+1}, s_{t+1}]$  on the variable nodes,  $[w_{t+1}, r_{t+1}]$  on the constraint nodes and  $[\mu_{t+1}]$  on the objective node.

*Proof.* We need to show that every step can be written as message-passing steps over G(I), as in Theorem 1. Steps 2-5 are the same as 3-6, so by Theorem 1, they can be written as message-passing steps. This leaves to check steps 6-8.

• The analysis of Step 6 is similar to the analysis of Step 7 of Algorithm 1 in Theorem 1, but simpler. On every variable node, we can compute

$$\alpha_i = \max\{\alpha \in (0, \infty) \mid \alpha^2 \Delta x_i \Delta s_i + \alpha(x_i \Delta s_i + \Delta x_i s_i) + x_i s_i \ge 0\}$$

as a local operation, and similarly, on each constraint node  $c_i$  we can find

$$\bar{\alpha}_j = \max\{\alpha \in (0, \infty) \mid \alpha^2 \Delta w_i \Delta r_i + \alpha(w_i \Delta r_i + \Delta w_i r_i) + w_i r_i \ge 0\}$$

as a local operation. Then we can compute  $\alpha_v \leftarrow \min_i \alpha_i$  as a variables-to-objective message-passing step, and  $\alpha_c \leftarrow \min_j \bar{\alpha}_j$  as a constraints-to-objective message-passing step, and finally take  $\alpha = \min(\alpha_v, \alpha_c)$  as a local operation on the objective node.

- The analysis of step 7 is similar to the analysis of Step 8 of Algorithm 1 in Theorem 1 as well. It can be performed by taking objective-to-variables, objective-to-constraints message-passing steps  $h_1 \leftarrow \alpha \mathbf{1}_n$ ,  $\bar{h}_1 \leftarrow \alpha \mathbf{1}_m$ , and taking local operations  $(x, s) \leftarrow (x + 0.99D(h_1)\Delta x, s + 0.99D(h_1)\Delta s)$  and  $(w, r) \leftarrow (w + 0.99D(\bar{h}_1)\Delta w, r + 0.99D(\bar{h}_1)\Delta r)$  on variable and constraint nodes respectively.
- Finally, step 8 is a local operation on the objective node.

Just like in Theorem 4, we can see all the computations can be realized in  $\mathcal{O}(m)$  message-passing steps, completing the proof.

# C Details of IPM-MPNNs

In the following, we outline details with regard to the specific MPNN layers used in Section 5. We follow the notation outlined in Section 3. Furthermore, let MLP be a multi-layer perceptron, whose subscript denotes its role. Specifically,  $MLP_*$  is for node initialization or node updating after gathering message function,  $MLP_{*\to *}$  is for message vector mapping, and  $MLP_{**}$  is for edge feature embedding in each layer. At the initialization t=0, we obtain node embeddings by

$$\begin{aligned} & \boldsymbol{h}_v^{(0)} \coloneqq \mathsf{MLP}_v^{(0)}(\boldsymbol{x}_v), \forall v \in V(I) \\ & \boldsymbol{h}_c^{(0)} \coloneqq \mathsf{MLP}_c^{(0)}(\boldsymbol{x}_c), \forall c \in C(I) \\ & \boldsymbol{h}_o^{(0)} \coloneqq \mathsf{MLP}_o^{(0)}(\boldsymbol{x}_o). \end{aligned}$$

Then, a GCN layer updates the constraint, objective, and variable nodes as follows:

$$\begin{split} \boldsymbol{h}_{c}^{(t)} &\coloneqq \mathsf{MLP}_{c}^{(t)} \left[ \mathsf{MLP}_{c \to c}^{(t)} \Big( \boldsymbol{h}_{c}^{(t-1)} \Big) + \\ &\quad \mathsf{MLP}_{o \to c}^{(t)} \left( \frac{1}{\sqrt{d_{o}d_{c}}} \Big( \boldsymbol{h}_{o}^{(t-1)} + \mathsf{MLP}_{oc}^{(t)}(\boldsymbol{e}_{oc}) \Big) \right) + \\ &\quad \mathsf{MLP}_{v \to c}^{(t)} \left( \sum_{v \in N_{c} \cap V(I)} \frac{1}{\sqrt{d_{v}d_{c}}} \Big( \boldsymbol{h}_{v}^{(t-1)} + \mathsf{MLP}_{vc}^{(t)}(\boldsymbol{e}_{vc}) \Big) \right) \right] \\ \boldsymbol{h}_{o}^{(t)} &\coloneqq \mathsf{MLP}_{o}^{(t)} \left[ \mathsf{MLP}_{o \to o}^{(t)} \Big( \boldsymbol{h}_{o}^{(t-1)} \Big) + \\ &\quad \mathsf{MLP}_{c \to o}^{(t)} \left( \sum_{c \in C(I)} \frac{1}{\sqrt{d_{o}d_{c}}} \Big( \boldsymbol{h}_{c}^{(t)} + \mathsf{MLP}_{co}^{(t)}(\boldsymbol{e}_{co}) \Big) \right) + \\ &\quad \mathsf{MLP}_{v \to o}^{(t)} \left( \sum_{v \in V(I)} \frac{1}{\sqrt{d_{o}d_{v}}} \Big( \boldsymbol{h}_{v}^{(t-1)} + \mathsf{MLP}_{vo}^{(t)}(\boldsymbol{e}_{vo}) \Big) \right) \right] \end{split}$$

$$\begin{split} \boldsymbol{h}_{v}^{(t)} \coloneqq \mathsf{MLP}_{v}^{(t)} \bigg[ \mathsf{MLP}_{v \to v}^{(t)} \Big( \boldsymbol{h}_{v}^{(t-1)} \Big) + \\ \mathsf{MLP}_{o \to v}^{(t)} \bigg( \frac{1}{\sqrt{d_{o}d_{c}}} \Big( \boldsymbol{h}_{o}^{(t)} + \mathsf{MLP}_{ov}^{(t)}(\boldsymbol{e}_{ov}) \Big) \Big) + \\ \mathsf{MLP}_{c \to v}^{(t)} \bigg( \sum_{c \in N_{v} \cap C(I)} \frac{1}{\sqrt{d_{c}d_{v}}} \Big( \boldsymbol{h}_{c}^{(t)} + \mathsf{MLP}_{cv}^{(t)}(\boldsymbol{e}_{cv}) \Big) \Big) \bigg]. \end{split}$$

Similarly, for the GIN layer, we have:

$$\begin{split} \boldsymbol{h}_{c}^{(t)} &\coloneqq \mathsf{MLP}_{c}^{(t)} \bigg[ \bigg( 1 + \boldsymbol{\epsilon}_{c}^{(t)} \bigg) \mathsf{MLP}_{c \to c}^{(t)} \bigg( \boldsymbol{h}_{c}^{(t-1)} \bigg) + \\ &\quad \mathsf{MLP}_{o \to c}^{(t)} \bigg( \boldsymbol{h}_{o}^{(t-1)} + \mathsf{MLP}_{oc}^{(t)} (\boldsymbol{e}_{oc}) \bigg) + \\ &\quad \mathsf{MLP}_{v \to c}^{(t)} \bigg( \sum_{v \in N_{c} \cap V(I)} \bigg( \boldsymbol{h}_{v}^{(t-1)} + \mathsf{MLP}_{vc}^{(t)} (\boldsymbol{e}_{vc}) \bigg) \bigg) \bigg) \bigg] \\ \boldsymbol{h}_{o}^{(t)} &\coloneqq \mathsf{MLP}_{o}^{(t)} \bigg[ \bigg( 1 + \boldsymbol{\epsilon}_{o}^{(t)} \bigg) \mathsf{MLP}_{o \to o}^{(t)} \bigg( \boldsymbol{h}_{o}^{(t-1)} \bigg) + \\ &\quad \mathsf{MLP}_{c \to o}^{(t)} \bigg( \sum_{c \in C(I)} \bigg( \boldsymbol{h}_{c}^{(t)} + \mathsf{MLP}_{co}^{(t)} (\boldsymbol{e}_{co}) \bigg) \bigg) \bigg) + \\ &\quad \mathsf{MLP}_{v \to o}^{(t)} \bigg( \sum_{v \in V(I)} \bigg( \boldsymbol{h}_{v}^{(t-1)} + \mathsf{MLP}_{vo}^{(t)} (\boldsymbol{e}_{vo}) \bigg) \bigg) \bigg) \bigg] \\ \boldsymbol{h}_{v}^{(t)} &\coloneqq \mathsf{MLP}_{v}^{(t)} \bigg[ \bigg( 1 + \boldsymbol{\epsilon}_{v}^{(t)} \bigg) \mathsf{MLP}_{v \to v}^{(t)} \bigg( \boldsymbol{h}_{v}^{(t-1)} \bigg) + \\ &\quad \mathsf{MLP}_{o \to v}^{(t)} \bigg( \boldsymbol{h}_{o}^{(t)} + \mathsf{MLP}_{ov}^{(t)} (\boldsymbol{e}_{ov}) \bigg) + \\ &\quad \mathsf{MLP}_{c \to v}^{(t)} \bigg( \sum_{c \in N_{v} \cap C(I)} \bigg( \boldsymbol{h}_{c}^{(t)} + \mathsf{MLP}_{cv}^{(t)} (\boldsymbol{e}_{cv}) \bigg) \bigg) \bigg] \bigg]. \end{split}$$

For the GEN layer, we have:

$$\begin{split} \boldsymbol{h}_{c}^{(t)} &\coloneqq \mathsf{MLP}_{c}^{(t)} \bigg[ \mathsf{MLP}_{c \to c}^{(t)} \Big( \boldsymbol{h}_{c}^{(t-1)} \Big) + \\ &\qquad \mathsf{MLP}_{o \to c}^{(t)} \Big( \boldsymbol{h}_{o}^{(t-1)} + \mathsf{MLP}_{oc}^{(t)} (\boldsymbol{e}_{oc}) + \epsilon_{o \to c}^{(t)} \Big) + \\ &\qquad \mathsf{MLP}_{v \to c}^{(t)} \Big( \mathsf{MSG} \Big( \Big\{ \Big\{ \boldsymbol{h}_{v}^{(t-1)} + \mathsf{MLP}_{vc}^{(t)} (\boldsymbol{e}_{vc}) + \epsilon_{v \to c}^{(t)} \mid v \in N_{c} \cap V(I) \Big\} \Big\} \Big) \Big) \bigg] \\ \boldsymbol{h}_{o}^{(t)} &\coloneqq \mathsf{MLP}_{o}^{(t)} \bigg[ \mathsf{MLP}_{o \to o}^{(t)} \Big( \boldsymbol{h}_{o}^{(t-1)} \Big) + \\ &\qquad \mathsf{MLP}_{c \to o}^{(t)} \Big( \mathsf{MSG} \Big( \Big\{ \Big\{ \boldsymbol{h}_{c}^{(t-1)} + \mathsf{MLP}_{vc}^{(t)} (\boldsymbol{e}_{co}) + \epsilon_{v \to o}^{(t)} \mid v \in V(I) \Big\} \Big\} \Big) \Big) + \\ &\qquad \mathsf{MLP}_{v \to o}^{(t)} \Big( \mathsf{MSG} \Big( \Big\{ \Big\{ \boldsymbol{h}_{c}^{(t-1)} + \mathsf{MLP}_{vc}^{(t)} (\boldsymbol{e}_{vc}) + \epsilon_{v \to o}^{(t)} \mid v \in V(I) \Big\} \Big\} \Big) \Big) \bigg] \\ \boldsymbol{h}_{v}^{(t)} &\coloneqq \mathsf{MLP}_{v}^{(t)} \bigg[ \mathsf{MLP}_{v \to v}^{(t)} \Big( \boldsymbol{h}_{v}^{(t-1)} \Big) + \\ &\qquad \mathsf{MLP}_{o \to v}^{(t)} \Big( \boldsymbol{h}_{o}^{(t)} + \mathsf{MLP}_{ov}^{(t)} (\boldsymbol{e}_{ov}) + \epsilon_{o \to v}^{(t)} \Big) + \\ \end{aligned}$$

$$\mathsf{MLP}_{\mathrm{c} \to \mathrm{v}}^{(t)} \Big( \mathsf{MSG} \Big( \Big\{ \!\! \Big\{ \boldsymbol{h}_{c}^{(t-1)} + \mathsf{MLP}_{\mathrm{c} \mathrm{v}}^{(t)}(\boldsymbol{e}_{cv}) + \boldsymbol{\epsilon}_{\mathrm{c} \to \mathrm{v}}^{(t)} \mid c \in N_{v} \cap C(I) \Big\} \!\! \Big\} \Big) \Big) \Big],$$

where MSG is the softmax aggregation with  $\tau = 1$ , i.e.,

$$\operatorname{softmax}(\mathcal{X} \mid \tau) = \sum_{\boldsymbol{x}_i \in \mathcal{X}} \frac{\exp(\tau \cdot \boldsymbol{x}_i)}{\sum_{\boldsymbol{x}_j \in \mathcal{X}} \exp(\tau \cdot \boldsymbol{x}_j)} \cdot \boldsymbol{x}_i.$$

# D Details of datasets

In the following, we describe our datasets.

### D.1 Combinatorial optimization problems

In the following, we briefly the combinatorial optimization problems.

Set cover problem The set cover problem aims cover the universe U with a collection of given subsets  $S = \{S_1, S_2, \dots, S_m\}$  satisfying  $\bigcup_{i=1}^m S_i = U$ , with the target of minimizing the objective function. Formally, let  $x_i$  be the variable deciding whether subset  $S_i$  is selected, and  $c_i$  the cost per subset, we have:

$$\min_{\mathbf{x}} \sum_{i=1}^{m} c_i x_i$$
s.t. 
$$\sum_{i:u \in S_i} x_i \ge 1, \forall u \in U$$

$$x_i \in \{0, 1\}, \forall i \in [m].$$

**Maximal independent set** Given an undirected graph G with node set V(G) and edge set E(G), the goal of the maximal independent set problem is to find a set of nodes where no pairs of them are connected. If we use  $x_i$  to denote a node i is selected or not, we have:

$$\max_{\boldsymbol{x}} \sum_{i \in V} x_i$$
s.t.  $x_u + x_v \le 1, \forall (u, v) \in E(G), u, v \in V(G)$ 

$$x_i \in \{0, 1\}, \forall i \in V(G).$$

Combinatorial auction Suppose there are a set of items M and one of bidders N. Each bidder  $i \in N$  maintains a set of bids  $B_i$ , each bid  $b \in B_i$  is associated with a subset  $S_{ib} \subseteq M$  of items and a value  $v_{ib}$  that the bidder i is willing to pay for this subset. The binary decision variable  $x_{ib}$  is 1 if the bid b by bidder i is accepted or 0 otherwise. The MILP formulation of the problem is as follows:

$$\max_{\boldsymbol{x}} \sum_{i \in N} \sum_{b \in B_i} v_{ib} x_{ib}$$
s.t. 
$$\sum_{i \in N} \sum_{b \in B_i: j \in S_{ib}} x_{ib} \le 1, \forall j \in M,$$

$$x_{ib} \in \{0, 1\}, \forall i \in N, b \in B_i.$$

$$(15)$$

Capacitated facility location Given a set of facilities M and another of customers N, we aim to build facilities and satisfy the demand of the customers at minimum cost. Let  $y_j, j \in M$  be the binary decision of building the facility j or not, and  $x_{ij}$  be a continuous variable indicating the fraction of demand facility j sends to customer  $i \in N$ . Let  $d_i \in \mathbb{R}^+$  be the amount of demand of customer i, and  $v_j$  be the volume of the facility j,  $c_{ij}$  the cost of shipment and  $f_j$  the cost of building facility j, we formulate the problem as follows:

Table 4: Sizes of Setcover.

Size	Num. Row	Num. Col.	Density	Num. instances
Mini	[15, 20]	[15, 20]	0.15	1000
Small	[30, 50]	[50, 70]	0.05	10 000
Large	[300, 500]	[500, 700]	0.01	10 000

Table 5: Sizes of maximal independent set instances.

Size	Num. nodes	Affinity	Num. instances
Mini	[10, 20]	2	1000
Small	[50, 70]	2	10000
Large	[500, 700]	2	10000

$$\min_{\boldsymbol{x}} \sum_{j \in M} f_j y_j + \sum_{i \in N} \sum_{j \in M} c_{ij} x_{ij}$$
s.t. 
$$\sum_{j \in M} x_{ij} = 1, \forall i \in N$$

$$\sum_{i \in N} d_i x_{ij} \leq v_j y_j, \forall i \in N, j \in M$$

$$y_j \in \{0, 1\}, x_{ij} \in [0, 1], \forall i \in N, j \in M.$$
(16)

#### D.2 Generation of instances

We propose various sizes of generated instances; see Tables 4 to 7 for the size parameters of each dataset. The generation of instances follows the setting of Gasse et al. (2019). For the set covering instances, problems are generated with 15-20 rows and columns and a constraint matrix density of 0.15 for mini instances. For small instances, we used 30-50 rows and 50-70 columns with a density of 0.05. Large instances have 300-500 rows and 500-700 columns with a density of 0.01. We employ the Erdős–R'enyi random graph as the foundational graph when generating maximal independent set instances, designating 10-20 nodes for mini instances, 50-70 nodes for small instances, and 500-700 nodes for large instances. For combinatorial auction instances, we modulate the size by varying the number of items and bids: specifically, 20 items and bids are set for mini instances, 50-80 for small instances, and 500-800 for large instances. Lastly, for the capacitated facility location instances, we set 3-5 customers and facilities for mini instances, 10 for both in small instances, and 20-30 in large ones.

### E Training parameters

For all the experiments, we train the neural networks with Adam optimizer with default hyperparamters, and run for at most 1000 epochs. During training, we leverage learning rate decay with right to the validation objective gap metric with a decay ratio of 0.5 and patience 50. We terminate the run at patience 100 epochs. Besides, we display the other task-specific hyperparameters in Table 8, which are the batch size, number of MPNN layers as well as the number of sampled IPM solver steps, the step decay factor introduced in Equation (7), the loss weight combination in Equation (10), plus the weight decay of the optimizer.

With regard to the bipartiteness ablation study, we also tune the hyperparameters for the sake of fair comparison. The choosen hyperparameters are listed in Table 9. Moreover, the hyperparameter configurations for the ODE approach baseline Wu and Lisser (2023) are shown in Table 10.

Table 6: Sizes of combinatorial auction instances.

Size	Num. items	Num. bids	Num. instances
Mini	20	20	1000
Small	[50, 80]	[50, 80]	10 000
Large	[300, 500]	[300, 500]	10 000

Table 7: Sizes of capacitated facility location instances.

Size	Num. customers	Num. facilities	Ratio	Num. instances
Mini	[3, 5]	[3, 5]	5	1000
Small	10	10	5	10 000
Large	[20, 30]	[20, 30]	5	10 000

# F Extended experimental results

We provide the training time per epoch and maximal GPU memory usage as supplementary results of Table 1 in Table 12.

#### G IPM solver benchmark

In this section, we run our Python-based customized IPM solver described in Algorithm 2 compared with the SciPy official IPM solver on the same set of instances and benchmark the gap between the solvers.

We show the relative and absolute variable value gaps with right to the optimal variable values solved by the SciPy solver, as well as the relative and absolute objective gaps with right to the objective values given by the SciPy solver. For the variable gaps, we present all the variable values of each instance, while the objective gaps are naturally one scalar per instance. Without loss of generality, we pick 100 small set covering instances. The results are displayed in Figure 2. We can see that the absolute variable gaps are overall satisfyingly small, with the largest value  $1.76 \times 10^{-5}$ . The relative variable gaps seem larger, as much as 90.28%. However, those large gaps correspond to rather small absolute variable values, introducing little numerical influence to the solution. Besides, Figure 2 shows that the absolute objective gaps are at  $1 \times 10^{-5}$  level, while the relative gaps are at most  $1.61 \times 10^{-4}$ %, or even smaller.

Let us take a look at another case of small maximal independent set instances. In Figure 3, the variable gaps at large ground truth variable values are surprisingly high, with a 0.19 absolute value gap and 55.29% relative gap. However, the objective gaps remain low. In light of verifying the correctness of the constraints and the variable range, we conclude that our solver converges to alternative optimal solutions when multiple solutions exist.

Table 8: Training hyperparameters of our tripartite MPNN main experiments,  $v^a$  represents  $v \times 10^a$ .

Instances	Size	MPNN	Batch size	Num. layers	Hidden dim.	$\alpha$	$w_{\rm var}$	$w_{ m obj}$	$w_{ m cons}$	Weight decay
		GEN	512	8	180	0.2	1.2	0.8	0.2	$1.2^{-6}$
	Small	GCN	512	8	180	0.8	1.0	0.3	2.2	$4.4^{-7}$
Setcover		GIN	512	8	180	0.7	1.0	2.4	7.5	$5.6^{-6}$
Setcover		$\operatorname{GEN}$	128	8	180	0.2	1.2	0.8	0.2	$1.2^{-6}$
	Large	GCN	128	8	180	0.2	1.0	2.2	0.3	$1.5^{-8}$
		$_{ m GIN}$	128	8	180	0.7	1.0	4.5	2.2	$2.8^{-8}$
		GEN	512	8	180	0.2	1.2	0.8	0.2	$1.2^{-6}$
	Small	GCN	512	8	180	0.5	1.0	4.5	9.6	$2.0^{-7}$
Indset		$_{ m GIN}$	512	8	180	0.7	1.0	2.4	7.5	$5.6^{-6}$
maseu		$\operatorname{GEN}$	128	8	180	0.2	1.2	0.8	0.2	$1.2^{-6}$
	Large	GCN	128	8	180	0.5	1.0	4.5	9.6	$2.0^{-7}$
		GIN	128	8	180	0.7	1.0	2.4	7.5	$5.6^{-6}$
		GEN	512	8	180	0.9	1.0	4.6	5.3	0.0
	Small	GCN	512	8	180	0.4	1.0	3.4	5.8	0.0
Cauc.		$_{ m GIN}$	512	8	180	0.6	1.0	4.3	6.3	0.0
Cauc.		GEN	128	8	180	0.9	1.0	4.6	5.3	0.0
	Large	GCN	128	8	180	0.4	1.0	3.4	5.8	0.0
		GIN	128	8	180	0.6	1.0	4.3	6.3	0.0
		GEN	512	8	180	0.8	1.0	3.0	8.2	$3.8^{-6}$
	Small	GCN	512	8	96	0.6	1.0	8.7	9.6	$4.5^{-7}$
Fac.		$_{ m GIN}$	512	8	180	0.8	1.0	1.3	4.6	$1.0^{-7}$
i ac.		GEN	128	8	180	0.8	1.0	3.09	8.2	$3.8^{-6}$
	Large	GCN	128	8	96	0.6	1.0	8.7	9.6	$4.5^{-7}$
		GIN	128	8	180	0.9	1.0	2.5	4.0	$1.0^{-5}$

Table 9: Training hyperparameters of our bipartite MPNN ablation experiments,  $v^a$  represents  $v \times 10^a$ .

Instances	Size	MPNN	Batch size	Num. layers	Hidden dim.	α	$w_{\mathrm{var}}$	$w_{ m obj}$	$w_{\rm cons}$	Weight decay
		GEN	512	8	32	0.8	1.0	2.6	0.8	$1.0^{-6}$
	Small	GCN	512	8	32	0.9	1.0	5.5	1.1	$1.0^{-5}$
Setcover		$_{ m GIN}$	512	8	64	0.3	1.0	4.7	0.8	$1.0^{-5}$
SetCover		GEN	128	8	32	0.8	1.0	2.6	0.8	$1.0^{-6}$
	Large	GCN	128	8	32	0.9	1.0	5.5	1.1	$1.0^{-5}$
		GIN	128	8	64	0.3	1.0	4.7	0.8	$1.0^{-5}$
		GEN	512	8	180	0.6	1.0	4.7	2.0	0.0
	Small	GCN	512	8	96	0.7	1.0	6.3	3.1	0.0
Indept		$_{ m GIN}$	512	8	180	0.7	1.0	2.4	7.5	$5.6^{-6}$
Indset	Large	$\operatorname{GEN}$	128	8	180	0.6	1.0	4.7	2.0	0.0
		GCN	128	8	96	0.7	1.0	6.3	3.1	0.0
		GIN	128	8	180	0.7	1.0	2.4	7.5	$5.6^{-6}$
		GEN	512	8	128	0.5	1.0	6.2	6.6	$1.0^{-7}$
	Small	GCN	512	8	128	0.6	1.0	4.7	4.3	$1.0^{-7}$
Cauc.		$_{ m GIN}$	512	8	128	0.4	1.0	6.2	4.1	$1.2^{-8}$
Cauc.		GEN	128	8	128	0.5	1.0	6.2	6.6	$1.0^{-7}$
	Large	GCN	128	8	128	0.6	1.0	4.7	4.3	$1.0^{-7}$
		GIN	128	8	128	0.4	1.0	6.2	4.1	$1.2^{-8}$
		GEN	512	8	128	0.9	1.0	2.9	2.5	$1.0^{-7}$
	Small	GCN	512	8	96	0.7	1.0	5.3	3.8	0.0
Fac.		$_{ m GIN}$	512	8	180	0.8	1.0	1.3	4.6	$1.0^{-7}$
rac.		GEN	128	8	128	0.9	1.0	2.9	2.5	$1.0^{-7}$
	Large	GCN	128	8	96	0.7	1.0	5.3	3.8	0.0
		GIN	128	8	180	0.8	1.0	1.3	4.6	$1.0^{-7}$

Table 10: Training hyperparameters of the ODE approach baseline. The experiments are done on the mini-sized instances with GEN-based MPNNs,  $v^a$  represents  $v \times 10^a$ .

Instances	MPNN	Candidate	Batch size	Num. layers	Hidden dim.	α	$w_{\mathrm{var}}$	$w_{ m obj}$	$w_{\rm cons}$	Weight decay
	GEN	Ours Baseline	512 8	3 3	128 128	0.3	1.0	3.5	1.3	$3.3^{-3}$ $0.0$
Setcover	GCN	Ours Baseline	512 8	3 3	180 180	0.8	1.0	6.1	1.6	$1.0^{-6} \\ 0.0$
	GIN	Ours Baseline	512 8	3 3	180 180	0.4	1.0	3.8	1.4	$5.5^{-6} \\ 0.0$
	GEN	Ours Baseline	512 8	3 3	128 128	0.4	1.0	7.1	6.2	$1.0^{-6} \\ 0.0$
Indset	GCN	Ours Baseline	512 8	3 3	180 180	0.8	1.0	3.5	5.6	$2.1^{-6} \\ 0.0$
	GIN	Ours Baseline	512 8	3 3	180 180	0.4	1.0	5.9 -	3.9	$9.7^{-6} \\ 0.0$
	GEN	Ours Baseline	512 8	3 3	128 128	0.8	1.0	9.6	7.1 -	$8.0^{-5} \\ 0.0$
Cauc	GCN	Ours Baseline	512 8	3 3	180 180	0.7	1.0	4.5	5.0	$3.7^{-6} \\ 0.0$
	GIN	Ours Baseline	512 8	3 3	128 128	0.9	1.0	6.4	5.0	$1.0^{-6} \\ 0.0$
	GEN	Ours Baseline	512 8	3 3	128 128	0.7	1.0	5.3 -	0.8	$1.7^{-6} \\ 0.0$
Fac	GCN	Ours Baseline	512 8	3 3	128 128	0.8	1.0	2.9	3.7	$9.2^{-6} \\ 0.0$
	GIN	Ours Baseline	512 8	3 3	180 180	0.8	1.0	1.8	1.5 -	$3.6^{-7} \\ 0.0$

Table 11: Size generalization. We report the relative objective gap and constraint violation on larger test instances. Numbers represent mean and standard deviation across multiple pretrained models.

	Trair	ı size	Inference	size	Gl	EN	G	CN	GI	N
	Rows	Cols	Rows	Cols	Obj. (%)	Cons.	Obj. (%)	Cons.	Obj. (%)	Cons.
			500	700	$0.717 {\pm} 0.158$	$0.516 \pm 0.010$	$0.511 \pm 0.047$	$0.509 \pm 0.004$	$1.034 \pm 0.237$	$0.486 {\pm} 0.023$
.,			550	750	$0.917 \pm 0.317$	$0.552 \pm 0.012$	$0.871 \pm 0.252$	$0.543 \pm 0.003$	$2.318\pm1.411$	$0.497 \pm 0.032$
Setc.	[300, 500]	[500, 700]	600	700	$0.993 \pm 0.211$	$0.573 \pm 0.015$	$0.705 \pm 0.125$	$0.565 \pm 0.012$	$1.491 \pm 0.512$	$0.521 \pm 0.045$
Ω			500	800	$0.902 \pm 0.323$	$0.528 \pm 0.008$	$1.058 \pm 0.441$	$0.509 \pm 0.004$	$12.538 \pm 16.027$	$0.485 {\pm} 0.050$
			600	800	$1.004 \pm 0.407$	$0.589 \pm 0.014$	$1.556 {\pm} 0.588$	$0.568 {\pm} 0.005$	$12.217{\pm}14.715$	$0.486{\pm0.071}$
			[978, 994]	500	$0.128 \pm 0.027$	$0.299 \pm 0.001$	$0.099 \pm 0.008$	$0.303 \pm 0.001$	$0.129\pm0.031$	$0.304 \pm 0.001$
;			[1028, 1044]	525	$0.157 \pm 0.063$	$0.300 \pm 0.001$	$0.101 \pm 0.013$	$0.304 \pm 0.001$	$0.111 \pm 0.017$	$0.305 \pm 0.001$
Indset.	[584, 990]	[300, 500]	[1076, 1094]	550	$0.300 \pm 0.186$	$0.301 \pm 0.002$	$0.096 \pm 0.022$	$0.303 \pm 0.001$	$0.177 \pm 0.097$	$0.304 \pm 0.001$
Ě	. , ,		[1128, 1144]	575	$1.402 \pm 1.036$	$0.305 \pm 0.006$	$0.146 \pm 0.044$	$0.304 \pm 0.001$	$0.380 \pm 0.367$	$0.304 \pm 0.002$
			[1178, 1194]	600	$4.552 \pm 3.153$	$0.317 \pm 0.015$	$0.408 \pm 0.317$	$0.304 \pm 0.001$	$0.647 {\pm} 0.725$	$0.304 {\pm} 0.002$
			[530, 564]	500	$0.333 \pm 0.134$	$0.257 \pm 0.001$	$0.318 \pm 0.048$	$0.259 \pm 0.001$	$0.344 \pm 0.108$	$0.259 \pm 0.001$
.:			[596, 646]	500	$0.363 \pm 0.131$	$0.267 \pm 0.002$	$0.519 \pm 0.069$	$0.270 \pm 0.003$	$0.576 \pm 0.165$	$0.271 \pm 0.001$
Cauc.	[320, 562]	[300, 499]	[652, 720]	500	$0.524 \pm 0.039$	$0.284 \pm 0.001$	$1.255 \pm 0.523$	$0.289 \pm 0.007$	$0.944 \pm 0.114$	$0.289 \pm 0.001$
Ö			[559, 596]	600	$7.325 \pm 3.615$	$0.257 \pm 0.002$	$0.587 \pm 0.268$	$0.255 \pm 0.001$	$1.014 \pm 0.845$	$0.263 \pm 0.006$
			[633, 677]	600	$7.965 \pm 3.941$	$0.263 \pm 0.002$	$0.868 \pm 0.441$	$0.258 \pm 0.003$	$1.375 \pm 0.693$	$0.269 \pm 0.005$
			961	930	$0.912 \pm 0.251$	$0.178 \pm 0.006$	$1.154 \pm 0.206$	$0.173 \pm 0.007$	$1.452 \pm 0.528$	$0.178 \pm 0.003$
			936	900	$1.320 \pm 0.347$	$0.148 \pm 0.009$	$1.615 \pm 0.322$	$0.145 \pm 0.009$	$1.736 \pm 0.558$	$0.153 \pm 0.004$
Fac.	[441, 900]	[420, 870]	936	910	$0.964 \pm 0.063$	$0.209 \pm 0.005$	$1.538 \pm 0.526$	$0.211 \pm 0.007$	$1.538 \pm 0.422$	$0.215 \pm 0.006$
174	-	-	1116	1080	$1.502 \pm 0.704$	$0.163 \pm 0.009$	$3.540{\pm}3.134$	$0.161 \pm 0.006$	$2.288 \pm 0.659$	$0.167 \pm 0.005$
			1296	1260	$1.808 \pm 0.566$	$0.173 \pm 0.009$	$7.629 \pm 7.577$	$0.179 \pm 0.008$	$13.522 \pm 8.027$	$0.163 \pm 0.021$

Table 12: Results of our proposed tripartite MPNNs versus bipartite ablations. We report supplementary results of training time per epoch in seconds and the maximal GPU memory allocated in GB.

				Small in:	stances			Large in	stances	
	Tri.	MPNN	Setcover	Indset	Cauc	Fac	Setcover	Indset	Cauc	Fac
		GEN	9.057	11.652	16.190	14.910	78.193	79.035	75.225	76.166
	/	GCN	6.985	7.128	7.820	7.093	26.249	36.680	31.067	21.241
T.(sec)		$_{ m GIN}$	6.809	6.847	7.839	9.260	33.815	27.751	31.587	26.378
Ţ.		GEN	6.598	6.812	7.176	7.170	10.066	34.914	26.692	27.133
	Х	GCN	6.560	6.665	6.899	6.742	9.694	10.788	12.267	12.285
		$_{ m GIN}$	6.653	6.625	6.935	6.867	9.514	13.975	11.622	21.778
		GEN	23.399	32.227	51.237	48.900	67.995	69.427	65.875	71.852
<u>@</u>	/	GCN	8.643	12.669	15.597	11.297	22.064	27.086	20.288	16.246
GE		$_{ m GIN}$	7.318	10.217	17.611	23.906	18.966	21.781	22.902	24.560
Mem.(GB)	×	$\operatorname{GEN}$	2.462	19.098	26.031	28.096	8.104	41.103	33.250	35.623
~	^	GCN	1.015	4.255	8.233	7.292	2.546	9.088	9.386	10.511
		$_{ m GIN}$	2.051	5.808	8.642	14.339	4.150	12.416	9.844	20.740

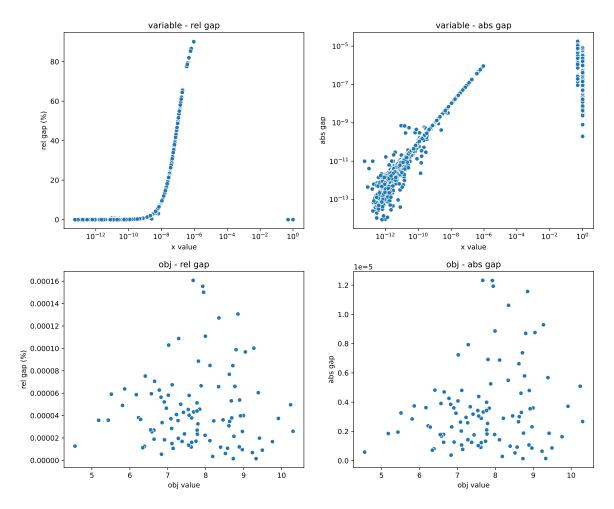


Figure 2: Solver benchmarking on small set covering relaxation instances.

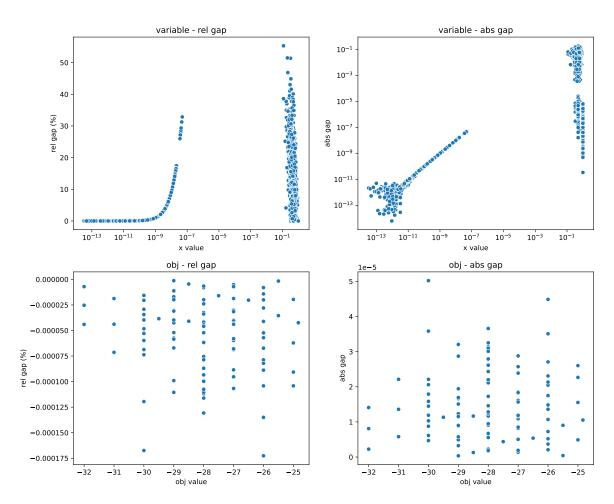


Figure 3: Solver benchmarking on small maximal independent set relaxation instances.