LLM4SGG: Large Language Models for Weakly Supervised Scene Graph Generation

Kibum Kim¹ Kanghoon Yoon¹ Jaehyeong Jeon¹ Yeonjun In¹ Jinyoung Moon²
Donghyun Kim³ Chanyoung Park¹*

¹KAIST ²ETRI ³Korea University

{kb.kim,ykhoon08,wogud405,yeonjun.in,cy.park}@kaist.ac.krjymoon@etri.re.kr, d_kim@korea.ac.kr

Abstract

Weakly-Supervised Scene Graph Generation (WSSGG) research has recently emerged as an alternative to the fullysupervised approach that heavily relies on costly annotations. In this regard, studies on WSSGG have utilized image captions to obtain unlocalized triplets while primarily focusing on grounding the unlocalized triplets over image regions. However, they have overlooked the two issues involved in the triplet formation process from the captions: 1) Semantic over-simplification issue arises when extracting triplets from captions, where fine-grained predicates in captions are undesirably converted into coarse-grained predicates, resulting in a long-tailed predicate distribution, and 2) Low-density scene graph issue arises when aligning the triplets in the caption with entity/predicate classes of interest, where many triplets are discarded and not used in training, leading to insufficient supervision. To tackle the two issues, we propose a new approach, i.e., Large Language Model for weakly-supervised SGG (LLM4SGG), where we mitigate the two issues by leveraging the LLM's in-depth understanding of language and reasoning ability during the extraction of triplets from captions and alignment of entity/predicate classes with target data. To further engage the LLM in these processes, we adopt the idea of Chainof-Thought and the in-context few-shot learning strategy. To validate the effectiveness of LLM4SGG, we conduct extensive experiments on Visual Genome and GOA datasets, showing significant improvements in both Recall@K and mean Recall@K compared to the state-of-the-art WSSGG methods. A further appeal is that LLM4SGG is dataefficient, enabling effective model training with a small amount of training images. Our code is available on https://github.com/rlqja1107/torch-LLM4SGG

1. Introduction

Scene Graph Generation (SGG) is a fundamental task in computer vision, aiming at extracting structured visual

knowledge from images [21, 32, 36, 39, 45, 56]. Most existing SGG methods are fully-supervised, i.e., they heavily rely on the ground-truth annotations that involve the class information of entities and predicates as well as the bounding box of entities [19, 48, 50]. However, since creating extensively annotated scene graph datasets is costly, the heavy reliance on these annotations imposes practical limitations on the model training [54]. To mitigate the high cost associated with manual annotations, weakly-supervised scene graph generation (WSSGG) approaches have recently emerged, aiming at training an SGG model without any annotated scene graph dataset. Specifically, the main idea of recent WSSGG methods is to leverage image captions along with associated images, as they can be easily collected from the Web [20, 47, 54, 57].

The training process of WSSGG model using image captions requires four steps as illustrated in Figure 1(a). Step 1: Preparing an image and its caption. Step 2: Parsing the image caption, i.e., triplets formed as \(subject, predicate, object are extracted from the image caption through an off-the-shelf parser [30, 43]. Step 3: Aligning the triplets in the caption with entity/predicate classes of interest, i.e., entity (subject, object) and predicate classes in the extracted triplets obtained in Step 2 are aligned with the entity and predicate classes in the target data¹, respectively. This alignment is based on their synonym/hypernym/hyponym contained in an external knowledge base (KB), e.g., Word-Net [25]. **Step 4**: Grounding unlocalized entities in the extracted triplets, i.e., unlocalized entities (subjects and objects) are matched with relevant image regions generated by a pre-trained object detector, e.g., Faster R-CNN [29]. The localized entities and predicates in the extracted triplets then serve as pseudo-labels for training an SGG model.

Existing WSSGG approaches mainly focus on Step 4 [20, 33, 47, 57]. For example, in Figure 1(a), their efforts have been focused on grounding the entity person in an unlocalized triplet with an image region that captures the Sitting behavior. More precisely, LSWS [47] exploits the con-

^{*}Corresponding Author

¹We use Visual Genome [13] as the target data.

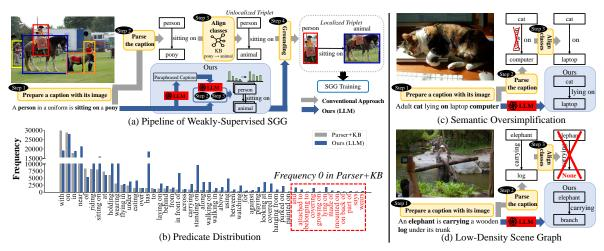


Figure 1. (a) The pipeline of weakly-supervised SGG. (b) The predicate distribution of unlocalized triplets (Parser+KB vs. Ours). In Parser+KB, the distribution becomes heavily long-tailed, and 12 out of 50 predicates are non-existent. (c) Semantic over-simplification caused by a rule-based parser in Step 2. (d) Low-density scene graph caused by the static structure of KB in Step 3.

textual object information to accurately ground the unlocalized entities, leveraging the linguistic structure embedded within the triplets. Another line of research [20] employs a pre-trained vision-language model [15] to reflect the semantic interactions among entities within the image caption.

However, we argue that existing WSSGG approaches overlook the importance of the triplet formation process conducted in Step 2 and Step 3. We identify the two major issues described below, i.e., semantic over-simplication and low-density scene graph, which incur incomplete unlocalized triplets after Step 2 and 3. These incomplete tripletes are mostly uninformative predicates with a limited number, and negatively impact the training of an SGG model even when entities are correctly grounded in Step 4. To demonstrate the impact of incomplete unlocalized triplets, we follow the conventional process to extract unlocalized triplets (i.e., Step 1-3), and conduct an examination of triplets obtained from COCO caption dataset, which are generated through Scene Parser [43] in Step 2 and WordNet [25] in Step 3. As a result, we identify the following two issues:

• Semantic Over-simplification: We find that the standard scene graph parser [43] operating on heuristic rule-based principles commonly used in Step 2 leads to a semantic over-simplification of predicates in extracted triplets. In other words, fine-grained predicates are undesirably converted into coarse-grained predicates, which we refer to as semantic over-simplification. For example, in Figure 1(c), an informative predicate lying on (i.e., fine-grained predicate) in the image caption is converted into a less informative predicate on (i.e., coarse-grained predicate), because the rule-based parser fails to capture the predicate lying on at once, and its heuristic rules fall short of accommodating the diverse range of caption's structure. As a result, the predicate distribution becomes heav-

ily long-tailed, in which coarse-grained predicates (e.g., with, on, in) greatly outnumber fine-grained predicates (e.g., parked on, covered in) (Figure 1(b)). To make the matter worse, numerous fine-grained predicates eventually end up in a frequency of 0, even though they are originally present in the captions. Specifically, 12 out of 50 predicates are non-existent, which means that these 12 predicates can never be predicated, since the model is not trained on these predicates at all.

Low-Density Scene Graph: We find that the KB-based triplet alignment in Step 3 leads to low-density scene graphs, i.e., the number of remaining triplets after Step 3 is small. We attribute the low-density scene graphs primarily to the utilization of KB in Step 3. Specifically, a triplet is discarded if any of the three components (i.e., subject, predicate, object) or their synonym/hypernym/hyponym within the triplet fail to align with the entity or predicate classes in the target data. For example, in Figure 1(d), the triplet (elephant, carrying, log is discarded because log does not exist in Visual Genome dataset nor its synonym/hypernym, even if elephant and carrying do exist. In Table 1, we report the number of triplets and images in Visual Genome dataset, which is a common benchmark dataset used in fully-supervised SGG approaches, and COCO caption dataset, which is a common benchmark dataset used in weakly-supervised SGG approaches. We observe that on average Visual Genome dataset contains 7.1 triplets (i.e., 405K/57K) per image (See Table 1(a)), while COCO dataset contains only 2.4 triplets (i.e., 154K/64K) per image (See Table 1(b)). This indicates that existing WSSGG approaches suffer from the lack of sufficient supervision per image, leading to poor generalization and performance degradation [47, 49]. In summary, relying on

Dataset	How to annotate	# Triplet	# Image
Fu	lly-Supervised appr	oach	
(a) Visual Genome	Manual	405K	57K
Wea	kly-Supervised app	roach	
(b) COCO Caption (c) COCO Caption	Parser+KB LLM	154K 344K	64K 64K

Table 1. Comparison of scene graph density.

the static structured knowledge of KB is insufficient to cover the semantic relationships among a wide a range of words, which incurs the low-density scene graph after Step 3.

To alleviate the semantic over-simplification and the low-density scene graph issues, we propose a new approach, namely Large Language Model for weakly-supervised SGG (LLM4SGG) that adopts a pre-trained Large Language Model (LLM), which has shown remarkable transferability to various downstream tasks in NLP such as symbolic reasoning, arithmetic, and common-sense reasoning [2, 5, 38]. Inspired by the idea of Chain-of-Thought² (CoT) [41], which arrives at an answer in a stepwise manner, we separate the triplet formation process into two chains, each of which replaces the rule-based parser in Step 2 (i.e., Chain-1) and the KB in Step 3 (i.e., Chain-2). More precisely, we design a prompt for extracting triplets from a caption, and ask the LLM to extract triplets formed as *<subject*, predicate, object> (Chain-1). We expect that the predicates extracted based on a comprehensive understanding of the caption's context via LLM are semantically rich, thereby alleviating the semantic over-simplification issue. Besides, to alleviate the low-density scene graph issue, we additionally incorporate a paraphrased version of the original caption. To this end, we further design a prompt for paraphrasing the original caption and extracting more triplets from the paraphrased caption. However, entities and predicates in the triplets obtained after Chain-1 are not yet aligned with the target data. Hence, we design a another prompt to align them with entity/predicate classes of interest, and ask the LLM to align them with semantically relevant lexeme included in a predefined lexicon, which is the set of vocabularies that are present in the target data (Chain-2). To further engage the LLM in the reasoning process of Chain-1 and Chain-2, we employ the in-context few-shot learning that incorporates a few input-output examples within the prompt, enabling the LLM to perform the task without the need for fine-tuning.

To validate the effectiveness of LLM4SGG, we apply it to state-of-the-art WSSGG methods [54, 57]. Through extensive experiments, we show that LLM4SGG significantly enhances the performance of existing WSSGG methods in terms of mean Recall@K and Recall@K performance on Visual Genome and GQA datasets by alleviating the semantic over-simplification and the low-density scene graph

(See Table 1(c) where the number of triplets increased to 334K). A further appeal of LLM4SGG is that it is data-efficient, i.e., it outperforms state-of-the-art baselines even with a small amount of training images, verifying the effectiveness of LLM4SGG.

In summary, we make the following contributions:

- We identify two major issues overlooked by existing WSSGG studies, i.e., semantic over-simplification and low-density scene graph.
- We leverage an LLM along with the CoT strategy and the in-context few-shot learning technique to extract informative triplets without the need for fine-tuning the LLM. To the best of our knowledge, we are the first to leverage an LLM for the SGG task.
- LLM4SGG outperforms the state-of-the-art WSSGG methods, especially in terms of mR@K, demonstrating its efficacy in addressing the long-tail problem in WSSGG for the first time.

2. Related Works

Weakly-Supervised Scene Graph Generation (WSSGG). The WSSGG task aims to train an SGG model without relying on an annotated scene graph dataset. To achieve this, most WSSGG studies [20, 47, 54, 57] utilize image captions and ground unlocalized triplets with image regions. Specifically, VSPNet [49] proposes the iterative graph alignment algorithm to reflect the high-order relations between unlocalized triplets and image regions. SGNLS [57] uses a pre-trained object detector [29] to ground the entities in unlocalized triplets, which share the same classes with the output of object detectors. In addition to the information derived from the object detector, [20] employs a pre-trained vision-language model [15] to capture the semantic interactions among objects. VS³ [54] uses a grounding-based object detector [18], which calculates the similarity between the entity text in unlocalized triplet and image region, thereby grounding the unlocalized triplets. However, these methods overlook the triplet formation process that leads to the semantic over-simplification (Step 2) and the low-density scene graph (Step 3). In this regard, existing methods result in a sub-optimal performance even when unlocalized triplets are correctly grounded in Step 4.

Large Language Model (LLM). LLMs have demonstrated remarkable transferability to various downstream tasks such as symbolic reasoning, arithmetic, and common-sense reasoning [2, 5, 38]. Specifically, GPT-3 (175B) [2] stands as a cornerstone to break the line of numerous language tasks. Inspired by GPT-3, PaLM (540B) [5], LLaMA (65B) [38], OPT (175B) [53], and LaMDA (137B) [37] have been subsequently introduced. More recently, advanced GPT models (e.g., GPT-4 [28], ChatGPT [27]) fine-tuned with human feedback have gained prominence and widely applied for diverse applications, e.g., planner of tools [9, 24], mobile

²We use the CoT strategy as a means to arrive at an answer in a stepwise manner, which differs from the Chain-of-Thought prompting.

task automation [42]. In this work, we employ the power of LLM (i.e., ChatGPT) to alleviate the two issues, i.e., semantic over-simplification and low-density scene graph, in the context of the WSSGG task.

In-Context Few-shot Learning. In-context few-shot learning incorporates a few input-output examples related to a target task, conditioning the LLM on the context of examples. Specifically, GPT-3 [2] pioneered the concept of incontext learning to facilitate an LLM as a versatile model on diverse tasks. This breakthrough has proliferated a plethora of research to leverage the in-context few-shot learning for various tasks [24, 26, 46, 55]. More precisely, Chameleon [24] integrates a few examples to enhance its understanding of tool planning task. [26] utilizes positive and negative examples related to questions for question generation tasks. ReAct [46] incorporates examples of reasoning with action for solving decision-making tasks. Inspired by recent incontext few-shot learning approaches, we provide a few examples to LLMs to help 1) understand the process of triplet extraction from a caption (i.e., Step 2), and 2) align the entity/predicate classes with the target data (i.e., Step 3) in the context of the WSSGG task.

3. Method

In this section, we describe LLM4SGG in detail. We would like to emphasize that LLM4SGG mainly focuses on the triplet formation process conducted in Step 2 (parsing) and Step 3 (aligning), while existing WSSGG approaches mainly focus on Step 4 (grounding). We start by presenting the problem formulation of WSSGG (Section 3.1), followed by the prompt configuration (Section 3.2). Next, we introduce how LLMs are adopted to address the two issues of conventional WSSGG approaches when parsing the image caption (Section 3.3) and aligning the triplets in captions with entity/predicate classes of interest (Section 3.4). Finally, we ground the unlocalized triplets by associating them with bounding boxes (i.e., image regions) and train the SGG model using the localized triplets (Section 3.5). The overall pipeline of LLM4SGG is shown in Figure 2.

3.1. Problem Formulation

In the fully supervised SGG task, we aim to detect a scene graph $\mathbf{G}_f = \{\mathbf{s}_i, \mathbf{p}_i, \mathbf{o}_i\}_{i=1}^{N_f}$ that consists of triplets given an image \mathcal{I} , where N_f is the number of triplets in the image. \mathbf{s}_i and \mathbf{o}_i denote the i^{th} subject and the object, respectively, whose bounding boxes are $\mathbf{s}_{i,b}$, $\mathbf{o}_{i,b}$, and entity classes are $\mathbf{s}_{i,c}, \mathbf{o}_{i,c} \in \mathcal{C}_e$, where \mathcal{C}_e is the set of predefined entity classes in the target data. \mathbf{p}_i denotes the predicate between \mathbf{s}_i and \mathbf{o}_i , and its class is $\mathbf{p}_{i,c} \in \mathcal{C}_p$, where \mathcal{C}_p is the set of predefined predicate classes in the target data. By using the ground truth scene graphs as supervision, fully supervised SGG approaches train an SGG model $\mathcal{T}_\theta: \mathcal{I} \to \mathbf{G}_f$, which maps an image to a scene graph.

In the weakly supervised SGG task, we aim to generate a scene graph when the ground truth scene graph is not given, i.e., there are no bounding boxes and entity/predicate class information. Instead, existing WSSGG approaches [20, 33, 47, 54, 57] use image captions along with associated images to produce scene graphs, i.e., localized triplets. More precisely, they extract a set of triplets $\mathbf{G}_w = \{\mathbf{s}_i, \mathbf{p}_i, \mathbf{o}_i\}_{i=1}^{N_w}$ from the image captions, where N_w is the number of triplets extracted from the captions. However, while the extracted triplets contain the class information (i.e., $\mathbf{s}_{i,c}$, $\mathbf{o}_{i,c}$ and $\mathbf{p}_{i,c}$), they are unlocalized, since bounding boxes $s_{i,b}$ and $o_{i,b}$ are not included in the caption. Therefore, it is essential to perform the grounding step to associate the unlocalized triplets with bounding boxes. Once we have obtained the localized triplets, we can apply the conventional SGG training scheme, i.e., $\mathcal{T}_{\theta}: \mathcal{I} \to \mathbf{G}_f$.

In this paper, our focus is to address the semantic oversimplification and low-density scene graph issues regarding the unlocalized triplets \mathbf{G}_w , which has been overlooked in existing WSSGG studies. Specifically, we aim to produce an enhanced \mathbf{G}_w by refining the process of scene graph dataset construction via an LLM. This refinement includes the triplet extraction step from the caption (Step 2) and the alignment of entity/predicate classes (Step 3), leveraging the LLM's comprehensive understanding of language and reasoning ability.

3.2. Prompt Configuration

In fact, it is not a trivial task for an LLM to immediately generate triplets from a caption whose entities and predicates are aligned with entity/predicate classes of interest, as such a task is a novel task for the LLM. Inspired by the idea of the Chain-of-thought (CoT) [41], which arrives at an answer in a stepwise manner, we separate the triplet formation process into the following two chains: Chain-1 – Extracting triplets from captions. Chain-2 – Aligning entities and predicates with the entity/predicate classes of interest. To carefully design each chain, we define the LLM function, i.e., $LLM(\cdot)$, with the following prompt input:

 $Output = LLM(\underbrace{\text{Task description, In-context examples, Actual question}}_{\text{Prompt input}}),$

where $LLM(\cdot)$ is the decoder of the LLM, generating the Output given the prompt input. The prompt input consists of three components in a sequence: 1) task description, i.e., the delineation of the task that we intend to perform, 2) in-context examples, i.e., sample questions and answers related to the task at hand, 3) actual question, i.e., an inquiry from which we intend to derive the answer. Note that *in-context examples* is closely related to the in-context few-shot learning [2, 40, 41], which is shown to enhance the LLM's understanding of the task. Note that the above configuration of the prompt input is applied to the triplet extraction (Chain-1) (Section 3.3) and the alignment of entity/predicate classes (Chain-2) (Section 3.4).

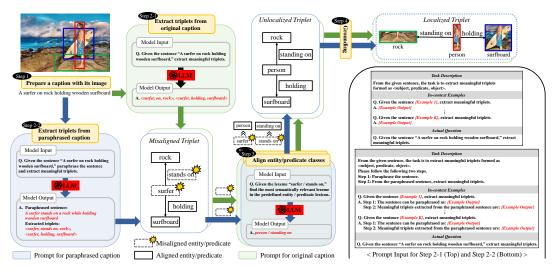


Figure 2. The pipeline of LLM4SGG. Given an image with its caption, we use an LLM to extract triplets from the original caption (Step 2-1) and the paraphrased caption (Step 2-2). Then, we align the entity/predicate classes within the extracted triplets with semantically similar lexeme in the target data via an LLM (Step 3), obtaining the unlocalized triplets. Lastly, we ground the unlocalized triplets over image regions (Step 4) followed by the training of an SGG model.

3.3. Chain-1. Triplet Extraction via LLM (Step 2 in Figure 2)

Based on the LLM's comprehensive understanding of the context of an image caption, we aim to extract triplets from the caption. As discussed in Section 1, we use not only the original caption but also a paraphrased caption generated by the LLM to address the low-density scene graph issue.

Extracting triplets from a paraphrased caption (Step 2-To extract triplets from a paraphrased caption, we inform the LLM about the task at hand by presenting the following prompt: FROM THE GIVEN SENTENCE, THE TASK IS TO EXTRACT MEANINGFUL TRIPLETS FORMED AS (SUBJECT, PREDICATE, OBJECT) (i.e., Task description in Equation 1). We then instruct the LLM to follow the two steps, i.e., paraphrasing step and triplet extraction step. To help the LLM understand the process of performing the two steps, we present few examples to the LLM that describe how to answer the questions (i.e., In-context examples in Equation 1³), which involves a manual construction of questions and corresponding answers to the paraphrasing and the triplet extraction steps. That is, for given a caption, we show the LLM how we expect a paraphrased caption and the extracted triplets would look like (e.g., Given "Four clocks sitting on a floor next to a woman's feet," we show the LLM that a paraphrased sentence would be "Four clocks are placed on the floor beside a woman's feet," and extracted triplets would be (clocks, placed on, floor) and (clocks, beside, feet)). Lastly, we show the caption of our interest to the LLM, and let the LLM extract triplets from the caption (i.e., Actual question in Equation 1). Please refer to Figure 2 right (bottom) for an example of the prompt input used in Step 2-2.

Extracting triplets from the original caption (Step 2-1).

As extracting triplets from the original caption does not involve the caption paraphrasing step, we exclude it from the prompt used in Step 2-2. Please refer to Figure 2 right (top) for an example of the prompt input used in Step 2-1.

In summary, we obtain triplets from both the original and paraphrased captions after Step 2-1 and Step 2-2, respectively, which in turn alleviates the semantic oversimplification issue of predicates and the low-density scene graph issue.

3.4. Chain-2. Alignment of Classes in Triplets via LLM (Step 3 in Figure 2)

The entities (i.e., subject and object) and predicates within the triplets obtained from Step 2 described in Section 3.3 are not yet aligned with the target data. Based on the semantic reasoning ability of the LLM, we aim to align them with the semantically relevant lexeme in the target data.

Aligning entities in the triplets with entity classes of interest. We instruct the LLM with the following prompt: GIVEN THE LEXEME {ENTITY}, FIND SEMANTICALLY RELEVANT LEXEME IN THE PREDEFINED ENTITY LEXICON, where the predefined entity lexicon is C_e (i.e., Task description in Equation 1). Similar to Section 3.3, we present a few examples to the LLM that describe how to answer the questions (i.e., In-context examples in Equation 1). For example, we provide the LLM with a few examples regarding hierarchical relationships such as pigeon being semantically relevant to bird, and singular-plural relationships such as surfboards being semantically relevant to surfboard. Lastly, we show the entity of our interest to the LLM (i.e., Actual question in Equation 1), which enables the LLM to generate an answer by finding the most

³We use captions in COCO caption dataset for examples.

semantically relevant entity in C_e . Please refer to Table 7 in Appendix A.1 for an example of the prompt input.

Aligning predicates in the triplets with predicate classes of interest. Likewise, we instruct the LLM with the following prompt: GIVEN THE LEXEME {PREDICATE}, FIND SEMANTICALLY RELEVANT LEXEME IN THE PREDEFINED PREDICATE LEXICON, where the predefined predicate lexicon is C_p (i.e., Task description in Equation 1). We also present a few examples to the LLM that describe how to answer the questions (i.e., In-context examples in Equation 1). For example, we provide the LLM with a few examples regarding tense relationships such as the lies on being semantically relevant to lying on, and positional relationship such as next to being semantically relevant to near. Lastly, we show the predicate of our interest to the LLM (i.e., Actual question in Equation 1). Please refer to Table 8 in Appendix A.1 for an example of the prompt input. Furthermore, regarding the alignment of classes within a large predefined lexicon, please refer to Appendix A.2. Note that as our main focus in this work is on developing a framework for utilizing LLMs in weakly-supervised SGG rather than finding a specific prompt design that works the best, we tested with a single prompt design. However, since prompt designs are crucial in leveraging LLMs, we plan to explore various designs in our future work.

After performing Chain-1 (Section 3.3) and Chain-2 (Section 3.4), we obtain intermediate unlocalized triplets $\hat{\mathbf{G}}_w = \{\mathbf{s}_i, \mathbf{p}_i, \mathbf{o}_i\}_{i=1}^{\hat{N}_w}$, where $\mathbf{s}_{i,c}, \mathbf{o}_{i,c} \in \{\mathcal{C}_e \cup \mathsf{None}\}$ and $\mathbf{p}_{i,c} \in \{\mathcal{C}_p \cup \mathsf{None}\}$. It is worth noting that if there is no semantically relevant lexeme, we request the LLM to generate None as the answer, due to the fact that the entity/predicate classes in the target data may not cover a wide range of entities/predicates. Similar to the conventional approach, we discard a triplet if any of its three components (i.e., subject, predicate and object) is None. Lastly, we obtain the final unlocalized triplets $\mathbf{G}_w = \{\mathbf{s}_i, \mathbf{p}_i, \mathbf{o}_i\}_{i=1}^{N_w} (N_w \leq \hat{N}_w)$, where $\mathbf{s}_{i,c}, \mathbf{o}_{i,c} \in \mathcal{C}_e$ and $\mathbf{p}_{i,c} \in \mathcal{C}_p$.

3.5. Model Training

Given the final unlocalized triplets G_w , we ground them over relevant image regions to get localized triplets, meaning that we obtain $\mathbf{s}_{i,b}$ and $\mathbf{o}_{i,b}$. To this end, we employ two state-of-the-art grounding methods, i.e., SGNLS [57] and VS³ [54]. Please refer to Appendix A.3 for more detail about how each method performs grounding. After grounding G_w , we obtain localized triplets and use them as pseudo-labels for training a supervised SGG model. Please refer to Appendix A.4 for more detail about the model training.

4. Experiment

Datasets. To **train** an SGG model without an annotated scene graph dataset, we use three caption datasets: COCO caption [3], Conceptual (CC) caption [31], and Visual

Genome (VG) caption [44]. For fair comparisons, we use the same set of images that have been utilized in previous WSSGG studies [20, 47, 54, 57], leading to the utilization of 64K images on COCO caption dataset, 145K images on CC caption dataset, and 57K images on VG caption dataset. To evaluate the trained SGG model, we employ the widely used Visual Genome (VG) dataset [13] and GQA dataset [11]. The VG dataset contains the ground-truth localized triplet information annotated by humans. We follow the standard split of VG [44], which consist of 150 entity classes and 50 predicate classes. For the GQA dataset used in the SGG task, we follow the same pre-processing step of a previous SGG study [8], which involves selecting top-200 frequent entity classes and top-100 frequent predicate classes. In both datasets, 30% of the total images are used for evaluation. Please refer to Appendix C.1 for more details regarding the datasets. Note that we mainly use the COCO caption dataset for analysis of LLM4SGG throughout this paper, i.e., CC and VG caption datasets are exclusively used in quantitative result on VG (Section 4.1).

Evaluation metrics. Recent fully-supervised SGG studies [1, 48, 51] have emphasized improving the accuracy of predictions for fine-grained predicates rather than coarsegrained predicates, since the former construct richer scene graphs. As a result, they commonly use mean Recall@K (mR@K) that computes the average of Recall@K (R@K) across all predicates. In line with the recent emphasis on fine-grained predicates, we incorporate both mR@K and R@K in our evaluation, whereas previous WSSGG studies [20, 47, 54] mainly rely on the R@K metric alone. Moreover, we report F@K, which is the harmonic average of R@K and mR@K to jointly consider R@K and mR@K, following previous SGG studies [12, 51]. Regarding the evaluation task, we follow previous WSSGG studies and adopt the Scene Graph Detection (SGDet) task, where both the ground-truth bounding box and the entity class information are not provided. Please refer to Appendix C.2 for more detail regarding the task.

Baselines. Please refer to Appendix C.3 for details regarding the baselines.

Implementation details. Please refer to Appendix C.4 regarding the implementation details.

4.1. Quantitative Result on VG

Table 2 shows the performance of baseline models and those when LLM4SGG is applied. We have the following observations based on COCO caption dataset: 1) Applying LLM4SGG to SGNLS and VS³ improves the performance in terms of R@K and mR@K, which demonstrates the effectiveness of the triplet formation through LLM4SGG. Notably, LLM4SGG significantly improves mR@K, implying that LLM4SGG effectively alleviates the long-tailed problem in WSSGG. This can be clearly seen in Figure 3, which shows the performance gain on fine-

Method	Dataset	R@50	R@100	mR@50	mR@100	F@50	F@100
Motif (CVPR'18) - Fully-supervised	VG	31.89	36.36	6.38	7.57	10.63 / 12.53	12.53
LSWS (CVPR'21)		3.29	3.69	3.27	3.66	3.28	3.67
SGNLS (ICCV'21)		3.80	4.46	2.51	2.78	3.02	3.43
SGNLS (ICCV'21)+LLM4SGG		$5.09_{+1.29}$	$5.97_{+1.51}$	$4.08_{+1.57}$	$4.49_{+1.71}$	4.53+1.51	$5.13_{+1.70}$
Li et al (MM'22)	COCO	6.40	7.33	1.73	1.98	2.72	3.12
VS ³ (CVPR'23)	Caption	6.60	8.01	2.88	3.25	4.01	4.62
VS ³ (CVPR'23)+LLM4SGG		8.91+2.31	10.43+ 2.42	$7.11_{+4.23}$	8.18+4.93	7.91 _{+ 3.90}	9.17+4.55
VS ³ (CVPR'23)+Rwt		4.25	5.04	5.17	5.99	4.67	5.47
VS ³ (CVPR'23)+Rwt+LLM4SGG		$5.10_{+0.85}$	6.34 _{+1.30}	8.42+ 3.25	9.90 _{+3.91}	6.35+1.69	7.73 _{+2.26}
VS ³ (CVPR'23)	CC	6.69	8.20	1.73	2.04	2.75	3.27
VS ³ (CVPR'23)+LLM4SGG	Caption	9.47+2.78	10.69+2.49	5.40 _{+ 3.67}	6.09+4.05	6.88+4.13	7.76 _{+ 4.49}
VS ³ (CVPR'23)	VG	14.54	18.48	2.80	3.79	4.70	6.29
VS ³ (CVPR'23)+LLM4SGG	Caption	18.40 _{+ 3.86}	22.28+3.80	6.26+3.46	7.60 _{+ 3.81}	9.34+4.64	11.33+5.04

Table 2. Performance comparisons on the SGDet task. The best performance among WSSGG models within each dataset is in bold. The red numbers indicate the absolute performance improvement after applying LLM4SGG. *Rwt* denotes using the reweighting strategy [51].

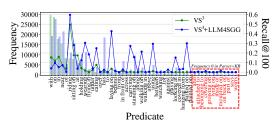


Figure 3. Per class performance (Bar: number of predicate instances, Line: Recall@100).

grained predicates. 2) VS³+Rwt+LLM4SGG further improves mR@K of VS³+Rwt. We attribute this to the fact that the conventional approach generates a limited number of fine-grained predicates, which makes the reweighting strategy less effective within VS³. Especially, non-existent predicates can never be predicted even when the reweighting strategy is applied. On the other hand, LLM4SGG increases the number of instances that belong to fine-grained predicates, which is advantageous for the reweighting strategy. For the per class performance comparison over the reweighting stregty, please refer to Appendix D.1. 3) The performance gain obtained from applying LLM4SGG is greater on VS³ (i.e., VS³+LLM4SGG) than on SGNLS (i.e., SGNLS+LLM4SGG). The major reason lies in the difference in how SGNLS and VS³ make use of the pool of 344K unlocalized triplets obtained through LLM4SGG. Specifically, in the grounding process of SGNLS, we observe that 100K out of 344K unlocalized triplets (i.e., 29%) fail to be grounded, and thus not used for training. On the other hand, VS³ successfully grounds all 344K unlocalized triplets and fully utilize them for training, allowing it to fully enjoy the effectiveness of LLM4SGG. This indicates that LLM4SGG makes synergy when paired with a grounding method that is capable of fully utilizing the unlocalized triplets. For more details regarding the impact of grounding methods, please refer to Appendix B. 4) Regarding the performance comparison with a fully-supervised approach (i.e., Motif), please refer to Appendix D.2.

Furthermore, we observe that applying LLM4SGG to CC and VG caption datasets also significantly improves performance, demonstrating the effectiveness of LLM4SGG.

Row	PC	LP	LA	# Triplet	R@50/100	mR@50 / 100	F@50 / 100
(a)				154K	6.60 / 8.01	2.88 / 3.25	4.01 / 4.62
(b)	V			243K	9.46 / 11.22	3.43 / 3.92	5.03 / 5.81
(c)	V	✓		256K	8.42 / 9.85	5.99 / 6.95	7.00 / 8.15
(d)	V		✓	327K	11.76 / 13.38	3.50 / 4.05	5.39 / 6.22
(e)	✓	\checkmark	✓	344K	8.91 / 10.43	7.11 / 8.18	7.91 / 9.17

Table 3. Ablation studies. (PC: Using Paraphrased Caption in addition to the original caption / LP: LLM-based Parsing / LA: LLM-based Alignment)

4.2. Ablation Studies

In Table 3, we conduct ablation studies on VG dataset to understand the effectiveness of each component of LLM4SGG, where VS³ is used as the grounding method. Note that row (a) is equivalent to vanilla VS³. We have the following observations. 1) Effect of using the paraphrased caption: Including the paraphrased caption in addition to the original caption (row (b)) increases the number of triplets (154K \rightarrow 243K), resulting in an improved overall performance. This demonstrates that the paraphrased caption alleviates the low-density scene graph issue. 2) Effect **of LLM-based parsing:** The LLM-based parsing (row (c)) for extracting triplets improves mR@K of row (b). This indicates that the LLM-based parsing increases the number of instances that belong to fine-grained predicates, which in turn alleviates the semantic over-simplification issue. 3) Effect of LLM-based alignment: The LLM-based alignment (row (d)) of entities/predicates in the extracted triplets increases the number of triplets from 243K to 327K (row (b) vs (d)), which indicates that the low-density scene graph issue is alleviated. Consequently, R@K and mR@K of row (d) are greater than those of row (b). 4) The fully-fledged approach (row (e)) generally improves R@K and mR@K, showing the best performance in terms of F@K. It is important to highlight that when using the LLM-based parsing, the performance of mR@K significantly increases with a moderate decrease in R@K. This trade-off is attributed to the fact that R@K generally improves when the coarsegrained predicates are dominant [51]. In contrast, our approach, which addresses the semantic over-simplification issue, decreases the number instances that belong to coarsegrained predicates while simultaneously increasing those that belong to fine-grained predicates (Figure 1(b)), which

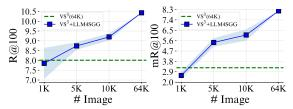


Figure 4. Performance over various numbers of images used for training VS³+LLM4SGG.

in turn results in a substantial improvement in mR@K. We would like to emphasize that the performance in terms of mR@K is crucial in the context of SGG research [1, 8, 48], as fine-grained predicates offer richer information.

4.3. Analysis of Data-Efficiency

To assess the effectiveness of LLM4SGG under the lack of available training data, we conduct experiments given a limited number of images. Specifically, among 64K images used for training VS³ and VS³+LLM4SGG in Table 2, we randomly sample 1K (1.5%), 5K (7.8%), and 10K (15.6%) images with replacement, and train VS³+LLM4SGG for five times. Figure 4 shows the average performance over various numbers of images used for training VS³+LLM4SGG along with the variance (in blue area). We observe that when using only 1K images, the performance is slightly inferior to the baseline that used 64K for training (i.e., VS³). However, as we increase the number of images used for training to 5K images, we observe a significant improvement in both R@K and mR@K compared with the baseline. This demonstrates that LLM4SGG is data-efficient, as it outperforms the baseline even with only 7.8% of the total images used for training the baseline. Moreover, when further increasing the number of images to 10K, we observe further performance improvements, and when it reaches 64K, which is the same as the number of images used for training the baseline, the performance is the best. In summary, LLM4SGG enables data-efficient model training even with a limited amount of available images for training, thanks to alleviating the semantic over-simplification and low-density scene graph issues.

4.4. Quantitative Result on GQA

In Table 4, we additionally conducted experiments on GQA dataset [11]. Please refer to Appendix E.1 for more detailed descriptions on the training and evaluation processes on GQA dataset. The GQA dataset contains twice as many predicates as the Visual Genome dataset and includes complicated predicates (e.g., sitting next to, standing in front of). As a result, when obtaining unlocalized triplets using the conventional WSSGG approach, we observe that 44 out of 100 predicates have a frequency of 0, and the predicate distribution is extremely long-tailed. Consequently, the baseline (i.e., VS³) exhibits significantly lower performance, especially in terms of mR@K. On the other hand,

Method	R@50/100	mR@50 / 100	F@50 / 100
Motif (Fully-supervised)	28.90 / 33.10	6.40 / 7.70	10.48 / 12.49
VS ³	5.90 / 6.97	1.60 / 1.81	2.52 / 2.87
VS3+LLM4SGG	8.88 / 10.38	5.33 / 6.51	6.66 / 8.00

Table 4. Performance comparison on GQA.

our approach shows substantial performance improvements not only in R@K but also in mR@K, thanks to the mitigation of semantic over-simplification and low-density scene graph issues. Please refer to Appendix E.2 for the predicate distribution and performance comparison for each class in GQA dataset. Additionally, please refer to Appendix E.3 for qualitative analyses on GQA dataset.

5. Conclusion & Future work

In this work, we focus on the triplet formation process in WSSGG, whose importance is overlooked by previous studies. To alleviate the semantic over-simplification and lowdensity scene graph issues inherent in the triplet formation process, we propose a new approach, i.e., LLM4SGG, which leverages a pre-trained LLM during the extraction of triplets from the captions, and alignment of entity/predicate classes with those in the target data. It is important to note that construction of these triplets is not required every time to train the SGG model; instead, it is a one-time pre-processing step. In this regard, we contribute to generating enhanced triplets compared to the conventional approach. Moreover, we publish an enhanced SGG dataset constructed by LLM for future studies of SGG. As a result, we outperform baselines in terms of R@K, mR@K and F@K on Visual Genome and GQA datasets. A potential limitation of our work is the reliance on a proprietary blackbox LLM, which can also be costly to use. Hence, in Appendix F, we provide discussions on replacing the LLM with smaller language models.

For future work, an LLM can be used to ground the unlocalized triplets in Step 4. Recently, vision-language representation learning has been developed for transforming visual features into textual features to facilitate the use of visual features as input to an LLM [16, 58]. In this regard, given the visual features of bounding boxes as input, we could ask the LLM to identify relevant bounding boxes based on the textual information of entities within unlocalized triplets using the comprehensive understanding of the context of triplets.

6. Acknowledgement

This work was supported by Institute of Information & communications Technology Planning & Evaluation (IITP) grant funded by the Korea government(MSIT) (No.2020-0-00004, Development of Previsional Intelligence based on Long-term Visual Memory Network, No.2022-0-00077, Reasoning, and Inference from Heterogeneous Data, No. 2019-0-00079, Artificial Intelligence Graduate School Program, Korea University).

References

- Bashirul Azam Biswas and Qiang Ji. Probabilistic debiasing of scene graphs. In *Proceedings of the IEEE/CVF Con*ference on Computer Vision and Pattern Recognition, pages 10429–10438, 2023. 6, 8
- [2] Tom Brown, Benjamin Mann, Nick Ryder, Melanie Subbiah, Jared D Kaplan, Prafulla Dhariwal, Arvind Neelakantan, Pranav Shyam, Girish Sastry, Amanda Askell, et al. Language models are few-shot learners. Advances in neural information processing systems, 33:1877–1901, 2020. 3, 4
- [3] Xinlei Chen, Hao Fang, Tsung-Yi Lin, Ramakrishna Vedantam, Saurabh Gupta, Piotr Dollár, and C Lawrence Zitnick. Microsoft coco captions: Data collection and evaluation server. arXiv preprint arXiv:1504.00325, 2015. 6
- [4] Yen-Chun Chen, Linjie Li, Licheng Yu, Ahmed El Kholy, Faisal Ahmed, Zhe Gan, Yu Cheng, and Jingjing Liu. Uniter: Universal image-text representation learning. In *European conference on computer vision*, pages 104–120. Springer, 2020. 2, 3
- [5] Aakanksha Chowdhery, Sharan Narang, Jacob Devlin, Maarten Bosma, Gaurav Mishra, Adam Roberts, Paul Barham, Hyung Won Chung, Charles Sutton, Sebastian Gehrmann, et al. Palm: Scaling language modeling with pathways. arXiv preprint arXiv:2204.02311, 2022. 3
- [6] Xiyang Dai, Yinpeng Chen, Bin Xiao, Dongdong Chen, Mengchen Liu, Lu Yuan, and Lei Zhang. Dynamic head: Unifying object detection heads with attentions. In *Proceedings of the IEEE/CVF conference on computer vision and pattern recognition*, pages 7373–7382, 2021. 2, 3, 7
- [7] Jacob Devlin, Ming-Wei Chang, Kenton Lee, and Kristina Toutanova. Bert: Pre-training of deep bidirectional transformers for language understanding. *arXiv preprint arXiv:1810.04805*, 2018. 2, 3, 7
- [8] Xingning Dong, Tian Gan, Xuemeng Song, Jianlong Wu, Yuan Cheng, and Liqiang Nie. Stacked hybrid-attention and group collaborative learning for unbiased scene graph generation. In Proceedings of the IEEE/CVF Conference on Computer Vision and Pattern Recognition, pages 19427–19436, 2022. 6, 8, 3
- [9] Difei Gao, Lei Ji, Luowei Zhou, Kevin Qinghong Lin, Joya Chen, Zihan Fan, and Mike Zheng Shou. Assistgpt: A general multi-modal assistant that can plan, execute, inspect, and learn. *arXiv preprint arXiv:2306.08640*, 2023. 3
- [10] Tao He, Lianli Gao, Jingkuan Song, and Yuan-Fang Li. To-wards open-vocabulary scene graph generation with prompt-based finetuning. In *European Conference on Computer Vision*, pages 56–73. Springer, 2022. 3
- [11] Drew A Hudson and Christopher D Manning. Gqa: A new dataset for real-world visual reasoning and compositional question answering. In *Proceedings of the IEEE/CVF conference on computer vision and pattern recognition*, pages 6700–6709, 2019. 6, 8, 3, 7
- [12] Siddhesh Khandelwal and Leonid Sigal. Iterative scene graph generation. Advances in Neural Information Processing Systems, 35:24295–24308, 2022. 6, 3
- [13] Ranjay Krishna, Yuke Zhu, Oliver Groth, Justin Johnson, Kenji Hata, Joshua Kravitz, Stephanie Chen, Yannis Kalantidis, Li-Jia Li, David A Shamma, et al. Visual genome:

- Connecting language and vision using crowdsourced dense image annotations. *International journal of computer vision*, 123:32–73, 2017. 1, 6, 2, 3, 5, 7
- [14] Alina Kuznetsova, Hassan Rom, Neil Alldrin, Jasper Uijlings, Ivan Krasin, Jordi Pont-Tuset, Shahab Kamali, Stefan Popov, Matteo Malloci, Alexander Kolesnikov, et al. The open images dataset v4: Unified image classification, object detection, and visual relationship detection at scale. *Interna*tional Journal of Computer Vision, 128(7):1956–1981, 2020. 2, 3, 4
- [15] Junnan Li, Ramprasaath Selvaraju, Akhilesh Gotmare, Shafiq Joty, Caiming Xiong, and Steven Chu Hong Hoi. Align before fuse: Vision and language representation learning with momentum distillation. Advances in neural information processing systems, 34:9694–9705, 2021. 2, 3, 4
- [16] Junnan Li, Dongxu Li, Silvio Savarese, and Steven Hoi. Blip-2: Bootstrapping language-image pre-training with frozen image encoders and large language models. arXiv preprint arXiv:2301.12597, 2023. 8
- [17] Lin Li, Guikun Chen, Jun Xiao, Yi Yang, Chunping Wang, and Long Chen. Compositional feature augmentation for unbiased scene graph generation. *arXiv preprint arXiv:2308.06712*, 2023. 3
- [18] Liunian Harold Li, Pengchuan Zhang, Haotian Zhang, Jianwei Yang, Chunyuan Li, Yiwu Zhong, Lijuan Wang, Lu Yuan, Lei Zhang, Jenq-Neng Hwang, et al. Grounded language-image pre-training. In Proceedings of the IEEE/CVF Conference on Computer Vision and Pattern Recognition, pages 10965–10975, 2022. 3, 2, 4
- [19] Rongjie Li, Songyang Zhang, Bo Wan, and Xuming He. Bipartite graph network with adaptive message passing for unbiased scene graph generation. In *Proceedings of the IEEE/CVF Conference on Computer Vision and Pattern Recognition*, pages 11109–11119, 2021. 1, 3
- [20] Xingchen Li, Long Chen, Wenbo Ma, Yi Yang, and Jun Xiao. Integrating object-aware and interaction-aware knowledge for weakly supervised scene graph generation. In *Proceedings of the 30th ACM International Conference on Multimedia*, pages 4204–4213, 2022. 1, 2, 3, 4, 6
- [21] Yongzhi Li, Duo Zhang, and Yadong Mu. Visual-semantic matching by exploring high-order attention and distraction. In Proceedings of the IEEE/CVF conference on computer vision and pattern recognition, pages 12786–12795, 2020. 1
- [22] Tsung-Yi Lin, Priya Goyal, Ross Girshick, Kaiming He, and Piotr Dollár. Focal loss for dense object detection. In Proceedings of the IEEE international conference on computer vision, pages 2980–2988, 2017. 2
- [23] Ze Liu, Yutong Lin, Yue Cao, Han Hu, Yixuan Wei, Zheng Zhang, Stephen Lin, and Baining Guo. Swin transformer: Hierarchical vision transformer using shifted windows. In Proceedings of the IEEE/CVF international conference on computer vision, pages 10012–10022, 2021. 4
- [24] Pan Lu, Baolin Peng, Hao Cheng, Michel Galley, Kai-Wei Chang, Ying Nian Wu, Song-Chun Zhu, and Jianfeng Gao. Chameleon: Plug-and-play compositional reasoning with large language models. arXiv preprint arXiv:2304.09842, 2023. 3, 4
- [25] George A Miller. Wordnet: a lexical database for english. Communications of the ACM, 38(11):39–41, 1995. 1, 2

- [26] Swaroop Mishra, Daniel Khashabi, Chitta Baral, and Hannaneh Hajishirzi. Cross-task generalization via natural language crowdsourcing instructions. arXiv preprint arXiv:2104.08773, 2021. 4
- [27] OpenAI. Chatgpt. https://openai.com/blog/chatgpt, 2023. 3,
- [28] OpenAI. Gpt-4. Technical report, 2023. 3
- [29] Shaoqing Ren, Kaiming He, Ross Girshick, and Jian Sun. Faster r-cnn: Towards real-time object detection with region proposal networks. Advances in neural information processing systems, 28, 2015. 1, 3, 2, 4
- [30] Sebastian Schuster, Ranjay Krishna, Angel Chang, Li Fei-Fei, and Christopher D Manning. Generating semantically precise scene graphs from textual descriptions for improved image retrieval. In *Proceedings of the fourth workshop on* vision and language, pages 70–80, 2015. 1
- [31] Piyush Sharma, Nan Ding, Sebastian Goodman, and Radu Soricut. Conceptual captions: A cleaned, hypernymed, image alt-text dataset for automatic image captioning. In Proceedings of the 56th Annual Meeting of the Association for Computational Linguistics (Volume 1: Long Papers), pages 2556–2565, 2018. 6
- [32] Jiaxin Shi, Hanwang Zhang, and Juanzi Li. Explainable and explicit visual reasoning over scene graphs. In *Proceedings* of the IEEE/CVF conference on computer vision and pattern recognition, pages 8376–8384, 2019. 1
- [33] Jing Shi, Yiwu Zhong, Ning Xu, Yin Li, and Chenliang Xu. A simple baseline for weakly-supervised scene graph generation. In *Proceedings of the IEEE/CVF International Conference on Computer Vision*, pages 16393–16402, 2021. 1,
- [34] Mohammed Suhail, Abhay Mittal, Behjat Siddiquie, Chris Broaddus, Jayan Eledath, Gerard Medioni, and Leonid Sigal. Energy-based learning for scene graph generation. In *Proceedings of the IEEE/CVF conference on computer vision and pattern recognition*, pages 13936–13945, 2021. 3
- [35] Kaihua Tang, Yulei Niu, Jianqiang Huang, Jiaxin Shi, and Hanwang Zhang. Unbiased scene graph generation from biased training. In Proceedings of the IEEE/CVF conference on computer vision and pattern recognition, pages 3716– 3725, 2020. 5
- [36] Damien Teney, Lingqiao Liu, and Anton van Den Hengel. Graph-structured representations for visual question answering. In *Proceedings of the IEEE conference on computer vision and pattern recognition*, pages 1–9, 2017.
- [37] Romal Thoppilan, Daniel De Freitas, Jamie Hall, Noam Shazeer, Apoorv Kulshreshtha, Heng-Tze Cheng, Alicia Jin, Taylor Bos, Leslie Baker, Yu Du, et al. Lamda: Language models for dialog applications. *arXiv preprint arXiv:2201.08239*, 2022. 3
- [38] Hugo Touvron, Louis Martin, Kevin Stone, Peter Albert, Amjad Almahairi, Yasmine Babaei, Nikolay Bashlykov, Soumya Batra, Prajjwal Bhargava, Shruti Bhosale, et al. Llama 2: Open foundation and fine-tuned chat models. arXiv preprint arXiv:2307.09288, 2023. 3, 9
- [39] Sijin Wang, Ruiping Wang, Ziwei Yao, Shiguang Shan, and Xilin Chen. Cross-modal scene graph matching for relationship-aware image-text retrieval. In *Proceedings of*

- the IEEE/CVF winter conference on applications of computer vision, pages 1508–1517, 2020.
- [40] Jason Wei, Yi Tay, Rishi Bommasani, Colin Raffel, Barret Zoph, Sebastian Borgeaud, Dani Yogatama, Maarten Bosma, Denny Zhou, Donald Metzler, et al. Emergent abilities of large language models. arXiv preprint arXiv:2206.07682, 2022. 4
- [41] Jason Wei, Xuezhi Wang, Dale Schuurmans, Maarten Bosma, Fei Xia, Ed Chi, Quoc V Le, Denny Zhou, et al. Chain-of-thought prompting elicits reasoning in large language models. Advances in Neural Information Processing Systems, 35:24824–24837, 2022. 3, 4, 6
- [42] Hao Wen, Yuanchun Li, Guohong Liu, Shanhui Zhao, Tao Yu, Toby Jia-Jun Li, Shiqi Jiang, Yunhao Liu, Yaqin Zhang, and Yunxin Liu. Empowering llm to use smartphone for intelligent task automation. arXiv preprint arXiv:2308.15272, 2023. 4
- [43] Hao Wu, Jiayuan Mao, Yufeng Zhang, Yuning Jiang, Lei Li, Weiwei Sun, and Wei-Ying Ma. Unified visual-semantic embeddings: Bridging vision and language with structured meaning representations. In *Proceedings of the IEEE/CVF Conference on Computer Vision and Pattern Recognition*, pages 6609–6618, 2019. 1, 2, 6, 8
- [44] Danfei Xu, Yuke Zhu, Christopher B Choy, and Li Fei-Fei. Scene graph generation by iterative message passing. In Proceedings of the IEEE conference on computer vision and pattern recognition, pages 5410–5419, 2017. 6
- [45] Xu Yang, Kaihua Tang, Hanwang Zhang, and Jianfei Cai. Auto-encoding scene graphs for image captioning. In Proceedings of the IEEE/CVF conference on computer vision and pattern recognition, pages 10685–10694, 2019.
- [46] Shunyu Yao, Jeffrey Zhao, Dian Yu, Nan Du, Izhak Shafran, Karthik Narasimhan, and Yuan Cao. React: Synergizing reasoning and acting in language models. arXiv preprint arXiv:2210.03629, 2022. 4
- [47] Keren Ye and Adriana Kovashka. Linguistic structures as weak supervision for visual scene graph generation. In Proceedings of the IEEE/CVF Conference on Computer Vision and Pattern Recognition, pages 8289–8299, 2021. 1, 2, 3, 4,
- [48] Kanghoon Yoon, Kibum Kim, Jinyoung Moon, and Chanyoung Park. Unbiased heterogeneous scene graph generation with relation-aware message passing neural network. In Proceedings of the AAAI Conference on Artificial Intelligence, pages 3285–3294, 2023. 1, 6, 8, 3
- [49] Alireza Zareian, Svebor Karaman, and Shih-Fu Chang. Weakly supervised visual semantic parsing. In *Proceedings of the IEEE/CVF Conference on Computer Vision and Pattern Recognition*, pages 3736–3745, 2020. 2, 3
- [50] Rowan Zellers, Mark Yatskar, Sam Thomson, and Yejin Choi. Neural motifs: Scene graph parsing with global context. In *Proceedings of the IEEE conference on computer* vision and pattern recognition, pages 5831–5840, 2018. 1, 3, 4
- [51] Ao Zhang, Yuan Yao, Qianyu Chen, Wei Ji, Zhiyuan Liu, Maosong Sun, and Tat-Seng Chua. Fine-grained scene graph generation with data transfer. In *European conference on computer vision*, pages 409–424. Springer, 2022. 6, 7, 3, 5

- [52] Pengchuan Zhang, Xiujun Li, Xiaowei Hu, Jianwei Yang, Lei Zhang, Lijuan Wang, Yejin Choi, and Jianfeng Gao. Vinvl: Revisiting visual representations in vision-language models. In *Proceedings of the IEEE/CVF conference on computer vision and pattern recognition*, pages 5579–5588, 2021. 1
- [53] Susan Zhang, Stephen Roller, Naman Goyal, Mikel Artetxe, Moya Chen, Shuohui Chen, Christopher Dewan, Mona Diab, Xian Li, Xi Victoria Lin, et al. Opt: Open pre-trained transformer language models. arXiv preprint arXiv:2205.01068, 2022. 3
- [54] Yong Zhang, Yingwei Pan, Ting Yao, Rui Huang, Tao Mei, and Chang-Wen Chen. Learning to generate language-supervised and open-vocabulary scene graph using pretrained visual-semantic space. In *Proceedings of the IEEE/CVF Conference on Computer Vision and Pattern Recognition*, pages 2915–2924, 2023. 1, 3, 4, 6, 2, 7, 8
- [55] Zhuosheng Zhang, Aston Zhang, Mu Li, and Alex Smola. Automatic chain of thought prompting in large language models. arXiv preprint arXiv:2210.03493, 2022. 4
- [56] Yiwu Zhong, Liwei Wang, Jianshu Chen, Dong Yu, and Yin Li. Comprehensive image captioning via scene graph decomposition. In Computer Vision–ECCV 2020: 16th European Conference, Glasgow, UK, August 23–28, 2020, Proceedings, Part XIV 16, pages 211–229. Springer, 2020. 1
- [57] Yiwu Zhong, Jing Shi, Jianwei Yang, Chenliang Xu, and Yin Li. Learning to generate scene graph from natural language supervision. In *Proceedings of the IEEE/CVF International Conference on Computer Vision*, pages 1823–1834, 2021. 1, 3, 4, 6, 2
- [58] Deyao Zhu, Jun Chen, Xiaoqian Shen, Xiang Li, and Mohamed Elhoseiny. Minigpt-4: Enhancing vision-language understanding with advanced large language models. arXiv preprint arXiv:2304.10592, 2023. 8

LLM4SGG: Large Language Models for Weakly Supervised Scene Graph Generation

Supplementary Material

A. Details of Method

A.1. Details of Prompt

We provide the complete prompts for extracting triplets from paraphrased captions (Table 5) and from original captions (Table 6). Moreover, we provide those for aligning entity classes (Table 7), and predicate classes (Table 8) with entity and predicate classes in the target data, respectively.




Table 5. Prompt for triplet extraction from paraphrased caption.

A.2. Aligning entity classes within a larger predefined lexicons

When aligning a query entity with entity classes in the Visual Genome and GQA datasets via an LLM, we list 150 and 200 entity classes in the prompt, respectively. However, as the number of of entity classes increases, we would need to add the entity classes in the prompt, which would eventually reach the maximum prompt length (e.g., 4096 tokens in ChatGPT). This makes it impossible to align a query entity with entity classes in a large predefined lexicon. To address it, as shown in Figure 5, we can construct several prompts in a hierarchical way. More precisely, for 1,594 entity classes in VinVL [52] as an example of a large predefined lexicon,

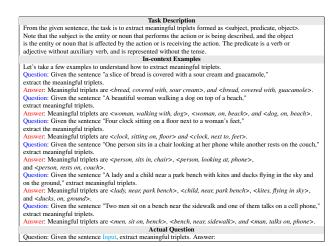


Table 6. Prompt for triplet extraction from original caption.

	Task Description
	defined entity lexicon containing 150 lexemes is numbered as follows: 1.airplane 2.animal 3.arm 4.bag 5.banana
	t 7.beach 8.bear 9.bed 10.bench 11.bike 12.bird 13.board 14.boat 15.book 16.boot 17.bottle 18.bowl 19.box 20.boy
	ch 22.building 23.bus 24.cabinet 25.cap 26.car 27.cat 28.chair 29.child 30.clock 31.coat 32.counter 33.cow 34.cup
	in 36.desk 37.dog 38.door 39.drawer 40.ear 41.elephant 42.engine 43.eye 44.face 45.fence 46.finger 47.flag 48.flower
	50.fork 51.fruit 52.giraffe 53.girl 54.glass 55.glove 56.guy 57.hair 58.hand 59.handle 60.hat 61.head 62.helmet
	54.horse 65.house 66.jacket 67.jean 68.kid 69.kite 70.lady 71.lamp 72.laptop 73.leaf 74.leg 75.letter 76.light 77.logo
	79.men 80.motorcycle 81.mountain 82.mouth 83.neck 84.nose 85.number 86.orange 87.pant 88.paper 89.paw 90.people
	on 92.phone 93.pillow 94.pizza 95.plane 96.plant 97.plate 98.player 99.pole 100.post 101.pot 102.racket 103.railing
	k 105.roof 106.room 107.screen 108.seat 109.sheep 110.shelf 111.shirt 112.shoe 113.short 114.sidewalk 115.sign
	k 117.skateboard 118.ski 119.skier 120.sneaker 121.snow 122.sock 123.stand 124.street 125.surfboard 126.table 127.tail
	129.tile 130.tire 131.toilet 132.towel 133.tower 134.track 135.train 136.tree 137.truck 138.trunk 139.umbrella
	e 141.vegetable 142.vehicle 143.wave 144.wheel 145.window 146.windshield 147.wing 148.wire 149.woman 150.zebra.
	he lexeme, the task is to find semantically relevant lexeme from the predefined entity lexicon.
Howeve	er, if there is no semantically relevant lexeme in the predefined entity lexicon, please answer 0.None.
	In-context Examples
	ke a few examples.
	n: Given the lexeme "water," find semantically relevant lexeme in the predefined entity lexicon. Answer: 0.None
	n: Given the lexeme "bus," find semantically relevant lexeme in the predefined entity lexicon. Answer: 142.vehicle n: Given the lexeme "steel," find semantically relevant lexeme in the predefined entity lexicon. Answer: 0.None
	n: Given the lexeme steet, and semantically relevant lexeme in the predefined entity lexicon. Answer: 0.None n: Given the lexeme "vanity," find semantically relevant lexeme in the predefined entity lexicon. Answer: 110.shelf
	n: Given the lexeme "desktop," find semantically relevant lexeme in the predefined entity lexicon. Answer: 72.laptop
	n: Given the lexeme "desktop," find semantically relevant lexeme in the predefined entity lexicon. Answer: 72.taptop n: Given the lexeme "cobble," find semantically relevant lexeme in the predefined entity lexicon. Answer: 104.rock
	n: Given the lexeme "cobble," find semantically relevant lexeme in the predefined entity lexicon. Answer: 104.70ck
	n: Given the lexeme "wastebasket," find semantically relevant lexeme in the predefined entity lexicon. Answer: 6.basket
	n: Given the lexeme "blue." find semantically relevant lexeme in the predefined entity lexicon. Answer. 0.None
	n: Given the lexeme "motorcyclist," find semantically relevant lexeme in the predefined entity lexicon. Answer. 98.player
	n: Given the lexeme "passenger," find semantically relevant lexeme in the predefined entity lexicon. Answer: 91.person
	n: Given the lexeme "pigeon," find semantically relevant lexeme in the predefined entity lexicon. Answer: 12.bird
	n: Given the lexeme "grass," find semantically relevant lexeme in the predefined entity lexicon. Answer: 96.plant
	n: Given the lexeme "surfboards," find semantically relevant lexeme in the predefined entity lexicon. Answer. 90.pann
	n: Given the lexeme "striped shirts," find semantically relevant lexeme in the predefined entity lexicon. Answer: 111.shirt
	Actual Question
Onestio	n: Given the lexeme Input, find semantically relevant lexeme in the predefined entity lexicon. Answer:

Table 7. Prompt for alignment of entity class.

```
The predefined predicate lexicon containing 50 lexemes in numbered as follows: Labove 2.across 3.against 4.along 5.and 6.at 7.attached to 8.behind 9.belonging to 10.between 11.carrying 12.covered in 13.covering 14.cating 15.flying in 16.for 17.from 18.growing on 19.hanging from 20.has 21.holding 22.in 23.in front of 24.laying on 25.looking at 26.flying on 27.made of 28.mounted on 3.penae 30.6f 31 on 32.on back of 33.over 34.painted on 35.parked on 36.pard of 37.playing 8.handing 39.asys 40.stiting on 41.standing on 42.to 43.amder 44.using 45.walking in 46.walking on 47.watching 48.wearing 49.wears 50.with. Given the lexeme, the task is to find semantically relevant lexeme from the predefined predicate lexicon. However, if there is no semantically relevant lexeme in the predefined predicate lexicon. However, if there is no semantically relevant lexeme in the predefined predicate lexicon. Answer: 29.mear 12.carrying 12
```

Table 8. Prompt for alignment of predicate class.

we begin by separating 1,594 entity classes into sub-groups,

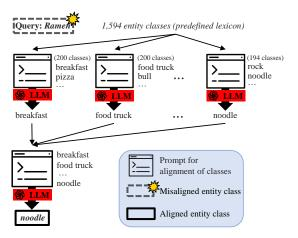


Figure 5. Framework for addressing large predefined lexicons when aligning classes with those of interest.

each of which contains 200 or less than 200 entity classes. It enables us to avoid the maximum prompt length restriction, and list all the entities of sub-groups within the prompt. Then, we can ask the LLM to align the query entity (e.g., Ramen) with entities in the sub-group, yielding semantically relevant entities within each sub-group (e.g., breakfast, food truck, and noodle). Finally, we ask the LLM once more to align a query entity with the intermediate output, allowing for identifying the most semantically relevant entity (e.g., noodle) within the large predefined lexicon. Through this process, we can successfully align a query entity with entity classes in a larger predefined lexicon. Aligning predicate classes in a larger predifined lexicon can be done similarly.

A.3. Details of Grounding Methods

To ground unlocalized triplets, we employ two state-of-theart grounding methods, i.e., SGNLS [57] and VS³ [54]. Herein, we provide a detailed explanation of each grounding method.

SGNLS. SGNLS employs a pre-trained Faster R-CNN [29] object detector trained on Open Images [14] to ground unlocalized triplets. More precisely, it grounds the subject and object within the unlocalized triplet with image regions that share the same class with the subject/object. It is important to note that the set of 601 entity classes in Open Images does not completely cover the 150 entity classes in Visual Genome [13]. In other words, there are entity classes in Open Images that do not exist in Visual Genome. Therefore, a knowledge base (i.e., WordNet [25]) is used to align as many of Open Images' entity classes as possible with Visual Genome's entity classes. The aligned entity classes of Open Images are then used to compare with the subjects and objects in the unlocalized triplet for grounding. The predicate within the localized subject and object serves as a pseudo label for training the SGG model.

VS³. VS³ employs a grounding-based object detector

(i.e., GLIP [18]) to ground unlocalized triplets. Specifically, GLIP disentangles the task of object localization, which involves identifying the object's bounding box, and object recognition, which entails recognizing the class associated with that bounding box. Unlike the simultaneous object detection and recognition through Region Proposal Network (RPN) in Faster R-CNN, GLIP initially detects bounding boxes. Then, given the text features corresponding to the entity classes in the target data, it calculates the similarity between these text features [7] and the visual features [6] of bounding boxes. The grounding of the subject and object within an unlocalized triplet is achieved by choosing the bounding boxes with the highest similarity scores. Once subject and object grounding is achieved, the predicate serves as a pseudo-label for training the SGG model.

A.4. Details of Model Training

Here, we provide a detailed explanation for model training after obtaining localized triplets, i.e., $\mathbf{G}_w = \{\mathbf{s}_i, \mathbf{p}_i, \mathbf{o}_i\}_{i=1}^{N_w}$, where $\mathbf{s}_{i,b}$ and $\mathbf{o}_{i,b}$ are obtained from grounding methods. We follow the original training strategy for each method, i.e., SGNLS [57] and VS³ [54].

SGNLS. SGNLS uses a Transformer-based Uniter model [4] on top of a pre-trained Faster R-CNN [29] object detector to capture contextual information of neighboring objects. Each contextualized representation of the subject and object is input into an entity classifier to generate entity logits. The entity classifier and Uniter model are then trained using cross-entropy loss, with supervision provided by entity labels (i.e., $\mathbf{s}_{i,c}$ and $\mathbf{o}_{i,c}$), respectively. For the predicate, its representation is obtained by feed-forwarding the contextualized representations of the subject and object and is fed into the predicate classifier. Then, the predicate classifier and Untier model are trained using cross-entropy loss with supervision on predicate class $\mathbf{p}_{i,c}$.

 VS^3 . VS^3 builds an additional predicate classifier on top of a pre-trained GLIP [18] object detector for predicate prediction. Specifically, the concatenation of visual features and spatial information of \mathbf{s}_i and \mathbf{o}_i is fed into MLP to obtain the predicate representation. Based on its representation, the predicate classifier generates the predicate's logit. The predicate classifier and a cross-modal fusion module within GLIP are trained with supervision provided by predicate class $\mathbf{p}_{i,c}$ using cross-entropy loss. When training entities (subject and object), the approach is similar to the class recognition task in GLIP. Specifically, it maximizes the dot product between the text features of entity classes (i.e., $\mathbf{s}_{i,c}$ and $\mathbf{o}_{i,c}$) and their visual features of bounding boxes using binary focal loss [22].

B. Regarding the impact of grounding method on LLM4SGG

In Table 2 of main paper, we observe that applying LLM4SGG to VS³ [54] (i.e., VS³+LLM4SGG) results in

greater performance improvement compared to applying it to SGNLS [57] (i.e., SGNLS+LLM4SGG). We provide a detailed explanation regarding the impact of the grounding method on LLM4SGG.

As mentioned in Section A.3, SGNLS includes the process of aligning the 601 entity classes from the Faster R-CNN [29] trained on Open Images [14] with the 150 entity classes in Visual Genome [13]. We find that 34 out of 150 entity classes in Visual Genome are not aligned in the end. In other words, the 601 entity classes in Open Images do not cover these 34 entity classes. As a result, unlocalized triplets containing these 34 entity classes are discarded and not used for training since the image regions do not contain the corresponding 34 classes, and they fail to be grounded. In fact, 100K among the 344K unlocalized triplets obtained through LLM4SGG are discarded, exacerbating the lowdensity scene graph issue. On the other hand, VS³ fully utilizes all 344K triplets. As mentioned in Section A.3, VS³ computes the similarity between text features [7] of entities (subject and object) in the unlocalized triplet and the visual feature [6] of each image region. Then, the image region with the highest score is grounded with that entity. This indicates that the subject and object are always successfully grounded with the image regions having the highest score. Therefore, all 344K triplets are being grounded and used for training, effectively alleviating the low-density scene graph issue.

Taking a further step, in Section 3.4, we use LLM4SGG to align the 601 entity classes in Open Images with 150 entity classes in Visual Genome. However, we observe that even if an LLM is used for alignment, 30 entity classes are still not aligned because 30 entity classes have completely different semantic meanings with the 601 entity classes in Open Images. For example, phone and racket do not overlap with the semantic meaning with 601 entity classes in Open Images. This suggests that the grounding method (i.e., SGNLS) with Faster R-CNN trained on Open Images somewhat limits the effectiveness of LLM4SGG.

C. Experiment Setup

C.1. Dataset

Visual Genome dataset [13] and GQA dataset [11] are widely used in the SGG task. Visual Genome dataset is a benchmark dataset used for evaulating the fully-supervised approach [12, 19, 48, 51]. For test data, each image has 13.8 objects and 6.9 predicates on average.

Recently, GQA dataset has also been used for evaluating the fully-supervised approach [8, 10, 17, 34]. For test data, each image contains 9.3 objects and 4.6 predicates on average.

The predicate distributions of Visual Genome and GQA are plotted in Figure 6.

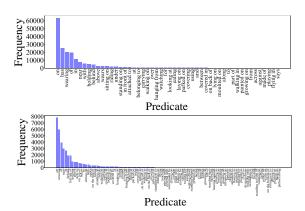


Figure 6. Predicate distribution for Visual Genome (Top) and GQA (Bottom) in test data.

C.2. Evaluation Protocol

In the SGDet task, a predicted triplet is considered as correct if regions corresponding to the subject and object overlap with the ground-truth boxes with an IoU>0.5, while also having the correct subject and object labels. In the procedure of incorporating the correct triplet into R@K and mR@K performance, we initially compute the triplet score by multiplying the subject score, predicate score, and object score for all subject-object pair in an image, followed by sorting them. If the correct triplet falls within the top-K of the sorted triplets, it contributes to R@K and mR@K performance.

C.3. Baselines

For comparison LLM4SGG with baselines, we incorporate the fully-supervised approach [50] and weakly-supervised approach [20, 47, 54, 57] [47].

- **Motif** [50] (Fully-supervised): Based on the analysis of repeated patterns (i.e., motif), this method employs Bi-LSTM to capture the motifs appearing across images.
- LSWS [47]: This method utilizes a Graph Neural Network (GNN) applied to triplets extracted from captions to capture the linguistic structure present among triplets, with the aim of improving grounding unlocalized triplets. Furthermore, this method extends its capability by iteratively estimating scores between image regions and text entities.
- SGNLS [57]: To ground the unlocalized triplets over image regions, it leverages information from a pre-trained object detector (i.e., Faster R-CNN [29]). Specifically, when the class of a text entity matches a class within a bounding box, the text entity is grounded on that bounding box. Once localized triplets are acquired, a Transformer-based Uniter model [4] is trained based on the contextualized representation of entities under the supervision of localized triplets.
- [20]: In the process of grounding unlocalized triplets, this method not only leverages a pre-trained object detec-

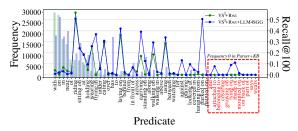


Figure 7. Performance comparison per class when adopting the reweighting method. The red-colored predicates denote the predicates with a frequency of 0 in the conventional approach while LLM4SGG generates all of them with a frequency greater than 0. (Bar: number of predicate instances, Line: Recall@100)

tor [29] for object-aware information but also leverages a pre-trained visual-language model [15] to incorporate interaction-aware information.

VS³ [54]: This method employs a pre-trained object detector (i.e., GLIP [18]) to accomplish more than grounding unlocalized triplets; it also aids in identifying novel entities within these triplets. In contrast to earlier WSSGG works that rely on a Faster R-CNN object detector for grounding, this method capitalizes on the grounding ability of the GLIP that disentangles the tasks of class recognition and localization, leading to a significant enhancement of grounding effectiveness.

C.4. Implementation Details

In the grounding process in SGNLS [57], we used Faster R-CNN [29] as the object detector, which is pre-trained on Open Images [14]. In the grounding process in VS³, we used GLIP [18] as the object detector with the Swin-L backbone [23]. Regarding an LLM, we use *gpt-3.5-turbo* in ChatGPT [27]. Note that to further alleviate the long-tailed predicate distribution after Step 3 in our framework, we select the most fine-grained predicate when there are multiple predicates between the same subject-object pair, where the fine-grainedness is determined based on the predicate distribution within the entire set of unlocalized triplets. For more insights regarding the impact of the predicate selection, please refer to Section D.3.

D. Experiment on VG

D.1. Performance Comparison per class with Reweight method

In Figure 7, we show the performance per class of LLM4SGG adopted to VS^3 (i.e., $VS^3+LLM4SGG$) and a baseline (i.e., VS^3). We observe that the performance of VS^3+Rwt on 22 fine-grained predicates, which start from the rightmost end of the x-axis *wears* to *between*, drops to nearly zero, although we attempt to enhance the performance of fine-grained predicates with the reweighting method. This is due to the fact that the conventional

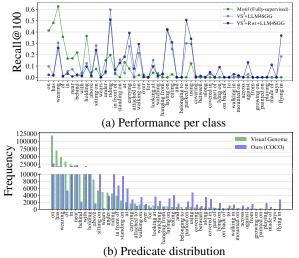


Figure 8. (a) Performance comparison per class with fully-supervised approach (i.e., Motif, [50]). (b) Predicate class distribution. The x-axis is sorted by the Visual Genome's predicate frequency in descending order.

approach generates unlocalized triplets with a limited number of predicates, and 12 of them even have a frequency of 0. This scarcity of predicates makes it challenging to improve the performance of fine-grained predicates even with reweighting. In contrast, LLM4SGG addresses the semantic over-simplification inherent in the extraction of triplets from captions, which increases the number of fine-grained predicate instances. As a result, when the reweighting method is employed, it effectively boosts the performance of fine-grained predicates. It is worth noting that for some predicates whose frequency is 0 in the conventional approach (i.e., attached to, lying on, made of, mounted on), LLM4SGG shows performance improvements, verifying the effectiveness of LLM4SGG.

D.2. Detailed Performance Comparison with fullysupervised approach

In Table 2 of the main paper, we observe that VS³+LLM4SGG (or VS³+Rwt+LLM4SGG) achieves higher mR@K performance compared with Motif [50], which is trained using the Visual Genome dataset in a fully-supervised manner, while it shows a lower R@K performance. To delve into this further, we present the performance of each predicate class in Figure 8(a) and the predicate class distribution in Figure 8(b). As shown in Figure 8(a), Motif exhibits a higher performance on coarsegrained predicates (e.g., on, has, of) than on fine-grained predicates (e.g., laying on, parked on). This is due to the fact that its prediction is biased towards coarse-grained predicates, suffering from the long-tailed predicate class distribution of the dataset shown in Figure 8(b). As indicated by the predicate class distribution of Visual Genome's

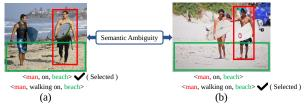


Figure 9. Example of illustrating semantic ambiguity between (a) and (b).

Row	Selection	R@50/100	mR@50/100	F@50 / 100
		VS ³ +LLM4S	GG	
(a)	Random	8.15 / 9.55	5.10 / 6.19	6.27 / 7.51
(b)	Coarse-grained	9.79 / 11.37	2.52 / 3.03	4.01 / 4.78
(c)	Fine-grained	8.91 / 10.43	7.11 / 8.18	7.91 / 9.17
		VS^3		
(d)	Random	6.60 / 8.01	2.88 / 3.25	4.01 / 4.62
(e)	Coarse-grained	6.99 / 8.20	2.66 / 2.99	3.85 / 4.38
(f)	Fine-grained	6.18 / 7.43	3.82 / 4.27	4.72 / 5.42

Table 9. Experiment for predicate selection

test set shown in Figure 6, focusing on coarse-grained predicates improves the performance in terms of R@K. Therefore, Motif shows high R@K performance while deteriorating the mR@K performance. On the other hand, as shown in Figure 8(b), the predicate class distribution of triplets generated by LLM4SGG is less severe compared with that of the Visual Genome dataset. As a result, VS³+LLM4SGG trained with the dataset generated by LLM4SGG shows performance improvement on fine-grained predicates but relatively inferior performance on coarse-grained predi-Therefore, VS³+LLM4SGG outperforms Motif in terms of mR@K while showing inferior performance on R@K. Furthermore, applying the reweighting strategy (VS³+Rwt+LLM4SGG) further enhances the performance of fine-grained predicates, leading to an improvement in mR@K. The performance improvement in terms of mR@K compared to the fully-supervised approach, which indicates the capability of constructing richer scene graphs, demonstrates the effectiveness of LLM4SGG.

D.3. Experiment for Predicate Selection

Regarding the implementation details, to further alleviate the long-tailed predicate distribution after Step 3 in our framework, we select the most fine-grained predicate when there are multiple predicates between the same subject-object pair, where the fine-grainedness is determined based on the predicate distribution within the entire set of unlocalized triplets. In Table 9, we further conduct experiments under three different scenarios to understand the effect of predicate selection: random predicate selection, coarse-grained predicate selection, and fine-grained predicate selection. We have the following observations: 1) LLM4SGG with the random selection (row (a)) and the selection of coarse-grained (row (b)) and fine-grained predicates (row

Method	zR@50	zR@100
Motif (Fully-supervised)	0.31	0.60
VS ³	1.16	1.46
VS ³ +LLM4SGG	2.20	3.02

Table 10. Performance comparison for exploration of training space.

(c)) consistently outperform the baseline with the selection of each case (row (d),(e),(f)), respectively, which verifies the effectiveness of LLM4SGG. 2) LLM4SGG with a selection of coarse-grained predicates (row (b)) severely deteriorates the mR@K performance while increasing the R@K performance compared to the random selection (row (a)). While R@K performance is improved by increasing the instances of coarse-grained predicates, the fine-grained predicates in an image are not effectively utilized when combined with coarse-grained predicates, resulting in a decrease in the mR@K performance. In contrast, selecting the finegrained predicates (row (c)) significantly increases the performance of mR@K. 3) LLM4SGG with a selection of the fine-grained predicates (row (c)) yields higher R@K and mR@K compared to random selection (row (a)). Regarding the improvement of R@K performance, we attribute it to the effect of alleviating the semantic ambiguity [51]. For example, Figure 9(a) and (b) illustrate the two cases where unlocalized triplets parsed from several captions exhibit predicates on and walking on between the same subject man and object beach. If we randomly select the predicates, the model may learn on in one image and walking on in another image even though they are associated with the same subject and object, making the SGG model confused due to the similar visual features with different predicates. For this reason, selecting walking on for both images helps mitigate semantic ambiguity, resulting in enhancing the performance.

D.4. Experiment for Exploration of Training Space

In Table 10, we show the results of zero-shot Recall@K (zR@K), as introduced by [35], to explore the training space of triplets extracted from captions. It is important to note that the zR@K metric used in the fully-supervised approach evaluates how well the model predicts (subject, predicate, object triplet sets that have never been observed in the training data of Visual Genome dataset [13]. Therefore, while triplets extracted from the captions in COCO dataset may accidentally overlap with these zeroshot triplets, we employ this metric to understand how much our proposed approach broadens the training space. When we compare VS³, which learns from triplets extracted from captions through the conventional approach, to Motif, a fully-supervised approach trained on Visual Genome dataset, we observe that VS³ achieves a higher zR@K, implying that captions contain a broader range of diverse com-

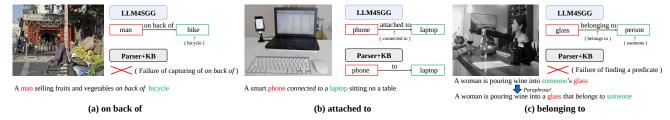


Figure 10. Case studies on extracting fine-grained predicates with a frequency of 0 in the conventional approach (i.e., Parser+KB). (a): LLM4SGG extracts the fine-grained predicate found in the caption. (b): LLM4SGG extracts the fine-grained predicate while aligning it with a predicate in the target data. (c): In LLM4SGG, paraphrasing the caption via LLM aids in identifying a fine-grained predicate, imparting a more specific meaning to it.

Method	R@50 / 100	mR@50/100	F@50/100
VS ³	6.60 / 8.01	2.88 / 3.25	4.01 / 4.62
VS^3 +LLM4SGG _{comb}	8.66 / 10.20	6.28 / 7.06	7.28 / 8.34
VS3+LLM4SGG	8.91 / 10.43	7.11 / 8.18	7.91 / 9.17

Table 11. Experiment for new prompt.

positional relationships compared to the Visual Genome dataset. On the other hand, VS³ with LLM4SGG (i.e., VS³+LLM4SGG) significantly improves the zR@K performance compared to VS³. This suggests that triplets generated through LLM4SGG are proficient at capturing the compositional relationships found in captions, thereby expanding the training space of triplets. This expansion is achieved by addressing the semantic over-simplification issue, leading to the creation of a more varied set of predicates, and the low-density scene graph, resulting in a wider range of compositional triplets. We argue that the use of the zR@K metric demonstrates the effectiveness of LLM4SGG in terms of expanding the training space.

D.5. Experiment for New Prompt Design

In Table 11, we conduct an experiment with a new prompt design. In fact, the prompt for extracting triplets from captions in Section 3.3 and the alignment of entity/predicate classes with target data in Section 3.4 can be combined into one. More precisely, we instruct the LLM to follow the four steps for triplet extraction from paraphrased caption: Step 1) Paraphrase the caption, Step 2) Extract meaningful triplets from the paraphrased caption obtained in Step 1, Step 3) Find semantically relevant lexeme in the predefined entity lexicon for the subject and object from the triplets obtained in Step 2, where the entity lexicon is enumerated in Table 7. Step 4) Find semantically relevant lexeme in the predefined predicate lexicon for the predicate from the triplets obtained in Step 3, where the predicate lexicon is enumerated in Table 8. Following the four steps, we include stepwise results in the in-context examples for in-context few-shot learning, and insert the caption from which we want to extract triplets in the actual question. As shown in Table 11, LLM4SGG with the combined prompt (i.e.,

VS³+LLM4SGG_{comb}) outperforms the baseline, implying that even though prompt design can be diverse, it consistently verifies the efficacy of the LLM-based triplet formation process. On the other hand, VS³+LLM4SGG_{comb} shows inferior performance compared to VS³+LLM4SGG. This is due to a practical reason incurred by the length limit in the prompt of GPT-3.5, which allows only up to 4096 tokens. Specifically, VS³+LLM4SGG_{comb} integrates the instructions of all four steps in the task description, including the definition of entity/predicate lexicons, and in-context examples following four steps within a single prompt, which leads to a longer length while the maximum length is constrained. For this reason, we could only accommodate four in-context examples. In contrast, VS³+LLM4SGG divides the four steps into two chains (Section 3.3 and Section 3.4), allowing more in-context examples in each chain. Specifically, VS³+LLM4SGG contains six in-context examples in Chain-1 (i.e., triplet extraction) and fourteen in-context examples in Chain-2 (i.e., alignment of entity/predicate classes). The increased number of in-context examples equips an LLM to adapt more effectively to the provided few-shot task [41], ultimately enhancing its adaptability for the task of triplet extraction task and alignment of entity/predicate classes. In summary, under the practical length limit of GPT-3.5, we observe that an approach that divides the original four steps into two chains is more effective in extracting triplets aligned with entity/predicate of interest than an approach that combines them into a single prompt.

D.6. Case Studies on Extracting Fine-grained Predicates

In Figure 10, we present case studies on predicates in which the conventional approach (i.e., Parser+KB) eventually ends up in a frequency of 0, while LLM4SGG does not. In Figure 10(a), despite the presence of the fine-grained predicate on back of in the caption, the conventional approach fails to extract it since the conventional approach relies on a heuristic rule-based parser [43] that lacks the capability of understanding the context of caption and extracting the predicate on back of at once. On the other hand, LLM4SGG



Figure 11. Qualitative results on Visual Genome dataset. (a) A predicate *parked on* rarely appears in the conventional approach. (b), (c) Predicates *mounted on* and *lying on* never appear in the conventional approach.

successfully extracts the predicate on back of through a comprehensive understanding of the caption's context. In Figure 10(b), we observe that the conventional approach, which suffers from semantic over-simplification, extracts the coarse-grained predicate to instead of connected to, whereas LLM4SGG extracts the fined-grained predicate connected to within the caption. Subsequently, by aligning connected to with semantically relevant lexeme, attached to, in the target data through LLM's semantic reasoning ability, it eventually generates a fine-grained predicate attached to. This demonstrates the effectiveness of LLM-based triplet extraction in addition to LLM-based alignment, leading to capturing the fine-grained predicates. Interestingly, in Figure 10(c), we observe that the paraphrasing step (Section 3.3) in LLM4SGG aids in extracting fine-grained predicates. Specifically, paraphrasing the caption conveys a more specific meaning, i.e., from someone's glass to glass that belongs to someone, thus enabling the extraction of the fine-grained predicate belonging to, which the conventional approach cannot achieve. Through these case studies, we demonstrate the effectiveness of extracting the fine-grained predicates in LLM4SGG.

D.7. Qualitative Results

To further verify the effectiveness of LLM4SGG on Visual Genome dataset [13], in Figure 11, we showcase qualitative results from the test data, comparing the baseline (i.e., VS³ [54]) with LLM4SGG applied to VS³ (i.e., VS³+LLM4SGG) . In Figure 11(a), we observe that LLM4SGG accurately predicts a fine-grained predicate parked on between subject bus and object street, which rarely appears in the training data using the conventional approach. In contrast, the baseline (i.e., VS³) following the conventional approach predicts a coarse-grained predicate on due to the semantic over-simplification, incurring the long-tailed predicate distribution. Furthermore, in Figure 11(b), we observe that LLM4SGG makes a correct prediction on the predicate whose frequency is 0 in the conventional approach (i.e., mounted on). On the other hand, the baseline predicts a coarse-grained predicate on and never predicts mounted on since it has not been observed during training. Interestingly, while in Figure 11(c) LLM4SGG made an incorrect prediction by predicting lying on instead

of on, we argue that lying on is a more realistic answer that provides a richer context. However, as lying on is never observed while training the baseline (i.e., VS³), it can never be predicted. Through the qualitative analysis, we again demonstrate the effectiveness of alleviating the long-tailed problem in WSSGG.

Training. To train a SGG model for evaluation on the GOA

E. Experiment on GQA

E.1. Training and Evaluation

dataset [11], LLM4SGG requires three modifications, encompassing the change of 1) predefined entity, 2) predicate lexicon, and 3) in-context examples in Section 3.4, while maintaining the triplet extraction process in Section 3.3. More precisely, in the predefined entity and predicate lexicons, we replace the entity and predicate classes originally associated with Visual Genome dataset [13] with entity and predicate classes in the GQA dataset, respectively. For incontext examples, we substitute the examples that are initially relevant to Visaul Genome dataset with examples related to GQA dataset. After obtaining unlocalized triplets composed of entity/predicate classes in the GQA dataset, the process of grounding them remains unchanged from the grounding method used in Visual Genome dataset. Please refer to the details of the grounding process in Section A.3. Evaluation. To evaluate a trained model on the GQA dataset, only a single modification is needed in the architecture of VS³ [54]. Specifically, we change the output entity class of bounding boxes from the entity classes of the Visual Genome dataset to those of the GQA dataset. For details of VS³ regarding the determination of entity classes for bounding boxes, the target data's entity classes are listed in text format, e.g., airplane. animal. arm. Then, a text encoder [7] encodes the enumerated text list to obtain the text features for each entity. The similarity between these text features of entity classes and visual features [6] of the bounding boxes is computed. In perspective of the bounding box, the text entity with the highest similarity is chosen as the class assigned to the bounding box. In the procedure of determining the entity classes for bounding boxes, we simply list the entity classes from the GQA dataset instead of Visual Genome's entity classes. This ensures that entity

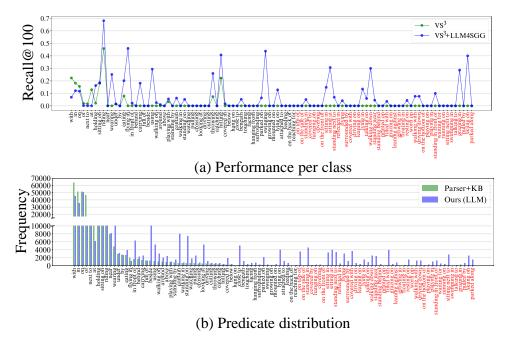


Figure 12. (a) Performance comparison per class, (b) Predicate distribution on GQA dataset. The red-colored predicates indicate that the frequency of predicate instances generated by the conventional approach is 0, while there are no predicates with a frequency of 0 in LLM4SGG.

classes assigned to the bounding boxes align with the entity classes in the GQA dataset. Subsequently, we proceed with a standard evaluation protocol used in Visual Genome dataset.

E.2. Performance Comparison per class

In Figure 12(a), we show a performance comparison per class on the GQA dataset [11]. For baseline (i.e., VS³ [54]), we observe that the performance for most predicates, except for coarse-grained predicates, is nearly zero. It is attributed to the semantic over-simplification inherent in the conventional approach, leading to a long-tailed predicate class distribution as shown in Figure 12(b). The long-tailed problem is severely exacerbated in the GQA dataset [11] due to its inclusion of more complicated predicates (e.g., standing next to), as well as a greater variety of fine-grained predicates, such as talking on and driving down, which are challenging to extract from captions using heuristic rulebased parser [43]. In fact, 44 out of 100 predicates have a frequency of 0, meaning that they are never predicted. On the other hand, as shown in Figure 12(b), LLM4SGG effectively addresses the long-tailed problem by alleviating the semantic over-simplification and low-density scene graph issues, increasing the instances that belong to the fine-grained predicates instances so that there are no predicates with a frequency of 0. As a result, LLM4SGG significantly enhances the performance of fine-grained predicates, thereby improving the performance of mR@K. This

demonstrates the effectiveness of LLM4SGG with the more challenging GQA dataset.

E.3. Qualitative Results

To further demonstrate the effectiveness of LLM4SGG on a more challenging dataset, GQA [11], we present qualitative results comparing the baseline (i.e., VS³) with LLM4SGG applied to VS³ (i.e., VS³+LLM4SGG) in Figure 13. For Figure 13(a), (b), and (c), we showcase examples from the test data, where predicates have a frequency of 0 in the training data when triplets are generated using the conventional approach, i.e., grazing in, skiing on, and standing in front of. In Figure 13(a) and (b), we observe that the baseline predicts the coarse-grained predicate in, which is the second most frequent predicate, as shown in Figure 12(b). The prediction of coarse-grained predicate is attributed to the semantic over-simplification issue of the conventional approach, leading to a long-tailed problem. On the other hand, LLM4SGG correctly predicts the fine-grained predicates grazing in and skiing on by effectively alleviating the semantic over-simplification issue. In Figure 13(c), we encounter a complicated predicate, standing in front of, between the subject woman and object door. Such predicates are intricate to extract from captions unless they are comprehensively understood and extracted at once. LLM4SGG, however, adeptly extracts the fine-grained predicate standing in front of by understanding the entire context of the caption via LLM. LLM4SGG makes it possible to learn the




Figure 13. Qualitative results on GQA dataset. (a), (b), (c): predicates *grazing in, skiing on*, and *standing in front of* never appear while training the baseline VS³.

predicate standing in front of, resulting in a correct prediction. These qualitative results on the more challenging GQA dataset further verify the effectiveness of LLM4SGG.

F. Replacing LLM with Smaller Language Models

Note that a potential limitation of LLM4SGG is that it relies on a proprietary black box LLM, i.e., GPT-3.5 (135B), to extract triplets from captions and align the triplets with entity/predicate classes of interest, which is costly to use. This raises a question: can we replace the black box LLM with an open-source LLM of a smaller size? To explore this question, we employ LLaMA2-7B [38] as a smaller language model and use it to perform Chain-1 (Section 3.3) and Chain-2 (Section 3.4) with the same prompts shown in Section A.1.

F.1. Quantitative Results

In Table 12, we conduct an experiment on Visual Genome dataset for inference to quantitatively measure how well LLM4SGG works with a smaller language model (i.e., LLaMA2-7B). We observe that LLM4SGG using LLaMA2 (i.e., LLM4SGG-LLaMA 2) outperforms the baseline (i.e., VS³), especially in terms of mR@K. This implies that LLM4SGG-LLaMA2 effectively alleviates the semantic over-simplification issue. Regarding the mitiga-

Method	# Triplet	R@50 / 100	mR@50/100	F@50/100
VS ³	154K	6.60 / 8.01	2.88 / 3.25	4.01 / 4.62
+LLM4SGG-LLaMA2 (7B)	228K	8.26 / 9.91	5.90 / 6.72	6.88 / 8.01
+LLM4SGG-GPT-3.5 (175B)	344K	8.91 / 10.43	7.11 / 8.18	7.91 / 9.17

Table 12. Performance comparison with the utilization of smaller language model.

tion of the low-density scene graph issue, we observe that LLM4SGG-LLaMA2 increases the number of triplets from 154K to 228K, leading to performance improvements in terms of both R@K and mR@K. In summary, LLM4SGG is still superior to the baseline when replacing the LLM with a smaller language model. On the other hand, we observe that LLM4SGG-LLaMA2 underperforms LLM4SGG-GPT-3.5. We attribute this to the fact that compared to LLM4SGG-GPT-3.5, LLM4SGG-LLaMA2 discards more triplets when aligning classes in triplets (i.e., Chain-2). In fact, LLM4SGG with LLaMA2 discards **81.9**% of the triplets obtained after Step 2 (1.25M⁴ \rightarrow 288K) during the process of aligning classes in triplets (Chain-2), whereas LLM4SGG-GPT-3.5 only discards 72.6% of the triplets obtained after Step 2 (1.25M→344K). This discrepancy is mainly due to the disparity in semantic reasoning ability between LLaMA2 and GPT-3.5, attributed to the significance difference in the model size (i.e., 7B vs. 175B).

Nevertheless, based on the result of LLM4SGG-LLaMA2, we argue that GPT-3.5 in LLM4SGG can be replaced with a smaller language model. Moreover, we expect that using a even larger language model, i.e., LLaMA2-70B [38], would further enhance the performance.

F.2. Qualitative Results

In Figure 14, we show qualitative results related to triplets extracted from captions, where we replace GPT-3.5 with a smaller language model (i.e., LLaMA2-7B). In Figure 14(a), we observe that the utilization of LLaMA2 alleviates the semantic over-simplification. Specifically, LLM4SGG-LLaMA2 extracts fine-grained predicates laying on and standing on within captions while the conventional approach fails to extract it or extract coarse-grained predicate on. In Figure 14(b), we observe that even if LLaMA2 is capable of extracting fine-grained predicates (i.e., walking down, sitting around), it fails to align them with predicate classes of interest, resulting in discarding triplets. On the other hand, GPT-3.5 successfully aligns them with relevant predicates of interest, such as walking on and sitting on. The failure of LLaMA's alignment stems from its limited semantic reasoning ability compared to GPT-3.5. As a result, LLM4SGG-LLaMA2 yields a smaller number of triplets compared with LLM4SGG-GPT-3.5 (228K vs. 344K) so that it shows inferior performance compared to LLM4SGG-GPT-3.5. Moreover, in Figure 14(c), we observe that LLaMA2 occasionally aligns

⁴After Chain-1, 1.25M triplets are extracted.




Figure 14. Qualitative Results for utilization of a smaller language model (i.e., LLaMA2-7B). Red arrow: Failure of alignment, Blue arrow: Success of alignment, Orange arrow: Incorrect alignment.

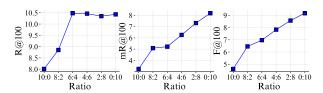


Figure 15. Quantitative study for quality of triplets generated by LLM4SGG. Ratio denotes the ratio of triplets' combination between the conventional approach (front number) and LLM4SGG (rear number).

classes with irrelevant classes of interest. More precisely, LLaMA2 aligns moving along and books with in front of and board, respectively. In contrast, GPT-3.5 aligns them with somewhat semantically relevant classes, such as along and book, respectively. For LLM4SGG-LLaMA2, this alignment with semantically irrelevant classes would also incur performance deterioration, as shown in Table 12. However, as discussed in Section F.1, we expect that these issues could be solved by replacing it with a larger model, i.e., LLaMA2-70B.

G. Evaluating the Quality of Triplets Generated by LLM4SGG

In Figure 15, we quantitatively evaluate the quality of triplets generated by LLM4SGG. To this end, we combine triplets made by the conventional approach (i.e., Parser+KB) and triplets generated by LLM4SGG with different ratios. Specifically, we gradually increase the ratio of triplets generated by LLM4SGG while decreasing the ratio of triplets made by the conventional approach. For example, in an 8:2 ratio, we randomly select 80% of the total triplets made by the conventional approach and 20% of the total triplets generated by LLM4SGG. As shown in Figure 15, as we increase the ratio of LLM4SGG's triplets, we observe a gradual improvement in mR@K and F@K performance.

Steps	Num. Output/Input tokens per image	Cost per image
(Step 2-1) Triplet Extraction of Original Caption	0.16K / 0.52K	\$0.00050
(Step 2-2) Triplet Extraction of Paraphrased Caption	0.48K / 0.89K	\$0.00117
(Step 3) Alignment of object classes	0.11K / 1.18K	\$0.00076
(Step 3) Alignment of predicate classes	0.11K / 0.82K	\$0.00058

Table 13. Num. tokens and cost per image containing 5 captions.

This implies that LLM4SGG's triplets contain a higher number of fine-grained predicates and exhibit superior quality. Furthermore, beyond a 0.4 ratio of LLM4SGG (i.e., 6:4 ratio), the R@K performance remains relatively consistent. It is worthwhile to note that considering that triplets made by the conventional approach predominantly consist of coarse-grained predicates, reducing their proportion would generally result in a drop in R@K performance due to the reduction in the number of coarse-grained predicates. Nevertheless, the fact that R@K performance remains consistent after 0.4 ratio indicates that LLM4SGG's triplets contain high-quality coarse-grained predicates to some extent, surpassing the quality of coarse-grained triplets made by the conventional approach. Through the above results, we demonstrate the effectiveness of LLM4SGG in generating high-quality triplets.

H. Cost for Utilization of a Large Language Model

The cost of using ChatGPT for augmenting the data is summarized in Table 13. Considering that the input tokens and output tokens cost \$0.0005 and \$0.0015 per 1K tokens, the cost per image for Step 2-1 is computed by $(520/1\text{K}) \times 0.0005 + (160/1\text{K}) \times 0.0015$, which is similarly computed in other steps.