# LLP-Bench: A Large Scale Tabular Benchmark for Learning from Label Proportions

Anand Brahmbhatt\*

Mohith Pokala\*

Google Research India

Google Research India

anandpareshb@google.com

mohithpokala@google.com

Rishi Saket

Aravindan Raghuveer

Google Research India

Google Research India

rishisaket@google.com

araghuveer@google.com

March 6, 2024

#### Abstract

In the task of Learning from Label Proportions (LLP), a model is trained on groups (a.k.a bags) of instances and their corresponding label proportions to predict labels for individual instances. LLP has been applied pre-dominantly on two types of datasets - image and tabular. In image LLP, bags of fixed size are created by randomly sampling instances from an underlying dataset. Bags created via this methodology are called *random bags*. Experimentation on Image LLP has been mostly on random bags on CIFAR-\* and MNIST datasets. Despite being a very crucial task in privacy sensitive applications, tabular LLP does not yet have a open, large scale LLP benchmark. One of the unique properties of tabular LLP is the ability to create *feature bags* where all the instances in a bag have the same value for a given feature. It has been shown in prior research that feature bags are very common in practical, real world applications [7, 33].

In this paper, we address the lack of a open, large scale tabular benchmark. First we propose LLP-Bench, a suite of 70 LLP datasets (62 feature bag and 8 random bag datasets) created from the Criteo CTR prediction and the Criteo Sponsored Search Conversion Logs datasets, the former a classification and the latter a regression dataset. These LLP datasets represent diverse ways in which bags can be constructed from underlying tabular data. To the best of our knowledge, LLP-Bench is the first large scale tabular LLP benchmark with an extensive diversity in constituent datasets. Second, we propose four metrics that characterize and quantify the hardness of a LLP dataset. Using these four metrics we present deep analysis of the 62 feature bag datasets in LLP-Bench. Finally we present the performance of 9 SOTA and popular tabular LLP techniques on all the 62 datasets.

## 1 Introduction

In traditional supervised learning, *training* data consists of feature-vectors (instances) along with their labels. A model trained using such data is then used during inference to predict the labels of *test* instances. In recent times, primarily due to privacy concerns and relative rarity of high quality large-scale supervised data, the

<sup>\* -</sup> equal contribution

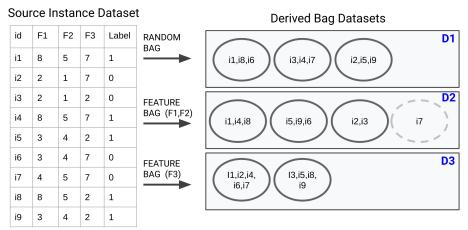


Figure 1: Dataset D1 is formed by randomly choosing without replacement from the instance dataset to form bags of size =3. Dataset D2 is feature bag formed by creating bags such that within a bag instances have the same value for features F1, F2. The fourth bag is removed because it has only one instance i7. Dataset D3 is similarly formed by using feature F3 as the grouping key. Notice the bags have become substantially larger than those in D1.

weakly supervised framework of *learning from label proportions* (LLP) has gained importance [34, 33, 30, 41] In LLP, the training data is aggregated into *bags*. Each bag contains a bunch of instances (and their feature vectors) and their corresponding aggregated label count. The goal is to learn a classification model for predicting the class-labels of individual instances [10, 25].

Study of LLP has recently gained importance due to developments in the privacy landscape. In particular, restrictions on tracking of user events have led to an LLP formulation of user-modeling in *online advertising* [26]. Since only the average label for a bag of users is revealed, the size of the bags is a measure of the privacy afforded. Other applications include medical records anonymization [41], IVF prediction [18], image classification [3, 27], mass spectrometry [5], datasets with legal constraints [30, 41] and inadequate or costly supervision [11, 5].

Such LLP techniques have primarily been evaluated and studied on image [21, 43, 38, 23, 14, 2] and tabular [33, 4, 29] datasets. On images, well known datasets like CIFAR-10, CIFAR-100, MNIST are used – typically by randomly partitioning the dataset into bags – to create medium-large scale LLP datasets. On the other hand, tabular data consists of independent rows of feature vectors with one more labels attached to each feature vector. Often, previous works used tabular LLP datasets derived from small UCI [12] datasets which fail to simulate the diversity and scale of applications involving such data. Notably, tabular datasets are extremely common in real world classification and regression tasks for online advertising [26], health care research [30, 41] and scientific simulation studies [5]. Such applications tend to use very large scale data either from online user interaction [24, 16] or user studies [15]. Impact of privacy leaks due to inadvertent exposure of sensitive data is much higher in large scale datasets. Therefore LLP on large scale tabular datasets is a very critical application that is receiving increasing attention from the research community. While image LLP has large scale benchmark datasets derived from CIFAR-\*, an equivalent benchmark does not exist for tabular data.

A unique property of tabular LLP as pointed out in recent literature [33, 7] is the notion of feature bags. In feature bags, bags are constructed such that all instances within the bag have the same value for given key(s) called the grouping key(s). Such bags occur in critical real-world applications such as user modelling in online advertising where the conversion labels are aggregated over pre-selected categorical features [7, 4, 26]. Figure 1 shows three datasets created from the same instance datasets. The first dataset is created like random sampling much like the ones created using CIFAR-\* [21, 43, 38]. The second and third datasets are features bags created by using F1, F2 and F3 as the grouping keys respectively. Note that feature bags can also be made to have fixed size.

Motivated by the above observations and the richness of the problem, we propose LLPBench a large scale, diverse benchmark for tabular LLP. We make three contributions in this paper as listed below.

- 1. We propose LLP-Bench, a suite of
  - 56 LLP datasets (52 feature bag and 4 random bag datasets) created from the popular Criteo CTR prediction dataset consisting of 45 million instances [9].
  - 14 LLP datasets (10 feature bag and 4 random bag datasets) created from the more recently available Criteo Sponsored Search Conversion Logs (Criteo SSCL) containing \*\*TBA\*\* million instances [37].

These LLP datasets represent diverse ways in which bags can be constructed from underlying tabular data. Those feature bag datasets entail removing bags of extreme sizes, and contain 13.5 million to 24.75 million bags (\*\*this should be instances, change numbers also\*\*). To the best of our knowledge, LLP-Bench is the first large scale tabular LLP benchmark with an extensive diversity in constituent datasets (Section 4).

- **2.** We propose four metrics that help characterize and quantify the hardness of an LLP dataset. Using these four' metrics we present deep analysis of the 56 datasets in LLP-Bench (Sections 3, 5).
- **3.** We present the performance of 9 SOTA and popular tabular LLP techniques on all the 56 datasets of LLP-Bench derived from the Criteo CTR prediction dataset. Some of these techniques are not applicable to regression datasets, so we evaluate 3 of them on the 14 datasets of LLP-Bench corresponding to Criteo Sponsored Search Conversion Logs. To the best of our knowledge, our study consisting of more than 3000 experiments is the most extensive evaluation of popular tabular LLP techniques in literature (Sections 6, 7).

Choice of base datasets. The Criteo CTR and SSCL datasets are relevant to our work - firstly they are impression-click and click-conversion datasets which correspond to natural applications where LLP aggregation can occur due to user privacy [26]. Another reason is that they are among the few publicly available large scale tabular dataset with several categorical features, which allow for a rich collection of feature bag datasets. Our techniques for feature-based grouping and LLP dataset analysis are more generally applicable. However, since we focus on a tabular LLP Benchmark, we restrict ourselves to these datasets in which either the feature-vectors represent impressions and are given binary  $\{0,1\}$ -labels indicating a click, or they represent clicks and the label indicates the number of conversions for that click.

The binary label setting is widely studied in supervised machine learning, and in the LLP setting as well with many real-world applications: see for e.g. references [18] and [11] in the paper for applications in IVF prediction and high-energy physics. There are, on the other hand, regression applications in remote sensing [39, 40] in which the real-valued labels are available only as aggregates. In particular, the important task of user-modeling on online advertising platforms has recently seen privacy related restrictions leading to an LLP formulation for it (see Section 1 of [4]), which is typically a classification or a regression problem.

#### 2 Related Work

Several techniques for LLP have been studied over the years. The work of [10, 17] applied trained probabilistic models using Monte-Carlo methods. Subsequent works [25, 30] extended supervised learning techniques such neural nets, SVM and k-nearest neighbors to LLP, others adapted clustering based approaches [8, 36], while [42] proposed a novel  $\propto$ -SVM method for LLP. The work of [29] estimated model parameters from label proportions for the exponential generative model with certain assumptions on label distributions of bags. Their method was further applied by [28] for more general models and relaxed distributional assumptions. More recent works have investigated deep neural network based LLP methods [3, 1, 20], techniques using bag combinations [34, 33], curated bags [6] and training on derived surrogate labels for instances [4]. Recently, [31, 32] initiated a theoretical study of LLP from the computational learning perspective.

All of the previous works in LLP experimentally evaluate their methods on LLP datasets consisting of bags randomly created from some real-world supervised learning dataset. In these *pseudo-synthetic* LLP datasets, instances are randomly sampled/partitioned into the different bags, where in [28] and [33] this process also clusters feature-vectors to generate more complicated bag distributions. Almost all of the above works use limited scale data, typically small to medium scale UCI datasets [42, 28, 34], image datasets [20], social media data [1]. In general, there have been very few large scale tabular datasets created and used for LLP. To

the best of our knowledge, [33] and [6] are the only works that explore a large dataset (Criteo) to test their methodology. Since the primary contribution of these works is algorithmic, they do not justify their choice of how bags were created nor do they explore the many choices and tradeoffs of creating bags from a large scale instance dataset. In our work we precisely address this gap - we not only create benchmark with 56 diverse datasets, but we study in detail the tradeoffs involved and analyse the performance of 9 important baselines. We study the performance of the following 9 baselies on the LLP-Bench benchmark.

**DLLP**: This a the standard LLP baseline method use in previous works [1], which optimizes a bag-level loss between the average label proportion and the predicted average label proportion. We evaluate DLLP-BCE and DLLP-MSE which use the bag-level BCE and MSE losses respectively using the minibatch training described above.

**GenBags**: This is the generalized bags method of [33], and since we only have one collection of bags in a given experiment we use random Gaussian combining weights to construct 120 different generalized bags per mini-batch of 8 bags.

**Easy-LLP**: In this technique proposed by [4], mean-bag labels along with the global average label are used to define a *surrogate* label for training instances over which the model is optimized using the BCE loss.

**OT** methods: There are the optimal transport based techniques proposed in [22, 13]. The first variant **OT-LLP** included is the non-regularized optimal transport for disjoint bags which can be implemented via a greedy approach. We also have Hard-EROT-LLP and Soft-EROT-LLP – the hard and soft entropic regularized OT methods of [22].

**SIM-LLP**: In this method proposed by [19], the bag-level DLLP loss is augmented with a pairwise similarity based loss penalizing different predictions of geometrically close feature-vectors. Since the similarity based loss has number of terms which is square in the number of feature-vectors in a minibatch, we sample a random set of 400 feature-vectors from each minbatch to apply this loss.

**Mean-Map**: This is the well-known technique of [29] for linearized exponential generative models, consisting of two steps: computing the quantity using the bag-label proportions followed by optimizing for the model parameters over all feature-vectors. While the first step is a straightforward calculation, the second step is implemented using a minibatch optimization.

While all of the above techniques are applicable to the binary-label setting and hence are evaluated on the LLP datasets derived from Criteo CTR, only a subset of them, specifically DLLP-MSE, **GenBags** and **SIM-LLP**, are applicable to real-valued labels and are included as baselines on the LLP datasets corresponding to Criteo SSCL.

### 3 LLP Dataset Characteristics

In this section, we first establish some notation, define LLP terminology and then propose four metrics to characterize and quantify the hardnesss of an LLP dataset.

In our exploration of LLP we shall only consider non-negative real-valued instance labels.

**Notation**:  $X := \{\mathbf{x}^{(i)} \in \mathbb{R}^n\}_{i=1}^m$  is a dataset of m feature vectors in n-dimensional space with labels given by  $Y := \{y^{(i)} \in \{0,1\}\}_{i=1}^m$ . We denote by  $\hat{Y} := \{\hat{y}^{(i)} \in \mathbb{R}_{\geq 0}\}_{i=1}^m$  the corresponding model predictions which are probabilities of the predicted label being 1. A bag  $B \subseteq [m]$  consists of feature vectors  $X_B := \bigcup_{i \in B} \mathbf{x}^{(i)}$  and with the corresponding label sum  $y_B := \sum_{i \in B} y^{(i)}$ . The label proportion of the bag is  $y_B / |B|$ .

**Definition 3.1 (LLP Dataset)** A learning from label proportions (LLP) dataset corresponding to a collection of bags  $\mathcal{B} := \{B_j\}_{j=1}^N$  is given by  $\{(X_B, y_B) \mid B \in \mathcal{B}\}$ . The label bias of training dataset is  $\mu(\mathcal{B}, Y) := (\sum_{B \in \mathcal{B}} y_B) / (\sum_{B \in \mathcal{B}} |B|)$ , while the average label proportion is  $\hat{\mu}(\mathcal{B}, Y) := \frac{1}{N} (\sum_{B \in \mathcal{B}} y_B / |B|)$ .

The LLP datasets considered in the paper have disjoint bags.

In the following we define statistics comparing the separation among feature-vectors within bags and their separation across bags. using a natural notion of bag separation.

**Definition 3.2 (Bag Separation)** For a distance d on  $\mathbb{R}^n$  and collection of bags  $\mathbb{B} = \{B_1, \ldots, B_M\}$  the corresponding separation function is defined as  $\mathsf{BagSep}(B, B', d) := \frac{1}{|B||B'|} \sum_{\mathbf{x} \in B} \sum_{\mathbf{x}' \in B'} d(\mathbf{x}, \mathbf{x}')$ . We define the  $M \times M$  matrix  $\mathsf{BagSepMatrix}(\mathbb{B}, d)$  whose (i, j)th element is given by  $\mathsf{BagSep}(B_i, B_i, d)$ .

We use BagSep to compute the average separation between pairs of bags and the average separation within each bag. If the feature-vectors in bags are clustered together and far away from those of other bags, we expect the former to be significantly greater than the later.

**Definition 3.3 (Inter-Bag Separation for a bag)** *Given*  $\mathbb{B}$ , and metric d on  $\mathbb{R}^n$ , the average inter-bag distance for a bag  $B \in \mathbb{B}$  is defined as  $\mathsf{InterBagSep}(B,d) := \frac{1}{|\mathbb{B}|-1} \sum_{B' \in \mathbb{B}, B' \neq B} \mathsf{BagSep}(B,B',d)$ .

For computing the average statistic for the entire dataset we define the following.

**Definition 3.4** The mean intra-bag separation of  $\mathbb B$  is defined as MeanIntraBagSep $(\mathbb B,d):=\frac{1}{|\mathbb B|}\sum_{B\in\mathbb B}\mathsf{BagSep}(B,B,d).$  The mean of average inter-bag separation is defined as MeanInterBagSep $(\mathbb B,d):=\frac{1}{|\mathbb B|}\sum_{B\in\mathbb B}\mathsf{InterBagSep}(B,d).$ 

### 3.1 Hardness metrics for LLP datasets

We are now ready to present four metrics that characterize the hardness of a LLP dataset: (i) standard deviation of label proportion (ii) inter vs intra bag separation ratio (iii) mean bag size, and (iv) cumulative bag size distribution.

**LabelPropStdev**: This is the standard deviation of the label proportions of the collection of bags i.e.,  $\sqrt{\operatorname{Var}_{B\leftarrow\mathcal{B}}[y_B/|B|]}$ . A higher LabelPropStdev typically provides more model training supervision. For e.g. consider (X,Y) with two different bag collections  $\mathcal{B}_1$  and  $\mathcal{B}_2$  with  $\alpha=\hat{\mu}(\mathcal{B}_1,Y)=\hat{\mu}(\mathcal{B}_1,Y)$  while  $0\approx\beta_1=\text{LabelPropStdev}(\mathcal{B}_1,Y)\ll\text{LabelPropStdev}(\mathcal{B}_2,Y)=:\beta_2$ . Consider a model that predicts  $\alpha$  for every feature-vector. Since  $\beta_1\approx 0$ , the predicted label proportions of this model are will be close to the true label proportions for most bags in  $\mathcal{B}_1$  unlike in  $\mathcal{B}_2$  (since  $\beta_2\gg\beta_2$ ). For many bag-level losses, this results in such a model being much closer to optimal for  $\mathcal{B}_1$  rather  $\mathcal{B}_2$ . On the other hand, the model is only learning the average label proportion and not discriminating among the instances, therefore not desirable and is ruled out when LabelPropStdev is higher.

**InterIntraRatio**: This denotes MeanInterBagSep( $\mathcal{B}$ , d)/MeanIntraBagSep( $\mathcal{B}$ , d) when  $d = \ell_2^2$ . A dataset with large InterIntraRatio has well separated bags and therefore the label proportion supervision provided per bag carries more information and hence easier to learn from compared to a dataset with a smaller InterIntraRatio.

**MeanBagSize**: Since we have only have a label proportion for each bag, informally speaking, the larger the bag size the lower the amount of label supervision for that bag. The third and a simple metric to characterize this is MeanBagSize i.e., the mean size of all the bags in the dataset. Therefore, a dataset with larger mean bag size is a much harder dataset to learn from compared to one with a much smaller mean bag size.

**CumuBagSizeDist**: The bag sizes for any dataset are characterized by their cumulative distribution function which plots the fraction of bags of size at most t for all  $t \ge 1$ . We compute the bag sizes at the 50, 70, 85 and 95 percentile of cumulative distribution plot, for each dataset. Short-tailed distributions have most bags of small size and a very few large sized bags whereas Long-tailed distributions contain many bags of large sizes. Bags of large sizes provide a very little label information for a lot of feature level information. Therefore a LLP dataset with a long-tailed distribution of bag sizes is a much harder dataset to learn from than a short-tailed one.

## 4 LLP Dataset: Bag creation

**Criteo CTR.** This has 13 numerical and 26 categorical features and a binary label. Each of the approximately 45 million rows (instances) represents an impression (online ad) and the label indicates a click. The semantics of all the features are undisclosed and the values of all the categorical features hashed into 32-bits for anonymization. Additionally, the dataset has missing values. We use a preprocessed version of the dataset as done for the AutoInt ([35]) model, described and implemented in their provided code<sup>1</sup> We choose AutoInt because that is among the best performing models on the Criteo benchmark<sup>2</sup>. For convenience we label the numerical and categorical features (in their order of occurrence) as N1,...,N13 and C1,...C26. The preprocessing applies  $\inf(\log^2(x))$  transformation when x > 2 on the numerical feature values x, and we further additively scale so that their values are non-negative integers. The categorical features are encoded as non-negative integers.

**Criteo SSCL.** This has 3 numerical features ( $\tilde{N}1, \tilde{N}2, \tilde{N}3$ ) and 17 categorical features ( $\tilde{C}1, \ldots, \tilde{C}17$ ) and 1.7 million instances in total. Unlike Criteo CTR, the columns in Criteo SSCL are labeled, and we provide the mapping in Appendix L. The missing values of the dataset are handled by (i) removing the datapoints in which the target is missing, (ii) group all the infrequent categorical values (occurring at most 5 times) along with the missing value (which is -1) into one category for each categorical feature, and (iii) replace all missing values by the mean of that feature for each numerical column. Since this is a regression dataset we do not transform the numerical features, while the categorical features are encoded as non-negative integers. The label is a non-negative real value.

For both Criteo CTR and SSCL, we create two types of LLP Data sets. We create 4 *Random Bag* datasets by randomly sampling without replacement (Similar to D1 in Figure 1) to create bags of fixed sizes of 64, 128, 256, 512. Let  $\mathcal U$  denote the categorical columns  $\{C1,\ldots,C26\}$  in the case of Criteo CTR and  $\{\tilde C1,\ldots,\tilde C17\}$  for Criteo SSCL. Next, we create *Feature Bag* datasets by grouping instances by subsets  $\mathcal C\subseteq\mathcal U$ , of the categorical columns, where  $\mathcal C\leq 2$ . The feature grouping subset used for a dataset is called its grouping key. For each setting of the values of  $\mathcal C$  we obtain a bag with instances with those values of  $\mathcal C$  (Similar to D2 and D3 in Figure 1). Each such key grouping yields an LLP dataset<sup>3</sup>. Thus, we obtain  $\binom{26}{2}+26=351$  LLP datasets from Criteo CTR and  $\binom{17}{2}+17=153$  LLP datasets corresponding to Criteo SSCL, each referred to also as a *dataset* on  $\mathcal C$  ( $|\mathcal C|\leq 2$ ). Note that for any dataset, the set of bags partition the dataset and therefore each instance occurs in exactly one bag.

Next we describe two filtering strategies to remove datasets that are ineffective in practice. The first strategy removes very small or very large bags within a dataset. The second strategy drops a dataset entirely if the first filtering method results in pruning a large portion of the underlying dataset.

### 4.1 Bag Filtering

The feature bag creation step leads to bags of varying sizes. Very small bags are not practical because they do not preserve enough privacy. For instance, datasets on {C10, C16} and {C4, C10} from Criteo CTR each contain more than  $8 \times 10^6$  bags. We introduce a hyper-parameter  $low_{thresh}$  which represents the size of the smallest bag that can be present in a LLP-Bench dataset.

Similarly, a very large bag is almost useless since the information lost via aggregation is significant and hence the dataset cannot be used to build a useful classifier. For instance, the initial dataset on C9 creates only 3 bags and the dataset on C20 creates only 4 bags. Similarly, for the Criteo SSCL Dataset, the initial dataset on  $\tilde{C}1$  created only 11 bags and the dataset on  $\tilde{C}2$  creates only 4 bags. We introduce a hyper-parameter  $high_{thresh}$  which represents the size of the largest bag that can be present in a LLP-Bench dataset.

For our experiments we set  $low_{thresh}$  to be 50 and  $high_{thresh}$  to be 2500.

 $<sup>^{1} \</sup>verb|https://github.com/DeepGraphLearning/RecommenderSystems/tree/master/featureRec.$ 

<sup>&</sup>lt;sup>2</sup>https://paperswithcode.com/sota/click-through-rate-prediction-on-criteo

<sup>&</sup>lt;sup>3</sup>Note that for model training purposes such bags may be created from only the *train set* portion of the entire dataset

## 4.2 Dataset Filtering

If the  $low_{thresh}$  and  $high_{thresh}$  based filtering remove a significant fraction of bags then most of the underlying instances will be lost. This will cause the LLP dataset's performance to be poor because we are not left with enough signal to train on. We hence drop datasets that have less than  $instance_{thresh}$ % of the original instance data size. We set  $instance_{thresh}$  to be 30% in our experiments. After applying this filter, we are left with 52 LLP datasets from Criteo CTR and 10 from Criteo SSCL. All the datasets in single columns are filtered out as the maximum percentage of instances any of these datasets retains is 21.68% (C4) for datasets formed using Criteo CTR dataset and 28.84% ( $\tilde{C}$ 5) for datasets formed using Criteo SSCL dataset. This analysis is presented in detail in Appendix E. For notational convenience in the rest of this paper, we shall call (A, B) where A,  $B \in \mathcal{U}$  the LLP dataset formed via grouping by the subset  $\mathcal{C} = \{A, B\}$ .

In Appendix F we demonstrate the creation and performance metrics of *fixed size feature bag* datasets as well – in which for each of the 52 groupings from Criteo CTR and bag size  $q \in \{64, 128, 256, 512\}$ , the train instances are ordered according to the grouping features and consecutive q-sized sequences are made into bags.

## 5 Diversity of the Benchmark

Figures 2 and 5 depict for each of the 52 feature bag LLP datsets from Crireo CTR and 10 from Criteo SSCL respectively chosen in Sec. 4.2, the values of three different bag-level metrics: (i) MeanBagSize - the average size of bags, (ii) LabelPropStdev - the standard deviation of the bag label proportions, and (ii) InterIntraRatio as given defined in Sec. 3.1. Apart from capturing the bag size and label proportion distribution, the third metric also quantifies the geometric distribution of the feature-vectors w.r.t the bags, in particular how clustered the feature-vectors in an average bag are.

Criteo CTR. We see in Figure 2a that MeanBagSize values range from nearly 500 to around 200. While most of them are in [150, 250], around one-fourths of the values are above 300, indicating significant diversity in the values of this metric. In Figure 2b we see a similar trend in LabelPropStdev – while most of the values are in the range [0.15, 0.18], around 25% of the them are below 0.14. This unsurprising since larger bags would typically lead to more concentrated label proportions, and thus MeanBagSize is loosely anti-correlated to LabelPropStdev and our collection of datasets have similar diversity of the latter's values. Figure 2c has the values for InterIntraRatio showing that they are well spread across the range [1.1, 1.6]. While most values are below 1.4, there are around 17% of them which are above 1.5, indicating that the distribution has a fat tail and metric values are diverse.

**Criteo SSCL.** Similar trends are also observed from Figure 5, albeit on a smaller number of points. In Figure 4a MeanBagSize ranges from 200 to around 325, with values evenly distributed in the approximate range 200-240 except two values exceeding 280 indicating the diversity of this metric. The values of LabelPropStdev in Figure 4b has a diverse distribution in the range around 12.5 to 14 barring one outlier value near 11.5 corresponding to a dataset which has the minimum MeanBagSize. Figure 4c also indicates a fairly uniform spread of InterIntraRatio values in its range around 1.18 to around 1.26.

In Appendix J we include the 3-D scatter plot of the three metrics MeanBagSize, LabelPropStdev and InterIntraRatio as well as three 2-D scatter plots for each of the three pairs to show that the metrics have significant variability and limited dependency with respect to each other.

In Appendix K we compute the Cramer's V between grouping-key pairs (A, B) and the label for each feature-bag LLP-Bench datasets from Criteo CTR. We observe that there is a significant diversity in the values which are all bounded away from 1, indicating that the datasets are diverse in terms of the bag vs label correlations.

## 6 Evaluation of baselines on LLPBench

Training and test data setup. For each feature-grouping based dataset (A, B) available after filtering in Section 4.2, we create the a 5 fold train/test split as follows. We first create the dataset (A, B) over the entire Criteo dataset and filter out the bags as mentioned in Section 4.1. Using the feature-vectors in the remaining bags and their original labels, we recreate the instance-level dataset. This is then used to create a 5-fold train/test split. For each train split we recreate the bag-level training data via grouping by (A, B). For the fixed-size random bag datasets, we first do a 5-fold train/test split of the entire data and partition the train splits into bags of the given fixed size.

*Training Methodology.* All of our baselines (listed below) are trained on the LLP datasets using minibatch training. We sample 8 bags in each minibatch and do a forward-pass of the model on all the feature-vectors in the minibatch of bags. This allows us to obtain the predicted label proportions for each of the bags as well as the instance-level predicted-labels. Using these along with the true label proportions we compute the appropriate loss functions of the different methods. The back-propagation step then updates the model parameters.

We evaluate the following baseline methods on Criteo CTR LLP-Bench datasets whose methology was explained in Section 2. DLLP [1], GenBags: [33], Easy-LLP[4], OT methods:[22, 13] (Hard-EROT-LLP and Soft-EROT-LLP, the hard and soft entropic regularized OT methods of [22]), SIM-LLP: [19] Mean-Map: [29]. On the LLP-Bench datasets from Criteo SSCL which is a regression dataset, we evaluate the applicable baselines: DLLP-MSE, DLLP-MAE, GenBags and SIM-LLP.

Using each of the above methods, a 2-layer perceptron is trained using a fixed learning rate of 1e-5. It has a multi-hot encoding layer which takes as input index encoded feature-vectors, followed by 128 and 64 node hidden layers respectively with relu activation. The final output node is sigmoid activated in case of Criteo CTR LLP datasets for which we report the *area under the ROC curve* (AUC) scores for each of the above LLP methods, while on Criteo SSCL LLP-Bench datasets MSE is the evaluation metric. We use an Adam optimizer with learning rate of 1e - 5. We also implement early-stopping with patience of 3 epochs which monitors accuracy on the test set. Additional details of the implementation of the above methods are included in Appendix B. The AUC and MSE scores for the LLP-Bench datasets and the baselines as applicable are included in Appendix D.

## 6.1 Performance of baselines on Feature Bags

#### 6.1.1 Criteo CTR

Fig. 3a presents the trend of AUC scores for the previously described LLP methods w.r.t the MeanBagSize metric where the x-axis has the datasets ordered by increasing MeanBagSize. Similarly in Figures 3b and 3c the datasets are ordered on the x-axis by increasing LabelPropStdev and InterIntraRatio respectively.

First we observe that the SIM-LLP, DLLP-BCE, DLLP-MSE, and GenBags methods are the best performing on all of the datasets with AUC scores in the 72%-78% range. Within them, SIM-LLP performs the best on 41, DLLP-MSE on 6 and DLLP-BCE on 5 datasets, indicating that the additional similarity based loss helps on feature bag datasets. The AUC scores of GenBags is consistently lower than SIM-LLP and the DLLP methods, possibly due to the fact that our scenario does not have multiple bag distributions and therefore no corresponding convex programming solution to obtain the combining weights. This leads to undesirable combinations of large bags with smaller ones with roughly equal weights (ideally smaller bags should receive larger weights), leading to loss in the bag-label supervision.

On the other hand, the AUC scores of Mean-Map are the lowest for nearly all the datasets, remaining below 67%. The Easy-LLP and the OT methods have scores typically in the range of 65%-70%. For reference, the same model trained on instance-level data yields around 80% AUC score (see Appendix C).

Since the datasets are created by feature-based aggregation they may not satisfy the distributional and generative model assumptions of [29], possibly explaining the lower scores of Mean-Map. Similarly, Easy-LLP

Table 1: AUC scores on Random Bags

Bag size								
Method	64	128	256	512				
DLLP-BCE	77.54	76.96	76.24	75.22				
DLLP-MSE	77.56	77.03	76.33	75.42				
${\sf GenBags}$	77.08	76.5	75.75	75.22				
Easy-LLP	75.69	74.18	72.32	70.13				
OT-LLP	74.25	71.53	68.1	65.26				
SIM-LLP	77.41	76.73	75.47	73.13				
Soft-EROT-LLP	74.43	71.82	68.34	65.16				
Hard-EROT-LLP	74.27	71.65	68.08	65.54				
Mean-Map	63.17	63.06	62.83	62.26				

Table 2: Range of AUC scores on feature-bag Criteo CTR datasets

Method	Min AUC	Max AUC
DLLP-BCE	72.92	77.04
DLLP-MSE	72.96	77.03
GenBags	71.45	76.8
Easy-LLP	64.59	71.62
OT-LLP	67.57	72.38
SIM-LLP	72.8	77.57
Soft-EROT-LLP	67.8	72.5
Hard-EROT-LLP	64.75	72.49
Mean-Map	60.38	67.43

is tailored towards random-bags, and therefore may have lower scores on these datasets. The lower performance of the OT methods indicates that the pseudo-labels computed in their optimization step could significantly differ from the true labels. On the other hand, optimizing the bag-level losses as in DLLP based methods leads to more accurate model training.

The trends w.r.t. the metrics are as expected. There is a moderately decreasing trend of AUC scores with increasing MeanBagSize which is unsurprising since larger bags provide lower label supervision. More interestingly, there is a clear increasing trend with increasing LabelPropStdev along with a moderate increasing trend with increasing InterIntraRatio. The latter two trends are also expected, given the explanations in Sec. 3.

#### 6.1.2 Criteo SSCL

Fig. 5a depicts the MSE scores for the methods evaluated on the LLP datasets from Criteo SSCL, where the x-axis has the datasets ordered by increasing MeanBagSize, while Figures 5b and 5c have the datasets ordered by increasing LabelPropStdev and InterIntraRatio respectively.

Table 3: Dataset Statistics for Bag Datasets formed using Criteo SSCL

Col1	Col2	Mean Bag Size	Std. Label Prop	InterIntraSep
Ĉ2	Ĉ5	203.91	12.47	1.18
Ĉ3	Õ5	221.79	12.4	1.24
Ĉ3	Ĉ8	203.48	11.33	1.22
Ĉ3	Õ16	294.38	12.91	1.23
Õ5	Õ6	230.63	13.41	1.2
Õ5	Õ7	237.24	13.21	1.2
Õ5	Õ8	214.65	12.45	1.2
Õ5	Õ9	206.6	12.9	1.19
Õ5	Õ16	248.85	13.56	1.23
<u>Č</u> 8	Õ16	326.17	13.97	1.26

Table 4: MSE on Random Bags Datasets formed using Criteo SSCL

	Bag			
Method	64	128	256	512
DLLP-MSE	159.15±0.87	167.72±1.06	195.13±2.93	228.85±4.42
DLLP-MAE	$161.02\pm_{0.9}$	$171.66\pm_{\scriptscriptstyle{1.38}}$	$198.47\pm_{3.91}$	$232.45\pm_{3.63}$
GenBags	$161.52 \pm_{\scriptscriptstyle 0.0}$	$166.69 \pm {\scriptstyle 1.07}$	$172.77 \pm _{\scriptscriptstyle 0.43}$	$184.81 \pm {\scriptstyle 1.67}$
SIM-LLP	$159.49\pm_{\scriptscriptstyle{1.04}}$	$168.95\pm_{1.26}$	$194.1\pm_{5.22}$	227.33±2.18

Table 5: Range of MSE on feature-bag datasets formed using Criteo SSCL

Method	Max MSE	Min MSE
DLLP-MSE	193.96	168.31
DLLP-MAE	198.6	169.3
GenBags	202.39	169.49
SIM-LLP	194.82	167.6

We observe that SIM-LLP an DLLP-MSE are the best performing methods overall, followed by DLLP-MAE and GenBags. Since the comparison is w.r.t. test MSE score, it is possible that SIM-LLP an DLLP-MSE which are MSE loss based methods optimize better for the evaluation metric. Further, as explained previously in this subsection, our scenario has just disjoint bags and no convex program is solved for GenBags possibly leading to its worse performance.

Since the number of feature bag LLP datasets from Criteo SSCL is only 10, the trends w.r.t to the bag-level metrics are not as evident as in the Criteo CTR case which has 52 such datasets. Nevertheless, we do observe a decrease in the MSE loss (i.e., increase in model performance) with increasing MeanBagSize.

### 6.2 Performance of Baselines on Random Bags

#### 6.2.1 Criteo CTR

Table 1 reports the AUC scores obtained by running baselines on random bags of sizes 64, 128, 256, 512. We observe that the performance of Easy-LLP is better random bags as compared to its performance on feature bags. As mentioned above, the performance guarantees for Easy-LLP assume random bags therefore this improvement is expected. We also notice the SIM-LLP no longer outperforms DLLP-BCE and DLLP-MSE on random bags as it did on feature bags. The instances in feature bags are closer than those in random bags. As pairs of instances sampled in the same mini-batch are likely belong the same bag, the weight factor in the similarity loss ( $\exp(\|\mathbf{x}_i - \mathbf{x}_j\|_2^2)$ ) is likely to be higher in case of feature bags leading to greater supervision as compared to random bags. Further, as the random bag size increases, in SIM-LLP due to lower label supervision the magnitude of the bag-loss could decrease, making the similarity loss more dominant which spuriously penalizes pairs of instances with different labels, leading to an overall moderation in performance.

While the performance of Easy-LLP reduces noticeably with increase in bags size, the corresponding degradation of the OT methods is particularly significant. Notably, these techniques derive instance level surrogate or pseudo-labels as training labels for the model. These trends suggest that such pseudo-labeling techniques are more severely affected by increasing bag size.

#### 6.2.2 Criteo SSCL

Table 4 provides the MSE scores for the DLLP-MSE, DLLP-MAE, GenBags and SIM-LLP methods on size 64, 128, 256, 512 random bags datasets from Criteo SSCL. Firstly, we observe that the scores for each of the methods expectedly degrade with increasing bag size. The main takeaway however is that, while the scores for each of the methods are fairly similar for bag sizes 64 and 128, the GenBags method outperforms the other methods by a wide margin on bag sizes 128 and 512. This is unlike feature bags (see previous subsection) on which GenBags has performance similar or slightly worse than other methods. One reason could be that while the lack of convex programming based weights for GenBags hurts on feature bags, since each random bag has the same distribution a random weight combination works much better in this case. We also do not observe such benefit with random bags on Criteo CTR, likely because the regression task on Criteo SSCL is more amenable to the GenBags methodology of linearly combining bags.

## 7 Detailed Analysis

In this section, we present more detailed analysis of various baselines and interesting feature bag datasets in the benchmark. In order to perform a subjective analysis of the datasets, we classify them – separately for Criteo CTR and SSCL derived datasets – based on their metric values according to the following criteria: **Tail size**: We perform k-Means clustering where each dataset is represented by a four tuple of bag size at x percentile where  $x \in \{50,70,85,95\}$  (See Sec 3.1). For Criteo CTR we take k = 4 and name these clusters as *very short-tailed*, *short-tailed*, *long-tailed* and *very long-tailed* in increasing order of mean bag size at 70

percentile of each cluster. On Criteo SSCL we take k=3 and similarly name the clusters as *short-tailed*, *medium-tailed* and *long-tailed*.

**Label Variation**: For Criteo CTR, we perform 4-Means clustering with each dataset represented by LabelPropStdev. We classify the datasets as *low*, *medium*, *high* and *very high* LabelPropStdev dataset in increasing order of the mean LabelPropStdev of the cluster. On Criteo SSCL 3-Means clustering is done and the corresponding labels are *low*, *medium* and *high*.

**Bag Separation**: We perform 4-Means clustering on Criteo CTR derived datasets using InterIntraRatio classifying them as *less-separated*, *medium-separated*, *well-separated* and *far-separated* in increasing order of mean InterIntraRatio of each cluster. As above, for Criteo SSCL datasets 3-Means clustering is done and clusters are annotated *less-separated*, *medium-separated* and *well-separated*.

The detailed classifications based on mean bag size, LabelPropStdev and InterIntraRatio of all LLP-Bench datasets are respectively reported Appendices E.1, E.2 and E.3.

## 7.1 Best and worst performance of every baseline

Tables 2 and 5 list the range of scores of the methods evaluated on the Criteo CTR (AUC) and Criteo SSCL (MSE) feature bag datasets respectively. From these a range of AUC scores of at least 4 percentage points for all the baselines on Criteo CTR, and an MSE range of 12-15% of the maximum MSE for each baseline on Criteo SSCL datasets is observed. This shows that LLP-Bench has enough diversity in the underlying datasets and that it can be used to find opportunities to improve SOTA algorithms to further LLP research on Criteo CTR/SSCL and other tabular datasets.

**Criteo CTR.** We observe that all baselines perform the best on the dataset (C3, C11) and perform the worst on the dataset (C6, C10). (C3, C11) is a *very short-tailed* dataset with *high* standard deviation in the label proportion and it *well-separated*. This makes this dataset relatively easy to learn on. On the other hand, (C6, C10) is a *long-tailed* dataset with *very low* standard deviation in the label proportion and it *Less-Separated*. This dataset represents the worst-case scenario of the three feature combination making it very hard to learn on.

**Criteo SSCL.** Here as well there is one dataset  $(\tilde{C}3,\tilde{C}8)$  having the best performance and one dataset  $(\tilde{C}5,\tilde{C}6)$  giving the worst performance, for all the three baselines. The former –  $(\tilde{C}3,\tilde{C}8)$  – has the lowest MeanBagSize and also has *short-tailed* bag sizes making it relatively easier to learn on, while  $(\tilde{C}5,\tilde{C}6)$  is *less-separated* with *high* LabelPropStdev which could make it a relatively intractable LLP dataset.

### 7.2 Dataset Analysis

In this section, we select a few datasets that do not perform as expected in the trend-lines of Figure 3. We analyse them further to explain the performance metrics that we observe.

On the LLP datasets from Criteo CTR we have the following:

- **1.** Datasets (C4, C15) and (C4, C10) are *medium-separated* but they perform better than other such datasets (Fig 3c). This is because they are *short-tailed* and *very short-tailed* respectively.
- **2.** Datasets (C7,C8) and (C1,C7) are *well-separated* but they perform worse than other such datasets (Fig 3c) because they have *very low* LabelPropStddev and are *long-tailed*. Similarly, datasets (C6,C7), (C7,C14) and (C7,C20) are all *well-separated* and yet they perform poorly that other such datasets. They are all *very long-tailed* and have *very low* LabelPropStdDev (except (C7,C14) which has a *low* LabelPropStdDev).
- **3.** It can also be observed from Fig 3b that the datasets (C7, C20), (C1, C7) and (C7, C8) actually perform better as compared to other *very low* LabelPropStdDev datasets because they are *long-tailed* and *well-separated* (except (C7, C20) which is *very long-tailed*)
- **4.** Dataset (C4, C15) performs poorly as compared to other *medium* LabelPropStddev datasets even when it is *short-tailed* as it is *less-separated* (Fig 3b)
- **5.** Dataset (C7,C26) is really interesting since it performs poorly as compared to other *medium* LabelPropStddev, *far-separated* and *short-tailed* datasets.

**6.** Datasets (C2, C11) and (C2, C13) perform slightly better than other datasets with comparable MeanBagSize (Fig 3a). They are both *long-tailed*, with *low* LabelPropStddev and *medium-separated* and hence their higher performance cannot be explained based on our metrics.

On Criteo SSCL dataset we observe that GenBags performs significantly worse than the other baselines on  $(\tilde{C}8,\tilde{C}16)$ . This has the highest InterIntraRatio and is the only *well-separated* LLP dataset from Criteo SSCL. Since GenBags takes linear combinations of bags it could diminish this well-separatedness of he bags, while the other baselines preserve it, leading to a comparative degradation of GenBags.

**Experimental Code.** The code for the experiments included in this paper is available at https://github.com/google-research/google-research/tree/master/LLP\_Bench

### 8 Conclusion

We present the design of LLP-Bench: a diverse collection of tabular LLP datasets from the Criteo CTR and SSCL datasets as a benchmark for evaluating LLP techniques on binary classification and regression tasks. In this process, our work analyzes bag collections given by grouping on at most two categorical features, based on their distribution of bags as well as label proportions. We show that LLP-Bench has significant diversity in the nature of the datasets that are present in it. To the best of our knowledge, LLP-Bench is the first large scale tabular benchmark with extensive diversity in the underlying datasets. We presented a detailed analysis of 9 SOTA baselines on LLP-Bench and explained their performance by correlating it with the underlying dataset characteristics. Again, to the best of our knowledge no other study has compared SOTA techniques to this level of detail that we have. We believe our work addresses to a great extent the current lack of a large scale tabular LLP benchmark. LLP-Bench along with the four dataset hardness metrics can be used to systematically study and design new LLP techniques.

**Limitations and Future Work.** While the performance and outlier analysis (Sections 6.1 and 7) use up to four metrics, a deeper explanation of outliers could be possible using additional metrics. Future work could also incorporate more LLP algorithms as well as additional model architectures.

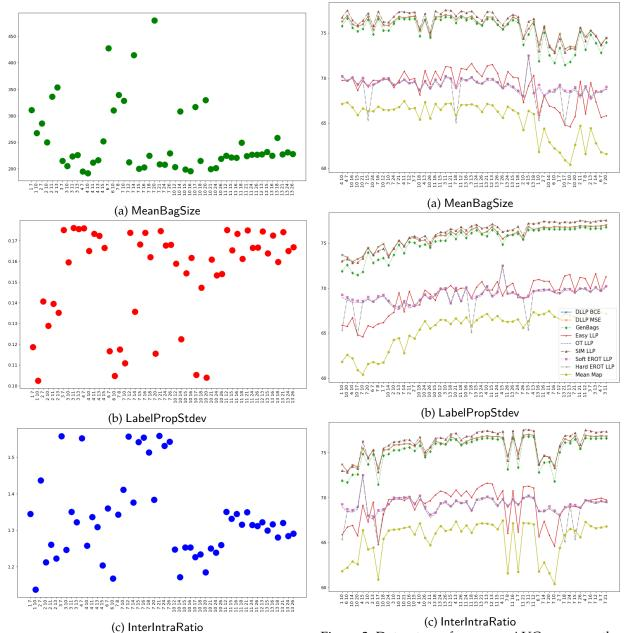


Figure 2: Datasets vs. bag-level metrics: *y*-axis has the metric, *x*-axis has the datsets.

Figure 3: Datasets performance: AUC scores on the y-axis, *x*-axis has the datasets ordered according to increasing metric.

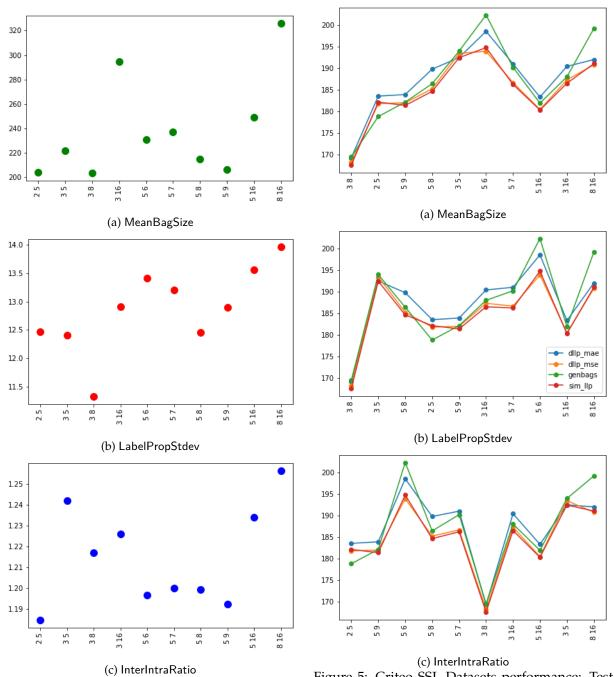


Figure 4: Criteo SSL Datasets vs. bag-level metrics: *y*-axis has the metric, *x*-axis has the datsets.

Figure 5: Criteo SSL Datasets performance: Test MSE on the *y*-axis, *x*-axis has the datasets ordered according to increasing metric.

## References

- [1] Ehsan Mohammady Ardehaly and Aron Culotta. Co-training for demographic classification using deep learning from label proportions. In *ICDM*, pages 1017–1024, 2017.
- [2] Gerda Bortsova, Florian Dubost, Silas Ørting, Ioannis Katramados, Laurens Hogeweg, Laura Thomsen, Mathilde Wille, and Marleen de Bruijne. Deep learning from label proportions for emphysema quantification. In *Medical Image Computing and Computer Assisted Intervention–MICCAI 2018: 21st International Conference, Granada, Spain, September 16-20, 2018, Proceedings, Part II 11*, pages 768–776. Springer, 2018.
- [3] Gerda Bortsova, Florian Dubost, Silas N. Ørting, Ioannis Katramados, Laurens Hogeweg, Laura H. Thomsen, Mathilde M. W. Wille, and Marleen de Bruijne. Deep learning from label proportions for emphysema quantification. In *MICCAI*, volume 11071 of *Lecture Notes in Computer Science*, pages 768–776. Springer, 2018. URL https://arxiv.org/abs/1807.08601.
- [4] Róbert Istvan Busa-Fekete, Heejin Choi, Travis Dick, Claudio Gentile, and Andrés Muñoz Medina. Easy learning from label proportions. *CoRR*, abs/2302.03115, 2023. doi: 10.48550/arXiv.2302.03115. URL https://doi.org/10.48550/arXiv.2302.03115.
- [5] Lei Chen, Zheng Huang, and Raghu Ramakrishnan. Cost-based labeling of groups of mass spectra. In *Proceedings of the 2004 ACM SIGMOD international conference on Management of data*, pages 167–178, 2004.
- [6] Lin Chen, Gang Fu, Amin Karbasi, and Vahab Mirrokni. Learning from aggregated data: Curated bags versus random bags. CoRR, abs/2305.09557, 2023. doi: 10.48550/arXiv.2305.09557. URL https://doi.org/10.48550/arXiv.2305.09557.
- [7] Lin Chen, Thomas Fu, Amin Karbasi, and Vahab Mirrokni. Learning from aggregated data: Curated bags versus random bags. *arXiv preprint arXiv:2305.09557*, 2023.
- [8] Shuo Chen, Bin Liu, Mingjie Qian, and Changshui Zhang. Kernel k-means based framework for aggregate outputs classification. In Yücel Saygin, Jeffrey Xu Yu, Hillol Kargupta, Wei Wang, Sanjay Ranka, Philip S. Yu, and Xindong Wu, editors, *ICDM*, pages 356–361, 2009.
- [9] Criteo. Kaggle display advertising challenge dataset, 2014. URL http://labs.criteo.com/2014/02/kaggle-display-advertising-challenge-dataset/.
- [10] Nando de Freitas and Hendrik Kück. Learning about individuals from group statistics. In *UAI*, pages 332–339, 2005.
- [11] L. M. Dery, B. Nachman, F. Rubbo, and A. Schwartzman. Weakly supervised classification in high energy physics. *Journal of High Energy Physics*, 2017(5):1–11, 2017.
- [12] Dheeru Dua and Casey Graff. UCI machine learning repository, 2017. URL http://archive.ics.uci.edu/ml.
- [13] Gabriel Dulac-Arnold, Neil Zeghidour, Marco Cuturi, Lucas Beyer, and Jean-Philippe Vert. Deep multi-class learning from label proportions. *CoRR*, abs/1905.12909, 2019. URL http://arxiv.org/abs/1905.12909.
- [14] Gabriel Dulac-Arnold, Neil Zeghidour, Marco Cuturi, Lucas Beyer, and Jean-Philippe Vert. Deep multi-class learning from label proportions. *arXiv preprint arXiv:1905.12909*, 2019.
- [15] Dinei Florencio and Cormac Herley. A large-scale study of web password habits. In *Proceedings of the 16th international conference on World Wide Web*, pages 657–666, 2007.
- [16] Xinran He, Junfeng Pan, Ou Jin, Tianbing Xu, Bo Liu, Tao Xu, Yanxin Shi, Antoine Atallah, Ralf Herbrich, Stuart Bowers, et al. Practical lessons from predicting clicks on ads at facebook. In *Proceedings of the eighth international workshop on data mining for online advertising*, pages 1–9, 2014.

- [17] Jerónimo Hernández-González, Iñaki Inza, and José Antonio Lozano. Learning bayesian network classifiers from label proportions. *Pattern Recognit.*, 46(12):3425–3440, 2013.
- [18] Jerónimo Hernández-González, Iñaki Inza, Lorena Crisol-Ortíz, María A. Guembe, María J Iñarra, and Jose A Lozano. Fitting the data from embryo implantation prediction: Learning from label proportions. *Statistical methods in medical research*, 27(4):1056–1066, 2018.
- [19] Dimitrios Kotzias, Misha Denil, Nando de Freitas, and Padhraic Smyth. From group to individual labels using deep features. In *SIGKDD*, pages 597–606, 2015.
- [20] Jiabin Liu, Bo Wang, Zhiquan Qi, Yingjie Tian, and Yong Shi. Learning from label proportions with generative adversarial networks. In *NeurIPS*, pages 7167–7177, 2019.
- [21] Jiabin Liu, Bo Wang, Zhiquan Qi, Yingjie Tian, and Yong Shi. Learning from label proportions with generative adversarial networks. *Advances in neural information processing systems*, 32, 2019.
- [22] Jiabin Liu, Bo Wang, Xin Shen, Zhiquan Qi, and Yingjie Tian. Two-stage training for learning from label proportions. In Zhi-Hua Zhou, editor, *Proc. IJCAI*, pages 2737–2743, 2021.
- [23] Jiabin Liu, Zhiquan Qi, Bo Wang, YingJie Tian, and Yong Shi. Self-llp: Self-supervised learning from label proportions with self-ensemble. *Pattern Recognition*, 129:108767, 2022.
- [24] H Brendan McMahan, Gary Holt, David Sculley, Michael Young, Dietmar Ebner, Julian Grady, Lan Nie, Todd Phillips, Eugene Davydov, Daniel Golovin, et al. Ad click prediction: a view from the trenches. In *Proceedings of the 19th ACM SIGKDD international conference on Knowledge discovery and data mining*, pages 1222–1230, 2013.
- [25] David R. Musicant, Janara M. Christensen, and Jamie F. Olson. Supervised learning by training on aggregate outputs. In *ICDM*, pages 252–261. IEEE Computer Society, 2007.
- [26] Conor O'Brien, Arvind Thiagarajan, Sourav Das, Rafael Barreto, Chetan Verma, Tim Hsu, James Neufeld, and Jonathan J. Hunt. Challenges and approaches to privacy preserving post-click conversion prediction. *CoRR*, abs/2201.12666, 2022. URL https://arxiv.org/abs/2201.12666.
- [27] Silas Nyboe Ørting, Jens Petersen, Mathilde Wille, Laura Thomsen, and Marleen de Bruijne. Quantifying emphysema extent from weakly labeled ct scans of the lungs using label proportions learning. In *The Sixth International Workshop on Pulmonary Image Analysis*, pages 31–42, 2016.
- [28] Giorgio Patrini, Richard Nock, Tibério S. Caetano, and Paul Rivera. (almost) no label no cry. In Zoubin Ghahramani, Max Welling, Corinna Cortes, Neil D. Lawrence, and Kilian Q. Weinberger, editors, *Advances in Neural Information Processing Systems*, pages 190–198, 2014.
- [29] Novi Quadrianto, Alexander J. Smola, Tibério S. Caetano, and Quoc V. Le. Estimating labels from label proportions. *J. Mach. Learn. Res.*, 10:2349–2374, 2009.
- [30] Stefan Rüping. SVM classifier estimation from group probabilities. In Johannes Fürnkranz and Thorsten Joachims, editors, *ICML*, pages 911–918, 2010.
- [31] Rishi Saket. Learnability of linear thresholds from label proportions. In NeurIPS, pages 6555–6566, 2021.
- [32] Rishi Saket. Algorithms and hardness for learning linear thresholds from label proportions. In NeurIPS, 2022.
- [33] Rishi Saket, Aravindan Raghuveer, and Balaraman Ravindran. On combining bags to better learn from label proportions. In *AISTATS*, volume 151 of *Proceedings of Machine Learning Research*, pages 5913–5927. PMLR, 2022. URL https://proceedings.mlr.press/v151/saket22a.html.
- [34] Clayton Scott and Jianxin Zhang. Learning from label proportions: A mutual contamination framework. In *NeurIPS*, 2020.

- [35] Weiping Song, Chence Shi, Zhiping Xiao, Zhijian Duan, Yewen Xu, Ming Zhang, and Jian Tang. Autoint: Automatic feature interaction learning via self-attentive neural networks. In CIKM, 2019.
- [36] Marco Stolpe and Katharina Morik. Learning from label proportions by optimizing cluster model selection. In Dimitrios Gunopulos, Thomas Hofmann, Donato Malerba, and Michalis Vazirgiannis, editors, *ECML PKDD Proceedings*, *Part III*, volume 6913, pages 349–364. Springer, 2011.
- [37] Marcelo Tallis and Pranjul Yadav. Reacting to variations in product demand: An application for conversion rate (CR) prediction in sponsored search. In 2018 IEEE International Conference on Big Data (Big Data), pages 1856–1864. IEEE, 2018.
- [38] Kuen-Han Tsai and Hsuan-Tien Lin. Learning from label proportions with consistency regularization. In *Asian Conference on Machine Learning*, pages 513–528. PMLR, 2020.
- [39] K. L. Wagstaff and T. Lane. Salience assignment for multiple-instance regression. In *Workshop on Constrained Optimization and Structured Output (ICML)*, 2007.
- [40] Z. Wang, V. Radosavljevic, B. Han, Z. Obradovic, and S. Vucetic. *Aerosol Optical Depth Prediction from Satellite Observations by Multiple Instance Regression*, pages 165–176. 2008.
- [41] J. Wojtusiak, K. Irvin, A. Birerdinc, and A. V. Baranova. Using published medical results and non-homogenous data in rule learning. In *Proc. International Conference on Machine Learning and Applications and Workshops*, volume 2, pages 84–89. IEEE, 2011.
- [42] Felix X. Yu, Dong Liu, Sanjiv Kumar, Tony Jebara, and Shih-Fu Chang. ∝SVM for learning with label proportions. In *ICML*, volume 28 of *JMLR Workshop and Conference Proceedings*, pages 504–512, 2013.
- [43] Jianxin Zhang, Yutong Wang, and Clay Scott. Learning from label proportions by learning with label noise. *Advances in Neural Information Processing Systems*, 35:26933–26942, 2022.

## A Proofs of Lemmas and Algorithms

While BagSep is not a metric since BagSep(B, B) is not necessarily zero, the following lemma (proved in Appendix A.1) shows that it does satisfy the other metric properties.

**Lemma A.1** BagSep satisfies non-negativity, symmetry and triangle inequality.

We have the following lemma proved in Appendix A.2.

**Lemma A.2** For any bag B, (i) InterBagSep(B,d)/BagSep(B,B,d)  $\geq 1/2$  when d is a metric, (ii) InterBagSep(B,d)/BagSep(B,B,d)  $\geq 1/4$  when d is the  $\ell_2^2$  distance.

The following is a straightforward corollary of Lemma A.2.

**Corollary A.3** (i) When d is a metric: MeanInterBagSep( $\mathbb{B}$ , d)/MeanIntraBagSep( $\mathbb{B}$ , d)  $\geq 1/2$ . (ii) When d is the  $\ell_2^2$  distance: MeanInterBagSep( $\mathbb{B}$ , d)/MeanIntraBagSep( $\mathbb{B}$ , d)  $\geq 1/4$ .

We expect this ratio to achieve values substantially less than 1 in adversarial cases. Appendix A.5 provides an example of such a case. For convenience, for  $\mathbb B$ , we use InterIntraRatio to denote MeanInterBagSep( $\mathbb B$ ,d)/MeanIntraBagSep( $\mathbb B$ ,d) when  $d=\ell_2^2$ .

### A.1 Proof of Lemma A.1

*Proof.* From Def. 3.2, the non-negativity and symmetry properties are obvious.

**Triangle Inequality**: let  $B_1$ ,  $B_2$ ,  $B_3 \in \mathcal{B}$ , and we use the following notation for convenience:  $B_1 = \{x_i | i \in [n]\}$ ,  $B_2 = \{y_j | j \in [m]\}$ ,  $B_3 = \{z_k | k \in [l]\}$ . As d is a metric, we know that for all  $i \in [n]$ ,  $j \in [m]$  and  $k \in [l]$ ,  $d(x_i, z_k) \le d(x_i, y_j) + d(y_j, z_k)$ . Hence,

$$\begin{split} d(x_i, z_k) &\leq \frac{\sum_{j=1}^{j=m} d(x_i, y_j)}{m} + \frac{\sum_{j=1}^{j=m} d(y_j, z_k)}{m} \\ \Rightarrow & \frac{\sum_{i=1}^{i=n} d(x_i, z_k)}{n} \leq \frac{\sum_{i=1}^{i=n} \sum_{j=1}^{j=m} d(x_i, y_j)}{nm} + \frac{\sum_{j=1}^{j=m} d(y_j, z_k)}{m} \\ \Rightarrow & \frac{\sum_{k=1}^{k=l} \sum_{i=1}^{i=n} d(x_i, z_k)}{ln} \leq \frac{\sum_{i=1}^{i=n} \sum_{j=1}^{j=m} d(x_i, y_j)}{nm} + \frac{\sum_{k=1}^{k=l} \sum_{j=1}^{j=m} d(y_j, z_k)}{ml} \\ \Rightarrow & \mathsf{BagSep}(B_1, B_3, d) \leq \mathsf{BagSep}(B_1, B_2, d) + \mathsf{BagSep}(B_2, B_3, d) \end{split}$$

#### A.2 Proof of Lemma A.2

*Proof.* Let  $B \in \mathcal{B}$ . Using triangle inequality and symmetry from *Lemma A.1*:

$$\begin{split} \forall B' \in \mathfrak{B}, \mathsf{BagSep}(B,B,d) &\leq \mathsf{BagSep}(B,B',d) + \mathsf{BagSep}(B',B,d) \\ \Rightarrow & \forall B' \in \mathfrak{B}, \mathsf{BagSep}(B,B,d) \leq 2\mathsf{BagSep}(B',B,d) \\ \Rightarrow & \mathsf{BagSep}(B,B,d) \leq 2\frac{\sum_{B' \in \mathfrak{B},B' \neq B} \mathsf{BagSep}(B',B,d)}{|\mathfrak{B}|-1} \\ \Rightarrow & \mathsf{BagSep}(B,B,d) \leq 2\mathsf{InterBagSep}(B,d) \\ \Rightarrow & \mathsf{InterBagSep}(B,d)/\mathsf{BagSep}(B,B,d) \geq 1/2 \end{split}$$

The squared euclidean distance is not a metric as it follows all properties other than the triangle inequality. Hence, we show the following

**Lemma A.4** For any  $a, b \in \mathbb{R}^n$ ,  $\frac{1}{2}||a+b||_2^2 \le ||a||_2^2 + ||b||_2^2$ 

**Theorem A.5** *Given X, Y and*  $\mathcal{B}$ , *for any B*<sub>1</sub>, *B*<sub>2</sub>, *B*<sub>3</sub>  $\in \mathcal{B}$ ,

$$\frac{1}{2}\mathsf{BagSep}(B_1,B_3,\ell_2^2) \leq \mathsf{BagSep}(B_1,B_2,\ell_2^2) + \mathsf{BagSep}(B_2,B_3,\ell_2^2)$$

*Proof.* Follows by replacing triangle inequality in *Lemma A.1* with inequality in *Lemma A.4* □

**Corollary A.6** InterBagSep $(B, \ell_2^2)$ /BagSep $(B, B, \ell_2^2) \ge 1/4$ 

*Proof.* Follows by replacing inequality in proof of *Lemma A.2* with inequality in *Theorem A.5* □

### A.3 Proof of Corollary A.3

*Proof.* Given X, Y and  $\mathcal{B}$ , and metric d in  $\mathbb{R}^n$ . Starting with inequality in *Lemma A.2* 

$$\forall B \in \mathcal{B}, \mathsf{BagSep}(B,B,d) \leq 2\mathsf{InterBagSep}(B,d)$$
 
$$\Rightarrow \sum_{B \in \mathcal{B}} \mathsf{BagSep}(B,B,d) \leq 2 \sum_{B \in \mathcal{B}} \mathsf{InterBagSep}(B,d)$$
 
$$\Rightarrow \frac{1}{|\mathcal{B}|} \mathsf{BagSep}(B,B,d) \leq 2 \frac{1}{|\mathcal{B}|} \mathsf{InterBagSep}(B,d)$$
 
$$\Rightarrow \mathsf{MeanInterBagSep}(\mathcal{B},d) / \mathsf{MeanIntraBagSep}(\mathcal{B},d) \geq 1/2$$

Starting with inequality for  $\ell_2^2$ -distance in *Lemma A.2*, we get MeanInterBagSep $(\mathfrak{B},\ell_2^2)$ /MeanIntraBagSep $(\mathfrak{B},\ell_2^2) \geq 1/2$ 

### A.4 Bag Distance Results using squared euclidean distance

We use the squared euclidean distance to compute the bag distances as it makes the computation faster. Algorithm 1 is used to compute the Bag Separation for any general metric d.

**Theorem A.7** Assuming the Bags to be disjoint, the running time of Algorithm 1 is  $O(m^2n)$  where m is the number of examples and n is the dimension of the input space.

*Proof.* Runtime = 
$$\sum_{B_1 \in \mathcal{B}} \sum_{B_2 \in \mathcal{B}} |B_1| |B_2| n = m^2 n$$

Now, this computation can be simplified due to the following. Let  $\|B\| := \frac{1}{|B|} \sum_{x \in B} \|x\|_2^2$  and  $\mu(B) := \frac{1}{|B|} \sum_{x \in B} x$ 

**Lemma A.8** *For any*  $B, B' \in \mathfrak{B}$ *,* 

$$\mathsf{BagSep}(B, B', \ell_2^2) = \|B\| + \|B'\| - 2\langle \mu(B), \mu(B') \rangle$$

#### Algorithm 1: Compute Bag Separation of a dataset

```
Data: Set of bags \mathcal{B}, metric d on R^n

Result: BagSepMatrix(\mathcal{B}, d)

BagSepMatrix \leftarrow [0]_{|\mathcal{B}|x|\mathcal{B}|}

for B_1 \in \mathcal{B} do

for i \in B_1 do

for i \in B_1 do

| for j \in B_2 do

| BagSepMatrix[B_1, B_2] \leftarrow BagSepMatrix[B_1, B_2] + d(x^{(i)}, x^{(j)})

end

end

BagSepMatrix[B_1, B_2] \leftarrow BagSepMatrix[B_1, B_2]/(|B_1||B_2|)

end

end
```

Proof. Let 
$$B = \{x_i | i \in [n]\}$$
,  $B' = \{y_j | j \in [m]\}$ 

$$\mathsf{BagSep}(B, B', \ell_2^2) = \frac{1}{mn} \sum_{i=1}^{i=n} \sum_{j=1}^{j=m} \|x_i - y_j\|_2^2$$

$$= \frac{1}{n} \sum_{i=1}^{i=n} \|x_i\|_2^2 + \frac{1}{m} \sum_{j=1}^{j=m} \|y_j\|_2^2 - \frac{2}{mn} \sum_{i=1}^{i=n} \sum_{j=1}^{j=m} \langle x_i, y_j \rangle$$

$$= \frac{1}{n} \sum_{i=1}^{i=n} \|x_i\|_2^2 + \frac{1}{m} \sum_{j=1}^{j=m} \|y_j\|_2^2 - \frac{2}{mn} \langle \sum_{i=1}^{i=n} x_i, \sum_{j=1}^{j=m} y_j \rangle$$

**Lemma A.9** *Given*  $\mathbb{B}$  *and*  $B \in \mathbb{B}$ ,

$$\begin{split} \mathsf{IntraBagSep}(B,\ell_2) &=& 2[\|B\|-\|\mu(B)\|_2^2] \\ \mathsf{MeanInterBagSep}(\mathcal{B},\ell_2) &=& \frac{2}{|\mathcal{B}|} \sum_{B \in \mathcal{B}} \|B\| \\ &+& \frac{2}{|\mathcal{B}|(|\mathcal{B}|-1)} \left[\|\sum_{B \in \mathcal{B}} \mu(B)\|_2^2 - \sum_{B \in \mathcal{B}} \|\mu(B)\|_2^2\right] \end{split}$$

*Proof.* First part is trivial from Lemma A.8. If  $\mathcal{B} = \{B_i | i \in [m]\}$ ,

$$\begin{aligned} & \mathsf{MeanInterBagSep}(\mathcal{B}, \ell_2) = \frac{1}{m(m-1)} \sum_{i=1}^m \sum_{j=1}^m \mathsf{BagSep}(B_i, B_j, \ell_2) \\ & = \frac{1}{m(m-1)} \sum_{i=1}^m \sum_{j=1}^m (\|B_i\| + \|B_j\| - \langle \mu(B_i), \mu(B_j) \rangle) \\ & = \frac{2}{m} \sum_{i=1}^m \|B_i\| \\ & - \frac{2}{m(m-1)} \left[ \sum_{i=1}^m \sum_{j=1}^m \langle \mu(B_i), \mu(B_j) \rangle - \sum_{i=1}^m \|\mu(B_i)\|_2^2 \right] \\ & = \frac{2}{m} \sum_{i=1}^m \|B_i\| - \frac{2}{m(m-1)} \left[ \|\sum_{i=1}^m \mu(B_i)\|_2^2 - \sum_{i=1}^m \|\mu(B_i)\|_2^2 \right] \end{aligned}$$

Algorithm 2 is used to compute the Bag Separation for squared euclidean distance.

### Algorithm 2: Compute Bag Separation with squared euclidean distance

```
Data: Set of bags B
Result: MeanIntraBagSep(\mathfrak{B}, \ell_2^2), MeanInterBagSep(\mathfrak{B}, \ell_2^2)
MeanIntraBagSep \leftarrow 0
MeanInterBagSep \leftarrow 0
\mathsf{AvgSqNorm} \leftarrow [0]_{|\mathcal{B}|}
\mathsf{BagMeans} \leftarrow [0]_{|\mathcal{B}|xn}
SumofAvgSqNorm \leftarrow 0
SumofBagMeans \leftarrow [0]_{1xn}
SumofBagMeansNorms \leftarrow 0
for B \in \mathcal{B} do
      for i \in B do
           \begin{aligned} \mathsf{AvgSqNorm}(B) \leftarrow \mathsf{AvgSqNorm}(B) + \|x^{(i)}\|_2^2 \\ \mathsf{BagMeans}(B) \leftarrow \mathsf{BagMeans}(B) + x^{(i)} \end{aligned}
      AvgSqNorm(B) \leftarrow AvgSqNorm(B)/|B|
      \mathsf{BagMeans}(B) \leftarrow \mathsf{BagMeans}(B)/|B|
end
for B \in \mathcal{B} do
      MeanIntraBagSep \leftarrow MeanIntraBagSep + 2[AvgSqNorm(B) - ||BagMeans(B)||_2^2]
      \mathsf{SumofAvgSqNorm} \leftarrow \mathsf{SumofAvgSqNorm} + \mathsf{AvgSqNorm}(B)
      SumofBagMeans \leftarrow SumofBagMeans + BagMeans(B)
      SumofBagMeansNorms \leftarrow SumofBagMeansNorms + \|BagMeans(B)\|_2^2
\begin{aligned} &\mathsf{MeanIntraBagSep} \leftarrow \mathsf{MeanIntraBagSep}/|\mathfrak{B}| \\ &\mathsf{MeanInterBagSep} \leftarrow \frac{2}{|\mathfrak{B}|} \mathsf{SumofAvgSqNorms} - \frac{2}{|\mathfrak{B}|(|\mathfrak{B}|-1)} [\|\mathsf{SumofBagMeans}\|_2^2 - \mathsf{SumofBagMeansNorms}] \end{aligned}
```

**Theorem A.10** Assuming the Bags to be disjoint, the running time of Algorithm 2 is  $O(mn + |\mathcal{B}|n + |\mathcal{B}|)$  where m is the number of examples and n is the dimension of the input space.

*Proof.* Runtime = 
$$\sum_{B \in \mathcal{B}} |B| n + \sum_{B \in \mathcal{B}} (1+n) = mn + |\mathcal{B}| n + |\mathcal{B}|$$

### Adversarial Example of Bags with Ratio of Mean Inter to Intra Bag Separation as **A.5**

Consider  $X = \{x^{(1)}, x^{(2)}, x^{(3)}\}$  which lie on a straight line. The distances are as follows:

- $d(x^{(1)}, x^{(2)}) = d_1$ •  $d(x^{(2)}, x^{(3)}) = d_2$
- $d(x^{(1)}, x^{(3)}) = d_1 + d_2$

We have two bags  $B_1 = \{x^{(1)}, x^{(3)}\}$  and  $B_2 = \{x^{(2)}\}$ . The Intra-bag separations for both of them are as

- BagSep $(B_1,B_1,d)=\frac{1}{2^2}(d(x^{(1)},x^{(1)})+d(x^{(1)},x^{(3)})+d(x^{(3)},x^{(1)})+d(x^{(3)},x^{(3)}))=\frac{1}{2}(d_1+d_2)$  BagSep $(B_2,B_2,d)=0$

Hence, MeanIntraBagSep( $\mathbb{B}$ , d) =  $\frac{1}{4}(d_1 + d_2)$ . Now, the bag separation between the bags is as follows:

- BagSep $(B_1, B_2, d) = \frac{1}{1 \times 2} (d(x^{(1)}, x^{(2)}) + d(x^{(3)}, x^{(2)})) = \frac{1}{2} (d_1 + d_2)$
- InterBagSep( $B_1$ , d) =  $\frac{1}{2-1}$ (BagSep( $B_1$ ,  $B_2$ , d)) =  $\frac{1}{2}$ ( $d_1 + d_2$ ) InterBagSep( $B_2$ , d) =  $\frac{1}{2-1}$ (BagSep( $B_2$ ,  $B_1$ , d)) =  $\frac{1}{2}$ ( $d_1 + d_2$ )

Hence, MeanInterBagSep( $\mathfrak{B},d$ ) =  $\frac{1}{2}(d_1+d_2)$ .

Hence, MeanInterBagSep $(\mathfrak{B},d)/\overline{\text{MeanIntraBagSep}}(\mathfrak{B},d)=1/2$ 

#### Additional Details of Experimental Setup В

We begin with additional details on the different baselines evaluated in our experiments.

**DLLP**: For a bag *B*, the DLLP-BCE loss is given by  $bce(y_B/|B|, \hat{y}_B/|B|)$  where  $y_B$  and  $\hat{y}_B$  are the given and predicted label sums of bag B where bce is the binary cross-entropy, that of DLLP-MSE is  $(y_B - \hat{y}_B)^2$ , and that of DLLP-MAE is  $|y_B - \hat{y}_B|$ . The minibatch loss is the sum of the per-bag losses over the 8 bags in the minibatch.

GenBags: We divide the 8 bags in a minibatch into 2 blocks of 4 bags each. For each block 60 iid values of  $\mathbf{w} = (w_1, \dots, w_4)$  are sampled from  $N(\mathbf{0}, \mathbf{\Sigma})$  where  $\mathbf{\Sigma}$  is the inner product matrix of the directions of the corners of the tetrahedron centered at origin. In particular, the diagonal entries of  $\Sigma$  are 1 and all the off-diagonal entries are -1/3. This is a solution to the SDP of [33] for the case of the 4 bags in a minibatch being iid random, and we utilize this in our implementation. For each of the 60 samples of w we create a generalized bag with those weights. In total we have 120 generalized bags derived from a minibatch of 8

Easy-LLP: We directly implement the soft-surrogate label loss given in Defn. 3.4 of [4] which is instantiated using the BCE loss at the instance-level.

OT methods: There are pseudo-labeling techniques based on optimal transport proposed in [22]. We first train our model to convergence using DLLP-BCE. Then we begin pseudo-labeling by constructing an OT problem described in Eqn 7 of [22]. We implement this without Entropic Regularization which we call OT-LLP. We also implement it with Entropic Regularization. We call these Hard-OT-LLP and Soft-OT-LLP based on whether we use hard or soft pseudo-labels.

**SIM-LLP**: In this method proposed by [19], the bag-level DLLP loss is augmented with a pairwise similarity based loss penalizing different predictions of geometrically close feature-vectors (Eqn 3 in [19]). Since the similarity based loss has number of terms which is square in the number of feature-vectors in a minibatch, we sample a random set of 400 feature-vectors from each minbatch to apply this loss.

**Mean-Map**: The optimization given in Algorithm 1 of [29] is implemented in two steps. The quantities  $\hat{\mu}_{XY}$ therein are first computed and then the computation for  $\hat{\theta}^*$  is implemented using a minibatch optimization along the same lines as the above methods.

## **Instance-level Model Training Results**

We perform instance-level training of our model on Criteo CTR Dataset for comparison. We perform a train-test spilt of 80:20 on the dataset. We then train using instance level mini-batch gradient descent for the same number of epochs, using the same optimizer, model, learning rate schedule and the instance-level variant of the loss function. We obtain an AUC score of 80.1 with BCE loss and an AUC score of 79.94 with MSE loss.

We also perform instance-level training of our model on Criteo SSCL Dataset performing the same train-test spilt. We obtain an MSE of 147 after training with MSE loss.

## D Baseline Training Results

Table 8 reports the AUC scores of all the baselines on our bags created using Criteo CTR Dataset. We take the best test AUC score during each training configuration. The mean and standard deviation over 5 splits has been reported. Table 19 reports the best MSE scores of all the baselines on our bags created using Criteo SSCL Dataset. Again, the mean and standard deviation over 5 splits has been reported.

## E Bag creation and filtering Statistics

The statistics of datasets created as described in Section 4 before and after clipping for all 349 datasets are in Table 14. We report the number of bags created, number of bags retained after clipping, percentage of instances left after clipping and the mean and standard deviation of bag size in each dataset. The datasets which are emboldened pass our filter and are used for training.

### E.1 CumuBagSizeDist for LLP-Bench datasets

Table 9 contains the threshold bags sizes such that t% of the bags have at most that size, for t = 50, 70, 85, 95 for LLP-Bench datasets formed using Criteo CTR Dataset. The *Tail size* cluster to which each dataset is assigned is also listed. Table 16 contains the same for LLP-Bench datasets formed using Criteo SSCL Dataset.

## E.2 LabelPropStdev and Label Variation clusters for LLP-Bench datasets

Table 10 contains the LabelPropStddev for all LLP-Bench datasets formed using Criteo CTR Dataset. The *Label Variation* cluster to which each dataset is assigned is also listed. Table 18 does the same for LLP-Bench datasets formed using Criteo SSCL Dataset.

### E.3 InterIntraRatio and Bag Separation clusters for all datasets

Table 11 contains MeanInterBagSep, MeanIntraBagSep and InterIntraRatio for all datasets in LLP-Bench formed using Criteo CTR Dataset. It also contains the information of the *Bag Separation* cluster to which each of these datasets are assigned. Table 17 does the same for LLP-Bench datasets formed using Criteo SSCL Dataset.

## F Training results on Fixed size Feature-bags Datasets

We also create and train our model on *fixed size feature bags*. To create these datasets, we first perform a 5-fold split of the Criteo CTR Dataset. Next, for each group key  $\mathcal{C}$  corresponding to an LLP-Bench dataset, we construct a random ordering of the train set with the constraint that feature vectors with same values of attributes in  $\mathcal{C}$  lie in a contiguous segment. We then assign contiguous segments of size k to the same bag to create *fixed size feature bags* for  $k \in \{64, 128, 256, 512\}$ . We train our

DLLP, GenBags, Easy-LLP, OT-LLP, SIM-LLP and Mean-Map baselines on these *fixed size feature bags* and report the mean and std of test AUC scores in Table 12. For each group key  $\mathcal{C}$ , Table 12 contains 4 contiguous rows, one for bag size  $\{64, 128, 256, 512\}$  each in ascending order.

## G Training results on Random Bags

Table 1 is replicated along with the standard deviation of AUC scores across 5 splits in Table 13.

## H Feature Bag Datasets with Group Key Size 3

We also calculate the number of additional datasets which would have been created had we also considered group keys of size 3. Using  $instance_{thresh}$ % as 30%, we retain 1195 of  $\binom{26}{3}$  datasets. It would be intractable to handle so many datasets and we believe that the current benchmark provides sufficient diversity.

## I Analysis of label proportions of large bags

Large bags with label proportions close to 0 or 1 contain a considerable amount of information. In this section we calculate the percentage of instances which lie in large bags (bags with size greater than  $high_{thresh} = 2500$ ) with skewed label proportions. We calculate this for each feature bag dataset. Since we throw these bags out of our dataset, if the percentage of such instances is low then we do not lose much information. We say that the label proportion of a bag is skewed if either it is less than  $\varepsilon$  or greater than  $1 - \varepsilon$ .

Table 6 reports these percentages for  $\varepsilon=0.1$  and  $\varepsilon=0.05$  respectively. It can be seen that the maximum percentages over all datasets with  $\varepsilon=0.1$  and  $\varepsilon=0.05$  are 6.66% and 1.42% respectively. This shows that there are relatively low number of such datapoints and they can be dropped so that neural network training is tractable.

## J Dataset diversity analysis

Figure 8a shows a scatter plot with the three metrics, MeanBagSize, LabelPropStddev and InterIntraRatio on its axes. Each point represents one of the datasets in our benchmark. Figures 8b, 8c and 8d shows the projections of Figure 8a on MeanBagSize vs LabelPropStddev plane, LabelPropStddev vs InterIntraRatio plane and InterIntraRatio vs MeanBagSize plane respectively. The diversity of LLP-Bench is more apparent from these scatter plots as diversity afforded due to combination of these metrics can be visualized.

For better readability and ease of reference we replicate (magnified versions of) Figures 2 and 3 as Figures 6 and 7 respectively.

## K Cramer's V between grouping-key and label for LLP-Bench Datasets

It is important to see how each grouping-key pair (A, B) of LLP-Bench feature-bag datasets is correlated with the label. If the correlation is high, then most bags of the dataset corresponding to (A, B) will have label proportions close to 0 or 1. On the other hand, bags have mixed labels if the correlation is low. Since both, the labels and grouping-key (A, B) are categorical, we compute Cramer's V between them as follows. Given two categorical features (X, Y) such that  $X \in \{1, \ldots, r\}$  and  $Y \in \{1, \ldots, c\}$ , let N be the total number of data points. Let  $O_{i,j}$  be the total number of times X takes the value i and Y takes the value j for  $(i, j) \in \{1, \ldots, r\} \times \{1, \ldots, c\}$ . We define the expected occurence of this event assuming independence of X and Y as  $E_{i,j} = Np_iq_j$  where  $P_i = \sum_{j=1}^c O_{i,j}/N$  and  $P_i = \sum_{j=1}^r O_{i,j}/N$ . We define Cramer's V as follows.

Cramer's V := 
$$\sqrt{(\chi^2/N)/\min(r-1,c-1)}$$
 (1)  
where  $\chi^2 = \sum_{i=1}^r \sum_{j=1}^c \frac{(O_{i,j} - E_{i,j})^2}{E_{i,j}}$ 

For our case, we use the pairs (A, B) as X and the label as Y. Thus, r will be the number of bags in that dataset and c = 2 since it is a binary classification dataset.  $O_{i,0}$  and  $O_{i,1}$  will be the number of instances in

the  $i^{th}$  bag labeled 0 and 1 respectively. N will be the total number of instances in the dataset. We report the  $\chi^2$  values, total number of instances and Cramer's V for all LLP-Bench datasets in Table 7. We observe a minimum Cramer's V of 0.22 and a maximum Cramer's V of 0.39. The Cramer's V is concentrated towards the maximium. We see sufficient diversity in LLP-Bench dataset with respect to Cramer's V.

## L Criteo SSCL Column Names

Table 20 has the names of the columns of the Criteo SSCL dataset.

Table 6: Percentage of large bags with label proportion less than  $\varepsilon$  or greater than  $1-\varepsilon$ .

Col1	Col2	$\varepsilon = 0.1$	$\varepsilon = 0.05$
C1	<i>C7</i>	4.18	0.64
C1	C10	0.56	0.09
C2	C7	4.05	1.16
C2	C10	3.19	0.13
C2	C11	3.7	1.11
C2	C13	4.15	1.06
C3	C7	2.12	0.51
C3	C10	1.88	0.34
C3	C11	2.23	0.63
C3	C13	2.3	0.57
C4	C7	1.45	0.62
C4	C10	2.35	0.3
C4	C11	1.63	0.61
C4	C13	2.0	0.61
C4	C15	6.66	1.42
C6	C7	5.77	0.85
C6	C10	0.79	0.1
C7	C8	4.83	0.74
C7	C10	6.28	1.06
C7	C12	1.96	0.5
C7	C14	6.23	1.07
C7	C15	1.51	0.72
C7	C16	1.5	0.5
C7	C18	2.54	0.92
C7	C20	5.64	1.07
C7	C21	1.78	0.51
C7	C24	2.01	0.79
C7	C26	3.49	0.72
C10	C12	1.92	0.34
C10	C14	1.31	0.44
C10	C15	3.87	0.79
C10	C16	1.96	0.33
C10	C17	3.45	0.13
C10	C18	3.64	0.53
C10	C20	0.7	0.11
C10	C21	1.91	0.33
C10	C24	2.63	0.3
C10	C26	2.22	0.26
C11	C12	2.08	0.59
C11	C15	1.82	0.7
C11	C16	1.69	0.57
C11	C18	2.49	0.92
C11	C21	1.84	0.6
C11	C24	2.16	0.76
C11	C26	3.35	0.59
C12	C13	2.21	0.57
C13	C15	2.28	0.7
C13	C16	1.99	0.61
C13	C18	3.07	0.95
C13	C21	2.11	0.57
C13	C24	2.46	0.72
C13	C26	3.28	0.51

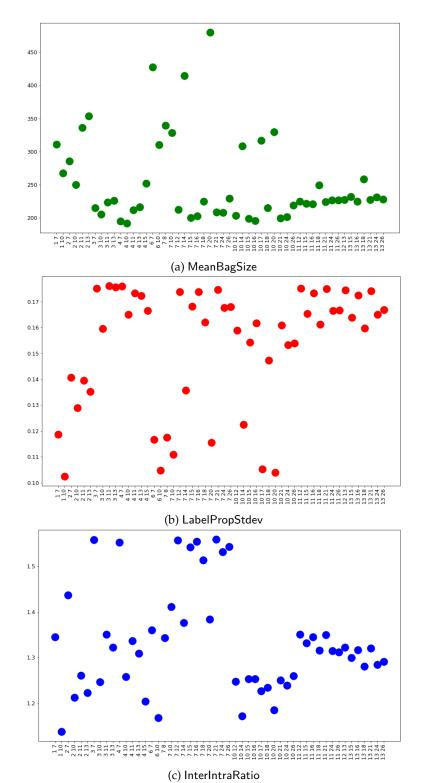


Figure 6: Datasets vs. bag-level metrics: *y*-axis has the metric, *x*-axis has the datsets. Replication of Figure 2.

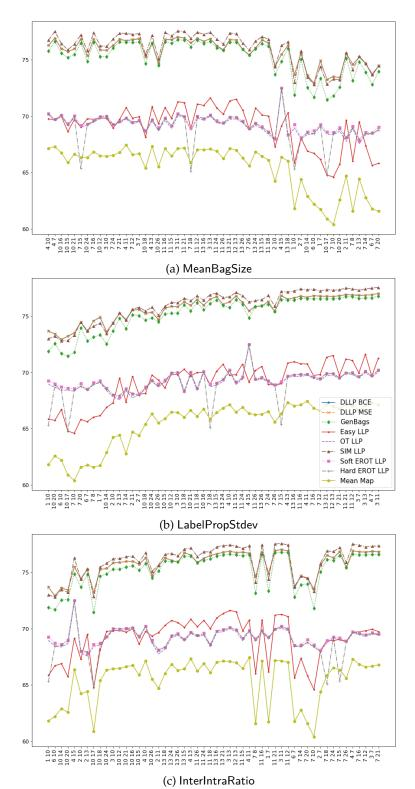
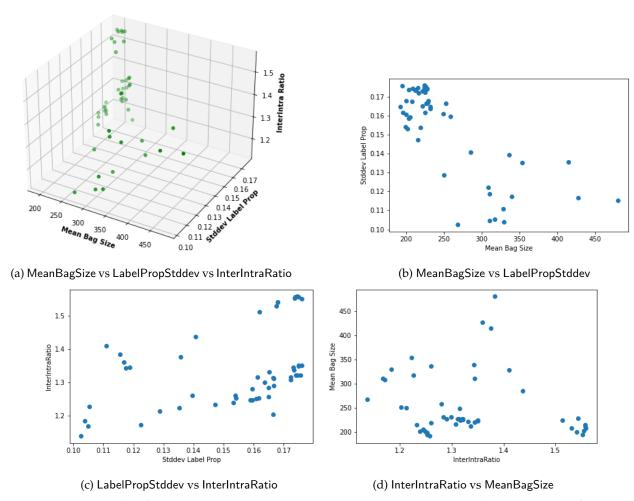
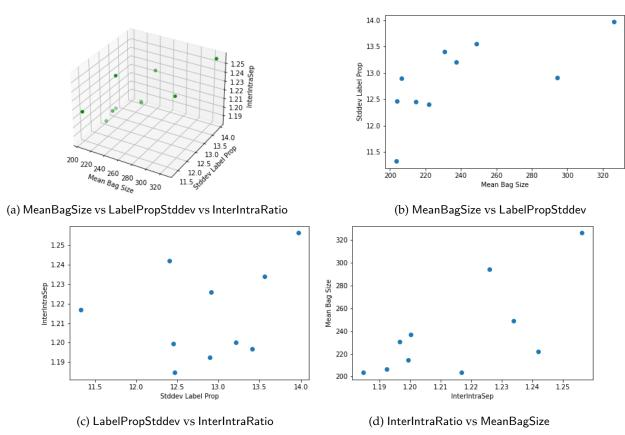


Figure 7: Datasets performance: AUC scores on the y-axis, *x*-axis has the datasets ordered according to increasing metric. Replication of Figure 3.



Figure~8:~Scatter~plots~for~Mean Bag Size~vs~Label Prop Stddev~vs~InterIntra Ratio~and~it's~projections~for~Criteo~CTR~Dataset



 $Figure \ 9: \ Scatter \ plots \ for \ Mean Bag Size \ vs \ Label Prop Stddev \ vs \ InterIntra Ratio \ and \ it's \ projections \ for \ Criteo \ SSL \ Dataset$ 

Table 7: Cramer's V between (Col1, Col2) and the label for each Dataset created with Criteo CTR.

Col1	Col2	$\chi^2$	No. of inst.	Cramer's V
C1	C7	1282596.95	17379031	0.27
C1	C10	736694.22	14870760	0.22
C2	C7	2347843.42	22344522	0.32
C2	C10	1511078.88	18901970	0.28
C2	C11	1786730.98	17917297	0.32
C2	C13	1504395.05	15984434	0.31
C3	C7	2503281.56	17363106	0.38
C3	C10	1704870.67	14670297	0.34
C3	C11	2366786.11	16400086	0.38
C3	C13	2269071.36	15942850	0.38
C4	C7	3055496.7	20086331	0.39
C4	C10	2131444.78	16541093	0.36
C4	C11	2942577.74	20363904	0.38
C4	C13	2854323.34	20103419	0.38
C4	C15	1997730.99	14239811	0.37
C6	C7	1220650.09	16429515	0.27
C6	C10	767574.25	14575634	0.23
C7	C8	1105463.37	15295058	0.27
C7	C10	1188510.98	18574195	0.25
C7	C12	2570090.33	17988476	0.38
C7	C14	1451330.24	16030155	0.3
C7	C15	3602798.92	24654648	0.38
C7	C16	2803986.14	19177296	0.38
C7	C18	3141314.13	23522367	0.37
C7	C20	1072930.65	14600225	0.27
C7	C21	2703648.85	18533629	0.38
C7	C24	2931923.95	21495871	0.37
C7	C26	2119663.82	16298693	0.36
C10	C12	1739977.52	15026104	0.34
C10	C14	1014656.15	14720299	0.26
C10	C15	2379871.25	20472608	0.34
C10	C16	1892293.04	15642966	0.35
C10	C17	812645.45	14093150	0.24
C10	C18	2004699.68	19393230	0.32
C10	C20	731843.15	13752247	0.23
C10	C21	1818401.1	15274402	0.35
C10	C24	1936886.48	17551841	0.33
C10	C26	1499388.71	14385623	0.32
C11	C12	2450005.65	17203486	0.38
C11	C15	3401121.57	24473873	0.37
C11	C16	2695404.25	19011310	0.38
C11	C18	2826737.32	21780144	0.36
C11	C21	2602326.93	18061655	0.38
C11	C24	2732340.42	20765237	0.36
C11	C26	1920038.27	14392865	0.37
C12	C13	2353479.64	16757452	0.37
C13	C15	3295774.49	24040639	0.37
C13	C16	2595905.41	18627647	0.37
C13	C18	2608262.34	20669765	0.36
C13	C21	2496448.67	17624005	0.38
C13	C24	2599533.6	20247173	0.36
C13	C26	1883510.23	13936389	0.37

Table 12: Test AUC scores of training baselines on fixed size feature bags dataset using Criteo CTR. Each grouping-key (Col1, Col2) corresponds to 4 contiguous rows, one for bag size {64, 128, 256, 512} each in ascending order.

Col1	Col2	DLLP-BCE	DLLP-MSE	GenBags	Easy-LLP	OT-LLP	SIM-LLP	Mean-Map
C1	<i>C</i> 7	$77.6_{\pm 0.03}$	$77.63{\scriptstyle \pm 0.02}$	77.31±0.03	64.01±0.05	72.32±0.03	$76.54 \scriptstyle{\pm 0.1}$	$62.2_{\pm 0.03}$
C1	<i>C7</i>	$76.99 \scriptstyle{\pm 0.02}$	$77.07{\scriptstyle \pm 0.03}$	$76.7 \scriptstyle{\pm 0.02}$	$64.52 \scriptstyle{\pm 0.07}$	$69.98 \scriptstyle{\pm 0.06}$	$75.2 \scriptstyle{\pm 0.15}$	$61.88{\scriptstyle \pm 0.03}$
C1	<i>C</i> 7	$76.27 \scriptstyle{\pm 0.02}$	$76.42 \scriptstyle{\pm 0.03}$	$75.91{\scriptstyle \pm 0.03}$	64.82 <sub>±0.07</sub>	$68.41{\scriptstyle \pm 0.16}$	$74.24{\scriptstyle \pm 0.15}$	$61.67 \scriptstyle{\pm 0.03}$
C1	<i>C</i> 7	$75.51{\scriptstyle \pm 0.02}$	$75.76 \scriptstyle{\pm 0.02}$	$75.09_{\pm0.06}$	$65.77{\scriptstyle \pm 0.2}$	67.88 <sub>±0.08</sub>	$73.51{\scriptstyle \pm 0.1}$	$61.49 \scriptstyle{\pm 0.02}$
C1	C10	$77.56{\scriptstyle \pm 0.02}$	$77.57 \scriptstyle{\pm 0.01}$	$77.23{\scriptstyle \pm 0.04}$	$60.39 \scriptstyle{\pm 0.04}$	$73.3{\scriptstyle \pm 0.07}$	$76.36 \scriptstyle{\pm 0.13}$	$61.59 \scriptstyle{\pm 0.0}$
C1	C10	$76.9_{\pm0.03}$	$76.96 \scriptstyle{\pm 0.01}$	$76.59{\scriptstyle \pm 0.02}$	$61.02{\scriptstyle \pm 0.13}$	$70.83 \scriptstyle{\pm 0.1}$	$74.56 \scriptstyle{\pm 0.15}$	$61.07 \scriptstyle{\pm 0.01}$
C1	C10	$76.13 \scriptstyle{\pm 0.04}$	$76.25{\scriptstyle \pm 0.02}$	$75.73{\scriptstyle \pm 0.05}$	$61.99{\scriptstyle \pm 0.1}$	$68.67 \scriptstyle{\pm 0.06}$	$72.86 \scriptstyle{\pm 0.27}$	$60.66{\scriptstyle \pm 0.01}$
C1	C10	$75.16{\scriptstyle \pm 0.03}$	$75.38 \scriptstyle{\pm 0.04}$	$74.65{\scriptstyle \pm 0.04}$	$63.47{\scriptstyle \pm 0.41}$	$67.8 \scriptstyle{\pm 0.18}$	$71.6 \scriptstyle{\pm 0.15}$	$60.32 \scriptstyle{\pm 0.01}$
C2	<i>C</i> 7	$77.37 \scriptstyle{\pm 0.03}$	$77.41{\scriptstyle \pm 0.03}$	$77.24{\scriptstyle \pm 0.05}$	$66.49{\scriptstyle \pm 0.05}$	$70.52 \scriptstyle{\pm 0.13}$	$77.12{\scriptstyle \pm 0.06}$	$64.47 \scriptstyle{\pm 0.02}$
C2	<i>C7</i>	$76.77{\scriptstyle \pm 0.01}$	$76.82 \scriptstyle{\pm 0.03}$	$76.51 \scriptstyle{\pm 0.03}$	$66.59 \scriptstyle{\pm 0.03}$	$68.67 \scriptstyle{\pm 0.06}$	$76.48 \scriptstyle{\pm 0.03}$	$64.31 \scriptstyle{\pm 0.02}$
C2	<i>C7</i>	$76.27 \scriptstyle{\pm 0.03}$	$76.33{\scriptstyle \pm 0.01}$	$75.97 \scriptstyle{\pm 0.04}$	$66.41{\scriptstyle \pm 0.03}$	$67.72 \scriptstyle{\pm 0.04}$	$75.97{\scriptstyle \pm 0.03}$	$64.16{\scriptstyle \pm 0.02}$
C2	<i>C7</i>	$75.94 \scriptstyle{\pm 0.02}$	$75.99 \scriptstyle{\pm 0.02}$	$75.6 \scriptstyle{\pm 0.04}$	$67.04 \scriptstyle{\pm 0.15}$	$67.74 \scriptstyle{\pm 0.07}$	$75.51 \scriptstyle{\pm 0.05}$	$63.95 \scriptstyle{\pm 0.03}$
C2	C10	$77.33{\scriptstyle \pm 0.02}$	$77.33{\scriptstyle \pm 0.03}$	$77.12{\scriptstyle \pm 0.04}$	$64.25{\scriptstyle \pm 0.11}$	$71.57{\scriptstyle \pm 0.09}$	$76.67 \scriptstyle{\pm 0.08}$	$64.07 \scriptstyle{\pm 0.02}$
C2	C10	$76.67 \scriptstyle{\pm 0.02}$	$76.67 \scriptstyle{\pm 0.02}$	$76.36 \scriptstyle{\pm 0.01}$	$64.32{\scriptstyle \pm 0.1}$	$69.18 \scriptstyle{\pm 0.1}$	$75.73{\scriptstyle \pm 0.16}$	$63.91 \scriptstyle{\pm 0.03}$
C2	C10	$76.01{\scriptstyle \pm 0.02}$	$76.02 \scriptstyle{\pm 0.04}$	$75.59{\scriptstyle \pm 0.05}$	$65.05{\scriptstyle \pm 0.06}$	$68.01{\scriptstyle \pm 0.09}$	$74.93 \scriptstyle{\pm 0.06}$	$63.73{\scriptstyle \pm 0.02}$
C2	C10	$75.49 \scriptstyle{\pm 0.03}$	$75.5{\scriptstyle \pm 0.03}$	$75.01{\scriptstyle \pm 0.04}$	66.66 <sub>±0.16</sub>	$68.17 \scriptstyle{\pm 0.13}$	$74.3_{\pm 0.05}$	$63.54 \scriptstyle{\pm 0.02}$
C2	C11	$77.36 \scriptstyle{\pm 0.03}$	$77.41{\scriptstyle \pm 0.03}$	$77.26{\scriptstyle \pm 0.04}$	$65.21{\scriptstyle \pm 0.05}$	$70.99 \scriptstyle{\pm 0.06}$	$76.91{\scriptstyle \pm 0.05}$	$64.71 \scriptstyle{\pm 0.03}$
C2	C11	$76.69{\scriptstyle \pm 0.03}$	$76.78 \scriptstyle{\pm 0.03}$	$76.47 \scriptstyle{\pm 0.03}$	$65.56{\scriptstyle \pm 0.07}$	68.83±0.13	$76.23{\scriptstyle \pm 0.03}$	$64.58 \scriptstyle{\pm 0.02}$
C2	C11	$76.14{\scriptstyle \pm 0.02}$	$76.22 \scriptstyle{\pm 0.04}$	$75.85{\scriptstyle \pm 0.04}$	$66.25{\scriptstyle \pm 0.06}$	$67.85{\scriptstyle \pm 0.16}$	$75.64 \scriptstyle{\pm 0.02}$	$64.51 \scriptstyle{\pm 0.02}$
C2	C11	$75.78{\scriptstyle \pm 0.03}$	$75.84 \scriptstyle{\pm 0.02}$	$75.39 \scriptstyle{\pm 0.03}$	$67.32 \scriptstyle{\pm 0.24}$	$67.79 \scriptstyle{\pm 0.08}$	$75.32 \scriptstyle{\pm 0.07}$	$64.34 \scriptstyle{\pm 0.03}$
C2	C13	$77.38{\scriptstyle \pm 0.03}$	$77.41{\scriptstyle \pm 0.04}$	$77.24{\scriptstyle \pm 0.05}$	$65.06{\scriptstyle \pm 0.04}$	$70.97 \scriptstyle{\pm 0.05}$	$76.83 \scriptstyle{\pm 0.03}$	$64.76 \scriptstyle{\pm 0.02}$
C2	C13	$76.7 \scriptstyle{\pm 0.03}$	$76.77{\scriptstyle \pm 0.05}$	$76.5 {\scriptstyle \pm 0.03}$	$65.44{\scriptstyle \pm 0.08}$	$68.76 \scriptstyle{\pm 0.11}$	$76.17 \scriptstyle{\pm 0.04}$	$64.67 \scriptstyle{\pm 0.02}$
C2	C13	$76.14 \scriptstyle{\pm 0.04}$	$76.21{\scriptstyle \pm 0.03}$	$75.84 \scriptstyle{\pm 0.03}$	$66.31{\scriptstyle \pm 0.02}$	$67.78 \scriptstyle{\pm 0.05}$	$75.6 \scriptstyle{\pm 0.04}$	$64.59 \scriptstyle{\pm 0.02}$
C2	C13	$75.75{\scriptstyle \pm 0.04}$	$75.8 \scriptstyle{\pm 0.03}$	$75.36{\scriptstyle \pm 0.06}$	$67.45{\scriptstyle \pm 0.09}$	$67.7 \scriptstyle{\pm 0.08}$	$75.26{\scriptstyle \pm 0.05}$	$64.45{\scriptstyle \pm 0.02}$
C3	<i>C7</i>	$77.64{\scriptstyle \pm 0.04}$	$77.66{\scriptstyle \pm 0.02}$	$77.58{\scriptstyle \pm 0.04}$	$67.51 \scriptstyle{\pm 0.11}$	$70.38 \scriptstyle{\pm 0.1}$	$77.47{\scriptstyle \pm 0.02}$	$64.98 \scriptstyle{\pm 0.03}$
<i>C</i> 3	<i>C</i> 7	$77.16{\scriptstyle \pm 0.01}$	$77.2 \scriptstyle{\pm 0.03}$	$76.88 \scriptstyle{\pm 0.02}$	$67.41{\scriptstyle \pm 0.01}$	$68.75{\scriptstyle \pm 0.04}$	$76.93 \scriptstyle{\pm 0.02}$	$64.65{\scriptstyle \pm 0.02}$
<i>C</i> 3	<i>C</i> 7	$76.74 \scriptstyle{\pm 0.01}$	$76.77{\scriptstyle \pm 0.03}$	$76.31{\scriptstyle \pm 0.02}$	$67.11{\scriptstyle \pm 0.09}$	$68.02 \scriptstyle{\pm 0.07}$	$76.33{\scriptstyle \pm 0.02}$	$64.3{\scriptstyle \pm 0.03}$
<i>C</i> 3	<i>C</i> 7	$76.33{\scriptstyle \pm 0.02}$	$76.39 \scriptstyle{\pm 0.03}$	$75.84 \scriptstyle{\pm 0.03}$	$67.83 \scriptstyle{\pm 0.09}$	$68.02 \scriptstyle{\pm 0.06}$	$75.7 \scriptstyle{\pm 0.03}$	$63.89 \scriptstyle{\pm 0.02}$
<i>C</i> 3	C10	$77.53{\scriptstyle \pm 0.02}$	$77.55{\scriptstyle \pm 0.04}$	$77.51{\scriptstyle \pm 0.03}$	$67.23{\scriptstyle \pm 0.08}$	$71.61{\scriptstyle \pm 0.06}$	$77.19 \scriptstyle{\pm 0.02}$	$65.02 \scriptstyle{\pm 0.03}$
C3	C10	$76.98 \scriptstyle{\pm 0.02}$	$76.97 \scriptstyle{\pm 0.04}$	$76.69 \scriptstyle{\pm 0.04}$	$67.7 \scriptstyle{\pm 0.08}$	$69.57 \scriptstyle{\pm 0.1}$	$76.29 \scriptstyle{\pm 0.06}$	$64.7 \scriptstyle{\pm 0.02}$
C3	C10	$76.39 \scriptstyle{\pm 0.03}$	$76.38 \scriptstyle{\pm 0.03}$	$75.94{\scriptstyle \pm 0.04}$	$67.41{\scriptstyle \pm 0.14}$	$68.71 \scriptstyle{\pm 0.08}$	$75.65{\scriptstyle \pm 0.08}$	$64.39 \scriptstyle{\pm 0.02}$
C3	C10	$75.86{\scriptstyle \pm 0.03}$	$75.82 \scriptstyle{\pm 0.04}$	$75.26{\scriptstyle \pm 0.04}$	$68.1 \scriptstyle{\pm 0.21}$	$68.63{\scriptstyle \pm 0.14}$	$74.85{\scriptstyle \pm 0.15}$	$64.04{\scriptstyle \pm 0.03}$
C3	C11	$77.67{\scriptstyle \pm 0.03}$	$77.72{\scriptstyle \pm 0.05}$	$77.68{\scriptstyle \pm 0.05}$	$67.42{\scriptstyle \pm 0.05}$	$70.76{\scriptstyle \pm 0.15}$	$77.4{\scriptstyle \pm 0.04}$	$65.29 \scriptstyle{\pm 0.03}$
C3	C11	$77.17{\scriptstyle \pm 0.05}$	$77.18 \scriptstyle{\pm 0.04}$	$76.91 \scriptstyle{\pm 0.04}$	$68.15{\scriptstyle \pm 0.06}$	$69.16{\scriptstyle \pm 0.09}$	$76.91 \scriptstyle{\pm 0.06}$	$65.05{\scriptstyle \pm 0.03}$
C3	C11	$76.7 \scriptstyle{\pm 0.03}$	$76.75{\scriptstyle \pm 0.03}$	$76.27 \scriptstyle{\pm 0.03}$	$67.8 \scriptstyle{\pm 0.04}$	$68.29 \scriptstyle{\pm 0.09}$	$76.37 \scriptstyle{\pm 0.05}$	$64.75{\scriptstyle \pm 0.02}$

C3	C11	$76.34 \scriptstyle{\pm 0.03}$	$76.41 \scriptstyle{\pm 0.02}$	$75.82{\scriptstyle \pm 0.02}$	$68.23{\scriptstyle \pm 0.44}$	$68.53{\scriptstyle \pm 0.09}$	$75.75{\scriptstyle \pm 0.07}$	$64.38 \scriptstyle{\pm 0.02}$
C3	C13	$77.65{\scriptstyle \pm 0.03}$	$77.66{\scriptstyle \pm 0.04}$	$77.65{\scriptstyle \pm 0.08}$	$67.37 \scriptstyle{\pm 0.11}$	$70.85{\scriptstyle \pm 0.08}$	$77.46{\scriptstyle \pm 0.04}$	$65.42{\scriptstyle \pm 0.03}$
C3	C13	$77.18{\scriptstyle \pm 0.04}$	$77.22{\scriptstyle \pm 0.05}$	$76.94 \scriptstyle{\pm 0.02}$	$68.16{\scriptstyle \pm 0.14}$	$69.08 \scriptstyle{\pm 0.08}$	$76.87 \scriptstyle{\pm 0.07}$	$65.18{\scriptstyle \pm 0.02}$
C3	C13	$76.74 \scriptstyle{\pm 0.04}$	$76.77 \scriptstyle{\pm 0.04}$	$76.32 \scriptstyle{\pm 0.05}$	$67.98 \scriptstyle{\pm 0.08}$	$68.25{\scriptstyle \pm 0.06}$	$76.37 \scriptstyle{\pm 0.04}$	$64.89{\scriptstyle \pm 0.02}$
C3	C13	$76.32 \scriptstyle{\pm 0.02}$	$76.41{\scriptstyle \pm 0.05}$	$75.84 \scriptstyle{\pm 0.06}$	$68.48 \scriptstyle{\pm 0.18}$	$68.38 \scriptstyle{\pm 0.07}$	$75.74{\scriptstyle \pm 0.05}$	$64.57{\scriptstyle\pm0.02}$
C4	C7	$77.66{\scriptstyle \pm 0.04}$	$77.68 \scriptstyle{\pm 0.02}$	$77.68 \scriptstyle{\pm 0.05}$	$68.38 \scriptstyle{\pm 0.04}$	$70.09 \scriptstyle{\pm 0.21}$	$77.7{\scriptstyle \pm 0.03}$	$65.45{\scriptstyle\pm0.02}$
C4	C7	$77.14{\scriptstyle \pm 0.04}$	$77.18 \scriptstyle{\pm 0.05}$	$76.93 \scriptstyle{\pm 0.06}$	$68.38 \scriptstyle{\pm 0.08}$	$68.74 \scriptstyle{\pm 0.1}$	$77.24{\scriptstyle \pm 0.02}$	$65.13{\scriptstyle \pm 0.03}$
C4	C7	$76.78 \scriptstyle{\pm 0.02}$	$76.8 \scriptstyle{\pm 0.03}$	$76.32 \scriptstyle{\pm 0.06}$	$68.26{\scriptstyle \pm 0.05}$	$68.08 \scriptstyle{\pm 0.04}$	$76.76 \scriptstyle{\pm 0.01}$	$64.8 \scriptstyle{\pm 0.01}$
C4	<i>C</i> 7	$76.49 \scriptstyle{\pm 0.04}$	$76.52 \scriptstyle{\pm 0.05}$	$75.96 \scriptstyle{\pm 0.05}$	$68.73 \scriptstyle{\pm 0.45}$	$68.16{\scriptstyle \pm 0.08}$	$76.2 \scriptstyle{\pm 0.06}$	$64.41{\scriptstyle \pm 0.02}$
C4	C10	$77.55{\scriptstyle \pm 0.03}$	$77.56{\scriptstyle \pm 0.04}$	$77.52 \scriptstyle{\pm 0.06}$	$67.59 \scriptstyle{\pm 0.08}$	$71.28{\scriptstyle \pm 0.03}$	$77.39 \scriptstyle{\pm 0.04}$	$65.27 \scriptstyle{\pm 0.02}$
C4	C10	$76.97 \scriptstyle{\pm 0.02}$	$76.96{\scriptstyle \pm 0.03}$	$76.71{\scriptstyle \pm 0.03}$	$67.78 \scriptstyle{\pm 0.07}$	$69.51{\scriptstyle \pm 0.06}$	$76.7 \scriptstyle{\pm 0.08}$	$64.97 \scriptstyle{\pm 0.02}$
C4	C10	$76.44{\scriptstyle \pm 0.02}$	$76.41{\scriptstyle \pm 0.04}$	$75.96 \scriptstyle{\pm 0.05}$	$67.84 \scriptstyle{\pm 0.08}$	$68.85{\scriptstyle \pm 0.1}$	$75.98 \scriptstyle{\pm 0.06}$	$64.68 \scriptstyle{\pm 0.03}$
C4	C10	$75.98 \scriptstyle{\pm 0.04}$	$75.96 \scriptstyle{\pm 0.06}$	$75.29_{\pm0.08}$	$68.59 \scriptstyle{\pm 0.13}$	$68.78 \scriptstyle{\pm 0.15}$	$75.25{\scriptstyle \pm 0.06}$	$64.34 \scriptstyle{\pm 0.02}$
C4	C11	$77.64{\scriptstyle \pm 0.03}$	$77.71{\scriptstyle \pm 0.02}$	$77.7_{\pm0.05}$	$67.86{\scriptstyle \pm 0.07}$	$70.44{\scriptstyle \pm 0.14}$	$77.69 \scriptstyle{\pm 0.01}$	$65.69{\scriptstyle \pm 0.02}$
C4	C11	$77.13{\scriptstyle \pm 0.04}$	$77.15{\scriptstyle \pm 0.04}$	$76.94 \scriptstyle{\pm 0.05}$	$68.13{\scriptstyle \pm 0.13}$	$69.0 \scriptstyle{\pm 0.09}$	$77.25{\scriptstyle \pm 0.02}$	$65.43{\scriptstyle \pm 0.03}$
C4	C11	$76.73{\scriptstyle \pm 0.01}$	$76.77{\scriptstyle \pm 0.01}$	$76.31{\scriptstyle \pm 0.02}$	$68.43{\scriptstyle \pm 0.1}$	$68.39 \scriptstyle{\pm 0.06}$	$76.82 \scriptstyle{\pm 0.08}$	$65.13{\scriptstyle \pm 0.01}$
C4	C11	$76.49 \scriptstyle{\pm 0.01}$	$76.5 \scriptstyle{\pm 0.02}$	$75.9_{\pm0.06}$	$68.96 \scriptstyle{\pm 0.4}$	$68.6 \scriptstyle{\pm 0.11}$	$76.3 \scriptstyle{\pm 0.03}$	$64.79 \scriptstyle{\pm 0.02}$
C4	C13	$77.63{\scriptstyle \pm 0.03}$	$77.66{\scriptstyle \pm 0.07}$	$77.73{\scriptstyle \pm 0.02}$	$67.79 \scriptstyle{\pm 0.07}$	$70.48 \scriptstyle{\pm 0.13}$	$77.67{\scriptstyle \pm 0.05}$	$65.81{\scriptstyle \pm 0.02}$
C4	C13	$77.11{\scriptstyle \pm 0.04}$	$77.15{\scriptstyle \pm 0.04}$	$76.92 \scriptstyle{\pm 0.05}$	$68.24{\scriptstyle \pm 0.07}$	$68.96{\scriptstyle \pm 0.03}$	$77.24{\scriptstyle \pm 0.05}$	$65.55{\scriptstyle\pm0.02}$
C4	C13	$76.75{\scriptstyle \pm 0.03}$	$76.76{\scriptstyle \pm 0.03}$	$76.29 \scriptstyle{\pm 0.05}$	$68.55{\scriptstyle \pm 0.04}$	$68.35{\scriptstyle \pm 0.09}$	$76.82 \scriptstyle{\pm 0.03}$	$65.26{\scriptstyle \pm 0.01}$
C4	C13	$76.48 \scriptstyle{\pm 0.03}$	$76.49_{\pm0.02}$	$75.91{\scriptstyle \pm 0.03}$	$69.19{\scriptstyle \pm 0.34}$	$68.52 \scriptstyle{\pm 0.09}$	$76.24 \scriptstyle{\pm 0.06}$	$64.93 \scriptstyle{\pm 0.02}$
C4	C15	$77.35{\scriptstyle \pm 0.05}$	$77.36 \scriptstyle{\pm 0.11}$	$77.62 \scriptstyle{\pm 0.08}$	$66.37 \scriptstyle{\pm 0.07}$	$72.34 \scriptstyle{\pm 0.09}$	$77.3_{\pm0.03}$	$65.49{\scriptstyle \pm 0.02}$
C4	C15	$76.31{\scriptstyle \pm 0.07}$	$76.35 \scriptstyle{\pm 0.09}$	$76.29 \scriptstyle{\pm 0.19}$	$66.24{\scriptstyle \pm 0.07}$	$70.84 \scriptstyle{\pm 0.07}$	$76.57 \scriptstyle{\pm 0.07}$	$65.28 \scriptstyle{\pm 0.02}$
C4	C15	$75.4{\scriptstyle \pm 0.04}$	$75.46{\scriptstyle \pm 0.05}$	$74.93 \scriptstyle{\pm 0.07}$	$66.01{\scriptstyle \pm 0.04}$	$70.04 \scriptstyle{\pm 0.07}$	$75.8 \scriptstyle{\pm 0.04}$	$65.04{\scriptstyle\pm0.02}$
C4	C15	$74.85{\scriptstyle \pm 0.04}$	$74.8_{\pm0.06}$	$74.1{\scriptstyle \pm 0.1}$	$67.04{\scriptstyle \pm 0.15}$	$69.77 \scriptstyle{\pm 0.11}$	$75.04 \scriptstyle{\pm 0.02}$	$64.81{\scriptstyle \pm 0.02}$
C6	C7	$77.25{\scriptstyle \pm 0.16}$	$77.4_{\pm0.03}$	$77.2 \scriptstyle{\pm 0.03}$	$64.4{\scriptstyle \pm 0.04}$	$72.28{\scriptstyle \pm 0.11}$	$76.74 \scriptstyle{\pm 0.08}$	$62.59 \scriptstyle{\pm 0.03}$
C6	C7	$76.45{\scriptstyle \pm 0.09}$	$76.43{\scriptstyle \pm 0.06}$	$76.17 \scriptstyle{\pm 0.09}$	$64.88{\scriptstyle \pm 0.06}$	$70.06 \scriptstyle{\pm 0.09}$	$75.61 \scriptstyle{\pm 0.11}$	$62.31 \scriptstyle{\pm 0.03}$
C6	C7	$75.5{\scriptstyle \pm 0.07}$	$75.68 \scriptstyle{\pm 0.05}$	$75.17{\scriptstyle \pm 0.04}$	$65.08 \scriptstyle{\pm 0.08}$	$68.57 \scriptstyle{\pm 0.08}$	$74.84 \scriptstyle{\pm 0.06}$	$62.1{\scriptstyle \pm 0.02}$
C6	C7	$74.82 \scriptstyle{\pm 0.05}$	$74.91 \scriptstyle{\pm 0.06}$	$74.44{\scriptstyle \pm 0.05}$	$65.93 \scriptstyle{\pm 0.42}$	$67.96 \scriptstyle{\pm 0.06}$	$74.24{\scriptstyle \pm 0.09}$	$61.92 \scriptstyle{\pm 0.02}$
C6	C10	$77.33{\scriptstyle \pm 0.04}$	$77.32 \scriptstyle{\pm 0.02}$	$77.1 \scriptstyle{\pm 0.09}$	$60.69 \scriptstyle{\pm 0.07}$	$73.23{\scriptstyle \pm 0.04}$	$76.41{\scriptstyle \pm 0.09}$	$62.15{\scriptstyle \pm 0.02}$
C6	C10	$76.6 \scriptstyle{\pm 0.04}$	$76.67 \scriptstyle{\pm 0.07}$	$76.3 \scriptstyle{\pm 0.03}$	$61.48{\scriptstyle \pm 0.06}$	$70.8 \scriptstyle{\pm 0.11}$	$74.84 \scriptstyle{\pm 0.13}$	$61.74{\scriptstyle \pm 0.01}$
C6	C10	$75.75{\scriptstyle \pm 0.04}$	$75.86{\scriptstyle \pm 0.05}$	$75.37{\scriptstyle \pm 0.05}$	$62.64{\scriptstyle \pm 0.14}$	$68.97 \scriptstyle{\pm 0.07}$	$73.22{\scriptstyle \pm 0.07}$	$61.41{\scriptstyle \pm 0.02}$
C6	C10	$74.88{\scriptstyle \pm 0.04}$	$75.06 \scriptstyle{\pm 0.04}$	$74.46{\scriptstyle \pm 0.05}$	$64.37 \scriptstyle{\pm 0.69}$	$67.8 \scriptstyle{\pm 0.15}$	$72.34 \scriptstyle{\pm 0.11}$	$61.12{\scriptstyle \pm 0.01}$
<i>C7</i>	C8	$77.59 \scriptstyle{\pm 0.01}$	$77.62 \scriptstyle{\pm 0.01}$	$77.31{\scriptstyle \pm 0.04}$	$64.03{\scriptstyle \pm 0.05}$	$72.3{\scriptstyle \pm 0.04}$	$76.41{\scriptstyle \pm 0.16}$	$62.2 \scriptstyle{\pm 0.03}$
<i>C7</i>	C8	$77.0_{\pm0.02}$	$77.07{\scriptstyle \pm 0.03}$	$76.7 \scriptstyle{\pm 0.03}$	$64.45{\scriptstyle \pm 0.07}$	$70.0{\scriptstyle \pm 0.05}$	$75.17{\scriptstyle \pm 0.17}$	$61.91{\scriptstyle \pm 0.04}$
<i>C7</i>	C8	$76.27 \scriptstyle{\pm 0.02}$	$76.41{\scriptstyle \pm 0.05}$	$75.9_{\pm0.04}$	$64.77{\scriptstyle \pm 0.05}$	$68.45{\scriptstyle \pm 0.08}$	$74.22{\scriptstyle \pm 0.11}$	$61.7 \scriptstyle{\pm 0.03}$
<i>C7</i>	C8	$75.53{\scriptstyle \pm 0.03}$	$75.73{\scriptstyle \pm 0.05}$	$75.07{\scriptstyle \pm 0.05}$	$65.84 \scriptstyle{\pm 0.13}$	$67.96 \scriptstyle{\pm 0.09}$	$73.55{\scriptstyle \pm 0.04}$	$61.53{\scriptstyle \pm 0.03}$
<i>C7</i>	C10	$77.44{\scriptstyle \pm 0.02}$	$77.43{\scriptstyle \pm 0.02}$	$77.08 \scriptstyle{\pm 0.04}$	$64.61{\scriptstyle \pm 0.03}$	$72.39 \scriptstyle{\pm 0.04}$	$76.66 \scriptstyle{\pm 0.09}$	$62.36 \scriptstyle{\pm 0.03}$
<i>C</i> 7	C10	$76.7 \scriptstyle{\pm 0.02}$	$76.75{\scriptstyle \pm 0.02}$	$76.34 \scriptstyle{\pm 0.03}$	$64.77 \scriptstyle{\pm 0.09}$	$70.31{\scriptstyle \pm 0.15}$	$75.58 \scriptstyle{\pm 0.08}$	$62.07 \scriptstyle{\pm 0.03}$

<i>C7</i>	C10	$75.87 \scriptstyle{\pm 0.02}$	$75.96 \scriptstyle{\pm 0.02}$	$75.43{\scriptstyle \pm 0.04}$	$65.07 \scriptstyle{\pm 0.06}$	$68.72 \scriptstyle{\pm 0.12}$	$74.68 \scriptstyle{\pm 0.12}$	$61.88{\scriptstyle \pm 0.02}$
<i>C7</i>	C10	$75.03 \scriptstyle{\pm 0.04}$	$75.17 {\scriptstyle \pm 0.04}$	$74.54{\scriptstyle \pm 0.03}$	$66.17{\scriptstyle \pm 0.24}$	$68.16{\scriptstyle \pm 0.09}$	$74.12 \scriptstyle{\pm 0.04}$	$61.72 \scriptstyle{\pm 0.03}$
C7	C12	$77.65{\scriptstyle \pm 0.04}$	$77.68 \scriptstyle{\pm 0.05}$	$77.62{\scriptstyle \pm 0.04}$	$67.55{\scriptstyle \pm 0.07}$	$70.33{\scriptstyle \pm 0.16}$	$77.51{\scriptstyle \pm 0.04}$	$65.0{\scriptstyle \pm 0.02}$
<i>C7</i>	C12	$77.16{\scriptstyle \pm 0.02}$	$77.19 \scriptstyle{\pm 0.03}$	$76.89 \scriptstyle{\pm 0.02}$	$67.42 \scriptstyle{\pm 0.08}$	$68.68{\scriptstyle \pm 0.19}$	$77.03{\scriptstyle \pm 0.04}$	$64.68{\scriptstyle \pm 0.03}$
<i>C7</i>	C12	$76.73 \scriptstyle{\pm 0.03}$	$76.77 \scriptstyle{\pm 0.02}$	$76.34 \scriptstyle{\pm 0.03}$	$67.11{\scriptstyle \pm 0.04}$	$67.96{\scriptstyle \pm 0.05}$	$76.35 \scriptstyle{\pm 0.06}$	$64.34 \scriptstyle{\pm 0.02}$
<i>C</i> 7	C12	$76.37{\scriptstyle \pm 0.02}$	$76.42 \scriptstyle{\pm 0.04}$	$75.93{\scriptstyle \pm 0.05}$	$67.76 \scriptstyle{\pm 0.24}$	$68.09 \scriptstyle{\pm 0.11}$	$75.74 \scriptstyle{\pm 0.05}$	$63.92 \scriptstyle{\pm 0.02}$
<i>C7</i>	C14	$77.29 \scriptstyle{\pm 0.03}$	$77.33{\scriptstyle \pm 0.03}$	$77.08 \scriptstyle{\pm 0.07}$	$65.72 \scriptstyle{\pm 0.09}$	$71.38{\scriptstyle \pm 0.06}$	$76.57 \scriptstyle{\pm 0.04}$	$63.34 \scriptstyle{\pm 0.03}$
C7	C14	$76.57 \scriptstyle{\pm 0.03}$	$76.61 \scriptstyle{\pm 0.03}$	$76.26{\scriptstyle \pm 0.05}$	$66.01{\scriptstyle \pm 0.06}$	$69.13{\scriptstyle \pm 0.08}$	$75.69 \scriptstyle{\pm 0.07}$	$63.13{\scriptstyle \pm 0.01}$
C7	C14	$75.81{\scriptstyle \pm 0.03}$	$75.91{\scriptstyle \pm 0.03}$	$75.5{\scriptstyle \pm 0.03}$	$66.01{\scriptstyle \pm 0.07}$	$67.9 \scriptstyle{\pm 0.12}$	$75.03{\scriptstyle \pm 0.08}$	$62.95{\scriptstyle \pm 0.01}$
<i>C7</i>	C14	$75.22 \scriptstyle{\pm 0.06}$	$75.28 \scriptstyle{\pm 0.06}$	$74.87 \scriptstyle{\pm 0.06}$	$66.8 \scriptstyle{\pm 0.32}$	$67.38{\scriptstyle \pm 0.17}$	$74.56 \scriptstyle{\pm 0.09}$	$62.8 \scriptstyle{\pm 0.01}$
<i>C</i> 7	C15	$77.4_{\pm0.04}$	$77.47{\scriptstyle \pm 0.05}$	$77.32 \scriptstyle{\pm 0.04}$	$68.3 \scriptstyle{\pm 0.06}$	$69.35{\scriptstyle \pm 0.25}$	$77.5{\scriptstyle \pm 0.04}$	$65.28 \scriptstyle{\pm 0.01}$
<i>C7</i>	C15	$76.91{\scriptstyle \pm 0.03}$	$76.95 \scriptstyle{\pm 0.04}$	$76.61 \scriptstyle{\pm 0.06}$	$68.06 \scriptstyle{\pm 0.07}$	$68.34 \scriptstyle{\pm 0.1}$	$77.0{\scriptstyle \pm 0.03}$	$65.02 \scriptstyle{\pm 0.02}$
<i>C7</i>	C15	$76.59 \scriptstyle{\pm 0.03}$	$76.62 \scriptstyle{\pm 0.03}$	$76.18 \scriptstyle{\pm 0.05}$	$67.81 \scriptstyle{\pm 0.06}$	$67.87 \scriptstyle{\pm 0.09}$	$76.58 \scriptstyle{\pm 0.06}$	$64.72 \scriptstyle{\pm 0.02}$
<i>C7</i>	C15	$76.4_{\pm0.01}$	$76.41 {\scriptstyle \pm 0.01}$	$75.99{\scriptstyle \pm 0.03}$	$68.66{\scriptstyle \pm 0.19}$	$68.11{\scriptstyle \pm 0.12}$	$76.16 \scriptstyle{\pm 0.04}$	$64.34 \scriptstyle{\pm 0.02}$
C7	C16	$77.66{\scriptstyle \pm 0.04}$	$77.68 \scriptstyle{\pm 0.02}$	$77.59{\scriptstyle \pm 0.06}$	$68.1{\scriptstyle \pm 0.05}$	$70.15{\scriptstyle \pm 0.2}$	$77.63{\scriptstyle \pm 0.04}$	$65.33{\scriptstyle \pm 0.03}$
C7	C16	$77.16{\scriptstyle \pm 0.03}$	$77.19 \scriptstyle{\pm 0.04}$	$76.91{\scriptstyle \pm 0.03}$	$67.92 \scriptstyle{\pm 0.07}$	$68.74 \scriptstyle{\pm 0.14}$	$77.14{\scriptstyle \pm 0.03}$	$65.01{\scriptstyle \pm 0.02}$
C7	C16	$76.73 \scriptstyle{\pm 0.04}$	$76.77 \scriptstyle{\pm 0.05}$	$76.31{\scriptstyle \pm 0.03}$	$67.54 \scriptstyle{\pm 0.07}$	$67.98 \scriptstyle{\pm 0.04}$	$76.56 \scriptstyle{\pm 0.04}$	$64.65{\scriptstyle \pm 0.02}$
<i>C7</i>	C16	$76.39 \scriptstyle{\pm 0.02}$	$76.43 \scriptstyle{\pm 0.01}$	$75.88{\scriptstyle \pm 0.05}$	$68.26{\scriptstyle \pm 0.2}$	$68.09 \scriptstyle{\pm 0.09}$	$75.97 \scriptstyle{\pm 0.08}$	$64.25{\scriptstyle \pm 0.01}$
<i>C7</i>	C18	$77.37 \scriptstyle{\pm 0.03}$	$77.43{\scriptstyle \pm 0.02}$	$77.26{\scriptstyle \pm 0.02}$	$67.67{\scriptstyle \pm 0.07}$	$69.69{\scriptstyle \pm 0.14}$	$77.37{\scriptstyle \pm 0.03}$	$65.11{\scriptstyle \pm 0.04}$
<i>C7</i>	C18	$76.85{\scriptstyle \pm 0.02}$	$76.89 \scriptstyle{\pm 0.03}$	$76.56{\scriptstyle \pm 0.04}$	$67.6 \scriptstyle{\pm 0.06}$	$68.38{\scriptstyle \pm 0.11}$	$76.89 \scriptstyle{\pm 0.05}$	$64.87 \scriptstyle{\pm 0.03}$
C7	C18	$76.46{\scriptstyle \pm 0.01}$	$76.48 \scriptstyle{\pm 0.01}$	$76.06{\scriptstyle \pm 0.04}$	$67.29 \scriptstyle{\pm 0.04}$	$67.68 \scriptstyle{\pm 0.05}$	$76.46{\scriptstyle \pm 0.02}$	$64.64{\scriptstyle\pm0.02}$
C7	C18	$76.22{\scriptstyle \pm 0.01}$	$76.23 \scriptstyle{\pm 0.02}$	$75.74{\scriptstyle \pm 0.01}$	$68.13{\scriptstyle \pm 0.09}$	$67.76{\scriptstyle \pm 0.12}$	$76.09 \scriptstyle{\pm 0.03}$	$64.31{\scriptstyle \pm 0.03}$
C7	C20	$77.47{\scriptstyle \pm 0.01}$	$77.51{\scriptstyle \pm 0.03}$	$77.23{\scriptstyle \pm 0.03}$	$65.19 \scriptstyle{\pm 0.08}$	$71.72{\scriptstyle \pm 0.08}$	$76.78 \scriptstyle{\pm 0.04}$	$63.63{\scriptstyle \pm 0.03}$
C7	C20	$76.86 \scriptstyle{\pm 0.02}$	$76.91 \scriptstyle{\pm 0.03}$	$76.6 \scriptstyle{\pm 0.02}$	$65.43{\scriptstyle \pm 0.03}$	$69.32 \scriptstyle{\pm 0.07}$	$76.01 \scriptstyle{\pm 0.08}$	$63.44{\scriptstyle\pm0.03}$
C7	C20	$76.25{\scriptstyle \pm 0.04}$	$76.33{\scriptstyle \pm 0.03}$	$75.93{\scriptstyle \pm 0.05}$	$65.67 {\scriptstyle \pm 0.06}$	$68.05{\scriptstyle \pm 0.08}$	$75.38 \scriptstyle{\pm 0.08}$	$63.31{\scriptstyle \pm 0.02}$
<i>C7</i>	C20	$75.7_{\pm0.04}$	$75.82 \scriptstyle{\pm 0.02}$	$75.37 \scriptstyle{\pm 0.06}$	$66.17{\scriptstyle \pm 0.35}$	$67.66{\scriptstyle \pm 0.18}$	$74.93 \scriptstyle{\pm 0.12}$	$63.19 \scriptstyle{\pm 0.02}$
C7	C21	$77.66{\scriptstyle \pm 0.05}$	$77.68 \scriptstyle{\pm 0.04}$	$77.64{\scriptstyle \pm 0.04}$	$67.81 \scriptstyle{\pm 0.08}$	$70.25{\scriptstyle \pm 0.13}$	$77.57{\scriptstyle \pm 0.03}$	$65.23{\scriptstyle \pm 0.03}$
C7	C21	$77.12{\scriptstyle \pm 0.02}$	$77.19 \scriptstyle{\pm 0.03}$	$76.9_{\pm0.05}$	$67.7 \scriptstyle{\pm 0.04}$	$68.77{\scriptstyle \pm 0.11}$	$77.01{\scriptstyle \pm 0.01}$	$64.93{\scriptstyle \pm 0.02}$
C7	C21	$76.72 \scriptstyle{\pm 0.02}$	$76.77 \scriptstyle{\pm 0.04}$	$76.31{\scriptstyle \pm 0.04}$	$67.37 \scriptstyle{\pm 0.05}$	$68.0 \scriptstyle{\pm 0.03}$	$76.49 \scriptstyle{\pm 0.07}$	$64.59{\scriptstyle \pm 0.02}$
<i>C7</i>	C21	$76.38 \scriptstyle{\pm 0.03}$	$76.41 {\scriptstyle \pm 0.04}$	$75.89 \scriptstyle{\pm 0.04}$	$68.4 \scriptstyle{\pm 0.15}$	$68.09 \scriptstyle{\pm 0.08}$	$75.86 \scriptstyle{\pm 0.04}$	$64.16{\scriptstyle \pm 0.02}$
<i>C7</i>	C24	$77.46{\scriptstyle \pm 0.04}$	$77.51 \scriptstyle{\pm 0.04}$	$77.5{\scriptstyle \pm 0.1}$	$68.02 \scriptstyle{\pm 0.09}$	$70.27{\scriptstyle \pm 0.15}$	$77.54 \scriptstyle{\pm 0.02}$	$65.16{\scriptstyle \pm 0.03}$
C7	C24	$76.93{\scriptstyle \pm 0.02}$	$76.99 \scriptstyle{\pm 0.03}$	$76.69{\scriptstyle \pm 0.02}$	$68.03{\scriptstyle \pm 0.1}$	$68.72 \scriptstyle{\pm 0.09}$	$77.12{\scriptstyle \pm 0.04}$	$64.88 \scriptstyle{\pm 0.03}$
C7	C24	$76.56 \scriptstyle{\pm 0.04}$	$76.58 \scriptstyle{\pm 0.02}$	$76.11{\scriptstyle \pm 0.03}$	$68.03 \scriptstyle{\pm 0.04}$	$67.91{\scriptstyle \pm 0.05}$	$76.64 \scriptstyle{\pm 0.05}$	$64.56{\scriptstyle \pm 0.02}$
C7	C24	$76.29 \scriptstyle{\pm 0.04}$	$76.31 \scriptstyle{\pm 0.03}$	$75.73{\scriptstyle \pm 0.06}$	$68.45{\scriptstyle \pm 0.35}$	$67.96{\scriptstyle \pm 0.08}$	$76.18 \scriptstyle{\pm 0.07}$	$64.22{\scriptstyle \pm 0.02}$
<i>C7</i>	C26	$77.52 \scriptstyle{\pm 0.01}$	$77.52 \scriptstyle{\pm 0.03}$	$77.36{\scriptstyle \pm 0.06}$	$66.8 \scriptstyle{\pm 0.06}$	$70.73{\scriptstyle \pm 0.17}$	$77.36{\scriptstyle \pm 0.02}$	$64.93{\scriptstyle \pm 0.02}$
<i>C</i> 7	C26	$76.98 \scriptstyle{\pm 0.02}$	$77.01{\scriptstyle \pm 0.02}$	$76.68 \scriptstyle{\pm 0.03}$	$66.89 \scriptstyle{\pm 0.05}$	$69.02 \scriptstyle{\pm 0.04}$	$76.8 \scriptstyle{\pm 0.02}$	$64.64{\scriptstyle\pm0.02}$
<i>C</i> 7	C26	$76.53{\scriptstyle \pm 0.03}$	$76.57 \scriptstyle{\pm 0.03}$	$76.12 \scriptstyle{\pm 0.05}$	$66.97 \scriptstyle{\pm 0.06}$	$68.23 \scriptstyle{\pm 0.1}$	$76.34 \scriptstyle{\pm 0.04}$	64.36±0.02
<i>C</i> 7	C26	$76.15{\scriptstyle \pm 0.01}$	$76.2 \scriptstyle{\pm 0.01}$	$75.66{\scriptstyle \pm 0.02}$	$67.49 \scriptstyle{\pm 0.13}$	$68.38{\scriptstyle \pm 0.12}$	$75.86 \scriptstyle{\pm 0.05}$	$64.05{\scriptstyle \pm 0.02}$
C10	C12	$77.57{\scriptstyle \pm 0.05}$	$77.58 \scriptstyle{\pm 0.04}$	$77.53{\scriptstyle \pm 0.04}$	$67.3 \scriptstyle{\pm 0.03}$	$71.53{\scriptstyle \pm 0.05}$	$77.22{\scriptstyle \pm 0.05}$	$64.99 \scriptstyle{\pm 0.04}$

C10	C12	$76.96{\scriptstyle \pm 0.04}$	$76.97 \scriptstyle{\pm 0.03}$	$76.69 \scriptstyle{\pm 0.05}$	$67.7 \scriptstyle{\pm 0.09}$	$69.53{\scriptstyle \pm 0.05}$	$76.44{\scriptstyle \pm 0.07}$	$64.67{\scriptstyle \pm 0.02}$
C10	C12	$76.4 \scriptstyle{\pm 0.06}$	$76.38 \scriptstyle{\pm 0.06}$	$75.95{\scriptstyle \pm 0.08}$	$67.3 \scriptstyle{\pm 0.08}$	$68.71 \scriptstyle{\pm 0.1}$	$75.66{\scriptstyle \pm 0.1}$	$64.36{\scriptstyle \pm 0.01}$
C10	C12	$75.89{\scriptstyle \pm 0.03}$	$75.85{\scriptstyle \pm 0.02}$	$75.25{\scriptstyle \pm 0.03}$	$67.81 \scriptstyle{\pm 0.16}$	$68.66{\scriptstyle \pm 0.08}$	$74.95 \scriptstyle{\pm 0.02}$	$64.0{\scriptstyle \pm 0.02}$
C10	C14	$77.32{\scriptstyle \pm 0.04}$	$77.32 \scriptstyle{\pm 0.06}$	$77.02{\scriptstyle \pm 0.05}$	$61.88{\scriptstyle \pm 0.07}$	$72.64 \scriptstyle{\pm 0.06}$	$76.28 \scriptstyle{\pm 0.09}$	$62.85{\scriptstyle \pm 0.02}$
C10	C14	$76.58 \scriptstyle{\pm 0.03}$	$76.61 \scriptstyle{\pm 0.03}$	$76.23 \scriptstyle{\pm 0.06}$	$62.93 \scriptstyle{\pm 0.11}$	$70.2 \scriptstyle{\pm 0.1}$	$74.91 \scriptstyle{\pm 0.08}$	$62.58{\scriptstyle \pm 0.02}$
C10	C14	$75.67{\scriptstyle \pm 0.02}$	$75.72{\scriptstyle \pm 0.05}$	$75.27{\scriptstyle \pm 0.03}$	$64.4{\scriptstyle \pm 0.12}$	$68.61 \scriptstyle{\pm 0.11}$	$73.67 \scriptstyle{\pm 0.08}$	$62.35{\scriptstyle \pm 0.02}$
C10	C14	$74.79 \scriptstyle{\pm 0.05}$	$74.86 \scriptstyle{\pm 0.02}$	$74.33{\scriptstyle \pm 0.04}$	$65.61{\scriptstyle \pm 0.27}$	$68.22{\scriptstyle \pm 0.17}$	$73.02 \scriptstyle{\pm 0.05}$	$62.13{\scriptstyle \pm 0.02}$
C10	C15	$77.35{\scriptstyle \pm 0.04}$	$77.37{\scriptstyle \pm 0.03}$	$77.16{\scriptstyle \pm 0.03}$	$66.69 \scriptstyle{\pm 0.13}$	$70.76 \scriptstyle{\pm 0.1}$	$77.06 \scriptstyle{\pm 0.05}$	$65.07 \scriptstyle{\pm 0.03}$
C10	C15	$76.81{\scriptstyle \pm 0.02}$	$76.77{\scriptstyle \pm 0.02}$	$76.44{\scriptstyle \pm 0.05}$	$66.68{\scriptstyle \pm 0.11}$	$69.06{\scriptstyle \pm 0.09}$	$76.44{\scriptstyle \pm 0.04}$	$64.87{\scriptstyle \pm 0.02}$
C10	C15	$76.4 \scriptstyle{\pm 0.01}$	$76.34 \scriptstyle{\pm 0.02}$	$75.87 \scriptstyle{\pm 0.07}$	$67.26{\scriptstyle \pm 0.07}$	$68.52 \scriptstyle{\pm 0.03}$	$75.86 \scriptstyle{\pm 0.04}$	$64.62 \scriptstyle{\pm 0.02}$
C10	C15	$76.08 \scriptstyle{\pm 0.02}$	$76.07 \scriptstyle{\pm 0.06}$	$75.51{\scriptstyle \pm 0.07}$	$68.49 \scriptstyle{\pm 0.26}$	$68.72 \scriptstyle{\pm 0.1}$	$75.45{\scriptstyle \pm 0.05}$	$64.34{\scriptstyle \pm 0.02}$
C10	C16	$77.57{\scriptstyle \pm 0.04}$	$77.55{\scriptstyle \pm 0.07}$	$77.52 \scriptstyle{\pm 0.05}$	$67.53{\scriptstyle \pm 0.05}$	$71.42{\scriptstyle \pm 0.13}$	$77.27{\scriptstyle \pm 0.05}$	$65.14{\scriptstyle \pm 0.03}$
C10	C16	$77.0{\scriptstyle \pm 0.05}$	$77.0{\scriptstyle \pm 0.03}$	$76.74 \scriptstyle{\pm 0.05}$	$67.71 \scriptstyle{\pm 0.06}$	$69.48 \scriptstyle{\pm 0.08}$	$76.54 \scriptstyle{\pm 0.08}$	$64.83{\scriptstyle \pm 0.03}$
C10	C16	$76.46{\scriptstyle \pm 0.02}$	$76.46 \scriptstyle{\pm 0.03}$	$76.0 \scriptstyle{\pm 0.03}$	$67.24{\scriptstyle \pm 0.11}$	$68.74 \scriptstyle{\pm 0.17}$	$75.83 \scriptstyle{\pm 0.07}$	$64.51{\scriptstyle \pm 0.02}$
C10	C16	$75.99_{\pm0.04}$	$75.93 \scriptstyle{\pm 0.04}$	$75.34 \scriptstyle{\pm 0.04}$	$67.9 \scriptstyle{\pm 0.14}$	$68.81 \scriptstyle{\pm 0.09}$	$75.13{\scriptstyle \pm 0.04}$	$64.14{\scriptstyle \pm 0.02}$
C10	C17	$77.44{\scriptstyle \pm 0.03}$	$77.46{\scriptstyle \pm 0.03}$	$77.13{\scriptstyle \pm 0.05}$	$62.58 \scriptstyle{\pm 0.07}$	$72.84 \scriptstyle{\pm 0.07}$	$76.33{\scriptstyle \pm 0.07}$	$61.83{\scriptstyle \pm 0.03}$
C10	C17	$76.76{\scriptstyle \pm 0.02}$	$76.82 \scriptstyle{\pm 0.02}$	$76.44{\scriptstyle \pm 0.03}$	$62.22{\scriptstyle \pm 0.03}$	$70.55{\scriptstyle \pm 0.06}$	$74.96 \scriptstyle{\pm 0.12}$	$61.47{\scriptstyle \pm 0.03}$
C10	C17	$75.95{\scriptstyle \pm 0.03}$	$76.06 \scriptstyle{\pm 0.04}$	$75.58 \scriptstyle{\pm 0.04}$	$62.95{\scriptstyle \pm 0.08}$	$68.62 \scriptstyle{\pm 0.12}$	$73.71{\scriptstyle \pm 0.15}$	$61.22{\scriptstyle \pm 0.03}$
C10	C17	$75.1{\scriptstyle \pm 0.03}$	$75.22{\scriptstyle \pm 0.04}$	$74.68 \scriptstyle{\pm 0.07}$	$64.71 \scriptstyle{\pm 0.38}$	$67.83 \scriptstyle{\pm 0.16}$	$72.85{\scriptstyle \pm 0.16}$	$61.04 \scriptstyle{\pm 0.03}$
C10	C18	$77.33{\scriptstyle \pm 0.03}$	$77.31{\scriptstyle \pm 0.03}$	$77.19 \scriptstyle{\pm 0.05}$	$65.77{\scriptstyle\pm0.05}$	$70.81 \scriptstyle{\pm 0.07}$	$76.96 \scriptstyle{\pm 0.05}$	$64.89 \scriptstyle{\pm 0.02}$
C10	C18	$76.71{\scriptstyle \pm 0.03}$	$76.67 \scriptstyle{\pm 0.03}$	$76.37 \scriptstyle{\pm 0.05}$	$66.01{\scriptstyle \pm 0.13}$	$68.96{\scriptstyle \pm 0.09}$	$76.25 \scriptstyle{\pm 0.06}$	$64.7 \scriptstyle{\pm 0.02}$
C10	C18	$76.18{\scriptstyle \pm 0.02}$	$76.12 \scriptstyle{\pm 0.03}$	$75.68 \scriptstyle{\pm 0.05}$	$66.7 \scriptstyle{\pm 0.05}$	$68.19 \scriptstyle{\pm 0.1}$	$75.68 \scriptstyle{\pm 0.04}$	$64.5{\scriptstyle \pm 0.02}$
C10	C18	$75.82 \scriptstyle{\pm 0.05}$	$75.78 \scriptstyle{\pm 0.03}$	$75.19{\scriptstyle \pm 0.04}$	$68.07 \scriptstyle{\pm 0.23}$	$68.28 \scriptstyle{\pm 0.12}$	$75.32 \scriptstyle{\pm 0.06}$	$64.26{\scriptstyle \pm 0.03}$
C10	C20	$77.47{\scriptstyle \pm 0.03}$	$77.47_{\pm0.02}$	$77.17{\scriptstyle \pm 0.02}$	$61.01{\scriptstyle \pm 0.05}$	$72.91{\scriptstyle \pm 0.12}$	$76.4 \scriptstyle{\pm 0.11}$	$62.84 \scriptstyle{\pm 0.02}$
C10	C20	$76.79 \scriptstyle{\pm 0.02}$	$76.82 \scriptstyle{\pm 0.01}$	$76.47{\scriptstyle \pm 0.03}$	$61.87{\scriptstyle \pm 0.08}$	$70.54{\scriptstyle \pm 0.13}$	$74.97_{\pm0.06}$	$62.62{\scriptstyle \pm 0.01}$
C10	C20	$76.07 \scriptstyle{\pm 0.03}$	$76.15{\scriptstyle \pm 0.03}$	$75.68 \scriptstyle{\pm 0.05}$	$62.99 \scriptstyle{\pm 0.15}$	$68.73 \scriptstyle{\pm 0.09}$	$73.58 \scriptstyle{\pm 0.14}$	$62.43{\scriptstyle \pm 0.01}$
C10	C20	$75.31{\scriptstyle \pm 0.04}$	$75.43{\scriptstyle \pm 0.04}$	$74.84 \scriptstyle{\pm 0.03}$	$64.01{\scriptstyle \pm 0.52}$	$67.97{\scriptstyle \pm 0.14}$	$72.77{\scriptstyle \pm 0.14}$	$62.24{\scriptstyle \pm 0.01}$
C10	C21	$77.56{\scriptstyle \pm 0.04}$	$77.56 \scriptstyle{\pm 0.03}$	$77.54{\scriptstyle \pm 0.05}$	$67.47{\scriptstyle \pm 0.07}$	$71.45{\scriptstyle \pm 0.05}$	$77.27{\scriptstyle \pm 0.04}$	$65.15{\scriptstyle \pm 0.03}$
C10	C21	$76.99_{\pm0.02}$	$76.98 \scriptstyle{\pm 0.02}$	$76.71{\scriptstyle \pm 0.04}$	$67.81{\scriptstyle \pm 0.09}$	$69.49{\scriptstyle \pm 0.15}$	$76.49_{\pm0.04}$	$64.84{\scriptstyle \pm 0.02}$
C10	C21	$76.41{\scriptstyle \pm 0.04}$	$76.42 \scriptstyle{\pm 0.03}$	$76.01{\scriptstyle \pm 0.06}$	$67.36 \scriptstyle{\pm 0.1}$	$68.85{\scriptstyle \pm 0.07}$	$75.79_{\pm0.06}$	$64.53{\scriptstyle \pm 0.02}$
C10	C21	$75.97 \scriptstyle{\pm 0.04}$	$75.94_{\pm0.04}$	$75.38 \scriptstyle{\pm 0.07}$	$68.03{\scriptstyle \pm 0.23}$	$68.87{\scriptstyle \pm 0.15}$	$75.02 \scriptstyle{\pm 0.06}$	$64.18{\scriptstyle \pm 0.02}$
C10	C24	$77.38 \scriptstyle{\pm 0.06}$	$77.41{\scriptstyle \pm 0.03}$	$77.36 \scriptstyle{\pm 0.04}$	$66.78 \scriptstyle{\pm 0.1}$	$71.36{\scriptstyle \pm 0.13}$	$77.19 \scriptstyle{\pm 0.05}$	$64.91 \scriptstyle{\pm 0.02}$
C10	C24	$76.78 \scriptstyle{\pm 0.04}$	$76.79 \scriptstyle{\pm 0.03}$	$76.5 \scriptstyle{\pm 0.04}$	$67.16{\scriptstyle \pm 0.05}$	$69.33{\scriptstyle \pm 0.06}$	$76.46 \scriptstyle{\pm 0.09}$	$64.62{\scriptstyle \pm 0.02}$
C10	C24	$76.19 \scriptstyle{\pm 0.02}$	$76.17{\scriptstyle \pm 0.02}$	$75.7 \scriptstyle{\pm 0.03}$	$67.66{\scriptstyle \pm 0.12}$	$68.45{\scriptstyle \pm 0.11}$	$75.77{\scriptstyle \pm 0.05}$	$64.37 \scriptstyle{\pm 0.02}$
C10	C24	$75.68{\scriptstyle \pm 0.05}$	$75.67 \scriptstyle{\pm 0.06}$	$75.02{\scriptstyle \pm 0.05}$	$68.6{\scriptstyle \pm 0.29}$	$68.44{\scriptstyle \pm 0.07}$	$75.07 \scriptstyle{\pm 0.05}$	$64.09 \scriptstyle{\pm 0.02}$
C10	C26	$77.46{\scriptstyle \pm 0.05}$	$77.45{\scriptstyle \pm 0.03}$	$77.26{\scriptstyle \pm 0.06}$	$64.57{\scriptstyle \pm 0.24}$	$71.67{\scriptstyle \pm 0.06}$	$76.98 \scriptstyle{\pm 0.05}$	$64.72 \scriptstyle{\pm 0.04}$
C10	C26	$76.88 \scriptstyle{\pm 0.02}$	$76.87 \scriptstyle{\pm 0.03}$	$76.55{\scriptstyle \pm 0.04}$	$66.21{\scriptstyle \pm 0.17}$	$69.68 \scriptstyle{\pm 0.1}$	$76.2 \scriptstyle{\pm 0.08}$	$64.45{\scriptstyle \pm 0.01}$
C10	C26	$76.29 \scriptstyle{\pm 0.01}$	$76.31 \scriptstyle{\pm 0.04}$	$75.82 \scriptstyle{\pm 0.03}$	$67.17{\scriptstyle \pm 0.13}$	$68.68{\scriptstyle \pm 0.08}$	$75.47_{\pm0.13}$	$64.21{\scriptstyle \pm 0.01}$
C10	C26	$75.79 \scriptstyle{\pm 0.03}$	$75.8 \scriptstyle{\pm 0.03}$	$75.17{\scriptstyle \pm 0.07}$	$67.91 \scriptstyle{\pm 0.49}$	$68.72 \scriptstyle{\pm 0.14}$	$74.96 \scriptstyle{\pm 0.04}$	$63.97 \scriptstyle{\pm 0.02}$

C11	C12	$77.66{\scriptstyle \pm 0.05}$	$77.7_{\pm0.03}$	$77.67 \scriptstyle{\pm 0.06}$	$67.49 \scriptstyle{\pm 0.12}$	$70.76 \scriptstyle{\pm 0.1}$	$77.52 \scriptstyle{\pm 0.03}$	65.33 <sub>±0.03</sub>
C11	C12	$77.17{\scriptstyle \pm 0.01}$	$77.2{\scriptstyle \pm 0.04}$	$76.95{\scriptstyle \pm 0.03}$	$68.1 \scriptstyle{\pm 0.08}$	$68.99 \scriptstyle{\pm 0.11}$	$76.95{\scriptstyle \pm 0.03}$	$65.06{\scriptstyle \pm 0.02}$
C11	C12	$76.74 \scriptstyle{\pm 0.03}$	$76.79 \scriptstyle{\pm 0.03}$	$76.33{\scriptstyle \pm 0.03}$	$67.77{\scriptstyle \pm 0.06}$	$68.24 \scriptstyle{\pm 0.05}$	$76.43{\scriptstyle \pm 0.04}$	$64.75{\scriptstyle \pm 0.02}$
C11	C12	$76.39 \scriptstyle{\pm 0.02}$	$76.44{\scriptstyle \pm 0.01}$	$75.87{\scriptstyle \pm 0.02}$	$68.31 \scriptstyle{\pm 0.31}$	$68.45{\scriptstyle \pm 0.13}$	$75.82 \scriptstyle{\pm 0.03}$	$64.39 \scriptstyle{\pm 0.01}$
C11	C15	$77.34{\scriptstyle \pm 0.07}$	$77.4_{\pm0.03}$	$77.33{\scriptstyle \pm 0.12}$	$67.55{\scriptstyle \pm 0.05}$	$69.95{\scriptstyle \pm 0.11}$	$77.31{\scriptstyle \pm 0.06}$	$65.5{\scriptstyle \pm 0.01}$
C11	C15	$76.8 \scriptstyle{\pm 0.01}$	$76.84 \scriptstyle{\pm 0.03}$	$76.49 \scriptstyle{\pm 0.03}$	$67.66{\scriptstyle \pm 0.06}$	$68.55{\scriptstyle \pm 0.15}$	$76.79 \scriptstyle{\pm 0.03}$	$65.33{\scriptstyle \pm 0.02}$
C11	C15	$76.53{\scriptstyle \pm 0.01}$	$76.51 \scriptstyle{\pm 0.02}$	$76.05{\scriptstyle \pm 0.04}$	$67.91{\scriptstyle \pm 0.05}$	$68.01{\scriptstyle \pm 0.05}$	$76.38 \scriptstyle{\pm 0.02}$	$65.08 \scriptstyle{\pm 0.01}$
C11	C15	$76.3 \scriptstyle{\pm 0.02}$	$76.32 \scriptstyle{\pm 0.02}$	$75.8 \scriptstyle{\pm 0.03}$	$68.68{\scriptstyle \pm 0.36}$	$68.34 \scriptstyle{\pm 0.08}$	$76.03 \scriptstyle{\pm 0.01}$	$64.76 \scriptstyle{\pm 0.02}$
C11	C16	$77.65{\scriptstyle \pm 0.03}$	$77.73{\scriptstyle \pm 0.02}$	$77.69 \scriptstyle{\pm 0.04}$	$67.92 \scriptstyle{\pm 0.1}$	$70.63{\scriptstyle \pm 0.1}$	$77.62 \scriptstyle{\pm 0.03}$	$65.56{\scriptstyle \pm 0.03}$
C11	C16	$77.16{\scriptstyle \pm 0.03}$	$77.2 \scriptstyle{\pm 0.03}$	$76.97 \scriptstyle{\pm 0.03}$	$68.29 \scriptstyle{\pm 0.04}$	$69.06 \scriptstyle{\pm 0.06}$	$77.12{\scriptstyle \pm 0.04}$	$65.33{\scriptstyle \pm 0.01}$
C11	C16	$76.72 \scriptstyle{\pm 0.03}$	$76.75{\scriptstyle \pm 0.03}$	$76.32 \scriptstyle{\pm 0.04}$	$68.1 \scriptstyle{\pm 0.04}$	$68.34 \scriptstyle{\pm 0.11}$	$76.59 \scriptstyle{\pm 0.03}$	$65.01{\scriptstyle \pm 0.02}$
C11	C16	$76.4 \scriptstyle{\pm 0.04}$	$76.44{\scriptstyle \pm 0.03}$	$75.86{\scriptstyle \pm 0.03}$	$68.83{\scriptstyle \pm 0.3}$	$68.47 \scriptstyle{\pm 0.12}$	$76.1 \scriptstyle{\pm 0.03}$	$64.64{\scriptstyle \pm 0.01}$
C11	C18	$77.36{\scriptstyle \pm 0.04}$	$77.42 \scriptstyle{\pm 0.03}$	$77.31{\scriptstyle \pm 0.05}$	$66.63{\scriptstyle \pm 0.03}$	$70.05{\scriptstyle \pm 0.09}$	$77.19 \scriptstyle{\pm 0.03}$	$65.34{\scriptstyle\pm0.02}$
C11	C18	$76.75{\scriptstyle \pm 0.02}$	$76.81 \scriptstyle{\pm 0.03}$	$76.52 \scriptstyle{\pm 0.03}$	$67.01{\scriptstyle \pm 0.05}$	$68.62 \scriptstyle{\pm 0.05}$	$76.69 \scriptstyle{\pm 0.03}$	$65.18{\scriptstyle \pm 0.02}$
C11	C18	$76.35{\scriptstyle \pm 0.03}$	$76.38 \scriptstyle{\pm 0.03}$	$75.95{\scriptstyle \pm 0.04}$	$67.52 \scriptstyle{\pm 0.03}$	$67.87 \scriptstyle{\pm 0.06}$	$76.3 \scriptstyle{\pm 0.03}$	$65.01{\scriptstyle \pm 0.02}$
C11	C18	$76.11{\scriptstyle \pm 0.02}$	$76.16{\scriptstyle \pm 0.02}$	$75.65{\scriptstyle \pm 0.03}$	$68.39 \scriptstyle{\pm 0.22}$	$68.07 \scriptstyle{\pm 0.09}$	$75.97 \scriptstyle{\pm 0.04}$	$64.76{\scriptstyle \pm 0.03}$
C11	C21	$77.66{\scriptstyle \pm 0.06}$	$77.71{\scriptstyle \pm 0.03}$	$77.68 \scriptstyle{\pm 0.03}$	$67.63{\scriptstyle \pm 0.12}$	$70.67 \scriptstyle{\pm 0.17}$	$77.54 \scriptstyle{\pm 0.05}$	$65.5{\scriptstyle \pm 0.04}$
C11	C21	$77.15{\scriptstyle \pm 0.04}$	$77.18 \scriptstyle{\pm 0.03}$	$76.91 \scriptstyle{\pm 0.04}$	$68.2 \scriptstyle{\pm 0.04}$	$69.04 \scriptstyle{\pm 0.08}$	$77.06 \scriptstyle{\pm 0.04}$	$65.25{\scriptstyle \pm 0.02}$
C11	C21	$76.72 \scriptstyle{\pm 0.03}$	$76.78 \scriptstyle{\pm 0.04}$	$76.33{\scriptstyle \pm 0.04}$	$67.98 \scriptstyle{\pm 0.05}$	$68.34 \scriptstyle{\pm 0.09}$	$76.55{\scriptstyle \pm 0.04}$	$64.96{\scriptstyle \pm 0.02}$
C11	C21	$76.37 \scriptstyle{\pm 0.03}$	$76.45{\scriptstyle \pm 0.03}$	$75.86 \scriptstyle{\pm 0.06}$	$68.8 \scriptstyle{\pm 0.05}$	$68.53{\scriptstyle \pm 0.12}$	$76.02 \scriptstyle{\pm 0.05}$	$64.6{\scriptstyle \pm 0.02}$
C11	C24	$77.46{\scriptstyle \pm 0.06}$	$77.5{\scriptstyle \pm 0.03}$	$77.51{\scriptstyle \pm 0.06}$	$67.23{\scriptstyle \pm 0.16}$	$70.64 \scriptstyle{\pm 0.13}$	$77.48 \scriptstyle{\pm 0.03}$	$65.43{\scriptstyle \pm 0.02}$
C11	C24	$76.89{\scriptstyle \pm 0.02}$	$76.94 \scriptstyle{\pm 0.03}$	$76.68 \scriptstyle{\pm 0.06}$	$67.55{\scriptstyle \pm 0.07}$	$68.98{\scriptstyle \pm 0.07}$	$77.04 \scriptstyle{\pm 0.04}$	$65.17{\scriptstyle \pm 0.01}$
C11	C24	$76.47{\scriptstyle \pm 0.03}$	$76.52 \scriptstyle{\pm 0.03}$	$76.02 \scriptstyle{\pm 0.05}$	$68.28 \scriptstyle{\pm 0.13}$	$68.14{\scriptstyle \pm 0.1}$	$76.64 \scriptstyle{\pm 0.05}$	$64.91{\scriptstyle \pm 0.02}$
C11	C24	$76.23{\scriptstyle \pm 0.04}$	$76.24 \scriptstyle{\pm 0.04}$	$75.65{\scriptstyle \pm 0.02}$	$69.08 \scriptstyle{\pm 0.44}$	$68.18 \scriptstyle{\pm 0.06}$	$76.22 \scriptstyle{\pm 0.06}$	$64.58{\scriptstyle \pm 0.03}$
C11	C26	$77.48{\scriptstyle \pm 0.03}$	$77.51 \scriptstyle{\pm 0.04}$	$77.37_{\pm0.04}$	$66.31 {\scriptstyle \pm 0.08}$	$71.01{\scriptstyle \pm 0.08}$	$77.24{\scriptstyle \pm 0.02}$	$65.13{\scriptstyle \pm 0.03}$
C11	C26	$76.92 \scriptstyle{\pm 0.02}$	$76.95{\scriptstyle \pm 0.02}$	$76.64 \scriptstyle{\pm 0.02}$	$66.89 \scriptstyle{\pm 0.04}$	$69.1{\scriptstyle \pm 0.1}$	$76.7 \scriptstyle{\pm 0.05}$	$64.88{\scriptstyle \pm 0.02}$
C11	C26	$76.43{\scriptstyle \pm 0.02}$	$76.47{\scriptstyle \pm 0.03}$	$76.01{\scriptstyle \pm 0.03}$	$67.41{\scriptstyle \pm 0.13}$	$68.32 \scriptstyle{\pm 0.03}$	$76.23 \scriptstyle{\pm 0.04}$	$64.64{\scriptstyle \pm 0.01}$
C11	C26	$76.07 \scriptstyle{\pm 0.04}$	$76.07 \scriptstyle{\pm 0.03}$	$75.52{\scriptstyle \pm 0.03}$	$67.98 \scriptstyle{\pm 0.13}$	$68.54 \scriptstyle{\pm 0.04}$	$75.83_{\pm0.04}$	$64.35{\scriptstyle \pm 0.01}$
C12	C13	$77.65{\scriptstyle \pm 0.03}$	$77.7{\scriptstyle \pm 0.05}$	$77.65{\scriptstyle \pm 0.06}$	$67.51 \scriptstyle{\pm 0.08}$	$70.65{\scriptstyle \pm 0.18}$	$77.48 \scriptstyle{\pm 0.04}$	$65.45{\scriptstyle \pm 0.04}$
C12	C13	$77.17{\scriptstyle \pm 0.04}$	$77.2 \scriptstyle{\pm 0.03}$	$76.96{\scriptstyle \pm 0.03}$	$68.17 \scriptstyle{\pm 0.06}$	$68.97 \scriptstyle{\pm 0.08}$	$76.93 \scriptstyle{\pm 0.07}$	$65.2 \scriptstyle{\pm 0.02}$
C12	C13	$76.76{\scriptstyle \pm 0.03}$	$76.78 \scriptstyle{\pm 0.03}$	$76.34 \scriptstyle{\pm 0.05}$	$67.89 \scriptstyle{\pm 0.08}$	$68.26{\scriptstyle \pm 0.08}$	$76.45{\scriptstyle \pm 0.08}$	$64.92 \scriptstyle{\pm 0.03}$
C12	C13	$76.37 \scriptstyle{\pm 0.03}$	$76.44{\scriptstyle \pm 0.01}$	$75.88{\scriptstyle \pm 0.05}$	$68.31 \scriptstyle{\pm 0.43}$	$68.29 \scriptstyle{\pm 0.12}$	$75.85{\scriptstyle \pm 0.08}$	$64.57{\scriptstyle \pm 0.02}$
C13	C15	$77.3_{\pm0.04}$	$77.34{\scriptstyle \pm 0.05}$	$77.28 \scriptstyle{\pm 0.06}$	$67.41{\scriptstyle \pm 0.04}$	$69.8 \scriptstyle{\pm 0.07}$	$77.22{\scriptstyle \pm 0.06}$	$65.59{\scriptstyle \pm 0.03}$
C13	C15	$76.77{\scriptstyle \pm 0.02}$	$76.78 \scriptstyle{\pm 0.03}$	$76.48 \scriptstyle{\pm 0.03}$	$67.6 \scriptstyle{\pm 0.07}$	$68.45{\scriptstyle \pm 0.08}$	$76.72 \scriptstyle{\pm 0.06}$	$65.42{\scriptstyle \pm 0.03}$
C13	C15	$76.47 \scriptstyle{\pm 0.04}$	$76.46{\scriptstyle \pm 0.01}$	$76.01{\scriptstyle \pm 0.03}$	$67.91 \scriptstyle{\pm 0.08}$	$68.05{\scriptstyle \pm 0.07}$	$76.31 \scriptstyle{\pm 0.06}$	$65.21{\scriptstyle \pm 0.02}$
C13	C15	$76.3{\scriptstyle \pm 0.03}$	$76.29 \scriptstyle{\pm 0.05}$	$75.82 \scriptstyle{\pm 0.06}$	$68.83{\scriptstyle \pm 0.08}$	$68.38{\scriptstyle \pm 0.05}$	$76.03 \scriptstyle{\pm 0.05}$	$64.92 \scriptstyle{\pm 0.02}$
C13	C16	$77.65{\scriptstyle \pm 0.03}$	$77.71{\scriptstyle \pm 0.03}$	$77.69 \scriptstyle{\pm 0.06}$	$67.91{\scriptstyle \pm 0.07}$	$70.63{\scriptstyle \pm 0.11}$	$77.6 \scriptstyle{\pm 0.01}$	$65.67 \scriptstyle{\pm 0.03}$
C13	C16	$77.16{\scriptstyle \pm 0.02}$	$77.18 \scriptstyle{\pm 0.02}$	$76.98 \scriptstyle{\pm 0.05}$	$68.35{\scriptstyle \pm 0.07}$	$69.04 \scriptstyle{\pm 0.08}$	$77.11{\scriptstyle \pm 0.08}$	$65.44{\scriptstyle \pm 0.03}$
C13	C16	$76.74 \scriptstyle{\pm 0.02}$	$76.78 \scriptstyle{\pm 0.04}$	$76.33{\scriptstyle \pm 0.04}$	$68.15{\scriptstyle \pm 0.05}$	$68.27 \scriptstyle{\pm 0.08}$	$76.64 \scriptstyle{\pm 0.06}$	$65.16{\scriptstyle \pm 0.01}$

C13	C16	$76.41{\scriptstyle \pm 0.04}$	$76.46 \scriptstyle{\pm 0.04}$	$75.85{\scriptstyle \pm 0.05}$	$68.68{\scriptstyle \pm 0.42}$	$68.45{\scriptstyle \pm 0.08}$	$76.13{\scriptstyle \pm 0.06}$	$64.81{\scriptstyle \pm 0.03}$
C13	C18	$77.34 \scriptstyle{\pm 0.03}$	$77.37{\scriptstyle \pm 0.01}$	$77.27{\scriptstyle \pm 0.05}$	$66.54 \scriptstyle{\pm 0.05}$	$70.13{\scriptstyle \pm 0.13}$	$77.15{\scriptstyle \pm 0.04}$	$65.41{\scriptstyle \pm 0.02}$
C13	C18	$76.77{\scriptstyle \pm 0.04}$	$76.78 \scriptstyle{\pm 0.02}$	$76.49 \scriptstyle{\pm 0.04}$	$67.04 \scriptstyle{\pm 0.09}$	$68.59 \scriptstyle{\pm 0.05}$	$76.66 \scriptstyle{\pm 0.08}$	$65.28 \scriptstyle{\pm 0.02}$
C13	C18	$76.35{\scriptstyle \pm 0.03}$	$76.35{\scriptstyle \pm 0.02}$	$75.98 \scriptstyle{\pm 0.04}$	$67.53 \scriptstyle{\pm 0.07}$	$67.87 \scriptstyle{\pm 0.07}$	$76.19 \scriptstyle{\pm 0.05}$	$65.12{\scriptstyle \pm 0.02}$
C13	C18	$76.11{\scriptstyle \pm 0.02}$	$76.14 \scriptstyle{\pm 0.04}$	$75.61{\scriptstyle \pm 0.05}$	$68.33{\scriptstyle \pm 0.2}$	$68.06 \scriptstyle{\pm 0.15}$	$75.95{\scriptstyle \pm 0.03}$	$64.9 \scriptstyle{\pm 0.02}$
C13	C21	$77.65{\scriptstyle \pm 0.03}$	$77.72 \scriptstyle{\pm 0.06}$	$77.72{\scriptstyle \pm 0.04}$	$67.65{\scriptstyle \pm 0.12}$	$70.66{\scriptstyle \pm 0.1}$	$77.56 \scriptstyle{\pm 0.02}$	$65.61{\scriptstyle \pm 0.02}$
C13	C21	$77.16{\scriptstyle \pm 0.05}$	$77.18 \scriptstyle{\pm 0.03}$	$76.94 \scriptstyle{\pm 0.05}$	$68.28 \scriptstyle{\pm 0.06}$	$69.02 \scriptstyle{\pm 0.09}$	$77.07 \scriptstyle{\pm 0.06}$	$65.35{\scriptstyle \pm 0.02}$
C13	C21	$76.74 \scriptstyle{\pm 0.04}$	$76.78 \scriptstyle{\pm 0.02}$	$76.33{\scriptstyle \pm 0.04}$	$68.13{\scriptstyle \pm 0.02}$	$68.31{\scriptstyle \pm 0.06}$	$76.54 \scriptstyle{\pm 0.07}$	$65.1{\scriptstyle \pm 0.02}$
C13	C21	$76.4 \scriptstyle{\pm 0.05}$	$76.45{\scriptstyle \pm 0.03}$	$75.86{\scriptstyle \pm 0.04}$	$68.54 \scriptstyle{\pm 0.45}$	$68.47 \scriptstyle{\pm 0.07}$	$75.97 \scriptstyle{\pm 0.07}$	$64.75{\scriptstyle \pm 0.02}$
C13	C24	$77.45{\scriptstyle \pm 0.04}$	$77.52{\scriptstyle \pm 0.04}$	$77.53{\scriptstyle \pm 0.02}$	$67.22{\scriptstyle \pm 0.09}$	$70.57 \scriptstyle{\pm 0.11}$	$77.46 \scriptstyle{\pm 0.06}$	$65.53{\scriptstyle \pm 0.02}$
C13	C24	$76.88 \scriptstyle{\pm 0.02}$	$76.91{\scriptstyle \pm 0.03}$	$76.7 {\scriptstyle \pm 0.05}$	$67.59 \scriptstyle{\pm 0.06}$	$68.9 \scriptstyle{\pm 0.08}$	$77.02 \scriptstyle{\pm 0.04}$	$65.3{\scriptstyle \pm 0.01}$
C13	C24	$76.48 \scriptstyle{\pm 0.04}$	$76.51 \scriptstyle{\pm 0.04}$	$76.0 \scriptstyle{\pm 0.06}$	$68.33{\scriptstyle \pm 0.08}$	$68.13{\scriptstyle \pm 0.05}$	$76.65 {\scriptstyle \pm 0.06}$	$65.03{\scriptstyle \pm 0.01}$
C13	C24	$76.23{\scriptstyle \pm 0.04}$	$76.24 \scriptstyle{\pm 0.04}$	$75.58{\scriptstyle \pm 0.04}$	$69.0{\scriptstyle \pm 0.43}$	$68.21{\scriptstyle \pm 0.13}$	$76.18 \scriptstyle{\pm 0.04}$	$64.73{\scriptstyle \pm 0.01}$
C13	C26	$77.47{\scriptstyle \pm 0.02}$	$77.51{\scriptstyle \pm 0.03}$	$77.37 \scriptstyle{\pm 0.04}$	$66.1 \scriptstyle{\pm 0.15}$	$71.0{\scriptstyle \pm 0.08}$	$77.16 \scriptstyle{\pm 0.06}$	$65.16{\scriptstyle \pm 0.01}$
C13	C26	$76.91{\scriptstyle \pm 0.05}$	$76.94 \scriptstyle{\pm 0.04}$	$76.63{\scriptstyle \pm 0.05}$	$66.74 \scriptstyle{\pm 0.16}$	$69.15{\scriptstyle \pm 0.06}$	$76.55{\scriptstyle \pm 0.04}$	$64.95{\scriptstyle \pm 0.01}$
C13	C26	$76.4_{\pm0.04}$	$76.43 \scriptstyle{\pm 0.04}$	$75.99 \scriptstyle{\pm 0.04}$	$67.46{\scriptstyle \pm 0.08}$	$68.36 \scriptstyle{\pm 0.08}$	$76.15{\scriptstyle \pm 0.06}$	$64.7 \scriptstyle{\pm 0.02}$
C13	C26	$76.03 \scriptstyle{\pm 0.03}$	$76.02 \scriptstyle{\pm 0.04}$	$75.41{\scriptstyle \pm 0.03}$	$68.35{\scriptstyle \pm 0.24}$	$68.41{\scriptstyle \pm 0.06}$	$75.76 \scriptstyle{\pm 0.05}$	$64.43{\scriptstyle \pm 0.01}$

 $\hbox{ Table 14: Bag Level Statistics of all the Groupings formed using Criteo CTR Dataset (Emboldened: Used for $\operatorname{Training}$) }$ 

Col1	Col2	No. bags created	No. bags after clipping	% Inst. after clipping	Mean bag size	Stddev of bag sizes
C1	-	1443	1261	0.7	256.16	386.61
C3	-	175781	39052	18.42	216.17	316.89
C4	-	128509	38802	21.68	256.11	359.9
C7	-	11930	7839	12.39	724.69	636.25
C8	-	629	531	0.34	295.24	446.88
C10	-	41224	20252	17.01	384.92	482.64
C11	-	5160	2519	4.57	832.04	683.76
C12	-	174835	39444	18.79	218.32	318.82
C13	-	3175	1221	2.98	1120.01	684.56
C15	-	11254	6514	7.28	512.67	569
C16	-	165206	40109	20.06	229.24	334.09
C18	-	4605	2623	3.32	580.78	607.85
C19	-	2017	1300	1.99	701.55	651.27
C21	-	172322	39781	19.28	222.14	322.1
C24	-	56456	21694	14.66	309.88	421.33
C26	-	43356	17702	11.57	299.58	404.4
C1	C2	144029	11999	9.12	348.43	463.68
C1	C3	1986996	47251	22.36	216.96	318.6
C1	C4	1807068	58010	28.87	228.13	328.8
C1	C5	4852	4274	2.27	243.02	370.43
C1	C6	9950	2075	1.53	337.95	461.16
C1	C7	724000	55937	37.91	310.69	417.54
C1	C8	6577	5828	2.95	232.16	362.12
C1	C9	3005	1501	0.86	261.47	391.39
C1	C10	1034267	55528	32.44	267.81	374.19

C1	C11	421601	38117	27.5	330.67	441.68
C1	C12	1998608	48523	23.07	217.95	320.44
C1	C13	334925	32966	24.27	337.48	448.48
C1	C14	16449	2503	1.87	341.7	462.37
C1	C15	614530	39530	26.63	308.8	418.5
C1	C16	1992989	52671	25.52	222.14	324.99
C1	C17	12199	2245	1.7	346.25	460.77
C1	C18	365498	25570	18.07	324.03	435.59
C1	C19	144901	10476	7.18	314.3	423.13
C1	C20	5772	1732	1.26	332.59	460.3
C1	C21	2003740	50168	23.93	218.63	320.6
C1	C22	7269	1895	1.18	285.31	422.19
C1	C23	13043	2353	1.76	343.42	465.82
C1	C24	1062954	44816	24.81	253.74	359.8
C1	C25	23208	3126	2.34	342.44	458.17
C1	C26	816802	34315	18.37	245.35	349.16
C2	C3	645467	40900	19.63	219.98	321.84
C2	C4	588748	44692	24.03	246.51	351.32
C2	C5	41463	5606	4.9	400.34	505.1
C2	C6	4834	1907	2.85	684.3	653.76
C2	C7	444591	78261	48.74	285.51	377.68
C2	C8	73020	7884	6.42	373.27	480.22
C2	C10	945374	75614	41.23	249.98	345.32
C2	C11	221445	53308	39.09	336.11	431.53
C2	C12	649357	41375	19.97	221.23	322.15
C2	C13			34.87	353.59	
C2	C13	162788 2102	<b>45206</b> 850	1.53	824.67	<b>446.07</b> 693.24
C2	C15	11390	6516	7.28		568.97
					512.53	
C2	C16	664651	43198	21.66	229.8	334.93
C2	C17	4855	2646	3.93	681.16	614.67
C2	C18	4631	2624	3.32	580.59	607.81
C2	C19	43411	10084	7.49	340.45	449.13
C2	C21	658369	42128	20.57	223.84	325.78
C2	C22	4337	1579	1.96	567.74	610.32
C2	C23	5080	2523	3.49	633.74	611.09
C2	C24	344266	31123	19.15	282.09	397.8
C2	C25	5228	1275	1.32	475.44	564.53
C2	C26	247348	24100	14.25	271.12	381.53
C3	C4	247003	55817	26.21	215.23	310.73
C3	C5	1114179	43934	20.88	217.81	318.81
C3	C6	844001	43641	20.62	216.6	316.98
<i>C</i> 3	<i>C</i> 7	7358757	80788	37.88	214.92	310.29
C3	C8	1438370	45282	21.51	217.78	319.66
C3	C9	309182	40293	19.2	218.42	320.38
C3	C10	7699949	71467	32	205.27	300.03
<i>C</i> 3	C11	5826125	73331	35.78	223.64	324.41
C3	C12	187130	39997	18.82	215.65	316.49
<i>C</i> 3	C13	5313650	70587	34.78	225.86	328.16
C3	C14	413784	40592	19.43	219.46	322.47
C3	C15	1076734	48427	26.22	248.23	363.96
C3	C16	228945	48449	21.91	207.32	303.14
C3	C17	1082770	45864	22.1	220.88	325.63
C3	C18	726224	43469	22.2	234.16	346.86
C3	C19	483684	41188	19.99	222.47	327.54

C3	C20	346464	39600	18.8	217.58	316.56
C3	C21	205311	42537	19.54	210.52	309.43
C3	C22	561157	41869	19.95	218.46	323.34
C3	C23	898234	44976	21.41	218.17	318.12
C3	C24	229746	54447	27.12	228.34	329.83
C3	C25	352479	40796	19.45	218.52	318.79
C3	C26	406506	53753	26.8	228.57	329.43
C4	C5	955570	51305	26.41	235.97	336.72
C4	C6	649962	53352	27.1	232.83	332.09
C4	C7	7408443	103144	43.82	194.74	275.28
C4	C8	1264446	54197	27.55	233.03	334.98
C4	C9	230748	42003	22.99	250.9	353.24
C4	C10	8060081	86205	36.08	191.88	273.47
C4	C11	5628943	96009	44.42	212.1	299.69
C4	C12	245809	55816	26.26	215.67	311.09
C4	C13	5060557	93015	43.86	216.13	306.73
C4	C14	311943	47208	24.98	242.56	342.57
C4	C15	969150	56468	31.06	252.18	360.88
C4	C16	230280	49211	23.8	221.65	323.65
C4	C17	825745	56219	28.55	232.81	334.87
C4	C18	628441	47904	26.35	252.14	360.8
C4	C19	682269	44217	23.23	240.81	343.11
C4	C20	262150	43501	23.37	246.24	347.36
C4	C21	242560	54642	25.65	215.17	309.81
C4	C22	436550	46518	24.77	244.09	348.14
C4	C23	686712	54106	27.73	234.96	333.37
C4	C24	177482	45078	24.31	247.24	350.87
C4	C25	259638	43224	23.8	252.44	356.34
C4	C26	325526	49851	26.9	247.37	351.63
C5	C6	2260	579	0.51	401.17	511.77
C5	C7	290810	37354	29.42	360.98	463.2
C5	C8	2870	2486	1.44	265.84	406.85
C5	C10	480175	42678	27.35	293.75	398.83
C5	C11	159530	22921	19.1	381.99	488.02
C5	C12	1116548	44853	21.39	218.6	318.78
C5	C13	122621	18931	16.14	390.76	494.88
C5	C14	3934	780	0.68	399.88	504.78
C5	C15	235816	25697	19.44	346.74	454.78
C5	C16	1096716	47775	23.45	224.99	326.23
C5	C17	2619	649	0.57	403.67	512.2
C5	C18	128596	15061	12.02	366	472.77
C5	C19	53803	6342	5.04	364.25	467.44
C5	C21	1114287	46016	22.18	220.94	321.83
C5	C23	2904	698	0.62	404.87	524.76
C5	C24	517424	36088	21.14	268.51	375.4
C5	C25	5983	1066	0.91	390.25	492.66
C5	C26	401151	28221	16.01	260.12	365.26
C6	<i>C</i> 7	82996	38449	35.84	427.31	492.33
C6	C8	4482	1006	0.82	371.25	477.59
C6	C10	235940	46981	31.8	310.24	411.03
C6	C11	38136	18249	21.92	550.51	575.83
C6	C12	840420	44685	21.2	217.45	318.9
C6	C13	25706	13586	17.92	604.75	595.34
C6	C15	70477	21774	19.65	413.78	509.4

C6	C16	808500	47935	23.52	224.89	324.94
C6	C18	31408	10996	10.79	449.9	531.49
C6	C19	14898	6625	6.02	416.53	489.81
C6	C21	833932	46083	21.94	218.28	317.68
C6	C24	301823	37787	22.33	270.9	377.4
C6	C26	238487	30115	17.26	262.65	372.55
C7	C8	436540	45042	33.37	339.57	446.24
C7	C9	11932	7842	12.4	724.75	636.39
<i>C</i> 7	C10	238182	56575	40.52	328.31	428.64
C7	C11	17182	10090	14.47	657.49	620.35
<i>C</i> 7	C12	7437839	84716	39.24	212.34	304.78
C7	C13	12348	7840	12.39	724.6	636.25
<i>C</i> 7	C14	91450	38685	34.97	414.38	491.63
<i>C</i> 7	C15	2885460	123209	53.78	200.1	280.57
<i>C</i> 7	C16	7589473	94444	41.84	203.06	287.73
C7	C17	40660	21577	24.25	515.12	550.29
<i>C</i> 7	C18	1770225	104806	51.31	224.44	314.1
C7	C19	1417980	41919	29.7	324.83	446.6
<i>C</i> 7	C20	47371	30420	31.85	479.96	523.93
<i>C</i> 7	C21	7515688	88970	40.43	208.31	297.62
C7	C22	70043	24036	23.42	446.7	517.49
C7	C23	69312	24818	23.79	439.47	519.91
<i>C</i> 7	C24	5036272	103413	46.89	207.86	294.56
C7	C25	166138	26949	25.82	439.26	523.34
<i>C</i> 7	C26	3804785	71088	35.56	229.28	335.78
C8	C9	1331	666	0.44	301.59	445.21
C8	C10	672470	48179	29.58	281.42	386.29
C8	C11	246919	28835	22.65	360.15	468.25
C8	C12	1443335	46342	22.08	218.43	319.62
C8	C13	192815	24342	19.56	368.4	476.4
C8	C14	7603	1321	1.05	364.99	472.07
C8	C15	360202	31235	22.42	329.01	437.19
C8	C16	1426019	49809	24.34	224	325.98
C8	C17	5354	1163	0.95	374.7	489.44
C8	C18	204516	19086	14.39	345.67	453.35
C8	C19	83464	7972	5.88	338.4	444.15
C8	C20	2516	798	0.63	360.99	467.7
C8	C21	1442803	47665	22.87	219.92	320.34
C8	C22	3359	901	0.65	330.91	475.51
C8	C23	5847	1206	0.99	376.07	492.87
C8	C24	709532	39791	22.66	261.1	366.7
C8	C25	11146	1738	1.41	371.65	483.72
C8	C26	548366	30787	17.03	253.52	358.22
C9	C10	57586	23958	19.2	367.44	466.48
C9	C11	6317	3221	5.71	812.21	679.5
C9	C12	307826	40753	19.57	220.16	321.14
C9	C13	4085	1765	3.98	1033.66	690.28
C9	C15	22903	10022	10.06	459.94	537.52
C9	C16	293126	42011	20.92	228.26	332.12
C9	C18	9681	4547	5.06	509.69	566.6
C9	C19	4237	2214	2.6	538.05	582.85
C9	C21	304213	41192	20.05	223.11	322.92
C9	C24	104354	25184	16.51	300.58	411.1
C9	C26	79650	20247	12.76	288.85	394.88
20	220	. 7000	Z0Z 17	12.70	200.00	574.00

C10	C11	91642	33364	27.97	384.27	480.8
C10	C12	7813021	73831	32.78	203.52	296.05
C10	C13	70927	29424	24.97	389.02	485.56
C10	C14	265775	47774	32.11	308.12	412
C10	C15	3893598	102841	44.66	199.07	283.28
C10	C16	8081277	79973	34.12	195.6	280.63
C10	C17	212092	44463	30.74	316.96	419.23
C10	C18	2524716	90181	42.31	215.05	305.56
C10	C19	1736492	48288	28.12	266.92	378.75
C10	C20	160915	41714	30	329.68	433.6
C10	C21	7935189	76455	33.32	199.78	288.52
C10	C22	169631	33712	24.05	327.08	430.99
C10	C23	196907	38464	27.12	323.17	423.14
C10	C24	5740783	87116	38.29	201.48	285.8
C10	C25	283759	37913	26.43	319.56	425.56
C10	C26	4449999	65658	31.38	219.1	319.86
C11	C12	5873140	76545	37.53	224.75	324.16
C11	C13	5460	2521	4.57	830.67	683.58
C11	C14	40358	19527	21.42	502.94	556.55
C11	C15	1847996	110386	53.39	221.71	306.51
C11	C16	5919824	85995	41.47	221.08	315.6
C11	C17	31753	16992	20.57	554.93	576.07
C11	C18	1088147	87394	47.51	249.22	344.12
C11	C19	947216	31892	20.29	291.63	426.76
C11	C20	20474	12946	18.01	637.83	604.71
C11	C21	5913565	80683	39.4	223.86	322.08
C11	C22	33530	12068	13.13	498.66	559.33
C11	C23	30567	13330	13.9	478.04	553.47
C11	C24	3654197	91578	45.3	226.75	319.09
C11	C25	91831	14952	14.43	442.27	545.98
C11	C26	2775118	63466	31.4	226.78	329.92
C12	C13	5350294	73654	36.56	227.52	329.92
C12	C13	410926	41573	19.85	218.85	329.00
C12	C14	1078982	49466	26.56	246.12	361.67
C12	C15	227478	48044	21.84	208.34	304.65
C12	C17	1078501	46908	22.61	220.91	324.81
C12	C17					344.19
		728462	44143 41677	22.46	233.28	
C12	C19	489684		20.36 19.11	223.94	329.07
C12	C20	346040 201953	40127	19.51	218.34	316.26
C12	C21		41802		213.92	313.62
C12	C22	559523	42652	20.45	219.76	324.27
C12	C23	894488	46019	21.95	218.66	318.19
C12	C24	228628	54766	27.35	228.93	329.94
C12	C25	351278	41326	19.84	220.07	319.52
C12	C26	406749	54177	27.06	229	329.34
C13	C14	26418	14778	17.58	545.39	576.63
C13	C15	1541997	103804	52.44	231.6	320.76
C13	C16	5369689	82839	40.64	224.87	321.63
C13	C17	21711	13065	17.24	605.06	594.38
C13	C18	891380	80044	45.09	258.23	354.54
C13	C19	814645	29681	18.26	282.07	416.78
C13	C20	12667	8879	14.33	740	625.94
C13						
C13	C21 C22	<b>5379799</b> 23085	<b>77621</b> 8892	<b>38.45</b> 10.41	<b>227.05</b> 536.5	<b>327.39</b> 583.78

C13	C23	20835	10425	11.47	504.4	567.35
C13	C24	3231274	87527	44.17	231.32	326.29
C13	C25	69825	11776	11.75	457.51	559.89
C13	C26	2466154	61128	30.4	227.99	332.29
C14	C15	11281	6532	7.31	512.76	568.76
C14	C16	393993	44415	22.19	229.03	332.96
C14	C18	9799	5079	6.02	543.16	584.07
C14	C19	20339	6913	5.89	390.4	477.7
C14	C21	409726	42492	20.66	222.92	322.38
C14	C24	150980	30844	19.48	289.49	392.99
C14	C26	113197	23964	14.63	279.87	386.91
C15	C16	1092948	53050	28.67	247.75	359.24
C15	C17	90598	28410	24.63	397.42	493.15
C15	C18	12255	6521	7.29	512.29	568.84
C15	C19	186732	25897	18.35	324.82	434.28
C15	C20	12824	7268	8.37	528.03	581.62
C15	C21	1093512	50874	27.26	245.6	359.28
C15	C22	56802	15626	14.28	418.99	513.2
C15	C23	79514	22941	19.83	396.22	489.02
C15	C24	591651	43783	27.07	283.46	394.29
C15	C25	29235	9819	9.98	466.04	541.56
C15	C26	431970	36836	23.9	297.37	411.98
C16	C17	1028310	50610	24.88	225.31	328.36
C16	C18	727988	46323	24.31	240.57	350.21
C16	C19	592668	42843	21.45	229.46	335.21
C16	C20	331688	42038	20.78	226.66	327.87
C16	C21	220892	45463	21.16	213.33	311.16
C16	C22	535479	44618	22.28	228.89	334.42
C16	C23	852691	49312	24.22	225.11	323.37
C16	C24	218175	53197	26.54	228.67	330.42
C16	C25	337787	42815	21.46	229.76	332.85
C16	C26	388938	53940	27.25	231.58	334.5
C17	C18	38523	14374	13.84	441.28	518.96
C17	C19	17150	7252	5.98	378.04	462.68
C17	C21	1065077	48331	23.37	221.64	325.22
C17	C24	383364	41263	24.18	268.65	376.64
C17	C26	293309	31763	17.97	259.39	366.12
C18	C19	59982	13650	11.21	376.48	484.6
C18	C20	5016	2769	3.57	590.95	613.21
C18	C21	734247	45194	23.09	234.21	343.82
C18	C22	25833	7794	7.63	448.62	531.88
C18	C23	36318	12199	11.79	442.94	518.85
C18	C24	361722	33658	21.14	287.85	403.88
C18	C25	11302	3962	4.47	516.88	575.34
C18	C26	252997	26993	17.63	299.37	414.88
C19	C20	5946	3305	3.68	510.17	546.43
C19	C21	515626	42198	20.78	225.76	329.07
C19	C22	12243	3893	3.69	434.23	512.33
C19	C23	18121	6530	5.64	395.95	478.38
C19	C24	513765	30953	18.5	273.92	386.6
C19	C25	31248	7260	5.92	374.09	483.47
C19	C26	519124	25569	14.06	252.04	357.66
C20	C21	342773	40942	19.74	220.99	319.39
C20	C24	122667	27766	17.58	290.31	397.66

C20	C26	79271	21542	13.37	284.52	390.22
C21	C22	553344	43555	21.03	221.35	324.7
C21	C23	885098	47266	22.74	220.57	319.3
C21	C24	225892	54751	27.33	228.84	327.83
C21	C25	348750	42006	20.41	222.77	322.11
C21	C26	403280	54611	27.32	229.35	329.42
C22	C24	207779	29960	18.7	286.2	396.64
C22	C26	162373	23738	14.33	276.8	383.56
C23	C24	326117	38494	22.7	270.28	373.29
C23	C26	246190	29727	17.06	263.12	365.1
C24	C25	141933	26882	17.68	301.46	413.97
C24	C26	193330	30432	20.05	302.07	412.59
C25	C26	96107	21524	13.86	295.26	402.75
C2	-	554	130	0.29	1012.17	693.33
C5	-	305	238	0.17	328.15	449.85
C6	-	19	5	0.01	918.6	709.03
C14	_	27	2	0	1095	562
C17	-	10	1	0	1292	0
C22	-	18	5	0	193.4	155.81
C23	_	15	1	0	62	0
C25	_	86	24	0.02	304.54	269.11
C2	C9	1287	452	0.76	766.81	682.5
C2	C20	787	189	0.37	904.18	672.73
C5	C9	654	312	0.24	349.6	474.05
C5	C20	1220	441	0.39	403.24	526.74
C5	C22	1713	471	0.37	360.37	478.7
C6	C22	48	16	0.02	580.5	548.02
C6	C14	304	89	0.11	579.75	678.32
	C17		44	0.03		332.98
C6	C20	164 75		0.03	317.89	546.47
C6			24		534.54	
C6	C22	111	27	0.04	593.22	587.68
C6	C23	208	50	0.06	528.42	527.49
C6	C25	711	186	0.26	631.13	649.91
C9	C14	68	18	0.03	790.28	749.69
C9	C17	28	10	0.02	893.8	730.07
C9	C20	12	3	0.01	1145.33	535.07
C9	C22	46	10	0.01	548.9	454.85
C9	C23	40	11	0.02	672.18	709.77
C9	C25	206	57	0.07	580.17	655.06
C14	C17	238	79	0.17	966.99	656.28
C14	C20	80	13	0.02	624.23	582.95
C14	C22	294	96	0.13	641.21	680.65
C14	C23	197	61	0.11	827.28	746.54
C14	C25	744	214	0.27	577.49	595
C17	C20	40	4	0	323	128.08
C17	C22	153	34	0.04	530.21	477.38
C17	C23	135	23	0.02	480.09	573.73
C17	C25	719	194	0.31	738.04	703.07
C20	C22	67	13	0.03	899.38	755.05
C20	C23	55	5	0.01	1095.6	398.26
C20	C25	251	61	0.09	648.51	730.95
C22	C23	192	46	0.06	634.89	603.13
C22	C25	592	174	0.2	522.01	557.59

Table 15: Bag Level Statistics of all the Groupings with Criteo SSCL (Emboldened : Used for Training)

Col1	Col2	No. Bags created	No. Bags after clipping	% Inst. after clipping	Mean bag size	Stddev of Label Prop.
Ĉ1	-	11	3	0.12	672.33	5.01
Ĉ2	-	5	0	0.0		
Ĉ3	-	6402	1627	21.29	226.74	11.71
$\tilde{C}4$	-	15	7	0.38	939.43	8.28
Õ5	-	7723	2095	28.84	238.55	13.29
Õ6	-	22	2	0.15	1277.0	9.22
Ĉ7	-	155	72	3.0	722.43	8.24
Õ8	-	823	465	14.11	525.95	8.27
<del>Č</del> 9	-	1108	599	14.89	430.74	7.79
$\tilde{C}10$	-	562	309	5.36	300.55	8.15
Õ11	-	127	59	0.89	260.75	7.65
Õ12	-	2	0	0.0		
Õ13	-	18	8	0.35	756.88	9.67
Õ14	-	36564	2171	13.27	105.88	12.12
Õ15	-	30941	2315	15.7	117.5	12.64
Õ16	-	281	155	7.23	808.63	16.21
Õ17	-	908	0	0.0		
Ĉ1	Ĉ2	35	18	0.68	652.94	5.19
Ĉ1	ĈЗ	9015	1633	21.04	223.23	11.75
Ĉ1	Õ4	52	24	0.78	563.08	7.53
Ĉ1	Õ5	10122	2162	29.44	235.91	13.32
Õ1	Õ6	119	49	2.01	712.33	10.41
Õ1	Õ7	552	249	7.54	524.98	10.0
Õ1	Õ8	2190	765	18.71	423.87	9.11
Õ1	Ĉ9	2746	820	16.75	353.92	8.8
Õ1	Õ10	1397	356	5.44	264.62	8.84
Õ1	Õ11	310	71	0.94	229.0	7.98
Õ1	Õ12	13	3	0.12	672.33	5.01
Õ1	Õ13	51	18	0.58	562.33	8.98
Õ1	Õ14	38831	2155	13.41	107.78	12.13
Õ1	Õ15	32056	2304	15.77	118.62	12.65
Õ1	Õ16	507	276	11.24	705.9	15.11
Õ1	Õ17	1094	3	0.12	671.67	5.03
Ĉ2	Ĉ3	16126	1918	24.35	220.01	12.92
Ĉ2	Ĉ4	44	17	0.48	487.18	8.13
<b>Ĉ</b> 2	<b>Č</b> 5	20431	2571	30.26	203.91	12.47
Ĉ2	Ĉ6	68	17	0.86	874.41	7.11
Ĉ2	Ĉ7	455	254	8.96	610.93	7.98
Ĉ2	Ĉ8	2381	966	21.75	390.13	8.23
Ĉ2	Ĉ9	3162	1075	20.76	334.67	7.97
Ĉ2	Ĉ10	1595	480	6.37	229.85	8.21
Ĉ2	Ĉ11	357	88	0.87	170.8	8.49
Ĉ2	Ĉ12	7	0	0.0	0.0	
Ĉ2	Č13	55	18	0.6	580.11	7.79
Ĉ2	Č14	91053	1345	7.44	95.81	12.66
Ĉ2	Č15	77798	1585	9.46	103.36	13.43
Ĉ2	Č16	836	502	17.8	614.43	15.31
Ĉ2	Č17	913	0	0.0		
02	C17	710	J	0.0		

Ĉ3	$\tilde{C}4$	10781	1658	20.54	214.61	11.81
<b>Č3</b>	<b>Č</b> 5	127205	2564	32.82	221.79	12.4
Ĉ3	Ĉ6	20137	2041	28.93	245.62	10.8
Ĉ3	Õ7	41986	2495	29.14	202.34	10.48
<b>Ĉ</b> 3	<b>Č8</b>	74496	2669	31.34	203.48	11.33
Ĉ3	Õ9	67902	2220	28.72	224.19	11.89
Ĉ3	Õ10	29689	1765	23.05	226.28	11.71
Ĉ3	Õ11	10619	1631	21.41	227.4	11.81
Ĉ3	Õ12	6405	1627	21.29	226.74	11.71
Ĉ3	Õ13	6610	1650	21.59	226.77	11.76
Ĉ3	Õ14	253470	1948	21.36	189.96	13.16
Ĉ3	Õ15	253230	1805	20.19	193.82	14.11
<b>Ĉ</b> 3	<b>Č16</b>	6716	1830	31.09	294.38	12.91
Ĉ3	Õ17	9940	1619	21.11	225.93	11.71
$\tilde{C}4$	Õ5	11673	2234	29.68	230.19	13.14
$\tilde{C}4$	Õ6	125	40	1.96	849.3	8.66
$\tilde{C}4$	Ĉ7	584	231	7.26	544.23	9.62
$\tilde{C}4$	Õ8	2217	798	18.82	408.75	8.95
$\tilde{C}4$	Õ9	2733	833	17.11	355.84	8.51
$\tilde{C}4$	Õ10	1383	388	5.79	258.75	8.72
$\tilde{C}4$	<b>Č</b> 11	323	80	1.19	258.8	8.14
$\tilde{C}4$	Õ12	17	7	0.38	939.43	8.28
Ĉ4	Õ13	63	28	1.04	643.0	8.84
$\tilde{C}4$	Õ14	39238	2156	13.45	108.12	12.12
$\tilde{C}4$	Õ15	32914	2269	15.63	119.4	12.71
$\tilde{C}4$	Õ16	598	326	12.41	659.57	14.98
Ĉ4	Õ17	1150	7	0.38	936.57	8.27
<b>Õ</b> 5	<b>Ĉ</b> 6	14013	2275		230.63	13.41
Õ <b>5</b> Õ <b>5</b>	<b>Č6</b> <b>Č7</b>	14013 21235	2275 2578	30.28	230.63 237.24	13.41 13.21
<b>Č</b> 5	<b>Ĉ</b> 7	21235				
Ĉ5 Ĉ5	Ĉ <b>7</b> Ĉ <b>8</b>	21235 34080	2578	30.28 35.3	237.24	13.21
<b>Č</b> 5	<b>Ĉ</b> 7	21235	2578 2976	30.28 35.3 36.87	237.24 214.65	13.21 12.45
<ul><li>Č5</li><li>Č5</li><li>Č5</li><li>Č5</li></ul>	<ul><li>Č7</li><li>Č8</li><li>Č9</li><li>Č10</li></ul>	21235 34080 31571	2578 2976 2858	30.28 35.3 36.87 34.08 29.61	237.24 214.65 206.6	13.21 12.45 12.9
Č5 Č5 Č5	<ul> <li>Č7</li> <li>Č8</li> <li>Č9</li> <li>Č10</li> <li>Č11</li> </ul>	21235 34080 31571 16712	2578 2976 2858 2279	30.28 35.3 36.87 34.08	237.24 214.65 206.6 225.11	13.21 12.45 12.9 13.17
<ul><li>C5</li><li>C5</li><li>C5</li><li>C5</li><li>C5</li><li>C5</li></ul>	<ul> <li>Č7</li> <li>Č8</li> <li>Č9</li> <li>Č10</li> <li>Č11</li> <li>Č12</li> </ul>	21235 34080 31571 16712 9387	2578 2976 2858 2279 2110	30.28 35.3 36.87 34.08 29.61 28.73	237.24 214.65 206.6 225.11 235.94 238.63	13.21 12.45 12.9 13.17 13.28
<ul><li>C5</li><li>C5</li><li>C5</li><li>C5</li><li>C5</li></ul>	Ĉ7 Ĉ8 Ĉ9 Ĉ10 Ĉ11 Ĉ12 Ĉ13	21235 34080 31571 16712 9387 7727	2578 2976 2858 2279 2110 2094	30.28 35.3 36.87 34.08 29.61 28.73 28.84	237.24 214.65 206.6 225.11 235.94	13.21 12.45 12.9 13.17 13.28 13.28
Ĉ5 Ĉ5 Ĉ5 Ĉ5 Ĉ5 Ĉ5 Ĉ5	Ĉ7 Ĉ8 Ĉ9 Ĉ10 Ĉ11 Ĉ12 Ĉ13	21235 34080 31571 16712 9387 7727 12055	2578 2976 2858 2279 2110 2094 2220	30.28 35.3 36.87 34.08 29.61 28.73 28.84 29.69	237.24 214.65 206.6 225.11 235.94 238.63 231.7	13.21 12.45 12.9 13.17 13.28 13.28
<ul><li>Č5</li><li>Č5</li><li>Č5</li><li>Č5</li><li>Č5</li><li>Č5</li></ul>	Ĉ7 Ĉ8 Ĉ9 Ĉ10 Ĉ11 Ĉ12 Ĉ13	21235 34080 31571 16712 9387 7727 12055 60148	2578 2976 2858 2279 2110 2094 2220 3194	30.28 35.3 36.87 34.08 29.61 28.73 28.84 29.69 25.05	237.24 214.65 206.6 225.11 235.94 238.63 231.7 135.92	13.21 12.45 12.9 13.17 13.28 13.28 13.35 13.14
Č5 Č5 Č5 Č5 Č5 Č5 Č5 Č5	Ĉ7 Ĉ8 Ĉ9 Ĉ10 Ĉ11 Ĉ12 Ĉ13 Ĉ14	21235 34080 31571 16712 9387 7727 12055 60148 49226	2578 2976 2858 2279 2110 2094 2220 3194 3189	30.28 35.3 36.87 34.08 29.61 28.73 28.84 29.69 25.05 23.33	237.24 214.65 206.6 225.11 235.94 238.63 231.7 135.92 126.74	13.21 12.45 12.9 13.17 13.28 13.28 13.35 13.14
Ĉ5 Ĉ5 Ĉ5 Ĉ5 Ĉ5 Ĉ5 Ĉ5 Ĉ5 Ĉ5	Ĉ7 Ĉ8 Ĉ9 Ĉ10 Ĉ11 Ĉ12 Ĉ13 Ĉ14 Ĉ15	21235 34080 31571 16712 9387 7727 12055 60148 49226 15402	2578 2976 2858 2279 2110 2094 2220 3194 3189 2396	30.28 35.3 36.87 34.08 29.61 28.73 28.84 29.69 25.05 23.33 34.41	237.24 214.65 206.6 225.11 235.94 238.63 231.7 135.92 126.74 248.85	13.21 12.45 12.9 13.17 13.28 13.28 13.35 13.14 13.41
Č5 Č5 Č5 Č5 Č5 Č5 Č5 Č5 Č5 Č5	Ĉ7 Ĉ8 Ĉ9 Ĉ10 Ĉ11 Ĉ12 Ĉ13 Ĉ14 Ĉ15 Ĉ16	21235 34080 31571 16712 9387 7727 12055 60148 49226 15402	2578 2976 2858 2279 2110 2094 2220 3194 3189 2396 2087	30.28 35.3 36.87 34.08 29.61 28.73 28.84 29.69 25.05 23.33 34.41 28.72	237.24 214.65 206.6 225.11 235.94 238.63 231.7 135.92 126.74 248.85 238.46	13.21 12.45 12.9 13.17 13.28 13.28 13.35 13.14 13.41 13.56
Č5 Č	Ĉ7 Ĉ8 Ĉ9 Ĉ10 Ĉ11 Ĉ12 Ĉ13 Ĉ14 Ĉ15 Ĉ16	21235 34080 31571 16712 9387 7727 12055 60148 49226 15402 10612 164	2578 2976 2858 2279 2110 2094 2220 3194 3189 2396 2087 74	30.28 35.3 36.87 34.08 29.61 28.73 28.84 29.69 25.05 23.33 34.41 28.72 3.02	237.24 214.65 206.6 225.11 235.94 238.63 231.7 135.92 126.74 248.85 238.46 706.57	13.21 12.45 12.9 13.17 13.28 13.28 13.35 13.14 13.41 13.56 13.23 8.33
Č5 Č6 Č5 Č6	Ĉ7 Ĉ8 Ĉ9 Ĉ10 Ĉ11 Ĉ12 Ĉ13 Ĉ14 Ĉ15 Ĉ16 Ĉ17 Ĉ7	21235 34080 31571 16712 9387 7727 12055 60148 49226 15402 10612 164 842	2578 2976 2858 2279 2110 2094 2220 3194 3189 2396 2087 74 470	30.28 35.3 36.87 34.08 29.61 28.73 28.84 29.69 25.05 23.33 34.41 28.72 3.02 14.24	237.24 214.65 206.6 225.11 235.94 238.63 231.7 135.92 126.74 248.85 238.46 706.57 525.16	13.21 12.45 12.9 13.17 13.28 13.28 13.35 13.14 13.41 13.56 13.23 8.33 8.25
Ĉ5 Ĉ5 Ĉ5 Ĉ5 Ĉ5 Ĉ5 Ĉ5 Ĉ5 Ĉ5 Ĉ5 Ĉ5 Ĉ6	Ĉ7 Ĉ8 Ĉ9 Ĉ10 Ĉ11 Ĉ12 Ĉ13 Ĉ14 Ĉ15 Ĉ16 Č17 Ĉ7	21235 34080 31571 16712 9387 7727 12055 60148 49226 15402 10612 164 842 1132	2578 2976 2858 2279 2110 2094 2220 3194 3189 2396 2087 74 470 603	30.28 35.3 36.87 34.08 29.61 28.73 28.84 29.69 25.05 23.33 34.41 28.72 3.02 14.24 15.07	237.24 214.65 206.6 225.11 235.94 238.63 231.7 135.92 126.74 248.85 238.46 706.57 525.16 432.9	13.21 12.45 12.9 13.17 13.28 13.28 13.35 13.14 13.41 13.56 13.23 8.33 8.25 7.8
Ĉ5 Ĉ5 Ĉ5 Ĉ5 Ĉ5 Ĉ5 Ĉ5 Ĉ5 Ĉ5 Ĉ5 Ĉ5 Ĉ6 Ĉ6	Ĉ7 Ĉ8 Ĉ9 Ĉ10 Ĉ11 Ĉ12 Ĉ13 Ĉ14 Ĉ15 Ĉ16 Ĉ17 Ĉ7 Ĉ8 Ĉ9 Ĉ10	21235 34080 31571 16712 9387 7727 12055 60148 49226 15402 10612 164 842 1132 583	2578 2976 2858 2279 2110 2094 2220 3194 3189 2396 2087 74 470 603 311	30.28 35.3 36.87 34.08 29.61 28.73 28.84 29.69 25.05 23.33 34.41 28.72 3.02 14.24 15.07 5.51	237.24 214.65 206.6 225.11 235.94 238.63 231.7 135.92 126.74 248.85 238.46 706.57 525.16 432.9 306.83	13.21 12.45 12.9 13.17 13.28 13.28 13.35 13.14 13.41 13.56 13.23 8.33 8.25 7.8 8.17
Ĉ5 Ĉ5 Ĉ5 Ĉ5 Ĉ5 Ĉ5 Ĉ5 Ĉ5 Ĉ5 Ĉ5 Ĉ6 Ĉ6 Ĉ6	Ĉ7 Ĉ8 Ĉ9 Ĉ10 Ĉ11 Ĉ12 Ĉ13 Ĉ14 Ĉ15 Ĉ16 Ĉ17 Ĉ7 Ĉ8 Ĉ9	21235 34080 31571 16712 9387 7727 12055 60148 49226 15402 10612 164 842 1132 583 148	2578 2976 2858 2279 2110 2094 2220 3194 3189 2396 2087 74 470 603 311 61	30.28 35.3 36.87 34.08 29.61 28.73 28.84 29.69 25.05 23.33 34.41 28.72 3.02 14.24 15.07 5.51 1.04	237.24 214.65 206.6 225.11 235.94 238.63 231.7 135.92 126.74 248.85 238.46 706.57 525.16 432.9 306.83 294.07	13.21 12.45 12.9 13.17 13.28 13.28 13.35 13.14 13.41 13.56 13.23 8.33 8.25 7.8 8.17 7.73
Ĉ5 Ĉ5 Ĉ5 Ĉ5 Ĉ5 Ĉ5 Ĉ5 Ĉ5 Ĉ5 Ĉ6 Ĉ6 Ĉ6 Ĉ6	Ĉ7 Ĉ8 Ĉ9 Ĉ10 Ĉ11 Ĉ12 Ĉ13 Ĉ14 Ĉ15 Ĉ16 Č17 Ĉ7 Ĉ8 Ĉ9 Ĉ10 Ĉ11	21235 34080 31571 16712 9387 7727 12055 60148 49226 15402 10612 164 842 1132 583 148 23	2578 2976 2858 2279 2110 2094 2220 3194 3189 2396 2087 74 470 603 311 61 2	30.28 35.3 36.87 34.08 29.61 28.73 28.84 29.69 25.05 23.33 34.41 28.72 3.02 14.24 15.07 5.51 1.04 0.15	237.24 214.65 206.6 225.11 235.94 238.63 231.7 135.92 126.74 248.85 238.46 706.57 525.16 432.9 306.83 294.07 1277.0	13.21 12.45 12.9 13.17 13.28 13.28 13.35 13.14 13.56 13.23 8.33 8.25 7.8 8.17 7.73 9.22
Ĉ5 Ĉ5 Ĉ5 Ĉ5 Ĉ5 Ĉ5 Ĉ5 Ĉ5 Ĉ5 Ĉ6 Ĉ6 Ĉ6 Ĉ6 Ĉ6	Ĉ7 Ĉ8 Ĉ9 Ĉ10 Ĉ11 Ĉ12 Ĉ13 Ĉ14 Ĉ15 Ĉ16 Ĉ17 Ĉ7 Ĉ8 Ĉ9 Ĉ10 Ĉ11 Ĉ12 Ĉ13	21235 34080 31571 16712 9387 7727 12055 60148 49226 15402 10612 164 842 1132 583 148 23 193	2578 2976 2858 2279 2110 2094 2220 3194 3189 2396 2087 74 470 603 311 61 2 76	30.28 35.3 36.87 34.08 29.61 28.73 28.84 29.69 25.05 23.33 34.41 28.72 3.02 14.24 15.07 5.51 1.04 0.15 2.42	237.24 214.65 206.6 225.11 235.94 238.63 231.7 135.92 126.74 248.85 238.46 706.57 525.16 432.9 306.83 294.07 1277.0 552.74	13.21 12.45 12.9 13.17 13.28 13.28 13.35 13.14 13.56 13.23 8.33 8.25 7.8 8.17 7.73 9.22 11.23
Ĉ5 Ĉ5 Ĉ5 Ĉ5 Ĉ5 Ĉ5 Ĉ5 Ĉ5 Ĉ6 Ĉ6 Ĉ6 Ĉ6 Ĉ6 Ĉ6	Ĉ7 Ĉ8 Ĉ9 Ĉ10 Ĉ11 Ĉ12 Ĉ13 Ĉ14 Ĉ15 Ĉ16 Ĉ17 Ĉ7 Ĉ8 Ĉ9 Ĉ10 Ĉ11 Ĉ12 Ĉ13 Ĉ14 Ĉ15	21235 34080 31571 16712 9387 7727 12055 60148 49226 15402 10612 164 842 1132 583 148 23 193 45809	2578 2976 2858 2279 2110 2094 2220 3194 3189 2396 2087 74 470 603 311 61 2 76 2044	30.28 35.3 36.87 34.08 29.61 28.73 28.84 29.69 25.05 23.33 34.41 28.72 3.02 14.24 15.07 5.51 1.04 0.15 2.42 12.65	237.24 214.65 206.6 225.11 235.94 238.63 231.7 135.92 126.74 248.85 238.46 706.57 525.16 432.9 306.83 294.07 1277.0 552.74 107.27	13.21 12.45 12.9 13.17 13.28 13.28 13.35 13.14 13.41 13.56 13.23 8.33 8.25 7.8 8.17 7.73 9.22 11.23 12.35
Ĉ5 Ĉ5 Ĉ5 Ĉ5 Ĉ5 Ĉ5 Ĉ5 Ĉ5 Ĉ5 Ĉ6 Ĉ6 Ĉ6 Ĉ6 Ĉ6 Ĉ6	Ĉ7 Ĉ8 Ĉ9 Ĉ10 Ĉ11 Ĉ12 Ĉ13 Ĉ14 Ĉ15 Ĉ16 Ĉ17 Ĉ7 Ĉ8 Ĉ9 Ĉ10 Ĉ11 Ĉ12 Č13 Ĉ14 Ĉ15	21235 34080 31571 16712 9387 7727 12055 60148 49226 15402 10612 164 842 1132 583 148 23 193 45809 32554	2578 2976 2858 2279 2110 2094 2220 3194 3189 2396 2087 74 470 603 311 61 2 76 2044 2293	30.28 35.3 36.87 34.08 29.61 28.73 28.84 29.69 25.05 23.33 34.41 28.72 3.02 14.24 15.07 5.51 1.04 0.15 2.42 12.65 15.76	237.24 214.65 206.6 225.11 235.94 238.63 231.7 135.92 126.74 248.85 238.46 706.57 525.16 432.9 306.83 294.07 1277.0 552.74 107.27 119.1	13.21 12.45 12.9 13.17 13.28 13.28 13.35 13.14 13.41 13.56 13.23 8.33 8.25 7.8 8.17 7.73 9.22 11.23 12.35 12.71
Ĉ5 Ĉ5 Ĉ5 Ĉ5 Ĉ5 Ĉ5 Ĉ5 Ĉ5 Ĉ5 Ĉ6 Ĉ6 Ĉ6 Ĉ6 Ĉ6 Ĉ6 Ĉ6	Ĉ7 Ĉ8 Ĉ9 Ĉ10 Ĉ11 Ĉ12 Ĉ13 Ĉ14 Ĉ15 Ĉ16 Ĉ17 Ĉ7 Ĉ8 Ĉ9 Ĉ10 Ĉ11 Ĉ12 Ĉ13 Ĉ14 Ĉ15	21235 34080 31571 16712 9387 7727 12055 60148 49226 15402 10612 164 842 1132 583 148 23 193 45809 32554 1838 1806	2578 2976 2858 2279 2110 2094 2220 3194 3189 2396 2087 74 470 603 311 61 2 76 2044 2293 625 2	30.28 35.3 36.87 34.08 29.61 28.73 28.84 29.69 25.05 23.33 34.41 28.72 3.02 14.24 15.07 5.51 1.04 0.15 2.42 12.65 15.76 17.58 0.15	237.24 214.65 206.6 225.11 235.94 238.63 231.7 135.92 126.74 248.85 238.46 706.57 525.16 432.9 306.83 294.07 1277.0 552.74 107.27 119.1 487.25 1275.0	13.21 12.45 12.9 13.17 13.28 13.28 13.35 13.14 13.41 13.56 13.23 8.33 8.25 7.8 8.17 7.73 9.22 11.23 12.35 12.71 14.61 9.18
Ĉ5 Ĉ5 Ĉ5 Ĉ5 Ĉ5 Ĉ5 Ĉ5 Ĉ5 Ĉ5 Ĉ6 Ĉ6 Ĉ6 Ĉ6 Ĉ6 Ĉ6 Ĉ6 Ĉ6	Ĉ7 Ĉ8 Ĉ9 Ĉ10 Ĉ11 Ĉ12 Ĉ13 Ĉ14 Ĉ15 Ĉ16 Ĉ17 Ĉ7 Ĉ8 Ĉ9 Ĉ10 Ĉ11 Ĉ12 Č13 Ĉ14 Ĉ15	21235 34080 31571 16712 9387 7727 12055 60148 49226 15402 10612 164 842 1132 583 148 23 193 45809 32554 1838	2578 2976 2858 2279 2110 2094 2220 3194 3189 2396 2087 74 470 603 311 61 2 76 2044 2293 625	30.28 35.3 36.87 34.08 29.61 28.73 28.84 29.69 25.05 23.33 34.41 28.72 3.02 14.24 15.07 5.51 1.04 0.15 2.42 12.65 15.76 17.58	237.24 214.65 206.6 225.11 235.94 238.63 231.7 135.92 126.74 248.85 238.46 706.57 525.16 432.9 306.83 294.07 1277.0 552.74 107.27 119.1 487.25	13.21 12.45 12.9 13.17 13.28 13.28 13.35 13.14 13.41 13.56 13.23 8.33 8.25 7.8 8.17 7.73 9.22 11.23 12.35 12.71 14.61
Ĉ5 Ĉ5 Ĉ5 Ĉ5 Ĉ5 Ĉ5 Ĉ5 Ĉ5 Ĉ5 Ĉ6 Ĉ6 Ĉ6 Ĉ6 Ĉ6 Ĉ6 Ĉ6 Ĉ6 Ĉ6 Ĉ6 Ĉ6 Ĉ6 Ĉ6	Ĉ7 Ĉ8 Ĉ9 Ĉ10 Ĉ11 Ĉ12 Ĉ13 Ĉ14 Ĉ15 Ĉ16 Ĉ17 Ĉ7 Ĉ8 Ĉ9 Ĉ10 Ĉ11 Ĉ12 Ĉ13 Ĉ14 Ĉ15 Ĉ16 Ĉ17 Ĉ7	21235 34080 31571 16712 9387 7727 12055 60148 49226 15402 10612 164 842 1132 583 148 23 193 45809 32554 1838 1806 916 1264	2578 2976 2858 2279 2110 2094 2220 3194 3189 2396 2087 74 470 603 311 61 2 76 2044 2293 625 2 488 678	30.28 35.3 36.87 34.08 29.61 28.73 28.84 29.69 25.05 23.33 34.41 28.72 3.02 14.24 15.07 5.51 1.04 0.15 2.42 12.65 15.76 17.58 0.15 14.78 18.03	237.24 214.65 206.6 225.11 235.94 238.63 231.7 135.92 126.74 248.85 238.46 706.57 525.16 432.9 306.83 294.07 1277.0 552.74 107.27 119.1 487.25 1275.0 524.96 460.76	13.21 12.45 12.9 13.17 13.28 13.28 13.35 13.14 13.41 13.56 13.23 8.33 8.25 7.8 8.17 7.73 9.22 11.23 12.35 12.71 14.61 9.18 8.35 7.83
Ĉ5 Ĉ5 Ĉ5 Ĉ5 Ĉ5 Ĉ5 Ĉ5 Ĉ5 Ĉ5 Ĉ6 Ĉ6 Ĉ6 Ĉ6 Ĉ6 Ĉ6 Ĉ6 Ĉ6 Ĉ6 Ĉ6 Ĉ6	Ĉ7 Ĉ8 Ĉ9 Ĉ10 Ĉ11 Ĉ12 Ĉ13 Ĉ14 Ĉ15 Ĉ16 Ĉ17 Ĉ7 Ĉ8 Ĉ9 Ĉ10 Ĉ11 Č12 Ĉ13 Ĉ14 Č15 Ĉ16 Ĉ17 Ĉ7	21235 34080 31571 16712 9387 7727 12055 60148 49226 15402 10612 164 842 1132 583 148 23 193 45809 32554 1838 1806 916	2578 2976 2858 2279 2110 2094 2220 3194 3189 2396 2087 74 470 603 311 61 2 76 2044 2293 625 2 488	30.28 35.3 36.87 34.08 29.61 28.73 28.84 29.69 25.05 23.33 34.41 28.72 3.02 14.24 15.07 5.51 1.04 0.15 2.42 12.65 15.76 17.58 0.15 14.78	237.24 214.65 206.6 225.11 235.94 238.63 231.7 135.92 126.74 248.85 238.46 706.57 525.16 432.9 306.83 294.07 1277.0 552.74 107.27 119.1 487.25 1275.0 524.96	13.21 12.45 12.9 13.17 13.28 13.28 13.35 13.14 13.41 13.56 13.23 8.33 8.25 7.8 8.17 7.73 9.22 11.23 12.35 12.71 14.61 9.18 8.35

ã <b>-</b>	ã. a			• •		0.04
Č7 Č7	Ĉ12	156	72	3.0	722.43	8.24
Č7	Õ13 Õ14	897	360	11.34	545.87	11.77
	Č15	46428	2124	15.86	129.35	12.24
Ĉ7		33835	2367	18.77	137.39	12.61
Ĉ7	Č16	4659	1083	24.78	396.4	14.7
Ĉ7	Č17	2473	72	2.99	720.38	8.23
Č8	Č9	1822	906	23.05	440.84	8.17
Č8	Č10	1385	770	18.79	422.88	8.25
Č8	Č11	949	525	15.03	496.06	8.28
Ĉ8	Ĉ12	824	465	14.11	525.95	8.27
Ĉ8	Č13	3443	1034	22.29	373.6	10.64
Ĉ8	Č14	46990	2446	21.0	148.76	11.91
Ĉ8 ≈	Č15	35645	2652	23.25	151.9	12.3
Ĉ8	<b>Č16</b>	10882	1671	31.46	326.17	13.97
Ĉ8 ≃-	Č17	3492	465	14.08	524.53	8.26
Ĉ9 ≃-	Č10	1595	808	17.06	365.81	8.07
С́9 ~	Č11	1232	657	15.54	409.9	7.83
Ĉ9	Č12	1109	599	14.89	430.73	7.79
Ĉ9 ≈-	Č13	4270	1054	19.0	312.4	9.6
Ĉ9 ≈-	Č14	45236	2542	21.04	143.44	11.79
Č9 ~	Č15	35630	2710	22.8	145.81	12.21
Č9 ~	Č16	11112	1395	26.03	323.34	12.3
Ĉ9 ~	Č17	3103	599	14.85	429.55	7.8
Č10	Č11	668	342	5.51	279.07	8.2
Č10	Č12	563	309	5.36	300.53	8.15
€10	Č13	2111	456	6.06	230.34	10.3
€10	Č14	39837	2371	15.55	113.66	11.9
€10	Č15	32965	2495	17.53	121.72	12.43
€10	Č16	4989	597	13.08	379.66	13.17
€10	Č17	1782	308	5.34	300.52	8.13
Č11	Č12	127	59	0.89	260.75	7.65
Č11	Č13	442	81	1.17	251.1	9.6
Č11	Č14	37195	2206	13.69	107.55	12.1
Č11	Č15	31288	2346	16.0	118.15	12.61
Č11	Č16	1196	224	7.89	610.58	15.31
Č11	Č17	1061	59	0.89	260.27	7.65
Ĉ12	Č13	19	8	0.35	756.88	9.67
Č12	Č14	36565	2171	13.27	105.88	12.12
Ĉ12	Č15	30942	2315	15.7	117.5	12.64
Č12	Č16	284	155	7.23	808.63	16.21
Č12	Č17	909	0	0.0	100.10	
Č13	Č14	39392	2161	13.49	108.13	12.13
Č13	Č15	32283	2311	15.89	119.11	12.65
Ĉ13	Č16	457	258	10.83	727.22	16.25
Č13	Č17	1042	8	0.35	754.75	9.63
Ĉ14	Č15	60746	2120	12.71	103.85	12.32
Ĉ14	Č16	40774	2320	20.43	152.62	12.47
Č14	Č17	38927	2160	13.21	105.97	12.11
Č15	Č16	33433	2466	23.2	163.03	12.93
Č15	Č17	33421	2304	15.63	117.56	12.61
Č16	Č17	1488	155	7.22	807.35	16.21

Table 8: Test AUC scores on training baselines on Datasets created using Criteo CTR Dataset.

Col1	Col2	DLLP-BCE	DLLP-MSE	GenBags	Easy-LLP	OT-LLP	SIM-LLP	Soft-EROT-LLP	Hard-EROT-LLP	Mean-Map
C1	C7	74.91±0.06	74.97±0.04	73.34±0.08	66.16±0.38	69.11±0.07	74.4±0.08	69.26±0.08	69.14±0.06	61.71±0.01
C1	C10	73.69±0.05	73.67±0.07	71.87±0.1	$65.84 \pm 0.09$	68.96±0.08	73.01±0.05	69.27±0.05	65.3±8.55	61.81±0.04
C2	C7	75.61±0.03	75.61±0.04	75.06±0.03	68.06±0.19	68.01±0.09	75.81±0.03	68.11±0.07	67.96±0.09	64.39±0.03
C2	C10	$74.44_{\pm0.04}$	74.42±0.04	73.71±0.05	67.3±0.15	67.85±0.2	74.41±0.02	67.99±0.07	68.03±0.12	64.23±0.03
C2	C11	75.55±0.04	75.57±0.03	75.15±0.05	69.66±0.14	67.75±0.16	75.65±0.03	68.1±0.12	68.1±0.1	64.71±0.02
C2	C13	75.24±0.06	75.24±0.04	74.83±0.06	69.5±0.05	67.57±0.17	75.34±0.04	67.8±0.13	67.96±0.13	64.41±0.02
C3	C7	76.87±0.04	76.91±0.04	76.59±0.04	69.95±0.34	69.52±0.11	77.33±0.03	69.63±0.12	69.57±0.05	66.66±0.03
C3	C10	75.86±0.03	75.84±0.04	75.29±0.03	69.82±0.29	69.86±0.18	76.21±0.06	70.0±0.08	70.02±0.09	66.45±0.05
C3	C11	77.04±0.05	77.03±0.07	76.8±0.03	71.28±0.44	70.04±0.1	77.57±0.05	70.21±0.08	70.2±0.09	67.14±0.02
C3	C13	76.89±0.03	76.89±0.03	76.64±0.07	71.62±0.27	70.0±0.03	77.44±0.05	70.1±0.14	70.08±0.11	67.08±0.03
C4	C7	76.93±0.04	76.94±0.04	76.66±0.04	69.68±0.3	69.6±0.05	77.53±0.02	69.74±0.06	69.7±0.11	67.29±0.04
C4	C10	76.28±0.02	76.29±0.02	75.78±0.03	69.76±0.39	70.15±0.15	76.75±0.02	70.22±0.06	70.2±0.11	67.15±0.02
C4	C11	76.7±0.03	76.71±0.05	76.58±0.03	70.76±0.28	69.75±0.04	77.36±0.03	69.85±0.11	69.83±0.02	67.43±0.03
C4	C13	76.53±0.04	76.54±0.02	76.44±0.05	70.83±0.49	69.58±0.05	77.17±0.02	69.69±0.15	69.68±0.14	67.31±0.03
C4	C15	75.5±0.04	75.49±0.06	74.87±0.05	69.16±0.25	72.38±0.11	76.28±0.03	72.5±0.06	72.49±0.09	66.35±0.04
C6	C7	73.64±0.03	73.68±0.05	72.83±0.06	65.62±0.21	68.42±0.17	73.76±0.06	68.52±0.04	68.45±0.11	61.75±0.03
C6	C10	72.92±0.07	72.96±0.05	71.68±0.06	66.7±0.18	68.43±0.07	72.8±0.05	68.7±0.1	68.45±0.1	62.2±0.03
C7	C8	74.61±0.03	74.6±0.03	73.15±0.05	66.03±0.21	68.93±0.07	74.13±0.04	69.11±0.11	68.96±0.19	61.57±0.04
C7	C10	73.53±0.06	74.0±0.03 73.52±0.04	73.13±0.03 71.8±0.12	64.59±0.23	68.33±0.15	73.31±0.04	68.58±0.07	68.44±0.17	60.38±0.01
C7	C12	76.8±0.05	76.83±0.03	76.56±0.02	69.82±0.14	69.3±0.12	77.27±0.03	69.47±0.17	69.47±0.17	66.58±0.01
C7	C14	74.68±0.03	74.73±0.07	73.89±0.06	67.38±0.14	68.38±0.11	74.68±0.05	68.55±0.19	68.45±0.11	62.78±0.03
		74.00±0.03 76.84±0.03	76.88±0.03	76.5±0.02			77.23±0.03	69.17±0.08		
C7 C7	C15 C16		76.85±0.03		69.04±0.03	69.01±0.12			65.36±8.59	66.34±0.04
		76.84±0.02		76.58±0.05	69.73±0.27	69.48±0.08	77.42±0.04	69.63±0.14	69.54±0.1	66.84±0.02
C7	C18	76.52±0.03	76.53±0.06	76.15±0.01	68.92±0.17	68.74±0.12	76.92±0.03	68.97±0.11	65.1±8.44	65.84±0.02
C7	C20	74.49±0.09	74.5±0.07	73.99±0.07	65.81±0.29	68.81±0.14	74.46±0.05	69.03±0.19	68.77±0.11	61.56±0.04
C7	C21	76.84±0.04	76.85±0.03	76.6±0.07	69.73±0.3	69.44±0.08	77.37±0.04	69.52±0.1	69.51±0.07	66.78±0.05
C7	C24	76.3±0.04	76.32±0.05	76.08±0.05	68.95±0.34	69.18±0.14	76.86±0.05	69.25±0.14	69.25±0.1	66.53±0.04
C7	C26	75.42±0.03	75.45±0.05	75.45±0.05	68.87±0.13	68.78±0.14	75.9±0.02	68.92±0.13	68.85±0.09	65.59±0.03
C10	C12	75.89±0.04	75.88±0.06	75.29±0.07	69.85±0.32	69.79±0.25	76.24±0.04	69.94±0.07	69.98±0.1	66.47±0.03
C10	C14	73.61±0.06	73.64±0.04	72.55±0.05	66.89±0.12	68.37±0.12	73.46±0.08	68.62±0.09	68.54±0.14	62.89±0.04
C10	C15	75.73±0.05	75.73±0.05	75.2±0.06	68.63±0.12	69.2±0.2	75.9±0.05	69.34±0.12	69.17±0.1	65.88±0.03
C10	C16	76.0±0.03	76.0±0.01	75.58±0.04	69.98±0.35	70.03±0.12	76.45±0.03	70.08±0.12	70.13±0.12	66.74±0.03
C10	C17	73.25±0.05	73.23±0.06	71.45±0.1	64.78±0.18	68.43±0.11	72.85±0.09	68.6±0.17	64.75±8.25	60.89±0.04
C10	C18	75.27±0.03	75.26±0.05	74.66±0.03	68.14±0.55	68.54±0.05	75.48±0.05	68.71±0.04	68.61±0.08	65.4±0.04
C10	C20	73.43±0.06	73.44±0.06	72.59±0.08	65.74±0.24	68.67±0.2	73.23±0.09	68.99±0.1	68.88±0.19	62.56±0.06
C10	C21	75.98±0.03	75.99±0.02	75.49±0.07	69.7±0.31	69.89±0.11	76.4±0.05	70.03±0.1	69.98±0.08	66.62±0.03
C10	C24	75.35±0.03	75.36±0.04	74.88±0.06	69.77±0.09	69.22±0.09	75.82±0.03	69.29±0.11	69.25±0.09	66.33±0.02
C10	C26	74.72±0.03	74.76±0.05	74.53±0.08	69.34±0.1	68.71±0.03	75.11±0.03	68.98±0.1	68.78±0.06	65.52±0.04
C11	C12	$76.91 \pm 0.05$	$76.92 \pm 0.03$	$76.76{\scriptstyle \pm 0.08}$	71.07±0.51	69.81±0.04	$77.45 \pm 0.03$	70.0±0.09	$69.94_{\pm0.17}$	67.03±0.02
C11	C15	$76.81 \pm 0.04$	$76.84 \pm 0.02$	$76.48 \pm 0.02$	69.81±0.19	68.93±0.09	77.13±0.02	$69.14 \pm 0.12$	69.13±0.08	$66.46 \pm 0.01$
C11	C16	$76.79 \pm 0.03$	$76.82 \pm 0.02$	$76.62 \pm 0.03$	$70.78 \pm 0.57$	69.65±0.12	$77.44 \pm 0.04$	$69.85 \pm 0.1$	69.83±0.08	67.13±0.03
C11	C18	$76.5 \pm 0.04$	$76.53\pm0.06$	$76.2 \pm 0.03$	70.01±0.33	68.39±0.17	$76.82 \pm 0.06$	68.6±0.06	68.57±0.07	66.1±0.03
C11	C21	$76.94 \pm 0.02$	$76.92 \pm 0.02$	$76.74{\scriptstyle\pm0.04}$	71.21±0.13	$69.94_{\pm 0.1}$	$77.53 \pm 0.03$	$69.94_{\pm 0.05}$	$69.98 \pm 0.06$	$67.19 \pm 0.01$
C11	C24	$76.27 \pm 0.01$	$76.23{\scriptstyle\pm0.05}$	$76.08{\scriptstyle\pm0.08}$	$70.74 \pm 0.2$	69.43±0.08	$76.84 \scriptstyle{\pm 0.04}$	$69.61 \pm 0.09$	$69.48_{\pm 0.1}$	$66.9 \pm 0.01$
C11	C26	$75.89 \pm 0.04$	$75.85 \pm 0.04$	$75.86 \pm 0.12$	$70.17 \pm 0.16$	$69.29_{\pm 0.1}$	$76.42 \pm 0.05$	$69.4 \pm 0.12$	$69.39_{\pm 0.1}$	$66.24 \pm 0.05$
C12	C13	$76.77 \pm 0.04$	$76.77 \pm 0.06$	$76.56 \scriptstyle{\pm 0.05}$	$71.51 \pm 0.26$	69.76±0.12	77.33±0.05	$69.89_{\pm 0.1}$	69.95±0.1	$66.99 \pm 0.05$
C13	C15	$76.76{\scriptstyle\pm0.03}$	$76.78{\scriptstyle\pm0.02}$	$76.45{\scriptstyle\pm0.03}$	$70.11{\scriptstyle \pm 0.18}$	$68.87 \scriptstyle{\pm 0.13}$	$77.08 \pm 0.03$	$69.05 \pm 0.1$	$69.02 \pm 0.17$	$66.43{\scriptstyle \pm 0.01}$
C13	C16	$76.66{\scriptstyle\pm0.04}$	$76.66{\scriptstyle\pm0.03}$	$76.46{\scriptstyle \pm 0.04}$	$70.96{\scriptstyle \pm 0.67}$	$69.67{\scriptstyle\pm0.12}$	$77.28{\scriptstyle\pm0.03}$	$69.77_{\pm 0.1}$	$69.81{\scriptstyle\pm0.06}$	$67.03 \pm 0.04$
C13	C18	$76.29{\scriptstyle\pm0.04}$	$76.3{\scriptstyle \pm 0.05}$	$76.02{\scriptstyle \pm 0.04}$	$70.29{\scriptstyle\pm0.24}$	$68.18{\scriptstyle\pm0.22}$	$76.62 {\scriptstyle \pm 0.03}$	$68.32 \pm 0.15$	$68.36{\scriptstyle\pm0.14}$	$66.02{\scriptstyle\pm0.03}$
C13	C21	$76.79{\scriptstyle\pm0.04}$	$76.79{\scriptstyle\pm0.01}$	$76.56{\scriptstyle\pm0.06}$	$71.36{\scriptstyle\pm0.49}$	$69.73{\scriptstyle\pm0.13}$	$77.39{\scriptstyle\pm0.04}$	$69.93 \pm 0.07$	$69.91 \pm 0.07$	$67.12{\scriptstyle\pm0.03}$
C13	C24	$76.08{\scriptstyle\pm0.02}$	$76.08{\scriptstyle\pm0.07}$	$75.97{\scriptstyle\pm0.06}$	$70.73{\scriptstyle\pm0.42}$	$69.19{\scriptstyle \pm 0.11}$	$76.67 {\scriptstyle \pm 0.03}$	$69.38 \pm 0.03$	$69.37 \pm 0.14$	$66.84{\scriptstyle\pm0.03}$
C13	C26	$75.93 \pm 0.02$	$75.93 \pm 0.04$	$75.93{\scriptstyle\pm0.05}$	$70.55{\scriptstyle\pm0.1}$	69.43±0.14	$76.49{\scriptstyle\pm0.05}$	69.58±0.06	$69.48 \pm 0.2$	66.3±0.03

Table 9: Bag size at 50, 70, 85, 95 %ile with tail size clusters for Datasets created with Criteo CTR.

Col1	Col2	Bag size: 50 %ile	Bag size: 70 %ile	Bag size: 85 %ile	Bag size: 95 %ile	Tail size cluster
C1	C7	140	271	569	1270	Long-tailed
C1	C10	122	224	454	1068	Short-tailed
C2	C7	136	253	503	1102	Short-tailed
C2	C10	119	210	420	957	Short-tailed
C2	C11	157	311	637	1329	Long-tailed
C2	C13	165	334	688	1398	Long-tailed
C3	C7	103	173	334	804	Very Short-tailed
C3	C10	100	164	312	753	Very Short-tailed
C3	C11	105	179	351	853	Very Short-tailed
C3	C13	106	180	357	864	Very Short-tailed
C4	C7	100	161	296	685	Very Short-tailed
C4	C10	97	157	290	669	Very Short-tailed
C4	C11	104	174	333	780	Very Short-tailed
C4	C13	106	177	341	800	Very Short-tailed
C4	C15	114	203	417	1030	Short-tailed
C6	C7	222	443	854	1600	Very Long-tailed
C6	C10	144	271	567	1246	Long-tailed
<i>C7</i>	C8	153	303	646	1383	Long-tailed
C7	C10	151	296	613	1316	Long-tailed
C7	C12	103	173	329	787	Very Short-tailed
C7	C14	205	417	833	1577	Very Long-tailed
<i>C7</i>	C15	103	168	306	696	Very Short-tailed
C7	C16	102	168	311	727	Very Short-tailed
C7	C18	110	188	360	830	Very Short-tailed
C7	C20	261	523	977	1703	Very Long-tailed
C7	C21	103	171	321	761	Very Short-tailed
C7	C24	104	172	322	748	Very Short-tailed
C7	C26	106	181	364	887	Very Short-tailed
C10	C12	99	163	309	744	Very Short-tailed
C10	C14	141	272	557	1233	Long-tailed
C10	C15	101	164	303	705	Very Short-tailed
C10	C16	98	158	296	697	Very Short-tailed
C10	C17	145	280	581	1281	Long-tailed
C10	C18	105	176	338	786	Very Short-tailed
C10	C20	151	295	614	1342	Long-tailed
C10	C21	99	161	302	721	Very Short-tailed
C10	C24	100	165	310	728	Very Short-tailed
C10	C26	104	176	341	833	Very Short-tailed
C11	C12	106	181	356	857	Very Short-tailed
C11	C15	110	188	355	810	Very Short-tailed
C11	C16	106	180	349	830	Very Short-tailed
C11	C18	119	211	417	951	Short-tailed
C11	C21	106	181	353	852	Very Short-tailed
C11	C24	109	187	364	859	Very Short-tailed
C11	C26	106	181	356	884	Very Short-tailed
C12	C13	107	183	362	871	Very Short-tailed
C13	C15	113	195	374	868	Very Short-tailed
C13	C16	107	182	359	854	Very Short-tailed
C13	C18	122	220	436	997	Short-tailed
C13	C21	107	183	361	869	Very Short-tailed
C13	C24	111	191	373	880	Very Short-tailed
C13	C26	107	183	357	890	Very Short-tailed
C10	220	107	100	007	070	.c., onor uncu

Table 10: Label Variation cluster and LabelPropStdDev values for Datasets created using Criteo CTR.

Col1	Col2	LabelPropStdev	Label Variation Cluster
C1	C7	0.12	Very Low
C1	C10	0.1	Very Low
C2	C7	0.14	Low
C2	C10	0.13	Low
C2	C11	0.14	Low
C2	C13	0.14	Low
C3	C7	0.18	High
C3	C10	0.16	Medium
C3	C11	0.18	High
C3	C13	0.18	High
C4	C7	0.18	High
C4	C10	0.17	Medium
C4	C11	0.17	High
C4	C13	0.17	High
C4	C15	0.17	Medium
C6	C7	0.12	Very Low
C6	C10	0.1	Very Low
C7	C8	0.12	Very Low
C7	C10	0.11	Very Low
C7	C12	0.17	High
C7	C14	0.14	Low
C7	C15	0.17	Medium
C7	C16	0.17	High
C7	C18	0.16	Medium
C7	C20	0.12	Very Low
C7	C21	0.17	High
C7	C24	0.17	Medium
C7	C26	0.17	Medium
C10	C12	0.16	Medium
C10	C14	0.12	Very Low
C10	C15	0.15	Medium
C10	C16	0.16	Medium
C10	C17	0.11	Very Low
C10	C18	0.15	Low
C10	C20	0.1	Very Low
C10	C21	0.16	Medium
C10	C24	0.15	Medium
C10	C26	0.15	Medium
C11	C12	0.18	High
C11	C15	0.17	Medium
C11	C16	0.17	High
C11	C18	0.16	Medium
C11	C21	0.17	High
C11	C24	0.17	Medium
C11	C24	0.17	Medium
C12	C13	0.17	High
C13	C15	0.16	Medium
C13	C16	0.17	High
C13	C18	0.16	Medium
C13	C21	0.17	High
C13	C24	0.17	Medium
C13	C24	0.17	Medium
C13	C20	0.17	MEGILIII

 $Table\ 11:\ BagSep\ statistics\ along\ with\ the\ Bag\ Separation\ Cluster\ for\ each\ dataset\ created\ using\ Criteo\ CTR.$ 

Col1	Col2	MeanInterBagSep	MeanIntraBagSep	InterIntraRatio	Bag Separation cluster
C1	C7	0.81	0.6	1.34	Well-separated
C1	C10	0.83	0.73	1.14	Less-separated
C2	C7	0.78	0.55	1.44	Well-separated
C2	C10	0.81	0.67	1.21	Less-separated
C2	C11	0.76	0.6	1.26	Medium-separated
C2	C13	0.75	0.61	1.22	Medium-separated
C3	C7	0.84	0.54	1.56	Far-separated
C3	C10	0.83	0.67	1.25	Medium-separated
C3	C11	0.84	0.62	1.35	Well-separated
C3	C13	0.84	0.63	1.32	Well-separated
C4	C7	0.83	0.53	1.55	Far-separated
C4	C10	0.83	0.66	1.26	Medium-separated
C4	C11	0.82	0.62	1.34	Well-separated
C4	C13	0.82	0.63	1.31	Well-separated
C4	C15	0.82	0.68	1.2	Less-separated
C6	C7	0.78	0.58	1.36	Well-separated
C6	C10	0.81	0.7	1.17	Less-separated
C7	C8	0.81	0.6	1.34	Well-separated
C7	C10	0.84	0.6	1.41	Well-separated
C7	C12	0.83	0.54	1.56	Far-separated
C7	C14	0.79	0.57	1.38	Well-separated
C7	C15	0.81	0.53	1.54	Far-separated
C7	C16	0.83	0.53	1.55	Far-separated
C7	C18	0.8	0.53	1.51	Far-separated
C7	C20	0.8	0.58	1.38	Well-separated
C7	C21	0.84	0.54	1.56	Far-separated
C7	C24	0.83	0.54	1.53	Far-separated
C7	C26	0.84	0.55	1.54	Far-separated
C10	C12	0.83	0.66	1.25	Medium-separated
C10	C14	0.82	0.7	1.17	Less-separated
C10	C15	0.82	0.65	1.25	Medium-separated
C10	C16	0.83	0.66	1.25	Medium-separated
C10	C17	0.83	0.68	1.23	Medium-separated
C10	C18	0.81	0.66	1.23	Medium-separated
C10	C20	0.83	0.7	1.18	Less-separated
C10	C21	0.83	0.66	1.25	Medium-separated
C10	C24	0.83	0.67	1.24	Medium-separated
C10	C26	0.84	0.67	1.26	Medium-separated
C11	C12	0.83	0.62	1.35	Well-separated
C11	C15	0.8	0.6	1.33	Well-separated
C11	C16	0.83	0.62	1.34	Well-separated
C11	C18	0.79	0.6	1.32	Well-separated
C11	C21	0.83	0.62	1.35	Well-separated
C11	C24	0.82	0.62	1.31	Well-separated
C11	C26	0.83	0.63	1.31	Well-separated
C12	C13	0.83	0.63	1.32	Well-separated
C13	C15	0.79	0.61	1.3	Medium-separated
C13	C16	0.83	0.63	1.32	Well-separated
C13	C18	0.78	0.61	1.28	Medium-separated
C13	C21	0.83	0.63	1.32	Well-separated
C13	C24	0.82	0.64	1.28	Medium-separated
C10	C27	0.83	0.64	1.29	теаний жрагатей

Table 13: AUC scores of training baselines of Random Bags created from Criteo CTR dataset with error bars.

Bag size	64	128	256	512
DLLP-BCE	$77.54_{\pm0.02}$	$76.96{\scriptstyle \pm 0.02}$	$76.24 \scriptstyle{\pm 0.04}$	$75.22{\scriptstyle \pm 0.05}$
DLLP-MSE	$77.56 \scriptstyle{\pm 0.02}$	$77.03_{\pm0.02}$	$76.33{\scriptstyle \pm 0.03}$	$75.42 \scriptstyle{\pm 0.05}$
GenBags	$77.08 \scriptstyle{\pm 0.03}$	$76.5 {\scriptstyle \pm 0.03}$	$75.75{\scriptstyle \pm 0.08}$	$75.22{\scriptstyle \pm 0.05}$
Easy-LLP	$75.69 \scriptstyle{\pm 0.18}$	$74.18 \scriptstyle{\pm 0.54}$	$72.32 \scriptstyle{\pm 0.11}$	$70.13 \scriptstyle{\pm 0.47}$
OT-LLP	$74.25{\scriptstyle \pm 0.1}$	$71.53{\scriptstyle \pm 0.09}$	$68.1 \scriptstyle{\pm 0.07}$	$65.26{\scriptstyle \pm 0.48}$
SIM-LLP	$77.41{\scriptstyle \pm 0.03}$	$76.73 \scriptstyle{\pm 0.08}$	$75.47{\scriptstyle \pm 0.16}$	$73.13{\scriptstyle \pm 0.27}$
Soft-EROT-LLP	$74.43 {\scriptstyle \pm 0.07}$	$71.82 \scriptstyle{\pm 0.09}$	$68.34 \scriptstyle{\pm 0.16}$	$65.16{\scriptstyle \pm 0.51}$
Hard-EROT-LLP	$74.23 \scriptstyle{\pm 0.06}$	$71.65{\scriptstyle \pm 0.1}$	$68.08 \scriptstyle{\pm 0.15}$	$65.54 \scriptstyle{\pm 0.4}$
Mean-Map	$63.17 \scriptstyle{\pm 0.03}$	$63.06{\scriptstyle \pm 0.05}$	$62.83 \scriptstyle{\pm 0.06}$	$62.26{\scriptstyle \pm 0.06}$

Table 16: Bag size at 50, 70, 85, 95 %ile for Criteo SSCL Dataset

Col1	Col2	Bag size: 50 %ile	Bag size: 70 %ile	Bag size: 85 %ile	Bag size: 95%ile	Tail-ssize cluster
Ĉ2	Õ5	106	174	303	727	Short-tailed
Ĉ3	Õ5	102	178	355	833	Short-tailed
Ĉ3	Ĉ8	100	165	304	778	Short-tailed
Ĉ3	Õ16	127	250	530	1217	Long-tailed
Õ5	Õ6	117	198	378	827	Medium-tailed
Õ5	Ĉ7	115	194	387	927	Medium-tailed
Õ5	Ĉ8	108	180	347	750	Short-tailed
Õ5	Ĉ9	108	182	336	684	Short-tailed
Õ5	Õ16	120	212	418	907	Medium-tailed
Õ8	Õ16	147	286	625	1372	Long-tailed

Table 17: BagSep statistics for each dataset formed with Criteo SSCL Dataset

Col1	Col2	MeanInterBagSep	MeanIntraBagSep	InterIntraRatio	Bag Separation cluster
Ĉ2	Õ5	39174.79	33071.37	1.18	Less-separated
Ĉ3	Õ5	38570.65	31055.51	1.24	Medium-separated
Ĉ3	Ĉ8	40055.06	32919.02	1.22	Medium-separated
Ĉ3	Õ16	39716.97	32398.83	1.23	Medium-separated
Õ5	Õ6	39344.84	32880.52	1.2	Less-separated
Õ5	Ĉ7	39543.59	32951.49	1.2	Less-separated
Ĉ5	Ĉ8	39540.86	32970.05	1.2	Less-separated
Ĉ5	Ĉ9	39384.92	33032.5	1.19	Less-separated
Õ5	<b>Č</b> 16	39132.17	31713.31	1.23	Medium-separated
Č8	Õ16	38848.47	30922.17	1.26	Well-separated

Table 18: Label Variation cluster and LabelPropStdDev values for Datasets created using Criteo SSCL.

Col1	Col2	LabelPropStdev	Label Variation Cluster
Ĉ2	Ĉ5	12.47	Medium
Ĉ3	Õ5	12.4	Medium
Ĉ3	Õ8	11.33	Low
Ĉ3	Õ16	12.91	Medium
Õ5	Õ6	13.41	High
Õ5	Õ7	13.21	High
Õ5	Ĉ8	12.45	Medium
Õ5	Ĉ9	12.9	Medium
Õ5	Õ16	13.56	High
<u>Č</u> 8	Õ16	13.97	High

Table 19: Test AUC scores on training baselines on Bag Datasets created using Criteo SSCL dataset

Col1	Col2	DLLP – MAE	DLLP – MSE	GenBags	SIM – LLP
Ĉ2	Õ5	183.58±4.18	$181.84\pm_{4.0}$	$178.84\pm_{2.55}$	182.19±1.14
Ĉ3	Õ5	$192.53\pm_{2.02}$	$193.5 \pm _{\scriptscriptstyle 3.16}$	$194.02\pm_{3.18}$	$192.49 \pm _{\scriptscriptstyle{1.35}}$
Ĉ3	Ĉ8	$169.3 \pm 0.6$	$168.31\pm_{\scriptscriptstyle{1.84}}$	$169.49\pm_{2.75}$	$167.6 \pm {\scriptstyle 1.05}$
Ĉ3	Õ16	$190.48 \pm {\scriptstyle 2.42}$	187.36±1.27	$188.07\pm_{2.52}$	$186.56 \pm {\scriptstyle 2.82}$
Õ5	Õ6	$198.6 \pm {}_{1.53}$	$193.96\pm_{3.47}$	202.39±2.98	$194.82 \pm {\scriptstyle 2.41}$
Õ5	Ĉ7	$191.07 \pm_{\scriptscriptstyle 1.33}$	$186.72 \pm_{\scriptscriptstyle 1.22}$	$190.26\pm_{1.67}$	$186.29\pm_{\scriptscriptstyle{2.04}}$
Õ5	Ĉ8	$189.83 \pm {\scriptstyle 2.57}$	$185.28 \pm {\scriptstyle 2.28}$	$186.47\pm_{1.74}$	$184.68 \pm {\scriptstyle 2.63}$
Õ5	Ĉ9	$183.95\pm_{\scriptscriptstyle 1.48}$	$182.04\pm_{1.08}$	$182.2 \pm_{1.84}$	$181.42\pm_{\scriptscriptstyle{2.14}}$
Õ5	Õ16	$183.35\pm_{1.62}$	$180.48 \pm {\scriptstyle 1.0}$	$181.95\pm_{2.09}$	$180.36\pm_{2.06}$
Ĉ8	Ĉ16	$192.06\pm_{\scriptscriptstyle{2.46}}$	$190.82 \pm \scriptstyle{\scriptscriptstyle{1.41}}$	$199.26 \pm \scriptstyle{1.84}$	$191.1\pm_{\scriptscriptstyle 3.41}$

Table 20: Encoding of columns for the Criteo SSCL Dataset

Column Name	Column Code
sales_amount_in_euro	Y
time_delay_for_conversion	$ ilde{N}1$
nb_clicks_1week	$ ilde{N}2$
product_price	Ñ3
product_age_group	Õ1
device_type	Ĉ2
audience_id	Ĉ3
product_gender	$ ilde{C}4$
product_brand	Õ5
product_category_1	Õ6
product_category_2	Ĉ7
product_category_3	Õ8
product_category_4	Õ9
product_category_5	<b>Č</b> 10
product_category_6	<b>Č</b> 11
product_category_7	Õ12
product_country	<b>Č</b> 13
product_id	<b>Č</b> 14
product_title	<b>Ĉ</b> 15
partner_id	Ĉ16
user_id	Õ17