Empirical Study of Zero-Shot NER with ChatGPT

Tingyu Xie^{1,2}, Qi Li^{1,2}, Jian Zhang^{1,2}, Yan Zhang^{3*}, Zuozhu Liu², Hongwei Wang^{1,2*}

¹College of Computer Science and Technology, Zhejiang University, China

²ZJU-UIUC Institute, Zhejiang University, China

³National University of Singapore, Singapore

{tingyuxie, liqi177, 12221038}@zju.edu.cn, eleyanz@nus.edu.sg

zuozhuliu@intl.zju.edu.cn, hongweiwang@zju.edu.cn

Abstract

Large language models (LLMs) exhibited powerful capability in various natural language processing tasks. This work focuses on exploring LLM performance on zero-shot information extraction, with a focus on the ChatGPT and named entity recognition (NER) task. Inspired by the remarkable reasoning capability of LLM on symbolic and arithmetic reasoning, we adapt the prevalent reasoning methods to NER and propose reasoning strategies tailored for NER. First, we explore a decomposed question-answering paradigm by breaking down the NER task into simpler subproblems by labels. Second, we propose syntactic augmentation to stimulate the model's intermediate thinking in two ways: syntactic prompting, which encourages the model to analyze the syntactic structure itself, and tool augmentation, which provides the model with the syntactic information generated by a parsing tool. Besides, we adapt self-consistency to NER by proposing a two-stage majority voting strategy, which first votes for the most consistent mentions, then the most consistent types. The proposed methods achieve remarkable improvements for zero-shot NER across seven benchmarks, including Chinese and English datasets, and on both domainspecific and general-domain scenarios. In addition, we present a comprehensive analysis of the error types with suggestions for optimization directions. We also verify the effectiveness of the proposed methods on the few-shot setting and other LLMs.1

1 Introduction

Large language models (LLMs) (OpenAI, 2022; Thoppilan et al., 2022; Chowdhery et al., 2022) have brought revolutions in natural language processing (NLP) due to the remarkable zero-shot and few-shot generalization. One of the most well-known LLMs, ChatGPT (OpenAI, 2022) powered

by GPT3.5 and GPT4 (OpenAI, 2023), has exhibited strong dialogue capabilities. As a closed model, ChatGPT sparked a lot of work for its evaluation and application on diverse tasks and aspects (Qin et al., 2023; Wei et al., 2023; Liang et al., 2023).

Information extraction (IE) is a fundamental topic in NLP, which aims to extract structured information from unstructured text, including tasks such as named entity recognition (NER) (Yu et al., 2020), relation extraction (RE) (Baldini Soares et al., 2019), event extraction (EE) (Chen et al., 2015), etc. Evaluating ChatGPT's performance on IE is important for understanding its capabilities in structured prediction and language understanding (Li et al., 2023; Wei et al., 2023).

With recent techniques for eliciting complex multi-step reasoning (Wei et al., 2022; Wang et al., 2022b), LLMs have shown remarkable zero-shot reasoning ability in arithmetic and symbolic reasoning (Kojima et al., 2022). However, the reasoning ability of LLM on IE remained unexplored. To mitigate this gap, we present a systematic empirical study exploring the reasoning capability of LLM on IE, with a focus on the ChatGPT and zero-shot NER task. By adapting the prevalent reasoning techniques (Zhou et al., 2022; Wei et al., 2022; Wang et al., 2022b) to NER, we propose the following strategies to stimulate the reasoning potential of LLM on NER:

- We break down the NER task into a series of simpler subproblems by labels and perform a decomposed-question-answering (Decomposed-QA) paradigm, where the model extracts entities of only one label at a time.
- We propose syntactic augmentation of two ways: syntactic prompting, which encourages the model to first analyze the syntactic structure of the input text itself, then recog-

^{*}Corresponding authors.

¹Code available at: https://github.com/Emma1066/ Zero-Shot-NER-with-ChatGPT

nize the named entities based on the syntactic structure; **tool augmentation**, which provides the syntactic information generated by a parsing tool to the model.

• We tailor the self-consistency (SC) (Wang et al., 2022b) for NER and propose a **two-stage majority voting** strategy: after sampling multiple responses of the model, we first vote for the most consistent mentions, then the most consistent types.

The main contributions of this paper include:

- We present a systematic empirical investigation of zero-shot NER with LLM, with a specific emphasis on ChatGPT as one of the most robust LLMs available.
- We adapt prevalent reasoning methods to NER and propose four strategies tailored for NER: decomposed-QA, syntactic prompting, tool augmentation, and two-stage majority voting.
- We evaluate our strategies across seven benchmarks. Experiment results reveal that the proposed strategies significantly facilitate zero-shot NER across domain-specific out-of-distribution and general-domain datasets, including Chinese and English scenarios.

2 Related Work

2.1 Reasoning with LLM

LLM has shown remarkable zero-shot reasoning ability, in the way of explicitly encouraging the LLM to generate intermediate rational for solving a problem. On the one hand, recent works, in both the few-shot (Wei et al., 2022; Zhang et al., 2022; Wang et al., 2022a) and zero-shot (Kojima et al., 2022) setting, elicit chain-of-thought (CoT) from LLM and modify the answer by step-by-step. On the other hand, the problem decomposition, like least-to-most prompting (Zhou et al., 2022), reduces complex problems to the sub-problems, and then solves these sub-problems sequentially; the SC strategy (Wang et al., 2022b) generates a diverse set of answers by sampling from LLM, and then marginalizes out the sampled answers to determine the optimal answer. In this work, we focus on investigating the zero-shot reasoning ability of LLM on the NER task.

2.2 LLM on IE

A few works study the performance of the powerful LLM ChatGPT (Li et al., 2023; Ma et al.,

2023; Laskar et al., 2023) on IE tasks. Wei et al. (2023) propose a two-stage chatting paradigm for IE. At stage one, it asks ChatGPT to recognize the types of elements; at stage two, it asks ChatGPT to extract the mentions corresponding to each type recognized at stage one. Han et al. (2023) presents an analysis of ChatGPT's performance on IE tasks from four aspects: performance, evaluation criteria, robustness, and errors. Wang et al. (2023) apply in-context learning (ICL) to NER by inserting special tokens into the demonstrations retrieved from the training set. Wan et al. (2023) apply CoT to relation extraction (RE) and use ChatGPT to generate intermediate rationales for demonstrations retrieved from the training set. Different from previous works, we focus on exploring the ChatGPT abilities for zero-shot reasoning on IE, with a focus on the NER task. We explore the prevalent reasoning methods with LLM, which exhibited remarkable performance on arithmetic and logical reasoning tasks. Most importantly, these methods are first adapted to the NER task based on the task characteristics.

3 Method

Adapting the prevalent reasoning techniques (Zhou et al., 2022; Wei et al., 2022; Wang et al., 2022b) to NER, we propose four strategies to stimulate the reasoning capabilities of LLM on NER. Examples of the proposed methods are shown in Fig. 1.

3.1 Decomposed-QA

Inspired by least-to-most prompting (Zhou et al., 2022), we improve zero-shot NER by decomposing the task into a set of simpler questions. Recognizing entities of all labels at one time may be too challenging for ChatGPT (as the vanilla zero-shot method shown in (a) of Fig. 1), especially when the label size is large, or the data is from a specific out-of-distribution domain. This motivates us to break down the NER task by labels. Given an input sentence, the whole process of recognizing entities is a multi-turn dialogue paradigm. Each time, Chat-GPT is asked to recognize entities of a single label. After ChatGPT provides its response to the current question, we proceed to ask questions related to the next label, incorporating all the previous questions and answers as part of the dialogue context. Once all questions pertaining to each label have been addressed, we conclude the entire conversation.

We name this paradigm Decomposed-QA. The

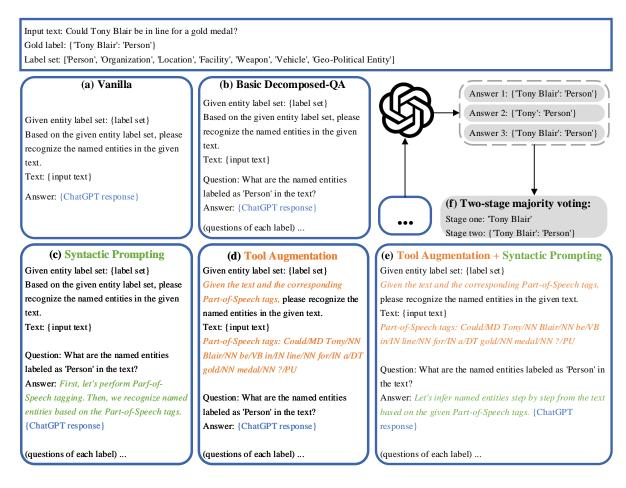


Figure 1: Examples of proposed methods for zero-shot NER with ChatGPT. (a) Vanilla zero-shot method. (b) Basic **decomposed-QA**, where the NER task is broken down into simpler subproblems. (c) Decomposed-QA with **syntactic prompting**. Texts in green are the proposed *syntactic reasoning hint*. (d) Decomposed-QA with **tool augmentation**. Texts in orange are the *content of syntactic information*. (e) Decomposed-QA with tool augmentation and syntactic prompting. (f) SC with **two-stage majority voting**, where stage one votes for the mentions and stage two votes for types. We use part-of-speech tags as an example syntactic information in this figure. The detailed prompts are shown in Appendix H.

example is shown in (b) of Fig. 1.

We obtain the label order used in the multi-turn dialogue by asking ChatGPT. For each dataset, we provide the task requirement and the label set to ChatGPT, then ask it to give a reasonable label order based on its understanding of the labels. For domain-specific datasets, PowerPlantFlat and PowerPlantNested, which will be introduced in Section 4.1, we also use a manual label order provided by the domain experts. The label orders are shown in Appendix G.

3.2 Syntactic Augmentation

Aiming to guide the model to think step by step while extracting information, we encourage Chat-GPT to first grasp the syntactic structure of the input text and then leverage this syntactic structure to extract relevant information. Among them,

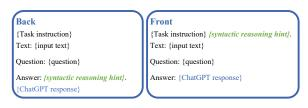


Figure 2: Two positions of syntactic reasoning hint.

five kinds of syntactic information are utilized: word segmentation, noun phrases, Part-of-Speech (POS) tags, constituency trees, and dependency trees. Word segmentation is only for Chinese. We propose the following two ways of syntactic augmentation.

Syntactic Prompting. We encourage the model to analyze the syntactic structure itself by inserting the *syntactic reasoning hint* in the input instruction, as shown in (c) of Fig. 1. We explore two positions

of syntactic reasoning hint, *i.e.*, in the back or front of the instruction, as shown in Fig. 2.

Tool Augmentation. We first obtain the syntactic information of the input text via a parsing tool;² Then, we feed the input text together with the syntactic information to ChatGPT, as shown in (d) of Fig. 1. We do not apply noun phrases in tool augmentation since we do not obtain a parsing tool with a reliable ability to extract noun phrases.

We further explore the combination of tool augmentation and syntactic prompting. To enhance the utilization of syntactic information from the parsing tool, we insert a syntactic reasoning hint. The example is shown in (e) of Fig. 1.

3.3 Self-Consistency with Two-Stage Majority Voting

Harnessing the power of SC (Wang et al., 2022b), we sample multiple responses from the model and select the most acknowledged answers as the final prediction. We design a two-stage majority voting for NER, as shown in (f) of Fig. 1. At stage one, for each candidate mention appeared in all responses, we consider it as an entity if it appeared in more than half of the responses; otherwise, we discard this mention. At stage two, for each mention kept in stage one, we choose the entity label predicted by the majority of responses as the final predicted label.

We explore two levels of SC for decomposed-QA: question-level and sample-level. For question-level, we sample multiple responses for the current question and conduct majority voting; then, we fill the voted answer into the dialogue context for all subsequent questions. For sample-level, we run the whole dialogue multiple times independently and obtain the answer of each run, then conduct majority voting on these answers.

4 Experiment

4.1 Setup

Datasets. We evaluate ChatGPT performance on both domain-specific and general-domain datasets. For domain-specific datasets, we present two Chinese NER datasets of the electric power domain, **PowerPlantFlat (PPF)** and **PowerPlantNested (PPN)**. The two datasets are collected from the

technical reports, which are formed during nuclear power plant operation and maintenance. PowerPlantFlat only contains flat cases, while PowerPlantNested contains nested entities. The two datasets are formed in the vertical industrial domain, and thus serve as out-of-distribution data for ChatGPT. The statistics of the two datasets are shown in Appendix A. For general-domain datasets, we evaluate on commonly used benchmarks, including two English datasets, ACE05,³ and ACE04,⁴ and three Chinese datasets, OntoNotes 4 (Onto. 4),⁵ MSRA (Zhang et al., 2006) and Weibo NER (Peng and Dredze, 2015). For evaluation on more datasets, please refer to Appendix E.

Model. We mainly evaluate on GPT-3.5 (gpt-3.5-turbo) with official API.⁶ For Decomposed-QA, we maintain a dialogue paradigm for each test sample. For vanilla setting, we generate the response separately for each test sample.

We also evaluate on GPT-3 (text-davinci-003) (Ouyang et al., 2022) and Llama2 (Touvron et al., 2023) to verify the effectiveness of the proposed methods on other LLMs. We use the 13B chat model of Llama2.⁷ The results of these two LLMs are in Section 4.5.

Self-consistency. We set the temperature to 0.7 and 0 for settings with and without SC, respectively. For cost saving, we conduct majority voting of 5 responses in our main experiments. We first conduct both question-level and sample-level consistency on each dataset; then, we choose the way of higher performance for the rest of the experiments on the corresponding dataset.

Data sampling. For syntactic augmentation, we evaluate on the entire test sets of seven datasets. For SC and combinations of techniques, for cost saving, we evaluate on partial datasets and randomly sampled subsets of test sets: We evaluate on the two domain-specific datasets, PowerPlantFlat and PowerPlantNested, with entire test sets, and two general-domain datasets, Ontonotes 4 and ACE05, by randomly sampling 300 samples from the test set three times and reporting the average results.

²We use Hanlp (He and Choi, 2021) to generate syntactic information, since we found it performs well on both Chinese and English in our preliminary experiments.

³catalog.ldc.upenn.edu/LDC2006T06

⁴catalog.ldc.upenn.edu/LDC2005T09

⁵catalog.ldc.upenn.edu/LDC2011T03

⁶The results of ChatGPT are obtained during May and June 2023 with official API.

⁷https://huggingface.co/meta-llama/ Llama-2-13b-chat-hf

	N	1 ethod	PPF	PPN	Weibo	MSRA	Onto. 4	ACE05	ACE04
	Vanilla		27.85	20.43	30.09	45.51	33.74	28.12	20.09
	Decor	nposed-QA	36.57	30.14	34.04	48.60	37.45	<u>34.37</u>	22.19
		Word segmentation	38.16	30.38	32.72	47.52	37.47	-	-
		Noun phrases	37.46	30.02	33.93	46.05	38.31	33.22	20.99
	Front	POS tag	36.89	30.60	32.68	46.87	36.82	34.31	21.74
		Constituency tree	36.21	29.88	31.85	46.02	36.52	33.22	20.86
Syn.		Dependency tree	36.33	29.82	33.49	45.61	35.90	34.21	21.04
		Word segmentation	34.89	25.87	32.43	48.74	37.48	-	-
		Noun phrases	32.59	24.32	28.71	46.84	38.27	29.36	21.74
	Back	POS tag	36.18	26.11	33.51	44.40	36.82	28.84	23.88
		Constituency tree	35.71	23.93	30.46	45.84	39.00	21.37	18.81
		Dependency tree	31.05	21.02	27.61	44.87	38.52	25.57	21.04
		Word segmentation	39.77	33.81	36.30	53.67	39.20	-	-
Tool.		POS tag	38.11	30.97	35.14	51.99	37.61	34.33	22.41
1001.		Constituency tree	36.51	30.25	32.00	48.32	38.40	32.96	22.15
		Dependency tree	39.50	32.12	36.16	48.82	38.05	33.38	22.37
	SOTA (fu	illy-supervised)	68.54	70.41	72.77	96.72	84.47	90.90	90.30

Table 1: Overall performance. We report the F1 values. **Vanilla** for vanilla zero-shot method without any techniques; **Syn.** for syntactic prompting; **Tool.** for tool augmentation. We use the same abbreviations in the rest of this paper when necessary. Syntactic augmentation is all conducted under the decomposed-QA setting. Numbers in **bold** are the best results in the corresponding categories; Numbers <u>underlined</u> are the best results among all methods in the zero-shot scenario. The proposed decomposed-QA and syntactic augmentation achieve significant improvements for zero-shot NER on both Chinese and English datasets and on both domain-specific and general-domain scenarios.

SOTA of fully-supervised methods. For PowerPlantFlat and PowerPlantNested, we use Global-Pointer (Su et al., 2022) since it performs well on both flat and nested cases. For other benchmarks, we refer to corresponding papers: Weibo (Wang et al., 2021), MSRA (Li et al., 2020), Ontonotes 4 (Li et al., 2020), ACE05 (Zhong and Chen, 2021), ACE04 (Zhong and Chen, 2021).

4.2 Overall Performance

Table 1 summarizes the performances of decomposed-QA and syntactic augmentation. For the two domain-specific datasets, we use the manual label orders as they show better performance in preliminary experiments. For cost saving, we explore SC and combinations of reasoning techniques on selected datasets and sampled test sets, which are detailed in Section 4.3

4.2.1 Effect of Decomposed-QA

From Table 1, we have the following observations: (1) Compared with the vanilla method, decomposed-QA achieves significant improvements across all benchmarks, including both Chinese and English scenarios, and both domain-specific and general-domain scenarios. This demonstrates that decomposing by labels makes the NER task much more manageable for Chat-GPT. (2) Decomposed-QA exhibits more significant improvements on domain-specific datasets

(with an average 9.22% F1 gain) than on general-domain datasets (with an average 3.82% F1 gain). This is presumably because out-of-distribution data are more challenging for ChatGPT. Decomposing makes ChatGPT acquire a better understanding of the out-of-distribution data. (3) We also explore the effect of reasoning techniques under the vanilla setting, and the results are in Table 9 of Appendix C. We found that the vanilla setting fails to stimulate the potential of reasoning techniques. Contrarily, decomposed-QA stimulates the potential of syntactic augmentation.

4.2.2 Effect of Syntactic Augmentation

As shown in Table 1, we draw the following conclusions: (1) Syntactic prompting alone brings limited benefits. This is presumably because conducting syntactic analysis without any other augmentation is challenging for ChatGPT. (2) Tool augmentation exhibits consistent improvements across six datasets, showing that syntactic information helps ChatGPT better understand the input text. (3) Tool augmentation achieves more improvements on Chinese than English datasets. This may be due to the fact that Chinese is harder than English for Chat-GPT to handle, and syntactic information provides a clue on how to understand the Chinese input better. (4) Different kinds of syntactic information exhibit various performances. On Chinese datasets, word segmentation shows the best performance.

	Method	1	PPF	PPN	Onto. 4	ACE05	
	Vanilla		27.85	20.43	35.16 (1.57)	29.45 (0.69)	
	+ 5	SC	28.85	20.72	35.79 (1.36)	29.37 (1.35)	
Decomposed-QA		-	36.57	30.14	38.79 (1.66)	35.57 (0.83)	
-		question-level	33.46	32.15	39.57 (1.50)	31.98 (0.31)	
+ SC		sample-level	26.98	31.92	39.15 (0.76)	34.38 (0.85)	
		Word segmentation	38.16	30.38	37.67 (1.22)	-	
		Noun phrases	37.46	30.02	38.83 (1.24)	34.63 (0.78)	
	Front	POS tag	36.89	30.60	37.94 (1.49)	34.28 (0.45)	
		Constituency tree	36.21	29.88	38.43 (0.84)	34.47 (0.77)	
Syn.		Dependency tree	36.33	29.82	36.85 (1.16)	35.77 (0.45)	
Syn.		Word segmentation	34.89	25.87	39.16 (1.52)	-	
		Noun phrases	32.59	24.32	39.52 (0.82)	29.78 (0.64)	
	Back	POS tag	36.18	26.11	37.00 (2.41)	29.72 (2.06)	
		on_conj	35.71	23.93	40.53 (2.54)	22.23 (0.40)	
		Dependency tree	31.05	21.02	39.06 (2.88)	26.65 (0.78)	
		Word segmentation	38.64	32.32	39.23 (1.13)	-	
		Noun phrases	38.16	32.11	40.34 (1.30)	32.35 (1.18)	
	Front	POS tag	38.06	31.75	38.71 (1.91)	33.02 (1.11)	
		Constituency tree	37.24	31.60	38.99 (1.52)	32.00 (0.42)	
0 00		Dependency tree	37.65	31.30	37.17 (2.21)	34.59 (0.14)	
Syn. + SC						,	
		Word segmentation	38.43 38.73	30.81 29.19	40.23 (2.59)	24.02 (0.72)	
	Dools	Noun phrases			39.79 (2.24)	34.92 (0.72)	
	Back	POS tag	38.48	30.77	40.27 (1.37)	34.40 (1.93)	
		Constituency tree Dependency tree	38.02 37.24	31.31 31.20	39.84 (1.90)	33.95 (0.90)	
		Word segmentation	39.77	33.81	40.15 (1.94) 40.78 (2.58)	34.42 (0.37)	
		POS tag	38.11	30.97	38.15 (2.82)	35.35 (0.34)	
Tool.		Constituency tree	36.51	30.25	38.54 (3.19)	34.54 (2.26)	
		Dependency tree	39.50	32.12	38.13 (3.04)	34.34 (2.20)	
		Word segmentation	39.63	33.97	41.84 (2.63)	34.34 (0.32)	
		POS tag	37.92	31.72	38.96 (4.21)	33.42 (0.64)	
Tool. + SC		Constituency tree	36.59	28.35	40.40 (3.98)	34.60 (0.21)	
		Dependency tree	40.86	33.59	38.82 (2.61)	30.69 (0.97)	
		Word segmentation	39.67	32.97	41.09 (3.19)	30.09 (0.91)	
		POS tag	38.85	31.82	39.69 (3.98)	36.78 (1.36)	
	Front	Constituency tree	36.02	30.65	39.44 (2.92)	33.51 (3.04)	
	1 TOIL	Dependency tree	37.16	32.06	38.83 (3.29)	34.09 (0.78)	
Tool. + Syn.						2 1.05 (01.0)	
		Word segmentation	36.24	31.46	39.68 (1.15)	- 25 50 (1.17)	
	D 1	POS tag	34.71	26.51	36.62 (1.05)	35.70 (1.17)	
	Back	Constituency tree	33.76	29.53	39.67 (1.55)	29.64 (2.95)	
		Dependency tree	33.18	27.73	36.85 (0.43)	29.19 (2.17)	
		Word segmentation	40.31	34.85	42.46 (2.20)	- 22 10 (1 20)	
	г.	POS tag	38.21	30.89	40.86 (2.48)	33.19 (1.39)	
	Front	Constituency tree	35.76	29.00	41.36 (3.58)	33.42 (2.35)	
Tool. + Syn. + SC		Dependency tree	39.97	33.23	40.49 (3.49)	30.29 (0.71)	
•		Word segmentation	40.83	30.78	41.40 (2.81)	-	
		POS tag	38.00	30.64	38.58 (2.77)	30.28 (2.21)	
	Back	Constituency tree	36.26	26.36	40.53 (3.38)	29.78 (1.64)	
		Dependency tree	41.97	32.73	40 19 (2 13)	29.87 (0.17)	
Dependency tree 41.97 32.73 40.19 (2.13) 29.87 (0 SOTA (fully-supervised) 68.54 70.41 84.47 90.90							

Table 2: Performance of SC and combinations of reasoning techniques. We report the F1 values. Numbers in parentheses are the standard deviations. Numbers in **bold** are the best results in the corresponding categories; Numbers <u>underlined</u> are the best results among all methods in the zero-shot scenario. SC with two-stage majority voting and combinations of reasoning techniques brings further improvements.

On English datasets, POS tags boost the most. This is presumably because simpler syntactic information is easier for ChatGPT to understand. Complex syntactic information, such as dependency tree, though informative, can be hard to understand, thereby, exhibiting unstable performance.

.3 Effect of Self-Consistency and Combinations of Reasoning Techniques

Table 2 summarizes the performance of SC and the combinations of reasoning techniques. We visualize the results on PowerPlantFlat and Ontonotes 4

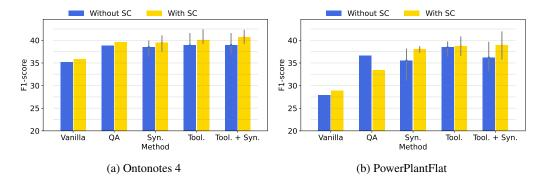


Figure 3: Performance of combinations of reasoning techniques. For methods involving syntactic augmentation, we plot the average results over all kinds of syntactic information. The vertical lines on the top part of some bars represent the performances range over all kinds of syntactic information. With SC of two-stage majority voting, the combinations of reasoning techniques further improve the performances.

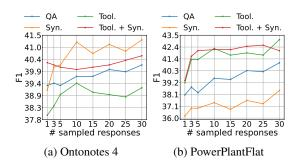


Figure 4: Increasing sampled responses generally improves performance under SC with two-stage majority voting.

in Fig. 3 for better analysis.

From the table and the figure, we have the following observations and conclusions: (1) SC shows consistent improvements on almost all methods. As long as the syntactic information is involved, SC can always boost performance. This may be due to the fact that syntactic information is helpful but hard to understand or analyze. Thus, syntactic information gives ChatGPT the potential to perform better but also a higher possibility of making mistakes. SC can filter out errors, thereby, leveraging the advantages, and eliminating the disadvantages of syntactic information. (2) Syntactic prompting fails to boost tool augmentation and even hurts the performance. However, when equipped with SC, syntactic prompting improves tool augmentation. This may be due to the complexity of information provided by the combination of tool augmentation and syntactic prompting. The complex information leads the model to think and explore more, and of course, it is also accompanied by more possibilities for errors. This makes SC an effective means of filtering out errors here. (3) SC improves more when syntactic reasoning hints are put on the back than on the front. This is presumably because the closer

Error Types			TS-SC
OOD types	4	1	1
Wrong types	141	150	156
Cotain gold.	70	54	35
Cotained by gold.			24
Overlap with gold.			0
)	334	220	176
tions	23 41 4		43
OOD mentions			10
	585	530	444
	OOD types Wrong types Cotain gold. Cotained by gold. Overlap with gold. Ottoons	OOD types 4 Wrong types 141 Cotain gold. 70 Cotained by gold. 9 Overlap with gold. 0 O 334 tions 23 ns 3	OOD types 4 1 Wrong types 141 150 Cotain gold. 70 54 Cotained by gold. 9 27 Overlap with gold. 0 1 O 334 220 tions 23 41 ns 3 36

Table 3: Numbers of error types on Ontonotes 4. "**QA**" for decomposed-QA, "**TS-SC**" for combinations of tool augmentation, syntactic prompting, and SC. Numbers in **bold** denote the best results, *i.e.*, the least errors. The proposed methods significantly reduce the total amount of error.

the reasoning hint is to the answer, the more it can stimulate the model's thinking. Hence, putting the reasoning hints on the back encourages the model to generate more diverse answers, which provides better search spaces for majority voting.

We explore the effect of increasing sampled responses in SC, which are shown in Fig. 4. We sample up to 30 responses for cost saving. As seen in the figure, sampling a higher number of responses improves the performance. We conjecture that combining diverse syntactic information may further benefit SC on NER.

4.4 Error Analysis

4.4.1 Error Types

We take Ontonotes 4 for error analysis. Table 3 summarizes the statistics of error types. Fig. 6 visualize the percentages of error types. Below is the introduction of error types:

Type. *OOD types*: predicted entity types not in the given label set; *Wrong types*: predicted types

```
Input Text: The player who temporarily ranks second is German athlete Bao Lizzo, with a total score of 355.02 points, slightly lower than Lanwei.

Gold Label: {"German":"Geo-Political Entity", "Lanwei": "Person", "Bao·Lizzo": "Person"}

Vanilla Ans: {"German athlete Bao Lizzo": "Person", "Lanwei": "Person"}

TS-SC Ans: {"Bao·Lizzo": "Person": "Person", "Lanwei": "Person", "German": "Geo-Political Entity"}

Corrected Error Types: Contain gold mention

Possible Reason: Benefits from syntactic information, i.e., word segmentation
```

here. Involved word segmentation: ["German", "athlete", "Bao Lizzo"].

```
Input Text: Despite her natural and effortless movements, her
difficulty cannot be compared to that of Luo Li, who only
scored 9.875 points and won a silver medal.
Gold Label: {"Luo Li": "Person"}
Vanilla Ans: {"Luo Li": "Person", "Silver medal": "Location"}
TS-SC Ans: {"Luo Li": "Person"}
Corrected Error Types: Completely-O
Possible Reason: Better understanding of the input text due to
syntactic information.
    Input Text: Xinhua News Agency, Tianjin, December 15th
    (Reporter Li Jianchang, intern Ge Suhong).
    Gold Label: {"Li Jianchang": "Person", "Tianjin": "Geo-
    Political Entity", "Xinhua News Agency": "Organization", "Ge Suhong": "Person"}
    Vanilla Ans: {"Xinhua News Agency": "Organization",
    "Tianjin": "Location", "Li Jianchang": "Person", "Ge
    Suhong": "Person"}
```

TS-SC Ans: {"Li Jianchang": "Person", "Ge Suhong":

Possible Reason: Inadequate understanding of entity types.

Optimization Direction: Provide entity type information.

"Person", "Xinhua News Agency": "Organization"}

(Omitted {"Tianjin": "Geo-Political Entity"})

Increased Error Types: Omitted mention

Figure 5: Case study of error correction and error increase with the proposed methods. We translate the original Chinese text into English in the demonstrations for readability. The upper two cases are errors corrected, and the lower two are errors increased. Texts in blue are involved entities in the error cases. Our method shows effectiveness on error corrections. With the suggested optimization strategies, the error increased might be eliminated.

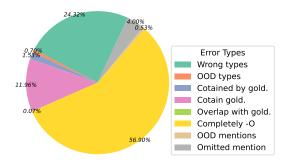


Figure 6: Percentage of different error types on Ontonotes 4 under the vanilla method.

incorrect but in the given label set.

syntactic information.

Boundary. *Contain gold*.: predicted mentions containing gold mentions; *Contained by gold*.: predicted mentions contained by gold mentions; *Overlap with gold*.: predicted mentions not in the two above situations but overlap with gold mentions.

Completely-O: predicted mentions that do not have any of the three above boundary situations with any gold mentions.

OOD mentions: predicted mentions that do not appear in the input text.

As shown in Fig. 6, the majority error types are *complete-O* and *wrong types*, which account for over 80% of all errors. The former may be due to

the incomplete annotation or that ChatGPT would guess entities based on its prior common knowledge. The latter may be due to the inadequate understanding of entity types. As seen in Table 3, decomposed-QA reduces the total error numbers by 9.4%; The combination of Tool augmentation, Syntactic prompting and SC (TS-SC) reduces the error numbers by 24.1%, showing remarkable capability in error corrections.

4.4.2 Case Study of Error Correction and Error Increase

As seen in Table 3, TS-SC reduces errors mainly in types of contain gold. and completely-O, and increases errors mainly in types of *contained by* gold. and omitted mentions. Thus, we conduct case study on these four types, which are shown in Fig. 5. TS-SC corrects errors of *contain gold*. and completely-O presumably by providing syntactic information and making the model better understand the input text. Meanwhile, TS-SC increases errors of contain gold. and omitted mentions presumably because of the misguiding of syntactic information and inadequate understanding of entity types, respectively. For the former, providing more accurate and comprehensive syntactic information might be a solution; for the latter, providing type information might be a direction of optimization.

Dataset	Method	0-shot	3-shot	5-shot	10-shot
	Vanilla	35.16 (1.57)	38.67 (3.57)	44.51 (5.78)	52.45 (4.13)
Ontonotes 4	Standard CoT	-	34.34 (6.61)	41.13 (6.31)	41.90 (2.43)
	Tool. w. word segmentation (Ours)	40.78 (2.58)	42.48 (3.34)	47.16 (5.42)	54.40 (2.68)
	Syn. w. word segmentation (Ours)	37.94 (1.49)	43.89 (3.67)	50.70 (7.26)	56.71 (3.70)
	Vanilla	27.85	35.81 (2.94)	37.44 (3.88)	41.13 (4.89)
PowerPlantFlat	Standard CoT	-	30.63 (6.45)	33.95 (3.59)	38.02 (1.03)
	Tool. w. word segmentation (Ours)	32.41	39.43 (1.91)	41.12 (4.35)	42.05 (4.74)
	Syn. w. word segmentation (Ours)	28.09	37.84 (2.59)	39.72 (2.79)	42.52 (3.71)

Table 4: Results under few-shot setting, where the number of shots is the number of texts. We randomly sample three sets of demonstrations and take the averages. Results for Ontonotes 4 are averaged over three sets of randomly sampled 300 samples from the test set. We report F1 values. Numbers in parentheses are the standard deviations. Numbers in **bold** are the best results. Our methods also achieve significant improvements in few-shot scenarios.

Dataset		ACE05]	BC5CDR	
Model	GPT-3.5	GPT-3	Llama2	GPT-3.5	GPT-3	Llama2
Vanilla	29.45	14.03	9.07	61.28	29.49	26.12
Decomposed-QA	35.57	23.88	15.53	65.45	38.73	28.30
Syn. w. dependency tree	26.65	27.93	16.98	59.69	41.62	34.46
Tool. w. dependency tree	34.34	27.59	17.31	62.79	43.69	39.94
Tool. + Syn. w. dependency tree	29.19	18.38	26.99	57.28	16.38	39.57

Table 5: Performance on GPT-3 (text-davinci-003) and Llama2 13B chat model. Results are averaged over three sets of randomly sampled 300 samples from the test set. We report the F1 values. Our proposed strategies show consistent improvements on various LLMs.

4.5 More analysis

Few-shot setting. We evaluate the proposed syntactic augmentation under few-shot setting. Han et al. (2023) investigate standard CoT on NER by generating intermediate rationales with ChatGPT. We take a different perspective: we encourage the model to explore syntactic information as their intermediate thinking steps. Detailed adaptations of our methods to the few-shot setting are explained in Appendix D. For the decomposed-QA and SC, we leave them to future work due to the cost budget.

We compared our methods to the vanilla method and standard CoT. We use ChatGPT to generate rationales in standard CoT, following (Han et al., 2023). Here, we use one general domain dataset, Ontonotes 4, and one domain-specific dataset, PowerPlantFlat, for demonstrations. The results are shown in Table 4, in which the word segmentation is used for demonstration. The results of various syntactic information are in Appendix D.

As observed in Table 4, the standard CoT does not bring improvements, even hurt the performance. This is presumably because standard CoT is very sensitive to the rationales constructed, which is also mentioned in (Han et al., 2023). However, our strategies have achieved significant improvements. This shows that the proposed methods are effective not only in the zero-shot scenario but also in the few-shot setting.

Other LLMs. We also evaluate our methods on GPT-3 (text-davinci-003) (Ouyang et al., 2022) and Llama2 (Touvron et al., 2023). Since Llama2 still has poor support for Chinese yet, we evaluate on two English datasets, one general-domain dataset, ACE05, and one biomedical dataset, BC5CDR (Li et al., 2016). The results are shown in Table 5, in which the dependency tree is used for demonstration. The complete results are in Appendix F. The main results of BC5CDR are in Appendix E. Table 5 shows that our methods exhibit consistent improvements across different LLMs, including the close-sourced ChatGPT model series and typical open-sourced model Llama.

5 Conclusion

We present an empirical study of zero-shot NER with ChatGPT, with four proposed strategies to simulate the reasoning potential of ChatGPT on NER. Inspired by the powerful reasoning capabilities of LLM on logical and arithmetic reasoning tasks, the proposed strategies involve task decomposition, syntactic augmentation, and tailored SC. We verify the effectiveness of our methods on Chinese and English scenarios, and on both domain-specific and general-domain datasets. We provide an analysis of the error types with suggested solutions. Besides, we verify the effectiveness of the proposed methods on the few-shot setting and other LLMs.

6 Limitations

For cost saving, we focus on the investigation of each individual syntactic information and have not explored the combinations of different kinds of syntactic information. Also, we have not investigated manual label orders on general-domain datasets for the same reason. We leave them to future work.

Acknowledgments

We would like to thank the anonymous reviewers for their insightful comments and constructive suggestions. This research is supported by the National Key Research and Development Program of China (Grant No. 2020YFB1707803) and Zhejiang Provincial Natural Science Foundation of China (LDT23F02023F02).

References

- Michael Bada, Miriam Eckert, Donald Evans, Kristin Garcia, Krista Shipley, Dmitry Sitnikov, William A Baumgartner, K Bretonnel Cohen, Karin Verspoor, Judith A Blake, et al. 2012. Concept annotation in the craft corpus. *BMC bioinformatics*, 13(1):1–20.
- Livio Baldini Soares, Nicholas FitzGerald, Jeffrey Ling, and Tom Kwiatkowski. 2019. Matching the blanks: Distributional similarity for relation learning. In *Proceedings of the 57th Annual Meeting of the Association for Computational Linguistics*, pages 2895–2905, Florence, Italy. Association for Computational Linguistics.
- Yubo Chen, Liheng Xu, Kang Liu, Daojian Zeng, and Jun Zhao. 2015. Event extraction via dynamic multipooling convolutional neural networks. In *Proceedings of the 53rd Annual Meeting of the Association for Computational Linguistics and the 7th International Joint Conference on Natural Language Processing (Volume 1: Long Papers)*, pages 167–176, Beijing, China. Association for Computational Linguistics.
- Aakanksha Chowdhery, Sharan Narang, Jacob Devlin, Maarten Bosma, Gaurav Mishra, Adam Roberts, Paul Barham, Hyung Won Chung, Charles Sutton, Sebastian Gehrmann, Parker Schuh, Kensen Shi, Sasha Tsvyashchenko, Joshua Maynez, Abhishek Rao, Parker Barnes, Yi Tay, Noam Shazeer, Vinodkumar Prabhakaran, Emily Reif, Nan Du, Ben Hutchinson, Reiner Pope, James Bradbury, Jacob Austin, Michael Isard, Guy Gur-Ari, Pengcheng Yin, Toju Duke, Anselm Levskaya, Sanjay Ghemawat, Sunipa Dev, Henryk Michalewski, Xavier Garcia, Vedant Misra, Kevin Robinson, Liam Fedus, Denny Zhou, Daphne Ippolito, David Luan, Hyeontaek Lim, Barret Zoph, Alexander Spiridonov, Ryan Sepassi,

- David Dohan, Shivani Agrawal, Mark Omernick, Andrew M. Dai, Thanumalayan Sankaranarayana Pillai, Marie Pellat, Aitor Lewkowycz, Erica Moreira, Rewon Child, Oleksandr Polozov, Katherine Lee, Zongwei Zhou, Xuezhi Wang, Brennan Saeta, Mark Diaz, Orhan Firat, Michele Catasta, Jason Wei, Kathy Meier-Hellstern, Douglas Eck, Jeff Dean, Slav Petrov, and Noah Fiedel. 2022. Palm: Scaling language modeling with pathways.
- Gamal Crichton, Sampo Pyysalo, Billy Chiu, and Anna Korhonen. 2017. A neural network multi-task learning approach to biomedical named entity recognition. *BMC bioinformatics*, 18(1):1–14.
- Leon Derczynski, Eric Nichols, Marieke Van Erp, and Nut Limsopatham. 2017. Results of the wnut2017 shared task on novel and emerging entity recognition. In *Proceedings of the 3rd Workshop on Noisy Usergenerated Text*, pages 140–147.
- Ridong Han, Tao Peng, Chaohao Yang, Benyou Wang, Lu Liu, and Xiang Wan. 2023. Is information extraction solved by chatgpt? an analysis of performance, evaluation criteria, robustness and errors. *arXiv* preprint arXiv:2305.14450.
- Han He and Jinho D. Choi. 2021. The stem cell hypothesis: Dilemma behind multi-task learning with transformer encoders. In *Proceedings of the 2021 Conference on Empirical Methods in Natural Language Processing*, pages 5555–5577, Online and Punta Cana, Dominican Republic. Association for Computational Linguistics.
- Takeshi Kojima, Shixiang Shane Gu, Machel Reid, Yutaka Matsuo, and Yusuke Iwasawa. 2022. Large language models are zero-shot reasoners. *arXiv preprint arXiv:2205.11916*.
- Md Tahmid Rahman Laskar, M Saiful Bari, Mizanur Rahman, Md Amran Hossen Bhuiyan, Shafiq Joty, and Jimmy Xiangji Huang. 2023. A systematic study and comprehensive evaluation of chatgpt on benchmark datasets. *arXiv preprint arXiv:2305.18486*.
- Bo Li, Gexiang Fang, Yang Yang, Quansen Wang, Wei Ye, Wen Zhao, and Shikun Zhang. 2023. Evaluating chatgpt's information extraction capabilities: An assessment of performance, explainability, calibration, and faithfulness. *arXiv* preprint arXiv:2304.11633.
- Jiao Li, Yueping Sun, Robin J Johnson, Daniela Sciaky, Chih-Hsuan Wei, Robert Leaman, Allan Peter Davis, Carolyn J Mattingly, Thomas C Wiegers, and Zhiyong Lu. 2016. Biocreative v cdr task corpus: a resource for chemical disease relation extraction. *Database*, 2016.
- Xiaoya Li, Xiaofei Sun, Yuxian Meng, Junjun Liang, Fei Wu, and Jiwei Li. 2020. Dice loss for data-imbalanced nlp tasks. In *Proceedings of the 58th Annual Meeting of the Association for Computational Linguistics*, pages 465–476, Online. Association for Computational Linguistics.

- Yuanyuan Liang, Jianing Wang, Hanlun Zhu, Lei Wang, Weining Qian, and Yunshi Lan. 2023. Prompting large language models with chain-of-thought for fewshot knowledge base question generation.
- Mingyu Derek Ma, Xiaoxuan Wang, Po-Nien Kung, P Jeffrey Brantingham, Nanyun Peng, and Wei Wang. 2023. Star: Boosting low-resource event extraction by structure-to-text data generation with large language models. *arXiv preprint arXiv:2305.15090*.
- OpenAI. 2022. Introducing chatgpt.
- OpenAI. 2023. Gpt-4 technical report.
- Long Ouyang, Jeffrey Wu, Xu Jiang, Diogo Almeida, Carroll Wainwright, Pamela Mishkin, Chong Zhang, Sandhini Agarwal, Katarina Slama, Alex Ray, John Schulman, Jacob Hilton, Fraser Kelton, Luke Miller, Maddie Simens, Amanda Askell, Peter Welinder, Paul F Christiano, Jan Leike, and Ryan Lowe. 2022. Training language models to follow instructions with human feedback. In *Advances in Neural Information Processing Systems*, volume 35, pages 27730–27744. Curran Associates, Inc.
- Nanyun Peng and Mark Dredze. 2015. Named entity recognition for Chinese social media with jointly trained embeddings. In *Proceedings of the 2015 Conference on Empirical Methods in Natural Language Processing*, pages 548–554, Lisbon, Portugal. Association for Computational Linguistics.
- Sampo Pyysalo, Tomoko Ohta, Rafal Rak, Dan Sullivan, Chunhong Mao, Chunxia Wang, Bruno Sobral, Jun'ichi Tsujii, and Sophia Ananiadou. 2012. Overview of the id, epi and rel tasks of bionlp shared task 2011. In *BMC bioinformatics*, volume 13, pages 1–26. Springer.
- Chengwei Qin, Aston Zhang, Zhuosheng Zhang, Jiaao Chen, Michihiro Yasunaga, and Diyi Yang. 2023. Is chatgpt a general-purpose natural language processing task solver?
- Erik F Sang and Fien De Meulder. 2003. Introduction to the conll-2003 shared task: Language-independent named entity recognition. *arXiv* preprint cs/0306050.
- Jianlin Su, Ahmed Murtadha, Shengfeng Pan, Jing Hou,Jun Sun, Wanwei Huang, Bo Wen, and Yunfeng Liu.2022. Global pointer: Novel efficient span-based approach for named entity recognition.
- Romal Thoppilan, Daniel De Freitas, Jamie Hall, Noam Shazeer, Apoorv Kulshreshtha, Heng-Tze Cheng, Alicia Jin, Taylor Bos, Leslie Baker, Yu Du, YaGuang Li, Hongrae Lee, Huaixiu Steven Zheng, Amin Ghafouri, Marcelo Menegali, Yanping Huang, Maxim Krikun, Dmitry Lepikhin, James Qin, Dehao Chen, Yuanzhong Xu, Zhifeng Chen, Adam Roberts, Maarten Bosma, Vincent Zhao, Yanqi Zhou, Chung-Ching Chang, Igor Krivokon, Will Rusch, Marc Pickett, Pranesh Srinivasan, Laichee Man, Kathleen Meier-Hellstern, Meredith Ringel Morris, Tulsee

- Doshi, Renelito Delos Santos, Toju Duke, Johnny Soraker, Ben Zevenbergen, Vinodkumar Prabhakaran, Mark Diaz, Ben Hutchinson, Kristen Olson, Alejandra Molina, Erin Hoffman-John, Josh Lee, Lora Aroyo, Ravi Rajakumar, Alena Butryna, Matthew Lamm, Viktoriya Kuzmina, Joe Fenton, Aaron Cohen, Rachel Bernstein, Ray Kurzweil, Blaise Aguera-Arcas, Claire Cui, Marian Croak, Ed Chi, and Quoc Le. 2022. Lamda: Language models for dialog applications.
- Hugo Touvron, Louis Martin, Kevin Stone, Peter Albert, Amjad Almahairi, Yasmine Babaei, Nikolay Bashlykov, Soumya Batra, Prajjwal Bhargava, Shruti Bhosale, et al. 2023. Llama 2: Open foundation and fine-tuned chat models. *arXiv preprint arXiv:2307.09288*.
- Zhen Wan, Fei Cheng, Zhuoyuan Mao, Qianying Liu, Haiyue Song, Jiwei Li, and Sadao Kurohashi. 2023. Gpt-re: In-context learning for relation extraction using large language models. *arXiv preprint arXiv:2305.02105*.
- Boshi Wang, Sewon Min, Xiang Deng, Jiaming Shen, You Wu, Luke Zettlemoyer, and Huan Sun. 2022a. Towards understanding chain-of-thought prompting: An empirical study of what matters. *arXiv preprint arXiv:2212.10001*.
- Shuhe Wang, Xiaofei Sun, Xiaoya Li, Rongbin Ouyang, Fei Wu, Tianwei Zhang, Jiwei Li, and Guoyin Wang. 2023. Gpt-ner: Named entity recognition via large language models. *arXiv preprint arXiv:2304.10428*.
- Xinyu Wang, Yong Jiang, Nguyen Bach, Tao Wang, Zhongqiang Huang, Fei Huang, and Kewei Tu. 2021. Improving named entity recognition by external context retrieving and cooperative learning. In *Proceedings of the 59th Annual Meeting of the Association for Computational Linguistics and the 11th International Joint Conference on Natural Language Processing (Volume 1: Long Papers)*, pages 1800–1812, Online. Association for Computational Linguistics.
- Xuezhi Wang, Jason Wei, Dale Schuurmans, Quoc Le, Ed Chi, Sharan Narang, Aakanksha Chowdhery, and Denny Zhou. 2022b. Self-consistency improves chain of thought reasoning in language models. *arXiv* preprint arXiv:2203.11171.
- Jason Wei, Xuezhi Wang, Dale Schuurmans, Maarten Bosma, Ed Chi, Quoc Le, and Denny Zhou. 2022. Chain of thought prompting elicits reasoning in large language models. arXiv preprint arXiv:2201.11903.
- Xiang Wei, Xingyu Cui, Ning Cheng, Xiaobin Wang, Xin Zhang, Shen Huang, Pengjun Xie, Jinan Xu, Yufeng Chen, Meishan Zhang, et al. 2023. Zeroshot information extraction via chatting with chatgpt. arXiv preprint arXiv:2302.10205.
- Juntao Yu, Bernd Bohnet, and Massimo Poesio. 2020. Named entity recognition as dependency parsing. In

Proceedings of the 58th Annual Meeting of the Association for Computational Linguistics, pages 6470–6476, Online. Association for Computational Linguistics.

Suxiang Zhang, Ying Qin, Juan Wen, and Xiaojie Wang. 2006. Word segmentation and named entity recognition for SIGHAN bakeoff3. In *Proceedings of the Fifth SIGHAN Workshop on Chinese Language Processing*, pages 158–161, Sydney, Australia. Association for Computational Linguistics.

Zhuosheng Zhang, Aston Zhang, Mu Li, and Alex Smola. 2022. Automatic chain of thought prompting in large language models. *arXiv preprint arXiv:2210.03493*.

Zexuan Zhong and Danqi Chen. 2021. A frustratingly easy approach for entity and relation extraction. In *Proceedings of the 2021 Conference of the North American Chapter of the Association for Computational Linguistics: Human Language Technologies*, pages 50–61, Online. Association for Computational Linguistics.

Denny Zhou, Nathanael Schärli, Le Hou, Jason Wei, Nathan Scales, Xuezhi Wang, Dale Schuurmans, Olivier Bousquet, Quoc Le, and Ed Chi. 2022. Least-to-most prompting enables complex reasoning in large language models. *arXiv preprint arXiv:2205.10625*.

A Statistics of PowerPlant Datasets

Table 6 shows the overall statistics of the Power-Plant datasets, and Table 8 displays the classwise statistics.

Dataset	Split	#Sentences	#Entities
Elet	Train	3087	4379
Flat	Test	401	540
Nested	Train	3047	6924
Nesteu	Test	492	1109

Table 6: Statistics of PowerPlant datasets.

B Statistics of Errors on PowerPlantFlat

Table 7 summarizes the statistics of error types on PowerPlantFlat under vanilla, decomposed-QA, and TS-SC methods. Fig. 7 shows the percentages of error types on PowerPlantFlat under vanilla method.

Error Typ	es	Vanilla	QA	TS-SC
Type	OOD types	0	0	0
	Wrong types	90	66	65
Boundary	Cotain gold.	153	167	110
	Cotained by gold.	31	51	76
	Overlap with gold.	8	8	3
Completely	y-O	439	406	279
Omitted m	entions	65	37	56
OOD ment	ions	14	32	14
Total		800	767	603

Table 7: Numbers of different error types on Power-PlantFlat. "QA" refers to decomposed-QA, "TS-SC" refers to the combination of tool augmentation, syntactic prompting, and SC. Numbers in bold denote the best results on PowerPlantFlat, i.e., the least errors.

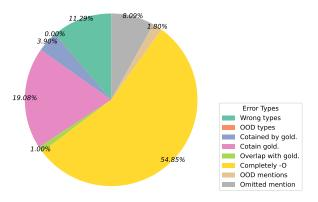


Figure 7: Percentage of different error types on Power-PlantFlat under the vanilla setting.

C Performance Under Vanilla Setting

We also investigate the effect of our proposed reasoning techniques on the standard setting. The results are shown in Table 9. From the table, we can conclude that the potential of the syntactic information cannot be fully exploited under the standard setting. On the contrary, the proposed decomposed-QA paradigm effectively utilizes the syntactic information, as shown in Tabel 2 and Figure 3.

Under standard setting, the reasoning techniques bring limited benefits for general-domain datasets, sometimes even hurting the performance. However, these techniques exhibit improvements on domain-specific datasets, *i.e.*, out-of-distribution datasets. This is presumably because out-of-distribution data is much more challenging than general-domain data for ChatGPT. The reasoning techniques lead the model to have a better understanding of the out-of-distribution data.

D Syntactic Augmentation Under Few-shot Setting

The following are the adaptations of our proposed syntactic augmentation strategies to the few-shot setting. (1) Syntactic prompting: For the test sample, we ask the model to first perform syntactic analysis and then recognize entities. For demonstrations, we use parsing tools to generate intermediate syntactic parsing results. (2) Tool augmentation: We provide both the text and syntactic information for the demonstrations and the test sample.

Table 10 shows the experiment results under the 3-shot setting.

E Evaluation on More Datasets

We additionally evaluate the proposed methods on more datasets, including general-domain datasets, CoNLL-2003 (Sang and De Meulder, 2003), WNUT-17(Derczynski et al., 2017), and domain-specific datasets (i.e., biomedical domain), BC5CDR (Li et al., 2016), BioNLP11 (Pyysalo et al., 2012), and CRAFT (Bada et al., 2012; Crichton et al., 2017).

The results are shown in Table 11. We found that the proposed reasoning techniques cannot guarantee performance improvements on CoNLL-2003 and WNUT-17 and even hurt the performance. This is presumably because the label logic of these two datasets is not suitable for decomposition, and the syntactic information generated for them is noisy.

Meanwhile, we conjecture that this is also due to the fact that CoNLL-2003 and WNUT-17 contain more numbers of shorter texts, on which the reasoning techniques are difficult to leverage their advantages. However, the proposed methods achieve significant improvements in biomedical domain datasets BC5CDR, BioNLP11, and CRAFT. This demonstrates that the proposed methods can also improve zero-shot NER of other challenging domains besides the electric power domain. Plus the five datasets evaluated in Table 11, we evaluate on **twelve** benchmarks in total and achieve remarkable improvements on **ten** datasets among them.

F Evaluation on Other LLMs

The complete results on GPT-3 and Llama2 are shown in Table 12. These results show that our methods exhibit consistent improvements across different LLMs. On the smallest LLM evaluated, Llama2 13B, our proposed strategies still achieve remarkable performance improvements, with 19.72% and 17.51% F1 improvements on ACE05 and BC5CDR, respectively. This reveals that our methods have wide applicability to various sizes of LLMs, which is beneficial for low-resource scenarios such as when only smaller LLMs are affordable.

G Label Order

Table 13 displays label orders used in our main experiments and the corresponding results under basic decomposed-QA. On the power plant datasets, manual label orders provided by domain experts achieve significantly better results. This demonstrates that when dealing with domain-specific datasets with ChatGPT, one may turn to domain knowledge to boost performance.

Table 14 displays the label orders of additional datasets.

Table 15 shows the instructions for asking Chat-GPT to provide label orders of PowerPlantFlat and ACE05 datasets.

H Prompts

We show all of our prompts with Ontonotes 4 and ACE05 as examples. The prompts are in Table 16, 17, 18 and 19.

Label	Chinese Label	Fla	ıt	Nested		
Lusei	Cimiese Edwer	Train	Test	Train	Test	
System name	系统名称	132	10	143	21	
System identity	系统标识	357	49	1654	270	
Device name	设备名称	1239	159	1191	199	
Device identity	设备标识	1517	185	1462	243	
Component name	部件名称	763	97	771	108	
Location name	地点	200	24	197	30	
Person	人员	171	16	184	24	
Reactor Status	反应堆状态	-	-	88	13	
Power Plant Event	电站事件	-	-	1234	201	

Table 8: Classwise statistics of PowerPlant datasets.

Metho	d	PPF	PPN	Weibo	MSRA	Ontonotes 4	ACE04	ACE05
Vanilla		27.85	20.43	30.09	45.51	33.74	20.09	28.12
Self-Co	onsistency	28.85	20.72	31.02	-	-	19.97	28.21
Syntac	tic Prompting							
Front	Word segmentation Noun phrases POS tags	28.09 28.94 30.12	20.37 21.81 22.47	28.48 28.89 27.23	41.72 41.5 41.20	30.82 30.89 30.59	- 18.77 19.54	26.21 28.27
	Constituency Tree Dependency Tree	26.38 27.21	20.47 20.7	28.23 28.51	40.62 40.44	30.61 30.77	19.75 19.68	28.49 28.46
Back	Word segmentation Noun phrases POS tags Constituency Tree Dependency Tree	27.37 31.65 28.24 30.31 26.08	20.58 21.36 17.70 20.53 17.47	20.10 17.09 19.38 17.74 14.09	42.92 42.60 42.34 42.52 42.68	32.03 31.62 31.86 31.88 31.64	19.69 20.60 20.42 20.33	26.05 25.65 23.98 26.31
Tool au	gmentation							
Front	Word segmentation POS tags Constituency Tree Dependency Tree	32.28 28.13 23.62 26.08	26.57 24.17 20.97 17.47	25.37 24.86 22.98 14.09	38.84 37.29 30.45 42.68	29.75 29.95 26.1 31.64	19.14 16.97 20.33	28.14 27.65 26.31
Back	Word segmentation POS tags Constituency Tree Dependency Tree	28.57 22.04 22.46 21.36	26.81 202.5 21.82 20.25	21.88 24.69 20.79 25.18	34.19 34.77 30.81 32.73	26.77 27.84 24.62 26.88	18.16 16.09 16.13	25.17 23.60 21.67
SOTA	(fully-supervised)	68.54	70.41	72.77	96.72	84.47	90.3	90.9

Table 9: Performance of reasoning techniques under the vanilla setting (without decomposition). In this table, "vanilla" specifically refers to the zero-shot method without any techniques. We report the F1 values on entire test sets. We spare the SC on MSRA and Ontonotes 4 for cost saving.

Method		Ontonotes 4	PowerPlantFlat
Va	nilla	38.71 (3.34)	35.81 (2.94)
Decomp	oosed-QA	43.30 (1.84)	43.75 (3.06)
	Word segmentation	40.12 (3.22)	37.33 (2.70)
Crom	POS tag	44.11 (3.52)	36.42 (0.26)
Syn.	Constituency tree	38.81 (2.38)	33.66 (2.50)
	Dependency tree	35.05 (1.41)	36.16 (1.43)
	Word segmentation	41.28 (3.65)	38.7 (2.27)
Cym + CC	POS tag	44.93 (4.02)	36.19 (0.65)
Syn. + SC	Constituency tree	41.89 (3.50)	36.05 (2.65)
	Dependency tree	37.98 (2.56)	39.06 (0.78)
	Word segmentation	42.33 (3.14)	39.43 (1.91)
Tool.	POS tag	42.51 (2.44)	37.04 (0.72)
	Constituency tree	38.51 (4.17)	35.14 (2.84)
	Dependency tree	36.12 (1.93)	33.54 (1.44)
	Word segmentation	40.49 (12.05)	41.09 (2.71)
Tool. + SC	POS tag	43.28 (2.69)	38.66 (2.05)
1001. + SC	Constituency tree	40.12 (4.31)	35.54 (2.66)
	Dependency tree	38.39 (2.50)	35.79 (1.87)
	Word segmentation	43.11 (2.52)	39.69 (2.61)
Tool Cross	POS tag	42.44 (2.67)	36.35 (1.81)
Tool. + Syn.	Constituency tree	38.31 (3.30)	34.45 (2.53)
	Dependency tree	35.21 (2.26)	34.1 (1.06)
	Word segmentation	42.18 (2.29)	41.43 (1.78)
Tool Cun CC	POS tag	41.53 (3.25)	37.95 (2.03)
Tool. + Syn. + SC	Constituency tree	41.57 (4.54)	35.32 (3.82)
	Dependency tree	40.33 (4.87)	35.85 (2.14)

Table 10: Performance of syntactic augmentation under 3-shot setting. We randomly sample three sets of demonstrations and report the means and standard deviations of F1 values. Numbers in parentheses are standard deviations. Numbers in **bold** are the best results in each category. The proposed syntactic augmentation exhibits significant improvements in the few-setting.

Decomposed-QA 59.67 (0.36) 42.39 (1.99) 65.45 (0.89) 55.3 (0.54) 23.99 (2.65) Syn. (Front) Noun phrases 57.13 (0.41) 39.75 (2.42) 64.41 (1.74) 52.73 (1.89) 22.92 (3.04) POS tag 55.14 (0.98) 39.74 (1.98) 66.24 (2.40) 53.97 (0.99) 23.59 (2.01) Constituency tree 56.36 (1.07) 39.66 (1.51) 64.7 (0.80) 53.98 (1.24) 23.84 (1.94) Dependency tree 54.27 (1.54) 38.36 (0.37) 65.56 (1.20) 54.37 (0.83) 23.51 (2.06) Syn. (Back) Noun phrases 58.89 (1.39) 36.47 (1.10) 60.44 (0.57) 51.99 (1.27) 21.71 (1.89) POS tag 56.12 (1.54) 38.12 (0.55) 58.19 (1.55) 54.41 (2.62) 22.69 (3.76) Constituency tree 55.66 (2.17) 37.75 (2.04) 47.81 (1.99) 43.58 (1.44) 23.86 (1.30) Dependency tree 58.36 (1.11) 37.49 (1.56) 59.69 (0.76) 55.23 (0.77) 22.84 (1.59) Tool. POS tag 62.79 (2.54) 43.81 (2.15) 66.4 (1.44) 52.38 (0.35)	Dataset	CoNLL-2003	WNUT-17	BC5CDR	BioNLP11	CRAFT
Syn. (Front) Syn. (Front) Noun phrases 57.13 (0.41) 39.75 (2.42) 64.41 (1.74) 52.73 (1.89) 22.92 (3.04) POS tag 55.14 (0.98) 39.74 (1.98) 66.24 (2.40) 53.97 (0.99) 23.59 (2.01) Constituency tree 56.36 (1.07) 39.66 (1.51) 64.7 (0.80) 53.98 (1.24) 23.84 (1.94) Dependency tree 54.27 (1.54) 38.36 (0.37) 65.56 (1.20) 54.37 (0.83) 23.51 (2.06) Syn. (Back) Noun phrases 58.89 (1.39) 36.47 (1.10) 60.44 (0.57) 51.99 (1.27) 21.71 (1.89) POS tag 56.12 (1.54) 38.12 (0.55) 58.19 (1.55) 54.41 (2.62) 22.69 (3.76) Constituency tree 55.66 (2.17) 37.75 (2.04) 47.81 (1.99) 43.58 (1.44) 23.86 (1.30) Dependency tree 58.36 (1.11) 37.49 (1.56) 59.69 (0.76) 55.23 (0.77) 22.84 (1.59) Tool. POS tag 62.79 (2.54) 43.81 (2.15) 66.4 (1.44) 52.38 (0.35) 24.54 (3.87) Constituency tree 60.96 (0.34) <td< td=""><td>Vanilla</td><td>69.42 (0.91)</td><td>46.61 (2.97)</td><td>61.28 (3.11)</td><td>51.29 (2.48)</td><td>21.66 (1.41)</td></td<>	Vanilla	69.42 (0.91)	46.61 (2.97)	61.28 (3.11)	51.29 (2.48)	21.66 (1.41)
Noun phrases 57.13 (0.41) 39.75 (2.42) 64.41 (1.74) 52.73 (1.89) 22.92 (3.04) POS tag 55.14 (0.98) 39.74 (1.98) 66.24 (2.40) 53.97 (0.99) 23.59 (2.01) Constituency tree 56.36 (1.07) 39.66 (1.51) 64.7 (0.80) 53.98 (1.24) 23.84 (1.94) Dependency tree 54.27 (1.54) 38.36 (0.37) 65.56 (1.20) 54.37 (0.83) 23.51 (2.06) Syn. (Back) Noun phrases 58.89 (1.39) 36.47 (1.10) 60.44 (0.57) 51.99 (1.27) 21.71 (1.89) POS tag 56.12 (1.54) 38.12 (0.55) 58.19 (1.55) 54.41 (2.62) 22.69 (3.76) Constituency tree 55.66 (2.17) 37.75 (2.04) 47.81 (1.99) 43.58 (1.44) 23.86 (1.30) Dependency tree 58.36 (1.11) 37.49 (1.56) 59.69 (0.76) 55.23 (0.77) 22.84 (1.59) Tool. POS tag 62.79 (2.54) 43.81 (2.15) 66.4 (1.44) 52.38 (0.35) 24.54 (3.87) Constituency tree 60.96 (0.34) 44.3 (1.02) 65.02 (3.00) 51.44 (0.81)	Decomposed-QA	59.67 (0.36)	42.39 (1.99)	65.45 (0.89)	55.3 (0.54)	23.99 (2.65)
POS tag 55.14 (0.98) 39.74 (1.98) 66.24 (2.40) 53.97 (0.99) 23.59 (2.01) Constituency tree 56.36 (1.07) 39.66 (1.51) 64.7 (0.80) 53.98 (1.24) 23.84 (1.94) Dependency tree 54.27 (1.54) 38.36 (0.37) 65.56 (1.20) 54.37 (0.83) 23.51 (2.06) Syn. (Back) Noun phrases 58.89 (1.39) 36.47 (1.10) 60.44 (0.57) 51.99 (1.27) 21.71 (1.89) POS tag 56.12 (1.54) 38.12 (0.55) 58.19 (1.55) 54.41 (2.62) 22.69 (3.76) Constituency tree 55.66 (2.17) 37.75 (2.04) 47.81 (1.99) 43.58 (1.44) 23.86 (1.30) Dependency tree 58.36 (1.11) 37.49 (1.56) 59.69 (0.76) 55.23 (0.77) 22.84 (1.59) Tool. POS tag 62.79 (2.54) 43.81 (2.15) 66.4 (1.44) 52.38 (0.35) 24.54 (3.87) Constituency tree 60.96 (0.34) 44.3 (1.02) 65.02 (3.00) 51.44 (0.81) 23.88 (2.24) Dependency tree 59.23 (3.13) 41.6 (1.30) 62.79 (2.62) 42.71 (0.73) 24.86 (2.45)	Syn. (Front)					
Constituency tree 56.36 (1.07) 39.66 (1.51) 64.7 (0.80) 53.98 (1.24) 23.84 (1.94) Dependency tree 54.27 (1.54) 38.36 (0.37) 65.56 (1.20) 54.37 (0.83) 23.51 (2.06) Syn. (Back) Noun phrases 58.89 (1.39) 36.47 (1.10) 60.44 (0.57) 51.99 (1.27) 21.71 (1.89) POS tag 56.12 (1.54) 38.12 (0.55) 58.19 (1.55) 54.41 (2.62) 22.69 (3.76) Constituency tree 55.66 (2.17) 37.75 (2.04) 47.81 (1.99) 43.58 (1.44) 23.86 (1.30) Dependency tree 58.36 (1.11) 37.49 (1.56) 59.69 (0.76) 55.23 (0.77) 22.84 (1.59) Tool. POS tag 62.79 (2.54) 43.81 (2.15) 66.4 (1.44) 52.38 (0.35) 24.54 (3.87) Constituency tree 60.96 (0.34) 44.3 (1.02) 65.02 (3.00) 51.44 (0.81) 23.88 (2.24) Dependency tree 59.23 (3.13) 41.6 (1.30) 62.79 (2.62) 42.71 (0.73) 24.86 (2.45)	Noun phrases	57.13 (0.41)	39.75 (2.42)	64.41 (1.74)	52.73 (1.89)	22.92 (3.04)
Dependency tree 54.27 (1.54) 38.36 (0.37) 65.56 (1.20) 54.37 (0.83) 23.51 (2.06) Syn. (Back) Noun phrases 58.89 (1.39) 36.47 (1.10) 60.44 (0.57) 51.99 (1.27) 21.71 (1.89) POS tag 56.12 (1.54) 38.12 (0.55) 58.19 (1.55) 54.41 (2.62) 22.69 (3.76) Constituency tree 55.66 (2.17) 37.75 (2.04) 47.81 (1.99) 43.58 (1.44) 23.86 (1.30) Dependency tree 58.36 (1.11) 37.49 (1.56) 59.69 (0.76) 55.23 (0.77) 22.84 (1.59) Tool. POS tag 62.79 (2.54) 43.81 (2.15) 66.4 (1.44) 52.38 (0.35) 24.54 (3.87) Constituency tree 60.96 (0.34) 44.3 (1.02) 65.02 (3.00) 51.44 (0.81) 23.88 (2.24) Dependency tree 59.23 (3.13) 41.6 (1.30) 62.79 (2.62) 42.71 (0.73) 24.86 (2.45)	POS tag	55.14 (0.98)	39.74 (1.98)	66.24 (2.40)	53.97 (0.99)	23.59 (2.01)
Syn. (Back) Syn. (Back) Noun phrases 58.89 (1.39) 36.47 (1.10) 60.44 (0.57) 51.99 (1.27) 21.71 (1.89) POS tag 56.12 (1.54) 38.12 (0.55) 58.19 (1.55) 54.41 (2.62) 22.69 (3.76) Constituency tree 55.66 (2.17) 37.75 (2.04) 47.81 (1.99) 43.58 (1.44) 23.86 (1.30) Dependency tree 58.36 (1.11) 37.49 (1.56) 59.69 (0.76) 55.23 (0.77) 22.84 (1.59) Tool. POS tag 62.79 (2.54) 43.81 (2.15) 66.4 (1.44) 52.38 (0.35) 24.54 (3.87) Constituency tree 60.96 (0.34) 44.3 (1.02) 65.02 (3.00) 51.44 (0.81) 23.88 (2.24) Dependency tree 59.23 (3.13) 41.6 (1.30) 62.79 (2.62) 42.71 (0.73) 24.86 (2.45)	Constituency tree	56.36 (1.07)	39.66 (1.51)	64.7 (0.80)	53.98 (1.24)	23.84 (1.94)
Noun phrases 58.89 (1.39) 36.47 (1.10) 60.44 (0.57) 51.99 (1.27) 21.71 (1.89) POS tag 56.12 (1.54) 38.12 (0.55) 58.19 (1.55) 54.41 (2.62) 22.69 (3.76) Constituency tree 55.66 (2.17) 37.75 (2.04) 47.81 (1.99) 43.58 (1.44) 23.86 (1.30) Dependency tree 58.36 (1.11) 37.49 (1.56) 59.69 (0.76) 55.23 (0.77) 22.84 (1.59) Tool. POS tag 62.79 (2.54) 43.81 (2.15) 66.4 (1.44) 52.38 (0.35) 24.54 (3.87) Constituency tree 60.96 (0.34) 44.3 (1.02) 65.02 (3.00) 51.44 (0.81) 23.88 (2.24) Dependency tree 59.23 (3.13) 41.6 (1.30) 62.79 (2.62) 42.71 (0.73) 24.86 (2.45)	Dependency tree	54.27 (1.54)	38.36 (0.37)	65.56 (1.20)	54.37 (0.83)	23.51 (2.06)
POS tag Constituency tree 55.66 (2.17) 37.75 (2.04) 47.81 (1.99) 43.58 (1.44) 23.86 (1.30) 58.19 (1.55) 54.41 (2.62) 22.69 (3.76) 55.66 (2.17) 37.75 (2.04) 47.81 (1.99) 43.58 (1.44) 23.86 (1.30) 59.69 (0.76) 55.23 (0.77) 22.84 (1.59) 50.10	Syn. (Back)					
Constituency tree 55.66 (2.17) 37.75 (2.04) 47.81 (1.99) 43.58 (1.44) 23.86 (1.30) Dependency tree 58.36 (1.11) 37.49 (1.56) 59.69 (0.76) 55.23 (0.77) 22.84 (1.59) Tool. POS tag 62.79 (2.54) 43.81 (2.15) 66.4 (1.44) 52.38 (0.35) 24.54 (3.87) Constituency tree 60.96 (0.34) 44.3 (1.02) 65.02 (3.00) 51.44 (0.81) 23.88 (2.24) Dependency tree 59.23 (3.13) 41.6 (1.30) 62.79 (2.62) 42.71 (0.73) 24.86 (2.45)	Noun phrases	58.89 (1.39)	36.47 (1.10)	60.44 (0.57)	51.99 (1.27)	21.71 (1.89)
Dependency tree 58.36 (1.11) 37.49 (1.56) 59.69 (0.76) 55.23 (0.77) 22.84 (1.59) Tool. POS tag 62.79 (2.54) 43.81 (2.15) 66.4 (1.44) 52.38 (0.35) 24.54 (3.87) Constituency tree 60.96 (0.34) 44.3 (1.02) 65.02 (3.00) 51.44 (0.81) 23.88 (2.24) Dependency tree 59.23 (3.13) 41.6 (1.30) 62.79 (2.62) 42.71 (0.73) 24.86 (2.45)	POS tag	56.12 (1.54)	38.12 (0.55)	58.19 (1.55)	54.41 (2.62)	22.69 (3.76)
Tool. POS tag 62.79 (2.54) 43.81 (2.15) 66.4 (1.44) 52.38 (0.35) 24.54 (3.87) Constituency tree 60.96 (0.34) 44.3 (1.02) 65.02 (3.00) 51.44 (0.81) 23.88 (2.24) Dependency tree 59.23 (3.13) 41.6 (1.30) 62.79 (2.62) 42.71 (0.73) 24.86 (2.45)	Constituency tree	55.66 (2.17)	37.75 (2.04)	47.81 (1.99)	43.58 (1.44)	23.86 (1.30)
POS tag 62.79 (2.54) 43.81 (2.15) 66.4 (1.44) 52.38 (0.35) 24.54 (3.87) Constituency tree 60.96 (0.34) 44.3 (1.02) 65.02 (3.00) 51.44 (0.81) 23.88 (2.24) Dependency tree 59.23 (3.13) 41.6 (1.30) 62.79 (2.62) 42.71 (0.73) 24.86 (2.45)	Dependency tree	58.36 (1.11)	37.49 (1.56)	59.69 (0.76)	55.23 (0.77)	22.84 (1.59)
Constituency tree 60.96 (0.34) 44.3 (1.02) 65.02 (3.00) 51.44 (0.81) 23.88 (2.24) Dependency tree 59.23 (3.13) 41.6 (1.30) 62.79 (2.62) 42.71 (0.73) 24.86 (2.45)	Tool.					
Dependency tree 59.23 (3.13) 41.6 (1.30) 62.79 (2.62) 42.71 (0.73) 24.86 (2.45)	POS tag	62.79 (2.54)	43.81 (2.15)	66.4 (1.44)	52.38 (0.35)	24.54 (3.87)
	Constituency tree	60.96 (0.34)	44.3 (1.02)	65.02 (3.00)	51.44 (0.81)	23.88 (2.24)
Tool. + Syn. (Front)	Dependency tree	59.23 (3.13)	41.6 (1.30)	62.79 (2.62)	42.71 (0.73)	24.86 (2.45)
	Tool. + Syn. (Front)					
POS tag 63.46 (1.02) 43.9 (2.21) 64.24 (1.83) 49.87 (0.85) 25.05 (2.12)	POS tag	63.46 (1.02)	43.9 (2.21)	64.24 (1.83)	49.87 (0.85)	25.05 (2.12)
Constituency tree 59.59 (0.99) 44.68 (2.59) 65.43 (2.51) 50.6 (1.39) 24.5 (2.76)	Constituency tree	59.59 (0.99)	44.68 (2.59)	65.43 (2.51)	50.6 (1.39)	24.5 (2.76)
Dependency tree 57.93 (2.05) 40.96 (3.57) 59.93 (1.88) 40.18 (1.63) 24.46 (2.50)	Dependency tree	57.93 (2.05)	40.96 (3.57)	59.93 (1.88)	40.18 (1.63)	24.46 (2.50)
Tool. + Syn. (Back)						
POS tag 58.08 (0.27) 39.32 (4.42) 60.84 (3.47) 47.9 (1.88) 13.71 (1.90)	POS tag	58.08 (0.27)	39.32 (4.42)	60.84 (3.47)	47.9 (1.88)	13.71 (1.90)
Constituency tree 58.95 (2.19) 37.91 (5.46) 54.57 (1.86) 42.27 (2.78) 20.64 (1.85)	Constituency tree	58.95 (2.19)	37.91 (5.46)	54.57 (1.86)	42.27 (2.78)	20.64 (1.85)
Dependency tree 54.68 (1.27) 36.7 (3.07) 57.28 (1.37) 45.62 (3.46) 24.05 (4.05)	Dependency tree	54.68 (1.27)	36.7 (3.07)	57.28 (1.37)	45.62 (3.46)	24.05 (4.05)

Table 11: Performance on additional datasets. Results are averaged over three sets of randomly sampled 300 samples from the test set. We report the means and standard deviations of F1 values. Numbers in parentheses are standard deviations. Numbers in **bold** are best results in each category.

Dataset		ACE05			BC5CDR	
Model	GPT-3.5	GPT-3	Llama2	GPT-3.5	GPT-3	Llama2
Vanilla	29.45 (0.69)	14.03 (0.94)	9.07 (1.33)	61.28 (3.11)	29.49 (3.12)	26.12 (2.94)
Decomposed-QA	35.57 (0.83)	23.88 (2.21)	15.53 (1.53)	65.45 (0.89)	38.73 (2.58)	28.30 (0.73)
Syn. (Front)						
Noun phrases	34.63 (0.78)	21.74 (2.16)	17.30 (1.08)	64.41 (1.74)	39.38 (3.01)	36.20 (1.24)
POS tag	34.28 (0.45)	21.98 (2.90)	23.86 (6.79)	66.24 (2.40)	45.31 (1.34)	34.65 (2.35)
Constituency tree	34.47 (0.77)	22.38 (2.09)	21.76 (0.31)	64.70 (0.80)	42.09 (1.51)	36.92 (0.37)
Dependency tree	35.77 (0.45)	22.84 (2.81)	25.91 (1.20)	65.56 (1.20)	43.19 (0.93)	33.11 (0.31)
Syn. (Back)						
Noun phrases	29.78 (0.64)	24.45 (2.29)	15.73 (1.93)	60.44 (0.57)	35.17 (1.88)	33.75 (1.26)
POS tag	29.72 (2.06)	30.73 (2.90)	16.51 (1.82)	58.19 (1.55)	45.17 (3.00)	34.62 (3.02)
Constituency tree	22.23 (0.40)	27.08 (2.82)	16.45 (1.74)	47.81 (1.99)	39.72 (1.96)	35.17 (0.88)
Dependency tree	26.65 (0.78)	27.93 (2.73)	16.98 (1.23)	59.69 (0.76)	41.62 (2.30)	34.46 (1.81)
Tool.						
POS tag	35.35 (0.34)	24.74 (0.88)	18.00 (1.02)	66.40 (1.44)	47.04 (2.39)	40.45 (1.11)
Constituency tree	34.54 (2.26)	26.84 (2.46)	17.36 (0.65)	65.02 (3.00)	52.77 (2.73)	38.95 (0.85)
Dependency tree	34.34 (0.52)	27.59 (2.05)	17.31 (2.14)	62.79 (2.62)	43.69 (2.33)	39.94 (1.05)
Tool. + Syn. (Front)						
POS tag	36.78 (1.36)	26.21 (1.88)	17.94 (1.28)	64.24 (1.83)	47.70 (2.46)	33.84 (1.63)
Constituency tree	33.51 (3.04)	29.93 (2.03)	18.11 (1.42)	65.43 (2.51)	54.12 (3.00)	30.23 (1.65)
Dependency tree	34.09 (0.78)	30.62 (1.79)	15.75 (2.38)	59.93 (1.88)	43.26 (2.11)	38.16 (4.50)
Tool. + Syn. (Back)						
POS tag	35.70 (1.17)	22.08 (1.32)	24.50 (2.09)	60.84 (3.47)	17.72 (1.87)	43.63 (2.61)
Constituency tree	29.64 (2.95)	15.06 (0.23)	23.87 (1.18)	54.57 (1.86)	11.44 (1.72)	36.48 (1.91)
Dependency tree	29.19 (2.17)	18.38 (1.10)	26.99 (0.49)	57.28 (1.37)	16.38 (1.27)	39.57 (2.04)

Table 12: Complete results on various LLMs. We use gpt-3.5-turbo for GPT-3.5, text-davinci-003 for GPT-3, and 13B chat model for Llama2. For cost saving, we sample 300 samples from the test set three times, and report the average results of F1 values. Numbers in parentheses are the standard deviations. Numbers in **bold** are the best results in the corresponding categories.

Dataset	Label order	Order generation	F1
PowerPlantFlat	vanilla	-	27.85
	[["设备标识"],["设备名称"], ["系统标识"], ["系统名称"],["部件名称"], ["地点"],["人员"]]	manual	36.57
	[["地点"],["系统名称"], "系统标识"], ["设备 名称"], ["设备标识"], ["部件名称"], ["人员"]]	ChatGPT	30.52
	vanilla	-	20.43
PowerPlantNested	[["设备标识"],["设备名称"], ["系统标识"], ["系统名称"],["部件名称"], ["地点"], ["人员"], ["反应堆状态"],["电站事件"]]	manual	30.14
	[["地点"], ["人员"],["反应堆状态"], ["系统 名称"], ["系统标识"], ["设备名称"], ["设备 标识"], ["部件名称"], ["电站事件"]]	ChatGPT	20.16
	vanilla	-	30.09
Weibo	[['人名'], ['地名'], ['机构名称'], ['地缘 政治实体']]	ChatGPT	34.04
MSRA	vanilla	-	45.51
1,10141	[['人物'],['地点'],['机构']]	ChatGPT	48.60
	vanilla	-	33.74
Ontonotes 4	[['人名'], ['地名'], ['机构名称'], ['地缘 政治实体']]	ChatGPT	37.45
	vanilla	-	20.09
ACE04	[["Person"],["Organization"],["Location"], ["Facility"], ["Weapon"],["Vehicle"], ["Geo -Political Entity"]]	ChatGPT	22.19
ACE05	vanilla	-	28.12
	[["Person"],["Organization"],["Location"], ["Facility"], ["Weapon"],["Vehicle"], ["Geo -Political Entity"]]	ChatGPT	34.37

Table 13: Label orders with corresponding performances. The results are from the entire test set. "vanilla" refers to the standard setting without any techniques.

Dataset	Label order	Order generation	F1
CoNLL-2003	vanilla	-	69.42
	[["Location"], ["Organization"], ["Person"], ["Miscellaneous"]]	ChatGPT	59.67
	vanilla	-	46.61
WNUT-17	[["Person"], ["Location"], ["Corporation"], ["Product"], ["Creative work"], ["Group"]]	ChatGPT	42.39
BC5CDR	vanilla	-	61.28
	[["Chemical"], ["Disease"]]	ChatGPT	65.45
BioNLP11	vanilla	-	51.29
	[['Protein'], ['Organism'], ['Chemical'], ['Regulon-operon']]	ChatGPT	55.30
CRAFT	vanilla	-	21.66
	[['Simple_chemical'], ['Gene_or_gene_product'], ['Cellular_component'], ['Complex']]	ChatGPT	23.99

Table 14: Label orders of additional datasets and corresponding performances. Results are averaged over three sets of randomly sampled 300 samples from the test set.

Dataset	Prompts	
PowerPlantFlat	"给定实体标签集: ['系统名称','系统标识','设备名称','设备标识','部件名称','地点','人员']\n 我们需要按照不同标签分别识别对应的命名实体。按什么样的标签顺序是合理的?"	
ACE05	"Given entity label set: ['Person', 'Organization', 'Location', 'Facility', 'Weapon', 'Vehicle', 'Geo-Political Entity'] \n We need to recognize the corresponding named entities based on different labels. What is the reasonable label order?"	

Table 15: Instructions for asking ChatGPT to provide label orders.

Syntactic prompting

给定实体标签集: ['地缘政治实体','机构名称','地名','人名']\n 请基于给定的实体标签集,识别给定文本中的命名实体。syntactic reasoning hint (front) \n文本: 中国保险监管项目在京启动\n问题: 文本中标签为'人名'的实体有哪些?请以如下JSON格式提供答案: [{'实体名称':'实体标签'}]。如果没有对应实体,请返回如下空列表: []。\n答案: {syntactic reasoning hint (back)}

问题:文本中标签为'地名'的实体有哪些?请以如下JSON格式提供答案: [{'实体名称':'实体标签'}]。如果没有对应实体,请返回如下空列表: []。\n答案: {syntactic reasoning hint (back)}

问题:文本中标签为'机构名称'的实体有哪些?请以如下JSON格式提供答案: [{'实体名称': '实体标签'}]。如果没有对应实体,请返回如下空列表: []。\n答案: {syntactic reasoning hint (back)}

问题:文本中标签为'地缘政治实体'的实体有哪些?请以如下JSON格式提供答案: [{'实体名称':'实体标签'}]。如果没有对应实体,请返回如下空列表: []。\n答案: {syntactic reasoning hint (back)}

Syntactic reasoning hint (front)		
Word segmentation	首先,	你应该进行分词。接着,你应该基于分词结果识别命名实体。
Noun phrases	首先,	你应该识别名词。接着,你应该基于名词识别命名实体。
POS tagging	首先,	你应该进行词性标注。接着,你应该基于标注的词性识别命名实体。
Constituency parsing	首先,	你应该进行成分句法解析。接着,你应该基于成分树识别命名实体。
Dependency parsing	首先,	你应该进行依存句法解析。接着,你应该基于依存树识别命名实体。
Syntactic reasoning hint (back)		
Word segmentation	首先,	让我们进行分词。接着,我们基于分词结果识别命名实体。
Noun phrases	首先,	让我们识别名词。接着,我们基于名词识别命名实体。
POS tagging	首先,	让我们进行词性标注。接着,我们基于标注的词性识别命名实体。
Constituency parsing	首先,	让我们进行成分句法解析。接着,我们基于成分树识别命名实体。
Dependency parsing	首先,	让我们进行依存句法解析。接着,我们基于依存树识别命名实体。

Table 16: Syntactic prompting on Ontonotes 4.

Tool augmentation + syntactic prompting

给定实体标签集: ['地缘政治实体', '机构名称', '地名', '人名']\n{task instruction (involving syntactic tool)}{syntactic reasoning hint (front)}\n文本: 中国保险监管项目在京启动\n{syntactic information from tool}

问题:文本中标签为'人名'的实体有哪些?请以如下JSON格式提供答案: [{'实体名称':'实体标签'}]。如果没有对应实体,请返回如下空列表: []。\n答案: {syntactic reasoning hint (back)} (questions of each label) ...

{Task instruction (involving syntactic tool)}	
Word segmentation	给定文本和对应的分词结果,请基于实体标签集识别文本中的 命名实体。
POS tagging	给定文本和对应的词性标注,请基于实体标签集识别文本中的 命名实体。
Constituency parsing	给定文本和对应的成分树,请基于实体标签集识别文本中的命 名实体。
Dependency parsing	给定文本和对应的依存树,请基于实体标签集识别文本中的命 名实体。
{Syntactic information from too	ol}
Word segmentation	分词:['中国', '保险', '监管', '项目', '在', '京', '启动']\n
POS tagging	词性标注:中国/NR 保险/NN 监管/NN 项目/NN 在/P 京/NR 启动/VV\n
Constituency parsing	成分树: (TOP\n (IP\n (NP (NP (NR 中国)) (NP (NN 保险) (NN 监管) (NN 项目)))\n (VP (PP (P 在) (NP (NR 京))) (VP (VV 启 动)))))\n
Dependency parsing	依存树: [['中国', '项目', 'nn'], ['保险', '项目', 'nn'], ['监管', '项目', 'nn'], ['项目', '启动', 'nsubj'], ['在', '启动', 'prep'], ['京', '在', 'pobj'], ['启动', '启动', 'root']]\n
{syntactic reasoning hint (front))}
Word segmentation	请基于给定的分词结果,从文本一步步推理出命名实体。
POS tagging	请基于给定的词性标注,从文本一步步推理出命名实体。
Constituency parsing	请基于给定的成分树,从文本一步步推理出命名实体。
Dependency parsing	请基于给定的依存树,从文本一步步推理出命名实体。
{syntactic reasoning hint (back)}	
Word segmentation	让我们基于给定的分词结果,从文本一步步推理出命名实体。
POS tagging	让我们基于给定的词性标注,从文本一步步推理出命名实体。
Constituency parsing	让我们基于给定的成分树,从文本一步步推理出命名实体。
Dependency parsing	让我们基于给定的依存树,从文本一步步推理出命名实体。

Table 17: Tool augmentation w. / wo. syntactic prompting on Ontonotes 4. If using syntactic prompting, fill in {syntactic reasoning hint}; If not, discard {syntactic reasoning hint}.

Syntactic prompting

Given entity label set: ['Person', 'Organization', 'Location', 'Facility', 'Weapon', 'Vehicle', 'Geo-Political Entity']\nBased on the given entity label set, please recognize the named entities in the given text. {syntactic reasoning hint (front)}\nText: Could Tony Blair be in line for a gold medal ?\n{syntactic information from tool}

Question: What are the named entities labeled as 'Person' in the text? Provide the answer in the following JSON format: [{'Entity Name': 'Entity Label'}]. If there is no corresponding entity, return the following empty list: []. \nAnswer: {syntactic reasoning hint (back)}

Question: What are the named entities labeled as 'Organization' in the text? Provide the answer in the following JSON format: [{'Entity Name': 'Entity Label'}]. If there is no corresponding entity, return the following empty list: []. \nAnswer: {syntactic reasoning hint (back)

Question: What are the named entities labeled as 'Location' in the text? Provide the answer in the following JSON format: [{'Entity Name': 'Entity Label'}]. If there is no corresponding entity, return the following empty list: []. \nAnswer: {syntactic reasoning hint (back)} (questions of each label) ...

Syntactic reasoning hint (front)		
Noun phrases	First, you should recognize the noun phrases. Then, you should recognize named entities based on the noun phrases.	
POS tagging	First, you should perform Part-of-Speech tagging. Then, you should recognize named entities based on the Part-of-Speech tags.	
Constituency parsing	First, you should perform constituency parsing. Then, you should recognize named entities based on the constituency tree.	
Dependency parsing	First, you should perform dependency parsing. Then, you should recognize named entities based on the dependency tree.	
Syntactic reason	Syntactic reasoning hint (back)	
Noun phrases	First, let's recognize the noun phrases. Then, we recognize named entities based on the noun phrases.	
POS tagging	First, let's perform Part-of-Speech tagging. Then, we recognize named entities based on the Part-of-Speech tags.	
Constituency parsing	First, let's perform constituency parsing. Then, we recognize named entities based on the constituency tree.	
Dependency parsing	First, let's perform dependency parsing. Then, we recognize named entities based on the dependency tree.	

Table 18: Syntactic prompting on ACE05.

Tool augmentation + syntactic prompting

Given entity label set: ['Person', 'Organization', 'Location', 'Facility', 'Weapon', 'Vehicle', 'Geo-Political Entity']\n{task instruction (involving syntactic tool)}{syntactic reasoning hint (front)} \nText: Could Tony Blair be in line for a gold medal?\n{syntactic information from tool}",

Question: What are the named entities labeled as 'Person' in the text? Provide the answer in the following JSON format: [{'Entity Name': 'Entity Label'}]. If there is no corresponding entity, return the following empty list: []. \nAnswer: {syntactic reasoning hint (back)} (questions of each label) ...

(questions of ec	en lacel)	
{Task instruction (involving syntactic tool)}		
POS tagging	Given the text and the corresponding Part-of-Speech tags, please recognize the named entities in the given text.	
Constituency parsing	Given the text and the corresponding constituency tree, please recognize the named entities in the given text.	
Dependency parsing	Given the text and the corresponding dependency tree, please recognize the named entities in the given text.	
{Syntactic info	rmation from tool}	
POS tagging	Part-of-Speech tags: Could/JJ Tony/NN Blair/NN be/NN in/P line/NN for/P a/CD gold/NN medal/NN ?/PU\n	
Constituency parsing	Constituency tree: (TOP\n (NP\n (NP\n (NP (ADJP (JJ Could)) (NP (NN Tony) (NN Blair) (NP (NN be))))\n (PP (P in) (NP (NN line))))\n (PP (P for) (NP (QP (CD a)) (NP (NN gold) (NN medal))))\n	
Dependency parsing	Dependency tree: [['Could', 'be', 'amod'], ['Tony', 'be', 'nn'], ['Blair', 'be', 'nn'], ['be', '?', 'root'], ['in', 'be', 'prep'], ['line', 'in', 'pobj'], ['for', 'be', 'prep'], ['a', 'medal', 'nummod'], ['gold', 'medal', 'nn'], ['medal', 'for', 'pobj'], ['?', 'be', 'punct']]\n	
{syntactic reaso	oning hint (front)}	
POS tagging	Please infer named entities step by step from the text based on the given Part-of-Speech tags.	
Constituency parsing	Please infer named entities step by step from the text based on the given constituency tree.	
Dependency parsing	Please infer named entities step by step from the text based on the given dependency tree.	
{syntactic reaso	oning hint (back)}	
POS tagging	Let's infer named entities step by step from the text based on the given Part-of-Speech tags.	
Constituency parsing	Let's infer named entities step by step from the text based on the given constituency tree.	
Dependency parsing	Let's infer named entities step by step from the text based on the given dependency tree.	

Table 19: Tool augmentation w. / wo. syntactic promptings on ACE05. If using syntactic prompting, fill in {syntactic reasoning hint}; If not, discard {syntactic reasoning hint}.