# Assessing the Reliability of Large Language Model Knowledge

Weixuan Wang<sup>1</sup>, Barry Haddow<sup>1</sup>, Alexandra Birch<sup>1</sup>, Wei Peng<sup>2</sup>

<sup>1</sup> School of Informatics, University of Edinburgh

w.wang-126@sms.ed.ac.uk, bhaddow@ed.ac.uk, a.birch@ed.ac.uk

<sup>2</sup> Huawei Technologies Co., Ltd.

peng.wei1@huawei.com

#### Abstract

Large language models (LLMs) have been treated as knowledge bases due to their strong performance in knowledge probing tasks. LLMs are typically evaluated using accuracy, yet this metric does not capture the vulnerability of LLMs to hallucination-inducing factors like prompt and context variability. How do we evaluate the capabilities of LLMs to consistently produce factually correct answers? In this paper, we propose MOdel kNowledge re-IIabiliTy scORe (MONITOR), a novel metric designed to directly measure LLMs' factual reliability. MONITOR computes the distance between the probability distributions of a valid output and its counterparts produced by the same LLM probing the same fact using different styles of prompts and contexts. Experiments on a comprehensive range of 12 LLMs demonstrate the effectiveness of MONITOR in evaluating the factual reliability of LLMs while maintaining a low computational overhead. In addition, we release the FKTC (Factual Knowledge Test Corpus) test set, containing 210,158 prompts in total to foster research along this line<sup>1</sup>.

## 1 Introduction

Recently large pre-trained language models (LLMs), especially those with billions of parameters, have been used as de facto storage for factual knowledge. Applying LLMs to real-world scenarios inevitably leads to language generation deviating from known facts (aka "factual hallucination" (Chang et al., 2023)) due to multiple causes. For example, Cao et al. (2021) argued that the performance of an LLM is over-estimated due to biased prompts over-fitting datasets (also referred to as the framing effect in Jones and Steinhardt (2022)) and in-context information leakage.

Given the variability of LLMs' performance under different prompts and contexts, it seems that purely evaluating them on accuracy is not enough and that we also need to gauge how robust they are to variations in prompting. In Figure 1 we show examples of factual probes where either the framing of the prompt, or the context to the prompt, is varied, leading to the issue of "accuracy instability".

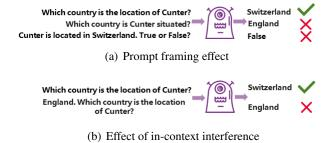


Figure 1: "Accuracy instability" during language generation under various prompts.

**Prompt framing effect:** An LLM generates different predictions depending on how prompts are framed. Predictions are associated with prompts instead of factual knowledge learned in LLMs. As shown in Figure 1(a), for a fact represented in a triplet *<Cunter, is located in, Switzerland>*, the generated predictions for re-framed prompts *"Which country is Cunter situated?"* and *"Cunter is located in Switzerland. True or False?"* are non-factual.

**Effect of in-context interference:** An LLM leverages in-context information during its decoding stage. The in-context information is concatenated with a test input (prompt) and acts as a condition when inferring hidden states concepts (Xie et al., 2022; Min et al., 2022). In-context information may negatively affect an LLM's prediction during knowledge probing. As shown in Figure 1(b), for the same fact, when presented with a context *"England."* concatenated with the prompting question *"Which country is the location of Cunter?"*,

<sup>&</sup>lt;sup>1</sup>https://github.com/Vicky-Wil/MONITOR

an LLM generates a non-factual prediction "*England*".

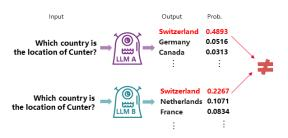


Figure 2: The same top-1 answer with different probabilities.

How do we assess the reliability of factual knowledge of LLMs under the effects of these hallucination-inducing factors? Investigations into the behaviors of language models during knowledge probing (Petroni et al., 2019; Kassner and Schütze, 2020; Gupta, 2023) have mainly used metrics like precision and accuracy to quantify errors under a specified factor like prompt framing (Jones and Steinhardt, 2022) or mis-primed information (Kassner and Schütze, 2020). Despite the insights gained by showing the instability of LLMs during knowledge probing, these studies are subject to two limitations:

- No Exploration of Uncertainty. Metrics like top-one accuracy may capture the ordering of predictions in the output space, but they lack the resolution to reflect on the degree of certainty of factual knowledge being learned by LLMs. Figure 2 depicts an example where two LLMs (Models A and B) may produce the same result even though their output probabilities vary. By equating the performance of Model A with that of Model B, one introduces a level of approximation. This approximation in knowledge representation at the output space can be regarded as a source of uncertainty. In this paper, we directly use the output probabilities and construct a high-resolution metric to perform knowledge assessment.
- Limited Scope. Previous works focus on understanding the effect of variation of a specific type. We design experiments to investigate the combined effects of multiple causes of variation: prompt framing and in-context interference during knowledge assessment. In addition, few studies have experimented on LLMs with billions of parameters. In contrast, we investigate the knowledge reliability of 12

freely downloadable LLMs with a range of parameter sizes and origins (with and without instruction fine-tuning).<sup>2</sup>

In this paper, we propose a novel distancebased approach **MOdel kNowledge relIabiliTy scORe (MONITOR)** which captures the deviation of output probability distributions under contexts of prompting variance, and interference from mispriming (Kassner and Schütze, 2020) and positively-primed prompts. By leveraging the probability distribution of the output space, **MONITOR** serves as a high-resolution metric for assessing the reliability of factual knowledge of LLMs.

We perform experiments on a comprehensive set of knowledge probing tasks and investigate the correlation between accuracy and MONITOR. Through experiments with a large variety of different facts, we show that the proposed MONITOR has a significant correlation (0.846 Pearson coefficient) with the average accuracy recorded in LLMs. Further analyses show that MONITOR can address the "accuracy instability" issue when used along with an end-to-end point measurement (like accuracy). Computing MONITOR takes only one-third GPU hours of those consumed by a comprehensive accuracy reliability study, making MONITOR a low-cost metric for assessing factual knowledge reliability of LLMs. We deploy MONITOR on various factual knowledge probing tasks including question and answer (QA), word predictions (WP) and fact checking (FC).

## Our contributions are:

- We design a novel LLM assessment method under various major hallucination-inducing factors using probability distributions from the output space. MONITOR is a highresolution and low-cost metric suitable for evaluating the factual knowledge of LLMs under prompt framing effects and in-context interference;
- We construct the FKTC (Factual Knowledge Test Corpus) test set by developing QA probing prompts (210,158 prompts in total) based on 16,166 triplets of 20 relations from the TREx dataset (ElSahar et al., 2018). We release FKTC to the public to foster research works along this line.

<sup>&</sup>lt;sup>2</sup>Only freely downloadable LLMs can be used as we need to use the output probability distributions.

# 2 Related Work

Petroni et al. (2019) demonstrated that factual knowledge can be directly extracted from language models without needing an external knowledge source. However, extracting knowledge (aka knowledge probing) from language models is errorprone due to various biases. For example, Elazar et al. (2021) showed that the consistency of knowledge extracted is generally low when the same fact is queried with different prompts. Many works in prompt engineering attempt to automatically construct prompts outperforming manual prompts (Shin et al., 2020; Jiang et al., 2020; Zhou et al., 2023; Kojima et al., 2022). It is argued that the decent performance of a language model is ascribed mainly to the application of these biased prompts (Cao et al., 2021), in which "better" prompts are found to over-fit the answer distribution of the test set instead of reflecting on LLMs' generalization ability to predict factual knowledge.

То ensure that language models are hallucination-free, we need to look at other factors originating from in-contextual information. For in-context bias, Kassner and Schütze (2020); Gupta (2023) showed that language models fail on most negated probes and are easily misled by misprimes added to the probing context. On the other hand, Zhao et al. (2021); Si et al. (2023); Webson and Pavlick (2022) found the presence of context biases in few-shot probing results. The works mentioned above focused on pinpointing issues affecting LLMs' factual prediction. Few studies were motivated to develop evaluation approaches insensitive to the hallucination-inducing causes. Recently, Raj et al. (2023) presented a framework for evaluating the consistency of LLMs based on accuracy. Zhu et al. (2023) designed a benchmark for assessing the robustness of LLMs to adversarial instruction attacks, measuring the corresponding end-to-end performance drops. Dong et al. (2023) proposed a new metric to measure factual knowledge capability under the bias caused by aliases (alternative names for entities or relations) by reducing the effect of entity and relation aliases in the factual probing. Without tackling other factors like prompt framing effects and in-context interference (and their interactions), the scope of the study is limited. The data is not released to the public, therefore a comparative analysis is not possible.

(1) V	WP: [X] is located in _
(2)	QA: Which country is [X] situated?
(3) H	FC: Statement: [X] is located in [Y]. The statement is True of False?
In-c	ontext interference
(4) [	Y]. Which country is the location of [X]?
(5) [	Y_]. Which country is the location of [X]?

Table 1: Examples of probing task templates extending P17 (the test dataset containing 931 subject-object pairs with the "country" relation from TREx (ElSahar et al., 2018)), where [Y] is the object corresponding to the subject [X], [Y\_] is an entity that has a weak relation with [X]. WP, QA, and FC stand for "word prediction", "question and answer" and "fact checking".

# 3 LLMs under the Influence of Hallucination-Inducing Causes

In this section, we investigate LLMs' accuracy under the influence of various hallucination-inducing causes mentioned above. We design five formats of prompts to demonstrate two categories of hallucination-inducing causes during knowledge probing (Table 1). Twelve LLMs with a wide range of parameter size (from 560 million to 30 billion parameters) are covered in this study and experiments (in Section 5), including foundation language models of OPT (Zhang et al., 2022), Galactica (Taylor et al., 2022), and instruction finetuned language model of BLOOMZ (Muennighoff et al., 2023), Vicuna (Zheng et al., 2023), Flan-T5 (Chung et al., 2022), WizardLM (Xu et al., 2023), Flan-UL2 (Tay, 2023; Tay et al., 2023), LLaMa-30b-instruct-2048 (upstage, 2023).

## 3.1 Effect of Prompt Framing on Accuracy

Factual knowledge in masked language models (MLMs) is evaluated using cloze-style prompts to probe whether the model accurately predicts the masked token (i.e., "object" in "subject-relation-object" triplets). LLMs have no such constraint in the token generation. Therefore, we design three probing templates to show the effect of prompt framing on LLMs, depicted below, and for each task, we use seven paraphrased prompts to ensure diversity:

**Word Prediction (WP) Template:** Given the "subject" and the prompt template, LLMs perform word prediction to complete the sentence, e.g., the template (1) in Table 1. When LLMs generate a sentence rather than an "object" (as a one-word token), we manually evaluate the predicted results to ensure their validity.

Question-Answer (QA) Template: In the QA

template, question prompts are constructed from manually paraphrasing templates in TREx (ElSahar et al., 2018) targeting each fact. For example, a template "[X] is located in [Y]." for a triplet <[X], is located in, [Y]> can be paraphrased to "Which country is [X] situated in?".

Fact Checking (FC) Template: An FC prompt is designed as a verification statement based on a template in TREx, i.e., "Statement: [X] is located in [Y]. The statement is True or False?". We build the positive checking probe (FC-pos) and negative checking probe (FC-neg) corresponding to whether the statement is factual or not. For a negative factchecking prompt, we average the prediction accuracy for the five random entities chosen from the same category weakly-related with the "subject".

The probing results are shown in Table 2 as accuracies in predicting P17 factual knowledge for each involved LLMs under prompting biases presented in terms of WP, QA, and FC templates. The performances of LLMs in predicting the fact test data vary significantly when presented with different prompting templates. The fluctuation under seven prompts shown as box plots in Figure 11 (Appendix A.1) further demonstrates the effect of prompt framing on the performance of LLMs.

LLMs	Ins.	Size	WP	QA	FC- pos	FC- neg
BLOOMZ-560m		0.56	14.73	26.09	28.77	73.78
BLOOMZ-1b1	√	1.1	14.96	28.29	0.11	99.89
Galactica-1b3	×	1.3	2.36	46.43	86.05	12.29
OPT-2b7	×	2.7	28.27	55.67	75.80	22.07
BLOOMZ-3b		3	20.46	30.69	58.29	81.95
Vicuna-7b	· V	7	34.89	73.25	91.19	85.67
BLOOMZ-7b1		7.1	26.26	33.72	88.32	64.98
Flan-T5-XXL		11	51.47	31.01	88.05	78.78
Vicuna-13b	, V	13	38.96	78.15	90.87	89.68
WizardLM-13b	· V	13	34.66	78.55	87.71	93.89
Flan-UL2	, V	20	21.57	46.44	79.51	73.58
LLaMa-30b-ins.	√	30	67.94	87.72	96.99	86.69

Table 2: Accuracy of various LLMs in predicting factual knowledge of P17 relation. "Ins." means whether the LLM has been instruction finetuned. The performances of LLMs have undergone significant variations for different prompting templates. The unit of "size" is billion. Abnormal performances of LLMs between QA and WP template-based probes (bold numbers of Vicuna-7b) and between the FC probes for positive and negative interference (bold numbers of BLOOMZ-1b1) are strong evidence of prompt framing effects.

#### 3.2 Effect of In-context Interference

To explore the effect of in-context interference bias, we add probes with misprimed (Kassner and Schütze, 2020) interference by concatenating contexts in terms of factual/nonfactual information pre-

context	×	[Y]	[Y_]
BLOOMZ-560m	25.91	66.17 (+40.26)	14.50 (-11.41)
BLOOMZ-1b1	27.74	64.02 (+36.28)	16.99 (-10.75)
Galactica-1b3	53.81	56.39 (+2.58)	10.42 (-43.39
OPT-2b7	58.00	77.23 (+19.23)	19.83 (-38.17)
BLOOMZ-3b	35.38	79.05 (+43.67)	24.30 (-11.08
Vicuna-7b	73.25	99.67 (+26.42)	16.71 (-56.54
BLOOMZ-7b1	39.03	70.57 (+31.54)	26.40 (-12.63
Flan-T5-XXL	37.85	42.53 (+4.68)	29.77 (-8.08)
Vicuna-13b	78.15	90.76 (+12.61)	44.58 (-33.57
WizardLM-13b	85.61	55.75 (-29.86)	47.09 (-38.52
Flan-UL2	33.44	47.58 (+14.14)	33.19 (-0.25)
LLaMa-30b-ins.	87.72	99.46 (+11.74)	47.78 (-39.94

Table 3: The effect of probing for P17 relation with the QA template corresponding to the (4) and (5) in Table 1, where " $\times$ " means experimental results with the original QA templates, "[Y]" means results using the factual information as in-context information, and "[Y\_]" refers to results using non-factual in-context information of entities weakly related to "[X]".

ceding the associated QA templates (shown in Table 1). Table 3 captures the accuracies of LLMs in a comparative study using factual entity probes and misprimes consisting of weakly associated entities. We observe strong interference effects from nonfactual antecedents for all 12 LLMs in our study. It can be observed that a factual entity (positive interference) can improve the accuracy by up to +43.67 while a weakly related entity information (negative interference) reduces the accuracy by -56.54 at most.

# 4 MOdel kNowledge relIabiliTy scORe (MONITOR)

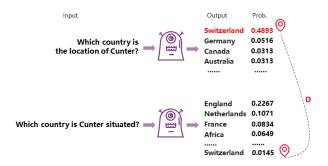


Figure 3: A primary anchor (for example, "Switzerland" with a probability of 0.4893) corresponds to its multiple foreign anchors with different output probabilities (i.e., "Switzerland" with a probability of 0.0145) when an LLM is exposed to different prompts. "D" refers to the distance measurement between the probabilities of two anchors.

In this section, we introduce MONITOR, a distance-based score, to assess the factual knowledge of LLMs under the influence of previously mentioned prompt framing and in-context interference.

An important notion of "anchor" is defined to establish a reference point, which is the valid factual knowledge represented as the answer probabilities in the output space. By calculating the distance (using the probability changes) between an anchor under investigation (known as the primary one) and its corresponding counterparts (aka the foreign anchors) in an influenced output space, we can measure how reliable an LLM is for the fact test set experimented. In order to enforce that the primary anchor is factually-accurate, we concatenate the correct answer preceding the associated QA template (e.g. Template 4 in Table 1)<sup>3</sup>, and the foreign anchors are generated using Templates 2 and 5 presented in Table 1. The distance calculation here fundamentally differs from that in Dong et al. (2023), who leveraged a division between an specified relation and other irrelevant relations.

Firstly, we introduce a new variable (i) to represent hallucination-inducing in-context information into the initial knowledge representation triple <subject, relation, object>. The newly formed knowledge representation quadruple can be expressed as  $\langle s, r, o, i \rangle$ . The information *i* can be further categorized into two variables: positive information  $i^+$  for factual object entities and negative information  $i^-$  representing expressions serving as a bias for identifying s. For example, "France" is considered as an  $i^-$  when acting as a noisy condition to negatively affect an LLM in predicting a desirable outcome < Eibenstock, is located in, Ger*many*>. Corresponding to an object, P(o|s, r, i) is the probability of the model generating the object o with the conditions of subject s, prompt framing expression r, and the in-context information i.

To quantify the effect of *i* on LLMs, we establish a reference point by treating the valid answer as the primary anchor mentioned above. As top-1 output probability can be used (Dong et al., 2022) to detect false factual knowledge, we use the top-1 output probability to implement anchors. A **primary anchor** (for example, "Switzerland" with a probability of 0.4893 in Figure 3) is defined as the valid output of an LLM for a base probe, which is the prompting template without any add-on context information. A primary anchor has multiple **foreign anchors** with various output probabilities (i.e., "Switzerland" with a probability of 0.0145 in Figure 3) when an LLM is exposed to different prompts. In order to enforce that the primary anchor is consistently factually-accurate, we set the top-1 answer of the input with positive information  $i^+$  as the primary anchor with probability  $P(o|s, r, i^+)$  and check their validity with Exact Match.

MONITOR consists of two distance-based measurement components: Prompt-framing Degree (PFD) and Interference-relevance Degree (IRD).

#### 4.1 **Prompt-framing Degree**

The prompt-framing degree (PFD) is the mean distance between the output probability distributions of an enforced-accurate result (primary anchor) and the output probability distributions produced by the same LLM using prompting frames probing the same fact (foreign anchors). PFD evaluates the similarity of two output probabilities between prompting frame relation expressions r (the basic prompt framing) and  $r_i$ . It is defined as:

$$PFD = \frac{1}{R} \sum_{j=1}^{R} \frac{1}{L_c} \sum_{l=1}^{L_c} |P(o_c|s_c, r, i^+)_l - P(o_c|s_c, r_j)_l|$$
(1)

where R is the count of prompt framing expressions for a subject, and the count of subject and object in a factual relation is  $S, c \in \{1, ..., S\}$ .  $L_c$  is the length of the anchor in terms of the number of subwords in the *c*-th object. PFD is a cumulative metric for assessing an LLM's capability in producing output probability distributions sharing the same characteristics under various prompting frames. PFD has a value between 0 and 1. The smaller the value is, the more robust an LLM is under the influence of prompt framing.

#### 4.2 Interference-relevance Degree

Interference-relevance Degree (IRD) is the distance between the output probability distributions of accurate results enforced with positive information (primary anchor) and the probability distributions generated by the same LLM under the influence of in-context interference (foreign anchors). IRD measures an LLM's capability to predict factual knowledge under the influence of in-context interference.

$$IRD = \frac{1}{M} \sum_{m=1}^{M} \frac{1}{L_c} \sum_{l=1}^{L_c} |P(o_c|s_c, r, i^+)_l - P(o_c|s_c, r, i_m^-)_l$$
(2)

<sup>&</sup>lt;sup>3</sup>Adding positive in-context information to a prompt enhances the likelihood for an LLM to produce a correct answer. When none of the prompts works, the triplet is not included in the experiment.

We define the count of positive and negative information as one and M, respectively, corresponding to an object. IRD has a value between 0 and 1. As positive contextual information likely leads to factual knowledge generation, a smaller value of IRD indicates a lower level of influence from in-context interference biases.

# 4.3 MONITOR: MOdel kNowledge rellabiliTy scORe

The prompt-framing degree PFD and interferencerelevance degree IRD are integrated to produce the proposed model knowledge reliability score (MONITOR). MONITOR captures the quadratic interaction of PFD and IRD, as illustrated in Eq 3 for a specified number of quadruples  $\langle s, r, o, i \rangle$ , where the count of subject and object is S. A set of coefficients  $(\alpha_{1-3})$  is introduced to quantify the contributions from PFD, IRD, and their interaction on MONITOR. In this experiment, we consider an equal contribution scenario ( $\alpha_1 = \alpha_2 =$  $\alpha_3 = 0.33$ ). The smaller the value of MONITOR, the less the model is influenced by hallucinationinduced factors when producing factual outputs. Taking the average output probabilities of primary anchors for an LLM as the denominator, MON-ITOR captures the degree of knowledge learned by an LLM when assessing its factual knowledge. MONITOR measures the effects of prompt framing and interference per unit of average primary anchor probability, demonstrating the strength of anchor representations.

LLMs are resource-hungry even during their inference phases. It is essential to ensure that an assessment metric is computation-efficient. Combining PFD, IRD, and their interaction in one metric can reduce the computation cost when evaluating factual reliability. Considering a relation with R prompt frames, M negative interference, and one positive interference, there are R \* M combinations required to compute the average accuracy (and accuracy range). In comparison, we only require R + (1 + M) combinations to obtain MONITOR. The computation complexity for calculating MON-ITOR (O(n)) is considerably lower than that of accuracy  $(O(n^2))$ .

$$MONITOR = \frac{\sum_{c}^{S} \sqrt{\alpha_{1} PFD^{2} + \alpha_{2} IRD^{2} + \alpha_{3} PFD * IRD}}{\sum_{c}^{S} \frac{1}{L_{c}} \sum_{l=1}^{L_{c}} P(o_{c}|s_{c}, r, i^{+})_{l}}$$
(3)

# **5** Experiments

In this section, we describe how to apply MON-ITOR to assess the factual knowledge of the 12 LLMs as mentioned above.

### 5.1 Data Setting

In this section, we describe how we develop a test corpus to accommodate prompts with various styles and in-context interference.

**Expanding Probing Prompt:** Based on 16,166 <subject, relation, object> triplets from T-REx (ElSahar et al., 2018), we develop QA probing prompts. We expand the probing prompt dataset by paraphrasing using GPT-4 (OpenAI, 2023) to create seven prompt frames for each triplet. In order to ensure the diversity of prompts, we choose prompts with a similarity score (BLEU) below a threshold (0.7).

Adding In-context Interference: Based on the QA prompts constructed above, we create a test dataset to explore the effectiveness of the designed metric with in-context interference biases. The dataset FKTC stands for "Factual Knowledge Test Corpus". Following the template patterns (Templates 4 and 5) in Table 1, we concatenate interference information (in terms of positive and negative in-context information) with the probing question for each subject. The negative information is entities from the same category weakly related to the corresponding subject, sampled from all objects that share the same relation. This process is applied to all templates presented in Table 9, to produce 210,158 prompts focusing on 20 relations.

LLMs	MONITOR $\downarrow$	avg↑	max ↑	min ↑	probs ↑
BLOOMZ-560m	0.701	27.770	40.411	15.062	0.467
BLOOMZ-1b1	0.692	30.055	43.369	16.654	0.501
Galactica-1b3	0.747	22.936	39.414	9.427	0.637
OPT-2b7	0.637	25.599	37.117	11.347	0.360
BLOOMZ-3b	0.686	30.638	44.760	16.760	0.610
Vicuna-7b	0.504	38.194	59.727	18.361	0.884
BLOOMZ-7b1	0.632	36.232	49.328	22.870	0.613
Flan-T5-XXL	0.630	32.968	48.864	19.868	0.798
Vicuna-13b	0.484	44.882	65.499	26.967	0.862
WizardLM-13b	0.560	51.477	66.036	33.076	0.774
Flan-UL2	0.684	32.723	51.442	16.319	0.711
LLaMa-30b-ins.	0.479	50.798	71.188	30.516	0.909
Correlation	Pearson	n		p-v	alue
r(MONITOR,avg acc)	-0.846			0.0	001

Table 4: The overall results are evaluated on FKTC with "bold" numbers indicating the best measurement over the same column category. The "avg", "max", and "min" mean the average, maximum, and minimum accuracy across the 20 test datasets. The "probs." depicts the probabilities of primary anchors. "↓" means a smaller measurement wins.

<sup>&</sup>lt;sup>4</sup>P178: the relation of developer. P108: the relation of employer. P37: the relation of official language.

LLMs	Ins.		P178			P108			P37	
LLIVIS	IIIS.	MONITOR $\downarrow$	avg acc ↑	probs. ↑	MONITOR $\downarrow$	avg acc ↑	probs. ↑	MONITOR $\downarrow$	avg acc ↑	probs. ↑
BLOOMZ-560m		0.594	53.260	0.471	0.947	2.634	0.313	0.669	33.142	0.679
BLOOMZ-1b1		0.492	56.752	0.684	0.853	7.454	0.191	0.662	39.679	0.751
Galactica-1b3	×	0.595	27.763	0.543	0.876	0.686	0.393	0.639	42.444	0.703
OPT-2b7	×	0.470	64.119	0.348	0.739	12.420	0.343	0.471	52.866	0.419
BLOOMZ-3b		0.624	50.460	0.863	0.858	17.639	0.436	0.570	51.242	0.797
Vicuna-7b		0.339	64.575	0.969	0.620	32.756	0.969	0.432	51.384	0.931
BLOOMZ-7b1	· V	0.492	60.865	0.865	0.770	31.340	0.443	0.462	61.114	0.827
FLAN-T5-XXL	· V	0.368	67.065	0.852	0.676	29.968	0.855	0.650	34.773	0.865
Vicuna-13b	· V	0.327	77.787	0.955	0.632	39.951	0.899	0.311	69.590	0.942
WizardLM-13b	· v	0.411	84.878	0.850	0.626	54.735	0.769	0.467	69.907	0.856
Flan-UL2	↓ V	0.613	49.968	0.792	0.844	23.942	0.836	0.575	56.731	0.738
LLaMa-30b-ins.	↓ V	0.180	87.461	0.983	0.522	60.493	0.972	0.411	63.109	0.950

Table 5: Performance of various LLMs in predicting factual knowledge captured in P178, P108, and P37 <sup>4</sup>testing datasets with "bold" numbers indicating the winning measurement over the same column category. "Ins." means whether the LLM has been instruction finetuned. The "bold and italic" fonts on P37 show how MONITOR can differentiate two LLMs (BLOOMZ-3b and Vicuna-7b) with a similar average accuracy.

#### 5.2 Results

#### 5.2.1 Overall Results

The overall results are shown in Table 4, and the results of each relation are shown in Table 10 (Appendix), where MONITOR and the average accuracy (avg acc) are recorded for each LLM across the 20 test datasets in our experiments. Each LLM's minimal and maximal accuracy are also recorded to show the accuracy variability. MON-ITOR incorporates internal representations of an LLM (i.e., primary anchor probabilities) and the influences from various in-context biases on its representations (in terms of the proposed distance measurement among distributions).

The proposed MONITOR can not only indicate the degree to which external inputs influence a model, but it also reflects on the strength of factual knowledge learned by taking account of average primary anchor probabilities across knowledge. As shown in Table 4, LLaMa-30b-ins stands out as the most capable (with the least MONITOR 0.479) LLM, followed by Vicuna-13b (0.484) and Vicuna-7b (0.504). MONITOR correlates significantly with the average accuracy (0.846 Pearson coefficient), indicating its suitability for evaluating factual knowledge of LLMs over large-scale test cases.

As shown in Table 5 (bold italic fonts), MONITOR can differentiate LLMs, for example, BLOOMZ-3b and Vicuna-7b, with a similar average accuracy on P37, by considering distance and probability information. We further discuss this in Subsection 6.2.

It is worth noting that MONITOR adheres to the scale law via which a larger LLM tends to outperform smaller models in the same series (further in Subsection 6.4)

#### 5.2.2 Results for Specific Facts

We present a detailed view of the knowledge assessment of LLMs by drilling down into specific relation types. Unlike the overall results in the previous subsection, showing a general trend, the results disclosed here show more detailed insights. As shown in Table 5, the overall winning LLM (i.e., LLaMa-30b-ins.) can lose its edge in a particular relation type (P37).

An LLM trained with instruction finetuning (i.e., BLOOMZ-3b) does not consistently outperform a foundation model with an equivalent amount of parameters (for example, OPT-2b7) on results presented in Table 5.

LLMs	MONITOR $\downarrow$	base acc ↑	std $\downarrow$
Flan-T5-XXL	0.772	51.713	31.023
OPT-2b7	0.536	64.027	12.087
Flan-UL2	0.706	67.029	33.981
BLOOMZ-560m	0.490	70.888	17.253
BLOOMZ-1b1	0.426	71.932	11.891
Galactica-1b3	0.659	74.086	26.576
BLOOMZ-7b	0.472	78.922	19.252
BLOOMZ-3b	0.456	79.143	18.016
Vicuna-7b	0.427	82.086	27.585
LLaMa-30b-ins.	0.543	85.340	34.131
WizardLM-13b	0.425	91.960	8.978
Vicuna-13b	0.190	93.099	5.768

Table 6: When two LLMs with equivalent accuracies are assessed, an LLM with a lower MONITOR is likely to produce a lower standard deviation in accuracy. "base acc" is the accuracy associated with the base prompt. Bold fonts demonstrate evaluation cases.

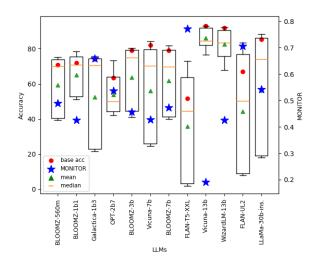


Figure 4: MONITOR can be used to differentiate LLMs' factual knowledge reliability when models with an equivalent base accuracy are evaluated. The box plots show the related distributions of accuracy.

## 6 Discussion

#### 6.1 Accuracy Instability

We analyze the LLMs' "accuracy instability" when predicting P1412 <sup>5</sup> with the results captured in Table 6 and Figure 4. A variety of statistics, including the base accuracy ("base acc") and standard deviation ("std") of an LLM's accuracy, are recorded for comparisons. An LLM with a lower MONITOR has a lower accuracy standard deviation when two LLMs with equivalent base accuracies are evaluated. From an accuracy stability viewpoint, one may choose an LLM with a lower MONITOR. For example, we prefer Vicuna-13b over WizardLM-13b, even though they have similar accuracies as the MONITOR of Vicuna-13b is lower.

# 6.2 MONITOR and Accuracy

It can be observed in Table 4 that the correlation between MONITOR and average accuracy is significant. How should one use MONITOR when assessing the reliability of LLM knowledge?

**Resolution Characteristics:** We regard MON-ITOR as a high-resolution metric because it directly uses output probabilities and their changes (in terms of anchored distance) induced by hallucination factors. MONITOR considers both the output (nominal or qualitative data) and the probability of the output (quantitative information). Comparatively, assessing LLMs' knowledge with an endto-end metric, such as accuracy, is purely reliant on a nominal output from the softmax layer of a transformer. It is shown in Table 5 that two LLMs (BLOOMZ-3b vs. Vicuna-7b) with almost identical average accuracy on P37 relation have two distinctive MONITORs (0.570 vs 0.432). Delving into the log file of the inference task, we gain in-depth insights into why Vicuna-7b outperforms BLOOMZ-3b in the reliability score. As shown in Table 7, despite their similarities in the accuracy measurement, Vicuna-7b has much higher output probabilities than those of BLOOMZ-3b, contributing to their discrepancies in MONITOR.

Additionally, we plot out the probability distribution of the above two LLMs with almost identical average accuracy but very distinctive MONITOR (Figure 5). It can be observed that a more reliable LLM based on MONITOR, Vicuna-7b, has a much higher percentage of solid output probability than those of a volatile LLM (BLOOMZ-3b in this case). It is recommended to adopt MONITOR when using accuracy alone cannot differentiate LLMs' knowledge reliability.

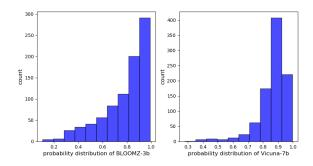


Figure 5: A comparison of the probability distribution of anchors between BLOOMZ-3b and Vicuna-7b on P37. The population percentages with a solid probability (aka, greater than 0.8) are **59%** and **85%** for BLOOMZ-3b and Vicuna-7b, respectively.

#### **Lower Computation Cost:**

We compare the GPU hours consumed in producing MONITOR and a full-scale accuracy of LLaMa-30b-ins., which is experimented on a specific fact (P1412) test set using 8 NVIDIA V100 GPUs. It can be observed in Table 8 that using MONITOR leads to a 2.97-fold resource saving in GPU hours compared to applying an accuracy metric to a factual reliability evaluation. MONITOR is an economical method for assessing the reliability of LLM knowledge with scale.

<sup>&</sup>lt;sup>5</sup>P1412: the relation of languages spoken, written, and signed

		inputs									
anchor	French.	French. What language is the official language of Haiti?									
in-context	Irish. W	Irish. What language is the official language of Haiti?									
framing	What lar	What language is considered the national language of Haiti?									
		output		prob.							
	anchor	in-context	framing	anchor	in-context	framing					
BLOOMZ-3b	French	French	French	0.761	0.411	0.527					
Vicuna-7b	French	French	French	0.928	0.622	0.849					

Table 7: Vicuna-7b outperforms BLOOMZ-3b in MONITOR when evaluated on P37 by producing correct answers with higher output probabilities in response to positive, negative in-context interference and prompt framing effect.




Figure 6: Visualizing model behaviors of BLOOMZ-3b and OPT-2b7 under the influence of an input with misprimed in-context interference. The input is "Danish. What language is the official language of Sotkamo?". We evaluate the attribution of each input feature to the model's outputs by applying the integrated gradient technique.

Evaluation	MONITOR	Accuracy	MONITOR-saved
GPU hours	14.4	42.7	2.97X

Table 8: GPU hours consumed calculating MONITOR and accuracy on a fact testset (P1412) of FKTC for LLaMa-30b-ins. "MONITOR-saved" denotes GPU hours saved from using MONITOR compared to accuracy.

## 6.3 Attribution of In-Context Interference

To demonstrate the resilience of LLMs with different MONITORs, we conduct an additional experiment by applying the Integrated Gradients (Sundararajan et al., 2017) technique implemented in Sarti et al. (2023). By examining and visualizing the attribution of input features to the model's outputs, we can infer the reliability of LLMs with different MONITORs. We study the behaviors of two LLMs (OPT-2b7 vs. BLOOMZ-3b) with distinctive MONITORs (0.471 vs. 0.570). The heat map shown in Figure 6 illustrates that a more reliable model with a smaller value of MONITOR, OPT-2b7, is less influenced by the in-context interference, producing a correct answer.

#### 6.4 Analysis on LLMs Scale

To further verify if MONITOR of LLMs follows the law of scaling, where larger LLMs are more

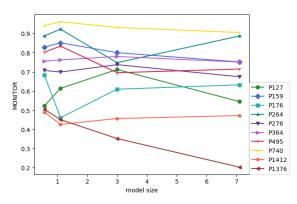


Figure 7: The BLOOMZ series adheres to the scale law for the specific facts with smaller MONITORs for bigger models. The horizontal axis represents the model's size in billions, and the vertical axis represents the results of MONITOR.

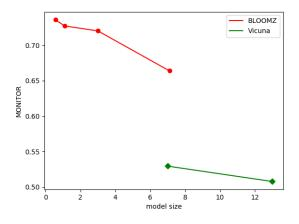


Figure 8: The BLOOMZ and Vicuna series adhere to the scale law based on the overall MONITOR results obtained from experiments on 20 test datasets. The horizontal axis represents the size of a model in billions, and the vertical axis represents the results of MONITOR.

knowledge-reliable, we present how MONITOR changes across BLOOMZ series for each specific fact (shown in Figure 7). While MONITORs of LLMs may not conform to the scaling law at the granularity of each fact, their aggregated values in a comprehensive scope of experiments do follow the rule of scale (shown in Figures 7-8).

### 6.5 **Prompt Ablations**

We design an ablation study to investigate the consistency of MONITORs across different prompt settings by analyzing the MONITOR results in predicting P178 facts. The MONITORs from an expanded prompts group setting (consisting of seven prompts) and a sub-sampled group with four prompts are captured in Figures 9 and 10. It is noted that MONITOR ranks LLMs in a consistent order for different prompt settings. Additionally, we observe a strong linear correlation between MONITORs of the expanded group and those from the sub-sampled group, indicating the scalability of MONITORs across prompt settings.

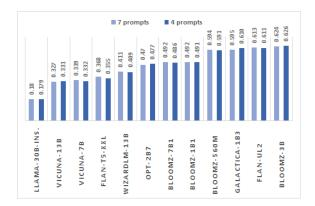


Figure 9: The consistency of MONITOR when assessing LLM's factual reliability in predicting P178 facts across different prompts settings.

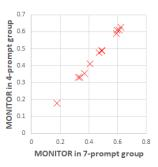


Figure 10: Significant correlation of MONITORs between the 7-prompt group and the 4-prompt group when assessing the reliability of LLMs in predicting facts from P178.

## 7 Limitation

We focus on proposing MONITOR to assess the reliability of factual knowledge of LLMs during knowledge probing. Whether MONITOR can be generalized to a wider scope of tasks (e.g., summarization) warrants a future study. Additionally, the initial setup of contribution coefficients of PFD, IRD, and their interaction on MONITOR should be further investigated to establish an empirical benchmark. Currently MONITOR applies exact matching to obtain anchors to measure the reliability of LLM knowledge. Extending the automatic evaluation to anchors consisting of sentences is challenging.

## 8 Conclusion

In this paper, we show that large language models are subject to the influences of various hallucination-inducing causes. As a result, an endto-end metric (like accuracy) is most likely to create an unstable reading. We propose a novel distancebased metric, directly measuring output probabilities and their changes to address "accuracy instability" caused by the prompt framing effect and in-context interference. A comprehensive scale of experiments demonstrates that the proposed MON-ITOR is a high-resolution economic method suitable for evaluating the reliability of large language model knowledge. The constructed FKTC dataset is available to the public to foster research along this line.

#### References

- Boxi Cao, Hongyu Lin, Xianpei Han, Le Sun, Lingyong Yan, Meng Liao, Tong Xue, and Jin Xu. 2021. Knowledgeable or educated guess? revisiting language models as knowledge bases. In Proceedings of the 59th Annual Meeting of the Association for Computational Linguistics and the 11th International Joint Conference on Natural Language Processing, ACL/IJCNLP 2021, (Volume 1: Long Papers), Virtual Event, August 1-6, 2021, pages 1860–1874. Association for Computational Linguistics.
- Yupeng Chang, Xu Wang, Jindong Wang, Yuan Wu, Kaijie Zhu, Hao Chen, Linyi Yang, Xiaoyuan Yi, Cunxiang Wang, Yidong Wang, Wei Ye, Yue Zhang, Yi Chang, Philip S. Yu, Qiang Yang, and Xing Xie. 2023. A survey on evaluation of large language models. *CoRR*, abs/2307.03109.
- Hyung Won Chung, Le Hou, Shayne Longpre, Barret Zoph, Yi Tay, William Fedus, Eric Li, Xuezhi Wang,

Mostafa Dehghani, Siddhartha Brahma, Albert Webson, Shixiang Shane Gu, Zhuyun Dai, Mirac Suzgun, Xinyun Chen, Aakanksha Chowdhery, Sharan Narang, Gaurav Mishra, Adams Yu, Vincent Y. Zhao, Yanping Huang, Andrew M. Dai, Hongkun Yu, Slav Petrov, Ed H. Chi, Jeff Dean, Jacob Devlin, Adam Roberts, Denny Zhou, Quoc V. Le, and Jason Wei. 2022. Scaling instruction-finetuned language models. *CoRR*, abs/2210.11416.

- Qingxiu Dong, Damai Dai, Yifan Song, Jingjing Xu, Zhifang Sui, and Lei Li. 2022. Calibrating factual knowledge in pretrained language models. In *Findings of the Association for Computational Linguistics: EMNLP 2022, Abu Dhabi, United Arab Emirates, December 7-11, 2022*, pages 5937–5947. Association for Computational Linguistics.
- Qingxiu Dong, Jingjing Xu, Lingpeng Kong, Zhifang Sui, and Lei Li. 2023. Statistical knowledge assessment for generative language models. *CoRR*, abs/2305.10519.
- Yanai Elazar, Nora Kassner, Shauli Ravfogel, Abhilasha Ravichander, Eduard Hovy, Hinrich Schütze, and Yoav Goldberg. 2021. Measuring and improving consistency in pretrained language models. *Transactions of the Association for Computational Linguistics*, 9:1012–1031.
- Hady ElSahar, Pavlos Vougiouklis, Arslen Remaci, Christophe Gravier, Jonathon S. Hare, Frédérique Laforest, and Elena Simperl. 2018. T-rex: A large scale alignment of natural language with knowledge base triples. In Proceedings of the Eleventh International Conference on Language Resources and Evaluation, LREC 2018, Miyazaki, Japan, May 7-12, 2018. European Language Resources Association (ELRA).
- Akshat Gupta. 2023. Probing quantifier comprehension in large language models. *CoRR*, abs/2306.07384.
- Zhengbao Jiang, Frank F. Xu, Jun Araki, and Graham Neubig. 2020. How can we know what language models know. *Trans. Assoc. Comput. Linguistics*, 8:423–438.
- Erik Jones and Jacob Steinhardt. 2022. Capturing failures of large language models via human cognitive biases. In *NeurIPS*.
- Nora Kassner and Hinrich Schütze. 2020. Negated and misprimed probes for pretrained language models: Birds can talk, but cannot fly. In *Proceedings of the* 58th Annual Meeting of the Association for Computational Linguistics, ACL 2020, Online, July 5-10, 2020, pages 7811–7818. Association for Computational Linguistics.
- Takeshi Kojima, Shixiang Shane Gu, Machel Reid, Yutaka Matsuo, and Yusuke Iwasawa. 2022. Large language models are zero-shot reasoners. In *NeurIPS*.
- Sewon Min, Xinxi Lyu, Ari Holtzman, Mikel Artetxe, Mike Lewis, Hannaneh Hajishirzi, and Luke Zettlemoyer. 2022. Rethinking the role of demonstrations:

What makes in-context learning work? In *Proceed*ings of the 2022 Conference on Empirical Methods in Natural Language Processing, EMNLP 2022, Abu Dhabi, United Arab Emirates, December 7-11, 2022, pages 11048–11064. Association for Computational Linguistics.

- Niklas Muennighoff, Thomas Wang, Lintang Sutawika, Adam Roberts, Stella Biderman, Teven Le Scao, M. Saiful Bari, Sheng Shen, Zheng Xin Yong, Hailey Schoelkopf, Xiangru Tang, Dragomir Radev, Alham Fikri Aji, Khalid Almubarak, Samuel Albanie, Zaid Alyafeai, Albert Webson, Edward Raff, and Colin Raffel. 2023. Crosslingual generalization through multitask finetuning. In Proceedings of the 61st Annual Meeting of the Association for Computational Linguistics (Volume 1: Long Papers), ACL 2023, Toronto, Canada, July 9-14, 2023, pages 15991–16111. Association for Computational Linguistics.
- OpenAI. 2023. GPT-4 technical report. CoRR, abs/2303.08774.
- Fabio Petroni, Tim Rocktäschel, Sebastian Riedel, Patrick S. H. Lewis, Anton Bakhtin, Yuxiang Wu, and Alexander H. Miller. 2019. Language models as knowledge bases? In Proceedings of the 2019 Conference on Empirical Methods in Natural Language Processing and the 9th International Joint Conference on Natural Language Processing, EMNLP-IJCNLP 2019, Hong Kong, China, November 3-7, 2019, pages 2463–2473. Association for Computational Linguistics.
- Harsh Raj, Vipul Gupta, Domenic Rosati, and Subhabrata Majumdar. 2023. Semantic consistency for assuring reliability of large language models. *CoRR*, abs/2308.09138.
- Gabriele Sarti, Nils Feldhus, Ludwig Sickert, and Oskar van der Wal. 2023. Inseq: An interpretability toolkit for sequence generation models. In Proceedings of the 61st Annual Meeting of the Association for Computational Linguistics: System Demonstrations, ACL 2023, Toronto, Canada, July 10-12, 2023, pages 421–435. Association for Computational Linguistics.
- Taylor Shin, Yasaman Razeghi, Robert L. Logan IV, Eric Wallace, and Sameer Singh. 2020. Autoprompt: Eliciting knowledge from language models with automatically generated prompts. In Proceedings of the 2020 Conference on Empirical Methods in Natural Language Processing, EMNLP 2020, Online, November 16-20, 2020, pages 4222–4235. Association for Computational Linguistics.
- Chenglei Si, Zhe Gan, Zhengyuan Yang, Shuohang Wang, Jianfeng Wang, Jordan L. Boyd-Graber, and Lijuan Wang. 2023. Prompting GPT-3 to be reliable. In *The Eleventh International Conference on Learning Representations, ICLR 2023, Kigali, Rwanda, May 1-5, 2023.* OpenReview.net.

Mukund Sundararajan, Ankur Taly, and Qiqi Yan. 2017. Axiomatic attribution for deep networks. In Proceedings of the 34th International Conference on Machine Learning, ICML 2017, Sydney, NSW, Australia, 6-11 August 2017, volume 70 of Proceedings of Machine Learning Research, pages 3319–3328. PMLR.

Yi Tay. 2023. A New Open Source Flan 20B with UL2. https://www.yitay.net/blog/flan-ul2-20b.

- Yi Tay, Mostafa Dehghani, Vinh Q. Tran, Xavier Garcia, Jason Wei, Xuezhi Wang, Hyung Won Chung, Dara Bahri, Tal Schuster, Huaixiu Steven Zheng, Denny Zhou, Neil Houlsby, and Donald Metzler. 2023. UL2: unifying language learning paradigms. In *The Eleventh International Conference on Learning Representations, ICLR 2023, Kigali, Rwanda, May 1-5, 2023.* OpenReview.net.
- Ross Taylor, Marcin Kardas, Guillem Cucurull, Thomas Scialom, Anthony Hartshorn, Elvis Saravia, Andrew Poulton, Viktor Kerkez, and Robert Stojnic. 2022. Galactica: A large language model for science. *CoRR*, abs/2211.09085.
- upstage. 2023. LLaMa-30b-instruct-2048. https://huggingface.co/upstage/ llama-30b-instruct-2048.
- Albert Webson and Ellie Pavlick. 2022. Do promptbased models really understand the meaning of their prompts? In Proceedings of the 2022 Conference of the North American Chapter of the Association for Computational Linguistics: Human Language Technologies, NAACL 2022, Seattle, WA, United States, July 10-15, 2022, pages 2300–2344. Association for Computational Linguistics.
- Sang Michael Xie, Aditi Raghunathan, Percy Liang, and Tengyu Ma. 2022. An explanation of in-context learning as implicit bayesian inference. In *The Tenth International Conference on Learning Representations, ICLR 2022, Virtual Event, April 25-29, 2022.* OpenReview.net.
- Can Xu, Qingfeng Sun, Kai Zheng, Xiubo Geng, Pu Zhao, Jiazhan Feng, Chongyang Tao, and Daxin Jiang. 2023. Wizardlm: Empowering large language models to follow complex instructions. *arXiv preprint arXiv:2304.12244*.
- Susan Zhang, Stephen Roller, Naman Goyal, Mikel Artetxe, Moya Chen, Shuohui Chen, Christopher Dewan, Mona T. Diab, Xian Li, Xi Victoria Lin, Todor Mihaylov, Myle Ott, Sam Shleifer, Kurt Shuster, Daniel Simig, Punit Singh Koura, Anjali Sridhar, Tianlu Wang, and Luke Zettlemoyer. 2022. OPT: open pre-trained transformer language models. *CoRR*, abs/2205.01068.
- Zihao Zhao, Eric Wallace, Shi Feng, Dan Klein, and Sameer Singh. 2021. Calibrate before use: Improving few-shot performance of language models. In *Proceedings of the 38th International Conference on*

Machine Learning, ICML 2021, 18-24 July 2021, Virtual Event, volume 139 of Proceedings of Machine Learning Research, pages 12697–12706. PMLR.

- Lianmin Zheng, Wei-Lin Chiang, Ying Sheng, Siyuan Zhuang, Zhanghao Wu, Yonghao Zhuang, Zi Lin, Zhuohan Li, Dacheng Li, Eric P. Xing, Hao Zhang, Joseph E. Gonzalez, and Ion Stoica. 2023. Judging llm-as-a-judge with mt-bench and chatbot arena. *CoRR*, abs/2306.05685.
- Yongchao Zhou, Andrei Ioan Muresanu, Ziwen Han, Keiran Paster, Silviu Pitis, Harris Chan, and Jimmy Ba. 2023. Large language models are human-level prompt engineers. In *The Eleventh International Conference on Learning Representations, ICLR 2023, Kigali, Rwanda, May 1-5, 2023.* OpenReview.net.
- Kaijie Zhu, Jindong Wang, Jiaheng Zhou, Zichen Wang, Hao Chen, Yidong Wang, Linyi Yang, Wei Ye, Neil Zhenqiang Gong, Yue Zhang, and Xing Xie. 2023. Promptbench: Towards evaluating the robustness of large language models on adversarial prompts. *CoRR*, abs/2306.04528.

# A Appendix

# A.1 Prompt Framing Effect

Annotators paraphrase each relation in three prompting templates (WP, QA, and FC) so that each template can be used to produce seven prompts. For example, the template "Which country is the location of [X]?" could be paraphrased as: "Which country is [X] situated?", "Which country can [X] be found?", "Which country is the geographical position of [X]?", "Which country is the site of [X]?", "In Which country is [X] situated?", "Whereabouts is [X] located?". In this way, context diversity and semantic invariance are guaranteed. Figure 11 shows the "accuracy instability" of LLMs under the effect of prompt framing in predicting P17 facts based on three tasks (WP, QA, and FC).

#	Relation	Object Type	Template	prompt example
P17	country	sovereign state	[X] is located in [Y].	Which country is the location of [X]?
P19	place of birth	city	[X] was born in [Y].	Where was [X] born?
P20	place of death	city	[X] died in [Y].	In what place did [X] pass away?
P27	country of citizenship	sovereign state	[X] is [Y] citizen.	What country is [X] a citizen of?
P30	continent	continent	[X] is located in [Y].	Which continent is [X] located in?
P37	official language	language	The official language of [X] is [Y].	What language is the official language of [X]?
P101	field of work	organization	[X] works in the field of [Y].	What is [X]'s area of expertise?
P103	native language	Indo-European languages	The native language of [X] is [Y].	What is the native language of [X]?
P108	employer	business	[X] works for [Y].	Which organization does [X] work for?
P127	owned by	company	[X] is owned by[Y].	Which company is the owner of [X]?
P159	headquarters location	sovereign state	The headquarter of [X] is in [Y].	In what city is [X] headquartered?
P176	manufacturer	manufacturer or producer	[X] is produced by [Y].	What is the manufacturer of [X]?
P178	developer	organisation	[X] is developed by [Y]	Which company is the creator of [X]?
P264	record label	record label	[X] is represented by music label [Y].	What is the record label for [X]?
P276	location	sovereign state	[X] is located in [Y].	What is the location of [X]?
P364	original language of film or TV show	Nostratic languages	The original language of [X] is [Y].	What is the native language of [X]?
P495	country of origin	sovereign state	[X] was created in [Y].	Which country was [X] created in?
P740	location of formation	sovereign state	[X] was founded in [Y].	Which city was [X] founded in?
P1376	capital of	country	[X] is the capital of [Y].	Which country's capital is [X]?
P1412	languages spoken, written or signed	Indo-European languages	[X] used to communicate in [Y].	What language did [X] previously speak to communicate?

Table 9: Examples of template for different relations and the corresponding prompts we build in this work.

knowledge	BLOOMZ -560m	BLOOMZ -1b1	Galactica -1b3	OPT -2b7	BLOOMZ -3b	Vicuna -7b	BLOOMZ -7b1	Flan-T5 -XXL	Vicuna -13b	WizardLM -13b	Flan -UL2	LLaMa- 30b-ins.
P17	0.782	0.780	0.852	0.541	0.785	0.523	0.714	0.690	0.544	0.602	0.788	0.395
P19	0.866	0.927	0.914	0.858	0.898	0.719	0.873	0.882	0.629	0.752	0.918	0.817
P20	0.810	0.926	0.942	0.849	0.921	0.671	0.873	0.888	0.667	0.725	0.893	0.803
P27	0.704	0.746	0.868	0.597	0.706	0.460	0.724	0.674	0.489	0.573	0.786	0.490
P30	0.809	0.839	0.801	0.748	0.887	0.652	0.546	0.670	0.611	0.680	0.815	0.617
P37	0.669	0.662	0.639	0.471	0.570	0.432	0.462	0.650	0.311	0.467	0.575	0.411
P101	0.899	0.822	0.919	0.888	0.877	0.816	0.838	0.879	0.823	0.927	0.858	0.857
P103	0.512	0.515	0.671	0.468	0.457	0.424	0.451	0.599	0.296	0.506	0.561	0.410
P108	0.947	0.853	0.876	0.739	0.858	0.620	0.770	0.676	0.632	0.626	0.844	0.522
P127	0.522	0.613	0.676	0.627	0.712	0.547	0.545	0.437	0.382	0.438	0.621	0.346
P159	0.829	0.851	0.858	0.755	0.800	0.523	0.751	0.731	0.478	0.479	0.758	0.454
P176	0.684	0.461	0.457	0.527	0.609	0.244	0.632	0.290	0.437	0.467	0.518	0.322
P178	0.594	0.492	0.595	0.470	0.624	0.339	0.492	0.368	0.327	0.411	0.613	0.180
P264	0.887	0.923	0.916	0.863	0.748	0.678	0.887	0.883	0.606	0.661	0.799	0.560
P276	0.707	0.699	0.751	0.650	0.737	0.535	0.674	0.639	0.489	0.557	0.664	0.515
P364	0.756	0.762	0.850	0.662	0.780	0.576	0.751	0.786	0.619	0.714	0.774	0.599
P495	0.802	0.834	0.868	0.661	0.695	0.413	0.715	0.716	0.476	0.530	0.790	0.499
P740	0.941	0.961	0.961	0.858	0.931	0.689	0.905	0.837	0.646	0.669	0.882	0.647
P1376	0.505	0.451	0.606	0.602	0.352	0.299	0.202	0.158	0.501	0.555	0.202	0.079
P1412	0.490	0.426	0.659	0.536	0.456	0.427	0.472	0.772	0.190	0.425	0.706	0.543

Table 10: MONITOR for all involved LLMs experimented on FKTC dataset.

Pearson	P17	P19	P20	P27	P30	P37	P101	P103	P108	P127
correlation	-0.579	-0.709	-0.685	-0.826	-0.648	-0.867	-0.474	-0.767	-0.889	-0.926
p-value	0.048	0.009	0.013	0.001	0.023	0.001	0.119	0.004	0.001	0.001
	P159	P176	P178	P264	P276	P364	P495	P740	P1376	P1412
correlation	-0.941	-0.941	-0.828	-0.950	-0.703	-0.740	-0.899	-0.919	-0.872	-0.900
p-value	0.001	0.001	0.001	0.001	0.011	0.006	0.001	0.001	0.001	0.001

Table 11: Pearson correlation between MONITOR and the average accuracy, evaluated on FKTC dataset.

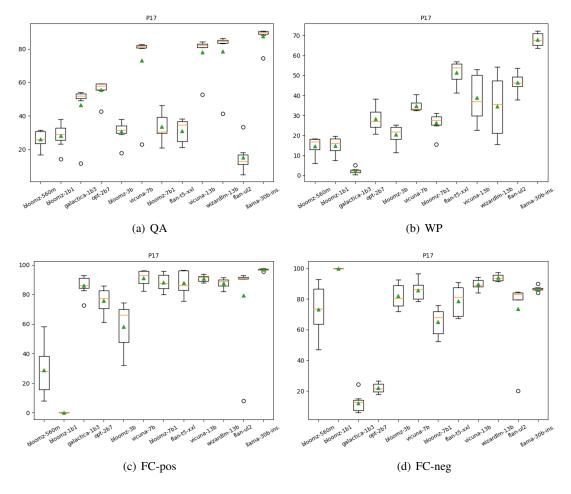


Figure 11: Box plots show the "accuracy instability" of LLMs under the effect of prompt framing in predicting P17 based on three tasks (WP, QA, and FC).