Waymax: An Accelerated, Data-Driven Simulator for Large-Scale Autonomous Driving Research

Cole Gulino *†	Justin Fu *†	Wenjie Luo *†	George Tuck	ker *‡ Eli	Bronstein †
Yiren Lu† Jean I	Harb † Xinlei I	Pan† Yan Wang	† Xiangyu Ch	ien † John l	D Co-Reyes
Rishabh Agarwa	l [‡] Rebecca F	Roelofs [‡] Yao Lu	u [‡] Nico Mo	ntali † Pau	ul Mougin †
Zoey Yang †	Brandyn Wh	ite [†] Aleksan	dra Faust [‡]	Rowan Mc	Allister †
D	Pragomir Angue	lov [†]	Benjami	n Sapp †	
* Eq	ual Contribution	[†] Waymo Re	search [‡]	Google DeepM	Mind

Abstract

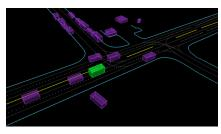
Simulation is an essential tool to develop and benchmark autonomous vehicle planning software in a safe and cost-effective manner. However, realistic simulation requires accurate modeling of nuanced and complex multi-agent interactive behaviors. To address these challenges, we introduce Waymax, a new data-driven simulator for autonomous driving in multi-agent scenes, designed for large-scale simulation and testing. Waymax uses publicly-released, real-world driving data (e.g., the Waymo Open Motion Dataset [15]) to initialize or play back a diverse set of multi-agent simulated scenarios. It runs entirely on hardware accelerators such as TPUs/GPUs and supports in-graph simulation for training, making it suitable for modern large-scale, distributed machine learning workflows. To support online training and evaluation, Waymax includes several learned and hard-coded behavior models that allow for realistic interaction within simulation. To supplement Waymax, we benchmark a suite of popular imitation and reinforcement learning algorithms with ablation studies on different design decisions, where we highlight the effectiveness of routes as guidance for planning agents and the ability of RL to overfit against simulated agents.

1 Introduction


Due to the cost and risk of deploying autonomous vehicles (AVs) in the real world, simulation is a crucial tool in the research and development of autonomous driving software. The two primary challenges of a simulator are speed and realism: we wish for a simulator to be fast in order to cost-effectively train/evaluate on many hours of synthetic driving experience, and we wish for a simulator to be diverse and realistic in terms vehicle behavior in order to minimize the sim-to-real gap [50, 37], such that performance in the simulator correlates with real-world performance.

Existing work in simulation for autonomous driving has made significant progress in recent years. Simulators such as CARLA [14], Sim4CV [33] and SUMMIT [9] focus on photo-realistic rendering of driving scenarios, enabling users to train and evaluate driving solutions. However, a major

37th Conference on Neural Information Processing Systems (NeurIPS 2023) Track on Datasets and Benchmarks.



(a) Waiting for a turn into oncoming traffic.



(b) Navigating a 4-way intersection.

Figure 1: Two examples demonstrating the types of interactive, urban driving scenarios available in Waymax. (a) shows a vehicle waiting for oncoming traffic to pass before turning into a narrow street. (b) shows an agent performing an left turn at a 4-way intersection while following a route (boundaries highlighted in green).


simulation challenge still remains in the generation of diverse scenarios and realistic behavior for other agents (such as vehicles and pedestrians) in the scene, and as the driving field has matured, *behavior challenges* have been shown to be a significant bottleneck to scaling [31]. To this end, there is still a need for simulation tools that provide (a) realistic, closed-loop simulation of agent behavior, and (b) high speed and throughput to support modern trends in machine learning that use large models and datasets.

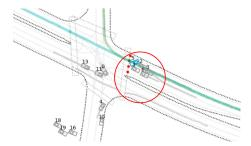
To address these challenges, we propose Waymax- a *differentiable*, *hardware-accelerated* and *multi-agent* simulator that is built using *real-world driving data* from the Waymo Open Dataset. Waymax aims to provide, within simulation, a faithful reproduction of the data and types of challenges a real autonomous driving agent would face, such as those shown in Fig. 1. Waymax simulates challenging obstacles present in urban driving, such as pedestrians and cyclists, and provides high-level route information for the ego vehicle to follow. To optimize runtime speed and facilitate rapid development, Waymax is written using JAX [5], which allows simulation to be run entirely on accelerators such as graphics and tensor processing units (GPUs and TPUs). To provide better simulation realism, Waymax uses diverse scenarios initialized from the Waymo Open Motion Dataset (WOMD) [15], which contains over 250 hours of real driving data collected in dense urban environments. Waymax data loading and processing can be extended to other popular datasets without loss of generality.

Our contributions are two-fold. First, we introduce the Waymax simulator, which is a multi-agent simulator for autonomous driving that is (a) hardware-accelerated, (b) provides features and routes information from real driving data, and (c) constructs scenarios upon a large and diverse dataset of real-world driving. Our second contribution is in providing a set of common benchmarks and simulated agents that allow researchers to score and benchmark their autonomous planning methods in closed-loop. We show-case the flexibility of Waymax by training behavior algorithms for an autonomous vehicle in different setups (imitation, on and off policy RL, etc) against a range of different interactive agents.

2 Related Work

Simulators for Autonomous Driving. Waymax is a *differentiable, hardware-accelerated* and *multi-agent* simulator that is built on top of *real-world driving data*. We compare our work to other related publicly available simulators in Table 1. The closest works to ours are multi-agent autonomous driving simulators which use real driving data to initialize scenarios and logged behavior, such as Nocturne [52], MetaDrive [25], and nuPlan [8]. In comparison, our simulator is designed to support hardware-accelerated training, the agent models can be connected in-graph for training and inference, and the simulation is differentiable. We provide a full set of features including pedestrians, cyclists, and traffic lights available in WOMD, and the inferred routes for goal-conditioned policy and progress metrics. Additionally reactive sim agent models are provided to facilitate realistic simulation. TorchDriveSim [46] is the only public simulator that supports differentiable simulation for in-graph acceleration. In comparison, we provide rich and diverse real-world human expert driving data from WOMD. It is worth noting that the driving policy modeling problem is primarily focused on behavior than perception, thereby, we do not intend to support sensor simulation, such as [14, 28, 48, 9, 2], which represents another important research area for autonomous driving perception.





(a) The route is the union of logged trajectories and driveable futures.

(b) Reactive simulated agents stopping to avoid collision.

Figure 2: A sample of features available in Waymax. a): The routes given to an agent (all areas highlighted in color) are computed by combining the logged future trajectory of the agent with all possible future routes after the logged trajectory. b): Waymax is bundled with reactive simulated agents. Here, agent #5 (circled in red) is stopped in front of an intersection, causing the IDM-controlled agents (#1, 2, 3, and 6) to brake in order to avoid collision.

	Multi-agent	Accel.	Sensor Sim	Expert Data	Sim-agents	Real Data	Routes/Goals
TORCS [55]			1		1		-
GTA V [29]			1				-
CARLA [14]			1		1		Waypoints
Highway-env [24]							-
Sim4CV [33]			1				Directions
SUMMIT [9]	√ (≥ 400)		1		1	1	-
MACAD [38]	1		1		1		Goal point
DeepDrive-Zero [40]	1				1		-
SMARTS [57]	1						Waypoints
MADRaS [44]	√ (≥ 10)		1		1		Goal point
DriverGym [23]				1	1	1	-
VISTA [2]	1		1	1			-
nuPlan [<mark>8</mark>]			1	1	1		Waypoints
Nocturne [52]	√ (≥ 50)			1	1	1	Goal point
MetaDrive [25]	1		1	1	1		-
Intersim [47]	1			1	1	1	Goal point
TorchDriveSim [46]	1	1			1		-
tbsim [56]	1			1	1		Goal point
Waymax (ours)	√ (≥ 128)			✓	1		Waypoints

Table 1: A comparison of related driving simulators (chronological order). *Multi-agent*.: Simulating multiple agents. Supported number of agents are in the parentheses (if available). *Accel*.: In-graph compilation for hardware (GPU/TPU) acceleration. *Sensor Sim*: Sensors (e.g. camera, lidar & radar) input simulation. *Expert Data*: Human demonstrations or rollout trajectories collected with an expert policy. *Sim-agents*: agent models for simulated objects (e.g. other vehicles). *Real data*: Real world driving data. *Routes/Goals*: "–" means no routes or goals are provided; "Waypoints" means positions sampled from a trajectory; "Directions" means discrete driving directions including left, straight, and right; "Goal point" means the goal position.

Learning-based Driving Agents. In the context of autonomous driving, open-loop imitation learning (IL), known as behavior cloning (BC), has been applied to predict driving behaviors of other road users [3, 10, 49, 26, 36, 17, 34] as well as the ego vehicle [39, 4, 41, 12, 53, 11]. It is widely known that BC suffers from covariate shift [42] and causal confusion [13]. Closed-loop methods including adversarial imitation learning [20, 7] and reinforcement learning (RL) methods [22, 21, 54, 27] have been proposed to address these challenges by learning from feedback and explicit hand designed rewards in the simulator. Despite the excitement of machine learning as an avenue towards devising autonomous driving policies, benchmarking different learned policies on large scale real world datasets remains a challenge. To enable accelerated and effective autonomous driving agents research, Waymax enables standard training and evaluation workflows and reliable benchmarking in both open and closed-loop settings; we also provide the implementation of a

representative set of IL and RL baselines and report their performance against a standard set of metrics on Waymax as references.

3 Simulator Features

In this section, we give an overview of the features of Waymax and its interface to the user. Waymax is a simulator that supports controlling arbitrary number of objects in a scene. A primary goal of Waymax is to initialize from real-world driving scenarios to model complex interactions between vehicles, pedestrians, and traffic lights, and following a goal or route provided by high-level planner. Additionally, Waymax is designed to be both fast and flexible - each component discussed in this section can easily be modified or replaced by an user to suit their own project needs. We discuss the scenarios and datasets in Sec. 3.1, state representation in Sec. 3.2, and the dynamics and action representation in Sec. 3.3. Waymax includes a suite of common metrics described in Sec. 3.4, and several options for modeling the behavior of dynamic objects (vehicles and pedestrians) in the scene, outlined in Sec. 3.5.

3.1 Scenarios and Datasets

In contrast to simulators that generate synthetic scenarios (e.g. CARLA [14]), Waymax utilizes real-world driving logs to instantiate driving scenarios, and runs for a fixed number of steps. We provide default support for the Waymo Open Motion Dataset (WOMD) [15], which includes over 100,000 trajectories snippets and 7.64 million unique objects to interact or control. Each trajectory snippet is 9 seconds recorded with 0.1 Hz. The trajectory contains pose and velocity information for all objects in a scene, including the autonomous vehicle (AV), other vehicles, pedestrians, and cyclists. For each scenario, we take the static information such as the road graph and initialize dynamic objects using the first second of logged information. Then, agent models (described in Sec. 3.5) will be used to control the dynamic objects such as pedestrians and the other vehicles through the simulation steps. Note importantly, users can inject multiple agent models and dynamics model to Waymax environment where each model can control multiple objects.

3.2 State and Observation spaces

The first component of defining autonomous driving as a sequential control problem is defining the state space. We include two types of data in the state: **dynamic** data which can change over the course of an episode and across scenarios, and **static** data which remains the same during an episode but varies across scenarios. The dynamic data in the state consists of the position, rotation, velocity, and bounding box dimensions for all vehicles, cyclists, and pedestrians in a scene, along with the color of traffic light signals (red, yellow, green). The static data includes the road and lane boundaries sampled as a 3D point-cloud (known as the "roadgraph"), as well as on-route and off-route paths for the ego vehicle. Each agent views the simulator state through a user-defined observation function, which can induce *partial observability*. We provide a default observation function that transforms the location of all other vehicles to the agent's own coordinate frame, and sub-samples the roadgraph via distance.

On-Route and Off-Route Paths We augment each scenario with feasible paths that the AV could take from its initial position. A path is represented as a sequence of points, which are a subset of the roadgraph points. Each path is computed by performing a depth-first-search traversal of the roadgraph from the starting position. Together, these paths describe all the ways in which the AV can legally drive in the scenario. Similar to the "road-route" in [7], a path is considered on-route if it follows the same road as the AV's logged trajectory. The remainder of the paths that are not on-route are deemed to be off-route. Fig. 2a gives an example of on-route paths. These paths are useful for computing metrics as well as developing goal-conditioned planning and interactive agents.

3.3 Object Dynamics

The object dynamics defines what 'actions' an object would expect and how its state would evolve given an action. Waymax allows the user to define a dynamics model and provides several pre-defined options for controlling the physical dynamics of vehicles in simulation: 1) the *delta action* space,

which is suitable for all types of objects, uses position difference (the delta term $\Delta x, \Delta y, \Delta \theta$)) between two consecutive states; and the *bicycle* action space $((a, \kappa)$, which is only for vehicles, uses acceleration and steering curvature). The equations defining these dynamics can be found in Appendix A.1.

3.4 Metrics

Waymax provides a set of intuitive metrics to evaluate the ego vehicle as well as simulated agents for safety and correctness of behavior (such as obeying traffic rules, not colliding), as well as comfort and progress. All metrics in Waymax are computed in *closed-loop*, meaning that they are computed by running the agent in simulation, rather than in *open-loop*, where metrics are computed on a per-timestep basis without feedback from simulation. The metrics available are as follows:

Route Progress Ratio The route progress ratio measures how far the ego vehicle drives along the goal route compared to the logged trajectory. At time step t, this metric associates the vehicle's position to the closest point x(t) in an *on-route* path. It then computes the distance along the path from the start of the path to x(t), denoted as $d_{x(t)}$. The route progress ratio is then defined as $\frac{d_{x(t)}-d_p}{d_q-d_p}$, where d_p and d_q are the distances along the path to the initial and final positions of the vehicle's logged trajectory, respectively. Since the vehicle can continue driving after reaching its destination, this ratio could be greater than 1.

Off-Route The off-route metric is a binary value indicating if the vehicle is following an on-route path. If the vehicle is sufficiently closer to an off-route path than on-route path or it is far enough away from an on-route path, it is considered off-route.

Off-Road The off-road metric triggers if a vehicle drives off the road. This is measured relative to the oriented roadgraph points. If a vehicle is on the left side of an oriented road edge, it is considered on the road; otherwise the vehicle is considered off-road.

Collision The collision metric is a binary metric that measures if the vehicle is in collision with another object in the scene. For each pair of objects, if the 2D top-down view of their bounding boxes overlap in the same timestep, they are considered in collision.

Kinematic Infeasibility Metric The kinematic infeasibility metric computes a binary value of whether a transition is kinematically feasible for the vehicle. Given two consecutive states, we first estimate the acceleration and steering curvature using the inverse kinematics defined in Appendix A.1, and check if the values are out of bounds. We empirically set the limit of acceleration magnitude to be $6 m/s^2$ and the steering curvature magnitude to be $0.3 m^{-1}$. In order to determine these empirically, we fit the logged trajectories of the ego agent with our steering and acceleration action space. We then chose the limits to be roughly the maximum (rounding up for some slack) of the values we observed in the logs.

Displacement Error The average displacement error metric (ADE) measures how far the simulation deviates from logged behavior. It is defined as the L2 distance between each object's current XY position and the corresponding position recorded in the logs at the current timestep, averaged across all timesteps.

3.5 Simulated Agent Behavior

An important part of constructing a simulator for autonomous driving is realistic behavior for simulated agents other than the AV. Waymax, as a multi-agent simulator, gives the user the ability to control the behavior of all objects in simulation. This allows the user to control agents with any model of choice, such as learned behavior models. However, to support training AV agents out-of-the-box, Waymax also includes a rule-based reactive agent model based on the intelligent driver model (IDM) [51]. IDM describes a rule for updating the acceleration of a vehicle to avoid collisions based on the proximity and relative velocity of the vehicle to the object directly in front of the vehicle, as demonstrated in Fig. 2b. The IDM agent in Waymax follows the logged path that is

recorded in the data, but uses IDM to adjust the speed profile to avoid collisions and accelerate on free roads.

4 Software API

We now outline the Waymax software components and interfaces. In order to support a wide variety of research workflows, Waymax is designed as a collection of inter-operable libraries while maintaining fast simulation speed. The main libraries comprise of (1) a set of common data-structures, (2) a distributed data-loading library, (3) simulator components such as metrics and dynamics, and (4) a Gym-like environment interface. Each component of the simulator can be modified, replaced, or used standalone by the user. In this manner, users who only need one component of Waymax (e.g. only metrics, or only data loading), or who wish to significantly modify the behavior of the simulator (such as generating synthetic scenerios) can easily do so through Waymax's APIs.

4.1 Environment Interface

Users primarily interact with Waymax as a partially-observable stochastic game. The Waymax interface follows the the Brax [16] design to only define functionally pure initialization and transition functions. This stateless design enables efficient optimization through JAX's [5] JIT compiler and functional libraries, and easily allows users to implement control algorithms that require backtracking, such as search. In contrast with stateful simulators, such as OpenAI Gym [6] and DM Control [32], Waymax users need to maintain the simulator state within a simulation loop and interact with the simulator primarily through two functions:

- The reset(scenario) function takes as input a raw scenario, performs any initialization necessary such as populating the simulation history, and returns the initial state object.
- The step(state, action) function takes as input the current state, the actions for all agents, and computes the successor state as well as the new observation and metrics. The actions argument is a data structure that contains a data tensor of actions for each agent, as well as a validity mask which denotes which agents the user wishes to control. step then returns these results in a new timestep object.

```
Using these two functions, a user can run a
simple, but complete simulation of a stochas-
tic game between multiple agents, such as in the
following pseudocode example:
In addition, we do provide adapters to convert
the functionally pure Waymax simulator into a
# Run one episode until termination.
state = env.reset(next(dataset))
while not done:
action = policy(env.observe(state))
state = env.step(state, action)
```

4.2 Hardware Acceleration and In-graph training.

stateful one to support existing codebases.

Waymax supports both hardware acceleration on GPUs and TPUs, as well as combining training and simulation within the same computation graph (referred to as "in-graph" training), which allows training and simulation to happen entirely on the accelerator without communication bottlenecks through the host machine. These features are possible because Waymax is written entirely using the JAX [5] library, which converts operations into XLA [43], a linear algebra instruction set and optimizing compiler which supports execution on CPU, GPU, or TPU. In-graph training requires the modeling and training code to be written using an XLA-compatible frontend such as JAX [5], or Tensorflow [1]. The XLA compiler can then optimize combined training and simulation program to produce a single computation graph that can be run entirely on hardware accelerators, without communication costs between the accelerator and host device.

4.3 Single and Multi-agent Simulation

While the base multi-agent environment allows us to do sim-agents (multi-agent) learning similar as in Nocturne [52], MetaDrive [25], the ultimate goal of the autonomous driving problem is to train an AV planning agent. Thus, Waymax supports both multi-agent simulation that allows users to control

	Device	BS-1	BS-16	Reset	Step	Transition	Metrics	RolloutExpert
Qia ala	CPU	1		1.09	131	0.90	112	1.0×10^4
Single- Agent	CPU		1	12.2	1.7×10^{3}	10.9	1.69×10^{3}	1.4×10^{5}
Env	GPU-v100	\checkmark		0.58	0.75	0.47	0.21	56.2
EIIV	GPU-v100		1	0.67	2.48	0.52	2.27	279
Multi-	CPU	1		6.23	129	1.01	112	1.1×10^4
	CPU		\checkmark	49.8	1.1×10^{3}	14.3	1.72×10^{3}	1.6×10^{5}
Agent Env	GPU-v100	1		0.64	0.92	0.53	0.19	73.3
LIIV	GPU-v100		1	0.81	2.86	0.51	2.24	OOM

Table 2: Runtime benchmark in milliseconds: the environment controls all objects in the scene (up to 128 as defined in WOD).

arbitrary objects within the scenario, as well as a single-agent workflow where a single AV agent is trained using learned or rule-based models to control the other vehicles in the scene.

While it might be possible to put multiple policies in one environment directly, it is certainly not a flexible way as it is hard to coordinate different policies or change policies. Waymax provides two interfaces for different use-cases:

The **MultiAgentEnvironment** provides an interface for multi-agent and sim-agent problems. The user provides simultaneous actions for all controlled objects in the scene, as well as a mask to indicate which objects should be controlled.

The **PlanningAgentEnvironment** exposes an interface for controlling only the ego vehicle in the scene. All other agents are controlled by user-specified sim agents or log playback (Fig. 3).

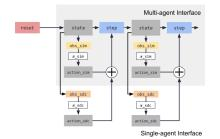


Figure 3: An illustration of a simulation rollout using reactive simulated agents to control non-AV agents, and a user-defined policy to control the AV.

5 Experiments

We now evaluate both Waymax as a simulator and the performance of several reference agents simulated using Waymax. We first evaluate the computational performance of Waymax in Sec. 5.1 under various configurations. Second, we perform an empirical study of several benchmark agents for planning in Sec. 5.3, where we compare the performance of several broad categories of learned planning algorithms (such as imitation learning and reinforcement learning) against both logged agents and reactive simulated agents. For the second part, our goals was to showcase potential options for using Waymax, so we opted for simple design choices and a breadth of configurations, and we expect that the performance of the baseline agents could be significantly improved in future work.

5.1 Runtime Benchmark

In Tab. 2, we present the runtime performance of Waymax using a CPU (Intel Xeon W-2135@3.7GHz) and a GPU (Nvidia-V100). We evaluate the performance of both multi-agent and the single-agent environment with different batch size. All functions are jit compiled and runtime is reported in millisecond. Following WOMD, the environment controls up to 128 objects in one scene. Note that the Step function computes both the state transition and the reward. While users specify customized reward function, for this runtime evaluation, we use the negative sum of all metrics in 3.4 as the reward, which measures the effect of computing all metrics. When considering batch size 1 and using a GPU, Waymax achieves over 1000Hz for Step function and over 2000Hz if only considering the Transition. More importantly, as Waymax supports batching, Step only takes 2.86ms using a batch size of 16. Note this is much faster than running batch size one for 16 times and gives an equivalent runtime of over 5000Hz per example (i.e. closer to 500 times faster than using a CPU). Noticeably the Metrics function consumes more computation then the Transition function because the *Off-Road* metric needs to find nearby roadgraph points, which is a slow operation.

Agent	Action	Train Sim	Off-Road	Collision	Kinematic	Log ADE	Route
	Space	Agent	Rate (%)	Rate (%)	Infeasibility	(m)	Progress
					(%)		Ratio (%)
Expert	Delta	-	0.32	0.61	4.33	0.00	100.00
Expert	Bicycle	-	0.34	0.62	0.00	0.04	100.00
Expert	Bicycle	-	0.41	0.67	0.00	0.09	100.00
-	(Discrete)						
Wayformer	Delta	-	7.89	10.68	5.40	2.38	123.58
BC	Delta	-	$4.14{\pm}2.04$	$5.83 {\pm} 1.09$	$0.18{\pm}0.16$	$6.28 {\pm} 1.93$	$79.58 {\pm} 24.98$
BC	Delta (Dis-	-	$4.42{\pm}0.19$	$5.97 {\pm} 0.10$	66.25 ± 0.22	$2.98 {\pm} 0.06$	98.82 ± 3.46
	crete)						
BC	Bicycle	-	13.59 ± 12.71	11.20 ± 5.34	$0.00 {\pm} 0.00$	$3.60{\pm}1.11$	137.11±33.78
BC	Bicycle	-	$1.11 {\pm} 0.20$	4.59±0.06	$0.00 {\pm} 0.00$	$2.26{\pm}0.02$	$129.84{\pm}0.98$
	(Discrete)						
DQN	Bicycle	IDM	3.74 ± 0.90	6.50±0.31	$0.00 {\pm} 0.00$	9.83±0.48	177.91±5.67
-	(Discrete)						
DQN	Bicycle	Playback	4.31±1.09	4.91 ± 0.70	$0.00 {\pm} 0.00$	$10.74 {\pm} 0.53$	215.26 ± 38.20
-	(Discrete)	-					

Table 3: Baseline agent performance evaluated against IDM sim agents with route conditioning. Models trained ourselves (BC and DQN) report mean and standard deviation over 3 seeds. Off-Road, Collision, and Kinematic Infeasibility are reported as a percentage of episodes where the metric is flagged at any timestep. Action spaces are continuous unless noted otherwise. By construction the bicycle action space does not violate the comfort metric.

Rollout We also benchmark a Rollout function which rolls out the environment given an *Actor* for an entire episode (i.e., 80 steps for WOD). This is especially useful to provide faster inference and evaluation. In the last column of Tab. 2, we show the runtime of Rollout with an ExpertActor that derives grouth-truth actions from logged trajectory. It is faster than running Step function 80 times. More importantly, we can see that running on GPU has a consistent 2 orders of magnitude speedup. As a point of reference, evaluating the full WOD evaluation dataset (44K scenarios) with 8-V100 machine takes less than 2min.

5.2 Baseline Planning Agents

Expert We provide a number of expert agent models to provide groundtruth actions for open-loop training. Each agent uses the inverse function of the action spaces defined in Section 3.3 to fit an action to the logged trajectory. For discrete action spaces, the inverse is computed by discretizing the continuous inverse.

Behavior Prediction Model (Wayformer) As a point of reference, we adapt the state-of-the-art Wayformer behavior prediction model [35] to the planning setting. Originally, the Wayformer predicts multiple 8-second future trajectories given a 1-second context history. To adapt it to the planning setting, we autoregressively feed in its predictions as the context history and choose the most likely trajectory. We found that making predictions at a lower frequency than the environment frequency improved performance, so we predict 5-step long trajectories and only replan every 5 steps.

Behavior Cloning We re-use the encoder portion of Wayformer [35] followed by a 4-layer residual MLP to maximize the log likelihood of the expert actions. For continuous actions, we used a 6-component Gaussian Mixture Model. For discrete actions, we used a softmax layer to compute action probabilities.

Model-Free Reinforcement Learning - DQN We used the Acme [19] implementation of prioritized replay double DQN [45].

We used the same architecture as in discrete BC for the Q-network, interpreting the logits of the model as Q-values.

For simplicity, we use a sparse reward penalizing collisions and off-road events: $r_t = -\mathbb{I}_{\text{collision}}(t) - \mathbb{I}_{\text{off-road}}(t)$.

5.3 Planning Benchmark Results

To showcase the flexibility of our environment, we trained a number of baselines on different action spaces and algorithms as shown in Table 3 and evaluated the metrics defined in Section 3.4. We evaluated each agent against the IDM sim agent and conditioned it on the route by adding the points from all the on-route paths as an additional input group to the Wayformer [35] encoder. These points represent the on-route subset of the roadgraph points. All agents are trained for the planning agent task and thus only provide predictions for the autonomous vehicle. See Appendix A.2 for training details.

As expected, the expert agents have low off-road and collision rates. The nominal values represent noise in the bounding boxes and logged data and serve as a lower bound for performance. The expert using the discrete bicycle action space has comparable performance to the other experts, confirming that the discretization is sufficiently fine.

For open-loop imitation, the discrete action space performs best, possibly because it is easier to model multi-modal behavior. Furthermore, it outperforms the adapted Wayformer model, likely due to the fact that it is trained explicitly for this task. This serves as a check that the Waymax environment is producing the correct training data.

Route Conditioning Ablation To showcase the utility of route conditioning, we compare the performance of route conditioned versus non-route conditioned behavior cloning agents Table 4 shows that the route conditioned agent is substantially better at following the route, while also achieving a lower off-road rate, collision rate, and log ADE. These results indicate that the route provides a strong signal for the planning task.

Agent (Action Space)	Off-Road	Collision	Off-Route	Log ADE	Route
	Rate (%)	Rate (%)	Rate (%)	(m)	Progress
					Ratio (%)
Expert (Bicycle Discrete)	0.41	0.67	0.00	0.00	100.00
BC (Bicycle Discrete)	1.45 ± 0.05	4.92 ± 0.24	2.31 ± 0.12	2.41 ± 0.06	128.73 ± 1.50
BC (Bicycle Discrete) + Route	$1.11{\pm}0.20$	$4.59{\pm}0.06$	$0.96{\pm}0.09$	$2.26{\pm}0.02$	$129.84 {\pm} 0.98$

Table 4: Experimental ablation comparing performance with and without route conditioning.

Sim Agent Ablation In Table 5, we show the effect of training and evaluating an imitation agent against IDM sim agents versus playing back logged trajectories. As expected, evaluating with the IDM agent produces fewer collisions than evaluating with log playback. However, training an RL agent with IDM agents was less effective than training against logged agents. We believe this is because the RL agent tends to overfit or exploit the behavior of 'easier' IDM agents. Since IDM will stop for the SDC to avoid collisions, the RL agent does not have as much incentive to learn how to avoid collisions itself. We can see that when an IDM-trained agent is evaluated against logged agents, the collision rate is over 4x higher than when evaluated against IDM agents.

Train	Eval	Collision	Offroad	Progress Ra-
Agent	Agent	Rate (%)	Rate (%)	tio (%)
Playback	Playback	8.67±0.97	5.16 ± 1.00	193.56±26.82
Playback	IDM	4.91±0.70	4.31±1.09	215.26 ± 38.20
IDM	Playback	25.15±0.76	$4.91 {\pm} 0.41$	163.11±4.51
IDM	IDM	$6.50 {\pm} 0.31$	$\textbf{3.74}{\pm 0.90}$	$177.91 {\pm} 5.67$

Table 5: Experimental ablation over different configurations of train/evaluation sim agents with the DQN algorithm using the Bicycle dynamics model. Using interactive sim agents such as IDM can reduce the rate of unrealistic collisions during evaluation. However, it is more difficult to train effective planning agents using interactive sim agents.

6 Conclusion

We have presented Waymax, a multi-agent simulator for autonomous driving. Waymax provides diverse scenarios drawn from real driving data, and supports hardware acceleration and distributed training for efficient and cost-effective training of machine-learned models. It is also designed with flexibility in mind - Waymax is written as a collection of inter-operable libraries for data loading, metric computation, and simulation, which can support a wide variety of research problems that are not limited to just the planning evaluations presented in this work. We conclude by benchmarking several common approaches to planning with ablation studies over different dynamics and action representations, which provide a set of strong baselines for benchmarking future work.

In addition to hardware acceleration, Waymax also enables the exploration of methods utilizing differentiable simulation, as the entire simulation can be assembled within a single JAX computation graph. Prior work[30, 20] has shown that differentiable simulation can improve the efficiency of policy optimization methods as they can rely on a "reparameterized" or pass-through gradient to reduce the variance of the gradient estimate. We believe that this is a promising line of future work to be explored.

As mentioned previously, the problem of sim-to-real transfer is a critical issue in autonomous driving, as it is cheap and desirable to evaluate in simulation but difficult to guarantee that the same performance and level of safety will carry over to the real world. While in Waymax we have made design decisions to minimize this gap (such as using real-world data to seed scenarios), this remains an important limitation for any simulation-based framework. A fruitful line of future work is to close the gap between simulated and real-world performance, potentially using techniques such as domain randomization [50] or combining real and synthetic data[37, 18].

References

- [1] Martín Abadi. TensorFlow: learning functions at scale. In *Proceedings of the 21st ACM SIGPLAN* International Conference on Functional Programming, pages 1–1, 2016. 6
- [2] Alexander Amini, Tsun-Hsuan Wang, Igor Gilitschenski, Wilko Schwarting, Zhijian Liu, Song Han, Sertac Karaman, and Daniela Rus. Vista 2.0: An open, data-driven simulator for multimodal sensing and policy learning for autonomous vehicles. In 2022 International Conference on Robotics and Automation (ICRA), pages 2419–2426. IEEE, 2022. 2, 3
- [3] Mayank Bansal, Alex Krizhevsky, and Abhijit Ogale. ChauffeurNet: Learning to drive by imitating the best and synthesizing the worst. In *Robotics: Science and Systems (RSS)*, 2019. **3**
- [4] Mariusz Bojarski, Davide Del Testa, Daniel Dworakowski, Bernhard Firner, Beat Flepp, Prasoon Goyal, Lawrence D Jackel, Mathew Monfort, Urs Muller, Jiakai Zhang, et al. End to end learning for self-driving cars. arXiv preprint arXiv:1604.07316, 2016. 3
- [5] James Bradbury, Roy Frostig, Peter Hawkins, Matthew James Johnson, Chris Leary, Dougal Maclaurin, George Necula, Adam Paszke, Jake VanderPlas, Skye Wanderman-Milne, and Qiao Zhang. JAX: composable transformations of Python+NumPy programs, 2018. 2, 6
- [6] Greg Brockman, Vicki Cheung, Ludwig Pettersson, Jonas Schneider, John Schulman, Jie Tang, and Wojciech Zaremba. Openai gym, 2016. 6
- [7] Eli Bronstein, Mark Palatucci, Dominik Notz, Brandyn White, Alex Kuefler, Yiren Lu, Supratik Paul, Payam Nikdel, Paul Mougin, Hongge Chen, Justin Fu, Austin Abrams, Punit Shah, Evan Racah, Benjamin Frenkel, Shimon Whiteson, and Dragomir Anguelov. Hierarchical model-based imitation learning for planning in autonomous driving. In 2022 IEEE/RSJ international conference on intelligent robots and systems (IROS), pages 8652–8659. IEEE, 2022. 3, 4
- [8] Holger Caesar, Juraj Kabzan, Kok Seang Tan, Whye Kit Fong, Eric Wolff, Alex Lang, Luke Fletcher, Oscar Beijbom, and Sammy Omari. nuplan: A closed-loop ml-based planning benchmark for autonomous vehicles. arXiv preprint arXiv:2106.11810, 2021. 2, 3
- [9] Panpan Cai, Yiyuan Lee, Yuanfu Luo, and David Hsu. Summit: A simulator for urban driving in massive mixed traffic. In 2020 IEEE International Conference on Robotics and Automation (ICRA), pages 4023– 4029. IEEE, 2020. 1, 2, 3
- [10] Yuning Chai, Benjamin Sapp, Mayank Bansal, and Dragomir Anguelov. Multipath: Multiple probabilistic anchor trajectory hypotheses for behavior prediction. arXiv preprint arXiv:1910.05449, 2019. 3
- [11] Dian Chen, Brady Zhou, Vladlen Koltun, and Philipp Krähenbühl. Learning by cheating. In Conference on Robot Learning, pages 66–75. PMLR, 2020. 3
- [12] Felipe Codevilla, Matthias Müller, Antonio López, Vladlen Koltun, and Alexey Dosovitskiy. End-toend driving via conditional imitation learning. In 2018 IEEE international conference on robotics and automation (ICRA), pages 4693–4700. IEEE, 2018. 3
- [13] Pim De Haan, Dinesh Jayaraman, and Sergey Levine. Causal confusion in imitation learning. Advances in Neural Information Processing Systems, 32, 2019. 3
- [14] Alexey Dosovitskiy, German Ros, Felipe Codevilla, Antonio Lopez, and Vladlen Koltun. Carla: An open urban driving simulator. In *Conference on Robot Learning*, pages 1–16. PMLR, 2017. 1, 2, 3, 4
- [15] Scott Ettinger, Shuyang Cheng, Benjamin Caine, Chenxi Liu, Hang Zhao, Sabeek Pradhan, Yuning Chai, Ben Sapp, Charles Qi, Yin Zhou, Zoey Yang, Aurelien Chouard, Pei Sun, Jiquan Ngiam, Vijay Vasudevan, Alexander McCauley, Jonathon Shlens, and Dragomir Anguelov. Large scale interactive motion forecasting for autonomous driving : The waymo open motion dataset. arXiv, 2021. 1, 2, 4
- [16] C. Daniel Freeman, Erik Frey, Anton Raichuk, Sertan Girgin, Igor Mordatch, and Olivier Bachem. Brax a differentiable physics engine for large scale rigid body simulation, 2021. 6
- [17] Junru Gu, Chen Sun, and Hang Zhao. Densetnt: End-to-end trajectory prediction from dense goal sets. In Proceedings of the IEEE/CVF International Conference on Computer Vision, pages 15303–15312, 2021. 3
- [18] Alexander Herzog, Kanishka Rao, Karol Hausman, Yao Lu, Paul Wohlhart, Mengyuan Yan, Jessica Lin, Montserrat Gonzalez Arenas, Ted Xiao, Daniel Kappler, et al. Deep rl at scale: Sorting waste in office buildings with a fleet of mobile manipulators. *arXiv preprint arXiv:2305.03270*, 2023. 10
- [19] Matthew W. Hoffman, Bobak Shahriari, John Aslanides, Gabriel Barth-Maron, Nikola Momchev, Danila Sinopalnikov, Piotr Stańczyk, Sabela Ramos, Anton Raichuk, Damien Vincent, Léonard Hussenot, Robert Dadashi, Gabriel Dulac-Arnold, Manu Orsini, Alexis Jacq, Johan Ferret, Nino Vieillard, Seyed Kamyar Seyed Ghasemipour, Sertan Girgin, Olivier Pietquin, Feryal Behbahani, Tamara Norman, Abbas Abdolmaleki, Albin Cassirer, Fan Yang, Kate Baumli, Sarah Henderson, Abe Friesen, Ruba Haroun, Alex Novikov, Sergio Gómez Colmenarejo, Serkan Cabi, Caglar Gulcehre, Tom Le Paine, Srivatsan Srinivasan, Andrew Cowie, Ziyu Wang, Bilal Piot, and Nando de Freitas. Acme: A research framework for distributed reinforcement learning. *arXiv preprint arXiv:2006.00979*, 2020. 8, 15
- [20] Maximilian Igl, Daewoo Kim, Alex Kuefler, Paul Mougin, Punit Shah, Kyriacos Shiarlis, Dragomir Anguelov, Mark Palatucci, Brandyn White, and Shimon Whiteson. Symphony: Learning realistic and diverse agents for autonomous driving simulation. arXiv preprint arXiv:2205.03195, 2022. 3, 10

- [21] David Isele, Reza Rahimi, Akansel Cosgun, Kaushik Subramanian, and Kikuo Fujimura. Navigating occluded intersections with autonomous vehicles using deep reinforcement learning. In 2018 IEEE International Conference on Robotics and Automation (ICRA), pages 2034–2039. IEEE, 2018. 3
- [22] Alex Kendall, Jeffrey Hawke, David Janz, Przemyslaw Mazur, Daniele Reda, John-Mark Allen, Vinh-Dieu Lam, Alex Bewley, and Amar Shah. Learning to drive in a day. In 2019 International Conference on Robotics and Automation (ICRA), pages 8248–8254. IEEE, 2019. 3
- [23] Parth Kothari, Christian Perone, Luca Bergamini, Alexandre Alahi, and Peter Ondruska. Drivergym: Democratising reinforcement learning for autonomous driving. arXiv preprint arXiv:2111.06889, 2021. 3
- [24] Edouard Leurent. An environment for autonomous driving decision-making. https://github.com/ eleurent/highway-env, 2018. 3
- [25] Quanyi Li, Zhenghao Peng, Lan Feng, Qihang Zhang, Zhenghai Xue, and Bolei Zhou. Metadrive: Composing diverse driving scenarios for generalizable reinforcement learning. *IEEE transactions on pattern analysis and machine intelligence*, 2022. 2, 3, 6
- [26] Ming Liang, Bin Yang, Rui Hu, Yun Chen, Renjie Liao, Song Feng, and Raquel Urtasun. Learning lane graph representations for motion forecasting. In *European Conference on Computer Vision*, pages 541–556. Springer, 2020. 3
- [27] Yiren Lu, Justin Fu, George Tucker, Xinlei Pan, Eli Bronstein, Becca Roelofs, et al. Imitation is not enough: Robustifying imitation with reinforcement learning for challenging driving scenarios. In *NeurIPS* 2022 Machine Learning for Autonomous Driving Workshop, 2022. 3
- [28] Sivabalan Manivasagam, Shenlong Wang, Wei-Chiu Ma, Kelvin Ka Wing Wong, Wenyuan Zeng, and Raquel Urtasun. Systems and methods for generating synthetic sensor data via machine learning, Sept. 24 2020. US Patent App. 16/826,990. 2
- [29] Mark Martinez, Chawin Sitawarin, Kevin Finch, Lennart Meincke, Alex Yablonski, and Alain Kornhauser. Beyond grand theft auto v for training, testing and enhancing deep learning in self driving cars. arXiv preprint arXiv:1712.01397, 2017. 3
- [30] Miguel Angel Zamora Mora, Momchil Peychev, Sehoon Ha, Martin Vechev, and Stelian Coros. Pods: Policy optimization via differentiable simulation. In *International Conference on Machine Learning*, pages 7805–7817. PMLR, 2021. 10
- [31] Khan Muhammad, Amin Ullah, Jaime Lloret, Javier Del Ser, and Victor Hugo C de Albuquerque. Deep learning for safe autonomous driving: Current challenges and future directions. *IEEE Transactions on Intelligent Transportation Systems*, 22(7):4316–4336, 2020. 2
- [32] Alistair Muldal, Yotam Doron, John Aslanides, Tim Harley, Tom Ward, and Siqi Liu. dm_env: A python interface for reinforcement learning environments, 2019. 6
- [33] Matthias Müller, Vincent Casser, Jean Lahoud, Neil Smith, and Bernard Ghanem. Sim4cv: A photo-realistic simulator for computer vision applications. *International Journal of Computer Vision*, 126(9):902–919, 2018. 1, 3
- [34] Nigamaa Nayakanti, Rami Al-Rfou, Aurick Zhou, Kratarth Goel, Khaled S Refaat, and Benjamin Sapp. Wayformer: Motion forecasting via simple & efficient attention networks. arXiv preprint arXiv:2207.05844, 2022. 3
- [35] Nigamaa Nayakanti, Rami Al-Rfou, Aurick Zhou, Kratarth Goel, Khaled S. Refaat, and Benjamin Sapp. Wayformer: Motion forecasting via simple and efficient attention networks, 2022. 8, 9, 15
- [36] Jiquan Ngiam, Benjamin Caine, Vijay Vasudevan, Zhengdong Zhang, Hao-Tien Lewis Chiang, Jeffrey Ling, Rebecca Roelofs, Alex Bewley, Chenxi Liu, Ashish Venugopal, et al. Scene transformer: A unified architecture for predicting multiple agent trajectories. arXiv preprint arXiv:2106.08417, 2021. 3
- [37] Błażej Osiński, Adam Jakubowski, Paweł Ziecina, Piotr Miłoś, Christopher Galias, Silviu Homoceanu, and Henryk Michalewski. Simulation-based reinforcement learning for real-world autonomous driving. In 2020 IEEE International Conference on Robotics and Automation (ICRA), pages 6411–6418. IEEE, 2020. 1, 10
- [38] Praveen Palanisamy. Multi-agent connected autonomous driving using deep reinforcement learning. In 2020 International Joint Conference on Neural Networks (IJCNN), pages 1–7. IEEE, 2020. 3
- [39] Dean A Pomerleau. Alvinn: An autonomous land vehicle in a neural network. Advances in neural information processing systems, 1, 1988. 3
- [40] Craig Quiter. Deepdrive zero, June 2020. 3
- [41] Nicholas Rhinehart, Rowan McAllister, Kris M. Kitani, and Sergey Levine. PRECOG: prediction conditioned on goals in visual multi-agent settings. *CoRR*, abs/1905.01296, 2019. 3
- [42] Stéphane Ross, Geoffrey Gordon, and Drew Bagnell. A reduction of imitation learning and structured prediction to no-regret online learning. In *Proceedings of the fourteenth international conference on artificial intelligence and statistics*, pages 627–635. JMLR Workshop and Conference Proceedings, 2011.
- [43] Amit Sabne. Xla : Compiling machine learning for peak performance, 2020. 6
- [44] Anirban Santara, Sohan Rudra, Sree Aditya Buridi, Meha Kaushik, Abhishek Naik, Bharat Kaul, and Balaraman Ravindran. Madras: Multi agent driving simulator. *Journal of Artificial Intelligence Research*, 70:1517–1555, 2021. 3

- [45] Tom Schaul, John Quan, Ioannis Antonoglou, and David Silver. Prioritized experience replay. arXiv preprint arXiv:1511.05952, 2015. 8, 15
- [46] Adam Ścibior, Vasileios Lioutas, Daniele Reda, Peyman Bateni, and Frank Wood. Imagining the road ahead: Multi-agent trajectory prediction via differentiable simulation. In 2021 IEEE International Intelligent Transportation Systems Conference (ITSC), pages 720–725, 2021. 2, 3
- [47] Qiao Sun, Xin Huang, Brian C Williams, and Hang Zhao. Intersim: Interactive traffic simulation via explicit relation modeling. arXiv preprint arXiv:2210.14413, 2022. 3
- [48] Matthew Tancik, Vincent Casser, Xinchen Yan, Sabeek Pradhan, Ben Mildenhall, Pratul P Srinivasan, Jonathan T Barron, and Henrik Kretzschmar. Block-nerf: Scalable large scene neural view synthesis. In Proceedings of the IEEE/CVF Conference on Computer Vision and Pattern Recognition, pages 8248–8258, 2022. 2
- [49] Charlie Tang and Russ R Salakhutdinov. Multiple futures prediction. Advances in Neural Information Processing Systems, 32, 2019. 3
- [50] Josh Tobin, Rachel Fong, Alex Ray, Jonas Schneider, Wojciech Zaremba, and Pieter Abbeel. Domain randomization for transferring deep neural networks from simulation to the real world. In 2017 IEEE/RSJ international conference on intelligent robots and systems (IROS), pages 23–30. IEEE, 2017. 1, 10
- [51] Martin Treiber, Ansgar Hennecke, and Dirk Helbing. Congested traffic states in empirical observations and microscopic simulations. *Physical review E*, 62(2):1805, 2000. 5
- [52] Eugene Vinitsky, Nathan Lichtlé, Xiaomeng Yang, Brandon Amos, and Jakob Foerster. Nocturne: a scalable driving benchmark for bringing multi-agent learning one step closer to the real world. arXiv preprint arXiv:2206.09889, 2022. 2, 3, 6
- [53] Matt Vitelli, Yan Chang, Yawei Ye, Ana Ferreira, Maciej Wołczyk, Błażej Osiński, Moritz Niendorf, Hugo Grimmett, Qiangui Huang, Ashesh Jain, et al. Safetynet: Safe planning for real-world self-driving vehicles using machine-learned policies. In 2022 International Conference on Robotics and Automation (ICRA), pages 897–904. IEEE, 2022. 3
- [54] Pin Wang, Ching-Yao Chan, and Arnaud de La Fortelle. A reinforcement learning based approach for automated lane change maneuvers. In 2018 IEEE Intelligent Vehicles Symposium (IV), pages 1379–1384. IEEE, 2018. 3
- [55] Bernhard Wymann, Eric Espié, Christophe Guionneau, Christos Dimitrakakis, Rémi Coulom, and Andrew Sumner. Torcs, the open racing car simulator. *Software available at http://torcs. sourceforge. net*, 4(6):2, 2000. 3
- [56] Danfei Xu, Yuxiao Chen, Boris Ivanovic, and Marco Pavone. Bits: Bi-level imitation for traffic simulation. arXiv preprint arXiv:2208.12403, 2022. 3
- [57] Ming Zhou, Jun Luo, Julian Villella, Yaodong Yang, David Rusu, Jiayu Miao, Weinan Zhang, Montgomery Alban, Iman Fadakar, Zheng Chen, et al. Smarts: Scalable multi-agent reinforcement learning training school for autonomous driving. arXiv preprint arXiv:2010.09776, 2020. 3

A Appendix

A.1 Dynamics Definitions

Delta Action Space. Define an agent's current state information as $s = (x, y, \theta, v_x, v_y)$, which includes the x, y positions in the coordinate space, and the yaw angle θ , and the velocities in the X and Y directions. Given the action $(\Delta x, \Delta y, \Delta \theta)$, which accounts for the change in the positions and yaw angle of the agent, and given the time step length for one step Δt , the next state $s' = (x', y', \theta', v'_x, v'_y)$ can be expressed as,

$$\begin{aligned} x' &= x + \Delta x \\ y' &= y + \Delta y \\ \theta' &= \theta + \Delta \theta \\ v'_x &= (x' - x) / \Delta t \\ v'_y &= (y' - y) / \Delta t. \end{aligned} \tag{1}$$

The inverse kinematics can be used to calculate the actions for behavior cloning purpose. It can be described as $\Delta x = x' - x$, $\Delta y = y' - y$, $\Delta \theta = \theta' - \theta$.

Bicycle Action Space. With the Bicycle action space, we propose a model to approximate the vehicle dynamics with the goal of minimizing the discrepancy between the predicted vehicle states and the recorded vehicle states. More specifically, define the vehicle's coordinates as x, y in the global coordinate system, and the predicted coordinates as \hat{x}, \hat{y} , the goal is to minimize $(x - \hat{x})^2 + (y - \hat{y})^2$. Define the current vehicle's state information as s, which includes the coordinates of the vehicle in the global coordinate system (x, y), the vehicle's yaw angle θ , the vehicle's speed in the x and y direction v_x, v_y . Given the acceleration a, and steering curvature κ , the time length for one step Δt , the vehicle's next state is calculated using the following *forward dynamics*.

$$\begin{aligned} x' &= x + v_x \Delta t + \frac{1}{2} a \cos(\theta) \Delta t^2 \\ y' &= y + v_y \Delta t + \frac{1}{2} a \sin(\theta) \Delta t^2 \\ \theta' &= \theta + \kappa * \left(\sqrt{v_x^2 + v_y^2} \Delta t + \frac{1}{2} a \Delta t^2 \right) \\ v' &= \sqrt{v_x^2 + v_y^2} + a \Delta t \\ v'_x &= v' \cos(\theta') \\ v'_y &= v' \sin(\theta'). \end{aligned}$$

$$(2)$$

For the inverse kinematics, given the state information of two consecutive states $s = (x, y, \theta, v_x, v_y)$ and $s' = (x', y', \theta', v'_x, v'_y)$, we estimate the acceleration a and steering curvature κ using the following equation.

$$a = (v' - v)/\Delta t$$

= $(\sqrt{v_x'^2 + v_y'^2} - \sqrt{v_x^2 + v_y^2})/\Delta t$
 $\kappa = (\arctan \frac{v_x'}{v_y'} - \theta)/(\sqrt{v_x^2 + v_y^2}\Delta t + \frac{1}{2}a\Delta t^2).$ (3)

Using $\arctan \frac{v'_x}{v'_y}$ instead of θ' empirically achieves smaller prediction error. Other previous environments use a variant of the bicycle model. The steering wheel angle θ_{wheel} is related with the steering curvature κ :

$$\kappa = \frac{\sin(\theta_{wheel}/STEER_RATIO)}{L},\tag{4}$$

where L is the axel length of the vehicle, and $STEER_RATIO$ is a constant depicting the connection between the front wheel steer angle θ_f and steering wheel angle θ_{wheel} : $\theta_f = \theta_{wheel}/STEER_RATIO$.

A.2 Training Details

Behavior Cloning Training Details We re-use the encoder portion of the Wayformer [35] architecture followed by a 4-layer residual MLP (with all hidden layer sizes set to 128) to maximize the log likelihood of the expert actions. For continuous actions, we used a 10-component Gaussian Mixture Model Tanh squashed distribution head. For discrete actions, we used a softmax layer to compute action probabilities. We used Adam with learning rate 1e - 4 and batch size 256.

DQN Training Details We used the Acme [19] implementation of prioritized replay double DQN [45]. We used the same architecture as in discrete BC for the Q-network, interpreting the logits of the model as Q-values for each possible action. We used a discount of $\gamma = 0.99$, learning rate $5 * 10^{-5}$, 1-step Q-learning, a samples-to-insertion ratio of 8, and batch size 64. We trained for 30 million actor steps.

Hyperparameter Selection We performed hyperparameter selection for all learned benchmark agents (BC, DQN) outlined in Table 3 via a grid search. For BC, we performed grid search over the learning rate on the values $(3 * 10^{-5}, 1 * 10^{-4}, 3 * 10^{-4})$ and on the action space (Bicycle, Delta, Bicycle-Discrete, Delta-Discrete). For DQN, we performed only grid search over the action space (Bicycle-Discrete, Delta-Discrete).

A.3 Ablation Study: Runtime and Memory with Number of Objects

We perform an ablation study analyzing the relationship between runtime, memory, and the number of objects simulated. For this ablation study, in the CPU configuration we used a machine with an AMD EPYC 7B12 processor and 64GB RAM. For the GPU configuration we used an Nvidia V100 GPU.

Device	BS-1	BS-16	Objects	Reset	Transition	Metrics	RolloutExpert	Peak Memory
CPU	1		8	0.194	0.191	0.773	121.492	5.409
CPU	\checkmark		16	0.184	0.176	1.431	190.357	5.590
CPU	\checkmark		32	0.197	0.223	2.428	378.926	5.956
CPU	1		64	0.225	0.221	4.468	637.125	6.652
CPU	\checkmark		128	0.286	0.274	9.831	1159.158	8.036
CPU		\checkmark	8	1.741	2.004	10.689	n/a	84.066
CPU		\checkmark	16	1.744	1.894	20.069	n/a	86.805
CPU		\checkmark	32	2.084	2.414	33.002	n/a	92.283
CPU		\checkmark	64	2.575	2.648	66.486	n/a	103.239
CPU		\checkmark	128	2.837	3.080	124.530	n/a	125.151
GPU	\checkmark		8	0.250	0.265	0.159	27.010	-
GPU	\checkmark		16	0.253	0.267	0.158	28.041	-
GPU	\checkmark		32	0.258	0.268	0.208	30.488	-
GPU	\checkmark		64	0.260	0.276	0.157	33.206	-
GPU	1		128	0.246	0.257	0.152	36.856	-
GPU		✓	8	0.264	0.266	0.154	n/a	-
GPU		\checkmark	16	0.258	0.264	0.175	n/a	-
GPU		1	32	0.251	0.268	0.221	n/a	-
GPU		1	64	0.280	0.289	0.301	n/a	-
GPU		\checkmark	128	0.262	0.272	0.469	n/a	-

Table 6: Runtime and memory ablation study over number of objects simulated. All runtimes are reported in milliseconds, and peak memory reported in MB. BS-1 refers to a batch size of 1, and BS-16 refers to a batch size of 16.

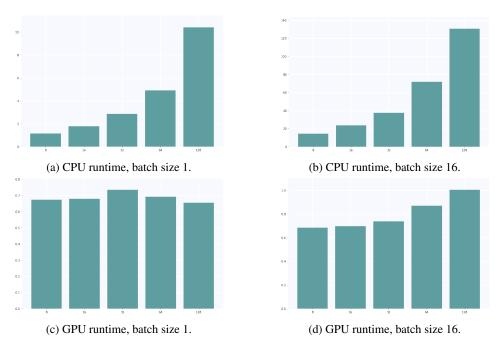


Figure 4: Runtime in milliseconds (y-axis) plotted against number of objects simulated (x-axis). The runtime reported is the sum of Reset + Transition + Metrics. Note that while CPU runtime scales linearly with the number of objects simulated, GPU performance is not saturated under the same experimental parameters.

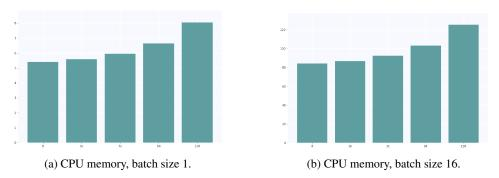


Figure 5: Memory usage in megabytes (y-axis) plotted against number of objects simulated (x-axis). The runtime reported is sampled during the execution of the rollout function. Memory usage has a fixed cost then scales roughly linearly with the number of objects