VeCLIP: Improving CLIP Training via Visual-enriched Captions

[•]Zhengfeng Lai^{1†}, Haotian Zhang^{2†}, Bowen Zhang², Wentao Wu², Haoping Bai², Aleksei Timofeev²,

Xianzhi Du², Zhe Gan², Jiulong Shan², Chen-Nee Chuah¹, Yinfei Yang²[‡], Meng Cao²

¹University of California, Davis ²Apple AI/ML

{lzhengfeng, chuah}@ucdavis.edu

{haotian_zhang2, yinfeiy, mengcao}@apple.com

Abstract

Large-scale web-crawled datasets are fundamental for the success of pre-training vision-language models, such as CLIP. However, the inherent noise and potential irrelevance of web-crawled AltTexts pose challenges in achieving precise image-text alignment. Existing methods utilizing large language models (LLMs) for caption rewriting have shown promise on small, curated datasets like CC3M and CC12M. This study introduces a scalable pipeline for noisy caption rewriting. Unlike recent LLM rewriting techniques, we emphasize the incorporation of visual concepts into captions, termed as Visual-enriched Captions (VeCap). To ensure data diversity, we propose a novel mixed training scheme that optimizes the utilization of AltTexts alongside newly generated VeCap. We showcase the adaptation of this method for training CLIP on large-scale web-crawled datasets, termed Ve-CLIP. Employing this cost-effective pipeline, we effortlessly scale our dataset up to 300 million samples named VeCap dataset. Our results show significant advantages in imagetext alignment and overall model performance. For example, VeCLIP achieves up to +25.2% gain in COCO and Flickr30k retrieval tasks under the 12M setting. For data efficiency, VeCLIP achieves +3% gain while only using 14% of the data employed in the vanilla CLIP and 11% in ALIGN. We also note the VeCap data is complementary with other well curated datasets good for zero-shot classification tasks. When combining VeCap and DFN, our model can achieve strong performance on both of image-text retrieval and zero-shot classification tasks, e.g. 83.1% accuracy@1 on ImageNet zero-shot for a H/14 model. We release the pre-trained models at https://github.com/apple/ml-veclip.

1. Introduction

Large-scale vision-language representation learning, exemplified by CLIP [32], has gained wide attention due to the transferability of knowledge learned from image-text pairs to diverse downstream tasks such as zero-shot image classification and image-text retrieval [17, 19, 20]. CLIP training is straightforward via the image-text contrastive loss, but involves a large-scale dataset of 400 million image-text pairs crawled from the Web. Consequently, CLIP embeddings lead to consistent improvement across various downstream tasks compared to other vision pre-training methods such as SimCLR [6] and MAE [15]. CLIP achieves success via two scalable paradigms: data and computational resources. First, the massive web-crawled data [35, 36] enable the training to be scalable and meet the requirements of data-hungry backbones (e.g., ViT [11]). Second, the simple image-text contrastive loss grants favorable scaling properties to the computational resources.

Despite the availability of large-scale web-crawled data, their quality can be low or noisy. For example, AltTexts suffer from two major issues: 1) they can be noisy, uninformative, or irrelevant to the images; 2) they may not describe all visual contents in the image. For example, as shown in Figure 1, in the first image, we observe a house with a white roof and a porch. However, the corresponding caption only describes the address, which proves overly abstract for effective vision-language alignment in training. Our observations demonstrate that caption quality plays a pivotal role in CLIP's performance, as detailed in Table 6b and the Appendix (e.g., CC3M vs. our web-crawled 3M). It is worth noting that the captions in CC3M are derived from human annotations, which may require heavy resources when further scaling up. This motivates the main open research question addressed in this work: Can we devise a scalable and costeffective pipeline to improve captions within these noisy datasets at scale (e.g., up to million or billion level)?

One natural direction is to deploy Large Language Models (LLMs) to rephrase captions [12]. However, the major

thWork done during an internship at Apple. [†]Equal contribution. [‡]Corresponding author.



Figure 1. Noisy web-crawled data and the limitation of LLM rewrite. AltTexts can be noisy and uninformative; it may not describe all visual objects present in the image. Simple LLM rewrite [12] on such raw and noisy captions cannot introduce new image-relevant information. After applying our proposed VeCap, new captions are enriched with more image-specific concepts. We keep all image-text pairs for pre-training rather than filtering out those with noisy AltTexts, as images of rich visual objects still contribute effectively to the training process.

limitation of such methods lies in the inability of LLMs to generate and introduce new image-specific details. LLMs can only modify sentence syntax in this scenario. For example, we follow a recent work [12] and use LLM to rewrite the raw captions from the Web: as shown in Fig. 1, LLM rewrite cannot introduce any new information and thus the new caption remains similar to AltText. In other words, if the original AltTexts are noisy, the benefits brought by LLM rewrite might yield only trivial improvements. In essence, the reliance on high-quality captions within pre-training datasets limits the effectiveness of simple LLM rewrite. However, sourcing such high-quality datasets like manually curated CC3M and CC12M [5] remains challenging, and further scaling up to larger datasets becomes both time-consuming and labor-intensive to meet the prerequisites for CLIP pretraining. Therefore, in this work, we focus on building a scalable and cost-effective pipeline tailored to raw and noisy web-crawled data to improve CLIP.

In addition to data quality, the diversity of data significantly impacts VLM pre-training [2, 27]. Methods relying on LLM-based rewriting may diminish data variety, given that LLMs tend to apply a uniform style in their sentence rephrasing. Moreover, existing works mainly focus on image augmentations, while texts are disregarded and unaltered during training without augmentation [12]. This may also incur overfitting issues as the text encoders repeatedly encounter the same texts in each epoch. Since these techniques have exclusively undergone assessment on meticulously curated datasets like CC3M and CC12M [5], their suitability for extensive, uncensored web-crawled data remains uncertain. Consequently, there is a pressing need to build a scalable approach to enhance data quality, diversity, and training methodologies to improve pre-training for VLMs on both model performance and data efficiency.

Concurrently, alongside the evolution of CLIP, there has been substantial progress in the development of instruction fine-tuned LLMs. These models and their multimodal extensions have demonstrated outstanding performance, surpassing human capabilities in various natural language and vision tasks. Inspired by these models, we investigate the potential of utilizing them to improve the noisy captions gathered from the Internet. Specifically, we initially employ LLaVA [24], a Language-Vision Assistant, to leverage visual concepts extracted from the images. Given that AltTexts may lack informativeness, our objective is to integrate the newly derived visual concepts into the caption. However, it is worth noting that LLaVA [24] fine-tuned its language decoder on its own generated dataset, potentially losing its ability to accommodate comprehensive instructions. Consequently, we further propose to utilize an LLM to refine the sentence by fusing the generated caption from LLaVA and the original AltText. This process aims to maximize image-specific information for optimal vision-language alignment. We denote the caption generated from LLM as LLM Visual-enriched Captions (VeCapap), or VeCap for short. For data variety, we propose VeCLIP and introduce a mixed training scheme, alternating between VeCap and the original AltText. This strategy ensures that the model captures all pertinent information without oversight. We generalize this scalable pipeline to curate five pre-training datasets ranging from small-scale to large-scale up to 300M. Overall, our contributions are summarized below:

- We present a visual-enriched re-captioning technique for CLIP training. This marks the initial endeavor to leverage visual concepts extracted from images and inject them into the captioning process.
- Our pipeline is cost-effective and capable of processing data at a scale exceeding 300M, named VeCap. Then, we propose VeCLIP with a mixed training scheme that uses VeCap to improve CLIP training on model performance.
- VeCLIP can achieve up to 25.2% improvement over CLIP in retrival tasks. For training data efficiency, *e.g.*, we use only 5% data in training but achieve competitive results in image-text retrieval tasks.
- VeCap data is also complementary with other well curated datasets. A CLIP-H/14 model trained on the combination of VeCap and DFN achieves strong performance on both of image-text retrieval and zero-shot classification tasks, with an impressive 83.1% zero-shot accuracy@1 on ImageNet.

2. Related Work

Contrastive language-image pre-training. CLIP [32] has shown its effectiveness in acquiring transferable image representations via text supervision after large-scale pre-training. Similar models such as ALIGN [17], Florence [44], BA-SIC [30] and OpenCLIP [8] have shown impressive zeroshot image classification and image-text retrieval capabilities. SLIP [26] and DeCLIP [21] incorporate self-supervised training techniques to improve performance. CoCa [43] introduces an additional decoder alongside the contrastive loss. LiT [47] proposes to keep a pre-trained image encoder frozen and fine-tune text encoders to improve the zero-shot transferability. Nevertheless, the majority of these subsequent studies incorporate supplementary training inputs and losses, potentially exerting adverse effects on both training efficiency and memory usage.

Improving image-text datasets. Given the importance of the pre-training data, many works focus on improving the datasets, such as filtering less informative image-text pairs [1, 4, 12, 25]. However, these methods may disregard a large amount of data even though some images have rich visual concepts. An alternative approach is to rewrite the caption to enhance the alignment between texts and images. For example, LaCLIP [12] employs LLMs to perform rewriting. Nevertheless, their evaluation was conducted on small-scale and meticulously curated datasets like CC3M and CC12M [5], where the initial captions were already of high quality. As shown in Fig. 1, the advantage of employing LLM rewrite on noisy web-crawled data is marginal if the AltText is noisy.

3. Methodology

3.1. Preliminary

CLIP. The Contrastive Language-Image Pre-training (CLIP) method has shown its effectiveness in training vision models via language supervision. Specifically, a batch of N image-text pairs $\{x_I, x_T\}$ is sampled from the massive training data during each training iteration. We apply data augmentations to the images before inputting them into the vision encoder. We denote f_I and f_T as the normalized features extracted by the vision and text encoders, respectively. We use the contrastive loss to train the model, where the paired images and texts are treated as positive pairs and the remaining as negative samples. The training loss iterating over images can be formulated as follows:

$$L_{I} = -\sum_{i=1}^{N} \log \frac{\exp\left(\sin(f_{I}(\operatorname{aug}(x_{I}^{i})), f_{T}(x_{T}^{i}))/\tau\right)}{\sum_{k=1}^{N} \exp\left(\sin(f_{I}(\operatorname{aug}(x_{I}^{i})), f_{T}(x_{T}^{k}))/\tau\right)}$$
(1)

where (x_I^i, x_T^i) is the i^{th} image-text pair in the batch, and aug (\cdot) refers to image augmentations. $sim(\cdot, \cdot)$ is the similarity measurement function. We set τ as a learnable temperature parameter that scales the logits in experiments. The loss iterating over texts is symmetrical and denoted as L_T . Finally, the training loss is $L = (L_I + L_T)/2$.

3.2. Recaptioning with Visual Concept Exploitation

Web-crawled captions (AltTexts) can be noisy and uninformative to the images. LaCLIP [12] used LLM to rewrite the caption. As shown in Fig. 1, this may not be applicable if the captions are noisy as LLM can only reconstruct the sentence but cannot introduce new information without any information provided by the image. Given the inherent noise in AltTexts, we advocate for the utilization of pre-trained multimodal models to generate augmented captions with richer visual concepts derived from the images. In this subsection, we use LLaVA [24] as one example and present a scalable and cost-effective pipeline for scaling up.

LLaVA and image captioning for Visual-enriched Captions (VeCap). As a multimodal model, LLaVA connects the open-set visual encoder of CLIP [32] with an LLM, such as LLaMA [38], then fine-tune them on a visual instructiontuning dataset. LLaVA shows its effectiveness in leveraging the capabilities of pre-trained LLM and vision foundation models. Given an input image x_I , we get f_I from CLIP's vision encoder. Then, LLaVA applies a trainable projection matrix W to convert f_I into language embedding tokens to achieve the image-language alignment. To mitigate the influence of AltText, we have devised AltText-independent prompts tailored for LLaVA, ensuring the full exploitation of visual concepts. We refrain from incorporating AltText information into LLaVA, while acknowledging the potential loss of pre-trained knowledge during fine-tuning of the LLM

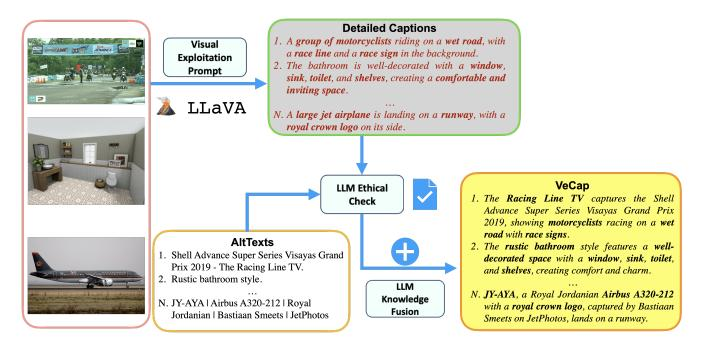


Figure 2. An overview of the scalable VeCap recaptioning piepline. First, we focus on exploiting visual concepts in images via leveraging a multimodal LLM (LLaVA) to describe the image with a designed prompt independent of AltText to generate Visual-enriched Captions (VeC). Second, we leverage an LLM to do ethical check and fuse the concepts from both AltText and VeC to generate the final caption, denoted as VeCap.

component on the generated dataset. This trade-off, however, may limit its capacity to comprehend more intricate instructions. Thus, we adopt a straightforward yet potent prompt, "Describe the image concisely, less than 20 words", allowing LLaVA to generate visual concepts directly from the image autonomously. We denote this captions generated by LLaVA as x_{Tv} . Subsequently, the image-text pair is converted as (x_I, x_{Tv}) .

3.3. Scalable LLM Rewrite for Concept Fusion

Given the limited language capacity of LLaVA, we only use LLaVA to extract all possible visual clues. Then, we employ LLMs to refine the caption by fusing both the knowledge from AltText x_T and the novel visual concepts from x_{Tv} . This step has three main advantages: 1) It ensures the retention of information delineated in AltText, thereby amplifying the informativeness of the caption; 2) It can serve as a form of "strong augmentation" in textual data, characterized by a profound restructuring of sentence syntax instead of focusing on word-level modifications used in existing language augmentation techniques [37, 40]; 3) It can mitigate the "hallucination" issue arising from large vision-language models (e.g., LLaVA) to ensure that the entity described in the ultimate caption is present in the image.

Generating rewrites for a vast corpus of texts using closedsource models like ChatGPT or Bard is impractical, considering the substantial financial costs and time incurred through API utilization. Therefore, to facilitate the rewriting tasks on a large-scale dataset, we turn to open-source state-of-the-art LLMs. Due to the license issue, we select Vicuna-1.1 [48], renowned for its robust performance in text completion tasks, as one example of LLM rewriting in this study. We formulate a context input as the following three components. First, we include a sentence designed to apprise the LLM of the task, specifically, rewriting and fusing two attached sentences. This serves as an initial contextual cue to orient the LLM towards comprehending the overarching objective. Second, we impose several constraints on the ultimate output. For instance, our goal is to position attributes prior to noun entities, all while refraining from introducing any novel semantic interpretations. Furthermore, it is essential that the sentence refrains from commencing with the phrase "The image" and instead directly expounds upon all-encompassed concepts. Finally, the last part of the context includes two sentences (x_v) and x_{Tv}) that require fusing and rewriting, followed by the separation symbol. This ensures that the LLM is furnished with the specific texts to be fused and rewritten as part of its context input. By integrating these three components, we establish an all-encompassing context that steers the LLM towards proficiently crafting diverse and knowledge-fused text rewrites.

Scalable batch-inference process. Employing the crafted context input as a prompt, Vicuna showcases its proficiency in executing text completion and producing rephrased renditions of the associated text samples. However, single-item inference may be time-consuming and not scalable for

massive data. Therefore, we conduct this process in a batchinference process instead of a single-item inference as shown in Fig 2: we group our data into batches and implement a batch-inference process to achieve up to 64 times faster on Nvidia A100. Specifically, we use Vicuna-1.1-13B model to generate the final output as x_{Tl} . The final prompt is as follows: [Rephrase the following two sentences into one short sentence while adhering to the provided instructions: Place attributes before noun entities without introducing new meaning. Do not start with "The image". + 1. AltText; 2. model generated caption.] We denote the caption from LLM as LLM-VeCap, or VeCap for short.

Potential ethics of LLM and failure cases processing. While upscaling the LLM rewriting process, we identify two scenarios in which LLM encounters difficulties in executing the designated task: 1) Ethical Concerns. If the AltText contains content either illegal or violent, LLM may reply, "I am sorry that I cannot ..."; 2) Length Constraint. In cases where the AltText exceeds an optimal length, the processing time of the LLM may be significantly prolonged, thus impeding large-scale rewriting. To address the first scenario, we use the model generation captions as the only input to be rewritten via LLM to form VeCap, thereby preemptively excluding potentially unlawful or aggressive content. In the second scenario, we mitigate this issue by preserving the generated catpion but truncating the AltText to conform to the maximum allowable length, thus we have more visual concepts aligned with the image.

3.4. VeCLIP: Mixed Training Scheme with Visualenriched Captions for CLIP

As LLM rewriting may introduce a consistent style, there could be a decline in data diversity for large-scale pretraining, even if data quality is enhanced. To enhance data diversity, we propose a mixed training scheme to serve as additional text augmentations applied in pre-training:

$$mix(x_t) \sim Uniform([x_T, x_{Tl}]).$$
(2)

Then, the training loss iterating over the images becomes:

 $L_{I} = -\sum_{i=1}^{N} \log \frac{\exp\left(\sin(f_{I}(\operatorname{aug}(x_{I}^{i})), f_{T}(\operatorname{mix}(x_{t}^{i})))/\tau\right)}{\sum_{k=1}^{N} \exp\left(\sin(f_{I}(\operatorname{aug}(x_{I}^{i})), f_{T}(\operatorname{mix}(x_{t}^{k})))/\tau\right)}.$ The only difference with the original CLIP training is that we alternate the AltTexts with our rephrased sentences, with all other components remaining unaltered. This modification does not incur additional computational complexity or parameter overheads compared to the standard CLIP training process. Through the strategic alternation of AltTexts and our captions, we improve both the quality and diversity of the pre-training dataset without filtering any data points. This approach empowers the model to glean insights from both AltText and VeCap. This simple yet effective strategy elevates the training regimen for CLIP, offering a scalable framework for optimizing other vision-language pre-training efforts utilizing extensive web-crawled data.

4. Experiments

4.1. Pre-training Datasets and Downstream Tasks

Pre-training datasets and training setup. We conduct pretraining experiments on four scales of our datasets (named VeCap) to show the efficiency and scalability of our method. Specifically, we set 3M as small scale, 12M as medium scale, and 100M+ as large scale. We use ViT-B/16 [11] as the vision encoder of CLIP training. Our batch size is 8,192 for small/medium scales (3M/12M), and 32,768 for large scales (100M+). For efficiency purposes, we employ JAX [3] and train models on 64 TPUs for the 3M/12M settings, whereas we utilize 512 TPUs for the 100M/200M pre-training configurations. All models are trained with the AXLearn framework.¹ More details can be found in the Appendix A. To show its generalizability and effectiveness, we also evaluate it on well-curated CC3M/CC12M besides our crawled noisy WIT data, as shown in our ablation studies and Appendix C.2. We evaluate all pre-trained models on the following three tasks.

Zero-shot image classification. We evaluate all the models on ImageNet [10], ImageNetV2 [33], and VTAB [46]. We select 9 tasks (6 from natural sets and 3 from specialized sets) that are suitable for zero-shot classification tasks such as Flowers102 [28] and Caltech-101 [14] as zero-shot classification tasks. We list the details in the Appendix.

Zero-shot image-text retrieval. We evaluate the pretrained models on COCO [23] and Flickr30k [31] crossmodal retrieval tasks: Image-to-Text (denoted as I2T) and Text-to-Image (T2I) retrieval. For Flickr30k, we evaluate them on the standard 1K test set. We report the results in terms of Recall@k as R@1, R@5, and R@10.

Zero-shot image-to-image retrieval. We select GPR1200 [34] for image-to-image retrieval. GPR1200 [34] serves as a general-purpose benchmark for content-based image retrieval, encompassing subsets drawn from six different domains. It includes 1200 categories (10 images per category). Following [34], we do not split images as query and index sets for evaluation. Instead, we perform retrieval of the nearest neighbor for each image and utilize the remaining images as the index set. We report the mean Average Precision (mAP).

4.2. Results on Retrieval Tasks

I2T and T2I retrieval. We summarize the main results in Table 1. We show consistent improvements across Recall@k metrics in both COCO and Flickr30k datasets for both I2T and T2I retrieval tasks. Specifically, for small and medium scales (3M/12M), we attain an improvement

¹https://github.com/apple/axlearn

Table 1. Results (Recall@k) on zero-shot image-to-text and text-to-image retrieval tasks on COCO and Flickr30k. 1.4B-CLIP denotes the in-house CLIP pre-trained on 1.4B web-crawled image-text pairs. We use ViT-B/16 as the vision encoder of CLIP. (*) Denote FLIP uses ViT-L/14.

				CO	СО					Flick	kr30k		
Data	Model	In	nage-to-Te	ext	Те	ext-to-Ima	ge	In	nage-to-Te	ext	Те	ext-to-Ima	ge
		R@1	R@5	R@10									
1.8B	ALIGN [17]	58.60	83.00	89.70	45.60	69.80	78.60	88.60	98.70	99.70	75.70	93.80	96.80
400M	FLIP* [22]	60.20	82.60	89.90	44.20	69.20	78.40	89.10	98.50	99.60	75.40	92.50	95.90
400M	OpenAI CLIP	53.76	77.92	85.53	33.09	58.42	68.90	88.00	98.70	99.40	68.70	90.60	95.20
1.4B	In-house CLIP	61.38	82.80	89.78	44.48	69.19	78.28	87.60	97.90	98.80	71.70	91.30	95.24
3M	CLIP	5.46	15.34	22.42	3.28	10.44	15.96	12.20	27.80	37.50	6.36	19.16	27.58
	VeCLIP	22.30	45.00	56.16	13.01	31.61	42.42	40.60	67.30	76.70	27.58	52.44	63.20
Perfo	ormance Gain	+16.84	+29.66	+33.74	+9.73	+21.17	+26.46	+28.40	+39.50	+39.20	+21.22	+33.28	+35.62
12M	CLIP	24.52	48.28	59.82	14.28	34.52	46.29	44.70	71.80	80.40	29.06	58.62	70.00
	VeCLIP	47.78	72.54	81.56	31.62	57.19	68.47	73.90	92.30	95.90	55.68	80.78	87.64
Perfo	ormance Gain	+23.26	+24.26	+21.74	+17.34	+22.67	+22.18	+29.20	+20.50	+15.50	+26.62	+22.16	+17.64
100M	CLIP	47.24	72.34	81.56	30.61	56.49	67.91	74.40	93.20	96.70	57.16	88.12	88.98
	VeCLIP	64.82	85.56	91.98	46.12	71.19	80.23	89.30	97.70	99.20	73.10	89.12	93.14
Perfo	ormance Gain	+17.58	+13.22	+10.42	+15.51	+14.70	+12.32	+14.90	+4.50	+2.50	+15.94	+1.00	+4.16
200M	CLIP	52.20	76.22	85.04	34.97	60.42	71.08	80.90	94.90	97.60	63.26	86.58	92.26
	VeCLIP	67.20	87.28	92.70	48.40	73.26	81.79	91.10	98.50	99.70	76.32	93.50	96.40
Perfo	ormance Gain	+15.00	+11.06	+7.66	+13.43	+12.84	+10.71	+10.20	+3.60	+2.10	+13.06	+6.92	+4.14
300M	CLIP	54.24	78.14	86.48	36.98	62.32	72.70	81.30	95.80	97.80	65.80	88.28	93.16
	VeCLIP	67.80	87.94	92.84	48.91	73.54	82.11	91.20	99.10	99.80	76.30	93.00	96.44
Perfo	ormance Gain	+13.56	+9.80	+6.36	+11.93	+11.22	+9.41	+9.90	+3.30	+2.00	+10.50	+4.72	+3.28

of +16.84%/+23.26% in Recall@1 for COCO image-totext retrieval, respectively. Notably, the strides made in Flickr30k are particularly noteworthy, with a remarkable +28.40%/+29.20% improvement in Recall@1. Subsequently, we scale our approach to 100M and 200M, where we observe sustained and substantial improvements. Notably, we achieve a noteworthy +17.58%/+15.00% enhancement in COCO image-to-text retrieval performance using 100M and 200M, respectively. Furthermore, we observe a diminishing improvement margin as we scale up the dataset. Initially, we achieve a substantial 28.40% improvement in image-to-text retrieval for Flickr30k with the 3M dataset, which subsequently decreases to 10.20% when employing the 200M dataset. These findings show the advantages of our proposed pipeline for enhancing CLIP pre-training. By demonstrating its scalability from 3M to 300M, we provide compelling evidence of its applicability in real-world scenarios, particularly for training CLIP from scratch using WIT datasets.

Image-to-image retrieval. We use GPR1200 [34] with 6 domains for this setting: Google Landmarks V2 (natural and architectural landmarks) denoted as Land, IMDB Faces denoted as Faces, iNat (plants, animals, insects and fungi), INSTRE (planar images and photographs of logos/toys) denoted as INST, ImageNet Sketch denoted as Sketch, and SOP (products and objects, partly isolated). The results (mAP) are summarized in Table 2. We attain a performance gain of 5.22%/3.92% under small/medium scales (3M/12M). Even

upon upscaling the dataset to 200M, we observe a notable 1.84% increase in average score across six domains. Notably, our primary performance boost is derived from the Sketch domain, underlining the crucial role of visual concepts in zero-shot transferability. Consequently, our visually-enriched captions play a pivotal role in learning such transferability towards downstream tasks.

Data efficiency for pre-training. To show the data efficiency of VeCLIP, we include ALIGN [17], pre-trained on 1.8B data (denoted as 1.8B-ALIGN), and our in-house CLIP [32] model trained on 1.4B data (denoted as 1.4B-CLIP) as baselines trained at a significantly larger scale. We use these models utilizing over tenfold more data compared to our setting to show the data efficiency of VeCLIP training. VeCLIP can outperform 1.4B-CLIP model when scaling up to 100M, representing approximately 7% of its size, across nearly all downstream tasks. Specifically, in COCO, we achieve +3.44%/+1.64% gain in Recall@1 for both retrieval tasks. Upon further scaling to 200M, the improvement becomes even more pronounced, reaching +5.82%/+3.92%. Furthermore, we achieve a notable +8.60%/+2.80% gain in COCO retrieval, as well as a +2.50%/+0.62% improvement in Flickr30k, when compared to the 1.8B-ALIGN model. Remarkably, these improvements are achieved with only 11.1% of the data utilized in the pre-training process. These results show the data efficacy of VeCLIP. When we scale it to 300M, the results are similar to 200M. The results on

 Data
 Model
 Land
 Faces
 Domain Name iNat
 Name INST
 Sketch
 SOP
 All

 3M
 CLIP
 57.98
 20.76
 17.61
 31.14
 18.23
 74.29
 36.67

Table 2. Image-to-image retrieval results (mAP) on 6-domain GPR1200 [34].

3M	CLIP	57.98	20.76	17.61	31.14	18.23	74.29	36.67
	VeCLIP	66.55	23.51	20.43	38.63	24.59	77.65	41.89
12M	CLIP	74.47	30.65	23.60	52.15	30.68	84.25	49.30
	VeCLIP	79.30	31.72	25.53	56.65	41.42	84.69	53.22
100M	CLIP	85.64	51.68	29.66	68.19	42.45	90.38	61.33
	VeCLIP	85.59	42.83	30.72	71.96	52.59	90.54	62.37
200M	CLIP	86.96	56.54	30.95	71.51	46.03	90.95	63.83
	VeCLIP	86.40	48.48	31.72	73.74	56.52	91.16	65.67

Table 3. Zero-shot classification results (Top-*k* Accuracy) on ImageNet and ImageNetV2 [33].

Data	Model		ImageNo	et	l I	mageNet	V2
Data	Wiodei	Top-1	Top-5	Top-10	Top-1	Top-5	Top-10
3M	CLIP	5.46	21.05	28.70	7.09	18.52	25.83
	VeCLIP	15.98	34.11	43.23	13.51	30.03	38.93
12M	CLIP	31.60	58.80	69.49	27.03	52.68	63.37
	VeCLIP	38.11	66.74	76.36	32.53	60.16	70.50
100M	CLIP	58.64	85.82	91.79	50.96	79.77	86.91
	VeCLIP	60.77	87.77	93.16	54.17	82.51	89.24
200M	CLIP	63.72	89.26	94.11	56.84	83.50	89.79
	VeCLIP	64.62	90.27	94.90	57.67	85.24	91.62

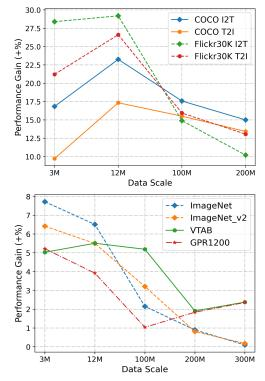


Figure 3. Performance gain on downstream tasks across different data scales.

Table 4. Zero-shot classification accuracy. Top-1 accuracies (%) of VTAB [46] across 9 tasks (6 from natural and 3 from specialized sets) are reported. Full table can be found in Appendix Table A7.

Data	Model			Natural	Sets			5	Specialized Se	ets	A
Data	Model	Caltech101	CIFAR100	SVHN	DTD	OxPet	Flowers102	EuroSAT	RESISC45	Camelyon	Average
3M	CLIP	39.50	9.83	20.89	7.42	7.44	10.40	11.94	7.93	50.65	18.45
	VeCLIP	54.30	17.74	18.74	11.23	10.09	22.75	7.35	16.54	52.52	23.48
12M	CLIP VeCLIP	70.43 70.58	30.06 45.10	30.11 23.61	30.69 30.90	34.51 36.22	33.67 43.94	8.87 27.46	30.05 38.09	53.46 55.54	35.76 41.27
100M	CLIP	81.44	54.75	38.70	57.28	70.51	51.71	34.45	48.56	53.87	54.59
	VeCLIP	81.64	64.62	46.49	57.51	64.81	66.41	46.23	51.75	58.51	59.78
200M	CLIP	82.30	61.87	42.83	64.29	75.60	58.67	46.73	55.59	59.30	60.79
	VeCLIP	83.14	68.14	44.93	61.95	72.61	68.51	47.36	55.10	62.59	62.70

300M can be found in Appendix. Therefore, we stop further scaling up the dataset.

4.3. Results on Image Classification

ImageNet. We use the same prompt as CLIP ("A photo of a [classname].") for zero-shot evaluation on both ImageNet [10] and ImageNetV2 [33]. The main results are summarized in Table 3. We report Top-1, Top-5, and Top-10 accuracies. In small and medium-scale settings, we observe a substantial improvement: +10.52%/+6.42% gains in Top-1 accuracy on ImageNet/ImageNetV2 under the 3M setting, and +6.51%/5.50% gains under the 12M setting. While the improvement becomes marginal upon scaling to

and +0.90%/+0.83% gains on 100M and 200M across ImageNet and ImageNetV2, respectively. This shows the data efficiency of our pre-training approach. **Visual Task Adaptation Benchmark (VTAB).** Besides

100M/200M, we still achieve noteworthy +2.07%/+3.21%

ImageNet/ImageNetV2, we also select VTAB [46] for evaluation. Table 4 summarizes zero-shot image classification results for both the original CLIP models and our models, utilizing the identical prompt set from CLIP. Our approach consistently achieves comparable or superior performance to CLIP across the majority of datasets. For instance, we observe an average accuracy gain of over 5% under settings of 3M, 12M, and 100M. Even upon scaling up to 200M, we maintain a notable gain of +1.91%. These results show great robustness on zero-shot classification tasks across different data distributions. We show the overall trend of the performance gain over the data scale in Figure 3.

4.4. Performance trend across scales

Besides the performance gain, we also visualize the performance trend across data scales in pre-training. As shown in Figure 4, the performance of CLIP utilizing original Alt-Texts exhibits a marked surge with the increased data size: while its starting point is poor at 3M, it demonstrates swift progression up to 12M and 100M. However, once scaled beyond 100 million, the performance trend exhibits a gradual and eventually saturated growth. On the other hand, commencing with a higher baseline, VeCLIP employing Ve-Cap demonstrates substantial improvement in comparison to CLIP within small to medium scales (3M and 12M). As we progress beyond 300M, the performance gains of VeCLIP become relatively incremental but still noticeable in retrieval tasks. Both CLIP and VeCLIP reach a saturation point when scaled up to 100M: once over 100M, the performance gain becomes gradual and marginal.

4.5. Complementary to other datasets to achieve state-of-the-art performance

Our VeCap datasets with visual-enriched captions can also be complementary to other well-curated dataset. For example, DFN [13] has shown benefits on CLIP. To demonstrate that, we train CLIP models with VeCap and DFN separately and also a combination with them. All the models are trained under same configuration for learning rate, maximum steps, and so on.

We summarize the results in Table 5. The high-quality descriptive captions from VeCap can achieve superior results compared to DFN in retrieval tasks. However, the performance on classification tasks are inferior. After we combine DFN and VeCap for training, CLIP can achieve the most improvements for all model sizes.

We also train a H/14 model with resolution 336x336, and compare it with the state-of-the-art models like Meta-CLIP [42] and DFN [13]. The results are summarized in row 6 to 8 of table 5. Albeit trained on different resolutions and recipes, the CLIP model with VeCap+DFN is compatible with other models and provide yet another option for downstream tasks².

Our VeCLIP with DFN [13] can outperform FLIP [22] and OpenAI CLIP with different backbones (as shown in Table A10 in Appendix). Specifically, our ViT-H/14 model achieves impressive 83.1% of accuracy on ImageNet. We leave the further study of combing the synthetic data (VeCap) with other data curation approaches as a future work.

4.6. Ablation Study

Importance of visual-enriched concepts. Different from previous rewriting methods, our primary emphasis lies in fusing visual-enriched concepts extracted from images. The ablation findings are summarized in Table 6a. We use 3M/12M as examples to show the performance gain in small/medium scales. Original AltTexts shows its limitation in retrieval tasks due to its noise and limited image-specific information. VeC generated from LLaVA can boost the performance on retrieval tasks but may hurt the performance on ImageNet zero-shot task. Introducing VeCap can further improve Ve-Cap in all settings. Intriguingly, the zero-shot ImageNet results still lag behind the original AltText. In essence, our VeCap exerts a profound influence on retrieval prowess yet exerts a negative effect on classification tasks. We posit that this phenomenon arises from the following two reasons: 1) there can be a distributional shift in prompts from pre-training to zero-shot inference in ImageNet, particularly noteworthy given the extended length and augmented visual content of VeCap; 2) the data diversity is hurt by LLM rewriting as LLM uses the same writing/paraphrasing style to fuse VeCap and AltText.

Importance of mixed training strategies. To mitigate the aforementioned issues, we propose a mixed training scheme to alternate between AltTexts and VeCap to provide more data variety during pre-training. We summarize the ablation results of VeCLIP in Table 6b. First, we observe a slight performance improvement by randomly selecting one AltText in cases where multiple AltTexts are associated with an image. This practice augments data diversity during pretraining. Second, interchanging between AltText and VeCap proves to be advantageous, not only in retaining substantial performance gains in retrieval tasks but also in markedly elevating zero-shot results on ImageNet. Lastly, leveraging all AltTexts and VeCap within the mixed training approach in VeCLIP achieves superior results across nearly all settings.

Larger backbone architecture. We also investigate a larger backbone architecture, e.g., ViT-L/14 and ViT-H/14. The detailed results can be found in both Table 5 and Appendix C.1. VeCLIP scaled up in backbone size can consistently outperform the original CLIP in all downstream tasks. Besides, a larger backbone (ViT-L/14) can also achieve up to 5.87% improvement compared to ViT-B/16. These findings support the effectiveness of VeCLIP in improving CLIP pre-training, regardless of the specific underlying backbone architecture.

Generalizability of VeCap on well-curated datasets. Besides our WIT datasets, we evaluate VeCap on wellcurated CC3M/CC12M. Table 6b shows CLIP achieves better performance when pre-trained on CC3M compared to pre-trained on WIT-3M, indicating the importance of highquality captions for pre-training. With VeCap to further improve the quality of CC3M's captions, CLIP can achieve

 $^{^{2}}$ Note we took the DFN-H/14 model from its original paper, which is trained 7 epochs, our model is only trained roughly around 2 epochs.

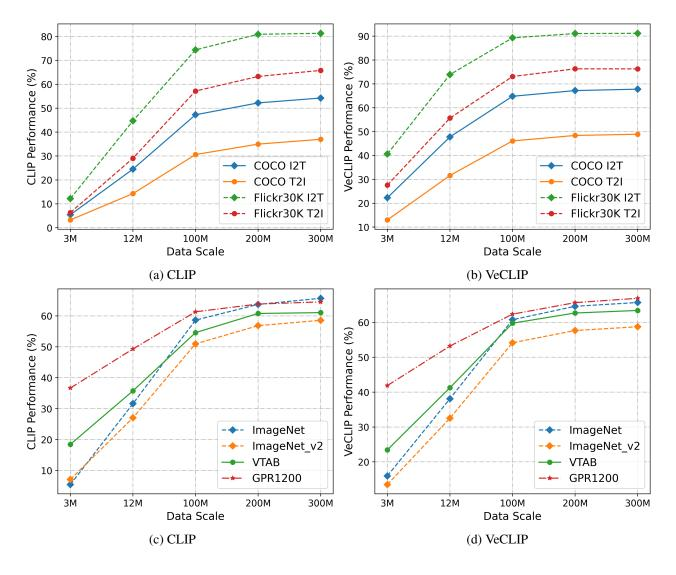


Figure 4. Performance trend with ViT-B/16 as the vision backbone. (a) and (c) show the trend of CLIP with original AltTexts while (b) and (d) show the trend of VeCLIP with LLM-VeC. The performance is improved significantly when we scale pre-training data up to 100M. Once over 100M, the performance gain becomes gradual and incremental.

Model	Resolution	Data	coco) (R @1)	Flickr3	30k (R@1)	ImageNet
			I2T	T2I	I2T	T2I	8
D/16	224	DFN [13]	63.0	43.2	87.1	70.4	76.2
B/16	224	VeCap+DFN	66.3	45.1	88.8	73.6	76.2
		Comparison to o	other stat	e-of-the-a	rt models		
		DFN [13]	68.5	48.5	89.2	75.1	81.0
L/14	224	FLIP [22]	60.2	44.2	89.1	75.4	74.6
		VeCap+DFN	70.8	49.5	92.4	78.4	81.1
	224	MetaCLIP [42]	67.2	49.5	92.1	78.5	80.5
H/14	378	DFN [13]	71.8	55.6	94.0	82.1	84.4
	336	VeCap+DFN	72.8	52.3	93.6	82.6	83.1

Table 5. CLIP training with VeCap and DFN [13], and its comparison with the state-of-the-art models.

Data	Contian	Prompt	COC	O (R@1)	Flickr3	0k (R@1)	ImagaNat	ImagaNatV2
Data	Caption	Constraint	I2T	T2I	I2T	T2I	ImageNet	ImageNetV2
	AltText	-	5.18	3.40	10.50	6.88	8.02	<u>6.88</u>
WIT-3M	VeC	-	16.76	9.57	32.60	20.06	7.31	6.58
W11-3M	VeCap	×	17.34	<u>9.52</u>	<u>37.30</u>	21.62	<u>8.12</u>	6.83
	VeCap	1	18.10	9.51	40.00	21.94	8.20	7.39
	AltText	-	22.58	14.23	44.40	30.90	31.14	25.91
WIT-12M	VeC	-	40.06	24.59	64.10	43.46	7.29	14.74
W11-12IVI	VeCap	×	44.52	27.46	70.90	<u>50.46</u>	21.05	18.11
	VeCap	1	46.82	26.61	72.60	50.94	20.99	<u>18.41</u>

(a) Importance of visual-enriched concepts for data quality. We use the AltText with "Highest CLIP Score" (HCS) if multiple AltTexts exist on the same image in all settings.

Data	A 14To4	VaCar	Training	COC	O (R@1)	Flickr3	0k (R@1)	I	I-magaNa4V2
Data	AltText	VeCap	Sampling	I2T	T2I	I2T	T2I	ImageNet	ImageNetV2
	1	×	HCS	5.18	3.40	10.50	6.88	8.02	6.88
	 ✓ 	×	random	5.46	3.28	12.20	6.36	8.26	7.09
WIT-3M	X	✓	HCS	18.10	9.51	<u>40.00</u>	21.94	8.20	7.39
	 ✓ 	✓	HCS&mixed	<u>19.70</u>	12.14	39.30	25.60	14.83	12.36
	 ✓ 	✓	random&mixed	22.30	13.01	40.60	27.58	15.98	13.51
	 Image: A set of the set of the	×	HCS	22.58	14.23	44.40	30.90	31.14	25.91
	 ✓ 	×	random	23.32	14.28	44.70	29.06	31.60	27.03
WIT-12M	×	✓	HCS	46.82	26.61	72.60	50.94	20.99	18.41
	 ✓ 	1	HCS&mixed	46.00	<u>31.10</u>	72.50	56.82	<u>37.45</u>	<u>32.41</u>
	 Image: A second s	 Image: A second s	random&mixed	47.78	31.62	73.90	<u>55.68</u>	38.11	32.51
CC3M	 Image: A set of the set of the	×	-	13.88	9.64	26.30	18.04	14.59	12.52
CCSIVI	 ✓ 	✓	random&mixed	32.04	22.07	57.20	36.54	20.73	17.90

(b) Importance of the mixed training scheme for data variety. "HCS" refers to using the AltText with "Highest CLIP Score" while "random" refers to randomly selecting one if multiple AltTexts exist.

Table 6. Ablation study of VeCLIP. The highest score is bold, and the second is underlined. "mixed" is our proposed mixed training scheme to alternate among captions.

significant improvement, since the captions of CC3M are of higher quality than our noisy WIT dataset. CC3M with its original captions can outperform the performance of our WIT-3M with AltTexts, indicating CC3M is of higher quality. VeCap can significantly improve CLIP under CC3M settings, *e.g.*, +18.16% on the I2T task of COCO and +6.14% on ImageNet, showing its generalizability on well-curated datasets. More results are in Appendix C.2.

5. Discussion

Conclusion. We present a simple yet effective approach to improve CLIP pre-training with leveraging LLaVA and LLMs to rewrite the captions with more visual-enriched concepts. VeCLIP is intentionally designed to be scalable and adaptable for handling extensive image-text datasets obtained from web crawling. We conduct a thorough evaluation of VeCLIP on a diverse range of raw and noisy datasets, spanning small, medium, and large scales. The results reveal a substantial performance boost, providing compelling evidence for the effectiveness of our strategy in enhancing large-scale VLM pre-training. VeCLIP can significantly reduce the computational cost and the size of training data for large models to reach competitive results as vanilla CLIP.

Future work. We employ CLIP as an illustrative instance to highlight the importance of aligning text and images within the training dataset. For future work, we plan to use the collected large-scale dataset to improve the pretraining of other types of VLMs. Further, LLM can generate outputs that encompass factual inaccuracies and hallucinations. Thus, we also plan to delve into more sophisticated filtering techniques to remove such descriptions.

Limitation. We only leverage LLaVA to exploit the visual concepts. However, the quality measurement metric for such generative AI is still under study.

References

- Amro Abbas, Kushal Tirumala, Dániel Simig, Surya Ganguli, and Ari S Morcos. Semdedup: Data-efficient learning at web-scale through semantic deduplication. *arXiv preprint arXiv:2303.09540*, 2023. 3
- [2] James Betker, Gabriel Goh, Li Jing, Tim Brooks, Jianfeng Wang, Linjie Li, Long Ouyang, Juntang Zhuang, Joyce Lee, Yufei Guo, Wesam Manassra, Prafulla Dhariwal, Casey Chu, Yunxin Jiao, and Aditya Ramesh. Improving image generation with better captions. *OpenAI*, 2023. 2

- [3] James Bradbury, Roy Frostig, Peter Hawkins, Matthew James Johnson, Chris Leary, Dougal Maclaurin, George Necula, Adam Paszke, Jake VanderPlas, Skye Wanderman-Milne, and Qiao Zhang. JAX: composable transformations of Python+NumPy programs. *Github*, 2018. 5, 1
- [4] Liangliang Cao, Bowen Zhang, Chen Chen, Yinfei Yang, Xianzhi Du, Wencong Zhang, Zhiyun Lu, and Yantao Zheng. Less is more: Removing text-regions improves clip training efficiency and robustness. *arXiv preprint arXiv:2305.05095*, 2023. 3
- [5] Soravit Changpinyo, Piyush Sharma, Nan Ding, and Radu Soricut. Conceptual 12m: Pushing web-scale image-text pretraining to recognize long-tail visual concepts. In *Proceedings* of the IEEE/CVF Conference on Computer Vision and Pattern Recognition, pages 3558–3568, 2021. 2, 3, 1
- [6] Ting Chen, Simon Kornblith, Mohammad Norouzi, and Geoffrey Hinton. A simple framework for contrastive learning of visual representations. In *International conference on machine learning*, pages 1597–1607. PMLR, 2020. 1
- [7] Gong Cheng, Junwei Han, and Xiaoqiang Lu. Remote sensing image scene classification: Benchmark and state of the art. *Proceedings of the IEEE*, 105(10):1865–1883, 2017. 2
- [8] Mehdi Cherti, Romain Beaumont, Ross Wightman, Mitchell Wortsman, Gabriel Ilharco, Cade Gordon, Christoph Schuhmann, Ludwig Schmidt, and Jenia Jitsev. Reproducible scaling laws for contrastive language-image learning. In *Proceedings of the IEEE/CVF Conference on Computer Vision and Pattern Recognition*, pages 2818–2829, 2023. 3
- [9] M. Cimpoi, S. Maji, I. Kokkinos, S. Mohamed, and A. Vedaldi. Describing textures in the wild. In *Proceedings of the IEEE Conf. on Computer Vision and Pattern Recognition (CVPR)*, 2014. 2
- [10] Jia Deng, Wei Dong, Richard Socher, Li-Jia Li, Kai Li, and Li Fei-Fei. Imagenet: A large-scale hierarchical image database. In 2009 IEEE conference on computer vision and pattern recognition, pages 248–255. Ieee, 2009. 5, 7, 1
- [11] Alexey Dosovitskiy, Lucas Beyer, Alexander Kolesnikov, Dirk Weissenborn, Xiaohua Zhai, Thomas Unterthiner, Mostafa Dehghani, Matthias Minderer, Georg Heigold, Sylvain Gelly, et al. An image is worth 16x16 words: Transformers for image recognition at scale. In *International Conference* on Learning Representations, 2020. 1, 5
- [12] Lijie Fan, Dilip Krishnan, Phillip Isola, Dina Katabi, and Yonglong Tian. Improving clip training with language rewrites. *arXiv preprint arXiv:2305.20088*, 2023. 1, 2, 3
- [13] Alex Fang, Albin Madappally Jose, Amit Jain, Ludwig Schmidt, Alexander T Toshev, and Vaishaal Shankar. Data filtering networks. In *NeurIPS 2023 Workshop on Distribution Shifts: New Frontiers with Foundation Models*, 2023. 8, 9, 2, 5
- [14] Li Fei-Fei, Rob Fergus, and Pietro Perona. Learning generative visual models from few training examples: An incremental bayesian approach tested on 101 object categories. In 2004 conference on computer vision and pattern recognition workshop, pages 178–178. IEEE, 2004. 5, 2
- [15] Kaiming He, Xinlei Chen, Saining Xie, Yanghao Li, Piotr Dollár, and Ross Girshick. Masked autoencoders are scalable

vision learners. In *Proceedings of the IEEE/CVF conference* on computer vision and pattern recognition, pages 16000– 16009, 2022. 1

- [16] Patrick Helber, Benjamin Bischke, Andreas Dengel, and Damian Borth. Introducing eurosat: A novel dataset and deep learning benchmark for land use and land cover classification. In *IGARSS 2018-2018 IEEE International Geoscience and Remote Sensing Symposium*, pages 204–207. IEEE, 2018. 2
- [17] Chao Jia, Yinfei Yang, Ye Xia, Yi-Ting Chen, Zarana Parekh, Hieu Pham, Quoc Le, Yun-Hsuan Sung, Zhen Li, and Tom Duerig. Scaling up visual and vision-language representation learning with noisy text supervision. In *International conference on machine learning*, pages 4904–4916. PMLR, 2021. 1, 3, 6
- [18] Alex Krizhevsky. Learning multiple layers of features from tiny images. *Canadian Institute for Advanced Research*, 2009.
 2
- [19] Gukyeong Kwon, Zhaowei Cai, Avinash Ravichandran, Erhan Bas, Rahul Bhotika, and Stefano Soatto. Masked vision and language modeling for multi-modal representation learning. In *The Eleventh International Conference on Learning Representations*, 2023. 1
- [20] Junnan Li, Dongxu Li, Caiming Xiong, and Steven Hoi. Blip: Bootstrapping language-image pre-training for unified visionlanguage understanding and generation. In *International Conference on Machine Learning*, pages 12888–12900. PMLR, 2022. 1
- [21] Yanghao Li, Haoqi Fan, Ronghang Hu, Christoph Feichtenhofer, and Kaiming He. Scaling language-image pre-training via masking. In *Proceedings of the IEEE/CVF Conference* on Computer Vision and Pattern Recognition, pages 23390– 23400, 2023. 3
- [22] Yanghao Li, Haoqi Fan, Ronghang Hu, Christoph Feichtenhofer, and Kaiming He. Scaling language-image pre-training via masking. In *Proceedings of the IEEE/CVF Conference* on Computer Vision and Pattern Recognition, pages 23390– 23400, 2023. 6, 8, 9, 2, 5
- [23] Tsung-Yi Lin, Michael Maire, Serge Belongie, James Hays, Pietro Perona, Deva Ramanan, Piotr Dollár, and C Lawrence Zitnick. Microsoft coco: Common objects in context. In *Computer Vision–ECCV 2014: 13th European Conference, Zurich, Switzerland, September 6-12, 2014, Proceedings, Part* V 13, pages 740–755. Springer, 2014. 5
- [24] Haotian Liu, Chunyuan Li, Qingyang Wu, and Yong Jae Lee. Visual instruction tuning. arXiv preprint arXiv:2304.08485, 2023. 2, 3
- [25] Pratyush Maini, Sachin Goyal, Zachary C Lipton, J Zico Kolter, and Aditi Raghunathan. T-mars: Improving visual representations by circumventing text feature learning. arXiv preprint arXiv:2307.03132, 2023. 3
- [26] Norman Mu, Alexander Kirillov, David Wagner, and Saining Xie. Slip: Self-supervision meets language-image pretraining. In *European Conference on Computer Vision*, pages 529–544. Springer, 2022. 3
- [27] Thao Nguyen, Samir Yitzhak Gadre, Gabriel Ilharco, Sewoong Oh, and Ludwig Schmidt. Improving multi-

modal datasets with image captioning. *arXiv preprint arXiv:2307.10350*, 2023. 2

- [28] Maria-Elena Nilsback and Andrew Zisserman. Automated flower classification over a large number of classes. In 2008 Sixth Indian conference on computer vision, graphics & image processing, pages 722–729. IEEE, 2008. 5, 2
- [29] Omkar M Parkhi, Andrea Vedaldi, Andrew Zisserman, and CV Jawahar. Cats and dogs. In 2012 IEEE conference on computer vision and pattern recognition, pages 3498–3505. IEEE, 2012. 2
- [30] Hieu Pham, Zihang Dai, Golnaz Ghiasi, Hanxiao Liu, Adams Wei Yu, Minh-Thang Luong, Mingxing Tan, and Quoc V Le. Combined scaling for zero-shot transfer learning. arXiv preprint arXiv:2111.10050, 2021. 3
- [31] Bryan A Plummer, Liwei Wang, Chris M Cervantes, Juan C Caicedo, Julia Hockenmaier, and Svetlana Lazebnik. Flickr30k entities: Collecting region-to-phrase correspondences for richer image-to-sentence models. In *Proceedings* of the IEEE international conference on computer vision, pages 2641–2649, 2015. 5
- [32] Alec Radford, Jong Wook Kim, Chris Hallacy, Aditya Ramesh, Gabriel Goh, Sandhini Agarwal, Girish Sastry, Amanda Askell, Pamela Mishkin, Jack Clark, et al. Learning transferable visual models from natural language supervision. In *ICML*, pages 8748–8763, 2021. 1, 3, 6
- [33] Benjamin Recht, Rebecca Roelofs, Ludwig Schmidt, and Vaishaal Shankar. Do imagenet classifiers generalize to imagenet? In *International conference on machine learning*, pages 5389–5400. PMLR, 2019. 5, 7
- [34] Konstantin Schall, Kai Uwe Barthel, Nico Hezel, and Klaus Jung. Gpr1200: a benchmark for general-purpose contentbased image retrieval. In *International Conference on Multimedia Modeling*, pages 205–216. Springer, 2022. 5, 6, 7
- [35] Christoph Schuhmann, Richard Vencu, Romain Beaumont, Robert Kaczmarczyk, Clayton Mullis, Aarush Katta, Theo Coombes, Jenia Jitsev, and Aran Komatsuzaki. Laion-400m: Open dataset of clip-filtered 400 million image-text pairs. arXiv preprint arXiv:2111.02114, 2021. 1
- [36] Christoph Schuhmann, Romain Beaumont, Richard Vencu, Cade Gordon, Ross Wightman, Mehdi Cherti, Theo Coombes, Aarush Katta, Clayton Mullis, Mitchell Wortsman, et al. Laion-5b: An open large-scale dataset for training next generation image-text models. Advances in Neural Information Processing Systems, 35:25278–25294, 2022. 1
- [37] Rico Sennrich, Barry Haddow, and Alexandra Birch. Improving neural machine translation models with monolingual data. *arXiv preprint arXiv:1511.06709*, 2015. 4
- [38] Hugo Touvron, Thibaut Lavril, Gautier Izacard, Xavier Martinet, Marie-Anne Lachaux, Timothée Lacroix, Baptiste Rozière, Naman Goyal, Eric Hambro, Faisal Azhar, et al. Llama: Open and efficient foundation language models. *arXiv* preprint arXiv:2302.13971, 2023. 3
- [39] Bastiaan S Veeling, Jasper Linmans, Jim Winkens, Taco Cohen, and Max Welling. Rotation equivariant cnns for digital pathology. In *Medical Image Computing and Computer Assisted Intervention–MICCAI 2018: 21st International Conference, Granada, Spain, September 16-20, 2018, Proceedings, Part II 11, pages 210–218. Springer, 2018. 2*

- [40] Jason Wei and Kai Zou. Eda: Easy data augmentation techniques for boosting performance on text classification tasks. arXiv preprint arXiv:1901.11196, 2019. 4
- [41] Wentao Wu, Aleksei Timofeev, Chen Chen, Bowen Zhang, Kun Duan, Shuangning Liu, Yantao Zheng, Jon Shlens, Xianzhi Du, Zhe Gan, et al. Mofi: Learning image representations from noisy entity annotated images. *arXiv preprint arXiv:2306.07952*, 2023. 1
- [42] Hu Xu, Saining Xie, Xiaoqing Ellen Tan, Po-Yao Huang, Russell Howes, Vasu Sharma, Shang-Wen Li, Gargi Ghosh, Luke Zettlemoyer, and Christoph Feichtenhofer. Demystifying clip data. arXiv preprint arXiv:2309.16671, 2023. 8, 9
- [43] Jiahui Yu, Zirui Wang, Vijay Vasudevan, Legg Yeung, Mojtaba Seyedhosseini, and Yonghui Wu. Coca: Contrastive captioners are image-text foundation models. *arXiv preprint arXiv:2205.01917*, 2022. 3
- [44] Lu Yuan, Dongdong Chen, Yi-Ling Chen, Noel Codella, Xiyang Dai, Jianfeng Gao, Houdong Hu, Xuedong Huang, Boxin Li, Chunyuan Li, et al. Florence: A new foundation model for computer vision. arXiv preprint arXiv:2111.11432, 2021. 3
- [45] Netzer Yuval. Reading digits in natural images with unsupervised feature learning. In *Proceedings of the NIPS Workshop* on Deep Learning and Unsupervised Feature Learning, 2011.
- [46] Xiaohua Zhai, Joan Puigcerver, Alexander Kolesnikov, Pierre Ruyssen, Carlos Riquelme, Mario Lucic, Josip Djolonga, Andre Susano Pinto, Maxim Neumann, Alexey Dosovitskiy, et al. A large-scale study of representation learning with the visual task adaptation benchmark. *arXiv preprint arXiv:1910.04867*, 2019. 5, 7, 1, 4
- [47] Xiaohua Zhai, Xiao Wang, Basil Mustafa, Andreas Steiner, Daniel Keysers, Alexander Kolesnikov, and Lucas Beyer. Lit: Zero-shot transfer with locked-image text tuning. In Proceedings of the IEEE/CVF Conference on Computer Vision and Pattern Recognition, pages 18123–18133, 2022. 3
- [48] Lianmin Zheng, Wei-Lin Chiang, Ying Sheng, Siyuan Zhuang, Zhanghao Wu, Yonghao Zhuang, Zi Lin, Zhuohan Li, Dacheng Li, Eric. P Xing, Hao Zhang, Joseph E. Gonzalez, and Ion Stoica. Judging llm-as-a-judge with mt-bench and chatbot arena, 2023. 4

1. Appendix

We provide additional details for datasets, experimental settings, results, and analysis in the supplementary material.

A. Dataset details

Pre-training datasets. Instead of using well-curated datasets, we use image-AltText pairs sampled from a webcrawled dataset [41]. We collect 300M image-text pairs from the Web and denote it as WIT-300M. Based on WIT-300M, we build four subsets to cover from small to large scales. Specifically, WIT-200M is a subset of WIT-300M. WIT-100M is a subset of WIT-200M. WIT-12M is a subset of WIT-100M. WIT-3M is a subset of WIT-12M.

VTAB datasets. We choose 9 classification datasets suitable for zero-shot evaluation from VTAB [46]. Table A1 summarizes zero-shot image classification datasets. For both original CLIP models and our models, we use the identical prompt set from CLIP. Every class label is expanded using a collection of prompt templates, as defined by CLIP, including examples like "A photo of a [classname]." The class embedding is then computed by taking the average of the embeddings of all such templates, followed by L2-normalization.

B. Implementation details

Pre-training hyper-parameters. We summarize the pretraining hyper-parameters for CLIP training in Table A2. We pre-train models on up to 512 TPUs with JAX [3].

C. More experimental results

In this section, we present more detailed experimental results and our ablation studies (e.g., generalization of VeCLIP with a large backbone, public and well-curated datasets for pretraining).

C.1. Larger backbone architectures

We also investigate the performance of VeCLIP using a larger backbone architecture, ViT-L/14. The comparison results are summarized in Table A3. First, VeCLIP shows a consistent improvement over CLIP employing ViT-L/14 across all downstream tasks. Second, VeCLIP utilizing ViT-L/14 surpasses its counterpart employing ViT-B/16, notably excelling in image classification tasks, achieving a notable improvement of over 5% on both ImageNet and ImageNetV2. This shows that VeCLIP has the potential to be scalable with larger backbone architectures and larger-scale datasets.

C.2. Generalization on well-curated datasets: CC3M and CC12M

Besides our crawled noisy WIT datasets, we also use a wellcurated dataset, e.g., CC3M and CC12M [5], to show the effectiveness and generalizability of our proposed approach on well-curated datasets. CC3M and CC12M [5] were curated via several rounds of comprehensive refining and filtering to get high-quality image-caption pairs. We show high-quality examples of CC3M and the comparison of CC3M's captions and WIT-3M's AltTexts in Appendix D. We present an experimental comparison between our crawled WIT datasets and well-curated CC3M/CC12M [5] in this subsection.

3M. As shown in Table A4, CC3M outperforms WIT-3M when coupled with CLIP pre-training, yielding a notable increase of +10.70% on the COCO I2T task. Additionally, VeCLIP exhibits substantial improvement for both WIT-3M and CC3M. Notably, we achieve a remarkable over 30% improvement on the I2T task in Flickr30K, and an impressive over 5% boost on ImageNet and ImageNetV2.

12M. Similar to 3M settings, CC12M exhibits superior quality and attains better results in contrast to WIT-12M when utilized with CLIP and original AltTexts. VeCLIP demonstrates notable improvements for both WIT-12M and CC12M. For instance, VeCLIP yields a remarkable +12.27% increase in the I2T task of COCO, along with an impressive over 5% improvement on both ImageNet and ImageNetV2. These findings emphasize the effectiveness and generalizability of VeCLIP in both noisy web-crawled datasets and meticulously curated datasets, where a richer set of visual concepts is harnessed for pre-training.

C.3. Complete visual descriptions vs simplified entity representations

In Table 6b of the main paper, we note that sole training on VeCap might detriment zero-shot performance in comparison to the original AltText. Conversely, our mixed training approach yields optimal outcomes. This intriguing finding propels us toward a more profound investigation of zero-shot classification tasks. Following established works [12, 32], we employ an identical set of prompting templates, such as "a photo of a [CLS]" for ImageNet [10]. It is conceivable that this direct and uncomplicated prompt may diverge significantly from VeCap's pre-training, which encompasses a more extensive and intricate set of visual concepts. To address this, we reformulate VeCap into a format as Simplified Entity Representation (SER). Specifically, we employ the NLTK package to extract entities from VeCap and subsequently apply filtering to retain only noun entities, denoted as $(A, B, C...) \in U$. This transformation results in VeCap being presented as "a photo of [U]", offering a concise representation of all extracted entities. The results are summarized in Table A5. Surprisingly, we find that even with SER-style captions, the zero-shot performance remains inferior to that achieved with the original AltText. We hypothesize that this discrepancy may arise from a lack of data diversity. When all sentences adhere to the same distribution, there exists a risk of overfitting in the pre-trained model, resulting in

Table A1. Details of 9 VTAB zero-shot classification datasets.

Dataset	Metric	Categories	Train Size	Test Size
CIFAR-100 [18]	Accuracy	100	50,000	10,000
SVHN [45]	Accuracy	10	73,257	26,032
DTD [9]	Accuracy	47	3,760	1,880
Oxford Pets [29]	Mean per class	37	3,680	3,669
Caltech101 [14]	Mean per class	102	3,060	6,085
Flowers102 [28]	Mean per class	102	2,040	6,149
EuroSAT [16]	Accuracy	10	10,000	5,000
RESISC45 [7]	Accuracy	45	25,200	6,300
Camelyon [39]	Accuracy	2	262,144	32,768

Table A2. Details of the pre-training hyper-parameters for CLIP training on our web-crawled datasets.

(a) Pre-training hyper-p	parameters on 3M.	(b) Pre-training hyper-p	arameters on 12M.
Config	Value	Config	Value
Batch size	8,192	Batch size	8,192
Optimizer	AdamW	Optimizer	AdamW
Learning rate	5×10^{-4}	Learning rate	5×10^{-4}
Weight decay	0.5	Weight decay	0.5
Adam β	$\beta_1, \beta_2 = (0.9, 0.98)$	Adam β	$\beta_1, \beta_2 = (0.9, 0.98)$
Adam ϵ	1×10^{-8}	Adam ϵ	1×10^{-8}
Total epochs	40	Total epochs	35
Warm up epochs	1	Warm up epochs	1
Learning rate schedule	cosine decay	Learning rate schedule	cosine decay
(c) Pre-training hyper-pa	rameters on 100M.	(d) Pre-training hyper-pa	arameters on 200M.
Config	Value	Config	Value
Batch size	32,768	Batch size	32,768
Optimizer	AdamW	Optimizer	AdamW
Learning rate	5×10^{-4}	Learning rate	5×10^{-4}
Weight decay	0.2	Weight decay	0.2
Adam β	$\beta_1, \beta_2 = (0.9, 0.98)$	Adam β	$\beta_1, \beta_2 = (0.9, 0.98)$
Adam ϵ	1×10^{-6}	Adam ϵ	1×10^{-6}
Total epochs	32	Total epochs	32
Warm up iterations	2,000	Warm up iterations	2,000
Learning rate schedule	cosine decay	Learning rate schedule	cosine decay

suboptimal performance in downstream tasks.

C.4. Main results with WIT-300M

We show the detailed results with the Web-crawled Image-Text 300M dataset (WIT-300M) here. We summarize the results on various downstream tasks in Table A8. There are two major observations. First, we observe that the results obtained with a dataset size of 300M are close to those achieved with 200M for both CLIP and VeCLIP models. This suggests that a dataset scale of 200 million is sufficient for effectively training a ViT-B/16-based CLIP model. Second, VeCLIP achieves significant improvement on retrieval tasks even under 300M settings. Nevertheless, the improvement observed in ImageNet/ImageNetV2 is marginal.

As shown in Table A9, our VeCLIP with DFN [13] can outperform FLIP [22] and OpenAI CLIP with different backbones. Specifically, our ViT-H/14 model achieves impressive 83.1% of accuracy on ImageNet. We leave the further study of combing the synthetic data (VeCap) with other data curation approaches as a future work.

D. Caption quality comparison between wellcurated Datasets and WIT datasets

In Appendix C.2, we find CLIP performs notably better when pre-trained on CC3M compared to the case of being pre-trained on noisy crawled WIT datasets due to several

Table A3. Ablation studies on different backbones with VeCLIP. We use 200M as the pre-training dataset.

Model	Backbone	COCO I2T	D (R@1) T2I	Flickr30 I2T	k (R@1) T2I	ImageNet	ImageNetV2
CLIP	ViT-B/16	52.20	34.97	80.90	63.23	63.72	56.84
VeCLIP	ViT-B/16	67.20	48.40	91.10	76.32	64.62	57.67
Perfor	Performance Gain		+13.43	+10.20	+13.06	+0.90	+0.81
CLIP	ViT-L/14	53.92	37.86	84.60	66.78	68.51	61.13
VeCLIP	ViT-L/14	69.92	51.32	92.60	79.04	69.85	63.54
Performance Gain		+16.00	+13.46	+8.00	+12.26	+1.34	+2.41
VeCLIP V	'iT-L/14 vs B/16	+2.72	+2.92	+1.50	+2.72	+5.23	+5.87

Table A4. Ablation studies on well-curated datasets (CC3M and CC12M [5]) and the effect of data quality with ViT-B/16 as the vision backbone.

Model	Model	COCO	D (R@1)	Flickr30	k (R@1)	ImagaNat	ImagaNatV2
Model	wiodei	I2T	T2I	I2T	T2I	ImageNet	ImageNetV2
WIT-3M	CLIP	5.18	3.40	10.50	6.88	8.02	6.88
VV I I-3IVI	VeCLIP	22.30	13.01	40.60	27.58	15.98	13.51
Performa	nce Gain	+17.12	+9.61	+30.10	+20.70	+7.96	+6.63
CC3M	CLIP	13.88	9.64	26.30	18.04	14.59	12.52
CCSIVI	VeCLIP	32.04	22.07	57.20	36.54	20.73	17.90
Performa	nce Gain	+18.16	+12.43	+30.90	+18.50	+6.14	+5.38
WIT-12M	CLIP	22.58	14.23	44.40	30.90	31.14	25.91
VV I I-12IVI	VeCLIP	47.78	31.62	73.90	55.68	38.11	32.51
Performa	nce Gain	+25.20	+17.39	+29.50	+24.78	+6.97	+6.60
CC12M	CLIP	37.96	24.40	59.70	44.90	39.24	34.41
VeCLIP		53.23	36.90	75.20	62.10	45.32	40.21
Performance Gain		+15.27	+12.50	+15.50	+17.20	+6.08	+5.80

rounds of filtering and refining involved in the curation of CC3M and CC12M. In this section, we show detailed captions from CC3M and compare them with AltTexts from WIT datasets.

Here we provide more examples of AltText and LLM-VeC from WIT-3M:

1. AltText: Ring Capri Pomellato — Pomellato Online Boutique

VeCap: Pomellato's Ring Capri features a delicate and elegant white stone or possibly three pearls, set against a white background.

- AltText: Fiamma F45 L 450 Royal Blue Awning.
 VeCap: The Fiamma F45 L 450 Royal Blue Awning is featured on a white car with a visible red logo for perfect closing, parked in a driveway under a tree, with a house in the background.
- 3. AltText: Union votes for strike on pensions VeCap: The man with white hair, dressed in a suit and tie, exhibits a surprised or expressive look on his face,

with his mouth open and hand near his face, creating a dynamic and energetic expression.

- 4. AltText: r/reallifedoodles I can show you the world VeCap: The large orange and black drone hovers in the air, carrying two small teddy bears attached to it, above a patio area, as seen in the image.
- AltText: 20 Amazon Skincare Products That Keep Selling Out

VeCap: 20 Amazon skincare products that keep selling out feature a happy woman with dark skin, wearing a white shirt and covering her face with her hands, with a white spot or patch on her skin.

6. AltText: Durable White Arcane Dining Console Table With 6 Hidden Chairs

VeCap: A durable white arcane dining console table with 6 hidden chairs is visually appealing and ready for use, as seen in the image featuring a dining set with a white table and two benches, surrounded by black chairs.

7. AltText: Peaceful apartment with wi fi internet access, near old Quebec.

Table A5. Ablation studies on VeCap and Simplied Entities Representation (SER). We use ViT-B/16 as the backbone and use 200M as the pre-trained dataset.

Madal	Contion	COC	COCO (R@1)		0k (R@1)	IN.a4	IN-4V2
Model	Caption	I2T	T2I	I2T	T2I	ImageNet	ImageNetV2
CLIP	AltText	52.20	34.97	80.90	63.23	63.72	56.84
VeCLIP	SER	65.88	49.04	89.20	75.96	58.58	52.89
VeCLIP	VeCap	67.20	48.40	91.10	76.32	64.62	57.67

Table A6. Zero-shot classification accuracy. Top-1 Accuracies (%) of VTAB [46] across 9 tasks (6 from natural and 3 from specialized sets) are reported.

Data	Model	Natural Sets					Specialized Sets			A	
		Caltech101	CIFAR100	SVHN	DTD	OxPet	Flowers102	EuroSAT	RESISC45	Camelyon	Average
Model Architecture: ViT-B/16											
3M	CLIP	39.50	9.83	20.89	7.42	7.44	10.40	11.94	7.93	50.65	18.45
	VeCLIP	54.30	17.74	18.74	11.23	10.09	22.75	7.35	16.54	52.52	23.48
Performance Gain		+14.80	+7.91	-2.15	+3.81	+2.65	+12.35	-4.59	+8.61	+1.87	+5.03
12M	CLIP	70.43	30.06	30.11	30.69	34.51	33.67	8.87	30.05	53.46	35.76
	VeCLIP	70.58	45.10	23.61	30.90	36.22	43.94	27.46	38.09	55.54	41.27
Performance Gain		+0.15	+15.04	-6.50	+0.21	+1.71	+10.27	+18.59	+8.04	+2.08	+5.51
100M	CLIP	81.44	54.75	38.70	57.28	70.51	51.71	34.45	48.56	53.87	54.59
	VeCLIP	81.64	64.62	46.49	57.51	64.81	66.41	46.23	51.75	58.51	59.78
Performance Gain		+0.20	+9.87	+7.79	+0.23	-5.70	+14.70	+11.78	+3.19	+4.64	+5.19
200M	CLIP	82.30	61.87	42.83	64.29	75.60	58.67	46.73	55.59	59.30	60.79
	VeCLIP	83.14	68.14	44.93	61.95	72.61	68.51	47.36	55.10	62.59	62.70
Performance Gain		+0.84	+6.27	+2.10	-2.34	-2.99	+9.84	+0.63	-0.49	+3.29	+1.91
300M	CLIP	83.58	63.36	50.04	66.16	74.30	61.81	39.95	56.44	53.94	61.06
	VeCLIP	83.07	68.37	50.07	65.98	75.36	69.71	48.28	58.09	51.94	63.43
Performance Gain		-0.51	+5.01	+0.03	-0.18	1.06	+7.90	+8.33	+1.65	-2.00	+2.37

VeCap: Experience a peaceful stay in a cozy apartment with Wi-Fi internet access, located near historic Old Quebec, featuring a charming dining room with a set table and chairs on a hardwood floor, complete with a white refrigerator in the background.

8. AltText: CABLE BUJIA CHEVROLET CORSA 1.0 1.4 EFI FERRAZZI CABLE BUJIA CHEVROLET CORSA 1.0 1.4 EFI FERRAZZI

VeCap An array of cords and wires, comprising a black rubber cable, is displayed on a pristine surface, featuring diverse configurations and orientations, with some lying horizontally and others positioned at angles.

Here we provide more examples of original caption and VeCap from CC3M:

1. CC3M Caption: person runs with the ball during their training session on friday.

VeCap: A group of soccer players, clad in red and black jerseys, are energetically engaging in a game on a vast field, with some running and others immersed in the action, dispersed across the terrain.

2. **CC3M Caption:** a house with red roof with some bushes and a lamp post in front.

VeCap: A prominent two-story beige building with a distinctive tile roof stands out in the area, illuminated by a nearby lamp post. The building appears to be a complex with several houses or apartments, adding a touch of complexity to the surroundings.

3. **CC3M Caption:** eating a big sweet cupcake with chocolate at cafe.

VeCap: A person holds a half-eaten blueberry muffin on a plate, standing next to a dining table with a cup, while eating a big sweet cupcake with chocolate at a cafe.

- 4. CC3M Caption: paper heart with red ribbon and a bow. VeCap: A pink background showcases a heart-shaped box with a bow, adorned in white with the message "Happy Valentine's Day," positioned centrally within the image.
- 5. **CC3M Caption:** person andactor at the premiere **VeCap:** Two individuals, a man and a woman, are depicted standing together, both attired in formal attire. The man is donning a tuxedo with a black bow tie, while the woman is wearing a long dress. They seem to be positioning themselves for a photograph, possibly at a formal event.

Table A7. Image-to-Image retrieval results (mAP) on 6-domain GPR1200.

Data	Model	Domain Name							
Data		Land	Faces	iNat	INST	Sketch	SOP	All	
3M	CLIP	57.98	20.76	17.61	31.14	18.23	74.29	36.67	
	VeCLIP	66.55	23.51	20.43	38.63	24.59	77.65	41.89	
12M	CLIP	74.47	30.65	23.60	52.15	30.68	84.25	49.30	
	VeCLIP	79.30	31.72	25.53	56.65	41.42	84.69	53.22	
100M	CLIP	85.64	51.68	29.66	68.19	42.45	90.38	61.33	
100101	VeCLIP	85.59	42.83	30.72	71.96	52.59	90.54	62.37	
200M	CLIP	86.96	56.54	30.95	71.51	46.03	90.95	63.83	
	VeCLIP	86.40	48.48	31.72	73.74	56.52	91.16	65.67	
300M	CLIP	87.17	57.09	31.83	72.80	47.03	91.30	64.54	
	VeCLIP	86.22	48.51	32.05	75.29	56.18	91.25	66.91	

Table A8. Zero-shot classification results (Top-k Accuracy) on ImageNet and ImageNetV2.

Data	Model		ImageNe	et	ImageNetV2			
Data		Top-1	Top-5	Top-10	Top-1	Top-5	Top-10	
3M	CLIP	5.46	21.05	28.70	7.09	18.52	25.83	
5111	VeCLIP	15.98	34.11	43.23	13.51	30.03	38.93	
12M	CLIP	31.60	58.80	69.49	27.03	52.68	63.37	
1211	VeCLIP	38.11	66.74	76.36	32.53	60.16	70.50	
100M	CLIP	58.64	85.82	91.79	50.96	79.77	86.91	
100101	VeCLIP	60.77	87.77	93.16	54.17	82.51	89.24	
200M	CLIP	63.72	89.26	94.11	56.84	83.50	89.79	
200101	VeCLIP	64.62	90.27	94.90	57.67	85.24	91.62	
300M	CLIP	65.70	90.55	94.87	58.58	85.32	91.35	
300M	VeCLIP	65.71	91.15	95.36	58.76	86.31	91.95	

Table A9. Comparison bwetween VeCLIP and other models.

Backbone	Model	Data	COCO (R@1)		Flickr30k (R@1)		ImagaNat
Dackbolle	wiouei	Data	I2T	T2I	I2T	T2I	ImageNet
	OpenAI CLIP	OpenAI-400M	53.8	33.1	88.0	68.7	68.6
ViT-B/16	FLIP [22]	LAION-400M	-	-	-	-	68.0
	VeCLIP	DFN [13] + VeCap	66.3	45.1	88.8	73.6	76.2
	OpenAI CLIP	OpenAI-400M	58.4	37.8	88.0	68.7	75.3
ViT-L/14	FLIP [22]	LAION-400M	60.2	44.2	89.1	75.4	74.6
	VeCLIP	DFN [13] + VeCap	71.1	51.1	93.1	81.0	82.0
ViT-H/14	VeCLIP	DFN [13] + VeCap	72.8	52.3	93.6	82.6	83.1

- 6. **CC3M Caption:** wedding ceremony on the beach **VeCap:** A picturesque wedding ceremony unfolds on a stunning white sandy beach, where perfectly arranged chairs accommodate guests in formal attire. The groom and bride exude joy and love, basking in the warm sunlight.
- 7. **CC3M Caption:** revenge is a dish best served cold ... with lots of lettuce .

VeCap: A large, possibly turtle, tortoise with an angry expression sits on rocks, displaying a saying or text message that reads "Revenge is a dish best cold served with lots of lettuce."

8. **CC3M Caption:** interior of an abandoned factory **VeCap:** The sunlit interior of an industrial building stands in contrast to its darker exterior, with numerous windows allowing natural light to flood the space, giving it an empty and open appearance devoid of people or personal touches.

Examining the aforementioned instances, it becomes evident that CC3M's captions exhibit a notable level of precision and high quality, displaying a closer alignment with the corresponding images. Conversely, WIT-3M's AltTexts tend to be more cluttered, signaling a comparatively subpar performance in contrast to CC3M. Upon implementing VeCap, even though CC3M's captions are of high quality, they are enhanced with more visual concepts leveraged via VeCap. Such integration of enriched visual concepts accounts for the significant improvement we achieve in retrieval tasks (the results are shown in Table A4).

E. More examples of WIT with VeCap

We conduct our scalable pipeline over 200 million imagetext pairs. We randomly select more examples below to show the advantages of VeCap against the original AltText in terms of visual concepts. The examples are visualized in Figure A1.













AltText:

Measuring Guide - Alexanders Of London.

VeCap:

Download Alexanders Of London's printable dress measuring guide with a diagram.

AltText:

Himalayan Bath Salts With Pink Clay Gift Box.

VeCap:

Himalayan Bath Salts with Pink Clay, presented in a gift box with a goldcolored metal container and a pink flower adding a touch of natural beauty.

AltText:

metal egocentrism - electromagnetism.

VeCap:

Anagram of "electromagnetism" with a red caption at the top reading "METAL EGOCENTRISM".

AltText:

Watch A War 2015 HD online.

VeCap

Watch the 2015 HD war movie featuring two armed military men ready to protect and serve, fully equipped with weapons.

AltText:

Cygnus melanocoryphus / Black-necked swan in Ellen Trout Zoo.

VeCap:

A gracefully swimming black-necked swan (Cygnus melanocoryphus) creates a serene and picturesque scene in a pond, surrounded by rippling water.

AltText:

Scarpe da ginnastica da corsa da uomo Casual Walking Lace Up Scarpe da ginnastica leggere • EUR 35,45.

VeCap:

Three distinct types of shoes, each boasting a unique color scheme. A black shoe with laces adorns the lineup, followed by a sleek grey shoe and a vibrant red shoe with a patterned design.

Figure A1. More examples of VeCap captions and AltTexts.