# Comparing AI Algorithms for Optimizing Elliptic Curve Cryptography Parameters in Third-Party E-Commerce Integrations: A Pre-Quantum Era Analysis

Felipe Tellez\*, Jorge Ortíz†

\*†Department of Systems and Industrial Engineering, National University of Colombia, Bogotá, Colombia 111321

Abstract—This paper presents a comparative analysis between the Genetic Algorithm (GA) and Particle Swarm Optimization (PSO), two vital artificial intelligence algorithms, focusing on optimizing Elliptic Curve Cryptography (ECC) parameters. These encompass the elliptic curve coefficients, prime number, generator point, group order, and cofactor. The study provides insights into which of the bio-inspired algorithms yields better optimization results for ECC configurations, examining performances under the same fitness function. This function incorporates methods to ensure robust ECC parameters, including assessing for singular or anomalous curves and applying Pollard's rho attack and Hasse's theorem for optimization precision. The optimized parameters generated by GA and PSO are tested in a simulated e-commerce environment, contrasting with well-known curves like secp256k1 during the transmission of order messages using Elliptic Curve-Diffie Hellman (ECDH) and Hash-based Message Authentication Code (HMAC). Focusing on traditional computing in the pre-quantum era, this research highlights the efficacy of GA and PSO in ECC optimization, with implications for enhancing cybersecurity in third-party e-commerce integrations. We recommend the immediate consideration of these findings before quantum computing's widespread adoption.

Keywords—Artificial Intelligence; Genetic Algorithms; Particle Swarm Optimization; Elliptic Curve Cryptography; e-commerce; Third-party Integrations; Pre-Quantum Computing

## I. Introduction

This paper explores the field of Elliptic Curve Cryptography (ECC), a form of public key cryptography that uses the mathematics of elliptic curves to secure transactions, specifically focusing on its application within e-commerce transactions executed through third-party integrations during a pre-quantum computing era. The aim is to identify the most efficient and effective Artificial Intelligence (AI) algorithm for optimizing parameters essential to ECC's successful operation within this context. The two leading algorithms being examined are Genetic Algorithms (GA), and Particle Swarm Optimization (PSO).

# A. Background

Elliptic Curve Cryptography (ECC), an important and widely used form of public-key cryptography, provides enhanced security with shorter key lengths, making it ideal for resource-constrained environments like e-commerce platforms. Effective ECC operation hinges on the careful selection of

parameters such as curve coefficients, base point, prime modulus, and others. Optimizing these parameters can enhance ECC's security and efficiency, which is crucial in e-commerce transactions.

Artificial Intelligence (AI) has shown tremendous potential in this parameter optimization. Notably, two AI algorithms, -GA, and PSO- stand out. They represent different subsets and categories of AI algorithms: GA, an Evolutionary Algorithm, and PSO, a Swarm Intelligence, belong to Population-based Optimization. These algorithms are recognized for their problem-solving and optimization capabilities.

E-commerce transactions often involve integrations with third-party solutions such as Enterprise Resource Planning (ERP) systems, Customer Relationship Management (CRM) systems, payment gateways, data analytics solutions, among others. These transactions need to be securely encrypted, making ECC an excellent choice, especially with optimized parameters.

## B. Objective

The objective of this paper is to compare the efficacy of GA and PSO in optimizing ECC parameters for e-commerce transactions involving third-party integrations within binary computing. Specifically, the comparison aims to determine which AI algorithm is most efficient in terms of its behavior during the optimization process, and which AI algorithm is most effective in terms of the quality of the results it produces.

#### C. Scope and Limitations

While ECC can be used in contexts other than e-commerce third-party integrations, such as Web browsers, customer authentication, administrative user authentication, and database persistence, the focus of this article is on transaction integrations with third parties. Interactions between e-commerce systems and backend or third-party solutions such as ERPs, CRMs, payment gateways, and billers are all part of it.

This research uses a simulated e-commerce environment that incorporates a business process that entails creating orders in an emulated ERP. The information for these orders is sent from the e-commerce solution through third-party integrations using web services to imitate real-world conditions. The research relies on API simulations for outbound connections

utilizing datasets relevant to these types of scenarios rather than a whole e-commerce solution.

The research also limits its scope to the pre-quantum computing era. Although quantum computing promises significant advances, its implications for ECC and AI algorithms are beyond this study's scope. The research also excludes other AI techniques like Simulated Annealing, Ant Colony Optimization or Artificial Neural Networks, despite their applicability to ECC optimization, to keep the research focused.

#### II. LITERATURE REVIEW

#### A. ECC Parameter Optimization

The complexity of Elliptic Curve Cryptography (ECC) optimization is central to research on ECC systems' effectiveness, security, and efficiency. Koblitz [1] and Miller [2] independently introduced Elliptic Curves in public-key cryptography, stressing the careful choice of parameters for enhanced security. Washington [3] emphasized optimizing ECC parameters such as curve coefficients, base point, prime modulus, and key sizes, all influencing ECC's performance.

Lenstra and Verheul [4] advocated ECC's use in cryptographic systems, with a focus on proper parameter selection, especially prime modulus. Blake, Seroussi, and Smart [5] delved into the details of ECC parameter selection, highlighting the selection of the base point, curve coefficients, and prime modulus.

A significant aspect of ECC optimization is speeding up point multiplication, a core ECC operation. Hankerson, Menezes, and Vanstone [6] outlined strategies for this focusing on ECC's computational aspects. Other researchers have examined ECC optimization in MANET and Sensor networks, where hardware plays a significant role. In [7] we can find a state of the art of ECC optimizations in these types of scenarios.

In general, the literature review emphasizes ECC parameter optimization's importance and complexity, covering domains such as elliptic curves' mathematical foundations, intricate parameter selection, implementation optimizations, and AI algorithms for multi-objective optimization [8] – [11]. This substantial knowledge forms the foundation of this study.

#### B. AI Techniques for ECC Parameter Optimization

Artificial Intelligence (AI) exhibits vast potential in ECC parameter optimization, with prominent techniques like Genetic Algorithms (GA) [12] - [14] and Particle Swarm Optimization (PSO) [15] - [17]. These methods contribute distinctive strengths to ECC optimization.

GA, inspired by biological evolution, is known for its effectiveness in exploring complex search spaces, particularly in seeking optimal solutions within intricate landscapes like ECC parameter optimization [18]. On the other hand, PSO, modeled after the social behaviors of birds and fishes, is celebrated for its simple implementation and intrinsic ability to avoid local optima [19]. These methods, by emulating natural processes, present unique solutions to ECC's challenges, highlighting the connection between nature's complexity and technological innovation.

Besides these techniques, others like Simulated Annealing (SA) [20], an Stochastic Optimization inspired by the annealing process in metallurgy, is known for adaptability and robustness in solving optimization issues [21], including ECC. Evolutionary Algorithms (EA), similar to GA, involve mechanisms like reproduction and mutation, showing promise in optimizing Elliptic Curves [22][23]. Machine Learning (ML), where algorithms evolve through data usage, has been applied to Elliptic Curve factorization problems [24]. Also, Tabu Search has been used to enhance ECC operations and multimedia encryption [25] [26].

Each of these named AI methods offers unique benefits in the optimization of ECC parameters; nevertheless, as we mentioned in the introduction section, the focus of our analysis will be on GA, and PSO.

#### C. E-commerce and Third-party Integrations

The growth of e-commerce has fostered an interconnected technological network involving various third-party entities such as payment gateways, ERP systems, CRM systems, billers, web services, and custom solutions [27][28]. They exchange vital operational data, including inventory status, billing data, orders information and more.

1) Types of E-commerce Integrations: To better understand e-commerce integrations, it's crucial to consider their directionality, distinguishing between inbound and outbound integrations [29] [30].

- Inbound Integrations: SaaS-based e-commerce platforms [31] usually offer an integration layer based on Application Programming Interfaces (APIs). These APIs, typically RESTful web services [32][33], are exposed for third-party consumption. They are provided "out of the box," ready to be used by external requesters or legacy systems such as ERPs.
- Outbound Integrations: These emanate from ecommerce platforms to an external entity and are usually executed through webhooks. These triggers send detailed order information to third-party entities such as the ERP system.

2) The Role of AI in ECC and Third-Party Integrations: As e-commerce evolves, secure and efficient third-party integrations are essential. ECC maintains data security and integrity across these integrations [34]. AI techniques optimize ECC parameters, boosting transaction speed, data security, and overall user experience, offering a competitive edge in e-commerce operations.

# D. Pre-Quantum Developments in ECC Optimization

The advent of quantum computing ushers in a new era with its potential to solve complex problems more efficiently than classical computers [35]. However, the implications of this quantum leap for Elliptic Curve Cryptography (ECC) and its parameter optimization using AI algorithms remain largely speculative, as quantum computing is yet to become mainstream. The pre-quantum era, thus, serves as the current framework within which ECC optimization techniques are developed and implemented, focusing on the capabilities of classical computing.

#### III. MATERIALS AND METHODS

This section highlights our research methodology, focusing on the ECC parameters to optimize and the criteria for the evaluation of AI techniques.

#### A. ECC Optimization Parameters

Elliptic Curve Cryptography parameters play distinctive roles, and they can be carefully tuned to improve ECC without sacrificing security. The parameters that will be analyzed for this study are as follows:

- 1) Choice of Elliptic Curve: The curve's equation  $E: y^2 = x^3 + ax + b$  and specific constants a and b (curve coefficients) determine the system's efficiency and security.
- 2) Field Size: Represented by a prime number (p), the field size affects security and computational load. Larger fields enhance security but need careful balancing with efficiency.
- 3) Generator point G: The method used for representing points (x, y) on the curve affects computation speed.
- 4) Scalar Multiplication: Techniques like the Montgomery ladder [36] or sliding window method [37] enhance ECC operations. The operation Q = kP, where P is a point on the curve and k is scalar, can be optimized for efficiency.
- 5) Group Order n: This represents the number of points on the elliptic curve and plays a vital role in the security of the ECC system.
- 6) Cofactor h: The ratio between the number of points on the curve and the group order n. It's essential in defining the subgroup that is used for cryptographic purposes.

The parameters mentioned above represent only a fraction of the many that can be considered [1] – [11]. Other aspects, such as Hash Function, Pairing Function, Random Number Generation, protocol parameters, use of special curves, batch operations, endomorphism  $(\phi:E\to E)$ , parallelism, efficient arithmetic libraries, hardware acceleration, and more, will not be discussed to maintain the focus of the study.

#### B. ECC Optimization Criteria

The efficiency and effectiveness, collectively referred to as the efficacy, of the selected AI algorithms in optimizing the ECC parameters, are assessed based on multiple criteria acknowledged as vital evaluation measures by the broader research community. These criteria encompass various aspects that together represent the complete performance of ECC. Below, we outline these criteria:

- 1) Evaluation of the AI Algorithms (efficiency):
- a) Performance: Speed, convergence rate, computational time.
- b) Flexibility: Ability to adapt to different problems or changes in the landscape.
- c) Robustness: Sensitivity to initial conditions, parameter settings, and noise.
- *d) Scalability:* Ability to handle increasing complexity or problem size.

- e) Comparability: Fairness and alignment in comparing the two algorithms.
- 2) Evaluation of the ECC Parameters Generated (effectiveness):
- a) Security: Resistance against attacks, adherence to cryptographic best practices.
- b) Optimality: How close the parameters are to the theoretical best solution.
- c) Generalization: Effectiveness across different curve configurations and real-world scenarios.
- d) Validity: Compliance with mathematical and cryptographic requirements, such as avoiding singular or anomalous curves.
- e) Practicality: Consideration of real-world applications, computational performance, and compatibility with existing systems.

The two aspects of efficiency and effectiveness, are interconnected in efficacy but evaluate different dimensions of the problem. Efficiency focuses on the algorithms themselves and how they perform as optimization techniques [38] - [43], while effectiveness concentrates on the quality and characteristics of the ECC parameters they produce [1] - [11].

# IV. SIMULATION ENVIRONMENT DESIGN AND IMPLEMENTATION

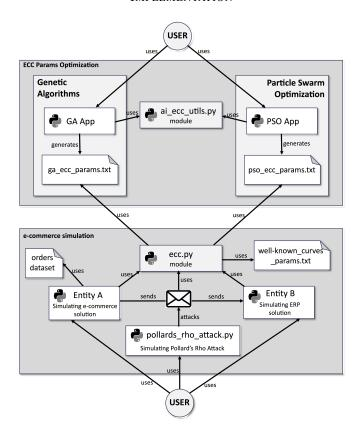


Fig. 1. A high-level diagram of the environment's architecture

The implementation of our simulation consists of an environment of applications and software modules (hereafter referred to as components), built using the Python programming language. These are divided into two main groups: "ECC Params Optimization" and "e-commerce Simulation".

All the source code is available at: github.com/cftellezc/GA\_PSO\_ECC\_parameter\_Optimization

The components of our simulation environment are described in more detail below.

#### A. ECC params optimization group

1) Genetic Algorithm: The GA.py script or GA App, employs the DEAP (Distributed Evolutionary Algorithms in Python) library to implement a genetic algorithm for ECC parameter optimization. It initiates a population of individuals, where each individual is a list representing potential elliptic curve parameters in ECC. This parameters are the constants a and b, the prime number p, the generator point G representing points (x,y), the group order n and the cofactor h. Through iterative genetic operations like selection, crossover, and mutation, new generations of individuals are produced.

The script uses a custom mutation function that receives the individual, an independent probability *indpb* (the chance of each attribute to be mutated), and the mutation rate, all of this to mutate the individuals generating prime numbers or perturbing parameters using a Gaussian distribution as follows:

# Algorithm 1 Custom Mutation Function

```
1: function CUSTOMMUTATION(individual, indpb, muta-
   tion_rate)
       degree_of_mutation \leftarrow 5
2:
       if mutation_rate > 0.5 then
3:
            degree of mutation \leftarrow 10
4:
 5:
            degree\_of\_mutation \leftarrow 2
6:
       end if
7:
       if random value between 0 and 1 < mutation_rate then
8:
           for i = 0 to length of individual -1 do
9:
               if random value between 0 and 1 < \text{indpb then}
10:
                   if i = 2 then
11:
                       individual[i] \leftarrow generate prime number
12:
   for p
                   else if individual[i] is a tuple then
13:
                       individual[i] \leftarrow find generator point us-
14:
   ing individual[0], individual[1], individual[2]
                   else
15:
                       individual[i]
                                               individual[i]
16:
   round(value from Gaussian distribution with mean 0
   and standard deviation degree_of_mutation)
                   end if
17:
               end if
18:
            end for
19:
       end if
20:
       return individual,
22: end function
```

The script defines several global constants that control the behavior of the genetic algorithm:

TABLE I. GENETIC ALGORITHM CONSTANTS

Constant	Value	Description
POP_SIZE	500	Population size
CXPB	0.5	Crossover probability
MUTPB	0.2	Mutation probability
NGEN	40	Number of generations
MULTIPARENT_CXPB	0.1	Multi-parent crossover probability
ELITISM_RATE	0.1	Elitism rate

They were set up and tuned for better performance using some techniques like grid search. They can be adjusted to tune the performance of the algorithm.

Executed as the main module, the script's primary function initializes the population, assesses their fitness, and enters a loop for generating and evaluating new individuals over a specified number of generations (*NGEN*) as follows:

# Algorithm 2 Main Genetic Algorithm

```
1: Initialize: pop \leftarrow toolbox.population()
2: for all individual in pop do
       Evaluate fitness and assign to individual
4: end for
5: Initialize: elitism number
                                          round(len(pop) \times
   ELITISM_RATE)
6: mutation\_rate \leftarrow MUTPB
7: for g = 0 to NGEN - 1 do
       Log: Starting Generation: q + 1
9.
       elites \leftarrow select top individuals from pop
       offspring \leftarrow select next generation from pop
10:
       Clone: offspring
11:
       for i = 0 to len(offspring) - 3 step 3 do
12:
           Apply three-point crossover if random() <
13:
   MULTIPARENT\_CXPB
       end for
14:
       for all pair child1, child2 in offspring do
15:
           Apply crossover to child1, child2 if random() <
16:
   CXPB
       end for
17:
       for all mutant in offspring do
18:
           mutate mutant with rate mutation_rate
19:
20:
       end for
       Evaluate and set fitness of invalid individuals
21:
       offspring \leftarrow offspring + elites
22:
       pop \leftarrow offspring
23:
24: end for
```

Summarizing, we initialize the mutation degree utilizing the standard deviation of a Gaussian distribution, and adjusting it according to the *mutation\_rate*. This procedure entails creating random floats to determine the probability of mutation, which is influenced by both the mutation and *indpb* rates.

Individual parameters are subject to potential mutation, adhering to unique criteria for distinct cases: the third parameter (p) entails deriving a fresh prime number utilizing the  $BITS\_PRIME\_SIZE$  constant — currently set to 256 bits — from the  $ai\_ecc\_utils.py$  module. Tuple parameters representing generator points (G) necessitate fabricating a new point using the prevailing values of a, b, and p.

The remaining parameters (a and b) undergo modifications

through Gaussian perturbations, with an imperative to retain integer attributes facilitated by the round function. This mechanism ensures compatibility with DEAP, expecting mutated individuals to be returned as single-item tuples.

The script uses tournament selection and two-point crossover from the DEAP library. It also implements elitism, ensuring that the best individuals from each generation are carried over to the next.

The script evaluates the fitness of the individuals using a function from the *ai\_ecc\_utils.py* module (which will be explained later), which calculates the fitness based on the ECC parameters represented by the individual. The script logs the progress of the genetic algorithm, including the statistics of each generation and the best individual from the final generation.

In the context of *ECC*, the individuals in the population represent different elliptic curves, and the fitness function assesses how well they meet the desired criteria. The genetic algorithm identifies the best-fitting elliptic curve and generates a file named *ga\_ecc\_params.txt*, containing the optimal parameters for *ECC* optimization.

2) Particle Swarm Optimization: The PSO.py module or PSO App, uses a Particle Swarm Optimization (PSO) algorithm to fine-tune ECC parameters. It initializes particles, where each particle is a list representing potential elliptic curve parameters in ECC, updates their velocities and positions, evaluates fitness, and identifies the best ECC parameter set through the optimal particle. The ECC parameters are the same as those assessed in GA: (a, b, p, G, n, h).

# Algorithm 3 Update Velocity of a Particle

```
1: procedure UPDATEVEL(part, vel, best_part, glob_best_part, iter,
     max_iter)
 2:
          new\_vel \leftarrow []
 3.
          w_{\text{max}} \leftarrow 0.9
 4:
          w_{\min} \leftarrow 0.4
          w_{\min} \leftarrow 0.1
w \leftarrow w_{\max} - (w_{\max} - w_{\min}) \cdot \frac{\text{iter}}{\text{max\_iter}}
 5:
          for i = 0 to len(part) -1 do
 6:
               v \leftarrow \text{vel}[i]
 7:
 8.
               r1, r2 \leftarrow \text{random}(0, 1)
               if i = 3 then
 9:
10:
                    cog \leftarrow calc\_cog(best\_part[i], part[i], r1)
                    soc \leftarrow calc\_soc(glob\_best\_part[i], part[i], r2)
11:
                    if is_{tuple}(v) then
12:
13:
                         new_v \leftarrow calc_new_v_tuple(v, w, cog, soc)
14:
                         new_v \leftarrow calc_new_v(cog, soc)
15:
                    end if
16:
17:
                    coq \leftarrow C1 \cdot r1 \cdot (best\_part[i] - part[i])
18:
19.
                    soc \leftarrow C2 \cdot r2 \cdot (glob\_best\_part[i] - part[i])
                    new\_v \leftarrow w \cdot v + cog + soc
20:
                    if i \neq 3 then
21:
22:
                         new \ v \leftarrow abs(new \ v)
                    end if
23:
               end if
24:
               Append new\_v to new\_vel
25:
26:
          end for
          return new_vel
28: end procedure
```

The *update\_velocity* function calculates the new velocity

of a particle. It balances global and local exploration using a dynamic inertia weight that linearly decreases from 0.9 to 0.4 over iterations. Two components contribute to the velocity: a cognitive component based on the particle's best-known position C1, and a social component based on the swarm's best-known position C2. Special handling is done for the generator point of the elliptic curve.

The *update\_position* function calculates the new position of a particle based on its velocity. It ensures that coordinates remain positive and integers, and specific attention is given to update the generator point. It also makes use of the external utility functions from *ai\_ecc\_utils.py* to update the prime number and generator point.

# Algorithm 4 Update Position of a Particle

```
1: procedure UPDATEPOSITION(particle, velocity)
         new particle \leftarrow empty list
         for i = 0 to len(particle) -1 do
 3:
 4:
             p \leftarrow \mathsf{particle}[i]
             v \leftarrow \text{velocity}[i]
 5:
             if i = 3 then
 6:
                  new_p \leftarrow tuple(|int (round(p_i + v_i))| for p_i, v_i
    in zip(p[:2], v[:2])
 8:
 9:
                 \text{new}_p \leftarrow |\text{int} (\text{round}(p+v))|
10:
             end if
             Append new_p to new_particle
11:
         end for
12:
         new particle[2] \leftarrow ai ecc utils.get prime for p()
13:
         a, b, p \leftarrow new particle[:3]
14:
         new particle[3] \leftarrow ai ecc utils.find generator point(a,
15:
    b, p)
         return new_particle
16:
17: end procedure
```

The script specifies several global constants that regulate how the Particle Swarm Optimization algorithm behaves:

TABLE II. PARTICLE SWARM OPTIMIZATION CONSTANTS

Constant	Value	Description
SWARM_SIZE	500	Number of particles in the swarm
MAX_ITERATIONS	40	Maximum number of iterations
C1	1.0	Cognitive parameter (influence of particle's best-known position)
C2	2.5	Social parameter (influence of swarm's best-known position)
MAX_ITERATIONS_ WITHOUT_ IMPROVEMENT	20	Used for an early stopping feature

The implementation includes a parameter grid for tuning the PSO constants.

The *main function* initializes the swarm of particles, their velocities, and their best-known positions. Global best-known positions are also identified. The *main loop* iterates through the swarm, updating velocities and positions using the previously defined functions. Fitness is evaluated for each particle using the same fitness function from the *ai\_ecc\_utils.py* module that is used by *GA.py* (which will be explained later), and best-known positions are updated as necessary. If there is no improvement in global best fitness for 20 iterations, the algorithm

stops early, and at the end, statistics regarding fitness values are calculated and printed. The best particle is selected, and its details are printed and written to the pso\_ecc\_params.txt file.

- 3) ga\_ecc\_params.txt: This file contains the best parameters found by the Genetic Algorithm (GA) for ECC parameter optimization.
- 4) pso ecc params.txt: Represents the file with the best ECC parameters found by the Particle Swarm Optimization (PSO) technique.
- 5) ai\_ecc\_utils.py: It is a utility module that aids AI algorithms like GA and PSO in the process of ECC parameter optimization. The module's primary purpose is to facilitate the creation of elliptic curves and their associated parameters.

Algorithm 5 Elliptic Curve Parameter Generation

```
1: procedure GENERATE CURVE
        signal.signal(signal.SIGALRM, handler)
 2.
        while True do
 3:
            p \leftarrow \text{get\_prime\_for\_p}()
 4:
            while True do
 5:
                logging.info("a, b generation")
 6:
                a \leftarrow \text{random.randint}(0, p-1)
 7:
                b \leftarrow \text{random.randint}(0, p-1)
 8:
                if (4 \cdot a^3 + 27 \cdot b^2) \mod p
    not is_singular(a, b, p) then
                    break
10:
                end if
11:
12:
            end while
13:
            trv:
            signal.alarm(TIMEOUT_SECONDS)
14:
            G \leftarrow \text{find\_generator\_point}(a, b, p)
15:
            logging.info("G:",\tilde{G})
16:
            signal.alarm(0)
17:
            break
18:
            except NoGeneratorPointException, TimeoutError:
19:
            continue
20:
        end while
21:
        n \leftarrow p-1
22:
        h \leftarrow 1
23:
        return (a, b, p, G, n, h)
24:
25: end procedure
26: procedure GET_PRIME_FOR_P
        return getPrime(BITS_PRIME_SIZE)
27:
28: end procedure
29: procedure IS_SINGULAR(a, b, p)
        discriminant \leftarrow (4 \cdot a^3 + 27 \cdot b^2) \mod p
30:
        return discriminant == 0
31:
32: end procedure
33: procedure FIND_GENERATOR_POINT(a, b, p)
        for x in 0 to p-1 do
34:
            rhs \leftarrow (x^3 + a \cdot x + b) \mod p
35:
            if legendre_symbol(rhs, p) == 1 then
36:
37:
                y \leftarrow \text{tonelli\_shanks}(\text{rhs}, p)
38:
                return (x, y)
            end if
39:
        end for
40:
        raise NoGeneratorPointException
41.
42: end procedure
```

It includes functions for generating prime numbers and

finding generator points on the elliptic curve using mathematical functions, such as the Legendre symbol and Tonelli-Shanks algorithm [44].

```
Algorithm 6 Legendre Symbol and Tonelli-Shanks Algorithm
```

```
1: procedure LEGENDRE SYMBOL(a, p)
         ls \leftarrow pow(a, (p-1) \div 2, p)
         return -1 if ls == p - 1 else ls
 4: end procedure
 5: procedure TONELLI_SHANKS(n, p)
         assert legendre symbol(n, p)
    1,"n is not a quadratic residue modulo p"
7:
         q \leftarrow p - 1
         s \leftarrow 0
 8:
 9:
         while q \mod 2 == 0 do
10:
             q \div = 2
11:
             s \leftarrow s + 1
12:
         end while
13:
         if s == 1 then
             return pow(n, (p+1) \div 4, p)
14:
         end if
15:
         for z from 2 to p-1 do
16:
             if legendre_symbol(z, p) == -1 then
17:
                  break
18:
             end if
19:
         end for
20:
21:
         m \leftarrow s
22:
         c \leftarrow \text{pow}(z, q, p)
23:
         t \leftarrow pow(n, q, p)
24:
         r \leftarrow \text{pow}(n, (q+1) \div 2, p)
25:
         while t \neq 1 do
             i \leftarrow 0
26:
27:
             t_i \leftarrow t
             while t_i \neq 1 do
28:
                  t_i \leftarrow \mathsf{pow}(t_i, 2, p)
29:
                  i \leftarrow i + 1
30:
             end while
31:
             b \leftarrow \text{pow}(c, 2^{m-i-1}, p)
32:
             r \leftarrow r \cdot b \mod p
33:
             t \leftarrow t \cdot b \cdot b \mod p
34.
35:
             c \leftarrow b \cdot b \mod p
             m \leftarrow i
36:
37:
         end while
         return r
39: end procedure
```

The module validates ECC parameters, checking cofactor, prime p, point validity, handling generator point exceptions, matching order and cofactor, and confirming non-singular, anomalous, or supersingular characteristics [45].

The module also implements Pollard's rho attack [45] to evaluate the security of the generated ECC parameters. It employs functions to add two points on an elliptic curve, apply the "double and add" method for point multiplication, and check if a point is "distinguished" by having t trailing zeros in its x-coordinate.

Lastly, the ai\_ecc\_utils.py module calculates the fitness function, incorporating all the elliptic curve validations. It evaluates the fitness of a candidate, whether an "individual" in the GA population or a "particle" in the PSO swarm.

#### Algorithm 7 Validation and Properties of Elliptic Curve

```
1: procedure VALIDATE_CURVE(a, b, p, G, n, h)
       if h < 1 then
2:
           log "The cofactor h is less than 1, which makes it
3:
    invalid."
           return False
4:
       end if
5:
       if p == 0 then
 6:
           log "The prime p can't be zero."
 7:
           return False
8:
       end if
 9:
       if len(G) == 2 then
10:
           x, y \leftarrow G
11:
           if (y \cdot y - x \cdot x \cdot x - a \cdot x - b) \mod p \neq 0 then
12:
               log "The point G is not on the curve!"
13:
               return False
14:
           end if
15:
           field \leftarrow SubGroup with (p, G, n, h)
16:
17:
           if No generator point in field then
               log "No generator point found!"
18:
               return False
19:
           end if
20:
                                                    (a, b, field,
21:
           curve
                                Curve
                                           with
    "random_curve")
22:
           log "Invalid generator point provided. Skipping
23:
    curve creation."
           return False
24:
       end if
25:
26:
       order \leftarrow n
       if h \neq field.h then
27:
           log "The cofactor does not match the expected
28:
    cofactor!'
           return False
29.
       end if
30:
       if IS\_SINGULAR(a, b, p) then
31:
           log "The curve is singular!"
32:
           return False
33.
34:
       end if
       if IS\_ANOMALOUS(p, order) then
35:
           log "The curve is anomalous!"
36:
           return False
37:
       end if
38:
39:
       if IS\_SUPERSINGULAR(p, order) then
40:
           log "The curve is supersingular!"
41:
           return False
       end if
42.
       return True
43:
44: end procedure
   procedure IS_SINGULAR(a, b, p)
45:
       discriminant \leftarrow (4 \cdot a^3 + 27 \cdot b^2) \mod p
46
47:
        return discriminant == 0
48: end procedure
   procedure IS_ANOMALOUS(p, n)
49.
       return p == n
50:
   end procedure
   procedure IS_SUPERSINGULAR(p, n)
       if p \in [2,3] or not isprime(p) then
53:
54:
           return False
55.
       end if
56:
       return (p+1-n) \mod p == 0
```

57: end procedure

## Algorithm 8 Pollard's Rho Attack on an Elliptic Curve

```
1: function P RHO ATTACK(G, a, b, p, order, t, max iter)
         Q_a, Q_b \leftarrow G, G
 3:
         a, b \leftarrow 0, 0
         power_of_two \leftarrow 1
 4:
         iterations \leftarrow 0
 5:
         while iterations < max_iterations do
 6:
             for in range(power of two) do
 7:
                  i \leftarrow Q_a[0] \mod 3
 8:
                  if i = 0 then
 9:
                       Q_a \leftarrow \text{add\_points}(Q_a, G, a, p)
10:
                       a \leftarrow (a+1) \mod \text{order}
11:
                  else if i = 1 then
12:
                       Q_a \leftarrow \text{double\_and\_add}(2, Q_a, a, p)
13:
                       a \leftarrow (2 \cdot a) \mod \text{order}
14:
15:
                       Q_a \leftarrow \text{double\_and\_add}(2, Q_a, a, p)
16:
                       a \leftarrow (2 \cdot a) \mod \text{order}
17:
                       Q_a \leftarrow \text{add\_points}(Q_a, G, a, p)
18:
                       a \leftarrow (a+1) \mod \text{order}
19:
                  end if
20:
                  if is_distinguished(Q_a, t) then
21:
                       return a, Q_a
22:
23:
                  end if
             end for
24:
             for \_ in range(2) do
25:
                  Repeat the same steps for Q_b
26:
27:
                   , but twice per iteration
28:
             end for
29:
             iterations \leftarrow iterations + 1
             if Q_a = Q_b then
30:
                  power_of_two \leftarrow power_of_two \times 2
31:
32:
                  Q_b \leftarrow Q_a
                  b \leftarrow a
33:
             end if
34:
35:
         end while
         logging.info("No collision found within the)
36:
         specified maximum number of iterations.")
37:
         return None
38:
39: end function
```

# **Algorithm 9** Function to evaluate the fitness of a candidate in GA or PSO

```
1: function EVALUATE(candidate)
            Extract a, b, p, G, n, h from candidate
 3:
           if not VALIDATE_CURVE(a, b, p, G, n, h) then
 4:
                return 0
 5:
           end if
           expected\_order \leftarrow p + 1 - 2 \cdot \sqrt{p}
 6:
           \begin{array}{l} upper\_bound \leftarrow expected\_order + 2 \cdot \sqrt{p} \\ hasse\_score \leftarrow \max\left(0, \frac{upper\_bound - |n-expected\_order|}{upper\_bound - lower\_bound}\right) \\ start\_time \leftarrow current\_time \\ \end{array}
 7:
           start\_time \leftarrow \text{current time}
10:
           rho\_attack\_result \leftarrow P\_RHO\_ATTACK(G, a, b, p, expected\_order)
           execution\_time \leftarrow current \ time - start\_time
11:
12:
           max\_time \leftarrow 10.0, min\_time \leftarrow 0.1
           execution\_score \leftarrow \max\left(0, \min\left(1, \frac{execution\_time - min\_time}{max\_time - min\_time}\right)\right)
13:
           attack\_resistance\_score \leftarrow 1 if rho\_attack\_result is None
14:
            fitness \leftarrow 0.4 \cdot \log(n) + 0.2 \cdot hasse\_score \cdot \log(n) + 0.2 \cdot log(n)
      execution\_score + 0.2 \cdot attack\_resistance\_score
            return fitness
17: end function
```

The fitness function extracts the elliptic curve parameters (a,b,p,G,n,h). Curve Validation checks if the parameters form a valid curve, returning a fitness of 0 if not. The expected order of the curve is calculated, checks Hasse's theorem bounds [44] and the Hasse score is computed to evaluate how close the actual order is to the expected. Pollard's Rho Attack is attempted, with a longer execution time indicating higher resistance. An Attack Resistance Score is assigned. The Final Fitness Calculation includes 40% weight to the natural logarithm of the curve's order, 20% to the Hasse score (weighted by the logarithm of the order), 20% to the execution time score of the attack, and 20% to the resistance score. The cumulative fitness score is returned, reflecting the candidate's elliptic curve suitability.

These are several global constants that are defined for  $ai\_ecc\_utils.py$  module:

TABLE III. AI\_ECC\_UTILS.PY MODULE CONSTANTS

Constant	Value	Description
BITS_PRIME_SIZE	256	Size of the prime in bits. Generates a n-bit prime number
POLLARDS_RHO_TRIALS	20	Number of trials for the Pollard's Rho function
POLLARDS_RHO_ MAX_ITER	10**2	Maximum iterations for each trial in the Pollard's Rho function

This module is designed to be used in conjunction with other modules that implement bio-inspired algorithms, such as PSO and GA, and given how it was designed, other AI algorithms that are capable of optimizing elliptical curves may use it in the future.

#### B. E-commerce Simulation group

1) well-known\_curves\_params.txt: Represents parameters for standard elliptic curves used in cryptography, such as secp256k1 and brainpoolP256r1 [46].

2) ecc.py: This utility module includes classes and functions for elliptic curve cryptography. A key function reads ECC parameters from files like ga\_ecc\_params.txt, pso\_ecc\_params.txt, secp256k1.txt, or brainpoolP256r1.txt (the latter two as well-known\_curves\_params.txt), creating a structured set of parameters to be used in the e-commerce simulation.

The *ecc.py* module has support functions like *ec\_addition* for adding points on an elliptic curve, and *ec\_scalar\_multiplication* for multiplying a point by a scalar using the double-and-add method.

These utility functions facilitate key generation by creating a random private key, an integer within the range [1, n-1], and producing the corresponding public key, which is computed by multiplying the base point G by the private key.

Additionally, within the *ecc.py* module, the functions *ec\_addition* and *ec\_scalar\_multiplication* are utilized to encrypt and decrypt messages.

Lastly, *ecc.py* uses the *hmac* Python library to generate and verify a Hash-based Message Authentication Code (HMAC) for a given message and key, ensuring the integrity and authenticity of messages.

# **Algorithm 10** Initialization of ECC Parameters

```
1: function INITIALIZE PARAMS(option)
       Select filename based on option:
       if option = "1" then
3:
4:
           filename \leftarrow "ga\_ecc\_params.txt"
       else if option = "2" then
5:
           filename \gets "pso\_ecc\_params.txt"
6:
       else if option = "3" then
7:
8:
           filename \leftarrow "secp256k1.txt"
       else if option = "4" then
9:
           filename \leftarrow "brainpoolP256r1.txt"
10:
       else
11:
           filename \leftarrow "secp256k1.txt"
                                                      12:
       end if
13:
       Open filename for reading as f
14:
15:
       Initialize params_dict as an empty dictionary
       for each line in f do
16:
           Split line into key, value and store in
17:
   params\_dict
18:
           Convert value to integer
19:
       end for
20:
       Extract
                   parameters
                                  p, a, b, G_x, G_y, n, h
                                                          from
   params\_dict
       G \leftarrow \text{ECPoint}(G_x, G_y)
21:
       return ECCParameters (p, a, b, G, n, h)
23: end function
```

#### Algorithm 11 Point Addition and Scalar Multiplication

```
1: function EC_ADDITION(P, Q, p)
        if P is None or inf then return Q
 2:
 3:
 4:
        if Q is None or inf then return P
 5:
        end if
 6:
        if P.x = Q.x then
            if P.y = -Q.y \mod p then return EC-
    Point(None, None)
    Infinity
 8:
            m \leftarrow (3P.x^2 + a) \cdot (2P.y)^{-1} \mod p
 9:
10:
            m \leftarrow (Q.y - P.y) \cdot (Q.x - P.x)^{-1} \mod p
11:
12:
        x \leftarrow m^2 - P.x - Q.x \mod p
13:
        y \leftarrow m(P.x - x) - P.y \mod p return ECPoint(x, y)
15: end function
16: function EC_SCALAR_MUL.(P, s, p)
17:
        r \leftarrow \text{ECPoint}(\text{None}, \text{None})
        c \leftarrow P
18:
        while s do
19:
            if s\&1 then
20:
                r \leftarrow \text{ is None } ? c : \text{ec\_addition}(r, c, p)
21:
            end if
22.
            c \leftarrow \text{ec} \ \text{addition}(c, c, p)
23:
            s >>= 1
24:
        end while
25:
26:
        Print r.x, r.y return r
27: end function
```

#### Algorithm 12 Private and Public Key Generation

```
1: function GENERATE_PRIVATE_KEY(params)
2: return randbelow(params.n-1)
3: end function
4: function GENERATE_PUBLIC_KEY(private_key, params)
5: result \leftarrow \text{ec\_scalar\_multiplication}(\text{params.}G,
6: private_key, params)
7: return result
8: end function
```

#### Algorithm 13 ECC Encryption and Decryption

```
1: function ENCRYPT_MESSAGE(message, public_key, params)
       if not is_valid_point(public_key, params) then
2:
           raise ValueError("Public key is not a valid point
3.
   on the elliptic curve")
       end if
4:
       k \leftarrow \text{generate\_private\_key(params)}
5:
       if not is_valid_scalar(k, params) then
 6:
           raise ValueError("Invalid scalar value")
 7:
8.
       C1 \leftarrow \text{ec\_scalar\_multiplication(params}.G, k, \text{params})
 9.
10:
       C2 \leftarrow \text{ec\_scalar\_multiplication(public\_key}, k, \text{params})
       message\_bytes \leftarrow message.encode('utf - 8')
11:
       encrypted_message \leftarrow []
12:
       for byte in message_bytes do
13:
14:
           if C2.x is None then
               raise ValueError("Encryption failed: kQ re-
15:
   sulted in the point at infinity")
           end if
16:
17:
           encrypted_byte \leftarrow byte \oplus (C2.x\&0xFF)
           encrypted_message.append(encrypted_byte)
18:
19:
       end for
       return C1, encrypted_message
20:
21: end function
22: function DECRYPT MESSAGE(C1, encrypted message,)
          private_key, params)
                                       23.
       C2 \leftarrow \text{ec} scalar multiplication(C1, private key, params)
24:
                                     > Catch block starts here
25:
       print(f"An error
26:
                              occurred
                                         during decryption:
    \{str(e)\}")
27:
       return None
28:
                                     decrypted_message_bytes \leftarrow bytearray()
29:
       for encrypted_byte in encrypted_message do
30:
31:
           byte \leftarrow encrypted_byte \oplus (C2.x\&0xFF)
           decrypted_message_bytes.append(byte)
32.
       end for
33:
       decrypted_message
34.
   decrypted_message_bytes.decode('utf - 8')
       return decrypted message
35:
                                        37: end function
```

- 3) **Orders dataset:** This e-commerce dataset includes invoices generated by an authorized online retailer [47]. These have been pre-processed and curated as orders for practical simulation purposes, converting them into order data. This data feeds *Entity A* and is then sent to *Entity B* in the e-commerce simulation.
- 4) EntityA.py: This component emulates an e-commerce solution, and communicates with a simulated ERP server (EntityB.py) via Elliptic Curve Cryptography (ECC). It includes functionalities for server connections, ECC parameters, key management, order message generation, and transaction handling. The system reads data from a spreadsheet file (Orders dataset), encrypts messages with ECC and HMAC using the module ecc.py, sends them to the ERP server, and employs Elliptic Curve Diffie-Hellman (ECDH) for key agreement.

# Algorithm 14 Main Function Procedure for Entity A

- 1: procedure MAIN
- 2: Initialize ServerConnection with server URL
- 3: Initialize ECCParams with ServerConnection
- 4: Request ECC parameters from server
- 5: Initialize ECCKeys with ECC parameters
- 6: Generate ECC private and public keys
- 7: Initialize RetailMessage with MS Excel file path
- 8: Initialize TransactionManager with necessary objects
- 9: Run transactions until a predetermined end time
- 10: end procedure

5) EntityB.py: It is a simulated ERP server that interacts with the emulated e-commerce solution (EntityA.py) using Flask (Python web framework). It handles orders, key retrievals, initiates ECC and ECDH keys, and allows users to select the type of ECC parameters (such as GA, PSO, or well-known curves) to be used throughout the simulation. Functions for decrypting orders and verifying HMACs are included.

The ECC parameters employed in the simulation are selected by the user and loaded from the corresponding txt file. The *ecc.py* module handles all cryptographic operations throughout the process.

6) pollards\_rho\_attack.py: To evaluate the ECC parameters in the simulation, a component is designed to attack the communication between EntityA.py and EntityB.py. This Python script executes Pollard's rho attack [36][45] on the e-commerce simulation, employing the "tortoise and hare" technique to implement the attack logic. By leveraging multiprocessing for parallelization and handling collisions to determine the private key, it interacts with the ERP server (EntityB.py) to gather essential data such as the public key of the targeted entity. The script employs various methods like scalar multiplication and point addition on elliptic curve points to successfully carry out the attack.

It is important to note that within the *ai\_ecc\_utils.py* component, there is a function that leverages the logic of the Pollard's Rho attack to evaluate ECC parameters. While this function shares core mathematical principles with those found in *pollard\_rho\_attack.py*, their objectives differ significantly. Specifically, the function in the first code seeks to find collisions in points to assess the security of ECC and facilitate fitness calculation. The second code, however, aims

to find the private key. It carries additional logic to compute the private key from the collision, and employs the tortoise and hare approach, standard in Pollard's rho. Its goal is to attack the e-commerce scenario by finding the private key, a computationally challenging task. The following image is the UML sequence diagram illustrating the interaction between *Entity A* (the emulated ecommerce component) and *Entity B* (the emulated ERP server).

# **Algorithm 15** Pollard's Rho Attack on Elliptic Curve Cryptography

```
1: procedure P_RHO(init_value, G, public_key, params, manager_dic
        Print start message with init_value
 2.
 3:
        tortoise ← ec_scalar_multiplication(G, init_value, params)
 4:
        hare \leftarrow tortoise
 5:
        tortoise\_scalar \leftarrow hare\_scalar \leftarrow init\_value
        for i = 1 to 2 \times params.n + 1 do
 6:
            tortoise, \ tortoise\_scalar \leftarrow step(tortoise, \ tortoise\_scalar,
 7:
    G, public_key, params)
 8:
            hare, hare_scalar \(\leftarrow\) step(hare, hare_scalar, G, pub-
    lic_key, params)
 9:
            hare, hare_scalar \(\leftarrow\) step(hare, hare_scalar, G, pub-
    lic_key, params)
            if tortoise = hare and tortoise \neq None then
10:
11:
                scalar\_difference \leftarrow gmpy2.f\_mod((tortoise\_scalar -
    hare_scalar), params.n)
               if scalar\_difference = 0 then
12:
                   continue
13:
14:
                end if
15:
                scalar_difference_inverse
    gmpy2.invert(scalar_difference, params.n)
16:
               secret key ← gmpy2.f mod((scalar difference inverse
      hare_scalar), params.n)
               if ¬ manager_dict['found_flag'] then
17:
18:
                   manager_dict['found_flag'] ← True
19:
                   Print found secret key
20:
               end if
21:
               break
            end if
22.
23.
            if manager_dict['found_flag'] then
24:
               break
25:
            end if
        end for
26:
        Print result message
27.
28: end procedure
29: procedure STEP(point, scalar, G, public key, params)
        Define a function to move and update point and scalar
31:
        Handle different cases based on x-coordinate of point
32:
        return new point and corresponding scalar
33: end procedure
34: function GETECCPARAMSFROMSERVER
35:
        Retrieve ECC parameters from server
36: end function
37: function GetPublicKeyFromEntityB
38:
        Retrieve public key from Entity B
39: end function
40: procedure POLLARDSRHOATTACKONENTITYB(params)
41:
        Carry out Pollard's rho attack on Entity B in parallel
42: end procedure
    procedure MAIN
43:
44:
        Retrieve ECC parameters
        Initialize parameters
45.
46:
        Carry out Pollard's rho attack on Entity B
47: end procedure
48: if name = "main" then
        Call Main()
```

50: end if




Fig. 2. Interaction between  $Entity\ A$  (e-commerce) and  $Entity\ B$  (ERP server)

#### V. RESULTS, FINDINGS, AND ANALYSIS

To summarize our research findings, we divided the results into three stages. First, we ran the GA and PSO artificial intelligence algorithms. Next, we evaluated them within the e-commerce integration simulation. Finally, we compared the results between GA and PSO using the ECC Optimization Criteria detailed in earlier sections of this document.

#### A. Execution of AI algorithms for ECC optimization

Each run of the GA and PSO algorithms generates different ECC parameters. This is advantageous for implementation in e-commerce settings or any scenario requiring frequent ECC parameter changes. Despite these differences, fitness function values remain remarkably consistent across runs for both GA and PSO. Below are examples of results from each AI algorithm:

TABLE IV. GA RESULTS

Metric	Value
Attack	0
Min	0.0
Max	$3.0181340473967544 \times 10^{39}$
Avg	$3.012097779301965 \times 10^{39}$
Std	$1.3484001529034777 \times 10^{38}$
Best Individua	1 Parameters
Parameter a	25947842270905827897659128039154787816323007
	34210114062670831009467205143790
Parameter b	40136988609592599091657658786458099014083781
	12405024507582266685792215291693
Parameter p	11572021376927754423644537306382193581670144
	1977156565361337888165594796740319
Parameter G	0,72984392299942030530688653046720760764764
	296696688065665888683496380438139149
Parameter n	11572021376927754423644537306382193581670144
	1977156565361337888165594796740318
Parameter h	1

TABLE V. PSO RESULTS

Metric	Value		
Attack	0		
Min	73.92932346203426		
Max	$1.5946572521224025 \times 10^{39}$		
Avg	$3.189314504244805 \times 10^{36}$		
Std	$7.1243889397520655 \times 10^{37}$		
Best Particle P	Best Particle Parameters		
Parameter a	73916884511138539486074209032992425010519602		
	193355559340498379053138310070272		
Parameter b	18466552033214128305449972063322860268226711		
	9339355500319015917133211107328		
Parameter p	83920875675429201076002743705901489967077637		
	562817356440692877235699677907597		
Parameter G	2,52816158108397424543262331025570826905013		
	942926608742347720195343450586800572		
Parameter n	11577418207255264997910984803085607312498477		
	0867872005566907726709010164875264		
Parameter h	1		

As observed, both GA and PSO produce 256-BIT-based parameters, advantageous for security. However, the fitness function results appear superior in GA  $(3.0181340473967544 \times 10^{39})$  compared to PSO  $(1.5946572521224025 \times 10^{39})$ . The "Fitness Evolution" figures emphasize this distinction by showcasing a line graph that tracks the fitness progression over generations or iterations, highlighting the algorithm's convergence. In these graphs, the average fitness value for PSO seems to degrade over time, despite optimizing the Cognitive and Social parameters using grid search. Conversely, GA consistently refines its fitness function, demonstrating a more stable trend.

The subsequent charts illustrate these trends:

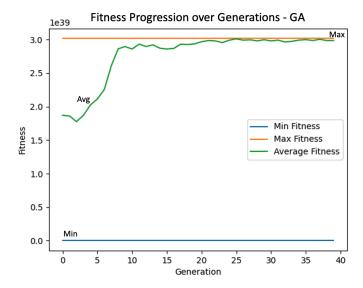


Fig. 3. Fitness Progression over Generations - GA



Fig. 4. Fitness Progression over Iterations - PSO

It's worth noting that both algorithms are utilizing the same fitness function. On the other hand, GA generates results much faster than PSO, even though PSO has a feature that allows for early stopping if there's no improvement in the global best fitness for 20 iterations. While GA completes its optimization task in roughly 2 minutes, PSO takes about 22 minutes to finish its task. The tests were conducted on a 2019 15-inch MacBook Pro with the following specifications: Processor: 2.3 GHz 8-Core Intel Core i9; RAM: 16 GB 2400 MHz DDR4; Graphics: Radeon Pro 560X 4 GB and Intel UHD Graphics 630 1536 MB.

#### B. Execution of e-commerce integration simulation

In the simulation testing the transmission of order information in third-party integrations, from the simulated ecommerce to the ERP, the results are promising for both GA and PSO when compared to well-known curves like secp256k1 and brainpoolP256r1. The speed of encrypting and decrypting messages was nearly identical among the four curve types, ranging from fractions of a second to less than 2 seconds. Moreover, a successful Pollard's Rho attack could not be executed in any scenario, given the computationally intensive task of determining the private key, even when the simulation ran for a week. This approach emphasizes frequent changes in ECC parameters. Compared to well-known curves, GA and PSO offer an advantage by utilizing novel curves without known values for attackers.

#### C. Comparison based on ECC Optimization Criteria

The table below displays the winning algorithm based on the acceptance criteria previously outlined in this paper:

TABLE VI. COMPARISON BETWEEN GA AND PSO

	Effic	riency
Criteria	Winning Algorithm	Justification
Performance	GA	Faster generation of ECC parameters.
Flexibility	GA	Consistent evolution of the fitness func-
		tion even when increasing the number of generations.
Robustness	GA	Greater tolerance to noise in initial constants definition.
Scalability	GA	Remains faster and more efficient even when increasing generations and paral- lelizing calculations.
Comparability	GA	Lower computational complexity.
Effectiveness		
Criteria	Winning Algorithm	Justification
Security	Both GA and PSO	Neither faced successful attacks in the e-commerce integration scenario. How- ever, during parameter generation, PSO experienced more successful attacks than GA when searching for point colli- sions.
Optimality	GA	Consistently closer to expected maximum values and showed improvement over time.
Generalization	Both GA and PSO	Quick in both encryption and decryption processes in the simulated scenario, and neither faced successful attacks.
Validity	Both GA and PSO	ECC parameters were free from singular or anomalous curves.
Practicality	GA	Superior in performance while being compatible with real-world existing systems.

Based on the previous table and the information in this section, Genetic Algorithms (GA) outperform Particle Swarm Optimization (PSO) in ECC parameter optimization, not just for third-party e-commerce integrations but also, in terms of efficiency, across any Elliptic Curve Cryptography scenario.

# VI. FUTURE IMPROVEMENTS AND KNOWN LIMITATIONS

Here are some areas we believe can be improved in the future:

#### A. Advanced Parameter Tuning

The current scripts employs grid search for fine-tuning the initial constants. Employing intricate parameter tuning techniques like random search, Bayesian optimization, or metaheuristic algorithms might pinpoint superior parameter values, enhancing the efficacy of the GA and PSO algorithms.

#### B. Parallelization

For PSO, the fitness evaluation along with position and velocity updates for individual particles can be executed concurrently, given their independence. Incorporating parallel processing could drastically curtail computational duration, particularly with larger swarms or increased iteration counts.

# C. Hybrid Algorithms

Merging PSO with alternative optimization algorithms can spawn a hybrid model that capitalizes on the strengths of each algorithm. For instance, integrating GA to evolve the swarm while utilizing PSO for refining solutions could augment solution quality and the robustness of the optimization.

#### D. Exploration of Alternative AI Techniques

In light of the promising results yielded by the GA and PSO algorithms in this research, it stands to reason that the exploration of alternative artificial intelligence techniques could further optimize ECC parameter generation. Leveraging the same fitness function and utility components established in this study would serve as a foundational bedrock for the integration of techniques such as deep learning, reinforcement learning, or swarm intelligence variations different from PSO, facilitating a seamless transition and a consistent basis for performance evaluation. Such endeavors could potentially unearth novel approaches that are more efficient, secure, and robust, pushing the boundaries of what can be achieved in cryptographic parameter optimization and ensuring a forward momentum in ECC security research.

#### E. Improved Fitness Function

The ai\_ecc\_utils.evaluate function, employed as the script's fitness function, ascertains the security of an elliptic curve. This function could undergo enhancement or be supplanted with an alternate fitness function to steer the PSO algorithm search more effectively. For instance, the fitness function might integrate additional security parameters or be tailored to prioritize specific elliptic curve types.

# F. Integrating Diverse Cryptographic Threat Evaluations

In the future, addressing diverse threats to elliptic curves beyond just Pollard's rho attack is crucial. With historical cryptographic vulnerabilities exposed by techniques like the Pohlig-Hellman method and Baby-step Giant-step [45], and the impending rise of quantum computing introducing threats like Shor's algorithm, modern ECC methods may be at risk [35]. Integrating and evaluating these varied attacks in the fitness function will be essential for fortified defenses.

#### G. Quantum Computing Implications

It's crucial to consider the advent of quantum computers and their potential impact on cryptographic algorithms [35]. As quantum computing technology evolves, both GA and PSO algorithms' performance and security measures need reevaluation to ensure they remain resilient against quantum threats.

#### VII. CONCLUSIONS

In light of our comprehensive research and systematic evaluation, it is clear that Genetic Algorithms (GA) are more efficient than Particle Swarm Optimization (PSO) in the optimization of Elliptic Curve Cryptography (ECC) parameters. This assertion is based on the adept fitness function we designed and utilized in our research. GA's superiority is evident in thirdparty e-commerce integrations. Both algorithms are robust, successfully withstanding attacks in e-commerce integration tests. Nevertheless, GA consistently delivers quicker and more reliable performance, integrating seamlessly with real-world systems. This benefit, along with its efficient evolution and rapid ECC parameter generation, underscores GA's dominance in this field. While PSO does offer distinct advantages, its potential is hampered by its relative inefficiency, especially regarding computational speed. Consequently, we strongly advise stakeholders aiming to optimize ECC parameters to prioritize the GA approach.

#### REFERENCES

- [1] N. Koblitz, "Elliptic Curve Cryptosystems," *Mathematics of Computation*, vol. 48, pp. 203-209, Jan 1987.
- [2] V. S. Miller, "Use of Elliptic Curves in Cryptography," in LNCS, Advances in Cryptology - CRYPTO '85: Proceedings, ed: Springer Berlin / Heidelberg, 1986, p. 417.
- [3] L. C. Washington, Elliptic Curves: Number Theory and Cryptography, 2nd ed, 2008.
- [4] Lenstra, Arjen & Verheul, Eric, "Selecting Cryptographic Key Sizes," Journal of Cryptology, vol. 14, pp. 255-293, 2001. https://doi.org/10.1007/s00145-001-0009-4.
- [5] I. Blake, G. Seroussi, and N. P. Smart, *Elliptic Curves in Cryptog-raphy*, LMS Lecture Notes 265, Cambridge University Press, 1999. https://doi.org/10.1017/CBO9781107360211.
- [6] D. Hankerson, A. Menezes, S. Vanstone, "Elliptic curve arithmetic," in *Guide to Elliptic Curve Cryptography*, Springer, New York, 2004. https://doi.org/10.1007/0-387-21846-7\_3.
- [7] Z. Liu, H. Seo, J. Großschädl, and H. Kim, "Efficient Implementation of NIST-Compliant Elliptic Curve Cryptography for 8-bit AVR-Based Sensor Nodes," *IEEE Transactions on Information Forensics and Security*, vol. 11, no. 7, pp. 1385-1397, July 2016. https://doi.org/10.1109/TIFS.2015.2491261.
- [8] M. Lochter, J. Merkle, J. Schmidt, and T. Schütze, "Requirements for Elliptic Curves for High-Assurance Applications," 2015.
- [9] S. R. Singh, A. K. Khan, and T. S. Singh, "On the performance of Elliptic Curve public cryptosystem," 2016 International Conference on Automatic Control and Dynamic Optimization Techniques (ICACDOT), Pune, India, 2016, pp. 24-29. https://doi.org/10.1109/ICACDOT.2016.7877545.
- [10] D. Kobrle and R. Lorencz, "Optimization of elliptic curve operations for ECM using double & add algorithm," 2015 Forth International Conference on e-Technologies and Networks for Development (ICeND), Lodz, Poland, 2015, pp. 1-4. https://doi.org/10.1109/ICeND.2015.7328534.
- [11] H. Lv, H. Li, J. Yi, and H. Lu, "Optimal implementation of elliptic curve cryptography," Proceedings of 2013 IEEE International Conference on Service Operations and Logistics, and Informatics, Dongguan, China, 2013, pp. 35-39. https://doi.org/10.1109/SOLI.2013.6611377.
- [12] T. Ribaric and S. Houghten, "Genetic programming for improved cryptanalysis of elliptic curve cryptosystems," 2017 IEEE Congress on Evolutionary Computation (CEC), Donostia, Spain, 2017, pp. 419-426. https://doi.org/10.1109/CEC.2017.7969342.
- [13] S. Selvi, M. Gobi, M. Kanchana, and S. Mary, "Hyper elliptic curve cryptography in multi cloud-security using DNA (genetic) techniques," 2017, pp. 934-939. https://doi.org/10.1109/ICCMC.2017.8282604.

- [14] P. Sethuraman, P. S. Tamizharasan, and K. Arputharaj, "Fuzzy Genetic Elliptic Curve Diffie Hellman Algorithm for Secured Communication in Networks," Wireless Pers Commun, vol. 105, pp. 993–1007, 2019. https://doi.org/10.1007/s11277-019-06132-4.
- [15] N. Chandnani and C. N. Khairnar, "A Novel Secure Data Aggregation in IoT using Particle Swarm Optimization Algorithm," 2018 International Conference on Advanced Computation and Telecommunication (ICACAT), Bhopal, India, 2018, pp. 1-6. https://doi.org/10.1109/ICACAT.2018.8933784.
- [16] Mullai, A. & Mani, K., "Enhancing the security in RSA and elliptic curve cryptography based on addition chain using simplified Swarm Optimization and Particle Swarm Optimization for mobile devices," *International Journal of Information Technology*, vol. 13, 2020. https://doi.org/10.1007/s41870-019-00413-8.
- [17] Kota, S., Padmanabhuni, V.N., Budda, K. et al., "Authentication and Encryption Using Modified Elliptic Curve Cryptography with Particle Swarm Optimization and Cuckoo Search Algorithm," J. Inst. Eng. India Ser. B, vol. 99, pp. 343–351, 2018. https://doi.org/10.1007/s40031-018-0324-x.
- [18] Holland, J. H., Adaptation in Natural and Artificial Systems: An Introductory Analysis with Applications to Biology, Control, and Artificial Intelligence, University of Michigan Press, 1975.
- [19] Eberhart, R., & Kennedy, J., "A new optimizer using particle swarm theory," in *Proceedings of the Sixth International Symposium on Micro Machine and Human Science*, pp. 39-43, Nagoya, Japan: IEEE, 1995.
- [20] Silambarasan, S., & Savitha Devi, M., "Hybrid Simulated Annealing with Lion Swarm Optimization Algorithm with Modified Elliptic Curve Cryptography for Secured Data Transmission Over Wireless Sensor Networks (WSN)," 2022.
- [21] Kirkpatrick, S., Gelatt, C. D., & Vecchi, M. P., "Optimization by Simulated Annealing," *Science*, vol. 220, no. 4598, pp. 671-680, 1983. https://doi.org/10.1126/science.220.4598.671.
- [22] M. Wang, G. Dai, H. Hu and L. Pen, "Selection of Security Elliptic Curve Based on Evolution Algorithm," 2009 International Conference on Computational Intelligence and Natural Computing, Wuhan, China, 2009, pp. 55-57. https://doi.org/10.1109/CINC.2009.205.
- [23] X. Zhou, "Elliptic Curves Cryptosystem Based Electronic Cash Scheme with Parameter Optimization," 2009 Pacific-Asia Conference on Knowledge Engineering and Software Engineering, Shenzhen, China, 2009, pp. 182-185. https://doi.org/10.1109/KESE.2009.55.
- [24] G. Vostrov and I. Dermenzhy, "The Concept of Machine Learning and Elliptic Curves United Approach in Solving of the Factorization Problem," 2019 XIth International Scientific and Practical Conference on Electronics and Information Technologies (ELIT), Lviv, Ukraine, 2019, pp. 87-91. https://doi.org/10.1109/ELIT.2019.8892318.
- [25] Laue, R., Huss, S.A., "Parallel Memory Architecture for Elliptic Curve Cryptography over GF(p) Aimed at Efficient FPGA Implementation," J Sign Process Syst Sign Image, vol. 51, pp. 39–55, 2008. https://doi.org/10.1007/s11265-007-0135-9.
- [26] N. Jayapandian, "Cloud Dynamic Scheduling for Multimedia Data Encryption Using Tabu Search Algorithm," Wirel. Pers. Commun., vol. 120, no. 3, pp. 2427–2447, Oct 2021. https://doi.org/10.1007/s11277-021-08562-5.
- [27] Bin, P., Tao, Z., & Yu, W., "The Integration Strategy of E-commerce Platform and ERP Based on Cooperative Application," 2010 International Conference on E-Business and E-Government, IEEE, 2010.
- [28] Krithika, L. B., Prabadevi, B., Deepa, N., & Bhavanasi, S., "Integration of E-Commerce System with Various ERP Tools," 2020 International Conference on Emerging Trends in Information Technology and Engineering (ic-ETITE), IEEE, 2020.
- [29] Kuno, H., Lemon, M., & Karp, A., "Transformational interactions for P2P e-commerce," Proceedings of the 35th Annual Hawaii International Conference on System Sciences, IEEE, 2002.
- [30] H. Wang and Q. Hu, "Research and Application of an Integration Platform for E-Commerce System Based on SOA," 2009 International Conference on Management of e-Commerce and e-Government, IEEE, 2009.
- [31] J. Daigler, S. Shen, P. Gillespie, M. Lowndes, A. Vasudevan, and Y. Dharmasthira, "Gartner Magic Quadrant for Digital Commerce," Aug. 2022. [Online]. Avail-

- able: https://www.gartner.com/en/documents/4017524 and https://greywolf.com/wp-content/uploads/2022/09/Magic-Quadrant-for-Digital-Commerce.pdf
- [32] A. Fujii, M. Nakayama, K. Tanaka, and K. Nagamura, "EDI support system over RESTful Web API," *IEEE 8th International Symposium on Intelligent Systems and Informatics*, IEEE, 2010.
- [33] N. Kulkarni, S. Kumar, K. Mani, and S. Padmanabhuni, "Web services: e-commerce partner integration," *IT Professional*, vol. 7, no. 2, IEEE, 2005.
- [34] G. Shen and X. Zheng, "Research on Implementation of Elliptic Curve Cryptosystem in E-Commerce," *Proceedings of the 2008 International Symposium on Electronic Commerce and Security*, IEEE, 2008.
- [35] H. Zhang, Z. Ji, H. Wang, and W. Wu, "Survey on quantum information security," *China Communications*, vol. 16, no. 10, Magazine Article, IEEE, 2019.
- [36] P. L. Montgomery, "Speeding the pollard and elliptic curve methods of factorization," *Math. Comput.*, vol. 48, pp. 243–264, 1987.
- [37] C. K. Koc, "Analysis of sliding window techniques for exponentiation," Computers and Mathematics with Applications, vol. 30, no. 10, pp. 17–24, Nov. 1995.
- [38] R. Tabbussum and A. Q. Dar, "Performance evaluation of artificial intelligence paradigms—artificial neural networks, fuzzy logic, and adaptive neuro-fuzzy inference system for flood prediction," *Environ Sci Pollut Res*, vol. 28, pp. 25265–25282, 2021. [Online]. Available: https://doi.org/10.1007/s11356-021-12410-1
- [39] Zhang, T., Xiao, W., & Hu, P. "Design of Online Learning Early Warning Model Based on Artificial Intelligence". Wireless Communications and Mobile Computing, 2022(1), 1-11. Hindawi. https://doi.org/10.1155/2022/3973665

- [40] A. He et al., "A Survey of Artificial Intelligence for Cognitive Radios," IEEE Transactions on Vehicular Technology, vol. 59, no. 4, pp. 1578-1592, May 2010, doi: 10.1109/TVT.2010.2043968.
- [41] R. Hamon, H. Junklewitz, and I. Sanchez, "Robustness and explainability of Artificial Intelligence," *Publ. Off. Eur. Union*, Luxembourg, 2020.
- [42] Y. Bengio, A. Courville, and P. Vincent, "Representation Learning: A Review and New Perspectives," *IEEE Transactions on Pattern Analysis* and Machine Intelligence, vol. 35, no. 8, pp. 1798-1828, Aug. 2013, doi: 10.1109/TPAMI.2013.50.
- [43] J. Demsar, "Statistical Comparisons of Classifiers over Multiple Data Sets," *Journal of Machine Learning Research*, vol. 7, pp. 1–30, 2006.
- [44] T. Icart, "How to Hash into Elliptic Curves," in Advances in Cryptology - CRYPTO 2009, S. Halevi, Ed. Lecture Notes in Computer Science, vol 5677, Springer, Berlin, Heidelberg, 2009, https://doi.org/10.1007/978-3-642-03356-8\_18.
- [45] S. Ullah, J. Zheng, N. Din, M. T. Hussain, F. Ullah, and M. Yousaf, "Elliptic Curve Cryptography; Applications, challenges, recent advances, and future trends: A comprehensive survey," *Computer Science Review*, vol. 47, 100530, 2023, https://doi.org/10.1016/j.cosrev.2022.100530.
- [46] M. Kramer, F. Gerstmayer, and J. Hausladen, "Evaluation of Libraries and Typical Embedded Systems for ECDSA Signature Verification for Car2X Communication," in 2018 IEEE 23rd International Conference on Emerging Technologies and Factory Automation (ETFA), Turin, Italy, 2018, pp. 1123-1126, doi: 10.1109/ETFA.2018.8502595.
- [47] "Online Retail," UCI Machine Learning Repository, 2015, https://doi.org/10.24432/C5BW33.