User's Position-Dependent Strategies in Consumer-Generated Media with Monetary Rewards

Shintaro Ueki

Department of Computer Science and Communications Engineering, Waseda University. Tokyo, Japan s.ueki@isl.cs.waseda.ac.jp Fujio Toriumi Department of System Innovation, The University of Tokyo. Tokyo, Japan tori@sys.t.u-tokyo.ac.jp Toshiharu Sugawara Department of Computer Science and Communications Engineering, Waseda University. Tokyo, Japan sugawara@waseda.ac.jp

Abstract-Numerous forms of consumer-generated media (CGM), such as social networking services (SNS), are widely used. Their success relies on users' voluntary participation, often driven by psychological rewards like recognition and connection from reactions by other users. Furthermore, a few CGM platforms offer monetary rewards to users, serving as incentives for sharing items such as articles, images, and videos. However, users have varying preferences for monetary and psychological rewards, and the impact of monetary rewards on user behaviors and the quality of the content they post remains unclear. Hence, we propose a model that integrates some monetary reward schemes into the SNS-norms game, which is an abstraction of CGM. Subsequently, we investigate the effect of each monetary reward scheme on individual agents (users), particularly in terms of their proactivity in posting items and their quality, depending on agents' positions in a CGM network. Our experimental results suggest that these factors distinctly affect the number of postings and their quality. We believe that our findings will help CGM platformers in designing better monetary reward schemes.

Index Terms—Social media, Consumer-generated media, Monetary reward, Agent-based simulation, co-evolution.

I. INTRODUCTION

Consumer-generated media (CGM), such as social networking services (SNS) and review sites, have become integral to society. They serve not only as communication tools [1], [2] but also play crucial roles in education [3], [4], marketing [5]–[7], political communication [8], [9], and election campaigns [10]. Contrary to traditional media outlets like television and newspapers, which disseminate information unilaterally from a few companies or government entities, CGM flourishes owing to the voluntary participation of its users. This fact seems unreasonable because voluntarily posting items, such as articles, images, and videos, to the media incurs, more or less, psychological, financial, and temporal costs. Thus, it is natural to assume that there is some incentive for most users to continue their participation. Thus, it is crucial to analyze the effect of different types of incentives to attract more users.

In general, the common incentives for contributing to CGM are psychological rewards for fulfilling their need for belonging, self-expression, and self-approval [11] in virtual connections on the Internet. To realize these, numerous CGMs include "Like" buttons, comments, stamps, and other features that present responses among users. Moreover, some media offer a few types of engagements that provide opportunities for monetary rewards, such as reward program points, advertising revenues, or sponsorship deals with well-known brands as incentives for participating to post more quality items. For example, on YouTube (https://www.youtube.com/), users with a large subscriber base can be financially rewarded by showing advertisements. Rakuten Recipe (https://recipe.rakuten.co.jp/), a website for sharing cooking recipes and cooking experiences of those recipes, allows users to earn points by posting recipe articles that can be used to make purchases at the Rakuten ecommerce site. However, it remains unclear which incentives truly influence user behavior.

Numerous studies have attempted to identify the reason people actively participate in CGMs from different viewpoints, such as survey and empirical investigations [12], [13], social network analysis [14], [15] and (evolutionary) game theory [16]–[19]. Our study has adopted an evolutionary game-theoretic approach because we believe that it is suitable for a formal analysis of how user behavioral strategies are influenced by the incentives provided by CGM and their positions within social networks. For example, Toriumi et al. [18] proposed the meta-reward game based on public goods game [20] and then analyzed requirements for a balance between costs and rewards to ensure that items are constantly posted. Hirahara et al. [21] extended this game, called SNSnorms game, by adding simple responses such as "Like" button and "read" marks. They suggested that these low-time cost responses increase user activities. Moreover, to investigate the effect of monetary rewards on the number and quality of posted items, Usui et al. [19] introduced a few schemes for monetary rewards to the SNS-norms game. They also show that by appropriately providing monetary rewards, users attempt to improve the quality of the items they post. Although users' behavioral strategies in a CGM are partly determined based on their positions in the networks, such as normal users and influencers with many followers, these studies overlook the users' positions in the social networks because they used the conventional genetic algorithm (GA) on a CGM network.

Therefore, we investigate how users' behaviors vary depending on their positions when a monetary reward scheme is introduced in CGM. For this purpose, we use the *multipleworld genetic algorithm* (MWGA) [22], which is a *coevolutionary* algorithm by extending the conventional GA, to ensure that all agents (users) can examine different behavioral strategies with neighbors that also have various strategies in the same network structure. We also use the connecting nearest neighbor (CoNN) network [23] as a CGM to investigate the difference in agents' behaviors, because the CoNN network is generated based on triadic closure, that is, triangles in the network tend to close as links form between friends of friends [24] and have the common properties of complex networks, that is, the properties of small-world, scale-freeness, and high-cluster coefficients. We also assume that posting high-quality an item incurs a higher cost owing to the need for a more engaging topic and investing in detailed elaboration, but these posts can attract more comments. Subsequently, we experimentally demonstrate the manner in which agent strategies concerning the posting/comment rates and the quality of their items vary depending on their degrees, that is, the number of friends/followers, and on agents' preferences for monetary or psychological reward. We believe that our findings on the effects on agents' behaviors will help in the design of future CGMs to improve item quality by adopting a monetary rewards scheme.

II. RELATED WORK

Studies on CGMs have been widely conducted. For instance, to empirically analyze specific users' behaviors and reactions, Berry et al. [25] analyzed structures of hashtags using text mining techniques, and Marett et al. [26] investigated users' reactions using a snowball sampling method. Dhir et al. [27] identified that psychological self-efficacy and the users' habits affect the use of the Facebook "Like" button from the perspective of behavioral intention theory. Several studies focused on the influence of monetary rewards on users' behaviors in CGM. Cvijikj et al. [28] found that monetary rewards for users on Facebook actively increased the number of comments, while it led to a decrease in passive responses such as the use of "Like" buttons. Chen et al. [29] analyzed online inventor communities. They discovered that providing monetary incentives would increase the diversity of content within the media and result in more interest from the community members but does not lead to more stock recommendations.

Apart from these empirical studies, there are studies from an evolutionary game theoretic perspective to identify the behaviors of users in CGMs [16]-[19], [21]. For example, Gao et al. [17] introduced an information disclosure game and demonstrated that social media could promote the regional government to disclose information during environmental incidents through the top-down intervention and bottom-up reputation mechanisms. Wan et al. [16] proposed an information diffusion model using evolutionary game theory, and analyzed two aspects that may affect the diffusion by identifying the phenomena appearing in information dissemination between individuals and the general environment on online social networks. Toriumi et al. [18] found that CGMs share characteristics with public goods game [20] and proposed the metareward game, which is a dual problem with Axelrod's metanorms game. Subsequently, they showed that meta-comment,

TABLE I: Parameters in SNS-norms game

Meaning	Parameter
Cost of an item post	$F \ge 0$
Reward by viewing an item	$M \ge 0$
Cost of a comment	$C \ge 0$
Reward by viewing a comment	$R \ge 0$
Cost of a comment return	$C'' \ge 0$
Reward by viewing a comment return	$R'' \ge 0$

that is, comment-return or comment on the comment, plays a crucial role in incentivizing voluntary activities. Subsequently, the meta-reward game was modified to *SNS-norms game* [21] to fit the nature of CGM and further extended to *SNS-norms game with monetary reward and article quality* (SNS-NG/MQ) to investigate the effect of monetary rewards by identifying the common dominant behavioral strategy for all agents. However, unlike ours, they overlooked the diverse strategies depending on the positions of users in the network.

III. PRELIMINARY

A. SNS-norms game and agent network

The SNS-norms game [21] is an abstract model for the agents' behaviors with strategies in an SNS/CGM. Let graph G = (A, E) be a CGM network, where $A = \{a_1, a_2, \ldots, a_N\}$ is the set of N agent nodes (or simply agents), each of which corresponds to a user in the CGM, and E is the set of edges connecting two agents. Thus, edge $(a_i, a_j) \in E$ represents the connection, referring to the relationship between agents such as friends. We denote the neighboring agents of a_i , $N_{a_i} = \{a_j \in A \mid (a_i, a_j) \in E\}$. Each agent a_i has two parameters, posting rate B_i , comment/meta-comment rate L_i , $(0 \leq B_i, L_i \leq 1)$, to control its behavioral strategy. These parameter values evolved through the interaction with neighboring agents in G using GA such that they can gain more fitness values, which are the total rewards they earn.

We describe the outline of the SNS-norms game. The parameter used here is listed in Table I. At the turn of agent $a_i \in A$, the value of parameter $S \ (0 \le S \le 1)$ is randomly selected; S represents, for example, the level of interest of the content of the next item, and the value of B_i indicates the extent to which a_i actively post the item. Thus, agent a_i determines whether it posts an item or not with parameter B_i . If $S < 1 - B_i$, a_i does not post an item, and the game round ends; otherwise, a_i posts an item with cost F. Another agent $a_i \in N_{a_i}$ obtains reward M by viewing the posted item. Subsequently, a_i comments on the item with probability L_i and incurs cost C; if it does not, the behavior of a_j ends with only viewing and no comment. Subsequently, a_i who posted the first item gains reward R through the comment from a_i . When a_i responds to it, that is, posting a meta-comment, with probability L_i . If a_i posts it, a_i incurs cost C'' and a_i obtains reward R''. Note that all rewards described here are psychological rewards and no physical materials or monetary rewards are provided.

B. Multiple-world GA

Previous studies have used naive GA to determine the dominant strategy common for all agents that yield high rewards in a CGM. However, agents' optimal strategies also depend on their positions in the network and the strategies of neighboring agents that also evolve concurrently to fit their neighbors, including the first agents as well as the agents neighboring on the other sides. We employ MWGA to determine agents' strategies; we will describe it in brief.

MWGA is an extension of the GA to facilitate coevolutionary learning within a network of agents. It allows agents in MWGA to explore various strategies in parallel worlds that are replicated. First, in MWGA, $W (\ge 1)$ networks, $G^l = (A^l, E^l)$ (for $1 \le l \le W$), are duplicated from G; therefore, $A^l = A$ and $E^l = E$. For agent a_i in G, the set of its copies (clones) is denoted by $S_i = \{a_i^1, \ldots, a_i^W\}$ whose element is called a *sibling agent*. Assuming that sibling agent a_i^l has its strategy in the *l*-th world G^l , all sibling agents of a_i experience interactions with their neighboring sibling agents, which also have different strategies at the same relative position. This suggests that each a_i^l has different values of posting rate B_i^l and comment/meta-comment rate L_i^l , which are expressed by 3-bit binary genes, ranging from 0/7 to 7/7.

Similar to the conventional GA, MWGA consists of three stages; (parents) selection, crossover, and mutation, to create genes for the next generation, but its selection stage is distinctive. Unlike GA, in which the gene of a_i is likely to be inherited from its and neighboring agents, the gene of a_i^l $(1 \le l \le W - 1)$ in MWGA is inherited from S_i , which had another experience at the same position, according to the values of the fitness function. MWGA enables agents to learn location-specific strategies because each agent evolves using its experience as S_i . Moreover, the W-th world, G^W , is a test world to confirm the optimal strategies of all agents that are usually selected from the different worlds. The detailed encoding in our model will be explained in Section IV-B.

IV. PROPOSED MODEL AND METHODOLOGY

We propose the SNS-norms game with monetary reward and article quality (SNS-NG/MQ) to investigate the effect of monetary rewards on the behaviors of agents and the quality of the item they post, which are article, image, or video content. The main differences from the previous model [19], [30] are that it did not consider the uniqueness of its standpoints and differences in behavioral strategies of neighbors. Therefore, in the previous model, genes were inherited from the agents with different standpoints. This seems acceptable when all agents are uniform like a complete graph, but the actual network structures are far from the complete graph. Thus, we extended their model to ensure that it can be used with all type of networks. Further, we eliminated our unnecessary agent types in our model because our main goal is to examine differences in behavioral strategies with standpoints, that is, places in the network, and unnecessary agent types hinder this analysis. Specifically, the main reason for introducing such unnecessary agents in previous studies was that they assumed a CGM in

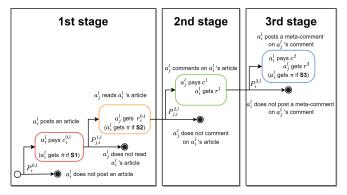


Fig. 1: One game round of SNS-NG/MQ

which a large proportion of agents do not post an item and only view it. Our research does not need to take this into account supecifically, since agents in positions where such behaviour would be optimal can also converge on their unique strategies. Our contribution enables us to determine the most effective monetary reward scheme for agents at the places. Conversely, as CGM managers also aim to encourage activity from specific types of agents, they can design reward schemes that are appropriate for these target groups.

A. Agents in network

As in the SNS-norms games, agents have interactions with neighboring agents in G = (A, E). In addition to the behavioral parameters B_i and L_i for $a_i \in A$, we introduce another parameter Q_i , $(0 < Q_{min} \leq Q_i \leq 1)$, denoting the item quality [19], relating to the willingness of agent a_i to spend to improve the quality of their items. We presume that quality items are more likely to receive comments and this reduces posting frequency because of the effort they involve. Note that Q_{min} is the minimum value of quality and, unlike B_i and L_i , $Q_i > 0$.

We also introduce parameter M_i $(0 \le M_i \le 1)$ to express the preference for monetary reward. As we believe that this preference is intrinsic and constant, we set it as a constant value after it is defined initially for a_i . Subsequently, agents are classified into the following two types of agents:

$$V_{\alpha} = \{a_i \in A \mid M_i < 0.5\}, V_{\beta} = \{a_i \in A \mid M_i \ge 0.5\} \quad (1)$$

Thus, V_{α} and V_{β} are the sets of agents that relatively prefer either psychological or monetary rewards, respectively.

As we consider cases where agents are in various places in a CGM network, let graph G be a CoNN network, which is an undirected complex network based on the *connecting nearest neighbor* model [23]. A CoNN network is built based on the basic property, friends of friends tend to be direct friends owing to the homophily of friends. Thus, it is generated by probabilistically conducting the following two steps, *agent addition* and *edge addition*, until |A| = N > 0. Initially, G = (A, E) is a complete graph of one or a few agents.

1) Agent addition: A new agent a is added to A with probability 1 - u and is connected to the agent a' selected

from $A \setminus \{a\}$ randomly with an actual edge. Moreover, a is connected to each agent in $N_{a'}$ with a potential edge.

2) Edge addition: A potential edge is randomly selected and converted to an actual edge with probability u.

Note that $u \ (0 \le u \le 1)$ is called the *conversion probability*.

B. SNS-norms game with monetary reward and article quality

Agent a_i^l on $G^l = (A^l, E^l)$ $(1 \le l \le W)$ performs the SNS-NG/MQ with its neighboring agents. It is similar to the process involved in the SNS-norms game but is modified to consider the quality of items and monetary rewards. One game round is illustrated in Fig. 1, in which three types of monetary reward schemes, S1, S2, and S3, are shown, but only one of them is implemented for each game episode [30]. In these schemes, monetary reward π (\ge 0) is offered to a_i^l when:

- S1: Agent a_i^l has posted an item
- S2: The item posted by a_i^l is viewed by a neighboring agent; and
- S3: Agent a_i^l returns a meta-comment to the comment from one of its neighboring agents.

Therefore, it is feasible for a_i^l to earn multiple π in S2 and S3. We assume that monetary rewards are provided by the platformer of the CGM. Note that $\pi = 0$ means that no monetary rewards are adopted; this scheme is denoted by S0.

We denote the parameters to determine the behaviors of a_i^l by B_i^l , L_i^l , and Q_i^l . A game round of a_i^l with the neighboring agent in $N_{a_i^l}^l \subset A^l$ proceeds in the three stages as follows. In the first stage, agent $\forall a_i^l \in A^l$ posted an item with probability $P_i^{0,l}$, where

$$P_i^{0,l} = B_i^l \times \frac{Q_{min}}{Q_i^l}.$$
(2)

Therefore, $P_i^{0,l}$ indicates that agents have fewer opportunities for posting quality items. The game round is conducted concurrently, that is, all agents perform the first stage concurrently. When a_i^l posts the item, it pays an amount $c_i^{0,l}$. The definition of various types of costs will be described later. If a_i^l does not post an item this round of a_i^l ends. Only when monetary reward scheme S1 is adopted, a_i^l receive monetary reward π regardless of the quality of the item. Thereafter, agent $\forall a_j^l \in N_{a_i^l}^l$ may discover and view a_i^l 's posted item with probability $P_{j,i}^{1,l} = Q_i^l/s_j^l$, where s_j^l is the number of items posted by agents in $N_{a_i^l}^l$ at the same round; therefore, $P_{j,i}^{1,l}$ means that items are more likely to be found when their quality is higher and when the number of posted items is low. Note that to avoid dividing by zero we define $P_{j,i}^{1,l} = 0$ when $s_j^l = 0$. The agent a_j^l who viewed the item gains psychological reward $r_i^{0,l}$ as a benefit of information sharing. The definition of rewards is also explained later. If the adopted monetary reward scheme is S2, each time the item is discovered and viewed, monetary reward π is provided to a_i^l .

In the second stage, agents a_j^l who viewed the item from a_i^l comments on the item with probability $P_{j,i}^{2,l} = L_j^l \times Q_i^l$; thus, quality items are likely to receive comments. Agent a_i^l pays cost c^1 for comment, and a_i^l obtains psychological

reward r^1 for each comment received. In the third stage, a_i^l who posted the item and received the comment from a_j^l can respond to a meta-comment from a_j^l with probability $P_i^{3,l} = L_i^l \times Q_i^l$. Subsequently, a_i^l pays an amount of c^2 for the meta-comment and a_i^l gains a psychological reward r^2 . $P_{j,i}^{2,l}$ and $P_i^{3,l}$ also indicate that higher-quality items posted by a_i^l are likely to receive a meta-comment. Furthermore, if scheme S3 is adopted, a_i^l receives monetary reward π when a_i^l posts a meta-comment. The game flow mentioned above is called one game round of $a_i^l \in A^l$ and a round for all agents is called a game.

C. Cost, reward, and utility in game

By referring to the study by Okada et al. [31], the values of the costs and psychological rewards are defined as follows:

$$c_i^{0,l} = c_{ref} \times Q_i^l \quad r_i^{0,l} = c_i^{0,l} \times \mu$$

$$c^1 = c_{ref} \times \delta \qquad r^1 = c^1 \times \mu$$

$$c^2 = c^1 \times \delta \qquad r^2 = c^2 \times \mu$$
(3)

where $c_{ref} > 0$ is the reference value for cost and psychological reward, μ is the ratio of cost to psychological reward, and δ ($0 \le \delta \le 1$) is the reduction ratio of cost/reward between game stages. Therefore, if Q_i is high, the cost for posting an item $c_i^{0,l}$ and the reward for viewing an item $r_i^{0,l}$ also becomes high. In contrast, the cost for comment and meta-comment c^1 , c^2 and psychological reward r^1 , r^2 do not have a relationship to Q_i .

Utility u_i^l of a_i^l in a single game are then defined by

$$u_{i}^{l} = (1 - M_{i}) \times R_{i}^{l} + M_{i} \times K_{i}^{l} - C_{i}^{l},$$
(4)

where R_i^l, K_i^l , and C_i^l are the summed psychological rewards, monetary rewards, and cost provided to/incurred a_i^l in the game. This utility is used as the fitness value in MWGA, and thus, all agents attempt to increase their utilities.

D. Multiple-world GA for SNS-NG/MQ

The co-evolutionary learning algorithm, MWGA, is applied such that each agent evolves its behavioral strategy specified by B_i , L_i and Q_i (more precisely, B_i^l , L_i^l and Q_i^l in the *l*the world). Its use for SNS-NG/MQ is almost identical to that for the SNS-norms game described in Section III-B except Q_i^l that does not appear in the SNS-norms game. Q_i^l is also encoded by 3-bit gene whose values correspond to 1/8 (= Q_{min}), $2/8, \ldots, 8/8$.

One generation is defined as $N_{gen} (\geq 1)$ games and one episode consists of $g (\geq 1)$ generations. The fitness value U_i^l of a_i^l used for the selection after each generation is the sum of u_i^l obtained in the SNS-NG/MQ. The selection, crossover, and mutation processes are performed as follows:

1) Selection: Two parents of each agent $a_i^l \in A^l$ $(1 \le l \le W - 1)$ are itself and one sibling agent in $S_i^{-l} = S_i \setminus \{a_i^l\}$ selected using the *roulette wheel selection*, that is, agent $a_i^k \in S_i^{-1}$ is selected with the probability Π_i^k :

$$\Pi_{i}^{k} = \frac{(U_{i}^{k} - U_{i,min})^{2} + \varepsilon/(W - 1)}{\sum_{v_{i}^{k} \in A_{i}^{-l}} (U_{i}^{k} - U_{i,min})^{2} + \varepsilon},$$
(5)

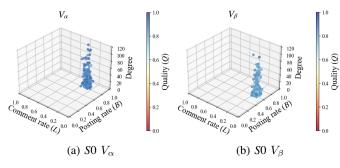


Fig. 2: Strategy parameters and agent's degree (GA)

where $U_{i,min} = \min_{v_i^k \in A_i^{-l}} U_i^k$. Value $\varepsilon \ (\ll 1)$ is a positive value to avoid zero division (we set $\varepsilon = 0.00001$).

Meanwhile, agent $a_i^W \in A^W$ in the next generation is set to one of the sibling agents S_i with the highest utility U_i , and the crossover is not applied. Therefore, the W-th world consists of agents with the highest utilities in all worlds.

2) Crossover: In *l*-th $(1 \le l \le W - 1)$ worlds, the gene of the child is composed of the selected parents using the *uniform* crossover of the selected parents.

3) Mutation: To prevent falling into a local optimum, it is done by flipping each bit of the 9-bit gene of each agent in A^l for $1 \leq \forall l \leq W$ with a mutation probability m, where $0 \leq m \leq 1$.

Finally, the outcome in each generation from MWGA is defined as the results of the *W*-th world.

V. EXPERIMENTS AND DISCUSSION

A. Experimental setting

We conducted the experiments of SNS-NG/MQ to investigate the agents' individual and diverse behavioral strategies using MWGA and compared these results with those by the naive GA as used in the previous study [19] to investigate the difference when overlooking the places in a CGM network. We also investigated the impact of monetary reward schemes, the reward value π on agents' strategies, and the number of posts depending on their places in the network. In particular, we focused on the degrees of the network because it shows the number of friends. We used the network based on the CoNN model whose conversion rate u = 0.9 (because this network has features similar to certain instances of actual networks [21]). If nothing is stated, $\pi = 1.0$. The other parameter values are listed in Table II. These values are taken from the previous study [19]. Because the result of MWGA is the outcome of the W-th world, we simply denote their parameters such as $B_i (= B_i^W)$, $L_i (= L_i^W)$, and $Q_i (= Q_i^W)$. The averages of these parameters are denoted by B, L, and Q. The data shown below are the results of 100 experimental runs.

B. Distribution of behavioral strategies with GA and MWGA

The distribution of behavioral strategies of agents in V_{α} (preferring psychological reward) and V_{β} (preferring monetary reward) in scheme S0 (no monetary reward is provided),

when agents learned their strategies with GA [19], is plotted in Fig. 2. This figure indicates that agents in V_{α} and V_{β} respectively, learned, regardless of their degrees, the almost identical strategies that were specified by the values of B, L, and Q. It also shows that agents in V_{α} were more cooperative (higher B, L and Q as shown in Fig. 2a) than those in V_{β} (Fig. 2b) because only psychological rewards are the incentive to participate in a CGM.

The distribution of behavioral strategies of agents learned with MWGA in scheme S0, S1, S2, or S3 is plotted in Fig. 3. This clearly shows a different trend from that in Fig. 2, that is, their strategies varied according to their degrees (the number of friends/followers) in the network even under scheme S0 and even if agents are of the same type. Figures 3a and 3b show that agents in V_{α} and V_{β} have a similar comment rate L, and the agents with high degrees in V_{α} have a higher posting rate B_i and higher quality Q_i . Agents with lower degrees in V_β posted items with a lower rate (B_i) and their quality value Q_i was relatively lower. This is because agents with high degrees had more chances to receive comments from their neighbors, raising the posting rate B_i . They also improved the quality to receive more comments, which brought more psychological rewards. In contrast, agents with lower degrees post relatively poor-quality items as few comments were expected. We believe that these results are intuitively acceptable, as agents' behaviors are naturally influenced by the behaviors and numbers of their neighbors, particularly the cooperative behavior of commenting. Note that we conducted the same experiments using GA in S1, S2, and S3, but their results were also uniform; the detailed results were identical to those in the previous study [19].

Let us assess the results of behavioral strategies with MWGA when monetary rewards were adopted. For example, if we compare Figs. 3c and 3d (S1), agents in V_{β} in S1 were likely to post more items, but their quality values Q_i were significantly lower than those of agents in S0. Meanwhile, distributions of B_i of agents in V_{α} in S0 and S1 were almost identical but the values of Q_i of agents in V_{α} were slightly lower than those in S0. In particular, agents with lower degrees posted more low-quality items. Therefore, we could say that S1 provided an incentive for agents to increase the number of items by decreasing the quality, particularly those with low degrees preferring monetary rewards (V_{β}) . Their strategies were reasonable because they could gain monetary reward π only by posting any items. Although the results are not shown owing to the page limitation, the average psychological reward and utility of agents in V_{α} considerably decreased.

Next, we compare Figs. 3e and 3f (S2) with Figs. 3a and 3b (S0). There is no significant difference in these schemes except that agents in V_{β} had slightly higher B_i . This is because the poster's monetary rewards when being viewed are not accompanied by psychological rewards, only viewer agents gain psychological rewards, such that only agents in V_{β} are more likely to encourage posting items. Meanwhile, all agents in V_{α} and V_{β} increased the values of B_i and Q_i in scheme S3 as shown in Figs. 3g and 3h. This situation is desirable

TABLE II: Parameter v	values	in	experiments
-----------------------	--------	----	-------------

Description	Parameter	Value
Number of agents	N = A	400
Number of agents preferring psychological reward	$ V_{\alpha} $	200
Number of agents preferring monetary reward	$ V_{\beta} $	200
Reference value for cost and psychological reward	c_{ref}	1.0
Ratio of cost to psychological reward	μ	8.0
Cost ratio between game stages	δ	0.5
Number of worlds in MWGA	W	10
Number of games in a generation	N_{gen}	4
Number of generations (episode length)	g	1000
Probability of mutation	m	0.01

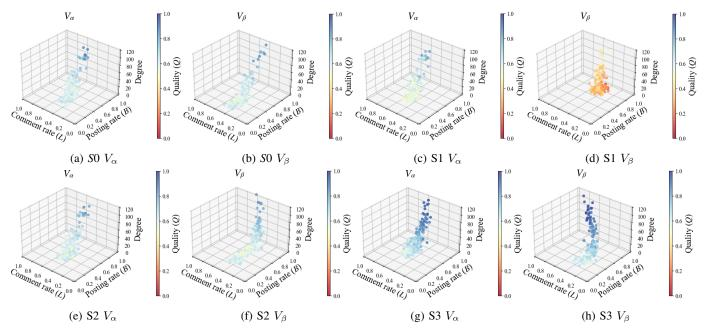


Fig. 3: Distribution of strategy parameters and agent's degree (MWGA)

because all agents attempt to post more items with better quality. The monetary reward for meta-comments is tied to the psychological reward that the first item poster gained from the received comments. If the quality of an item is high, both monetary and psychological rewards can be obtained with high probability. This can be an incentive for posting quality items. Moreover, agents with a high degree in V_{β} considerably increased L_i over those in V_{α} , because the responses by metacomments are only the way to gain monetary rewards; this is an incentive to increase L_i .

C. Strategies under more monetary reward π

In the next experiment, we investigated the effect of the monetary reward value π on agents' strategies. For this purpose, we varied π from 0 (i.e., S0) to 10.0 by 0.2 in schemes S1, S2 and S3. Subsequently, we divided V_{α} and V_{β} into

subsets;

$$V_{\alpha,h} = \{a \in V_{\alpha} \mid deg(a) \ge 50\}, V_{\alpha,l} = V_{\alpha} \setminus V_{\alpha,h}$$
$$V_{\beta,h} = \{a \in V_{\beta} \mid deg(a) \ge 50\}, \text{ and } V_{\beta,l} = V_{\beta} \setminus V_{\beta,h}$$

where deg(a) is the degree of agent $a \in A$. The results of the experiment are plotted in Fig. 4, where each plot is the average during the last (so 1000th) generation of MWGA. Note that the rate P_0 (Eq. 2) is the actual rate of posting after considering the effort of polishing for quality Q.

In scheme S1, the larger π resulted in excess low-quality items in CGM. Figure 4a showed that B and Q of V_{β} were almost 1.0 and 0.125 (= Q_{min}) when $\pi \ge 4.0$, and $P_0 =$ 1.0 in this situation under S1. B and Q of agents in V_{α} did not assume such extreme values, but they also have excess low-quality items, although agents with higher degrees slightly resisted this tendency. Meanwhile, the value of L was not significantly affected.

In S2, all types of agents, particularly those in $V_{\beta,h}$,

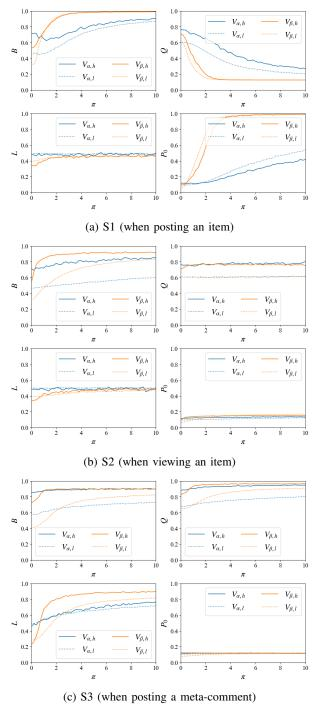


Fig. 4: Behavioral strategies of agents

increased B with the increase of π , but variations of L, Q and P_0 were small as shown in Fig. 4b. Only the value of B increased because agents increased the chances of being viewed by neighboring agents while reducing the number of comments that did not involve monetary rewards. This scheme did not reduce the quality of the posted items, but neither did it improve them. In contrast, in scheme S3, all types of agents increased all B, L, and Q, although the actual posting

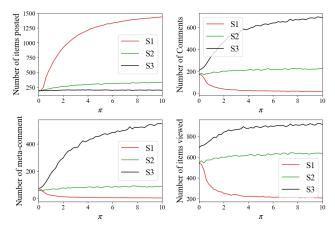


Fig. 5: Number of objects on CGM

rate P_0 remained constant. To gain monetary rewards, the agents that posted items post meta-comments after receiving the associated comments. Thus, all agents had to maintain higher comment rates and quality. Furthermore, the incentive for posting meta-comments relies only on monetary rewards as meta-comments did not provide psychological rewards.

D. Analysis of agent activities and π -effectiveness

Finally, we counted the number of posted items, comments, and meta-comments under all monetary reward schemes during the last generation. The results are plotted in Fig. 5. It shows different trends depending on the schemes. In S1, only the number of items increased, but as they were low-quality, other activities decreased; this seems an undesirable situation. In S2, agents increased only slightly in the numbers of all activities. In contrast, S3 has a significant effect on the numbers of viewed items, comments, and meta-comments for an increase in π , although the number of posted items with high quality remained nearly constant.

In addition, as Figs. 4 and 5 did not indicate the number of monetary rewards offered, we calculated the π -effectiveness $E_{act}^{Sn}(\pi)$, that is, the relationship between the impact on activities and all rewards offered. It is defined as

$$E_{act}^{Sn}(\pi) = \frac{\mathcal{N}_{act}^{Sn}(\pi) - \mathcal{N}_{act}^{Sn}(0)}{\overline{K}^{Sn}(\pi)},\tag{6}$$

where Sn denotes one of schemes (n = 1, 2 or 3), $\overline{K}^{Sn}(\pi)$ is the average monetary rewards offered per agent and $\mathcal{N}_{act}^{Sn}(\pi)$ is the number of activity, *act*, under the specified scheme and the value of π during the 1000-th generation. Therefore, *act* is one of *item*, *view*, *comm*, and *meta*, which correspond to the activities, item post, item view, comment post, and metacomment post, respectively. Thus, π -effectiveness indicates the improvement by the monetary reward scheme from when S0 was adopted.

The relationship between $\overline{K}^{S1}(\pi)$ and $E_{act}^{Sn}(\pi)$ are plotted in Fig. 6. First, we can see that $\overline{K}^{S1}(\pi)$ became larger (over 30) than others. Because $\overline{K}^{S1}(\pi) \times N$ is the total monetary

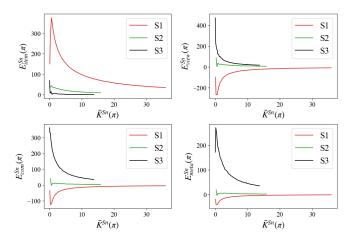


Fig. 6: Effects of objects on each scheme

rewards offered to all agents, it means that numerous monetary rewards are offered to users. It also shows that $E_{item}^{S1}(\pi)$ sharply increased and then quickly decreased according to the increase of $\overline{K}^{Sn}(\pi)$. In S3, $E_{view}^{S3}(\pi)$, $E_{comm}^{S3}(\pi)$ $E_{meta}^{S3}(\pi)$ raised and then also decreased. From these results and Fig. 4, we can say that π did not need to be high. The larger π quickly reduced the effectiveness in terms of improving all types of activities and the quality of items.

VI. CONCLUSION

In this study, we investigated the impact of monetary rewards on agents' activities and how differently agents' activities are affected depending on their places in a CGM network. For this purpose, we improved the SNS-NG/MQ by eliminating unnecessary parts and then identified the agents' appropriate behaviors using MWGA. We adopted three monetary reward schemes and discovered that they affect agents' behaviors differently. Our results indicate that the agents with high degrees were more likely to be affected by certain monetary reward schemes and by appropriately setting the schemes, all agents can improve the quality of items they post without reducing the frequency of posting despite the cost of quality items. Finally, while higher rewards led to increased activity, they were not typically necessary from the perspective of the effectiveness of monetary rewards. Our model is useful for analyzing rational strategies for individual standpoints for specific schemes of monetary rewards by setting appropriate reward values, and it is also useful for identifying optimal schemes in various media.

Thus far, we have only addressed unlimited monetary rewards for users provided a media platformer, but this is unrealistic although our results suggested that no high rewards were needed. Future work can focus on an analysis using a model that either places realistic limits on the media's monetary reward scheme based on the budgets or considers incentives for advertising and revenue generation such as memberships.

REFERENCES

- S Anne Moorhead, Diane E Hazlett, Laura Harrison, Jennifer K Carroll, Anthea Irwin, and Ciska Hoving. A new dimension of health care: systematic review of the uses, benefits, and limitations of social media for health communication. *Journal of medical Internet research*, 15(4):e1933, 2013.
- [2] Amy M Young and Mary D Hinesly. Social media use to enhance internal communication: Course design for business students. *Business* and Professional Communication Quarterly, 77(4):426–439, 2014.
- [3] Paul A Tess. The role of social media in higher education classes (real and virtual)-a literature review. *Computers in human behavior*, 29(5):A60–A68, 2013.
- [4] Alaa Makki and Ahmed Omar Bali. The use of social media as a platform in education: Ramifications of covid-19 in iraq. Academic Journal of Interdisciplinary Studies, 10(3):394, 2021.
- [5] Katja Hutter, Julia Hautz, Severin Dennhardt, and Johann Füller. The impact of user interactions in social media on brand awareness and purchase intention: the case of mini on facebook. *Journal of Product & Brand Management*, 2013.
- [6] M Nick Hajli. A study of the impact of social media on consumers. International journal of market research, 56(3):387–404, 2014.
- [7] Milad Dehghani, Mojtaba Khorram Niaki, Iman Ramezani, and Rasoul Sali. Evaluating the influence of youtube advertising for attraction of young customers. *Computers in human behavior*, 59:165–172, 2016.
- [8] Christopher Starke, Frank Marcinkowski, and Florian Wintterlin. Social networking sites, personalization, and trust in government: Empirical evidence for a mediation model. *Social Media + Society*, 6(2):2056305120913885, 2020.
- [9] Bethany A Conway, Kate Kenski, and Di Wang. The rise of twitter in the political campaign: Searching for intermedia agenda-setting effects in the presidential primary. *Journal of Computer-Mediated Communication*, 20(4):363–380, 2015.
- [10] Maggie Dalton-Hoffman. The effect of social media in the 2012 presidential election. *The First-Year Papers (2010 - present) (2010)*, Trinity College Dgital Repository, 2012.
- [11] Ashwini Nadkarni and Stefan G Hofmann. Why do people use facebook? Personality and individual differences, 52(3):243–249, 2012.
- [12] Mosharrof Hosen, Samuel Ogbeibu, Beena Giridharan, Tat-Huei Cham, Weng Marc Lim, and Justin Paul. Individual motivation and social media influence on student knowledge sharing and learning performance: Evidence from an emerging economy. *Computers & Education*, 172:104262, 2021.
- [13] M. Laeeq Khan. Social media engagement: What motivates user participation and consumption on youtube? *Computers in Human Behavior*, 66:236–247, 2017.
- [14] Shyamala N Chalakudi, Dildar Hussain, Gnana Bharathy, and Murthy Kolluru. Measuring social influence in online social networks – focus on human behavior analytics. Association of Marketing Theory and Practice Proceedings, 2023.
- [15] Adam G.M. Pazdor, Carson K. Leung, Thomas J. Czubryt, Junyi Lu, Denys Popov, and Sanskar Raval. Social network analysis of popular youtube videos via vertical quantitative mining. In 2022 IEEE/ACM International Conference on Advances in Social Networks Analysis and Mining (ASONAM), pages 303–307, 2022.
- [16] Pengfei Wan, Xiaoming Wang, Geyong Min, Liang Wang, Yaguang Lin, Wangyang Yu, and Xiaojun Wu. Optimal control for positive and negative information diffusion based on game theory in online social networks. *IEEE Transactions on Network Science and Engineering*, 10(1):426–440, 2023.
- [17] Shan Gao, Shuang Ling, and Wenhui Liu. The role of social media in promoting information disclosure on environmental incidents: An evolutionary game theory perspective. *Sustainability*, 10(12), 2018.
- [18] Fujio Toriumi, Hitoshi Yamamoto, and Isamu Okada. Why do people use social media? agent-based simulation and population dynamics analysis of the evolution of cooperation in social media. In 2012 IEEE/WIC/ACM International Conferences on Web Intelligence and Intelligent Agent Technology, volume 2, pages 43–50. IEEE, 2012.
- [19] Yutaro Usui, Fujio Toriumi, and Toshiharu Sugawara. User behaviors in consumer-generated media under monetary reward schemes. *Journal* of Computational Social Science, pages 1–21, 2022.
- [20] Robert Axelrod. An evolutionary approach to norms. American political science review, 80(4):1095–1111, 1986.

- [21] Yuki Hirahara, Fujio Toriumi, and Toshiharu Sugawara. Evolution of cooperation in sns-norms game on complex networks and real social networks. In *International Conference on Social Informatics*, pages 112– 120. Springer, 2014.
- [22] Yutaro Miura, Fujio Toriumi, and Toshiharu Sugawara. Modeling and analyzing users' behavioral strategies with co-evolutionary process. *Computational Social Networks*, 8(1):1–20, 2021.
- [23] Alexei Vázquez. Growing network with local rules: Preferential attachment, clustering hierarchy, and degree correlations. *Physical Review E*, 67(5):056104, 2003.
- [24] David Easley and Jon Kleinberg. Networks, Crowds, and Markets: Reasoning about a Highly Connected World. Cambridge University Press, 2010.
- [25] Natalie Berry, Fiona Lobban, Maksim Belousov, Richard Emsley, Goran Nenadic, Sandra Bucci, et al. # whywetweetmh: understanding why people use twitter to discuss mental health problems. *Journal of medical Internet research*, 19(4):e6173, 2017.
- [26] Kent Marett, Anna L McNab, and Ranida B Harris. Social networking websites and posting personal information: An evaluation of protection motivation theory. AIS Transactions on Human-Computer Interaction, 3(3):170–188, 2011.
- [27] Amandeep Dhir, Ashraf Khalil, Puneet Kaur, and Risto Rajala. Rationale for "liking" on social networking sites. *Social Science Computer Review*, 37(4):529–550, 2019.
- [28] Irena Pletikosa Cvijikj and Florian Michahelles. Online engagement factors on facebook brand pages. *Social network analysis and mining*, 3(4):843–861, 2013.
- [29] Hailiang Chen, Yu Jeffrey Hu, and Shan Huang. Monetary incentive and stock opinions on social media. *Journal of Management Information Systems*, 36(2):391–417, 2019.
- [30] Yutaro Usui, Fujio Toriumi, and Toshiharu Sugawara. Impact of monetary rewards on users' behavior in social media. In *International Conference on Complex Networks and Their Applications*, pages 632– 643. Springer, 2021.
- [31] Isamu Okada, Hitoshi Yamamoto, Fujio Toriumi, and Tatsuya Sasaki. The effect of incentives and meta-incentives on the evolution of cooperation. *PLoS computational biology*, 11(5):e1004232, 2015.