Integration of Fractional Order Black-Scholes Merton with Neural Network

Sarit Maitra Alliance School of Business Alliance University Bengaluru, India sarit.maitra@alliance.edu.in Vivek Mishra School of Applied Mathematics Alliance University Bengaluru, India vivek.mishra@alliance.edu.in Goutam Kr. Kundu Alliance School of Business Alliance University Bengaluru, India goutam.kundu@alliance.edu.in

Kapil Arora Alliance School of Business Alliance University Bengaluru, India kapil.arora@alliance.edu.in

Abstract— This study presents a novel approach to enhance tion pricing accuracy by introducing the Fractional Order ack-Scholes-Merton (FOBSM) model. FOBSM combines ements of the traditional Black-Scholes-Merton (BSM) model ith the flexibility of neural networks (NN). American options se unique pricing challenges due to free boundary difficulties. n the other hand, traditional models like BSM struggle to curately represent market pricing. The challenge is to develop pricing model that better captures the tail behavior, memory fects, volatility clustering, long-term dependencies, and ewness inherent in financial data, while simultaneously ilizing the theoretical underpinnings of BSM and fractional lculus. The gap arises from the absence of a comprehensive amework that integrates fractional calculus and neural tworks to enhance option pricing accuracy in complex ffusion dynamics scenarios. Since FOBSM captures memory aracteristics in sequential data, it is better at simulating realorld systems than integer-order models. Findings reveal that complex diffusion dynamics, this hybridization approach in tion pricing improves the accuracy of price predictions.

Keywords—black scholes model; diffusion dynamics; actional calculus; neural network; partial differential equation.

I. INTRODUCTION

American options offer greater flexibility and profit stential than European options, but they are valued fferently. European options use mathematical formulas for icing, while American options have an early exercise teature. The presence of early exercise options creates free boundary difficulties in the pricing process, making it more challenging than European options pricing. This research integrates fractional calculus and neural networks into option pricing and presents a theoretical framework to address this challenge. Fractional calculus (FC), which uses derivatives and integrals of any non-integer order, has gained popularity for its capacity to simulate memory-like systems ([1], [2]). Model based on fractional calculus account for volatility clustering, long-term dependencies, tail behavior, and skewness, making them better for options with longer maturities or market stress.

Black and Scholes [3] introduced the fundamental equation in 1973, and Merton later modified it, earning them the Nobel Memorial Prize. This is known as the Black-Scholes-Merton (BSM) model which provides a solid theoretical framework. It has limitations when it comes to accurately reflecting actual market pricing. Despite this, the model is a helpful tool for evaluating options. However, a mathematically simpler binomial model was proposed [4] which is intuitive and more frequently used in practice for

discrete price data. Our work pertains to continuous data, and it employs the BSM model as the foundation for option pricing. While recognizing the BSM model's theoretical significance, our study aims to enhance its applicability and precision by incorporating fractional calculus and neural networks to address the challenge posed by complex market dynamics and discrepancies between theoretical and marketbased option pricing.

The lognormal diffusion assumption is a fundamental assumption in the Black-Scholes-Merton (BSM) option pricing model, which plays a key role in the model's formulation. This assumption is incompatible with market prices, which led to the BSM model being modified over the years to enhance its performance. Examples of these modifications include jump diffusion models ([5], [6]), stochastic volatility models ([7], [8]), and others. We introduce fractional order Black-Scholes-Merton (FOBSM), which is an extension of the classical BSM that incorporates fractional calculus. A combination of closed-form and numerical solutions to address mathematical problems has been examined by researchers [9]. Their work has inspired the solution of FOBSM, which allows for the analysis of implied volatility and option prices' non-local behavior. FOBSM uses neural networks' flexibility and adaptability to improve option pricing accuracy in situations where traditional models may fall short. The hybridization of FOBSM and NN in options increases the accuracy of option price predictions, particularly in situations with complicated diffusion dynamics. The findings are divided into two categories: providing option values using more powerful numerical and analytic approaches and developing new pricing models that accurately reflect the financial market.

The major contributions to this work are:

- 1) A novel approach to option pricing that leverages the strengths of both the FOBSM and NNs (Neural Networks) by integrating both models.
- Improved accuracy in predicting option prices, especially in scenarios with complex diffusion dynamics, which refers to the movement or behavior of an underlying asset's price over time.

A. Black Scholes model with default risk

The variables used by BSM are the volatility, underlying asset price, option strike price, expiration time, and risk-free interest rate.

Eq. (1) and (2) formulate the put and the call options:

$$Call = S_0 N(d_1) - N(d_2) K e^{-rT}$$
 (1)

$$Put = N(-d_2)Ke^{-rT} - N(-d_1)S_0$$
 (2)

where, $d_1 = \left(ln(S/K) + (r + \frac{\sigma^2}{2})T \right) / \sigma \sqrt{T}, d_2 = d_1 - \frac{\sigma^2}{2}$

 $\sigma\sqrt{T}$ and S = underlying asset prices corresponding to the observed option prices at time t, N = normal distribution, K = strike price, t = time to maturity, σ = volatility (standard deviation of log return), r = risk-free interest rate, T = time to expiration for each option.

The value of a call option is divided into two parts:

- the amount paid when exercising the option $(N(d_2)Ke^{-rT})$
- the amount received when selling the underlying $(N(d_1)S_t)$.

The strike price (K) undergoes a discounting process using the standard discounting factor (e^{-rT}) , where e represents the mathematical constant, and r signifies the riskfree interest rate applicable for investing funds over a specified period T. The determination of this risk-free rate (r)can be achieved through a range of established methodologies. The cumulative distribution function (CDF) of a normal distribution serves as a crucial component in financial modeling. It provides the probability that a random variable will assume a value less than or equal to the input provided to the CDF. This aids in assessing the likelihood of various financial events and outcomes. In the context of option pricing, the variables $(d_1 \text{ and } d_2)$ play a pivotal role. As these variables increase in value, so does the corresponding cumulative distribution function $N(d_1)$, and $N(d_2)$ respectively. This, in turn, directly impacts the valuation of the option. Additionally, as the underlying asset's price (S_t) experiences an increase, the option's intrinsic value also rises, thereby resulting in potential gains associated with the exercise of the option. These dynamics underscore the critical relationship between the various parameters involved in option pricing and the potential financial outcomes.

Volatility (σ) is a crucial factor in option pricing. The presence of volatility in both the numerator and denominator of the BSM formula reflects its importance in determining the option's price. The square of volatility in the numerator is associated with the volatility's effect on the stock's expected drift over time. Higher volatility leads to larger potential price movements, which results in a higher expected return and therefore a higher option price. BSM model assumes constant volatility over time, which may not always be an accurate representation of real-world markets. The implied volatility, which represents market expectations of future volatility, can vary across different strike prices of options with the same expiration date. This leads to the observation of a volatility skew when implied volatilities are graphed against strike prices. These shortcomings of the BSM have led some researchers to place more importance on historical volatility as opposed to implied volatility (e.g., [10]).

The underlying lognormal distribution in BSM is frequently used to simplify the behavior of stock prices over time. Researchers have solved the problem using various analytical and numerical methods (e.g., [11], [12], [13], [3], etc.). Many models now in use, however, make rigid assumptions, such as ideal markets, constant risk-free rates and volatility, a lognormal distribution of share price dynamics, the absence of dividends, and continuous delta hedging.

PROBLEM FORMULATION

Our objective is to present an integrated model that combines the FOBSM with a NN to predict option prices more reliably.

Considering the variables:

II.

- *C* = Option price as a function of the underlying asset price S and time to expiry t,
- C_{obs} = actual prices for a set of options.
- *S* = underlying asset prices corresponding to the observed option prices at time t.
- θ = Fractional order parameters with respect to underline price characterizing the fractional diffusion process in the FOBSM.
- α = Fractional order parameter with time
- *N* = Neural Network with parameters
- W = weights and biases.
- *C_{pred}* = predicted option prices generated by the integrated model.
- TC: Transaction costs associated with buying or

Because of TC, investors are deterred from trading when market impulses are prevalent. Thus, TCs are an important consideration in financial markets and can lead to non-linear dynamic adjustments in option prices [14]. Eq. (3) is a stochastic differential equation describes how the variable S normally moves in a geometric Brownian motion:

$$dS(t) = rS(t)dt + \sigma S(t)dW(t)$$
(3)

where, r = risk free interest, $\sigma = \text{volatility}$ of the stock returns, dW = Wiener process (Brownian motion). The assumption of BSM's lognormal diffusion can be expressed by Eq. (3) as well.

We introduce a set of unknown parameters $\Phi = (\Phi_1, \Phi_2, \dots, \Phi_k)$ that influence the functions $\mu = \mu_{\Phi}$ and $\sigma = \sigma_{\Phi}$ in the stochastic model. These parameters are estimated to maximize the log-likelihood function as displayed in d_1 and d_2 in Equations (1) & (2) which help determine the best-fit values based on observed data.

Thus, our goal is to develop a model that considers transaction costs, the stochastic nature of asset price movements, and unknown parameters to make predictions that better reflect real-world market dynamics, including skewness, kurtosis, and volatility skew.

III. FRACTIONAL ORDER BLACK-SCHOLES MODEL (FOBSM)

To achieve the goal, we introduce a time-fractional BSM by employing Riemann-Liouville fractional derivatives within the framework of partial differential equations (PDEs). The Riemann-Liouville mathematical tool facilitates the computation of fractional derivatives. It plays a vital role in capturing the intricate dynamics of financial data, particularly when dealing with long memory, fractal behavior, or non-Gaussian distributions.

 TABLE 1.
 PSEUDOCODE (RIEMANN-LIOUVILLE FRACTIONAL DERIVATIVES)

function fractional_derivative(C, alpha, delta_t): n = length(C) result = array of zeros with the same length as C
<pre>for i from 1 to n - 1: integral_sum = 0.0 for k from 0 to i - 1: integral_sum = integral_sum + ((i - k) ^ (-alpha)) * C[k] result[i] = (1 / gamma(1 - alpha)) * integral_sum * (delta_t ^ (- alpha))</pre>
return result

Following the introduction of the traditional BSM, PDEs theory and methodology started to gain popularity for the research of option pricing issues. Several researchers have emphasized the study of fractional differential equations (e.g., [15]; [16]; etc.). Eq. (4) presents the option price using the BSM equation.

$$C_{FBM}(S, K, T, r, \sigma) = Ke^{-rT}N(-d_2) - SN(-d_1)$$
 (4)

FOBSM is given by Eq. (5), which extends the partial differential equations by applying fractional derivatives with both 1^{st} order and 2^{nd} order derivatives:

$$\frac{\partial^{\alpha} c}{\partial t^{\alpha}} + rS \frac{\partial^{\theta} c}{\partial s^{\theta}} + \frac{1}{2} \sigma^2 S^2 \frac{\partial^{2\theta} c}{\partial s^{2\theta}} - rC - TC(t) = 0 \quad (5)$$

where,
$$0 < \alpha < 1, S \ge 0, t \ge 0$$
 and $t \in [0, T]$, where $0 < \theta < 1$

Eq. (5) is the continuous form, where $\partial^{\alpha}C/\partial t^{\alpha} =$ fractional time derivative of the option price C with respect to time t, where $\alpha =$ order of the time fractional derivative. This portion of our work is based on the research work [17], which derived a numerical scheme of second order in space. Eq. 6 displays the fractional time derivative.

$$\frac{\partial^{\alpha} c}{\partial t^{\alpha}} = \frac{1}{\Gamma(1-\alpha)} \int_{0}^{t} (t-\tau)^{-\alpha} \frac{\partial c}{\partial \tau} d\tau \tag{6}$$

The FOBSM equation (Eq. 5) with Riemann-Liouville fractional derivatives becomes:

$$\frac{1}{\Gamma(1-\alpha)} \int_0^t (t-\tau)^{-\alpha} \frac{\partial C}{\partial \tau} d\tau + rS \frac{\partial^{\theta} C}{\partial S^{\theta}} + \frac{1}{2} \sigma^2 S^2 \frac{\partial^2 \theta}{\partial S^{2\theta}} - rC - TC(t) = 0$$
(7)

where, $0 < \alpha < 1, S \ge 0, t \ge 0$ and $t \in [0, T], 0 < \theta < 1$

Eq. 8 displays the discretize form of this using finite difference:

$$\frac{\partial^{\alpha} c}{\partial t^{\alpha}} \approx \frac{1}{\Gamma(1-\alpha)} \sum_{k=0}^{i-1} (t_i - t_k)^{-\alpha} (\Delta C_k) u \tag{8}$$

Where, t = current time step, t_i = current time, Δt = time step size, ΔC_k = change in C from time t_k to t_{k+1} .

The fractional derivative of order θ approximated as:

$$\frac{\partial^{\theta} C}{(\partial S)^{\theta}} \approx D_{S}^{\theta} C_{i,j} \tag{9}$$

where D_s^{θ} is fractional difference operator.

Contrary to integer-order differential operators, which are local, fractional-order differential operators are nonlocal, allowing a system's next state to depend on both its present state and its past state ([18], [19]). When we add fractional derivatives to the Black-Scholes-Merton model, we are using fractional-order differential operators.

A. Stationarity assumptions

The stationarity assumption is a fundamental concept in time series analysis and stochastic processes. In the context of financial modeling, including the BSM model and its extensions, stationarity assumptions are important considerations.

1) Fractional BSM Model and Stationarity:

Fractional calculus deals with derivatives and integrals of non-integer orders. It extends the traditional concepts of differentiation and integration to include fractional or noninteger orders. Though fractional calculus allows for the incorporation of non-standard diffusion phenomena, including long memory and volatility clustering; however, the degree of non-stationarity introduced depends on the choice of fractional orders and the modeling assumptions, so the level of stationarity vs. non-stationarity can vary in practice. In this case, the selection of fractional orders (α and θ) in the fractional calculus equations is a crucial decision. Different values of these can lead to varying degrees of nonstationarity and memory effects in the model. We need to calibrate these parameters based on the specific characteristics of the data. Thus, when introducing fractional derivatives to the BSM model, the assumption of stationarity becomes more flexible.

IV. NEURAL NETWORK INTEGRATION

The ability of neural networks to approximate the relationship between multiple Black-Scholes parameters and the ultimate option price has been established by researchers ([20], [21]). The growing utilization of neural networks as function approximators [22] and numerical solvers has opened new horizons in the fields of machine learning and numerical analysis ([23], [24]). Building upon these foundational contributions, a comprehensive literature review was presented [25] which reveals that neural networks have been employed in option pricing since the early 1990s.

Neural networks, particularly those employing the Universal Approximation-Rectified Linear Unit (ReLU), possess the capability to approximate any continuous function within bounded subsets of real numbers [26]. Furthermore, empirical evidence suggests that neural networks often outperform the Black-Scholes model in many scenarios [27]. Notably, neural networks tend to excel in stable market conditions, whereas the Black-Scholes model exhibits superiority in more volatile market environments [28]. These findings have served as compelling motivation for the integration of neural networks into our research study.

Fig. 2 displays the convergence of the mean squared error (MSE) for the integrated model using a different optimizer (Adam, SGD, RMSprop). During training, each optimizer adjusts the model's weights to reduce the MSE between the predicted and actual option prices.

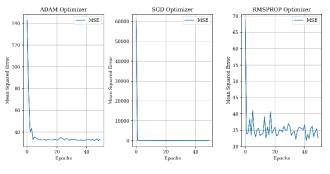


Fig. 1. Comparison of different optimizers.

From the plots, we can see ADAM consistently results in a lower MSE and converges more quickly; it can be considered more effective for this specific problem. However, we have used a custom loss function, which combines both mean squared error (MSE) loss and a BSMbased loss.

V. MODEL ARCHITECTURE AND LOSS

We simulated realistic financial scenarios to generate synthetic with the key parameters S, K, T, r, σ and θ . These parameters vary within predefined ranges to create diverse data points. The fractional BSM introduces two fractional orders: α (for time) and θ (for spatial derivatives).

A. Fractional Derivative Implementation

We implement fractional derivatives using the Riemann-Liouville fractional derivative numerical approximation. It iterates over points in the time domain and computes the left Riemann-Liouville fractional derivative for each point based on the generated data.

B. Discretization Process

To calculate the fractional derivative numerically, we discretized the integral in the Riemann-Liouville formula. For each data point, the code computes option prices using both the fractional Black-Scholes formula and the traditional Black-Scholes formula. The fractional Black-Scholes formula mitigates issues related to singularity and avoids division by zero by adding a small constant (\in). Three key features for each data point were extracted:

- The last value of the option price
- The last value of the fractional time derivative
- The last value of the fractional spatial derivative

Normalization is performed on these features by subtracting the mean and dividing by the standard deviation to ensure that features have similar scales.

We design and construct a simple feedforward neural network (NN) to test our hypothesis. The architecture encompasses an initial input layer comprised of two neurons. These two neurons are dedicated to encoding the essential information regarding the normalized fractional time derivative and fractional spatial derivative, both of which are integral components of this model. Within the NN, there are two subsequent hidden layers, each of considerable depth, housing 64 neurons in each layer. These hidden layers are pivotal in the neural network's ability to capture intricate patterns and relationships within the data. To facilitate the activation of these hidden neurons, Rectified Linear Unit (ReLU) activation functions have been employed. The predictive capability is realized through the presence of an output layer with a singular neuron. This singular neuron serves as the neural network's interface for generating predictions related to the anticipated option prices, thereby encapsulating the core objective of the study.

C. Loss function

The NN compiled using the Adam optimizer and mean squared error (MSE) loss function.

$$MSE = \frac{1}{n} \sum_{i=1}^{n} (\hat{y}_i - y_i)^2$$
(10)

The network trained using the training data for 500 epochs. The batch size is set to 32, and 20% of the training data is used as a validation set. Early stopping is employed to prevent overfitting, monitoring the validation loss for improvement. Fig. 2 & 3 display the training – validation loss and actual vs predicted option pricing, respectively.

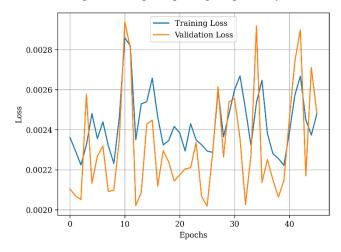
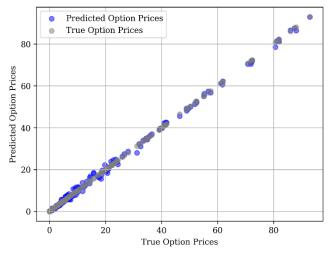


Fig. 2. Learning curve.





To this end, this article presents a novel approach to option pricing that combines fractional calculus, numerical methods, adaptive techniques, and neural networks. Based on the theoretical foundation and experiments with synthetic data, this approach is likely to improve the accuracy of predicting option prices by accounting for memory, longterm dependencies, and complex behaviors. It also adds a data-driven element, capturing intricate financial data patterns and offering an alternative perspective on option pricing. The model is trained and tested on synthetic data. While testing on synthetic data can help assess how well the model performs under controlled conditions, it is essential to validate the model's performance on real financial data which is the future direction beyond the scope of this work.

TABLE 2.COMPUTER CODE

```
"fractional derivative using Riemann-Liouville method"""
def fractional derivative(C, alpha, delta t):
    n = len(C)
     result = np.zeros like(C)
     for i in range(1, n):
          integral sum = 0.0
          for k in range(i):
              integral_sum += ((i - k) ** (-alpha)) * C[k]
         result[i] = (1 / gamma(1 - alpha))* integral_sum * (delta_t ** (-
alpha))
    return result
"""synthetic data"""
num data points = 1000
S = np.random.uniform(50, 150, num_data_points)
K = np.random.uniform(50, 150, num_data_points)
T = np.random.uniform(0.1, 1.0, num data points)
r = np.random.uniform(0.01, 0.05, num_data_points)
sigma = np.random.uniform(0.1, 0.5, num_data_points)
"""option prices using a time and price fractional BSM"""
alpha_price = 0.7
alpha_time = 0.5
option prices = np.zeros((num data points,))
fractional price derivatives = np.zeros((num data points,))
fractional_time_derivatives = np.zeros((num_data_points,))
for i in range(num data points):
     t = np.linspace(0, T[i], 1000)
     delta t = t[1] - t[0]
     S0 = S[i]
     K0 = K[i]
    r0 = r[i]
     sigma0 = sigma[i]
     epsilon = 1e-10
     if sigma0 < epsilon or t[-1] < epsilon:
         continue
     """option price using the BSM"""
     d1 = (np.log(S0 / (K0 + epsilon)) + (r0 + (sigma0 ** 2) / 2) * t) / (K0 + epsilon)) + (r0 + (sigma0 ** 2) / 2) * t) / (K0 + epsilon)) + (r0 + (sigma0 ** 2) / 2) * t) / (K0 + epsilon)) + (r0 + (sigma0 ** 2) / 2) * t) / (K0 + epsilon)) + (r0 + (sigma0 ** 2) / 2) * t) / (K0 + epsilon)) + (r0 + (sigma0 ** 2) / 2) * t) / (K0 + epsilon)) + (r0 + (sigma0 ** 2) / 2) * t) / (K0 + epsilon)) + (r0 + (sigma0 ** 2) / 2) * t) / (K0 + epsilon)) + (r0 + (sigma0 ** 2) / 2) * t) / (K0 + epsilon)) + (r0 + (sigma0 ** 2) / 2) * t) / (K0 + epsilon)) + (r0 + (sigma0 ** 2) / 2) * t) / (K0 + epsilon)) + (r0 + (sigma0 ** 2) / 2) * t) / (K0 + epsilon)) + (r0 + (sigma0 ** 2) / 2) * t) / (K0 + epsilon)) + (r0 + (sigma0 ** 2) / 2) * t) / (K0 + epsilon)) + (r0 + (sigma0 ** 2) / 2) * t) / (K0 + epsilon)) + (r0 + (sigma0 ** 2) / 2) * t) / (K0 + epsilon)) + (r0 + (sigma0 ** 2) / 2) * t) / (K0 + epsilon)) + (r0 + (sigma0 ** 2) / 2) * t) / (K0 + epsilon)) + (r0 + (sigma0 ** 2) / 2) * t) / (K0 + epsilon)) + (r0 + (sigma0 ** 2) / 2) * t) / (K0 + epsilon)) + (r0 + (sigma0 ** 2) / 2) * t) / (K0 + epsilon)) + (r0 + (sigma0 ** 2) / 2) * t) / (K0 + epsilon)) + (r0 + (sigma0 ** 2) / 2) * t) / (K0 + epsilon)) + (r0 + (sigma0 ** 2) / 2) * t) / (K0 + epsilon)) + (r0 + (sigma0 ** 2) / 2) * t) / (K0 + epsilon)) + (r0 + (sigma0 ** 2) / 2) * t) / (K0 + epsilon)) + (r0 + (sigma0 ** 2) / 2) * t) / (K0 + epsilon)) + (r0 + (sigma0 ** 2) / 2) * t) / (K0 + epsilon)) + (r0 + (sigma0 ** 2) / 2) * t) / (K0 + epsilon)) + (r0 + (sigma0 ** 2) / 2) * t) / (K0 + epsilon)) + (r0 + (sigma0 ** 2) / 2) * t) + (sigma0 ** 2) / (K0 + epsilon)) + (K0 + epsi
(sigma0 * np.sqrt(t))
d2 = d1 - sigma0 * np.sqrt(t)
    option price = (
          K0 \stackrel{\frown}{*} np.exp(-r0 * t) * norm.cdf(-d2) - S0 * norm.cdf(-d1))
      ""fractional price derivative for this data point"""
     fractional_price_deriv = fractional_derivative(option_price,
alpha price, delta t)
      ""fractional time derivative for this data point"""
     fractional_time_deriv = fractional_derivative(option_price,
alpha time, delta t)
     option_prices[i] = option_price[-1]
     fractional_price_derivatives[i] = fractional_price_deriv[-1]
     fractional time derivatives[i] = fractional time deriv[-1]
"""Normalize the data"""
mean_option_prices = option_prices.mean()
std option prices = option prices.std()
mean_price_derivatives = fractional_price_derivatives.mean()
std price derivatives = fractional price derivatives.std()
mean time derivatives = fractional time derivatives.mean()
std_time_derivatives = fractional_time_derivatives.std()
```

normalized_option_prices = (option_prices - mean_option_prices) / std_option_prices normalized_price_derivatives = (fractional_price_derivatives mean price derivatives) / std price derivatives normalized time derivatives = (fractional time derivatives mean time derivatives) / std_time_derivatives """neural network model""" def build neural network(input dim): model = tf.keras.Sequential([tf.keras.layers.Input(shape=(input dim,)), tf.keras.layers.Dense(64, activation='relu'), tf.keras.layers.Dense(64, activation='relu'), tf.keras.layers.Dense(1) return model X = np.column_stack((normalized_price_derivatives, normalized time derivatives)) neural network = build_neural_network(input_dim=2) neural_network.compile(optimizer='adam', loss='mse') train size = int(0.8 * len(X))X_train, X_test = X[:train_size], X[train_size:] y train, y test = normalized option prices[:train size], normalized_option_prices[train_size:] early_stopping = tf.keras.callbacks.EarlyStopping(monitor='val_loss', patience=20, restore best weights=True) neural_network.fit(X_train, y_train, epochs=500, batch_size=32, validation_split=0.2, callbacks=[early_stopping]) mse = neural network.evaluate(X test, y test) predicted_option_prices = neural_network.predict(X_test) denormalized_predictions = (predicted_option_prices *

VI. LIMITATIONS & FUTURE DIRECTION

std option prices) + mean option prices

While the work introduces a novel and promising approach to option pricing, it should be seen as a starting point for further research and refinement. It is theoretical in nature and focuses on integrating mathematical and computational techniques. The model's performance needs to be validated against real-world option pricing scenarios and historical data to assess accuracy and robustness. The integration involves tuning multiple parameters, including the trade-off parameter (λ) and neural network architecture optimization parameters. Finding the optimal and combination of these parameters can be challenging and timeconsuming. Practitioners often use cross-validation, grid search, random search, or Bayesian optimization to systematically explore the parameter space and identify a reasonable set of parameters to solve these difficulties. FOBSM's accuracy is required to be empirically evaluated using historical data. The financial industry is known for its conservative approach to adopting new models and technologies. Investigating how well the proposed model can be integrated into existing financial systems and regulatory frameworks is crucial for its real-world adoption.

VII. CONCLUSION

This study marks a substantial advancement in the pursuit of greater precision in option pricing models. Through the fusion of mathematical rigor and computational prowess, our objective has been to diminish the divide between theoretical models and the intricate realities of financial markets. It is imperative to acknowledge that our scholarly voyage remains an ongoing endeavor. The trajectory toward refining option pricing is a dynamic and ever-evolving domain within research.

REFERENCES

- M Joshi, S Bhosale, VA Vyawahare. A survey of fractional calculus applications in artificial neural networks. Artificial Intelligence Review, 1-54, 2023.
- [2] R. Caponetto. Fractional order systems: modeling and control applications (Vol. 72). World Scientific, 2010.
- [3] F. Black, & M. Scholes. The pricing of options and corporate liabilities. Journal of political economy, 81(3), 637-654, 1973.
- [4] RJ. Rendleman. Two-state option pricing. The Journal of Finance, 34(5), 1093-1110, 1979.
- [5] Z Jin, G Liu, H Yang. Optimal consumption and investment strategies with liquidity risk and lifetime uncertainty for Markov regimeswitching jump diffusion models. European Journal of Operational Research, 280(3), 1130-1143, 2020.
- [6] JL Kirkby, D Nguyen. Efficient Asian option pricing under regime switching jump diffusions and stochastic volatility models. Annals of Finance, 16(3), 307-351, 2020.
- [7] M. Fukasawa, T. Takabatake, & R. Westphal. Consistent estimation for fractional stochastic volatility model under high-frequency asymptotics. Mathematical Finance, 32(4), 1086-1132, 2022.
- [8] XJ He, W Chen. A closed-form pricing formula for European options under a new stochastic volatility model with a stochastic long-term mean. Mathematics and Financial Economics, 15, 381-396, 2021.
- [9] G. Orlando, & G. Taglialatela. A review on implied volatility calculation. Journal of Computational and Applied Mathematics, 320, 202-220, 2017.
- [10] R. Culkin, & SR. Das. Machine learning in finance: the case of deep learning for option pricing. Journal of Investment Management, 15(4), 92-100, 2017.
- [11] P. Sawangtong, K. Trachoo, W. Sawangtong, & B. Wiwattanapataphee. The analytical solution for the BlackScholes equation with two assets in the Liouville-Caputo fractional derivative sense. Mathematics, 6(8), 129, 2018.
- [12] RJ. Rendleman. Two-state option pricing. The Journal of Finance, 34(5), 1093-1110, 1979.
- [13] Z Jin, G Liu, H Yang. Optimal consumption and investment strategies with liquidity risk and lifetime uncertainty for Markov regimeswitching jump diffusion models. European Journal of Operational Research, 280(3), 1130-1143, 2020.
- [14] A. Gregoriou. Modeling the non-linear behaviour of option price deviations from the Black Scholes model. Journal of Economic Studies, 37(1), 26-35, 2010.

- [15] Z Jin, G Liu, H Yang. Optimal consumption and investment strategies with liquidity risk and lifetime uncertainty for Markov regimeswitching jump diffusion models. European Journal of Operational Research, 280(3), 1130-1143, 2020.
- [16] Z. Cen, & A. Le. A robust and accurate finite difference method for a generalized Black–Scholes equation. Journal of Computational and Applied Mathematics, 235(13), 3728-3733, 2011.
 [17] Ž. Tomovski, R. Hilfer, & HM. Srivastava. Fractional and operational
- [17] Z. Tomovski, R. Hilfer, & HM. Srivastava. Fractional and operational calculus with generalized fractional derivative operators and Mittag– Leffler type functions. Integral Transforms and Special Functions, 21(11), 797-814, 2010.
- [18] SO. Edeki, S. O, OO. Ugbebor, & EA. Owoloko. Analytical solution of the time-fractional order Black-Scholes model for stock option valuation on no dividend yield basis. IAENG International Journal of Applied Mathematics, 47(4), 1-10, 2017.
- [19] BA Wade, AQM Khaliq, M Yousuf, J Vigo-Aguiar. On smoothing of the Crank–Nicolson scheme and higher order schemes for pricing barrier options. Journal of Computational and Applied Mathematics, 204(1), 144-158, 2007.
- [20] S Liu, A Borovykh, LA Grzelak, & CW Oosterlee. A neural networkbased framework for financial model calibration. Journal of Mathematics in Industry, 9, 1-28, 2019.
- [21] S. Liu, CW. Oosterlee, & SM. Bohte. Pricing options and computing implied volatilities using neural networks. Risks, 7(1), 16, 2019.
- [22] K. Hornik, M. Stinchcombe, & H. White. Multilayer feedforward networks are universal approximators. Neural networks, 2(5), 359-366, 1989.
- [23] R. Culkin, & SR. Das. Machine learning in finance: the case of deep learning for option pricing. Journal of Investment Management, 15(4), 92-100, 2017.
- [24] J Han, A Jentzen, WE. Solving high-dimensional partial differential equations using deep learning. Proceedings of the National Academy of Sciences, 115(34), 8505-8510, 2018.
- [25] J. Ruf, & W. Wang. Neural networks for option pricing and hedging: a literature review. arXiv preprint arXiv:1911.05620, 2019.
- [26] B Hanin, M Sellke. Approximating continuous functions by relu nets of minimal width. arXiv preprint arXiv:1710.11278, 2017.
- [27] J. Bennell, & C. Sutcliffe. Black–Scholes versus artificial neural networks in pricing FTSE 100 options. Intelligent Systems in Accounting, Finance & Management: International Journal, 12(4), 243-260, 2004.
- [28] Z. İltüzer. Option pricing with neural networks vs. BlackScholes under different volatility forecasting approaches for BIST 30 index options. Borsa Istanbul Review, 22(4), 725-742, 2022.