THE NASH-WILLIAMS ORIENTATION THEOREM FOR GRAPHS WITH COUNTABLY MANY ENDS

AMENA ASSEM, MARCEL KOLOSCHIN, AND MAX PITZ

ABSTRACT. Nash-Williams proved in 1960 that a finite graph admits a k-arc-connected orientation if and only if it is 2k-edge-connected, and conjectured that the same result should hold for all infinite graphs, too.

Progress on Nash-Williams's problem was made by C. Thomassen, who proved in 2016 that all 8k-edge-connected infinite graphs admit a k-arc connected orientation, and by the first author, who recently showed that edge-connectivity of 4k suffices for locally-finite, 1-ended graphs.

In the present article, we establish the optimal bound 2k in Nash-Williams's conjecture for all locally finite graphs with countably many ends.

1. INTRODUCTION

A directed multigraph is k-arc-connected if from any vertex v to any other vertex w of the graph there exist k arc-disjoint forwards directed paths. Clearly, the underlying undirected graph of a k-arc-connected multigraph must be 2k-edge-connected. The classic orientation theorem of Nash-Williams from 1960 asserts that for finite multigraphs, also the following converse is true.

Theorem 1.1 (Nash-Williams [14]). Every finite 2k-edge-connected multigraph has a k-arcconnected orientation.

In the same paper, Nash-Williams claimed that his result also holds for infinite graphs – but 10 years later, Nash-Williams retracted his claim in [15, § 8]. Despite significant effort, it has remained open ever since whether the orientation theorem holds for infinite graphs as well.

So far, for arbitrary infinite graphs, only the case k = 1 was known, proved by Egyed by a Zorn's lemma argument already in 1941 [7]. To appreciate the difficulty of the general case, note that a priori it is not even clear whether *any* sufficiently large edge-connectivity implies the existence of a k-arc-connected orientation. This is different for finite multigraphs, where a simple argument shows that every 4k-edge-connected multigraph has a k-arc-connected orientation: By the Nash-Williams/Tutte tree packing theorem [6, Corollary 2.4.2], any such graph has 2k edgedisjoint spanning trees, so after fixing a common root, we may simply orient half of the trees away from and the other half towards the root. This approach, however, is blocked for infinite

²⁰¹⁰ Mathematics Subject Classification. 05C20,05C40,05C63.

Key words and phrases. infinite graph; orientation theorem, lifting.

graphs: there exist locally finite graphs of arbitrarily large finite (edge-)connectivity that do not even posses two edge-disjoint spanning trees [1].

Motivated by the above considerations, Thomassen has asked in 1985 whether there is a function $f: \mathbb{N} \to \mathbb{N}$ such that any f(k)-edge-connected multigraph has a k-arc-connected orientation [17]. This conjecture has been featured again in [4, Conjecture 8], where also a topological variation of the problem was suggested by allowing directed topological arcs in the space consisting of G together with all its ends; this topological version has been recently solved by Jannasch [10].

More than 50 years after Nash-Williams finite orientation theorem and about 30 years after posing his own conjecture, C. Thomassen achieved a breakthrough towards the orientation theorem by proving that every finite 8k-edge-connected multigraph has a k-arc-connected orientation [18], giving $f(k) \leq 8k$. Recently, A. Assem further improved this bound to 4k in the case of oneended, locally finite graphs [3]. Their proof strategies employ successively more refined variants of Mader's *lifting theorem* from 1978 [13], 1992 [8] and 2016 [16] and 2022 [2], results that were certainly not available to Nash-Williams in 1960.

In the present note (see Section 6), we further improve on Thomassen's and Assem's arguments in order to get the 4k bound for all graphs, and the best possible bound of 2k for all locally finite graphs with countably many ends.

2. Boundary-linked decompositions

Our first ingredient is a modification of a decomposition result due to Thomassen, developed for his proof that 8k-edge connectivity yields a k-arc-connected orientation.

Recall that an end ω of a graph G is an equivalence class of rays, where two rays of G are equivalent if there are infinitely many vertex-disjoint paths between them in G. Now let G = (V, E) be a locally finite connected graph. The boundary of a set of vertices B is the collection of edges in G with one endvertex in B and the other one outside of B. A set of vertices $B \subset V$ is called boundary-linked if the induced subgraph G[B] together with its boundary has a collection of pairwise edge-disjoint equivalent rays R_1, R_2, \ldots such that each edge in the boundary is the first edge of one of the rays R_i . If we want to refer to which end ω those rays belong, we say that B is ω -boundary-linked.

Theorem 2.1 (C. Thomassen [18, Theorem 1]). Let G be a locally finite, connected graph. Then for every finite set of vertices A' in G, there is a finite set of vertices $A \supseteq A'$ such that $V(G) \setminus A$ can be partitioned into finitely many boundary-linked sets each with finite boundary in G.

Note, however, that the boundary linked sets in Thomassen's theorem do not generally coincide with the components of G - A, i.e. there might be edges between two boundary-linked sets. Our next result shows that for graphs with only countably many ends, we can obtain such a stronger partition: **Theorem 2.2.** Let G be a locally finite, connected graph with at most countably many ends. Then for every finite set of vertices A' in G, there is a finite set of vertices $A \supseteq A'$ such such that all components of G - A are boundary-linked.

Before we turn towards the proof, we remark that the assumption of G having only countably many ends is necessary. Indeed, the following graph contains no finite set of vertices A of size at least 2 such that all components of G - A are boundary linked:

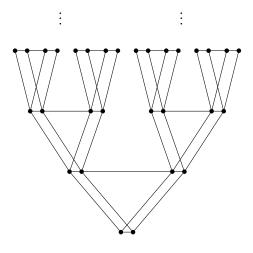


FIGURE 1. A tree-like graph witnessing the optimality of Theorem 2.2.

Formally, let T be the rooted, infinite binary tree, whose vertices are given by the finite, binary sequences. Let $G_0 = T \times \{0\}$ and $G_1 = T \times \{1\}$ be two copies of the binary tree. Then G is the graph consisting of G_0 and G_1 together with all edges of the form (t, 0)(t, 1) for $t \in T$ as well as $(t^0, 0)(t^1, 1)$ for all $t \in T$, cf. Figure 1. Then every end of G contains at most 3 pairwise edge-disjoint rays; but for every finite set of vertices A of size at least 2, there will be a component of G - A with boundary size at least 4. We omit the details.

Proof of Theorem 2.2. Let $\{\omega_1, \omega_2, ...\}$ be an enumeration of the ends of G. Let E_1 be a cut of minimal size separating A' from ω_1 . By minimality of E_1 , the component B_1 of $G-E_1$ containing ω_1 has boundary E_1 , and is boundary-linked to ω_1 , see e.g. [5, Lemma 10]. Let $A_1 := N(B_1)$ consist of all vertices outside of B_1 with a neighbour in B_1 .

Now assume that for $n \ge 1$ we have already defined finite sets of vertices A_1, \ldots, A_n and disjoint boundary-linked sets B_1, \ldots, B_n . Since G is locally finite, the subgraph

$$G - \left(A' \cup \bigcup_{i=1}^{n} (A_i \cup B_i)\right)$$

has only finitely many components. If all of them are finite, then we add the remaining vertices to $A' \cup A_1 \cup \cdots \cup A_n$ to obtain our desired set of vertices A with boundary-linked components B_1, \ldots, B_n . If not, then each infinite component contains a ray (again, because G is locally finite). Let ω_m be the first end in our enumeration for which there is a ray left. As above, let E_{n+1} be a cut of minimal size separating $A' \cup A_1 \cup \cdots \cup A_n$ from ω_m . Then the component B_{n+1} of $G - E_{n+1}$ containing ω_m has boundary E_{n+1} and is boundary-linked to ω_m . Letting A_{n+1} be the endvertices of edges in E_{n+1} outside of B_{n+1} completes the recursive construction.

Suppose for a contradiction that this procedure does not terminate. In this case, the sets B_1, B_2, \ldots induce an open partition of the endspace of G. Since G is locally finite, the endspace is compact [6, Proposition 8.6.1], so there is a finite subcover. It follows that we already covered all ends after finitely many steps, a contradiction.

3. Immersions of finite graphs of prescribed connectivity

If G is a graph and H is a graph with vertices x_1, x_2, \ldots, x_n , then an *immersion* of H in G is a subgraph of G consisting of n distinguished vertices y_1, y_2, \ldots, y_n and a collection of pairwise edge-disjoint paths in G such that for each edge $x_i x_j$ in H there is a corresponding path in the collection from y_i to y_j . This immersion is said to be on $\{y_1, \ldots, y_n\}$. This subgraph of G is a *strong immersion* of H if additionally, any such path joining y_i, y_j avoids all other distinguished vertices y_k .

Theorem 3.1 (C. Thomassen [18, Theorem 4]). Let k be a positive integer, G = (V, E) be a 2kedge-connected graph and $A \subseteq V$ be a finite set of vertices such that $V(G) \setminus A$ can be partitioned into finitely many boundary linked sets each with finite boundary. Then G contains a strong immersion of a finite Eulerian k-edge-connected graph on the vertex set A.

Thomassen's proof proceeds as follows. First, he contracts each boundary linked set to a new dummy vertex, resulting in a finite 2k-edge-connected multigraph H'. Then, Thomassen spends half the connectivity to move to a spanning Eulerian k-edge-connected subgraph H of H'. To obtain the final Eulerian immersion on A, he successively replaces pairs of edges at dummy vertices by pairwise edge-disjoint paths inside the corresponding boundary linked sets such that k-edge-connectivity is preserved for vertices in A throughout. For this last step, Thomassen proved a variant of Mader's lifting theorem, for Eulerian graphs, by studying what he called the *bad graph*, which encodes the information of which pairs of edges incident with the dummy vertex are not replaceable by paths as described above.

To reach our target of optimizing the constants, however, we must make do without the Eulerian condition, which causes a number of technical challenges. Here is our eventual result that takes the role of Thomassen's Theorem 3.1:

Theorem 3.2. Let $k \ge 2$ be an integer and G be a 2k-edge-connected, locally finite graph, and let A be a set of vertices such that each component of G - A is boundary linked.

Then there is a set of vertices $X \subseteq V(G) \setminus A$ containing at most one vertex from each boundarylinked component such that G contains an immersion of a finite, 3-edge-connected multigraph H on $A \cup X$ with the following properties:

- (i) $d_H(x) = 3$ for all $x \in X$,
- (ii) $\lambda_H(a,b) \geq 2k$ for all distinct $a,b \in A$, and

(iii) any edge in G between two vertices in A is also an edge in H.

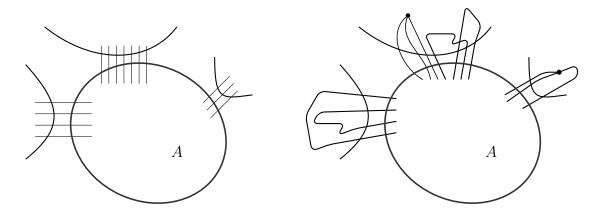


FIGURE 2. Connecting pairs of edges.

We picture this as follows: Starting from a family of boundary linked sets as illustrated on the left, we carefully connect pairs of edges by edge-disjoint paths in G (each represented by an additional edge in H) until – for boundary-linked components with odd boundary – there are 3 edges left, which we connect via edge-disjoint paths to a vertex in X resulting in a vertex of degree 3 in H, as pictured on the right (in the immersed graph, x might have a larger, odd degree).

In order to make this precise, we need to introduce the lifting operation pioneered by Lovász [12], Mader [13] and Frank [8]. Let G = (V + s, E) be a finite multigraph, i.e. parallel edges are allowed but no loops. *Lifting* two distinct edges sx, sy incident with s means deleting them and adding instead a new edge xy (possibly parallel to existing edges between x and y).

The local edge-connectivity, i.e. the maximum number of edge-disjoint paths between two vertices x and y in G, is denoted by $\lambda_G(x, y)$. A target connectivity is a function τ , whose values are non-negative integers, such that $\tau(x, y) \leq \lambda_G(x, y)$ for any two vertices x and y in G. Suppose G = (V + s, E) is a finite multigraph. A pair of edges incident with s is called τ -admissible if after lifting them, we obtain a graph G' such that $\lambda_{G'}(x, y) \geq \tau(x, y)$ for all $x, y \in V$. The corresponding lifting graph $L(G, s, \tau)$ is the graph whose vertices are the edges incident with s, where two of them are adjacent if and only if they form a τ -admissible pair.

In [2, 16, 18], the lifting graph was studied for k-edge-connected multi-graphs and constant target function $\tau \equiv k$. In the context of Theorem 3.2, however, we have a prescribed vertex

set A and several (dummy) vertices for which, one after another, we want to lift edges in order to find the desired immersion. In this context, we are interested only in preserving the edgeconnectivity 2k for vertices in A. But this requirement can easily be modelled in terms of a target function τ . Indeed, define

$$\tau_A(x,y) = \begin{cases} 2k & \text{if } x, y \in A, \\ 0 & \text{otherwise.} \end{cases}$$

Now our proof relies on the following structural result on the lifting graph, which fine tunes the methods from [2, 16].

Theorem 3.3. Let G be a finite graph, 2k an even integer, and A a proper subset of V(G) such that between any two vertices in A there are 2k edge-disjoint paths in G. Assume that there is no edge with both end-vertices outside of A, and let s be a vertex not in A with $\deg(s) > 3$. Then $L(G, s, \tau_A)$ is either

- a complete multipartite graph or,
- consists of an isolated vertex and a complete bipartite graph with equally sized partition classes. Hence, this last case can only occur if deg(s) is odd.

We postpone the proof of Theorem 3.3 to the next section, so that we can immediately show how Theorem 3.2 follows. When speaking of an admissible pair of edges, it is always understood that we mean admissible with respect to τ_A . In the proof below, we will make use of the following well-known observation:

Observation 3.4. If, after lifting the admissible pair $\{e_1, e_2\}$, the pair $\{e_3, e_4\}$ is admissible, then e_3, e_4 is admissible in the original graph.

Proof of Theorem 3.2. Given Theorem 3.3, the proof now follows almost exactly along the lines of [3, Lemma 3.1]. We give the full argument for the convenience of the reader.

So let G be a 2k-edge-connected, locally finite graph, and let A be a set of vertices such that each component of G - A is boundary linked. Let G_1 be the finite graph obtained by contracting each of the boundary-linked components B_1, \ldots, B_n into a single vertex s_1, \ldots, s_n (keeping all parallel edges that arise). Then G_1 is 2k-edge-connected; Since $k \ge 2$, deg $(s_i) > 3$ and G_1 has no bridge. Moreover, $A \subset G_1$ is such that every edge in G_1 is incident with a vertex from A.

We now lift edges at s_1, \ldots, s_n in turn, preserving the property that $\lambda(x, y) \geq 2k$ for $x, y \in A$. Consider the lifting graph $L(G_1, s_1, \tau_A)$. Its vertices are the edges $e_1, e_2, \ldots, e_{\deg(s_1)}$ incident with s_1 . We now define another graph M, the ray graph, on this vertex set. We consider a set \mathcal{R} of edge-disjoint rays $R_1, R_2, \ldots, R_{\deg(s_1)}$ in B_1 starting with the edges $e_1, e_2, \ldots, e_{\deg(s_1)}$ in the boundary of B_1 , and add an edge between two vertices e_i, e_j in M if in B_1 there are infinitely many pairwise disjoint paths joining R_i, R_j having only their endpoints in common with $\bigcup \mathcal{R}$. Since these rays belong to the same end of G, it follows that M is connected. Now if the graphs $L(G_1, s_1, \tau_A)$ and M have a common edge joining e_i, e_j , say, then let P be a path in $G[B_1]$ joining R_i, R_j such that P has only its endvertices in common with $\bigcup \mathcal{R}$. Let $P_{i,j}$ be a path in $R_i \cup R_j \cup P$ starting and terminating with e_i, e_j . Now delete the edges of $P_{i,j}$ from $G[B_1]$, lift e_i, e_j in G_1 resulting in a new graph G'_1 and define a new graph M (where we disregard R_i, R_j from \mathcal{R}) and a new lifting graph $L(G'_1, s_1, \tau_A)$ (without the edges e_i, e_j). If the new M and the new lifting graph have a common edge, we repeat the above argument to find a new path in $G[B_1]$ and lift the corresponding edges in the new G'_1 . Note that this new path may go through the rays disregarded from \mathcal{R} . Repeat this procedure for as long as possible. There are three possible outcomes:

Case 1: $\deg(s_1)$ is even. Then by Theorem 3.3, the lifting graph is always a complete multipartite graph, so it has disconnected complement. Since M is connected, the two graphs will always have a common edge, and so the above procedure will continue until all edges at s_1 have been lifted.

Case 2: deg (s_1) is odd, and the above procedure continues until deg $(s_1) = 3$. Write e_i, e_j and e_k for the three remaining edges incident with s_1 . Since the current ray graph M on e_i, e_j and e_k is connected, one of the edges, say e_i , is connected to the other two in M. Pick paths P_j and P_k in $G[B_1]$ joining R_i, R_j and R_i, R_k . Inside $R_i \cup R_j \cup R_k \cup P_j \cup P_k$, we find a vertex x_1 together with three edge-disjoint paths from x_1 to e_i, e_j, e_k .

Case 3: deg (s_1) is odd, and the above procedure terminates before s_1 reaches degree 3. Then by Theorem 3.3, the current lifting graph consists of an isolated vertex e^* and a complete bipartite graph with partition classes say e_1, \ldots, e_j and e'_1, \ldots, e'_j . Since M is connected, and M and the lifting graph contain no common edge, e^* has neighbours say e_1 and e'_1 in M. Let R^* , R and R' be the rays of \mathcal{R} that begin with e^* , e_1 and e'_1 . Pick disjoint paths P and P'between R, R^* and R', R^* . Inside $R^* \cup R \cup R' \cup P \cup P'$, we find a vertex x_1 together with three edge-disjoint paths from x_1 to e^*, e_1, e'_1 . Write W_1 for this path system; delete its edges.

Then define a new M where we disregard e^* , e_1 , e'_1 (and a new \mathcal{R} disregarding R^* , R, R'), but keep the old lifting graph (including e^* , e_1 , e'_1). Then the lifting graph has a common edge e_i , e'_i with M (because the vertices of M induce a complete bipartite subgraph of the lifting graph, and M is connected). As before, let P be a path in $G[B_1]$ joining the corresponding rays R_i , R'_i such that P has only its endpoints in common with $\bigcup \mathcal{R}$. Let P_i be a path in $R_i \cup R'_i \cup P$ starting and terminating with e_i, e'_i . Now delete the edges of P_i from $G[B_1]$, lift e_i, e'_i , and define a new ray graph M (where we disregard R_i, R'_i) and a new lifting graph without the edges e_i, e'_i (but still including e^*, e_1, e'_1).

By Observation 3.4, e^* is still isolated in this new lifting graph, and so by Theorem 3.3 the vertices of M induce a complete bipartite subgraph of the lifting graph. Hence, they have a common edge, and we may proceed as before, until all edges but e^* , e_1 , e'_1 have been lifted; but for these, we already reserved a vertex x_1 and a path system W_1 . Note that at every step the new

path connecting the two rays under consideration may go through the previously disregarded rays. Also the two rays being joined may be separated in the original ray graph only by the rays that were disregarded before connecting them.

This concludes the lifting procedure at the first dummy vertex s_1 . Write G_2 for the resulting graph (after deleting s_1 in case all the edges incident with it are lifted). By construction, we have $\lambda_{G_2}(a, b) \geq 2k$ for all $a, b \in A$. Note also that we only lifted edges with one end in A, so any edge with both ends in A remains (this will ensure (iii) is satisfied). Now consider the lifting graph $L(G_2, s_2, \tau_A)$, and proceed as above. Dealing with s_3, \ldots, s_n in turn completes the construction. To see that the final graph is 3-edge-connected, consider an edge-cut with one side not containing vertices from A. Then that side of the cut does not contain any edges as there are no edges between the vertices s_1, \ldots, s_n which resulted from contracting the components of G - A. So any vertex on that side of the cut contributes all of its incident edges to the cut, and the cut has size at least 3.

4. LIFTINGS

In this section, we prove Theorem 3.3. The proof is a routine adaption of the corresponding methods from [2, 16]. For the sake of completeness, we give the details in full. To make for less clustered reading, all results following Theorem 4.2 below should be read under the assumptions of Theorem 3.3.

Given a graph G and sets of vertices X, Y of G we write E(X, Y) for all edges with one end in X and the other in Y; and $\delta(X) = E(X, \overline{X})$ for the edge-boundary of X; here, \overline{X} denotes the complement $V(G) \setminus X$ of X.

We will frequently use the following standard equation describing the intersection of two edge cuts $\delta(A_1)$ and $\delta(A_2)$ for any $A_1, A_2 \subseteq V(G)$.

(1)
$$2\left[\left|\delta(A_{1})\right| + \left|\delta(A_{2})\right| - \left(\left|E(A_{1} \cap A_{2}, \overline{A_{1} \cup A_{2}})\right| + \left|E(A_{2} \setminus A_{1}, A_{1} \setminus A_{2})\right|\right)\right] \\ = \left|\delta(A_{1} \cap A_{2})\right| + \left|\delta(A_{2} \setminus A_{1})\right| + \left|\delta(A_{1} \setminus A_{2})\right| + \left|\delta(\overline{A_{1} \cup A_{2}})\right|.$$

We begin with Frank's version of Mader's lifting theorem.

Theorem 4.1 (Frank 1992 [8]). Let G be a graph containing a vertex s not incident with a bridge of G such that $\deg(s) \neq 3$. Then there are $\lfloor \deg(s)/2 \rfloor$ pairwise disjoint λ -admissible pairs of edges incident with s.

In particular, the same conclusion holds for any target function τ . A consequence of Frank's theorem is that the size of any set of edges incident s such that every two edges in the set do not form a τ -admissible pair is at most $\lceil \deg(s)/2 \rceil$. In particular, Frank's theorem implies the same upper bound on the maximum size of an independent set in $L(G, s, \tau_A)$.

Let τ be any target function. Let D be a subset of V(G) - s. Then $r_{\tau}(D)$ is defined to be max $\{\tau(a,b): a \in D, b \notin D \cup \{s\}\}$. We say the set D is τ -dangerous if $|\delta_G(D)| \leq r_{\tau}(D) + 1$.

Theorem 4.2 (Theorem 1.1 in [16]). Let G be a finite graph and let s be a vertex of G that is not incident with a cut edge, and $\deg(s) \neq 3$. Let F be a set of at least two edges, all incident with s. Then no pair of edges in F defines a τ -admissible lift if and only if there is a τ -dangerous set D so that, for every $sv \in F$, $v \in D$.

In the following, whenever we speak about the lifting graph $L(G, s, \tau_A)$, we assume implicitly that we have the hypotheses of Theorem 3.3.

Throughout the rest of the section, we have the following assumptions:

- G is a finite multigraph, and $\ell \geq 4$ is a positive integer,
- $A \subset V(G)$ is a proper subset not containing s such that $\lambda(x, y) \ge \ell$ for any two vertices x and y in A,
- there is no edge with both end-vertices outside of A,
- τ_A assigns value ℓ to pairs in A, and 0 otherwise. Later, we will set $\ell = 2k$, but for the moment ℓ might be odd, too.

In particular, we apply Theorem 4.2 always with our specific target function τ_A in mind. Then for a set D of vertices being **dangerous** means,

both D and $V \setminus D$ contain vertices from A and $|\delta_G(D)| \leq \ell + 1$.

Lemma 4.3 (Adaptation of Lemma 3.2 from [16]). Let F_1 and F_1 be two independent sets in $L(G, s, \tau_A)$ of size r_1 and r_2 respectively, and suppose there are dangerous sets D_1 and D_2 so that $F_1 = \delta(s) \cap \delta(D_1)$ and similarly for F_2 . Set $\alpha = |F_1 \cap F_2|$. If $\alpha > 0$, r_1 and r_2 are greater than α and $\overline{D_1 \cup D_2 \cup \{s\}}$ contains members of A, then $r_1 + r_2 \leq \lfloor \deg(s)/2 \rfloor + 2$.

Proof. Since D_1 and D_2 are dangerous, we have $|\delta_{G-s}(D_i)| \leq (\ell+1) - r_i$ for $i \in \{1, 2\}$. By the hypotheses of the lemma, and since the neighbours of s are all in A, then each one of $D_1 \cap D_2$, $D_1 \setminus D_2$, $D_2 \setminus D_1$, and $\overline{D_1 \cup D_2 \cup \{s\}}$ separate two vertices from A. Thus, by the connectivity condition on A, $|\delta_{G-s}(D_1 \cap D_2)| \geq \ell - \alpha$, $|\delta_{G-s}(D_1 \setminus D_2)| \geq \ell - (r_1 - \alpha)$, $|\delta_{G-s}(D_2 \setminus D_2)| \geq \ell - (r_2 - \alpha)$, and $|\delta_{G-s}(\overline{D_1 \cup D_2})| \geq \ell - (\deg(s) - (r_1 + r_2 - \alpha))$.

Together with equation (1), these inequalities imply

$$2(\ell+1-r_1+\ell+1-r_2) \ge (\ell-\alpha) + (\ell-(r_2-\alpha)) + (\ell-(r_1-\alpha)) + (\ell-(\deg(s)-(r_1+r_2-\alpha))).$$

This yields $\deg(s) + 4 \ge 2(r_1 + r_2)$. Thus, $\lfloor \deg(s)/2 \rfloor + 2 \ge r_1 + r_2$ as required.

The following proposition proves Theorem 3.3 for $\deg(s) = 4$.

Proposition 4.4 (Adaptation of [16, Proposition 3.4]). If deg(s) = 4, then $L(G, s, \tau_A)$ is one of: K_4 , $K_{2,2}$, or the disjoint union of two edges. The last case can hold only if k is odd.

Proof. The proof is almost exactly the same as in [16]. Let e_1, e_2, e_3, e_4 be the edges incident with s. Note that if a pair is liftable, then so is the complementary pair. It follows that $L(G, s, \tau_A)$ is the union of perfect matchings. Thus, it is one of K_4 , $K_{2,2}$, or the disjoint union of two edges. In the first two cases it is a complete multipartite graph. We now show that the last case cannot happen if ℓ is even.

If $L(G, s, \tau_A)$ is the disjoint union of two edges, then one of the edges incident with s, say e_1 is not liftable with two of the other edges incident with s, say e_2 and e_3 . By Theorem 4.2, for $i \in \{2, 3\}$, there are dangerous set D_i containing the non-s ends of e_1 and e_i . Since $L(G, s, \tau_A)$ is the disjoint union of two edges, it does not contain an independent set of size 3. Thus, e_3 and e_4 have their non-s ends in $\overline{D_2 \cup \{s\}}$ and, e_2 and e_4 have their non-s ends in $\overline{D_3 \cup \{s\}}$. In particular e_4 has its non-s end in $\overline{D_2 \cup D_3 \cup \{s\}}$.

Each one of $D_2 \cap D_3$, $D_2 \setminus D_3$, $D_3 \setminus D_2$, and $\overline{D_2 \cup D_3 \cup \{s\}}$ contains exactly one neighbour of s, so each one of these sets separates A by our standing assumption on A. Thus, each one of $|\delta_{G-s}(D_2 \cap D_3)|$, $|\delta_{G-s}(D_2 \setminus D_3)|$, $|\delta_{G-s}(D_3 \setminus D_2)|$, and $|\delta_{G-s}(\overline{D_2 \cup D_3})|$ is at least $\ell - 1$. Also, by the definition of being dangerous, we have $|\delta_G(D_i)| \leq \ell + 1$, so $|\delta_{G-s}(D_i)| \leq \ell - 1$.

For equation (1) to hold, all these inequalities have to hold with equality, and $|E_{G-s}(D_2 \cap D_3, \overline{D_2 \cup D_3})| = |E_{G-s}(D_2 \setminus D_3, D_3 \setminus D_2)| = 0$. But then it is a routine calculation to verify that

$$|E_{G-s}(D_3 \cap D_2, D_3 \setminus D_2)| = |E_{G-s}(D_3 \cap D_2, D_2 \setminus D_3)|$$

from which it follows that $|\delta_{G-s}(D_3 \cap D_2)| = \ell - 1$ must be even, so ℓ is odd.

Proposition 4.5 (Adaptation of [2, Proposition 3.1]). Assume that $L(G, s, \tau_A)$ contains an independent set of size $\lceil \deg(s)/2 \rceil$. If $\deg(s)$ is odd and at least 5, then $L(G, s, \tau_A)$ is either

- (i) a complete balanced bipartite graph, or
- (ii) an isolated vertex plus a balanced complete bipartite graph.

Proof. This is almost exactly the same as the proof of Case 1 in [16, Proposition 3.5]. Let F be an independent in $L(G, s, \tau_A)$ of size $\lceil \deg(s)/2 \rceil$. By Theorem 4.2 there is a dangerous set D_1 containing the non-s ends of the edges in F. Then $|\delta_G(D_1)| \leq \ell + 1$.

By Frank's theorem 4.1, F has the maximum possible size of an independent set in $L(G, s, \tau_A)$, therefore, $\delta(\{s\} : D_1) = F$. Thus, $|\delta(\{s\} : D_1)| = |F| = (\deg(s) + 1)/2$, and $|E(s, \overline{D_1 \cup \{s\}})| = (\deg(s) - 1)/2$. Note that the disjoint unions of $E(D_1, \overline{D_1 \cup \{s\}})$ with $E(s, D_1)$ and with $E(s, \overline{D_1 \cup \{s\}})$ respectively give $\delta(D_1)$ and $\delta(\overline{D_1 \cup \{s\}})$. Thus, $|\delta(\overline{D_1 \cup \{s\}})| = |\delta(D_1)| - 1 \le \ell$. It follows that $\overline{D_1 \cup \{s\}}$ is dangerous, too, as it has small boundary and separates vertices from A as D_1 does. Therefore, also the complement \overline{F} is an independent set in $L(G, s, \tau_A)$. Now we show that

- (i) either every edge in F lifts with every edge in \overline{F} (this gives the complete bipartite possibility) or
- (ii) there is a unique edge in F that does not lift with any edge in $\delta(s)$, but any other edge of F lifts with each edge of \overline{F} . This gives the isolated vertex plus complete bipartite case.

More precisely, we show that if an edge $e_1 \in F$ does not lift with an edge $e_2 \in \overline{F}$, then e_1 does not lift with any other edge, and then by Frank's Theorem 4.1 it is the only such edge. We present this in the following claim.

Claim 4.6. Let $e_1 \in F$ and $e_2 \in \overline{F}$ be a pair of non-admissible edges. Then e_1 is isolated in $L(G, s, \tau_A)$.

Proof. Let D_2 be a dangerous set that contains the non-s end-vertices of e_1 and e_2 . The maximum possible size of an independent set in $L(G, s, \tau_A)$ is $\lceil \deg(s)/2 \rceil$; consequently, at most $\lceil \deg(s)/2 \rceil$ of the edges incident with s have their non-s ends in D_2 . Therefore, at least $\lfloor \deg(s)/2 \rfloor$ of the edges incident with s have their non-s ends in $\overline{D_2 \cup \{s\}}$. Now since e_2 is in \overline{F} but has its non-s end in D_2 and $|\overline{F}| = \lfloor \deg(s)/2 \rfloor$, the set of edges incident with s whose non-s ends are in $\overline{D_2 \cup \{s\}}$ contains an edge e from F. Also since $e_1 \in F$ has its non-s end in D_2 , e is in $F \setminus \{e_1\}$.

For i = 1, 2, set $F_i = \delta(D_i) \cap \delta(s)$; so $F_1 = F$. Three of the hypotheses of Lemma 4.3 are satisfied: $e_1 \in F_1 \cap F_2$ ($\alpha > 0$), $e_2 \in F_2 \setminus F_1$ ($|F_2| > \alpha$), and $e \in F_1 \setminus F_2$ ($|F_1| > \alpha$). If the other hypothesis of the lemma, that $\overline{D_1 \cup D_2 \cup \{s\}}$ contains vertices from A, is also satisfied, then $|F_1| + |F_2| \leq \lfloor \deg(s)/2 \rfloor + 2$, i.e. $\lceil \deg(s)/2 \rceil + |F_2| \leq \lfloor \deg(s)/2 \rfloor + 2$. Since $\deg(s)$ is odd, this means that $|F_2| \leq 1$, a contradiction since F_2 contains both e_1 and e_2 . Thus, $\overline{D_1 \cup D_2 \cup \{s\}}$ does not contain vertices from A, so all the edges incident with s have their other ends in $D_1 \cup D_2$ (as the neighbours of s belong to A by our standing assumption). In particular, all edges from \overline{F} have their non-s ends in $D_2 \setminus D_1$.

Now since $|\delta(s) \setminus F| = \lfloor \deg(s)/2 \rfloor$ and since there is an edge from s to $D_1 \cap D_2$, we have $|\delta(D_2) \cap \delta(s)| \ge \lceil \deg(s)/2 \rceil$. This is the maximum possible size of an independent set in $L(G, s, \tau_A)$, and since D_2 is dangerous, $|\delta(D_2) \cap \delta(s)| = \lceil \deg(s)/2 \rceil$.

Consequently, $|E(s, D_1 \cap D_2)| = 1$, and all the non-s ends of the edges of F other than e_1 are in $D_1 \setminus D_2$. Since all the non-s ends of the edges incident with s other than e_1 are either in $D_1 \setminus D_2$ or $D_2 \setminus D_1$, and e_1 has its non-s end in $D_1 \cap D_2$, e_1 does not lift with any other edge. \Box

By Frank's Theorem 4.1, there can only be one edge e in $\delta(s)$ that is not liftable with any other edge in $\delta(s)$. If such an edge e exists, and if f is an edge in $F \setminus \{e\}$ and f' is an edge in $\delta(s) \setminus F$, then f and f' is an τ_A -admissible pair, otherwise, by Claim 4.6, f is not liftable with any edge in $\delta(s) \setminus \{f\}$, contradicting the uniqueness of e. Thus every edge in $F \setminus \{e\}$ lifts with every edge in \overline{F} . This gives the structure of an isolated vertex plus a balanced complete bipartite graph for the lifting graph.

Proposition 4.7 (Adaptation of [2, Lemma 3.3]). Assume that $\deg(s) \ge 4$ and I_1 and I_2 are two distinct maximal independent sets in $L(G, s, \tau_A)$ of size at least 2 each, and let D_1 and D_2 be two dangerous sets in G corresponding to I_1 and I_2 respectively.

- (1) Then $|I_1 \cap I_2| \le 1$.
- (2) If $|I_1 \cap I_2| = 1$ and $I_1 \cup I_2 \neq V(L(G, s, \tau_A))$, then ℓ is odd.

Proof. The proof follows a generalized version of the proof of Case 2 in [16, Proposition 3.5]. Let $k_1 = |E(s, D_1 \setminus D_2)|, k_2 = |E(s, D_2 \setminus D_1)|, k_3 = |E(s, D_1 \cap D_2)|, and assume that <math>k_3 \neq 0$.

Since D_1 and D_2 are dangerous, we have $|\delta_G(D_1)| \le \ell + 1$ and $|\delta_G(D_2)| \le \ell + 1$. In particular, $|\delta_{G-s}(D_1)| \le (\ell + 1) - (k_1 + k_3)$, and $|\delta_{G-s}(D_2)| \le (\ell + 1) - (k_2 + k_3)$.

Since I_1 and I_2 are distinct maximal independent sets in $L(G, s, \tau_A)$, $I_1 \cup I_2$ is not independent, consequently, $D_1 \cup D_2$ is not dangerous. Also because I_i is a maximal independent set of $L(G, s, \tau_A)$ for $i \in \{1, 2\}$, each D_i does not contain neighbours of s other than those that are end-vertices of edges in I_i .

This and the assumption that $I_1 \cup I_2 \neq V(L(G, s, \tau_A))$ imply that at least one edge incident with s has its non-s end in the set $\overline{D_1 \cup D_2 \cup \{s\}}$. Thus, $D_1 \cup D_2$ separates vertices from A in G-s. By the definition of a dangerous set, the only other way for $D_1 \cup D_2$ to not be dangerous is if $|\delta_G(D_1 \cup D_2)| \geq \ell + 2$. This means that $|\delta_{G-s}(D_1 \cup D_2)| \geq (\ell + 2) - (k_1 + k_2 + k_3)$.

Since $D_1 \cap D_2$, $D_1 \setminus D_2$, and $D_2 \setminus D_1$ also separate A, we have, $|\delta_{G-s}(D_1 \cap D_2)| \ge \ell - k_3$, $|\delta_{G-s}(D_1 \setminus D_2)| \ge \ell - k_1$, and $|\delta_{G-s}(D_2 \setminus D_1)| \ge \ell - k_2$. Observe that in G-s:

$$2\left[\left|\delta(D_{1})\right| + \left|\delta(D_{2})\right| - \left(\left|E(D_{1} \cap D_{2}, \overline{D_{1} \cup D_{2}})\right| + \left|E(D_{2} \setminus D_{1}, D_{1} \setminus D_{2})\right|\right)\right]$$

$$\leq 2\left[\left(\ell + 1\right) - (k_{1} + k_{3}) + (\ell + 1) - (k_{2} + k_{3})\right]$$

$$= 4\ell - 2(k_{1} + k_{2} + k_{3}) + 2 + (2 - 2k_{3})$$

and

$$\begin{aligned} \left| \delta(D_1 \cap D_2) \right| + \left| \delta(D_2 \setminus D_1) \right| + \left| \delta(D_1 \setminus D_2) \right| + \left| \delta(\overline{D_1 \cup D_2}) \right| \ge \\ (\ell - k_3) + (\ell - k_2) + (\ell - k_1) + (\ell + 2) - (k_1 + k_2 + k_3) \\ = 4\ell - 2(k_1 + k_2 + k_3) + 2. \end{aligned}$$

By Equation (1), it follows that $2 - 2k_3 \ge 0$, i.e. $k_3 \le 1$ as desired.

If $k_3 = 1$, then the inequalities above have to be equalities throughout. More precisely,

(1)
$$|\delta_{G-s}(D_1)| = |\delta_{G-s}(D_1 \setminus D_2)| = \ell - k_1$$
, so $|\delta_G(D_1 \setminus D_2)| = \ell$ and $|\delta_G(D_1)| = \ell + 1$;

(2)
$$|\delta_{G-s}(D_2)| = |\delta_{G-s}(D_2 \setminus D_1)| = \ell - k_2$$
, so $|\delta_G(D_2 \setminus D_1)| = \ell$ and $|\delta_G(D_2)| = \ell + 1$;

(3)
$$|\delta_{G-s}(D_1 \cap D_2)| = \ell - 1;$$

(4)
$$|\delta_{G-s}(\overline{D_1 \cup D_2})| = (\ell + 2) - (k_1 + k_2 + k_3) = \ell + 1 - k_1 - k_2;$$

(5)
$$|E_{G-s}(D_1 \cap D_2, \overline{D_1 \cup D_2})| = |E_{G-s}(D_2 \setminus D_1, D_1 \setminus D_2)| = 0.$$

Together, (1) and (2) give (a), and (5) gives (b) and (c). To prove (d) note that (5) also gives, $|\delta_{G-s}(D_2)| = |E_{G-s}(D_2 \setminus D_1, \overline{D_1 \cup D_2})| + |E_{G-s}(D_1 \cap D_2, D_1 \setminus D_2)|$, and $|\delta_{G-s}(D_2)| = |D_1 \setminus D_2 \setminus D_2 \cap D_2$

 $|\delta_{G-s}(D_2 \setminus D_1)| = |E_{G-s}(D_2 \setminus D_1, \overline{D_1 \cup D_2})| + |E_{G-s}(D_2 \setminus D_1, D_1 \cap D_2)|.$ From (2) we have $|\delta_{G-s}(D_2)| = |\delta_{G-s}(D_2 \setminus D_1)|.$ Cancelling the common $|E_{G-s}(D_2 \setminus D_1, \overline{D_1 \cup D_2})|$ on both sides

yields

$$|E_{G-s}(D_2 \setminus D_1, D_1 \cap D_2)| = |E_{G-s}(D_1 \cap D_2, D_1 \setminus D_2)|$$

Now this last equality, (3), and (5) imply that

$$\ell - 1 = |\delta_{G-s}(D_1 \cap D_2)|$$

= $|E_{G-s}(D_1 \cap D_2, D_1 \setminus D_2)| + |E_{G-s}(D_1 \cap D_2, D_2 \setminus D_1)|$
= $2 \cdot |E_{G-s}(D_1 \cap D_2, D_2 \setminus D_1)|.$

Thus, ℓ has to be odd.

Since $\deg(s) > 3$, the maximum size of an independent set is $\lceil \deg(s)/2 \rceil$ by Frank's theorem 4.1. Therefore, if the union of two intersecting maximal independent sets is the entire vertex set of $L(G, s, \tau_A)$, then they are both of size $\lceil \deg(s)/2 \rceil$ and they intersect in exactly one vertex. \Box

We now have all ingredients for the proof of our main theorem, which we restate here for convenience:

Theorem 4.8. Let G be a finite graph, 2k an even integer, and A a proper subset of V(G) such that between any two vertices in A there are 2k edge-disjoint paths in G. Assume that there is no edge with both end-vertices outside of A, and let s be a vertex not in A with $\deg(s) > 3$. Then $L(G, s, \tau_A)$ is either

- a complete multipartite graph or,
- consists of an isolated vertex and a complete bipartite graph with equally size partition classes. Hence, this last case can only occur if deg(s) is odd.

Proof. If deg(s) = 4, then the result follows from Proposition 4.4. So assume that deg $(s) \ge 5$. If all maximal independent sets in $L(G, s, \tau_A)$ are pairwise disjoint, then $L(G, s, \tau_A)$ is a complete multipartite graph. Otherwise, there are two distinct intersecting maximal independent sets I_1 and I_2 . By Proposition 4.7, we have $|I_1 \cap I_2| = 1$, and further, since 2k is even, that $I_1 \cup I_2 = V(L(G, s, \tau_A))$. Suppose for a contradiction that deg(s) is even. By Frank's theorem 4.1, both I_1 and I_2 have size at most deg(s)/2. But since they have a nonempty intersection, this contradicts that $I_1 \cup I_2 = V(L(G, s, \tau_A))$. Thus, deg(s) is odd. Therefore at least one of I_i has size $\lceil \deg(s)/2 \rceil$, the maximum allowed by Frank's theorem, and so the assertion follows from Lemma 4.5.

5. EXTENDING ORIENTATIONS OF EULERIAN SUBGRAPHS

For a multigraph G = (V, E), a set of edges $F \subset E$ and a non-trivial bipartition (A, B) of V, we write F(A, B) for the set of edges in F with one endvertex in A and the other in B.

Suppose we are given a 2k-edge-connected graph G. In order to define a k-arc-connected orientation, we need to orient the edges of any cut E(A, B) in G such that at least k edges go from A to B, and at least k edges go from B to A. Then clearly, if we orient some Eulerian

subgraph H of G consistently (that is, along some closed Euler trail of H), then from any cut E(A, B) in G, there will be an equal number of oriented edges (we say the cut is *balanced*) in both directions (and possibly other edges which are not yet oriented). Thus, on our way towards a k-arc-connected orientation for G, we have made no obvious mistake yet.

In fact, it is known that in any 2k-edge-connected multigraph G, any consistent orientation of a closed, Eulerian subgraph H extends to a k-arc-connected orientation of G, [9, Theorem 9.2.3].

As in the previous section, for two vertices x, y in a graph G, we write $\lambda(x, y)$ for maximum number of edge-disjoint x - y-paths, and $\lambda^*(x, y)$ for the greatest even number not exceeding $\lambda(x, y)$. Further, for two vertices x, y in an oriented graph \vec{G} define $\alpha(x, y)$ as the maximum number of arc-disjoint directed paths from x to y. Let us say an orientation \vec{G} of a multigraph G is well-balanced, if

$$\alpha(x,y) \ge \frac{\lambda^*(x,y)}{2}$$

for any two distinct vertices $x, y \in G$.

Recall that the *Strong orientation theorem* of Nash-Williams says that every finite multigraph admits a well-balanced orientation of the whole graph [14]. Again, it is known that every consistent orientation of a closed Eulerian subgraph extends to a well-balanced orientation [11, Corollary 2]. As our last ingredient, we observe that Nash-Williams's original proof for the orientation theorem also yields the same extension property for all open Eulerian partial orientations.

Theorem 5.1. Let G be a finite multigraph and $H \subseteq G$ an open or closed Eulerian subgraph. Then any consistent orientation \vec{H} of H can be extended to a well-balanced orientation of G.

Proof. An odd vertex pairing of a finite multigraph G = (V, E) is a partition P of the vertices of odd-degree in G into sets of size two. Interpreting P as edges, we obtain an Eulerian multigraph G' = (V, E') where $E' = E \cup P$. Then $H \subseteq G \subseteq G'$. Nash-Williams showed in [14, Theorem 2] that every multigraph G = (V, E) has an odd-vertex pairing P such that for every two $x, y \in V$ and every bipartition (X, Y) of V with $x \in X$ and $y \in Y$ holds:

$$(\star) \qquad |E(X,Y)| - |P(X,Y)| \ge \lambda^*(x,y).$$

We claim that with such an odd-vertex pairing, any consistent orientation \vec{G}' of the Eulerian graph G' that extends \vec{H} restricts to a well-balanced orientation \vec{G} of G as desired.

To see this claim, fix any two vertices x and y, and let (X, Y) be any partition of V(G) separating x from y. Since \vec{G}' is balanced, it follows that

$$|\vec{E}(X,Y)| + |\vec{P}(X,Y)| = \frac{|E(X,Y)| + |P(X,Y)|}{2}$$

However, since $|\vec{P}(X,Y)| \leq |P(X,Y)|$, it follows that

$$|\vec{E}(X,Y)| \ge \frac{|E(X,Y)| + |P(X,Y)|}{2} - |P(X,Y)| = \frac{|E(X,Y)| - |P(X,Y)|}{2} \stackrel{(*)}{\ge} \frac{\lambda^*(x,y)}{2}$$

THE NASH-WILLIAMS ORIENTATION THEOREM FOR GRAPHS WITH COUNTABLY MANY ENDS 15 and hence $\alpha(x, y) \ge \lambda^*(x, y)/2$ as desired.

6. NASH-WILLIAMS' ORIENTATION THEOREM FOR INFINITE GRAPHS

In this section, we are finally ready to prove our orientation results. Let us first remark that by substituting Theorem 5.1 for [18, Theorem 6] in Thomassen's proof improves Thomassen's 8k bound to 4k for all graphs; thus, we focus in this section on the optimal 2k bound for locally finite graphs with at most countably many ends.

Theorem 6.1. Let G be a locally finite graph with countably many ends, and k a positive integer. Then G is 2k-edge-connected if and only if it has a k-arc-connected orientation.

Proof. By Egyed's result, we may assume that $k \ge 2$. It is clear that 2k-edge-connectivity is a necessary condition for the existence of a k-arc-connected orientation, so here we prove the other implication. Enumerate $V = \{v_0, v_1, ...\}$. Beginning with $A_0 = \{v_0\}$ and any directed cycle $\vec{W_0} \subseteq G$ containing v_0 , we will construct a sequence of finite, 2-edge-connected subgraphs $W_0 \subseteq W_1 \subseteq W_2 \subseteq \cdots$ of G with compatible orientations $\vec{W_0} \subseteq \vec{W_1} \subseteq \vec{W_2} \subseteq \cdots$ and sets of vertices $A_0 \subseteq A_1 \subseteq A_2 \cdots$ such that for all $n \ge 0$:

- (i) $\{v_0, \ldots, v_n\} \subseteq A_n \subseteq V(W_n).$
- (ii) For every component B of $G A_n$, all but possibly at most one exceptional vertex have in-degree equalling out-degree in \vec{W}_n , with the exceptional vertex having a difference of 1 between in- and out-degree.
- (iii) For every two distinct vertices x, y in A_n , there are k arc-disjoint directed paths in \vec{W}_n from x to y and from y to x.

Once the construction is complete, we claim that properties (i) and (iii) imply that any orientation \vec{G} of G extending $\vec{W} := \bigcup_{i \in \mathbb{N}} \vec{W}_i$ is k-arc-connected. Indeed, for every two distinct vertices x, y in G, by (i) there is an $i \in \mathbb{N}$ with $x, y \in A_i$, and so by (iii) there are k arc-disjoint directed paths in \vec{W}_i from x to y and from y to x. Since $\vec{W}_i \subseteq \vec{W}$ as oriented subgraphs, these directed paths are directed also in \vec{W} , and hence in \vec{G} , as desired.

Thus, it remains to describe the inductive construction, and this is where property (ii) is needed. So suppose inductively that we have already constructed A_n and \vec{W}_n according to (i)-(iii). Since G has countably many ends, we may apply Theorem 2.2 to the set $A'_{n+1} :=$ $V(W_n) \cup \{v_{n+1}\}$ to obtain a finite set $A_{n+1} \supseteq A'_{n+1}$ such that the components of $G - A_{n+1}$ are boundary-linked sets. Applying Theorem 3.2 yields a finite set X meeting every boundary-linked component at most once, and also an immersion W_{n+1} on $A_{n+1} \cup X$ in G of a finite, 3-edgeconnected multigraph H (with $d_H(x) = 3$ for all $x \in X$ and $\lambda_H(a, b) \ge 2k$ for all $a, b \in A_{n+1}$). By (iii) in Theorem 3.2, we have $W_n \subseteq H$.

Now contract A_n in H to a dummy vertex v, and call the resulting multigraph H. This graph inherits from H the property of being 2k-edge-connected between the vertices of $V(\tilde{H}) \setminus X$

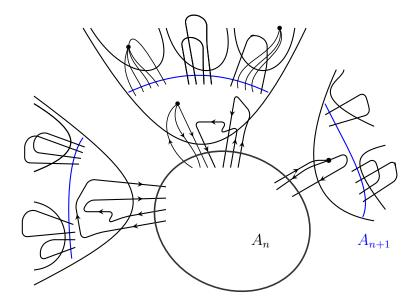


FIGURE 3. An immersion on $A_{n+1} \cup X$ encompassing all previously oriented edges.

(including v) since the contracted set A_n is disjoint from X. For each component B of $G - A_n$, let $\tilde{H} \upharpoonright B$ be the subgraph of \tilde{H} induced by the dummy vertex v together with $V(B) \cap V(H)$. Since v is a cut-vertex in \tilde{H} , each $\tilde{H} \upharpoonright B$ has the same edge-connectivity as \tilde{H} between the vertices not in X.

Property (ii) implies that all the arcs of \vec{W}_n inside B form a consistently oriented (open or closed) Eulerian subgraph of $\tilde{H} \upharpoonright B$. Note that if B contains an exceptional vertex x as described in (ii), then there should be a difference of 1 between the in- and out-degree of v in the oriented subgraph of $\tilde{H} \upharpoonright B$, so x and v are the end-vertices of an open Eulerian tour. We can now apply Theorem 5.1 to each $\tilde{H} \upharpoonright B$ to extend the orientation of this subgraph to a well-balanced orientation of all of $\tilde{H} \upharpoonright B$, making this graph k-arc-connected between vertices of $V(\tilde{H} \upharpoonright B) \setminus X$. After doing this for every component B of $G - A_n$, we obtain an orientation \vec{H} of H.

We claim that with this orientation, also \vec{H} is k-arc-connected between vertices of A_{n+1} : Indeed, let E(Y,Z) be any bond in H separating two vertices of A_{n+1} (that is of $V(H) \setminus X$). If A_n lies completely on one side Y or Z, then the bond restricts to a cut in some $\tilde{H} \upharpoonright B$, and since $\tilde{H} \upharpoonright B$ is k-arc-connected between the vertices of $V(\tilde{H} \upharpoonright B) \setminus X$, there exist at least kedges oriented from Y to Z, and also from Z to Y. And if A_n meets both Y and Z, then the bond restricts to a cut of \vec{W}_n separating two vertices from A_n , and so by (iii) there again exist at least k edges oriented from Z to Y, and also from Y to Z in \vec{W}_n , and hence in \vec{H} . Together, it follows from Menger's theorem that \vec{H} is indeed k-arc-connected between vertices of A_{n+1} .

Finally, we now lift this orientation of \vec{H} to an orientation \vec{W}_{n+1} of the immersion W_{n+1} so that \vec{W}_{n+1} satisfies (i)–(iii). Indeed, for each oriented edge in \vec{H} , we simply orient the corresponding path in the immersion W_{n+1} accordingly. Then $\vec{W}_n \subseteq \vec{W}_{n+1}$ as directed graphs, and (i) holds

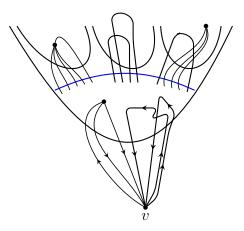


FIGURE 4. All previously oriented edges form an open or closed Eulerian tour in $\tilde{H} \upharpoonright B$.

by construction. To see that property (ii) holds, note that the edges incident with a vertex v in $V(W_{n+1}) \setminus (A_{n+1} \cup X)$ belong to a collection of edge-disjoint, forwards oriented paths containing v in their interior, and hence have equal in- and out-degree. And if for a component B there is a vertex x in $B \cap X$ of degree 3 in H, then since H is 3-edge-connected and \vec{H} is well-balanced, it follows that there is at least one ingoing and one outgoing edge at x in H, and so x has a difference of 1 between in- and out-degree in \vec{W}_{n+1} . Finally, property (iii) follows at once from the fact that \vec{W}_{n+1} is an immersion of the graph \vec{H} which was k-arc-connected between vertices in A_{n+1} .

References

- R. Aharoni and C. Thomassen, Infinite, highly connected digraphs with no two arc-disjoint spanning trees, Journal of graph theory 13 (1989), no. 1, 71–74.
- [2] A. Assem, Analysis of the lifting graph, arXiv preprint arXiv:2212.03347 (2022).
- [3] _____, Towards Nash-Williams orientation conjecture for infinite graphs, arXiv preprint arXiv:2306.10631 (2023).
- [4] J. Barát and M. Kriesell, What is on his mind?, Discrete Mathematics **310** (2010), no. 20, 2573–2583.
- [5] H. Bruhn and M. Stein, On end degrees and infinite cycles in locally finite graphs, Combinatorica 27 (2007), 269–291.
- [6] R. Diestel, *Graph Theory*, 5th ed., Springer, 2015.
- [7] L. Egyed, Ueber die wohlgerichteten unendlichen Graphen, Math. phys. Lapok 48 (1941), 505–509.
- [8] A. Frank, On a theorem of Mader, Discrete Mathematics 101 (1992), 49–57.
- [9] A. Frank, Connections in combinatorial optimization, Vol. 38, Oxford University Press Oxford, 2011.
- [10] L. Jannasch, Eine topologische Erweiterung des Orientierungs-Theorems von Nash-Williams auf lokal endliche Graphen, BSc thesis, University of Hamburg (2019).
- [11] Z. Király and Z. Szigeti, Simultaneous well-balanced orientations of graphs, Journal of Combinatorial Theory, Series B 96 (2006), no. 5, 684–692.

- [12] L. Lovász, On some connectivity properties of eulerian graphs, Acta Mathematica Hungarica 28 (1976), no. 1-2, 129–138.
- [13] W. Mader, A reduction method for edge-connectivity in graphs, Annals of Discrete Mathematics, 1978, pp. 145–164.
- [14] C. St. J. A. Nash-Williams, On orientations, connectivity and odd-vertex-pairings in finite graphs, Canadian Journal of Mathematics 12 (1960), 555–567.
- [15] _____, Well-balanced orientations of finite graphs and unobtrusive odd-vertex-pairings, Recent Progress in Combinatorics (1969), 133–149.
- [16] S. Ok, B. Richter, and C. Thomassen, Liftings in finite graphs and linkages in infinite graphs with prescribed edge-connectivity, Graphs and Combinatorics 32 (2016), no. 6, 2575–2589.
- [17] C. Thomassen, Configurations in graphs of large minimum degree, connectivity, or chromatic number, Proceedings of the third international conference on combinatorial mathematics, 1989, pp. 402–412.
- [18] _____, Orientations of infinite graphs with prescribed edge-connectivity, Combinatorica **36** (2016), no. 5, 601–621.

DEPARTMENT OF COMBINATORICS AND OPTIMIZATION, UNIVERSITY OF WATERLOO, ON, CANADA *Email address*: a36mahmo@uwaterloo.ca

UNIVERSITÄT HAMBURG, DEPARTMENT OF MATHEMATICS, BUNDESSTRASSE 55 (GEOMATIKUM), 20146 HAMBURG, GERMANY

Email address: {marcel.koloschin, max.pitz}@uni-hamburg.de