JESSE CHEN, University of Arizona DHARUN ANANDAYUVARAJ, Purdue University JAMES C. DAVIS, Purdue University SAZZADUR RAHAMAN, University of Arizona

Cybersecurity concerns about Internet of Things (IoT) devices and infrastructure are growing each year. In response, organizations worldwide have published IoT cybersecurity guidelines to protect their citizens and customers. These guidelines constrain the development of IoT systems, which include substantial software components both on-device and in the Cloud. While these guidelines are being widely adopted, *e.g.* by US federal contractors, their content and merits have not been critically examined. Two notable gaps are: (1) We do not know how these guidelines differ by the topics and details of their recommendations; and (2) We do not know how effective they are at mitigating real-world IoT failures.

In this paper, we address these questions through an exploratory sequential mixed-method study of IoT cybersecurity guidelines. We collected a corpus of 142 general IoT cybersecurity guidelines, sampling them for recommendations until saturation was reached. From the resulting 958 unique recommendations, we iteratively developed a hierarchical taxonomy following grounded theory coding principles. We measured the guidelines' usefulness by asking novice engineers about the actionability of each recommendation, and by matching cybersecurity recommendations to the root causes of failures (CVEs and news stories). We report that: (1) Comparing guidelines to one another, each guideline has gaps in its topic coverage and comprehensiveness; and (2) Although 87.2% recommendations are actionable and the union of the guidelines mitigates all 17 of the failures from news stories, 21% of the CVEs apparently evade the guidelines. In summary, we report shortcomings in every guideline's depth and breadth, but as a whole they are capable of preventing security issues. Our results will help software engineers determine which and how many guidelines to study as they implement IoT systems.

1 Introduction

Engineering guidelines provide constraints on the engineering process to improve the quality of the resulting system [85]. One class of software that has been the particular focus of engineering guidelines is Internet of Things (IoT) systems, also known as cyber-physical systems [91, 93, 130]. IoT systems use software to handle sensitive data and control sensitive resources, thus their security and privacy assurances are paramount. When IoT systems fail to meet these requirements, attackers can leverage the IoT systems for serious harm [119], from crashing cars [10, 25] to botnets [35]. To reduce the risks of IoT systems, following the path of older software and systems standards such as ISO 9001 (quality) and IEC 61508 (safety-critical systems), cybersecurity guidelines for IoT engineering have been published by governments, non-profits, and industry leaders. For example, USA's IoT Cybersecurity Improvement Act of 2020 [26] mandated that federal contractors follow IoT security guidelines from the US National Institute of Standards and Technology (NIST) [106, 107, 134]. IoT manufacturers and service providers are applying these guidelines [48, 51, 121]. Adopting and demonstrating compliance with these guidelines is costly [48].

Despite widespread industry adoption, there has been little independent evaluation of these IoT security guidelines. We know of only three works: Momenzadeh *et al.* studied 6 guidelines and assessed their benefits in two IoT market hubs [102], Barrera *et al.* assessed one guideline [132] for actionability [47], and Bellman & van Oorschot compared two of these guidelines [49]. Two notable gaps in our knowledge are: (1) *What security aspects are covered by these guidelines, both individually and in aggregate*? and (2) *Can the guidelines mitigate real IoT security failures*? Both guideline

adopters and guideline publishers would benefit from this knowledge. For example, adopters can learn which guidelines might benefit them, and publishers can improve their guidelines.

To address this gap, we systematically collected and analyzed a set of IoT cybersecurity guidelines using an exploratory sequential mixed-method approach [67, 129]. Specifically, we first collected 142 general IoT Security guidelines, as they offer the basis for industry-specific guidelines and dictate baseline security. We sampled 25 of these guidelines (~900 pages) and manually extracted 958 unique (1,514 total) security recommendations (§3). Thus, we iteratively organized these recommendations into a hierarchical taxonomy, proceeding with sampling and taxonomization until saturation [126]. We followed a grounded theory framework [57, 126] to guide this process. This choice was guided by the *inductive nature* of the study and the *unstructured nature* of the data; guidelines have no standard structure). To evaluate the recommendations in the guidelines, we quantitatively assessed each guideline's comprehensiveness by comparing them to the entire collection of guidelines (§4.1) and the topic coverage of the taxonomy (§4.2). To evaluate the <u>usefulness</u> of the guidelines, we evaluated each recommendation's actionability and specificity (§5.1), both ourselves and via a user study with novice (student) software engineers. To conclude the study, we investigated the recommendations' potential to mitigate real-world IoT security failures (§5.2), as documented in CVEs and by the news media.

We report shortcomings in each guideline's individual depth and breadth and insights into their ability to prevent security issues as a whole. In terms of <u>recommendations</u>, even the most verbose individual guideline was not comprehensive. In terms of <u>usefulness</u>, many of the recommendations are actionable (836/958, 87.2%), while less than half were specific (371/958, 38.7%). The unified taxonomy could mitigate all 17 studied news articles, but only 79% (77/97) of the studied CVEs. This informs stakeholders that following general guidelines alone is not sufficient, while also showing opportunities for many publishers to improve their guideline coverage.

In summary, our contributions are:

- Unified IoT Security Guidelines: We systematically sampled and analyzed 25 guidelines to extract 1,514 IoT security recommendations (958 unique) and organize them hierarchically.
- **Recommendations**: First, we compared the taxonomy of recommendations to the individual guidelines to determine the comprehensiveness of the guidelines individually. Then, we analyze the collective topic coverage by guideline publisher type. Our results show that even the guidelines with the most recommendations suffer from a lack of depth.
- Usefulness: First, we measured the number of recommendations that were specific and actionable. Then, we applied the guidelines to real-world IoT security failures. Our results show that 79% of the CVEs and 100% of the news story failures can be prevented.

2 Background, Prior Work, and Our Research

2.1 IoT Security Guidelines

Internet of Things (IoT) systems are heterogeneous distributed systems. IoT engineering teams have limited resources and do not always prioritize non-functional requirements [48, 117]. Thus, security is an afterthought in many IoT systems [40, 71], or incorporated on demand [76]. Studies describe many issues in IoT development that may lead to insecure IoT systems [45, 94].

To enable baseline security, many organizations have published IoT security guidelines. These organizations include government bodies such as NIST [105], for-profit companies such as Microsoft [100], non-profit trade groups such as the Cloud Security Alliance (CSA) [60, 61], and professional organizations such as the Institute of Electrical and Electronics Engineers (IEEE) [83].

An **IoT cybersecurity guideline** is a set of "best practice" **recommendations** to secure IoT production and use, *i.e.* the security capabilities to incorporate into the product, and the

engineering and operational processes for security. These guidelines can also be either **general** or **domain-specific** (*e.g.* healthcare), where typically domain-specific guidelines are built atop general guidelines. The guidelines generally define IoT as a device or system of devices that are connected via some network (*e.g.* internet, Bluetooth). Thus, their threat models are similar, consisting of network threats (*e.g.* man-in-the-middle attacks) [83] and device threats (*e.g.* unauthorized access) [132].

Several governments are moving towards mandating these guidelines at different levels. In the United States, there has been state-level legislation (*e.g.* California [16], Oregon [22], Virginia [31]), as well as national-level legislation [26] to regulate IoT security. Several other governing bodies have also enacted legislation to regulate IoT security: UK [37], Singapore [2], and the European Union [34]. Individual companies are also adopting certain guidelines — for example, in 2023, GE Gas Power adopted the NIST Framework for Improving Critical Infrastructure Cybersecurity [36].

2.2 Prior Research on IoT Security Guidelines

Prior work on IoT security guidelines has primarily focused on developing new guidelines [38, 39, 59, 113]. While these efforts are valuable, we believe that IoT engineers are more likely to rely on formal IoT Security Guidelines published by governments and industry leaders. Despite their potential impact, these formal IoT Security Guidelines have not received much research attention. A study of 6 guidelines and vulnerabilities in 2 IoT market hubs, showed that the vulnerabilities could have been avoided if the guidelines were followed [102]. The UK government extracted and mapped recommendations from IoT security guidelines onto their 13 code of practice guideline [27, 132], which misses many recommendations not falling within the 13 codes (§7). Barrera *et al.* conducted an actionability study of the extracted recommendations [47]. Bellman *et al.* used the method developed in [47] to study the actionability of two other IoT security guidelines.

2.3 Our Research

In summary, although IoT cybersecurity guidelines are being widely adopted, prior works do not provide a detailed understanding of their content (topics covered and level of detail) or utility (how well they mitigate real-world IoT security failures). Our research addresses this gap. We organize our "description and classification" and "causality questions" type research questions [67] under the following two themes:

Theme I: Guideline Contents.

- **RQ1:** (§4.1) How comprehensive (breadth and depth coverage) are IoT guidelines individually?
- RQ2: (§4.2) What topics are covered collectively? How does coverage vary by publisher type?

Theme II: Guideline Utility.

- **RQ3 (§5.1):** To what extent are the recommendations concrete enough to be actionable and specific enough to address distinct security threats, vulnerabilities, or attack surfaces?
- **RQ4 (§5.2):** To what extent could the guidelines have prevented real-world security problems (vulnerabilities and failures), if implemented correctly?

Study Scope. In this paper, we only focus on general IoT guidelines as they provide a foundation for industry-specific guidelines and dictate baseline security. For example: (1) in the Payment Card Industry, the Data Security Standard [18] is a general guideline that many sub-guidelines build on [7]; and (2) in safety-critical systems, the International Electrotechnical Commission's standard IEC-61508 [6] is used as a baseline, and different regulators provide domain-specific guidance [5]. A similar pattern is predominant in the IoT cybersecurity sector too [60, 61, 105].

Study Preview. To answer these research questions, we first systematically collected IoT security guidelines and developed a hierarchical taxonomy of their recommendations (§3). Then, we

compared each individual guideline to the unified guideline to assess comprehensiveness (\S 3.4), and examined the contents of the unified taxonomy (\S 4.2). After this, we assessed the usefulness of the unified taxonomy, in terms of its actionability (\S 5.1) and its mitigating power in real-world cybersecurity failures (\S 5.2).

3 Method and Results for Hierarchical Taxonomy of Recommendations

In exploratory sequential mixed-methods, phenomenon (*i.e.* IoT security guidelines) are explored by developing an instrument (*i.e.* the taxonomy) from which qualitative data will be collected and analyzed (*i.e.* to answer the RQs) [129]. Thus, to gain a better understanding of the guidelines, we first need to construct the taxonomy, which we discuss in this section. The following is a short overview as presented in Figure 1.

Overview. Extracting security recommendations from the IoT guidelines and categorizing them reliably is the main challenge for this work. Since automated information extraction is it is still in its infancy and is unreliable to be used for our purpose [92, 142, 144], we used a mixed-method approach [67]. We start off by collecting guidelines using internet search (§3.1). Given a guideline, to systematically extract and organize recommendations into a hierarchical taxonomy, we follow an iterative coding process based on a mixture of constructivist (initial coding) [57] and Straussian (saturation, open and axial coding) [126] grounded theory, which is widely applied in qualitative software engineering and security research [62, 80, 96, 98, 137, 138]. We apply initial coding to obtain initial categories for the taxonomy (§3.2.1). We use open coding to extract recommendations (§3.2.3), and both open and axial coding for categorizing recommendations and creating new categories (§3.2.4). This entire process is executed by one author (creator) with weekly discussions with two other authors (§3.2.5), which was concluded with a validation by a fourth author (§3.3).

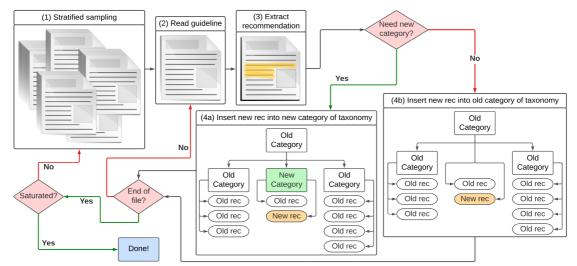


Fig. 1. Overview of taxonomy creation methodology. Part (1) is discussed in \S 3.2.2. Parts (2) and (3) are discussed in \S 3.2.3. Parts (4a) and (4b) are discussed in \S 3.2.4; they represent an example subtree of the taxonomy. We repeat this entire process until we reach saturation (\S 3.2.6).

3.1 Guideline Collection

In this section, we describe our guideline collection methodology and results.

Methodology. Our goal was to collect a representative sample of general IoT security guidelines. Because there is no widely accepted source of IoT security guidelines, we opted to use two Internet

search engines,¹ and a range of queries.² After each search, we examined the first five pages of results from each search engine (\sim 50 results per engine) for IoT security guidelines, discarding any documents that are unequivocally not a guideline (*e.g.* marketing material). In other words, we collected all PDF documents, and filtered for those that provided recommendations, which are descriptions of IoT device/system capabilities or organizational processes to promote security (§3.2.3). We also double-check that, for each guideline with a unique title, the PDF document is indeed the latest version.

Results. We collected 142 guidelines, with 63 from industrial for-profits (*e.g.* Microsoft, Amazon), 37 from governments (*e.g.* NIST, ENISA), 37 from industrial non-profits (*e.g.* Cloud Security Alliance, IoT Security Foundation), 3 from community non-profits (*e.g.* Open Web Application Security Project), and 1 from professional organizations (*e.g.* IEEE). Our methodology resulted in guidelines from a wide variety of publishers across the world. While we acknowledge that biases might arise from only reviewing English-language PDFs, this is consistent with prior work [114, 137].

3.2 Taxonomy Creation Methodology

After collecting the guidelines, we extracted and categorized the recommendations to unify them under a hierarchical taxonomy.

3.2.1 Pilot Study. In the initial coding phase, coders should maintain an open mind [57] and should not inject personal assumptions, biases, or motivations [125]. With this in mind, we conducted a pilot study [67] by reviewing five randomly chosen guidelines to explore the existing landscape. Our observations led us to create two categories for the recommendations at level one of the taxonomy: (1) Device Capabilities and Requirements and (2) Organizational Processes. In the device capability category, recommendations prescribe a capability, feature, or configuration that the IoT device should have: e.g. "Build devices to be compatible with lightweight encryption and security techniques" [68]. On the other hand, in the process category, recommendations prescribe a process that should be followed by an entity to maintain secure development or operation: e.g. "Train employees in good privacy and security practices" [68].

3.2.2 Selecting Representative Guidelines. Most mixed-method studies require extensive data collection [67], and our study is no different. However, going through all 142 guidelines (3804 pages) manually is cost-intensive. Therefore, to optimize the cost vs. utility of a manual effort, we used a saturation-driven stratified sampling method [53, 67, 125] to create a smaller representative subset of our guideline corpus. We used publisher type (*e.g.* government vs. industrial) as the stratum for sampling. For sampled guidelines, we extract and categorize recommendations. We continued sampling until we reached saturation. This methodology yielded 1,514 recommendations (958 unique) from 25 guidelines (~900 pages). The 25 guidelines are listed in the supplementary materials along with their abbreviated codenames.³

3.2.3 Extracting Recommendations. In qualitative data analysis, open coding begins with a text (*e.g.* interview transcript) and proceeds via memoization and/or perusing the transcript for keywords or phrases [101]. In our study, we studied the guidelines for recommendations in a line-by-line analysis, conducting a time-consuming but detailed investigation of the data phrase by phrase [126].

 $^{^{1}}$ We considered enumerating guideline-providing organizations such as professional societies (*e.g.* IEEE), governments (*e.g.* NIST), and companies (*e.g.* Intel), but this would bias results to organizations known to us [44].

²Search engines: Bing, Google. Queries: "IoT security guidelines", "IoT security guidance", "IoT security guide", "IoT security recommendations", "IoT security best practices", "IoT security policies", and "IoT security".

³Codenames use the format "[publisher name]-[year of publishing]". For example, a Microsoft guideline released in 2017 [100] has the codename "MSFT-2017". If the year of release is unknown, we use "20XX".

As such, given a guideline document, we read it and identify phrases(s) or sentence(s) that give a security-related suggestion to an ecosystem entity. Recommendations can vary from adding a feature to an IoT device to following a process while building or using it. Definitions, descriptions, or explanations of terms, processes, and technologies are excluded by default since they are not actionable. In the following quoted text, the first sentence is not a recommendation, while the second is: "Depending on the protocol and on available computing resources, a device may be more or less able to use strong encryption. Manufacturers should examine their situation on a case-bycase basis and use the strongest encryption possible, preferably IPsec and/or TLS/SSL" [83]. Once a recommendation is identified, we record it in a spreadsheet. If a sentence contains more than one recommendation, perhaps separated with the word "and" or something similar, we split them into multiple recommendations.

3.2.4 Categorizing Recommendations and Creating Categories. Our category creation and recommendation labeling process combines open and axial coding. While open and axial coding serve different purposes, they do not necessitate distinct phases [126]. In open coding, similar concepts are grouped into distinct categories [126]. For axial coding, these categories are linked and subcategories are created [126]. To categorize each recommendation, we iteratively choose the most representative category at each level of the taxonomy (open coding). After categorizing a recommendation, we revisit the siblings of the category to see if any of them can be grouped into a more fine-grained sub-category, thereby creating new categories in the taxonomy. New categories are immediately created as subcategories of existing categories in the taxonomy (axial coding).

While placing a recommendation into a category, we also look at the existing recommendations in the same category to see if an equivalent recommendation exists. If so, then we place this new recommendation as a duplicate of the old one. The following is an example pair of duplicates: *"[Secure] device communications with secure technologies and protocols (e.g. TLS)"* [140] and *"Ensure that communication security is provided using state-of-the-art standardized security protocols, such as TLS for encryption"* [68]. Both are recommending the use of standard protocols instead of proprietary ones, with TLS as an example.

3.2.5 Reducing Bias via Weekly Collaboration. Qualitative research necessitates the human researcher to be the data collection and coding instrument, which may induce bias due to their life experiences and background [52]. To mitigate such biases, we leveraged collaborative qualitative data analysis [116]. During this process, the creator consulted with two other authors on any confusions or questions regarding coding categories, recommendations, or recommendation placement in the taxonomy. To facilitate review and discussion, we created a web-based visualization tool for the taxonomy (see supplement).

3.2.6 Measuring Saturation. Saturation is a concept used in grounded theory research to establish trust in the process by ensuring that all the relevant concepts are covered and new data is unlikely to contribute to new insights [74]. We borrow this concept to determine the stopping criteria for more guideline reviewing and, therefore, recommendation collection. We assume that our recommendation corpus is saturated when all of the following requirements are fulfilled:

- (1) The guideline, *G*, does not increase the unique recommendation count in the taxonomy by more than 5%. In other words, minimal new information is being added by reviewing more guidelines. (This requirement gives us a stopping point).
- (2) The number of recommendations in *G* is larger than the median number of recommendations extracted from the previously read guidelines. (This criterion prevents false saturation from guidelines with few recommendations).

(3) The constraints above must hold for three guidelines consecutively. (This requirement gives another layer of protection against false saturation).

3.3 Taxonomy Validation

In this section, we describe our taxonomy validation methodology and results. Our goal is to measure the human bias in our qualitative categorization of recommendations [135].

Methodology. The validation was conducted by an independent author (validator) using 10% random samples (96/958 recommendations). The validation was conducted by remapping these recommendations to the categories in the taxonomy. The validator was provided with the option to suggest new categories, but none were made. After the remapping, we compared the creator's and validator's categorizations to calculate the agreement rate based on the percentage of matching categorizations. For any mismatches, we need a severity metric that accounts for various properties of the two categories: *e.g.* the path length between the two categories. For example, a mismatch with a smaller path length between the two categories is less severe than one with a larger path length. Furthermore, by the nature of tree-structured taxonomies, the deeper one goes into the tree, the more specific the categorizations get. Thus, it is better for a mismatch to have an *first common parent* (FCP) that is further away from the root node than closer to it. In addition, being closer to the root node indicates a loss of precision. We use *ConSim* (Conceptual Similarity) [141] to adjust our agreement rate according to these insights. *ConSim* is an established metric for measuring ontology-based node similarities [65, 66, 69, 88], which we describe next.

ConSim Background. The *ConSim* metric (Conceptual Similarity) [141] considers both the path length and the *first common parent* (FCP) depth of two mismatched categories [141]. *ConSim* is defined as $ConSim(C_1, C_2) = \frac{2*N_3}{N_1+N_2+2*N_3}$ [141]. Here, C_1 and C_2 are the categorizations by the creator and validator, respectively. N_1 and N_2 are the number of edges from C_1 and C_2 to their FCP C_3 , respectively. N_3 is the number of edges from the root node to the FCP C_3 .

Results. The initial agreement rate between the *validator* and *creator* was 85.4% (82/96). After the discussion to reach a consensus, 6/14 mismatches went in favor of the creator's categorization. This changes the agreement rate to 91.6% (88/96) with 8 mismatches. The 8 mismatches had a near uniform distribution across ConSims of 0.0 and 0.9. Our 88 matches have a ConSim of 1 (figure in supplementary materials). This indicates that our ConSim adjusted agreement rate is $\frac{1}{n} \sum_{i=1}^{n} ConSim(C_1, C_2)_i =$ 95.5%, suggesting that the categorizations of the recommendations are accurate and the categories are well coded.

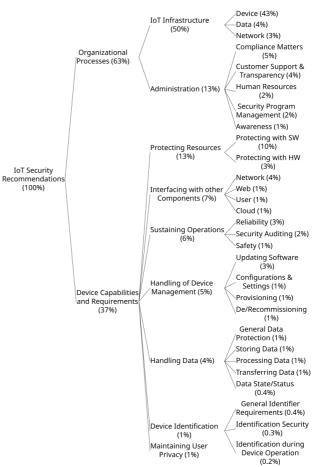


Fig. 2. Excerpt of the taxonomy. The subtree contains nodes (representing categories) up to level 3. Their % recommendation count is presented in parentheses.

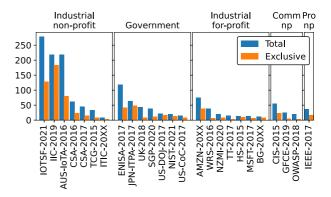
3.4 The Resulting Taxonomy

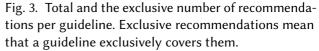
Similar to other taxonomies [111, 135], our taxonomy is also a tree (Figure 2). The taxonomy starts with a fixed root node (*i.e. IoT Security Recommendations*) whose two children correspond to the main distinction between security capabilities and secure processes (§3.2.1). The taxonomy's internal nodes represent categories and leaf nodes represent the actual recommendations.

Categories. At the first level, the taxonomy has two categories: (1) *Device Capabilities and Requirements* and (2) *Organizational Processes*. These are refined in subsequent levels. For example, the device category has subcategories such as *Protecting Resources, Updating Software*, and *Configuring Settings*. The process category contains all recommendations about the processes that should be followed. There are 264 categories (*i.e.* nodes in our taxonomy excluding recommendations), with 185 *leaf categories* (*i.e.* parent nodes to recommendations) and 79 *internal categories* (*i.e.* internal nodes, excluding leaf categories). The shallowest and deepest leaf categories are at levels 2 and 9, respectively. In contrast, the guidelines generally have, at best, very course-grained categories. For instance, UK-2018 has 13 categories in one level for their recommendations [132] and ENISA-2017 has 3 categories at level one and 24 total categories at level two [68].

Recommendations. Recommendations can be found at any level based on their categorization, but are always leaf nodes. For example, recommendation 6 "*No default passwords*" [75] is located at level 9 in category *Default Passwords*, while recommendation 246 "*Make privacy an integral part of the system*" [68] is located at level two in category *Maintaining User Privacy*.

We collected a total of 1,514 recommendations from the 25 guidelines listed in the supplementary materials. The taxonomy contains 958 unique recommendations, 728 of which are *exclusive* to the respective guideline and 229 of which had at least one duplicate. The most popular recommendation is to "*encrypt data in*





popular recommendation is to "*encrypt data in transit*". This result is not surprising since one of the core capabilities of IoT devices is to send data across networks.

Figure 3 shows both the total number of recommendations and the number of exclusive recommendations covered by the guidelines. Publisher-type-based analysis shows that the industrial non-profit sector contributed most of the recommendations in our corpus. Note that, the guideline IIC-2019 (Industry IoT Consortium) [81] has the most exclusive recommendations. It focuses on organizational processes, which other guidelines do not cover as much.

Any Contradictions? Security advice from different sources has the potential to create contradictions [114]. We consider a pair of recommendations to be contradictory if they are mutually exclusive. To check for contradictions, we examined the children of each leaf category in the taxonomy, as the leaf categories already group the related recommendations. For validity, two authors collaborated.

We found only 3 pairs of contradicting recommendations (~0.5% of all unique recommendations). The supplement lists all, and we share one example here. The same guideline [55] recommended both to "avoid words or phrases that include personal details in passwords" [55], and to "use a phrase that is long and personal for passwords" [55]. Following both of the recommendations at the same time is impossible.

Target Audience. Based on the target audience, we organized the guidelines and recommendations we reviewed into the following broad categories: Manufacturer (15 guidelines): designer, developer, or manufacturer of IoT devices and services; Organizational user (11): businesses and companies of any size that use IoT devices or services; Consumer user (5): household, family, or individual users of the IoT devices or services; Government user (4): users of IoT devices and services that belong to a part of a national government; and Government policymaker (1): any branch of a national government that has power to influence, modify, or create policies. Figure 4 shows the number of unique rec-

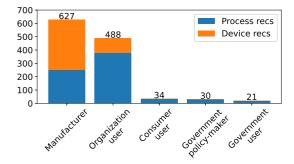


Fig. 4. Recommendation target audience counts. 60% of the recommendations for manufacturers are from the device category, and 78% of the recommendations for organizational users are from the process category.

ommendations for each target audience, where a recommendation may target more than one audience. 65.5% of all 958 unique recommendations target manufacturers and 52.5% target organization users. On the other hand, only 5.7%, 3.2%, and 2.2% of the recommendations targeted consumer users, government policymakers, and government users, respectively.

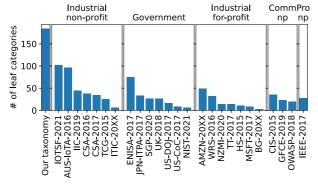
Theme I: Comprehensiveness Analysis 4

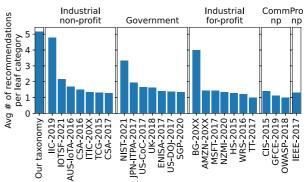
RQ1: Guideline Comprehensiveness 4.1

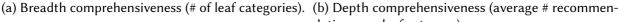
In this section, we discuss a method to measure guidelines' topic coverage and comprehensiveness by using a unified taxonomy. Next, we leverage our unified taxonomy to describe the topic coverage and comprehensiveness of the guidelines both individually and collectively.

We report the comprehensiveness of individual guidelines by (1) breadth (number of topics in guideline), and (2) depth (number of recommendations per topic). We also investigate the topic coverage by publisher-type.

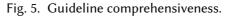
Methodology. First, we study each guideline's breadth and depth, which is commonly used 4.1.1 to measure comprehensiveness in various domains [112, 123, 136] To measure a guideline's breadth, we consider the number of leaf categories it contains, where more leaf categories indicate a larger breadth. To measure depth, researchers assign each document's coverage of a topic a numerical score [63, 103] - for us, which is analogous assigning a score corresponding to the number of recommendations in a leaf category for a guideline. Since we want to evaluate the depth across the entire guideline, we use the average number of recommendations per leaf category as our score, where a larger value indicates more depth.







dations per leaf category).



4.1.2 *Results.* For breadth, Figure 5a, shows that IoTSF-2021 [87], AUS-IoTA-2016 [86], and ENISA-2017 [68] are the only guidelines with 50 or more leaf categories, after which the number of leaf categories drops rapidly. BG-20XX [55] and NIST-2021 [105] have the first and second least leaf categories at 3 and 6, respectively. For depth, Figure 5b shows that IIC-2019 [81], BG-20XX [55], and NIST-2021 [105] are the only guidelines with more than three recommendations per category, with a steep drop after them.

Overall comprehensiveness. Neither breadth nor depth individually captures the overall comprehensiveness of a guideline. To study the overall comprehensiveness, we plot the guidelines (Figure 6) with respect to both breadth and depth coverage. Here, we added our taxonomy for reference. Guidelines on the top right quadrant, though there aren't any, cover the most topics and go into the most depth for each category.

These would be considered the most comprehensive. Next, the most comprehensive class of guidelines would fall into either the top left or bottom right quadrants. However, the guidelines in the top left quadrant cover a wide range of topics but may

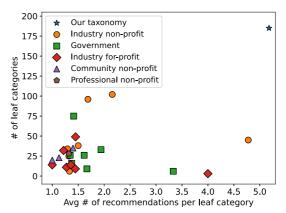


Fig. 6. Two-dimensional assessment of comprehensiveness for each guideline. Higher is better for both axes.

not cover them as in-depth as the guidelines in the bottom right quadrants. Similarly, the guidelines in the bottom right quadrant cover a few topics in depth but may suffer from low topic coverage. Guidelines with low comprehensiveness would fall into the lower left quadrant, covering the smallest range of topics in the shallowest depths. It can be seen that most guidelines fall into this quadrant. Interestingly, three of the guidelines from industrial non-profits and one from the industry for-profit organizations are significantly more comprehensive than others.

Topic Coverage by Guidelines. Our comprehensiveness analysis showed that a vast majority of the guidelines are significantly narrow and shallow. This motivated us to investigate them further from the perspective of broader categories. For this analysis, we use the categories from level two. For this analysis, we used the ratio of unique recommendations provided by a guideline in a certain category to the total number of unique recommendations in the same category as the metric for the measurement. A higher value indicates more comprehensive. In general, all the guide-

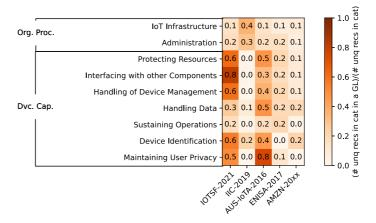


Fig. 7. The uniqueness of the guidelines, based on the proportion of unique recommendations. The level-two categories are shown for the 5 guidelines with the highest proportion.

lines lack comprehensiveness for the individual broader categories too. In Figure 7, we see that even the top 5 guidelines do not cover individual categories sufficiently. For instance, the guidelines' coverage ratios for *Organizational Processes* are mostly 0.1 and 0.2, with only IIC-2019 [81] reaching 0.3 and 0.4. This implies that the organizational process recommendations are spread evenly over many guidelines.

4.2 RQ2: Collective Topic Coverage

In this section, we report the topics covered by the guidelines collectively. Topics are represented by categories in the unified taxonomy.⁴ We also report trends in topic coverage by publisher type and geographic region.

4.2.1 Methodology. We split the analysis into two parts. First, we look at the underlying statistical distribution of the topics as presented in the taxonomy. Then, we study the topic coverage based on publisher type and region, where *topic coverage* is defined as the ratio of the number of total recommendations from a guideline for a category and the number of all unique recommendations for said category. Topic coverage has a range between 0 and 1, inclusively. Publisher types are split into industrial for-profits, governments, industrial non-profits, and others ⁵. Our publisher-type-based stratified sampling resulted in 16 guidelines from North America, 6 from Europe, and 3 from other parts of the world (Asia and Australia). Although incidental, this enabled us to look at Region-based coverage. However, due to the small sample size of other regions, we only compare NA and EU. We chose categories from level two of the taxonomy for this analysis, as they provide a balance between specificity and generality.

4.2.2 Results. Part 1: Topic Distribu-

tion. Figure 2 shows that the topic distribution of the recommendations largely follows the power law. At level one, 63% of all recommendations fall under the processes category, while only 37% of all recommendations fall under the device category. At level two, 50% of all recommendations are about processes regarding *IoT infrastructure*, while only 13% of all recommendations fall under the device category exceeded 13%. Figure 2 also shows that only 1% of the recommendations are focused on privacy, 1% focus on safety, and 3% focus on the reliability of the device.

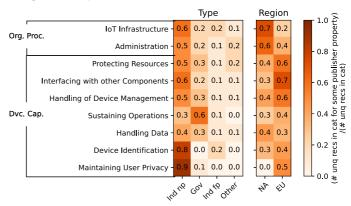


Fig. 8. Coverage across different publisher types and regions. Guidelines covered across publisher types are: Ind np (7), Gov (7), Ind fp (7), and Other (4). Comm np and pro np are combined into *Other due to the low sample size*. Guidelines covered across regions are: NA (16) and EU (6).

Part 2: Topic Coverage by Publisher-Type and Region. Figure 8 shows the coverage of the guidelines based on the publisher type and region. When we look at the recommendations from different publisher types' perspectives, we see that most recommendations come from industrial non-profit organizations while the contributions from industrial for-profit seem minimal. Governments (7 guidelines) trail closely behind industrial non-profits. Guidelines from industry non-profits cover *Maintaining User Privacy* at 0.9, while 0.1 of them come from government publishers.

Our region-wise analysis shows that Europe (EU) and Australia (AUS) cover *Maintaining User Privacy* category at 0.5 and 0.6, while North America (NA) and Asia do not cover them at all. Note that the summation of percentage coverage might exceed 1, because there can be multiple guidelines making duplicate recommendations. For instance, we have category *Handling Data* with % coverage of 0.4, 0.3, and 0.5 for guidelines from NA, EU, and Others regions.

⁴We use a different term from "categories" because "categories" are nodes of the taxonomy tree. The emphasis should be placed on the topics they represent, so we use "topics" instead.

⁵Community non-profit and professional non-profit were combined into others due to their small contribution.

5 Theme II: Usefulness Evaluation

In this section, we evaluate the usefulness of the recommendations and guidelines. We first assess individual recommendations by their *actionability* and *specificity* (§5.1). Then, we examine whether these recommendations could prevent CVEs and security failures (§5.2).

5.1 RQ3: To what extent are the recommendations actionable and specific?

Actionability definition. Not all recommendations are concrete enough to be actionable. For example, "make privacy an integral part of the system" [68] – it is not clear by the recommendation what action(s) to take to execute it. We consider such goal-oriented recommendations as unactionable. On the other hand, a recommendation is actionable if contains concrete actions. For instance, the recommendation that "authentication credentials shall be salted, hashed and/or encrypted" [68] is actionable as it prescribes specific actions.

Specificity definition. Like privacy policies for smart home devices [95], recommendations can vary widely in semantic specificity. Here, we study the specificity of the recommendations in terms of their ability to prevent specific threats, vulnerabilities, and/or attack surfaces, if executed correctly. A recommendation using broad terms, by definition, will not be able to prevent something specific. For instance, the recommendation that *"the web user interface shall follow good practice guidelines"* [87] does not specify which specific good practices for web user interfaces to follow, so it is unclear which security issues it can prevent, if any. On the other hand, the recommendation that *"authentication credentials shall be salted, hashed and/or encrypted"* [68] can prevent the specific issue of the device storing passwords in plaintext, *i.e.* unsalted and unhashed.

5.1.1 Methodology. Because we need to review all 958 recommendations, for actionability, we simplify the labeling process by asking only one question: After reading the recommendation, will the reader have a reasonably high chance of knowing what action(s) he/she should take to execute the recommendation such that the action will lead to a measurable outcome? If yes, then the recommendation is actionable and unactionable otherwise. To determine whether a recommendation is specific or not, we ask the question: Can the recommendation prevent specific threats, vulnerabilities, and/or attack surfaces from the device, if implemented correctly? If yes, then it is specific, and non-specific otherwise. To label all the recommendations, we used an iterative coding process [126], where two authors periodically met and reviewed the generated labels.

5.1.2 Measuring Bias with a User Study. To measure the human bias in our actionability and specificity labels, we conducted an IRB-approved user study [67]. We selected a total of 100 recommendations randomly to be labeled by independent analysts. For the analyst population, we preferred a different population from the research team to reduce selection bias and expose conformity bias among the researchers. In addition, we preferred an evaluation from a population that represents a lower bound in terms of knowledge and experience with respect to the entire spectrum of software engineers. As fourth-year university students are often used in experiments as proxies for junior software engineers [46, 70, 78, 122], we chose them (who took a senior-level computer security course) as our study population. Using the same questions from §5.1.1, we designed a questionnaire. To identify any problems with the questionnaire, we conducted a pilot study [67], before the full-blown study. The final survey is in the supplemental materials.

Each student was rewarded \$20 for their participation. In total, we invited 15 students to individually review 20 recommendations such that each of the 100 recommendations is reviewed by exactly three students. The final label is determined by the majority voting, however, we discarded votes if the student did not understand the recommendation or was not very confident in their chosen label. After post-processing, we had 43 and 21 labels for actionability and specificity, respectively. The

agreement rates between the author and students for actionability and specificity are 83.7% (36/43) and 76.2% (16/21). This results in a Cohen's kappa of 0.67 and 0.52 (average 0.62) for actionability and specificity, respectively [97], which Cohen suggests can be interpreted as substantial and moderate agreement.

5.1.3 Results. We found 836/958 (87.2%) of the recommendations in our corpus to be actionable. We found 371/958 (38.7%) of the recommendations to be specific. Figure 9 shows the distribution of recommendations and their actionability and specificity labels in the level 2 category. There are 373 (38.9%) actionable and specific recommendations, 463 (48.3%) actionable but not specific recommendations, and 122 (12.7%) neither actionable nor specific recommendations. Most device capability recommendations are actionable and specific: *e.g. "Encryptions keys must be truly randomly internally generated*" [87]. Actionable but not specific recommendations are often about supportive processes that help with security indirectly: *e.g. "The contract with the vendor must include an audit clause for one security assessment per year at a minimum*" [61]. Interestingly, there are 0 specific but not actionable recommendations. This makes intuitive sense because if a recommendation is not actionable, it will not be able to prevent any security issues. In addition, unactionable recommendations are often goal-oriented, *e.g.* the recommendation "*minimize exposed attack surfaces*"[75] does not specify which attack surfaces.

5.2 RQ4: To what extent could the guidelines prevent real-world vulnerabilities?

Here we define recommendations as "useful" if they could mitigate real-world security problems. Because the majority of the guidelines target manufacturers and organization users (65.6% and 52.5%, respectively as shown in Figure 4), our usefulness analysis concerns only manufacturers and organization users. Specifically, we pose the following research question: *To what extent could the recommendations have prevented developers from making design mistakes leading to vulnerabilities and real-world security failures*?

5.2.1 Methodology. To answer this question, first, we created a vulnerability corpus by using the Common Vulnerabilities and Exposures (CVE) database and created a real-world failure corpus by using the failures reported in the news media⁶ (details in supplementary materials). The goal of CVE analysis is to study if IoT-related CVEs could have been *prevented* by following the recommendations in our unified taxonomy. However, CVEs originating from coding errors like buffer overflows or use-after-free can only be minimized, not completely avoided, even if following recommendations like conducting static analysis [87]. On the other hand, CVEs caused by design flaws, *e.g.* a device having "*hard-coded system*

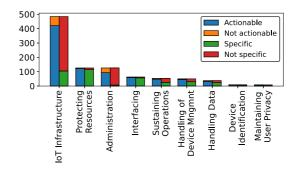


Fig. 9. Number of actionable, not actionable, specific, and not specific recommendations at each level 2 category. We see a reasonable distribution, *e.g.* administrative recommendations mostly do not prevent security issues (*i.e.* not specific).

passwords that provide shell access" [28] or some other device being "vulnerable to a brute-force attack (against only 10000 possibilities)" [29], can be prevented if a corresponding recommendation exists (§5.2.2). Thus, we filtered them out by operationalizing the cognitive distinction made between two kinds of errors: *slips* (right plan, but just made an unintentional coding error) vs. *mistakes* (wrong plan, leading to a design flaw) [108]. To this end, one author first labeled them independently, and then this author and another author discussed until agreement to sort out 97 design-mistake

⁶Since no scientific corpus of public IoT failures exists, we relied on the public news report to build one for this purpose.

CVEs. In total, they filtered out 61 implementation-level slips (Table 1). This process was relatively objective (details in the supplementary material).

To create the news analysis corpus we relied on reputable sources: WIRED and The New York Times. Prior work has shown that these sources provide analyzable reports of software failures [42]. Our corpus contains 17 news articles, with 33 sources of failures and 29 repair recommendations. The CVEs and news articles on failure pertain to many types of organizations, including manufacturers, organizational users, and even the government. For better generalizability, we categorized our CVEs and News articles based on application domains. Details of these corpus construction and categorization methodologies are presented in the supplemental materials.

Table 1. Implementa	ation slip
Туре	Count
Buffer overflow	18 (30%)
Another memory issue	8 (13%)
Validation logic	7 (11%)
Not enough info	19 (31%)
Other	9 (15%)
Total	61
Total	01

To match recommendations to a given CVE or News article, we do the following. First, we choose the category at each level of the taxonomy that is most related to it, traversing down until we reach recommendations (child nodes). This step helps us find the set of recommendations that are most relevant. If there is no such category, then there is no matching recommendation. Note that we matched only device recommendations to the design issue CVEs, while both device and process recommendations are matched to news.

Then, if we do find the optimal category, we look through each recommendation and only consider recommendations labeled as specific (§5.1) and actionable (§5.1). Note that some recommendations reported by the journalists are for handling and post-analysis of failures, not preventing them (e.g. *"consider introducing a mechanism for communicating to others when the system is in the degenerate* operation mode" [89]). To retain this information we also allow non-specific recommendations for news stories. Two different authors independently performed the identifications and mapping for CVEs and news stories, and two others validated them. The validation was done iteratively to reach an inter-rater agreement.

5.2.2 CVE Analysis Results

Collective Analysis. We define % *coverage* as the percentage of design issue CVEs for which a guideline provided one or more recommendations. We were able to pair one or more recommendations from our taxonomy to 77 of the 97 design issue CVEs, for a coverage of 79%. The potential impact of the taxonomy on the CVEs are outlined in Figure 10. We found 44 recommendations from 15 categories. Below are two case studies.

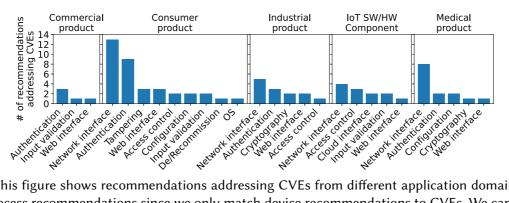
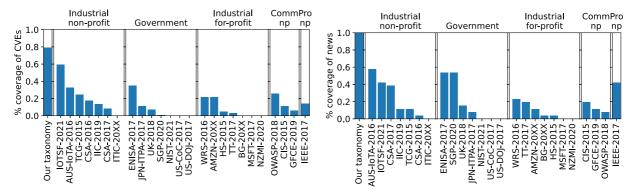


Fig. 10. This figure shows recommendations addressing CVEs from different application domains. There are no process recommendations since we only match device recommendations to CVEs. We can see that network interfaces have the most recommendations that can prevent the CVEs, which reflects IoT devices' core functionality of networking.

Case study (covered): Consider CVE-2021-33218 [28]: "An issue was discovered in CommScope Ruckus IoT Controller 1.7.1.0 and earlier. There are Hard-coded System Passwords that provide shell access". This CVE could have been mitigated by the following recommendation: "Security parameters and passwords should not be hard-coded into source code or stored in a local file" [87].

Case study (not covered): Consider CVE-2021-27943 [29]: "*The pairing procedure used by the Vizio P65-F1 6.0.31.4-2 and E50x-E1 10.0.31.4-2 Smart TVs and mobile application is vulnerable to a brute-force attack (against only 10000 possibilities), allowing a threat actor to forcefully pair the device, leading to remote control of the TV settings and configurations*". While there were recommendations suggesting to prevent brute-force account logins, there were none for brute-force device pairing. Although not all IoT devices may necessarily require such pairing capabilities, it is indeed one way of connecting to networks, which is a capability by definition all IoT devices have.

Individual Analysis. In Figure 11a, it can be seen that most (24/25) guidelines have CVE coverage of less than 40%. In fact, only IOTSF-2021 [87] achieved CVE coverage of over 50%, with 62% coverage. Although IIC-2019 [81] has the second most total recommendations (200+), its emphasis on organizational processes and not device capabilities puts it in 9th place with 14% coverage. Mean-while, 7/25 guidelines had 0% coverage. For instance, NIST-2021 [105] provides recommendations for "establishing IoT device cybersecurity requirements", which focuses on organizational processes for integrating IoT devices to current infrastructure. In another example, BG-20XX [55] provides recommendations for consumer users on how to choose strong passwords for their IoT devices, which will not be useful in preventing CVEs. None of these 7 guidelines targeted manufacturers or had any recommendations under the device features category.



(a) Coverage of CVEs for each guideline.(b) Coverage of news for each guideline.Fig. 11. Coverage of CVEs and Failures for each guideline. Here, the number of CVEs and failures is normalized.

5.2.3 News Analysis Results

Collective Analysis. We were able to match one or more recommendations from our taxonomy to all 17 news stories for a coverage of 100%, as seen in Figure 11b. The potential impact of the taxonomy on the failures are outlined in Figure 12. We found a total of 41 recommendations from 13 categories. The leading mitigation categories for these failures were network segmentation (6/17 news stories), network security (6/17), authentication (4/17), and access control.

Case study: To illustrate our results, we present an example using news article 3, reported by WIRED in 2019 [23]. This article reported security vulnerabilities in the GPS tracking apps, iTrack, and ProTrack. These apps are used to track fleets equipped with GPS trackers, such as GT06N by Concox. The article reports that these apps were exploited to gain unauthorized access to thousands of vehicles. The exploit exposed access to safety-critical functions of the vehicles, such as the remote engine power toggle. This article described two sources of failure: *i*) A default password

Jesse Chen, Dharun Anandayuvaraj, James C. Davis, and Sazzadur Rahaman

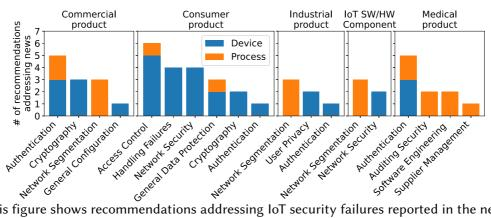


Fig. 12. This figure shows recommendations addressing IoT security failures reported in the news, where there are both device and process recommendations. A notable observation is that Authentication appears in 4/5 clusters and Network Segmentation appears in 3/5 clusters, suggesting that these issues are widespread across various sectors.

was enabled across all accounts, and *ii*) The GPS tracking device access was not isolated from a safety-critical function (engine on/off).

We found 8 recommendations that could have mitigated these failure causes, coming from the Authentication and Network Segmentation categories. Two of these recommendations were, from Authentication: "Each device should have a unique default password" [83]; and from Network Segmentation: "[Split] network elements into separate components to help isolate security breaches and minimize overall risk" [68].

Individual Analysis. Figure 11b reports the coverage of failures for each guideline. 19/25 guidelines had coverage of less than 40%, and 6/25 guidelines had 0% coverage. The rest of the guidelines only had 40% to 60% coverage. The guideline with the most coverage was AUS-IoTA-2016 [86], followed by ENISA-2017 [68] and SGP-2020 [120]. For instance, US-CoC-2017 [105] provides very few recommendations, limiting its application to real-world failures.

6 Discussion

6.1 Comments on guidelines

Inadequacy of the Guidelines. Our comprehensiveness analysis showed weaknesses in most of the IoT guidelines (§4). Only four of the guidelines are reasonably comprehensive: three from industrial non-profits and one from an industrial for-profit organization. Of these four, one covers depth while the others cover breadth. Even after combining all guidelines into a unified taxonomy, our usefulness analysis (§5.2) shows that the unified taxonomy is insufficient to mitigate 21% of the CVEs in our corpus. Why might this be? On closer investigation, we suggest that IoT technologies are too diverse to be captured by general guidelines with a broad definition of IoT, which is even acknowledged by a guideline we reviewed [131]. For example, 6 guidelines define IoT as anything that connects to the Internet or a network and interacts with the physical world and data [68, 100, 105, 120, 133, 140].

Recall our comprehensiveness analysis on broader categories (\$4.1.2) — we found the individual guidelines were not comprehensive even for general topics such as passwords. We, therefore, suggest that guideline providers develop more domain-specific guidelines with better comprehensiveness. Defining security requires context; security guidelines must define a context specific enough that the engineering mitigations will actually protect the users.

Security vs Cost Tradeoff. Security engineering is not free, thus, following security recommendations is hindered by its associated costs. Our unified corpus contains 958 unique recommendations

- this is a lot for an organization to track. We suggest that guideline providers incorporate a priority score for their recommendations based on their importance. Only IOTSF-2021 [87] and IIC-2019 [81] provided metrics for which recommendations to follow in order to meet certain security statuses, thereby implying their importance. This would facilitate a better cost-vs-security tradeoff for companies with constrained compliance budgets [48, 76].

6.2 Implications for Policymaking

Current legislation on the security of IoT systems appear to adopt only common recommendations from guidelines. Current IoT security policies are limited to discussions of "reasonable security features" that are limited to how passwords are set [50]. For example, the first IoT-specific security law passed in 2018 in the United States, California Senate Bill No. 327: "Information privacy: connected devices" primarily contains two common security recommendations as laws that require devices to have (1) unique preprogrammed passwords and (2) a feature to require users to change passwords during set-up [16]. The guidelines from which policymakers review and adopt recommendations will determine the comprehensiveness of legislation. Given that only 4/25 of the guidelines we studied were reasonably comprehensive and that 19/25 guidelines had coverage less than 40% to prevent newsworthy failures, we express concern about the comprehensiveness of regulations to security for IoT systems: (1) How comprehensive are existing legislation for securing IoT systems? (2) To what extent are existing legislation concrete enough to be actionable and specific enough to address any security threats, vulnerabilities, or attack surfaces? (3) To what extent could existing legislation have prevented real-world security problems (vulnerabilities and failures)?

6.3 Threats to Validity

Construct Validity. In §3, we operationalized the constructs of "general IoT security guidelines" and "recommendations". Our definitions are generally consistent with prior work [47, 49]. We did broaden the definition of "guideline" to results from search engines, rather than relying on the definition by the UK government [132]. Since we obtained guidelines from many prominent providers including some omitted by prior work, we think this was a sound decision.

In Theme 2, we operationalized the construct of "usefulness" using notions of "actionability" and "specificity". There is disagreement in the literature on appropriate definitions. For example, Redmiles *et al.* measured perceived actionability with sub-metrics including time and difficulty [114]. Barrera *et al.* used a decision tree, *e.g.* assessing language quality and resource needs [47]. We believe these approaches do not directly apply in our study. For example, the target audience for [114] is the general population, rather than engineers. Similarly, our recommendation extraction method excluded recommendations with low language quality by design, so the corresponding questions in [47] are irrelevant. Given the nature of the recommendations in our taxonomy, we think our qualitative approach is more reasonable.

Internal Validity. Our analysis depends on the taxonomy, which was obtained manually. To increase the trustworthiness of the taxonomy, we followed standard practices in qualitative methods, including those from taxonomy development. To mitigate bias, we conducted a pilot study and several rounds of multi-person scrutiny. In the final validation, using 10% of the recommendations, an independent validator obtained 92% agreement (96% when adjusted for conceptual similarity).

Labeling recommendations' actionability and specificity is subjective. To address this issue, we followed an iterative process of coding and validation. We also conducted a user study to measure the subjectivity bias. Similarly, matching recommendations to CVEs and real-world failure stories is another process that can be subjective. We used multiple independent raters to address this

issue. Finally, we acknowledge that news reports may contain bias: journalists might dramatize the impacts of IoT failures, and editors may sway which events are covered [104]. However, information from the news has been used as a primary data source for research, inclusive of the computing [42], civil engineering [145], and public health [73] research fields.

External Validity. We defined the population of general IoT security guidelines via web search engines, and then used stratified sampling over this population. Several threats emerge. First, the selected guidelines are all free — some guidelines are paid-for only, *e.g.* ISO/IEC 30147 [84]. Second, we only considered guidelines written in English. Third, we considered guidelines individually rather than by publishing organization — some organizations publish recommendations across multiple guidelines, so our results hold for individual guidelines but do not generalize to the corresponding publisher. Despite these concerns, we note that many CVEs and all of the news failures could be mitigated (in aggregate) using these guidelines. Lastly, our findings on the lack of breadth or depth of a guideline only hold for the guideline only and do not generalize to the corresponding publisher.

7 Related Work

In §2 we described prior work describing IoT engineering practices and security vulnerabilities. It is worth noting that, the UK government led an effort to collect IoT guidelines and extract security recommendations as part of the UK's consumer connectable product security regime [132]. Of the two common guidelines between our corpora, our corpus had 35% more recommendations than the UK government's corpus (259 vs 399). This is likely because the UK government's goal was to map recommendations to their 13 code of practice, thus recommendations outside those codes were ignored [27]. Since their methodology is unknown, it is hard to pinpoint.

Next, we present two more distant strands of work: automation of security policies, and other studies of software engineering guidelines.

Security Policy Automation. Automation can be used to reduce the cost of complying with IoT security guidelines. Natural language processing can automate the analysis of privacy policies [77]; these methods could also be applied to IoT security guidelines. Care must be taken here — many IoT platforms have policies that are either inadequate [99, 127] or under-enforced [58]. Once security policies are developed, some aspects might be automatically enforced [90, 139, 143]. For example, Ferraiuolo *et al.* demonstrate an automated tool to implement software supply chain integrity policy for open-source software authorship [72].

Studies on Software Engineering Guidelines. Prior works have also studied software security guidelines for digital systems [124], privacy guidelines for modern databases [118], mobile financial service applications [54], and children's Android applications [115]. Research has also been done in privacy policies for smart home devices [95].

8 Conclusion

Many IoT security guidelines have been proposed to improve the security of IoT systems. Our goal was to assess the coverage and usefulness of these guidelines, both collectively and individually. We developed a taxonomy of recommendations extracted from 25 IoT security guidelines. *Our findings reveal that even the most comprehensive guidelines fall short, i.e. they do not cover security topics widely or deeply. Our usefulness evaluation shows that most guidelines alone will not suffice to prevent IoT-related security failures.* We found that, collectively, the recommendations address 77 out of 97 design-related CVEs, as well as all 17 security failures that have made headlines. However, only one out of 25 guidelines covered over 40% of the CVEs, and just four out of 25 guidelines covered over 40% of the news stories.

We suggest two directions for future work. First, further qualitative analysis on the guidelines is needed. For example, measuring the correctness of guidelines — including system and threat models, currently omitted from guidelines — would be valuable. Second, little is known about the use and utility of such guidelines in practice. Empirical studies would benefit IoT manufacturers, users, and guideline authors.

Data Availability

A replication package was uploaded as supplemental material, containing: (1) a list of studied guidelines and extracted recommendations; (2) the full taxonomy with a tool to view it; (3) validation data from the CVE and news article analysis; and (4) anonymized results from our study of novices. Data will be publicly available upon acceptance.

References

- [1] [n.d.]. CVSS v3.1 Specification Document. https://www.first.org/cvss/specification-document. Accessed: 2023.
- [2] [n.d.]. Cybersecurity Labelling Scheme (CLS). https://www.csa.gov.sg/our-programmes/certificationand-labelling-schemes/cybersecurity-labelling-scheme Accessed: 2023.
- [3] [n.d.]. NVD-CVE-2020-4207. https://nvd.nist.gov/vuln/detail/CVE-2020-4207. Accessed: 2022.
- [4] [n.d.]. NVD-CVE-2022-11624. https://nvd.nist.gov/vuln/detail/CVE-2020-11624. Accessed: 2022.
- [5] 2009. IEC 61508. https://saemobilus.sae.org/content/2009-01-0758/. Accessed: 2023.
- [6] 2010. IEC 61508. https://webstore.iec.ch/publication/5515. Accessed: 2023.
- [7] 2013. PA DSS v3.0 Requirements and Security Assessment Procedures. https://listings. pcisecuritystandards.org/minisite/en/docs/PA-DSS_v3.pdf. Accessed: 2023.
- [8] 2015. A Cyberattack Has Caused Confirmed Physical Damage for the Second Time Ever. https://www.wired. com/2015/01/german-steel-mill-hack-destruction/. Accessed: 2022.
- [9] 2015. Hackers Cut a Corvette's Brakes Via a Common Car Gadget. http://www.wired.com/2015/08/hackerscut-corvettes-brakes-via-common-car-gadget/. Accessed: 2022.
- [10] 2015. Hackers Remotely Kill a Jeep on a Highway. https://www.wired.com/2015/07/hackers-remotelykill-jeep-highway/. Accessed: 2022.
- [11] 2016. An Easy Way for Hackers to Remotely Burn Industrial Motors. https://www.wired.com/2016/01/aneasy-way-for-hackers-to-remotely-burn-industrial-motors/. Accessed: 2022.
- [12] 2016. Inside the Cunning, Unprecedented Hack of Ukraine's Power Grid. https://www.wired.com/2016/03/ inside-cunning-unprecedented-hack-ukraines-power-grid/. Accessed: 2022.
- [13] 2016. Xfinity's Security System Flaws Open Homes to Thieves. https://www.wired.com/2016/01/xfinityssecurity-system-flaws-open-homes-to-thieves/. Accessed: 2022.
- [14] 2016. Your DVR Didn't Take Down the Internet—Yet. https://www.wired.com/2016/10/internet-outagewebcam-dvr-botnet/. Accessed: 2022.
- [15] 2017. Hacker Warns Radioactivity Sensors Can Be Spoofed Or Disabled. https://www.wired.com/story/ radioactivity-sensor-hacks/. Accessed: 2022.
- [16] 2018. Bill Text SB-327 Information privacy: connected devices. https://leginfo.legislature.ca.gov/ faces/billTextClient.xhtml?bill_id=201720180SB327 Accessed: 2023.
- [17] 2018. The Myth of the Hacker-Proof Voting Machine. https://www.nytimes.com/2018/02/21/magazine/themyth-of-the-hacker-proof-voting-machine.html. Accessed: 2022.
- [18] 2018. PCI DSS v3.2.1 Quick Reference Guide. https://listings.pcisecuritystandards.org/documents/ PCI_DSS-QRG-v3_2_1.pdf. Accessed: 2023.
- [19] 2018. Strava Fitness App Can Reveal Military Sites, Analysts Say. https://www.nytimes.com/2018/01/29/ world/middleeast/strava-heat-map.html. Accessed: 2022.
- [20] 2019. Decades-Old Code Is Putting Millions of Critical Devices at Risk. https://www.wired.com/story/urgent-11-ipnet-vulnerable-devices/. Accessed: 2022.
- [21] 2019. Hackers Could Use Smart Displays to Spy on Meetings. https://www.wired.com/story/dten-videoconferencing-vulnerabilities/. Accessed: 2022.
- [22] 2019. HB2395 2019 Regular Session Oregon Legislative Information System. https://olis.oregonlegislature. gov/liz/2019R1/Measures/Overview/HB2395 Accessed: 2023.
- [23] 2019. Security News This Week: Hackers Found a Freaky New Way to Kill Your Car. https://www.wired.com/ story/car-hacking-biometric-database-security-roundup/. Accessed: 2022.

- [24] 2019. Watch a Drone Take Over a Nearby Smart TV. https://www.wired.com/story/smart-tv-drone-hack/. Accessed: 2022.
- [25] 2020. https://cve.mitre.org/cgi-bin/cvename.cgi?name=CVE-2020-29440. Accessed: 2022.
- [26] 2020. H.R.1668 116th Congress (2019-2020): IoT Cybersecurity Improvement Act of 2020. https://www.congress. gov/bill/116th-congress/house-bill/1668. Accessed: 2023.
- [27] 2020. Mapping Security & Privacy in the Internet of Things. https://iotsecuritymapping.uk/. Accessed: 2022.
- [28] 2021. https://cve.mitre.org/cgi-bin/cvename.cgi?name=CVE-2021-33218. Accessed: 2022.
- [29] 2021. https://cve.mitre.org/cgi-bin/cvename.cgi?name=CVE-2021-27943. Accessed: 2022.
- [30] 2021. 'Dangerous Stuff': Hackers Tried To Poison Water Supply of Florida Town. https://www.nytimes.com/ 2021/02/08/us/oldsmar-florida-water-supply-hack.html. Accessed: 2022.
- [31] 2021. HB 2307 Consumer Data Protection Act; establishes a framework for controlling and processing personal data. https://lis.virginia.gov/cgi-bin/legp604.exe?212+sum+HB2307 Accessed: 2023.
- [32] 2021. Pipeline Attack Yields Urgent Lessons About US Cybersecurity. https://www.nytimes.com/2021/05/14/ us/politics/pipeline-hack.html. Accessed: 2022.
- [33] 2021. Watch a Hacker Hijack a Capsule Hotel's Lights, Fans, and Beds. https://www.wired.com/story/capsulehotel-hack-lights-fan-bed/. Accessed: 2022.
- [34] 2022. Cyber Resilience Act | Shaping Europe's digital future. https://digital-strategy.ec.europa.eu/en/ library/cyber-resilience-act Accessed: 2023.
- [35] 2022. Mirai Botnet DDos Attack: What is the Mirai Botnet? https://www.avast.com/c-mirai#topic-4. Accessed: 2022.
- [36] 2023. OT cybersecurity solutions for power generation. https://www.ge.com/gas-power/products/digitaland-controls/cybersecurity. Accessed: 2023.
- [37] 2023. The UK Product Security and Telecommunications Infrastructure (Product Security) regime. https: //www.gov.uk/government/publications/the-uk-product-security-and-telecommunicationsinfrastructure-product-security-regime Accessed: 2023.
- [38] Hezam Akram Abdul-Ghani and Dimitri Konstantas. 2019. A Comprehensive Study of Security and Privacy Guidelines, Threats, and Countermeasures: An IoT Perspective. Journal of Sensor and Actuator Networks (2019).
- [39] Hezam Akram Abdulghani, Niels Alexander Nijdam, Anastasija Collen, and Dimitri Konstantas. 2019. A Study on Security and Privacy Guidelines, Countermeasures, Threats: IoT Data at Rest Perspective. Symmetry (2019).
- [40] Omar Alrawi, Chaz Lever, Manos Antonakakis, and Fabian Monrose. 2019. SoK: Security Evaluation of Home-Based IoT Deployments. In IEEE S&P. 1362–1380.
- [41] Amazon. 20XX. The ultimate IoT security best practices guide. https://pages.awscloud.com/rs/112-TZM-766/images/IoT_Security_Best_Practices_Guide_design_v3.1.pdf. Accessed: 2022.
- [42] Dharun Anandayuvaraj and James C Davis. 2022. Reflecting on Recurring Failures in IoT Development. In International Conference on Automated Software Engineering (ASE).
- [43] P. Augustine, P. Raj, and S. Munirathinam. 2022. <u>Enterprise Digital Transformation: Technology, Tools, and Use</u> Cases. CRC Press.
- [44] William G Axinn and Lisa D Pearce. 2006. Mixed method data collection strategies. Cambridge University Press.
- [45] Zeineb Baba-Cheikh, Ghizlane El-Boussaidi, Julien Gascon-Samson, Hafedh Mili, and Yann-Gaël Guéhéneuc. 2020. A preliminary study of open-source IoT development frameworks. In IEEE/ACM ICSE. 679–686.
- [46] Gina R Bai, Brian Clee, Nischal Shrestha, Carl Chapman, Cimone Wright, and Kathryn T Stolee. 2019. Exploring tools and strategies used during regular expression composition tasks. In IEEE/ACM ICPC'19. 197–208.
- [47] David Barrera, Christopher Bellman, and Paul C van Oorschot. 2022. Security Best Practices: A Critical Analysis Using IoT as a Case Study. ACM Transactions on Privacy and Security (2022).
- [48] Adam Beautement et al. 2008. The compliance budget: managing security behaviour in organisations. In <u>ACM</u> <u>NSPW</u>.
- [49] Christopher Bellman and Paul C van Oorschot. 2023. Systematic analysis and comparison of security advice as datasets. Computers & Security (2023).
- [50] J Beyer, S Jacob, E Lii, L Osburn, S Pierson, C Quirk, D Su, and C Tanaka. 2023. U.S. Federal and State Regulation of Internet of Things (IoT) Devices. https://jsis.washington.edu/news/u-s-federal-and-stateregulation-of-internet-of-things-iot-devices-2019-2022/
- [51] Ivano Bongiovanni, Karen Renaud, Humphrey Brydon, Renette Blignaut, and Angelo Cavallo. 2022. A quantification mechanism for assessing adherence to information security governance guidelines. <u>Info & Computer Security</u> (2022).
- [52] Brian Bourke. 2014. Positionality: Reflecting on the research process. The qualitative report 19, 33 (2014), 1–9.
- [53] Glenn A Bowen. 2008. Naturalistic inquiry and the saturation concept: a research note. Qualitative research (2008).
- [54] Jasmine Bowers et al. 2017. Regulators, mount up! analysis of privacy policies for mobile money services. In SOUPS.

- [55] BullGuard. 20XX. Consumer Guide to the Internet of Things. https://www.bullguard.com/marketingfiles/ ext/web/IoT-Consumer_Guide.pdf. Accessed: 2022.
- [56] Center for Internet Security. 2015. Internet of Things Security Companion to the CIS Critical Security Controls. https://www.cisecurity.org/wp-content/uploads/2017/03/CIS-Controls-IoT-Security-Companion-201501015.pdf. Accessed: 2022.
- [57] Kathy Charmaz. 2014. Constructing grounded theory. Sage.
- [58] Long Cheng, Hongxin Hu, and et al. 2020. Dangerous Skills Got Certified: Measuring the Trustworthiness of Skill Certification in Voice Personal Assistant Platforms. In ACM SIGSAC CCS. 1699–1716.
- [59] Marta Chmiel, Mateusz Korona, Fryderyk Kozioł, Krzysztof Szczypiorski, and Mariusz Rawski. 2021. Discussion on IoT Security Recommendations against the State-of-the-Art Solutions. Electronics (2021).
- [60] Cloud Security Alliance. 2017. Observations and Recommendations on Connected Vehicle Security. https: //downloads.cloudsecurityalliance.org/assets/research/internet-of-things/connectedvehicle-security.pdf. Accessed: 2022.
- [61] Cloud Security Alliance Securing Smart Cities. 2016. Cyber Security Guidelines for Smart City Technology Adoption. https://securingsmartcities.org/wp-content/uploads/2016/03/Guidlines_for_Safe_Smart_ Cities-1.pdf. Accessed: 2022.
- [62] Filipe Roseiro Cogo, Gustavo A Oliva, and Ahmed E Hassan. 2019. An empirical study of dependency downgrades in the npm ecosystem. IEEE TSE (2019), 2457–2470.
- [63] Paige Davis-Walling and Stuart A Batterman. 1997. Environmental reporting by the Fortune 50 firms. <u>Environmental</u> Management 21, 6 (1997), 865.
- [64] Department of Justice. 2017. Securing Your "Internet of Things" Devices. https://www.justice.gov/criminalccips/page/file/984001/download. Accessed: 2022.
- [65] Andrea Di Sorbo et al. 2019. Exploiting natural language structures in software informal documentation. <u>IEEE TSE</u> (2019), 1587–1604.
- [66] Andrea Di Sorbo, Harald C Gall, et al. 2016. What would users change in my app? summarizing app reviews for recommending software changes. In ACM FSE. 499–510.
- [67] Steve Easterbrook, Janice Singer, Margaret-Anne Storey, and Daniela Damian. 2008. Selecting empirical methods for software engineering research. Guide to advanced empirical software engineering (2008), 285–311.
- [68] European Union Agency for Network and Information Security. 2017. Baseline Security Recommendations for IoT in the context of Critical Information Infrastructures. https://www.enisa.europa.eu/publications/baselinesecurity-recommendations-for-iot/@download/fullReport. Accessed: 2022.
- [69] Jérôme Euzenat, Pavel Shvaiko, et al. 2007. Ontology matching. Vol. 18. Springer.
- [70] Davide Falessi, Natalia Juristo, Claes Wohlin, Burak Turhan, Jürgen Münch, Andreas Jedlitschka, and Markku Oivo. 2018. Empirical software engineering experts on the use of students and professionals in experiments. <u>Empirical</u> Software Engineering 23 (2018), 452–489.
- [71] Earlence Fernandes et al. 2016. Security Analysis of Emerging Smart Home Applications. In IEEE S&P. 636-654.
- [72] Antonino Ferraiuolo, Roya Behjati, Tommaso Santoro, and Ben Laurie. 2022. Policy transparency: Authorization logic meets general transparency to prove software supply chain integrity. In <u>ACM SCORED'22</u>. 3–13.
- [73] Vasiliki Foufi et al. 2019. Mining of Textual Health Information from Reddit: Analysis of Chronic Diseases With Extracted Entities and Their Relations. Journal of Medical Internet Research (2019).
- [74] Barney Glaser and Anselm Strauss. 2017. Discovery of grounded theory: Strategies for qualitative research.
- [75] Global Forum on Cyber Expertise. 2019. Internet of Things (IoT) Security GFCE Global Good Practices. https: //cybilportal.org/wp-content/uploads/2019/10/GFCE-GGP-IoT.pdf. Accessed: 2022.
- [76] Nikhil Krishna Gopalakrishna et al. 2022. "If security is required": Engineering and Security Practices for Machine Learning-based IoT Devices. In IEEE/ACM SERP4IoT@ICSE. 1–8.
- [77] Hamza Harkous, Kassem Fawaz, Rémi Lebret, Florian Schaub, Kang G Shin, and Karl Aberer. 2018. Polisis: Automated analysis and presentation of privacy policies using deep learning. In <u>USENIX Security</u>. 531–548.
- [78] Sk Adnan Hassan, Zainab Aamir, Dongyoon Lee, James C Davis, and Francisco Servant. 2022. Improving Developers' Understanding of Regex Denial of Service Tools through Anti-Patterns and Fix Strategies. In IEEE S&P'22. 1313–1330.
- [79] Help Systems. 2015. Securing Enterprise Data in the Ever Connected Internet of Things. https: //static.helpsystems.com/globalscape/pdfs/guides/gs-securing-enterprise-data-everconnected-internet-things-gd.pdf. Accessed: 2022.
- [80] Rashina Hoda et al. 2017. Becoming agile: a grounded theory of agile transitions in practice. In IEEE/ACM ICSE.
- [81] Industry IoT Consortium. 2019. IoT SMM Practitioner's Guide. https://www.iiconsortium.org/pdf/IoT_SMM_ Practitioner_Guide_2019-02-25.pdf. Accessed: 2022.
- [82] Information Technology Industry Council. 20XX. IoT Security Policy Principles. https://www.itic.org/policy/ ITIIoTSecurityPolicyPrinciples.pdf. Accessed: 2022.

Jesse Chen, Dharun Anandayuvaraj, James C. Davis, and Sazzadur Rahaman

- [83] Institute of Electrical and Electronics Engineers. 2017. INTERNET OF THINGS (IOT) SECURITY BEST PRAC-TICES. https://internetinitiative.ieee.org/images/files/resources/white_papers/internet_ of_things_feb2017.pdf. Accessed: 2022.
- [84] International Organization for Standardization. 2021. <u>Information technology Internet of things Methodology for</u> <u>trustworthiness of IoT system/service</u>. Standard ISO/IEC 30147:2021. International Organization for Standardization, Geneva, Switzerland.
- [85] International Standards Organization (ISO). 2023. Standards. https://www.iso.org/standards.html
- [86] IoT Alliance Australia. 2016. INTERNET OF THINGS SECURITY GUIDELINE'. https://www.iot.org.au/wp/wpcontent/uploads/2016/12/IoTAA-Security-Guideline-V1.0.pdf. Accessed: 2022.
- [87] IoT Security Foundation. 2021. IoT Security Assurance Framework. https://www.iotsecurityfoundation. org/wp-content/uploads/2021/11/IoTSF-IoT-Security-Assurance-Framework-Release-3.0-Nov-2021-1.pdf. Accessed: 2022.
- [88] Nili Itzik, Iris Reinhartz-Berger, and Yair Wand. 2015. Variability analysis of requirements: Considering behavioral differences and reflecting stakeholders' perspectives. IEEE TSE (2015), 687–706.
- [89] Japan Information-technology Promotion Agency. 2017. Guidance for Practice Regarding "IoT Safety/Security Development Guidelines". https://www.ipa.go.jp/files/000063228.pdf. Accessed: 2022.
- [90] Ömer Kafali, James Jones, Michael Petruso, Laurie Williams, and Munindar P. Singh. 2017. How Good Is a Security Policy against Real Breaches? A HIPAA Case Study. In IEEE/ACM ICSE. 530–540.
- [91] In Lee and Kyoochun Lee. 2015. The Internet of Things (IoT): Applications, Investments, and Challenges for Enterprises. Business Horizons (2015).
- [92] Qian Li et al. 2022. A Survey on Deep Learning Event Extraction: Approaches and Applications. IEEE TNNLS (2022).
- [93] Sam Lucero et al. 2016. IoT platforms: enabling the Internet of Things. White paper (2016).
- [94] Amir Makhshari and Ali Mesbah. 2021. IoT Bugs and Development Challenges. In IEEE/ACM ICSE. IEEE, 460-472.
- [95] Sunil Manandhar, Kaushal Kafle, Benjamin Andow, Kapil Singh, and Adwait Nadkarni. 2022. Smart Home Privacy Policies Demystified: A Study of Availability, Content, and Coverage. In USENIX Security. 3521–3538.
- [96] Zainab Masood, Rashina Hoda, and Kelly Blincoe. 2020. Real world scrum a grounded theory of variations in practice. IEEE TSE (2020), 1579–1591.
- [97] Mary L McHugh. 2012. Interrater reliability: the kappa statistic. Biochemia medica 22, 3 (2012), 276-282.
- [98] André N Meyer et al. 2019. Today was a good day: The daily life of software developers. <u>IEEE TSE</u> (2019), 863–880.
- [99] Xianghang Mi, Feng Qian, Ying Zhang, and XiaoFeng Wang. 2017. An empirical characterization of IFTTT: ecosystem, usage, and performance. In <u>ACM IMC</u>. 398–404.
- [100] Microsoft. [n.d.]. Evaluating Your IoT Security. https://download.microsoft.com/download/D/3/9/ D3948E3C-D5DC-474E-B22F-81BA8ED7A446/Evaluating_Your_IOT_Security_whitepaper_EN_US.pdf. Accessed: 2022.
- [101] Alireza Moghaddam. 2006. Coding issues in grounded theory. Issues in educational research 16, 1 (2006), 52-66.
- [102] Behnood Momenzadeh, Helen Dougherty, Matthew Remmel, Steven Myers, and L Jean Camp. 2020. Best practices would make things better in the IoT. IEEE Security & Privacy 18, 4 (2020), 38–47.
- [103] J Emil Morhardt et al. 2002. Scoring corporate environmental and sustainability reports using GRI 2000, ISO 14031 and other criteria. <u>Corporate social responsibility and environmental management</u> 9, 4 (2002), 215–233.
- [104] Sendhil Mullainathan and Andrei Shleifer. 2002. Media Bias. (2002).
- [105] National Institute of Standards and Technology. 2021. IoT Device Cybersecurity Guidance for the Federal Government: Establishing IoT Device Cybersecurity Requirements. https://nvlpubs.nist.gov/nistpubs/ SpecialPublications/NIST.SP.800-213.pdf. Accessed: 2022.
- [106] National Institute of Standards and Technology (NIST). 2020. Foundational cybersecurity activities for IoT device manufacturers. Technical Report. https://nvlpubs.nist.gov/nistpubs/ir/2020/NIST.IR.8259.pdf
- [107] National Institute of Standards and Technology (NIST). 2020. <u>IoT device cybersecurity capability core baseline</u>. Technical Report. https://nvlpubs.nist.gov/nistpubs/ir/2020/NIST.IR.8259A.pdf
- [108] Donald A. Norman. 1983. Design Rules Based on Analyses of Human Error. Commun. ACM 26, 4 (1983), 254–258.
- [109] Nozomi Networks. 2020. The IT Pro's Guide to OT/IoT Security. https://www.exclusive-networks.com/ae/wpcontent/uploads/sites/30/2021/02/Nozomi-Networks-IT-Pro-Guide-1.pdf. Accessed: 2022.
- [110] Open Web Application Security Project . 2018. OWASP IoT Top 10. https://owasp.org/www-pdf-archive/ OWASP-IoT-Top-10-2018-final.pdf. Accessed: 2022.
- [111] Sussy Bayona Oré, José A. Calvo-Manzano, Gonzalo Cuevas Agustín, and Tomás San Feliu Gilabert. 2014. Critical success factors taxonomy for software process deployment. <u>Softw. Qual. J.</u> 22, 1 (2014), 21–48.
- [112] Fabiana Perez and Luis E Sanchez. 2009. Assessing the evolution of sustainability reporting in the mining sector. Environmental management 43 (2009), 949–961.
- [113] Marija Rakic-Skokovic. 2017. Guidelines for Overcoming some IoT Security Issues. In IS. 4-6.

- [114] Elissa M Redmiles et al. 2020. A comprehensive quality evaluation of security and privacy advice on the web. In USENIX Security. 89–108.
- [115] Irwin Reyes et al. 2018. "Won't somebody think of the children?" examining COPPA compliance at scale. In PETS.
- [116] K Andrew R Richards and Michael A Hemphill. 2018. A practical guide to collaborative qualitative data analysis. Journal of Teaching in Physical education 37, 2 (2018), 225–231.
- [117] Junwoo Seo, Kyoungmin Kim, Mookyu Park, Moosung Park, and Kyungho Lee. 2018. An Analysis of Economic Impact on IoT Industry under GDPR. <u>Mob. Inf. Syst.</u> 2018 (2018), 1–6.
- [118] Supreeth Shastri, Vinay Banakar, Melissa Wasserman, Arun Kumar, and Vijay Chidambaram. 2019. Understanding and benchmarking the impact of GDPR on database systems. arXiv preprint arXiv:1910.00728 (2019).
- [119] Amit Kumar Sikder, Giuseppe Petracca, Hidayet Aksu, Trent Jaeger, and A Selcuk Uluagac. 2021. A survey on sensor-based threats and attacks to smart devices and applications. <u>IEEE COMST</u> (2021), 1125–1159.
- [120] Singapore Infocomm Media Development Authority. 2020. Internet of Things (IoT) Cyber Security Guide. https://www.imda.gov.sg/-/media/Imda/Files/Regulation-Licensing-and-Consultations/ICT-Standards/Telecommunication-Standards/Reference-Spec/IMDA-IoT-Cyber-Security-Guide.pdf? la=en. Accessed: 2022.
- [121] Mikko Siponen, Seppo Pahnila, and M Adam Mahmood. 2010. Compliance with information security policies: An empirical investigation. Computer 43, 2 (2010), 64–71.
- [122] Dag IK Sjoberg, Bente Anda, Erik Arisholm, Tore Dyba, Magne Jorgensen, Amela Karahasanovic, Espen Frimann Koren, and Marek Vokác. 2002. Conducting realistic experiments in software engineering. In <u>ACM ESEM</u>. 17–26.
- [123] Antonis Skouloudis, Konstantinos Evangelinos, and Fotis Kourmousis. 2009. Development of an evaluation methodology for triple bottom line reports using international standards on reporting. <u>Environmental Management</u> (2009).
- [124] Rock Stevens, Michelle L Mazurek, et al. 2020. Compliance Cautions: Investigating Security Issues Associated with US Digital-Security Standards. In NDSS.
- [125] Klaas-Jan Stol, Paul Ralph, and Brian Fitzgerald. 2016. Grounded theory in software engineering research: a critical review and guidelines. (2016), 120–131.
- [126] Anselm Strauss and Juliet Corbin. 1998. Basics of qualitative research techniques. (1998).
- [127] Milijana Surbatovich, Jassim Aljuraidan, Lujo Bauer, Anupam Das, and Limin Jia. 2017. Some Recipes Can Do More Than Spoil Your Appetite: Analyzing the Security and Privacy Risks of IFTTT Recipes. In <u>ACM WWW</u>. 1501–1510.
- [128] TechTarget. 2017. Prevent Enterprise IoT Security Challenges. https://cdn.ttgtmedia.com/digitalguide/ images/Misc/EA-Marketing/Eguides/Prevent-Enterprise-IoT-Security-Challenges.pdf. Accessed: 2022.
- [129] Steven R Terrell. 2012. Mixed-methods research methodologies. Qualitative report 17, 1 (2012), 254-280.
- [130] Adam Thierer and Andrea Castillo. 2015. Projecting the growth and economic impact of the internet of things. George Mason University, Mercatus Center, June 15 (2015).
- [131] Trusted Computing Group. 2015. Guidance for Securing IoT Using TCG Technology. https://www. trustedcomputinggroup.org/wp-content/uploads/TCG_Guidance_for_Securing_IoT_1_0r21.pdf. Accessed: 2022.
- [132] UK Department of Digital, Culture, Media, & Sport. [n.d.]. Code of Practice for Consumer IoT Security. https://assets.publishing.service.gov.uk/government/uploads/system/uploads/attachment_ data/file/971440/Code_of_Practice_for_Consumer_IoT_Security_October_2018_V2.pdf. Accessed: 2022.
- [133] US Chamber of Commerce. 2017. THE IOT REVOLUTION AND OUR DIGITAL SECURITY: Principles for IoT Security. https://scglegal.com/wp-content/uploads/2018/02/2017-Denver-TR-1550-PP-The.IoT_ .Revolution..Our_.Digital.Security.Final-002-WILEY-REIN.pdf. Accessed: 2022.
- [134] US Department of Homeland Security. 2016. <u>Strategic Principles for Security the Internet of Things (IoT)</u>. Technical Report.
- [135] Muhammad Usman et al. 2017. Taxonomies in software engineering: A Systematic mapping study and a revised taxonomy development method. Information and Software Technology (2017), 43–59.
- [136] Chris J van Staden and Jill Hooks. 2007. A comprehensive comparison of corporate environmental reporting and responsiveness. <u>The British accounting review</u> 39, 3 (2007), 197–210.
- [137] Swaathi Vetrivel et al. 2023. Examining Consumer Reviews to Understand Security and Privacy Issues in the Market of Smart Home Devices. In <u>USENIX Security</u>. 1523–1540.
- [138] Daniel Votipka et al. 2020. Understanding security mistakes developers make: Qualitative analysis from build it, break it, fix it. In USENIX Security. 109–126.
- [139] Roland Wies. 1995. Using a Classification of Management Policies for Policy Specification and Policy Transformation. In <u>Integrated Network Management IV</u>. Springer US, 44–56.

Jesse Chen, Dharun Anandayuvaraj, James C. Davis, and Sazzadur Rahaman

- [140] Wind River Systems. 2016. Internet of Things Security Is More Challenging Than Cybersecurity. https://events.windriver.com/wrcd01/wrcm/2016/10/IoT-Security-Is-More-Challenging-Than-Cybersecurity-White-Paper-2.pdf. Accessed: 2022.
- [141] Zhibiao Wu and Martha Palmer. 1994. Verb semantics and lexical selection. arXiv preprint cmp-lg/9406033 (1994).
- [142] Xusheng Xiao, Amit M. Paradkar, Suresh Thummalapenta, and Tao Xie. 2012. Automated extraction of security policies from natural-language software documents. In <u>ACM FSE</u>.
- [143] Koen Yskout, Riccardo Scandariato, and Wouter Joosen. 2015. Do security patterns really help designers?. In <u>IEEE/ACM</u> ICSE. 292–302.
- [144] Aya Zaki-Ismail, Amani S. Ibrahim, and et al. 2022. RCM-extractor: an automated NLP-based approach for extracting a semi formal representation model from natural language requirements. <u>Autom. Softw. Eng.</u> 29, 1 (2022), 10.
- [145] Shenghua Zhou et al. 2020. Delineating Infrastructure Failure Interdependencies and Associated Stakeholders through News Mining: The Case of Hong Kong's Water Pipe Bursts. Journal of Management in Engineering (2020).

A Guidelines

The list of guidelines we studied in our stratified sample is given in Table 2.

No.	Code Name	Citation	No.	Code Name	Citation
1	AMZN-20XX	[41]	14	JPN-ITPA-2017	[89]
2	AUS-IoTA-2016	[86]	15	MSFT-2017	[100]
3	BG-20XX	[55]	16	NIST-2021	[105]
4	CIS-2015	[56]	17	NZMI-2020	[109]
5	CSA-2016	[61]	18	OWASP-2018	[110]
6	CSA-2017	[60]	19	SGP-2020	[120]
7	ENISA-2017	[68]	20	TCG-2015	[131]
8	GFCE-2019	[75]	21	TT-2017	[128]
9	HS-2015	[79]	22	UK-2018	[132]
10	IEEE-2017	[83]	23	US-CoC-2017	[133]
11	IIC-2019	[81]	24	US-DOJ-2017	[64]
12	IOTSF-2021	[87]	25	WRS-2016	[140]
13	ITIC-20XX	[82]	-	-	-

Table 2. Table of guidelines reviewed.

B Recommendations

Figure 14 shows an example path up to level 8 by recursively choosing the child category with the most recommendations. Figure 13 shows the ConSim histogram of our Taxonomy validation.

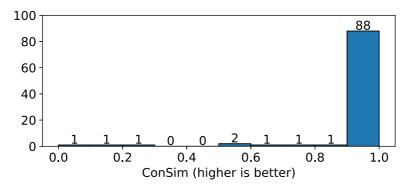


Fig. 13. Mismatch analysis based on conceptual similarity. All 88 in the rightmost bucket have a perfect match.

Table 3 gives the top 10 recommendations by frequency across guidelines.

Jesse Chen, Dharun Anandayuvaraj, James C. Davis, and Sazzadur Rahaman

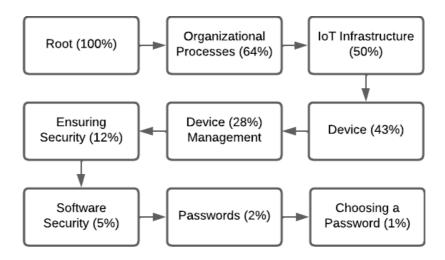


Fig. 14. Path by choosing the child category with the most recommendations. Each category includes the percentage of all recommendations that all of their child categories contain. Recommendations come under *Choosing a Password*, which is a leaf category.

No.	Count	Recommendation
1	11	Encrypt data in transit.
2	9	Device firmware/software should only be modifiable with the proper digital signature.
3	8	Anti-tampering capabilities: Devices should have a mechanism to prevent tampering by unauthorized sources.
4	7	Strong cryptography to protect data at rest
5	7	Default accounts and passwords should be changed.
6	6	Keep software updated
7	6	Communicate securely
8	6	Validate input data
9	6	Device should operate on the principle of least privilege.
10	6	Physical security also needs to be put in place.

Table 3. Top 10 recommendations by guideline reference counts.

C News Stories

The list of news storied analyzed is in Table 4.

No.	Code Name	Citation	No.	Code Name	Citation
1	'Dangerous Stuff': Hackers Tried To Poison Water Supply of Florida Town	[30]	10	The Myth of the Hacker-Proof Voting Machine	[17]
2	Pipeline Attack Yields Urgent Lessons About US Cybersecurity	[32]	11	Hackers Could Use Smart Displays to Spy on Meetings	[21]
3	Security News This Week: Hackers Found a Freaky New Way to Kill Your Car	[23]	12	Watch a Drone Take Over a Nearby Smart TV	[24]
4	Decades-Old Code Is Putting Millions of Critical Devices at Risk	[20]	13	A Cyberattack Has Caused Con- firmed Physical Damage for the Sec- ond Time Ever	[8]
5	An Easy Way for Hackers to Re- motely Burn Industrial Motors	[14]	14	An Easy Way for Hackers to Re- motely Burn Industrial Motors	[11]
6	Inside the Cunning, Unprecedented Hack of Ukraine's Power Grid	[12]	15	Watch a Hacker Hijack a Capsule Ho- tel's Lights, Fans, and Beds	[33]
7	Hackers Remotely Kill a Jeep on a Highway	[10]	16	Xfinity's Security System Flaws Open Homes to Thieves	[13]
8	Hackers Cut a Corvette's Brakes Via a Common Car Gadget	[9]	17	Hacker Warns Radioactivity Sensors Can Be Spoofed Or Disabled	[15]
9	Strava Fitness App Can Reveal Mili- tary Sites, Analysts Say	[19]	-	-	-

Table 4. Table of news stories analyzed.

D Student Study Survey

Each student reviewed 15 recommendations. For each recommendation, they answered the following 5 questions:

Question 1: Did you fully understand the recommendation?

(a) Yes.

(b) No.

Question 2a: Do you think the recommendation can prevent a specific security issue (e.g. threat, vulnerability, or attack-surface) if executed correctly?

(a) Yes.

(b) No.

Question 2b: How confident are you about your answer to the previous question?

(a) Very confident.

- (b) Somewhat confident.
- (c) Not confident.

Question 3a: Do you think the recommendation is concrete enough to be actionable? Recall that recommendations are "actionable" if you know what action to take after reading it (knowing how to do it is a different story).

(a) Yes.

(b) No.

Question 3b: How confident are you about your answer to the previous question?

(a) Very confident.

(b) Somewhat confident.

(c) Not confident.

E Contradictions

Contradictions are noted in Table 5.

No.	Recommendation 1	Recommendation 2
1	Avoid words or phrases that include personal de- tails in passwords. (363) [55]	Use a phrase that is long and personal for pass- words that most people don't know about you. E.g. IHateBrownSnails. (368) [55]
2	Use different administrator users and passwords and grant granular permissions. (126) [61]	Forbid the deployment of back doors or admin accounts as part of released products. (1078) [131]
3	[Devices should] limit admin capabilities to a local interface only. (851) [86]	Forbid the deployment of back doors or admin accounts as part of released products. (1078) [131]

Table 5.	Contradicting	recommendation	pairs.
----------	---------------	----------------	--------

F CVE and News Story Collection Methods

F.1 CVE Dataset Construction Methodology

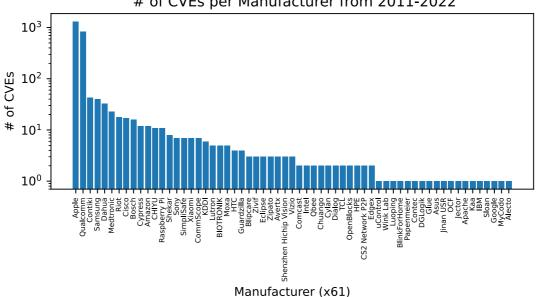
The goal of CVE analysis is to study if specific CVEs could have been prevented by following the recommendations in our taxonomy. Incidental vulnerabilities for which no prevention assurance can be achieved (e.g., buffer overflows) are irrelevant to this analysis. Thus, to sort CVEs, we define the following two categories of CVEs:

- **Design flaw:** We define a design issue vulnerability as any missing security features by design for which the implementor made a conscious decision. Following is an example of a design issue CVE: An issue was discovered in AvertX Autofocus Night Vision HD Indoor/Outdoor IP Dome Camera HD838 ... They do not require users to change the default password for the admin account [4].
- Implementation issue: These issues are mostly incidental for which the implementor did not make a conscious decision during the development (*i.e.* implementation) of the product. An example implementation issue CVE: *IBM Watson IoT Message Gateway 2.0.0.x, 5.0.0.0, 5.0.0.1, and 5.0.0.2 is vulnerable to a buffer overflow, caused by improper bounds checking when* ... [3].

CVE Collection. CVE analysis requires a set of IoT-related CVEs, which in turn requires a set of IoT-related keywords to search for them ⁷. To gather the set of keywords, we collected survey papers published from 2017-2022 in the journals: (1) *IoT Journal*, (2) *ACM Computing Surveys*, (3) *Transactions on Software Engineering*, and (4) *Transactions on Dependable and Secure Computing.* We included any paper whose title matched "survey", "security|privacy" and "IoT|internet of things", resulting in 4 papers. We read through the 4 matching survey papers and extracted any terms related to (1) IoT vulnerabilities, (2) IoT devices or products, and (3) IoT software packages and libraries, which resulted in a collection of 36 keywords. Using these 36 keywords, we searched the CVE database for CVEs from 2011-2022 that match ≥ 1 keyword in their description. We then extracted the names of IoT-related companies from these CVEs and determine the names of their IoT-related products with CVEs. Finally, we use pairs of company names plus product lines

⁷A trial run using keywords from IoT literature review papers did not yield a rich corpus of IoT CVEs.

to serve as the keywords to search the CVE database, filtering out CVEs for non-IoT products produced by each company. This ensures that our final list of CVEs has wide coverage while only containing IoT-related CVEs. The resulting list contained 2500 CVEs from 61 companies. However, the distribution of CVEs is heavily skewed by large vendors like Apple and Qualcomm, as seen in Figure 15. Therefore, we used stratified random sampling, where each stratum is a company, to randomly choose up to 4 CVEs per company. Our final list contained 158 IoT CVEs.



of CVEs per Manufacturer from 2011-2022

Fig. 15. IoT-related CVEs were identified through our multi-stage CVE database search. The vast majority of these are from Apple's iOS-based OSes like WatchOS and tvOS (1307 Apple CVEs), and Qualcomm's SnapDragon product line (830 Qualcomm CVEs). When applying our taxonomy to CVEs, we used stratified sampling by the company to avoid bias by failure modes specific to a particular company.

CVE Preparation. First, we categorize the CVEs into design and implementation issues as defined earlier, which resulted in 103 design issue CVEs. For better generalization, we also categorized the CVEs into the following seven application domains, expanding the categories from [43] based on our observations: (1) Consumer product, (2) Commercial product, (3) Industrial product, (4) Medical product, (5) Automotive product, (6) Critical infrastructure, and (7) SW/HW component. These categorizations were done by one author and validated by an independent author.

CVE summary by CVSS and coverage. Figure 16 shows the distribution of CVEs by CVSS score, also noting the proportion of CVEs that had associated recommendations.

F.2 News Dataset Construction Methodology

News collection. Following the methods of an IoT failure study [42], we compiled IoT security failures reported by reputable news sources: WIRED and The New York Times. In order to maintain reproducibility, we used Google News to search both sources. We used a condensed list of search terms from phrases used for the CVE search.⁸ Specifically, we conducted a pilot search to eliminate

⁸Search Terms: "iot, cyber-physical system, cyber security fail, autonomous, smart, Fitbit, embedded device, robot, wearable, industrial control, router, sensors".

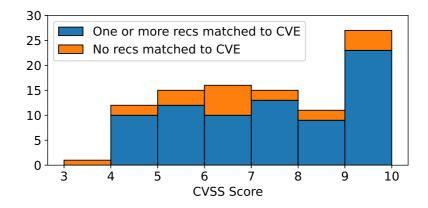


Fig. 16. Number of CVEs with a certain CVSS score. The mean CVSS score for CVEs with one or more specific-recommendations matched to it is 7.5/10 and the mean CVSS score for CVEs with no matches is 7.0/10, both of which are equivalent to a qualitative rating of high severity [1].

phrases that did not yield results, and condensed common terms across multiple phrases. We also added general terms such as, "autonomous", "cyber-physical system", and "cyber security fail" to collect a wider set of news data. We used this list of search terms and limited the search from January 2015 to October 2021⁹. With this search criterion, we collected a corpus of IoT security failures. The results were filtered for articles describing a security failure, first by title and then by content. The article with greater detail was used, when multiple articles described the same failure. Sources referenced in the articles were also reviewed for supplementary information.

Our search criteria yielded a total of 1400+ results of news articles, out of which we identified 28 IoT security failure articles. However, we discarded 11 of the articles due to insufficient information. Of the remaining 17 news articles, 4 were reported by *The New York Times* and 13 by *WIRED*.

News dataset preparation. By following the CVE analysis method, we categorized news articles based on application domains as follows: (1) consumer products (5 failure events), (2) critical infrastructures (5 events), (3) automotive (3 events), (4) industrial products (2 events), (5) HW/SW components (2 events). From each article, we identified the sources and repair recommendations for the failure, as reported by the journalists. Two authors independently performed the article analysis to reduce bias. While reaching an agreement, the authors did not disagree, but there were additional identifications. Across the 17 articles, there were 33 sources of failure and 29 repair recommendations; most articles listed multiple sources of failure and multiple repair recommendations.

G Taxonomy Visualization Tool

⁹Google News Search Syntax: "[SearchTerm] site:[SourceWebsite] after:[StartDate: Year-Month-Day] before:[EndDate: Year-Month-Day]."

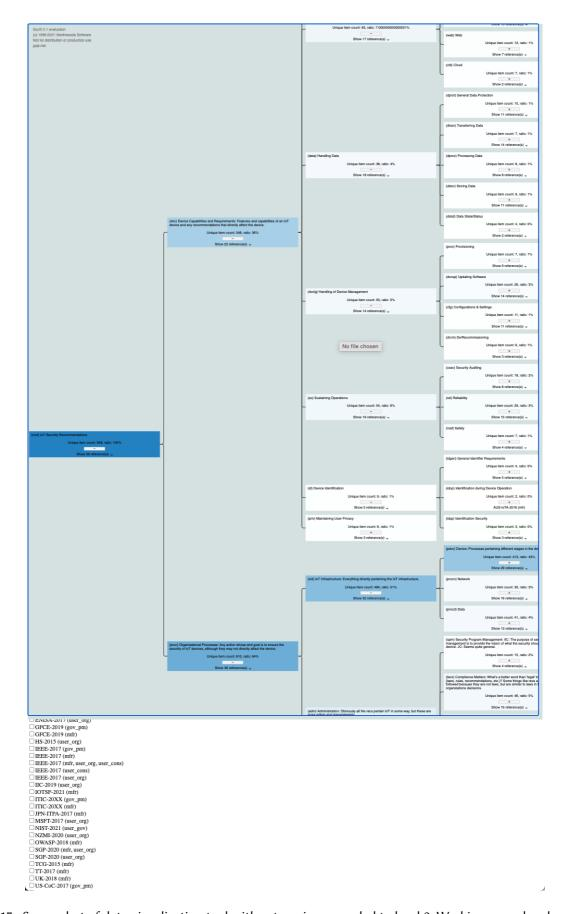


Fig. 17. Screenshot of data visualization tool with categories expanded to level 3. Working on code release for exploration.

Jesse Chen, Dharun Anandayuvaraj, James C. Davis, and Sazzadur Rahaman

JS 2.1 evaluation 1998-2021 Northwoods Software				Show 6 reference(s) v	
or distribution or production use				(dvcac) Access Control	
net				Unique item count: 23, ratio: 2%	
				+ Show 15 reference(s) -	
				Snow to reference(s) +	
			(swa) Software System	(dvccp) Cryptography	
			Unique item count: 85, ratio: 9%	Unique item count: 19, ratio: 2%	
		(psw) Protecting with SW		•	
		Unique item count: 96. ratio: 10%	Show 22 reference(s) 🐱	Show 9 reference(s) 🐱	
	(pr) Protecting Resources: Protection from malicious attacks. Resources can be software, dels, etc.		(os) Operating System	(Acau) Authentication	
		Show 22 reference(s) 🐱	Unique item count: 11, natio: 1%	Unique item count: 32, natio: 3%	
	Unique item count: 126, ratio: 13%	(phw) Protecting with HW	C Unique nem count: 11, nato: 1%	+	
	Show 22 reference(s)		Show 5 reference(s) u	Show 17 reference(s) u	
		Unique item count: 30, ratio: 3%			
	(if) Interfacing with other Components	Show 15 reference(s)		(smas) Minimizing Attack Burlaces	
	Unique item count: 63, ratio: 7.0000000000001%			Unique item count: 4, natio: 0%	
				* Show 5 reference(s) =	
	Show 17 reference(s) v			and a material (i) C	(dsg) Designing
	(data) Handling Data				Unique item count: 12, ratio: 1%
	Unique item count: 38, ratio: 4%			(gdd) General Product Development: Applies to both HW and SW or the device in general during the development phase.	Show 9 reference(s) +
				C Unique item count: 15, ratio: 2%	Show a reserve (0) ~
	Show 18 reference(s) 🐱				(pt) Teeting
Inc) Device Capabilities and Requirements: Features and capabilities of an IoT evice and any recommendations that directly affect the device.		(csec) Security Auditing		Show 10 reference(s) u	Unique item count: 3, natio: 0%
	(dvcig) Handling of Device Management				•
Unique item count: 348, ratio: 36%	Unique item count: 50, ratio: 5%	Unique item count: 18, ratio: 2%	(dd) Device Development: Design, engineering, tests during this phase etc.		Show 3 reference(s) 🗸
Show 22 reference(a)	Show 14 reference(s) -	Show 8 reference(s) v			(sdag) Software Design
				1	Unique item count 2, ratio: 0%
	(so) Sustaining Operations	(n/) Pelability	Show 16 reference(s) 🗸		Chique sent count: 2, ratio 0%
	Unique item count: 54, ratio: 6%	Unique item count: 29, ratio: 3%	144 Partie Park alter Mandatation according to the date the stress at		Show 2 reference(x) +
	Show 16 reference(a)	+ Show 15 reference(s) -	(dp) Device Production: Manufacturing, assembly, tests during this phase etc. Includes supply chain.		
	Show 16 reference(s) ~	Show 15 reference(s) v	Unique item count: 68, ratio: 7.0000000000001%	(sd) Software Development: Applies to only SW	(se) Software Engineering: Implementation phase.
	(d) Device Identification	(sul) Safety		Unique item count: 20, ratio: 2%	Unique item count: 21, ratio: 2%
	Unique item count: 9, ratio: 1%	Unique Item count: 7, ratio: 1%	Show 10 reference(s) 🐱	- Show 12 reference(s) -	* Show 11 inference/s) -
	•	*	Idsell Device Selection Considerations: Things to consider when deciding which		
	Show 5 reference(s) u	Show 4 reference(s) 🗸	device to procure.		(st) Software Testing and Assessments
	(priv) Maintaining User Privacy	(pdvt) Device: Processes pertaining different stages in the device life cycle.	Unique item count: 19, ratio: 2%		Unique item count: 10, ratio: 1%
	Unique item count: 8, ratio: 1%	Unique item count: 413, ratio: 42%	+ Show 5 reference(s) -		
	C Unique sum courte et raitor 1%	Unique nami counc. 413, nato: 42%	1		Show 6 reference(s) 🐱
	Show 3 reference(s) ~	Show 29 reference(s) ~	(dms) Device Setup: Before using the device, it needs to be setup.		
			Unique item count: 8, ratio: 1%		
	(ed) IoT Infrastructure: Everything directly pertaining the IoT infrastructure.	(procn) Network			
	Unique item count: 484, ratio: 51%	Unique item count: 30, ratio: 3%	Show 13 reference(s) 🐷		
roc) Organizational Processes: Any action whose end goal is to ensure the curity of IoT devices, although they may not directly affect the device.	Show 32 reference(s) v	+ Show 16 reference(s) ~	(dm) Device Management & Operations: During use of device.		
Unique item count: 610, ratio: 64%			Unique item count: 265, ratio: 28.0000000000004%		
	(adm) Administration: Obviously all the reos pertain IoT in some way, but these are more admin and managementy.	(prood) Data	Chique tem count: 240, ratio: 28.0000000000000		
		Unique item count: 41, ratio: 4%	Show 25 reference(s) -		
Show 36 reference(s) ~					
Show 36 reference(s) v	Unique item count: 126, radio: 13%				
Show 38 reference(s) ~	Unique item count: 126, ratio: 1216 * Show 23 reference(s) ~	* Show 13 reference(s) ~	(dmd) Device Disposal: Retring the device. Unique item count: 5, ratio: 1%		

Fig. 18. Screenshot of data visualization tool with randomly chosen categories expanded. Working on code release for exploration.