Strength in Diversity: Multi-Branch Representation Learning for Vehicle Re-Identification*

Eurico Almeida¹, Bruno Silva¹ and Jorge Batista^{1,2}

Abstract—This paper presents an efficient and lightweight multi-branch deep architecture to improve vehicle reidentification (V-ReID). While most V-ReID work uses a combination of complex multi-branch architectures to extract robust and diversified embeddings towards re-identification, we advocate that simple and lightweight architectures can be designed to fulfill the Re-ID task without compromising performance.

We propose a combination of Grouped-convolution and Loss-Branch-Split strategies to design a multi-branch architecture that improve feature diversity and feature discriminability. We combine a ResNet50 global branch architecture with a BotNet self-attention branch architecture, both designed within a Loss-Branch-Split (LBS) strategy. We argue that specialized loss-branch-splitting helps to improve re-identification tasks by generating specialized re-identification features. A lightweight solution using grouped convolution is also proposed to mimic the learning of loss-splitting into multiple embeddings while significantly reducing the model size. In addition, we designed an improved solution to leverage additional metadata, such as camera ID and pose information, that uses 97% less parameters, further improving re-identification performance.

In comparison to state-of-the-art (SoTA) methods, our approach outperforms competing solutions in Veri-776 by achieving 85.6% mAP and 97.7% CMC1 and obtains competitive results in Veri-Wild with 88.1% mAP and 96.3% CMC1. Overall, our work provides important insights into improving vehicle re-identification and presents a strong basis for other retrieval tasks. Our code is available at the link.

I. INTRODUCTION

The task of vehicle re-identification (V-ReID) involves matching images of the same vehicle from a large gallery set when presented with a query image, as depicted in Fig. 1. V-ReID has significant practical applications in fields such as self-driving vehicles, smart cities, and traffic monitoring, and can provide a reliable alternative to other methods such as sensors and license plate recognition.

Deep Neural Networks (DNNs), particularly Convolutional Neural Networks (CNNs), have revolutionised computer vision tasks by significantly outperforming traditional methods that rely on hand-crafted features. However, V-ReID with CNNs still poses significant challenges due to inter-class similarities and intra-class discrepancies, such as different vehicles of the same model and color or the same vehicle

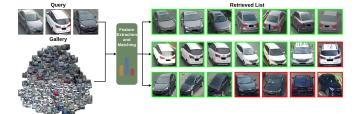


Fig. 1. Three examples of vehicle re-identification, along with their top seven retrieved matches.

having an entirely different appearance when observed from a different angle.

To address these challenges, we propose an approach that generates more robust image features by using multiple representations learned differently. Our model concatenates diverse global representations learned by multiple branches with different architectures, losses or applied in different channel groups to achieve a superior outcome. We advocate that using multiple branch learned with dedicated losses, different architectures or acting on different channel groups per branch offer several advantages for V-ReID tasks:

- **Improved feature diversity**: Each branch of the backbone network learns different features, and using multiple branches can increase the diversity of features that are captured. This can lead to better discrimination between different vehicles and improve the accuracy of the re-identification system.
- **Reduced overfitting**: When using a single branch for feature extraction, there is a risk of overfitting to the training data. However, by using multiple branches, the model can learn multiple representations of the data, which can help reduce overfitting and improve generalisation to new data.
- **Increased robustness**: Multiple branches can help the model become more robust to changes in the input data. The community has proven that, by using multiple branches architectures designed distinctively or learned with different data and losses, lead to improved performance and better feature representation, apart from more efficient training and improved scalability, making it a powerful approach for object re-identification tasks.

Instead of relying on part-based or attribute-based techniques which also require multiple branches or additional models, our method employs an ensemble of richer and more expressive global embeddings that increase flexibility, improve transferability, and enhance robustness, ultimately leading to

^{*}This work was supported by A-to-Be - Mobility Technology, S.A and Fundação para a Ciência e a Tecnologia (FCT) under the project UIDP/00048/2020.

¹Eurico Almeida, Bruno Silva and Jorge Batista are with the Institute of Systems and Robotics, University of Coimbra, 3030-219 Coimbra, Portugal (eurico.almeida, bsilva, batista@isr.uc.pt)

²Jorge Batista is with the Department of Electrical and Computers Engineering, Faculty of Science and Technology, University of Coimbra, 3030-290 Coimbra, Portugal (batista@deec.uc.pt)

better performance in V-ReID tasks. Our research consist in four contributions:

- Use of a Loss-Branch-Split (LBS) architecture that aggregates different architectures and losses per branch to generate diverse global embeddings.
- Make use of a self-attention branch to capture local dependencies between vehicle's discriminant parts.
- Use grouped convolutions to obtain a lightweight model of the LBS architecture, overcoming the increased complexity of the LBS architecture.
- Efficient leveraging of additional metadata information with CNN, namely camera ID and vehicle's pose.

In summary, our proposed improvements address the challenges of V-ReID with CNNs by incorporating a number of novel and efficient strategies. Resourcing to architectural modifications and using different losses in each branch to extract diversified vehicle representations, and by efficiently leveraging additional metadata, our solution achieved improved accuracy and performance in re-identification tasks.

II. RELATED WORK

The vehicle re-identification problem has been tackled in various ways, including part-based [1], [2], [3], [4], attribute-based [5], [6], [7], local-based [8], self-supervised [9], [10], [11], and global methods [12], [13], [14]. As ours, many of these approaches use multiple branches on the last stage or models to extract additional information to the global representation and generate more robust features. However, the ratio of accuracy gain over the computational cost is sometimes not good enough, limiting the use of these approaches for real-time applications.

Part-based approaches involve capturing specific parts of the vehicle to aid in vehicle's re-identification. For example, PEVEN [1] uses a segmentation model to identify visible parts of the vehicle and generate embeddings specific to those parts, such as the front, rear, side, and top of the vehicle. He et al. [2] uses detection models to identify finerdetail parts like the windshield, brand logo, and lights to generate part-based embeddings. Lee et al. [3] also uses multiple representation by aggregating a global embedding to n-1 attention based part features generated by spatial and channel attention. Other part-based strategies, as Wang et al. [8] utilise multi-branches to extract different granularities of local features by splitting the final features horizontally ntimes at each branch. These models often become computational expensive by requiring additional models or branches to detect the specific parts.

Attribute-based methods [5], [6], [7] also use multiple branches in the later stages of the backbone to extract embeddings beside the global representation related to each attribute or use attention to extract attribute embeddings from the global features.

Self-supervised methods attempt to improve representations using input data to generate their own supervision. For instance, Khorramshahi *et al.* [9] uses a variational autoencoder to obtain attention in uncommon parts where it fails to reconstruct, while in [10] a teacher-student framework is used where the teacher is a momentum encoder of the student and each are fed with different crops of the image like DINO [15]. Li *et al.* [11] uses an extra ResNet-18 model to obtain "landmarks" through different rotations capturing an attention map for learning the global feature.

Other methods aim to improve global embeddings, such as through different backbones [12], multi-branches [6], [1], [5], [7], [3], graph-based [13], and post-processing techniques [16]. Zhai *et al.* [17] proposes a multi-branch approach in the same line as the one proposed. Contrary to ours, they adopt a re-id framework featured by channel grouping and multi-branch strategy, dividing global feature vector into multiple channel groups and learning the discriminative channel group features by multi-branch classification layers that are uniquely driven by a cross-entropy classification loss. He *et al.* [12] uses additional information as input to improve results. In our work, we design an identical strategy adapted for CNN's with less than 3% of their computational cost.

Our work also uses a multi-branch architecture, but instead of extracting parts, attributes, or local features, we extract globally diversified features using different architectures and applying distinctive loss learning strategies at each branch. We advocate that the classification and metric losses commonly used jointly in ReID tasks can provide more discriminative embeddings when considered independently in specialized branches. Further, with grouped convolutions, we allow LBS and different architectures to operate each branch in different channel groups while diminishing the size of the model. We demonstrate significant performance and accuracy improvements with our simple yet powerful architectural modifications compared to competing similarly sized models.

III. METHODOLOGY

The methodology section describes the approach taken to address the vehicle re-identification task. The method combines multiple global descriptors that are learned using a multi-branch architecture. The architecture is split into Nbranches, each generating a distinctive global embedding. Each branch has a specialized task and gets a particular type of feature extraction leading to an overall more robust and informative representation.

To accomplish such representation we adapted a ResNet50 deep architecture to accommodate different losses per branch and incorporate a transformer branch [18] to retrieve diversified features using self-attention. We further leverage additional metadata similar to [12] but adapted to CNN's. A general representation of our proposed architecture is shown in Fig. 2.

A. Multi-branch Global Embeddings

The proposed architecture is specifically designed to extract multiple global embeddings by exploring a multi-branch architecture that leverages branch-specific architecture models and branch-loss specialized training (MBR).

As illustrated in Fig. 2, our network structure is composed of two main modules, a global module and an attention

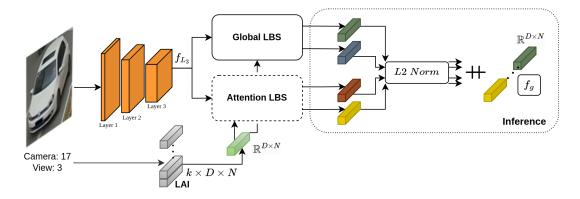


Fig. 2. Diagram of the proposed MBR architecture. In this figure + denotes concatenation.

module, that can be combined distinctively in a branched architecture in order to extract diversified embeddings. Each branch are lately combined with metadata information in an end-to-end CNN framework, further improving reidentification ability.

The backbone consists of a ResNet50-IBN (Instance Batch Normalization) [19]. The global module uses layer 4 of ResNet50 to extract global embeddings, while the attention module uses a BoTNet transformer structure to extract global attention embeddings.

We consider distinct branches per loss, one for classification alone and the other only relying on the metric loss. By splitting the loss functions, we allow the system to explicitly differentiate between the semantic understanding of identity (classification loss) and the discriminative power of feature embeddings (metric loss). Fig. 3 presents the MBR-4B architecture that leverages loss-specific branch training and incorporates two different branches at each architecture module.

The N branches of the architecture share weights until the penultimate layer of the backbone $F_{s_{123}}(x; \theta_s)$ outputting a feature map $f_{L_3} \in \mathbb{R}^{16 \times 10 \times 10^{24}}$. Each branch possesses its own stage 4 $F_{N_4}(f_{L_3}; \theta_N)$ as represented in the diagram at Fig. 3. Each branch is generated by,

$$f_N(x) = GAP[F_{N_4}(F_{s_{123}}(x;\theta_s);\theta_N)],$$
 (1)

where f_N is the N^{th} resulting embedding, F_{N_4} is the N^{th} branch layer, $F_{s_{123}}$ is the backbone layers until the last layer, GAP stands for global average pooling, θ_s are the shared weights, x is a input image, and θ_N the N^{th} branch weights. This architecture outputs an embedding $f_N \in \mathbb{R}^D$, where D = 2048 for each of the N branches used, which are L2 normalized to contribute equally and then concatenated to obtain the final representation $f_g \in \mathbb{R}^{DN}$.

1) ResNet50 Global Branch (R50): The global branch is designed to capture global representations and simply adapts the ultimate (fourth) layer of the backbone architecture (ResNet50-IBN) into a branch-based configuration.

2) Bottleneck Transformer Branch (BoT): The attention branch module is designed to capture local dependencies through self-attention, recurring to the architectural modification from BoTnet [18], also adopted and modified by [7].

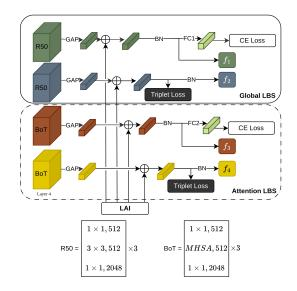


Fig. 3. Global LBS and Attention LBS blocks plus LAI architecture of MBR-4B-LAI. \oplus denotes element wise sum.

This modification replaces the last three bottleneck blocks of the fourth ResNet layer [20] with multi-head self-attention (MHSA) blocks (see Fig. 3) to enable *all2all* attention over 2D feature maps. The MHSA is applied with four heads following [18]. The BoT block reduces parameters compared to the original stage while obtaining distinct information from the image through self-attention.

B. Branch Grouped Convolution

Focusing on the multi-branch architectural representation with loss splitting, we devise a lightweight alternative employing grouped convolutions [21], also used in ResNeXt by [22].

Instead of performing convolutions over all input channels, the convolution occurs in G groups. This method enables to generate an output embedding $f_N \in \mathbb{R}^{\frac{D}{G}}$, where D is the output dimension of the concatenated output responses of G groups with $C_{in}/G \times C_{out}/G$ filters, each corresponding to different branch. Given that each branch computes C_{out} by a fraction of C_{in} it reduces the parameters count at that

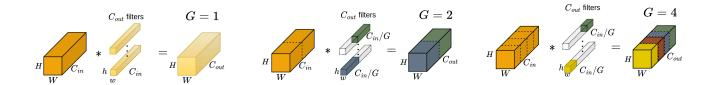


Fig. 4. Left: an example of the standard convolution. Middle: grouped convolution with G = 2. Right: a grouped convolution with G = 4.

stage by a factor of G^1 , as depicted in Fig. 4. Each branch g operates at a different input feature group of channels $f_{L_3}(g) \in \mathbb{R}^{16 \times 16 \times \frac{1024}{G}}$, where $g = 1, \dots, G$ in contrast to the multi-branch where each branch acts on the same set of features $f_{L_3} \in \mathbb{R}^{16 \times 16 \times 1024}$.

This strategy allows to preserve the LBS architecture, where we generate G separated features due to G groups mimicking the N branches, also preserving shared shallower layer parameters while deeper layers learning more complex features concerning each loss. Contrary to the inclusion of multiple N branches that introduce excessive parameter overhead, the addition of extra branches in this scenario actually leads to a reduction of the model's complexity. We define these architectures as MBR-G and the training strategy remains the same as for the equivalent MBR-B.

C. Leveraging Additional Information (LAI)

We designed a CNN based strategy to take advantage of metadata inherent to the image capture. Unlike details such as vehicle type, model, or color, which must be inferred and may lead to erroneous results, specific camera and orientation metadata is easily accessible in real-world situations. Following [12], we zero initialize a side embedding matrix $A \in \mathbb{R}^{N \times D \times N_{cam} \times N_{view}}$, where $N_{cam} \times N_{view}$ represents the total number of available labels for cameras and view orientations. However, opposed to [12] that computes positional embeddings at the patch-level, we add this information to each f_N global embedding output. Depending on the input camera c and view v configuration, the corresponding side embeddings $A_{cv} \in \mathbb{R}^{N \times D}$ are selected and added to the global branches. Since the total number of patches of previous approach is significantly higher than the number of branches (256 vs 4), our approach requires significantly fewer parameters for the operation (e.g., $0.33M \times N$ vs 31.46M in Veri-776). On versions relying on grouped convolution we have 0.33M parameters since $f_q \in \mathbb{R}^D$ remains unchanged. These learnable parameters are added into the aggregated feature according to the image's camera and view configuration, as shown in Fig.2, and are estimated during model training.

D. Loss Branches and Training

For training, a combination of classification loss and metric loss is used. Following the Loss-Branch-Split (LBS)

 1 By adopting branch grouped convolutions, *e.g.* in the 2-branch, a reduction of 7M parameters is achieved when compared to the original baseline (1-Branch), as the last layer's parameter count is halved.

strategy, each architecture's losses originates a dedicated branch per loss that are trained independently.

1) Classification Branch: The classification branch of the architecture is devoted to a classification task, extracting finegrained information that can identify the specific ID. After the embedding extraction, a dense layer reduces the vector to the number of classes in training (C) from $\mathbb{R}^{D/G}$ to \mathbb{R}^C . Next, a softmax is applied and the cross entropy loss with label smoothing following [23] is computed, which is defined as:

$$L_{cls} = -\sum_{c=1}^{C} y_{gt}^i \log y_p^i, \qquad (2)$$

where $y_p^i = \frac{\exp z^i}{\sum_{q=1}^{C} \exp z_j}$ represents the softmax of the predicted class logits and C the number of classes in training. y_{gt}^i is the ground-truth label for the i^{th} class, which is formulated with label smoothing as:

$$y_{gt}^{i} = \begin{cases} 1 - \frac{C-1}{C} \epsilon & \text{if } i = class\\ \frac{\epsilon}{C} & \text{if } i \neq class, \end{cases}$$
(3)

where ϵ is the smoothing parameter.

2) Metric Branch: The metric branch is responsible for capturing an embedding specialized on details representative from distinctive views. It uses the batch hard triplet loss [24], where batches are built using a random PK sampling, assembled with P identities and K samples belonging to an identity. Batch hard means that triplets are formed within each batch, by considering each image as anchor and obtaining the "hardest" samples, in a nutshell the hardest positive is the image of same identity with maximum distance from anchor, the hardest negative is an image from different identity closest to the anchor. This technique achieves better results than the conventional triplet approach because it mines hard triplets instead of choosing random positive and negative samples that can be uninformative by not producing any loss, as explained in [24]. The loss is represented as:

$$L_{tri} = \frac{1}{PK} \sum_{i=1}^{PK} \max[0, m + \max_{p \in P(a)} d(x_a, x_p) - \min_{n \in N(a)} d(x_a, x_n)]$$
(4)

where P, K, m, P(a), N(a) are respectively the number of identities, samples belonging to that identity, distance margin threshold, positive and negative sample sets with respect to each given anchor in the batch. The x_a , x_p , x_n represent the extracted embeddings of anchor, positive and negative samples. Moreover, d() denotes the euclidean distance.

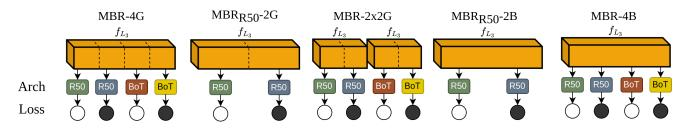


Fig. 5. MBR architectures variants. Feature maps are extracted from Layer 3 (f_{L_3}) and fed to different architectures and losses. (1) MBR-#G refers to branching with G groups, (2) MBR-#B refers to branching by expansion, where entire f_{L_3} is fed to B branches and (3) MBR-2x2G refers to expanding features into two branches that operate two groups. Losses are represented by circles, where \circ CE and \bullet Triplet.

3) Network Training: Following the proposed LBS architecture, each branch loss is trained independently and the global objective loss \mathcal{L} is obtained by means of weighted linear combination of each branch loss L^i , resulting

$$\mathcal{L} = \sum_{i=1}^{N} \omega_{cls}^{i} L_{cls}^{i} + \omega_{tri}^{i} L_{tri}^{i}, \begin{cases} \omega_{tri}^{i} = 0 \text{ if Cls Branch} \\ \omega_{cls}^{i} = 0 \text{ if Metric Branch} \end{cases}$$
(5)

Each loss weight ω_i is tuned by cross-validation.

IV. EXPERIMENTS, RESULTS AND DISCUSSION

In this section, we present our experimental results on two widely used datasets: Veri-776 [25] and Veri-Wild [26]. We begin with an overview of the datasets and their specifications, followed by a description of our proposed architecture implementation details. We report our findings in terms of percentage of mAP (Mean Average Precision) and CMC (Cumulative Match Curve) at rank 1 and 5, using the standard image-to-image retrieval process of ranking the entire gallery against each query image based on similarity scores. We also present ablation studies to consolidate our architectural proposals. Lastly, we compare our results with state-of-the-art methods. All reported values exclude postprocessing techniques.

A. Dataset

The datasets we evaluate are Veri776 [25] and Veri-Wild [26]. Veri-776 contains images of 776 vehicles captured by 20 different cameras with no view restrictions. The dataset is split into 37778 training images, 1678 query images, and 11579 gallery images. Veri-Wild is composed of 40671 vehicles captured by 174 cameras with more restricted viewpoints (front, rear), but with challenging conditions of severe illumination and weather. The training set consists of 277597 images of 30671 identities, and the validation set contains three subsets (S, M, L) of 3000, 5000, and 10000 query images, and 38861, 64389, and 128517 gallery images, respectively.

B. Implementation Details

The baseline architecture and methods are implemented based on [27]. Instead of a ResNet50, we use a ResNet50-IBN [19] given its effectiveness in ReID tasks and modified the last convolutional stage stride to 1. Input images are resized to 256×256 pixels and augmented during training with standard augmentation techniques, such as 256×256 random crops from 10-pixel padded images, horizontal flips, and random erasing. To construct the training batches, we perform a PK sampling strategy similar to [13], [6], [14], [7], which is based on the number of images per identity for each dataset. On Veri-776 P = 6 and K = 8 and on Veri-Wild P = 32 and K = 4, resulting in batch sizes of 48 and 128, respectively.

All the model layers, apart from the BoT block, use pretrained weights on ImageNet. The models are trained on each dataset during 120 epochs with an Adam optimizer using a learning rate of 1e-4, a linear warm-up of 10 epochs and decrement steps at epochs 40, 70, and 100 with a factor of 0.1. To align the randomly initialised BoT blocks with the pre-trained weights, we followed a two-step fine-tuning approach. Initially, we froze the first three backbone stages in architectures containing BoT, while training the remaining layers using the same optimizer with fixed learning rate of 1e-4 for 10 epochs. Subsequently, we conducted training for the complete model with the previous settings. Classification loss has a label smoothing factor $\epsilon = 0.1$ and the triplet loss a margin m = 0.1. The MBR hyper-parameters were empirically tuned through cross-validation, being the classification loss weights set to $\omega_{cls} = 0.6$ and the metric loss weights set to $\omega_{tri} = 1.0$. On LAI models we used the metadata available in each dataset, *i.e.*, the camera ID and vehicle view on Veri-776 and camera ID on Veri-Wild.

C. Ablation Studies

To demonstrate how the performance of V-ReID is influenced by increasing feature diversity through multiple branches, losses, and architectures, a series of ablation studies were conducted on the Veri-776 dataset. Fig. 5 illustrates some of the multiple branch architectures (MBR) that combines diverse losses and architectures, where B denotes the number of features splited branches and G denotes the number of branch grouped convolution splits.

The architectures with convolutional blocks (R50) and Hybrid blocks (R50+BoT) are trained with combined losses (CE+Triplet), and their respective Loss-Branch-Split (LBS) variants, denoted as MBR_{R50} and MBR, respectively.

1) Diversity with Multiple-branches: Firstly, we evaluate how to generate feature diversity with R50 blocks. In Table I, we present the results for different architectures, which

 TABLE I

 Ablation of the R50 variants in Veri-776.

Method	LBS	$\mathbf{G} \backslash \mathbf{B}$	Params	FLOPs	Dim $f_{L3}(g)$	Dim f_g	mAP	CMC1
R50		1\1	23.5M	8.1G	1024	2048	81.15	96.96
R50-4G MBR _{R50} -4G	~	4\1	12M	5.3G	256	2048	82.81 82.47	97.38 96.84
R50-2G MBR _{R50} -2G	~	$2 \setminus 1$	16M	6.2G	512	2048	83.04 83.26	97.14 97.02
R50-2x2G MBR _{R50} -2x2G	~	2\ 2	23.5M	8.1G	512	4096	83.67 84.22	97.32 97.02
R50-2B MBR _{R50} -2B	~	$1 \setminus 2$	38.5M	11.9G	1024	4096	81.82 83.67	96.96 97.50
R50-4B MBR _{R50} -4B	~	1\4	69.6M	19.6G	1024	8192	82.31 83.89	97.32 97.50

can be categorized into branching by expansion (R50-2B, R50-4B), branching by grouping (R50-4G, R50-2G), or a combination of both (R50-2x2G).

Results in Table I reveal the following remarks: (i) architecture branching always results in mAP gains; (ii) branching by grouping achieves improved performance compared with branching by expansion. Without LBS, branching by expansion leads to replicating identical branches, relying on the same features to learn identical tasks. In contrast, grouping provides each branch with a distinct set of channel-grouped features to perform the same task; (iii) combining the two sets of groups (R50-2x2G) achieves a boost of 2.52% mAP and 0.36% CMC1, with on-par parameters to baseline architecture, and a boost of 1.66% mAP and 0.42% CMC1 with half parameters (R50-4G).

2) Diversity with Loss Branch Split: The use of the LBS in all architectures reported in Table I globally improves both metrics. The MBR_{R50}-2x2G architecture demonstrates a 0.55% increase in mAP, while the MBR_{R50}-2B and MBR_{R50}-4B models exhibit significant mAP gains of 1.85% and 1.58%, respectively. Except for MBR_{R50}-4G, all architectures improved mAP scores with LBS compared to the metric and classification combined loss, typically with a trade-off between mAP and CMC1 scores. These findings support the idea that multiple branches and LBS can introduce greater diversity to the feature representations for V-ReID.

3) Diversity with Attention: Table II presents the results of combining global and attention branches, including a baseline with BoT and three attention-based architectures: MBR-4G, MBR-2x2G, and MBR-4B. Overall we note a consistent trade-off behaviour between the metrics, as observed in previous evaluations. However, despite these overall lower scores, the combination of multiple branches with attention and LBS (MBR-4B) manages to surpass previous results across all models with 84.72% mAP and 97.68% CMC1. This indicates the potential of leveraging combined branches with BoT to achieve superior performance in V-ReID tasks.

4) LAI: An ablation analysis of the proposed LAI module is provided in Table III. Our experiments on all solutions reveal a consistent improvement around 1% in mAP and a slight increases in CMC1.

D. Results

A comparison with state-of-the-art (SOTA) vehicle re-id is shown in Table IV.

 TABLE II

 Ablation of Hybrid variants (R50+BoT) in Veri776.

Method	LBS	$\mathbf{G} \backslash \mathbf{B}$	Params FLOPs		Dim $f_{L3}(g)$	Dim f_g	mAP	CMC1
BoT		1\1	18.8M	7.2G	1024	2048	80.09	96.78
Hybrid-4G MBR-4G	~	(2+2)\ 1	11.7M	5.2G	256	2048	82.04 82.67	96.96 97.02
Hybrid-2x2G MBR-2x2G	~	2\ 2	18.8M	7.9G	512	4096	82.02 82.57	96.78 97.32
Hybrid-4B MBR-4B	~	1\ (2+2)	59.1M	17.8G	1024	8192	83.30 84.72	97.62 97.68

TABLE III

Ablation of using LAI on Veri-776 [25]. Values after \uparrow or \downarrow represent gains or losses over respective architectures.

Method	mAP	CMC1	CMC5		
MBR-4G-LAI	83.49 (↑0.82)	97.02 (†0)	98.81 (†0.0)		
MBR _{R50} -2G-LAI	84.00 (^0.75)	97.44 (↑0.42)	99.01 (†0.5)		
MBR _{R50} -2B-LAI	84.87 (†1.2)	97.56 (†0.06)	98.75 (10.06)		
MBR-4B-LAI	85.63 (†0.91)	97.74 (†0.06)	99.05 (†0.24)		

1) Performance on Veri-776: In this dataset our models outperform all other even without additional metadata. The MBR-4B model surpasses the best score on Veri-776 by 1.62% mAP and 0.38% CMC1 against HRCN [13]. Also, our MBR_{R50}-2G matches HRCN with $3.46 \times$ less model parameters and a reduced embedding size. Adding the LAI module to our MBR-4B brings an additional gain of 0.91% mAP and 0.06% CMC1 surpassing TransREID [12] by 3.3% mAP and 0.64% CMC1. Also given recent interest on model sizes and their throughput by [10], we point that our lightweight MBR-4G can surpass most older works and be very close to recent works with a fraction of the parameters.

2) Performance on Veri-Wild: Our largest variant MBR-4B surpasses ANet [5] by 2.17% mAP and 0.39% CMC1 on small set. Compared to FastREID [14] trained with batch size 128 we obtain 2.6% additional mAP and 0.61% CMC1. The MBR₈₅₀-2G and MBR-4G architectures demonstrate competitive lightweight solutions, outperforming SSBVER [10] by at least 3.4% mAP with less parameters. Additionally, they show superior performance compared to larger solutions such as HRCN [13] by 0.84% mAP and 1.31% CMC1.

V. CONCLUSIONS

The work developed exhibits competitive results in vehicle re-identification. Strength in diversity is critical for retrieval tasks such as V-ReID as comproved by the results. Performing the split with groups not only improves diversity with different inputs but also may be a major improve for future real-time applications given their reduction in model's size while maintaining performance. We hope future works may experiment diversified representation learning beneficial in retrieval tasks.

REFERENCES

 D. Meng, L. Li, X. Liu, Y. Li, S. Yang, Z.-J. Zha, X. Gao, S. Wang, and Q. Huang, "Parsing-based view-aware embedding network for vehicle re-identification," in *Proceedings of the IEEE/CVF Conference* on Computer Vision and Pattern Recognition, 2020, pp. 7103–7112.

TA	ΒL	Æ	IV
----	----	---	----

RESULT COMPARISON WITH SOTA ON VERI-776 AND VERI-WILD DATASETS. NOTE THAT * MEANS THE USE OF EXTRA DATA.

Method Veri-77	Veri-776 [25]			Veri-Wild [26]									Τ	
	mΔD	CMC1	CMC5	Small			Medium			Large			Params [M]	Dim f_g
	CIVICI	CIVICS	mAP	CMC1	CMC5	mAP	CMC1	CMC5	mAP	CMC1	CMC5			
PEVEN [1]	79.5	95.6	98.4	79.8	94.01	98.06	73.91	92.03	97.15	66.2	88.62	95.31	59.2	10240
SAVER [9]	79.6	96.4	98.6	80.9	94.5	98.1	75.3	92.7	97.4	67.7	89.5	95.8	31	2048
GLAMOR [4]	80.34	96.53	98.62	77.15	92.13	97.43							38.5	2048
CFVMNet [6]	77.06	95.3	98.4										38.5	6144
FastREID [14]	81.9	97.0	98.9	85.37	95.68	98.96	80.48	94.52	98.23	73.65	91.91	96.84	23.5	2048
TransREID [12] *	82.3	97.1		81.2	92.3	98.0							101	3840
HRCN [13]	83.1	97.3	98.9	85.2	94.0		80.0	91.6		72.2	88.0		55.4	3584
ANet [5]	81.2	96.8	98.4	85.8	95.9	99.0	81.0	94.5	98.1	73.9	91.6	96.7	67	2048
MUSP [3]	78.0	95.6	97.9											
TANet [7]	80.5	95.4	98.4										61.1	4096
SSBVER [10]	82.1	97.1	98.4	82.64	95.11	98.53	77.49	93.37	97.45	70.09	90.14	95.67	23.5	2048
MBR-4G	82.67	97.02	98.81	86.05	94.91	98.69	80.95	92.61	97.47	73.62	89.26	95.84	11.7	2048
MBR _{R50} -2G	83.25	97.02	98.51	86.04	95.31	98.73	81.15	93.63	97.79	73.94	90.18	96.1	16	2048
MBR _{R50} -2x2G	84.22	97.08	98.99	86.92	95.78	98.8	82.19	93.79	98.11	75.26	90.65	96.48	23.5	4096
MBR _{R50} -2B	83.67	97.5	98.81	87.47	96.22	98.73	82.84	94.62	98.21	75.98	91.41	96.86	38.5	4096
MBR-4B	84.72	97.68	98.81	87.97	96.29	99.06	83.46	95.16	98.27	77.15	92.28	97.14	59.1	8192
MBR-4B-LAI *	85.63	97.74	99.05	88.12	96.29	98.93	83.81	95.18	98.28	77.41	92.48	97.17	60	8192

- [2] B. He, J. Li, Y. Zhao, and Y. Tian, "Part-regularized near-duplicate vehicle re-identification," in *Proceedings of the IEEE/CVF Conference* on Computer Vision and Pattern Recognition, 2019, pp. 3997–4005.
- [3] S. Lee, T. Woo, and S. H. Lee, "Multiple soft attention network for vehicle re-identification," in 2022 IEEE 25th International Conference on Intelligent Transportation Systems (ITSC). IEEE, 2022, pp. 2903– 2907.
- [4] A. Suprem and C. Pu, "Looking glamorous: Vehicle re-id in heterogeneous cameras networks with global and local attention," arXiv preprint arXiv:2002.02256, 2020.
- [5] R. Quispe, C. Lan, W. Zeng, and H. Pedrini, "Attributenet: Attribute enhanced vehicle re-identification," *Neurocomputing*, vol. 465, pp. 84– 92, 2021.
- [6] Z. Sun, X. Nie, X. Xi, and Y. Yin, "Cfvmnet: A multi-branch network for vehicle re-identification based on common field of view," in *Proceedings of the 28th ACM International Conference on Multimedia*, ser. MM '20. New York, NY, USA: Association for Computing Machinery, 2020, p. 3523–3531. [Online]. Available: https://doi.org/10.1145/3394171.3413541
- [7] J. Lian, D. Wang, S. Zhu, Y. Wu, and C. Li, "Transformer-based attention network for vehicle re-identification," *Electronics*, vol. 11, p. 1016, 03 2022.
- [8] G. Wang, Y. Yuan, X. Chen, J. Li, and X. Zhou, "Learning discriminative features with multiple granularities for person re-identification," in *Proceedings of the 26th ACM international conference on Multimedia*, 2018, pp. 274–282.
- [9] P. Khorramshahi, N. Peri, J.-c. Chen, and R. Chellappa, "The devil is in the details: Self-supervised attention for vehicle re-identification," in *Computer Vision–ECCV 2020: 16th European Conference, Glasgow, UK, August 23–28, 2020, Proceedings, Part XIV 16.* Springer, 2020, pp. 369–386.
- [10] P. Khorramshahi, V. Shenoy, and R. Chellappa, "Robust and scalable vehicle re-identification via self-supervision," in *Proceedings of the IEEE/CVF Conference on Computer Vision and Pattern Recognition*, 2023, pp. 5294–5303.
- [11] M. Li, X. Huang, and Z. Zhang, "Self-supervised geometric features discovery via interpretable attention for vehicle re-identification and beyond," in *Proceedings of the IEEE/CVF International Conference* on Computer Vision, 2021, pp. 194–204.
- [12] S. He, H. Luo, P. Wang, F. Wang, H. Li, and W. Jiang, "Transreid: Transformer-based object re-identification," in *Proceedings of the IEEE/CVF International Conference on Computer Vision*, 2021, pp. 15 013–15 022.
- [13] J. Zhao, Y. Zhao, J. Li, K. Yan, and Y. Tian, "Heterogeneous relational complement for vehicle re-identification," in *Proceedings of the IEEE/CVF International Conference on Computer Vision*, 2021, pp. 205–214.
- [14] L. He, X. Liao, W. Liu, X. Liu, P. Cheng, and T. Mei, "Fastreid: A pytorch toolbox for general instance re-identification," *arXiv preprint* arXiv:2006.02631, 2020.

- [15] M. Caron, H. Touvron, I. Misra, H. Jégou, J. Mairal, P. Bojanowski, and A. Joulin, "Emerging properties in self-supervised vision transformers," in *Proceedings of the IEEE/CVF International Conference* on Computer Vision, 2021, pp. 9650–9660.
- [16] Z. Zhong, L. Zheng, D. Cao, and S. Li, "Re-ranking person reidentification with k-reciprocal encoding," in *Proceedings of the IEEE Conference on Computer Vision and Pattern Recognition*, 2017, pp. 1318–1327.
- [17] Y. Zhai, X. Guo, Y. Lu, and H. Li, "In defense of the classification loss for person re-identification," in *Proceedings of the IEEE/CVF Conference on Computer Vision and Pattern Recognition (CVPR) Workshops*, June 2019.
- [18] A. Srinivas, T.-Y. Lin, N. Parmar, J. Shlens, P. Abbeel, and A. Vaswani, "Bottleneck transformers for visual recognition," in *Proceedings of the IEEE/CVF Conference on Computer Vision and Pattern Recognition*, 2021, pp. 16519–16529.
- [19] X. Pan, P. Luo, J. Shi, and X. Tang, "Two at once: Enhancing learning and generalization capacities via ibn-net," in *Proceedings of* the European Conference on Computer Vision (ECCV), 2018, pp. 464– 479.
- [20] K. He, X. Zhang, S. Ren, and J. Sun, "Deep residual learning for image recognition," in *Proceedings of the IEEE Conference on Computer Vision and Pattern Recognition*, 2016, pp. 770–778.
- [21] A. Krizhevsky, I. Sutskever, and G. E. Hinton, "Imagenet classification with deep convolutional neural networks," *Communications of the ACM*, vol. 60, no. 6, pp. 84–90, 2017.
- [22] S. Xie, R. Girshick, P. Dollár, Z. Tu, and K. He, "Aggregated residual transformations for deep neural networks," in *Proceedings of the IEEE Conference on Computer Vision and Pattern Recognition*, 2017, pp. 1492–1500.
- [23] C. Szegedy, V. Vanhoucke, S. Ioffe, J. Shlens, and Z. Wojna, "Rethinking the inception architecture for computer vision," in *Proceedings of the IEEE Conference on Computer Vision and Pattern Recognition*, 2016, pp. 2818–2826.
- [24] A. Hermans, L. Beyer, and B. Leibe, "In defense of the triplet loss for person re-identification," arXiv preprint arXiv:1703.07737, 2017.
- [25] X. Liu, W. Liu, T. Mei, and H. Ma, "A deep learning-based approach to progressive vehicle re-identification for urban surveillance," in *Computer Vision–ECCV 2016: 14th European Conference, Amsterdam, The Netherlands, October 11-14, 2016, Proceedings, Part II 14.* Springer, 2016, pp. 869–884.
- [26] Y. Lou, Y. Bai, J. Liu, S. Wang, and L. Duan, "Veri-wild: A large dataset and a new method for vehicle re-identification in the wild," in *Proceedings of the IEEE/CVF Conference on Computer Vision and Pattern Recognition*, 2019, pp. 3235–3243.
- [27] H. Luo, Y. Gu, X. Liao, S. Lai, and W. Jiang, "Bag of tricks and a strong baseline for deep person re-identification," in *Proceedings of the IEEE/CVF Conference on Computer Vision and Pattern Recognition Workshops*, 2019, pp. 0–0.