# RBF WEIGHTED HYPER-INVOLUTION FOR RGB-D OBJECT DETECTION

#### A PREPRINT

Mehfuz A Rahman Graphics and Spatial Computing Lab Saint Mary's University Halifax, Canada mehfuza.rahman@smu.ca **Jiju Peethambaran** Graphics and Spatial Computing Lab Saint Mary's University Halifax, Canada jiju.poovvancheri@smu.ca Neil London Modest Tree Media Inc. Halifax, Canada nlondon@modesttree.com

October 3, 2023

### ABSTRACT

A vast majority of conventional augmented reality devices are equipped with depth sensors. Depth images produced by such sensors contain complementary information for object detection when used with color images. Despite the benefits, it remains a complex task to simultaneously extract photometric and depth features in real time due to the immanent difference between depth and color images. Moreover, standard convolution operations are not sufficient to properly extract information directly from raw depth images leading to intermediate representations of depth which is inefficient. To address these issues, we propose a real-time and two stream RGBD object detection model. The proposed model consists of two new components: a depth guided hyper-involution that adapts dynamically based on the spatial interaction pattern in the raw depth map and an up-sampling based trainable fusion layer that combines the extracted depth and color image features without blocking the information transfer between them. We show that the proposed model outperforms other RGB-D based object detection models on NYU Depth v2 dataset and achieves comparable (second best) results on SUN RGB-D. Additionally, we introduce a new outdoor RGB-D object detection dataset where our proposed model outperforms other models. The performance evaluation on diverse synthetic data generated from CAD models and images shows the potential of the proposed model to be adapted to augmented reality based applications.

#### Keywords =

RGB-D, Detection, Depth, Convolution, Involution, Fusion

## 1 Introduction

Object detection aims to classify and localize an object of interest from a two/three-dimensional scenes. Recognition of objects is an integral part of autonomous robotics and augmented reality (AR) applications, and hence has attracted a lot of interest among the computer vision community. The research on this topic has made significant progress over the recent past with the help of deep learning models. However, most of the existing state-of-the-art object detection models are built for two-dimensional (2D) RGB (Red, Green, Blue) images with little or no three-dimensional (3D) perspective of the objects which is crucial for applications such as autonomous driving and scene understanding besides augmented/mixed reality applications. A few deep learning models specifically address 3D object detection from point clouds such as Light Detection and Ranging (LiDAR) scans Pan et al. [2021], Qi et al. [2021], Tian et al. [2021]. However, LiDAR sensors for point cloud generation are expensive and produce sparse output that requires a lot of pre-processing.

There has been a rapid improvement and increased availability of affordable commercial depth sensors over the last decade. Depth sensors have also become a conventional part of many modern AR headsets (e.g. Microsoft HoloLens 2). These depth sensors can capture depth images (also known as depth maps) where each pixel encodes the distance of a




Figure 1: Few instances where the usefulness of depth for object detection are visible. Image courtesy: Nathan Silberman and Fergus [2012], Polseno [2020], Ranftl et al. [2021], Rankuzz.com [2020], Starecat.com [2022]

discrete point in the scene from the sensor. When the depth images are used with its corresponding color images, we get four channel RGB-D (red, green, blue, depth) images. Prior state-of-the-art research Gupta et al. [2014], Xiao et al. [2021] has already proven the significance and the performance improvement of RGB-D based object detection over RGB based detection. Depth images complement RGB based object detection in multiple ways. Firstly, depth images better visualize object boundaries, making it easier to locate objects and properly cover them with bounding boxes. This is particularly important in cases where the object boundaries are not clear in color images due to poor illumination or heavy shadows, as shown in Figure 1(a). Secondly, depth images can resolve scale distortions that often appear in color images due to perspective projections. Depth images provide useful information to object detectors, making it easier to learn the relative sizes of objects in a scene. One such phenomenon is illustrated in Figure 1(b). Thirdly, depth images can detect camouflaged objects that might not be easily visible in color images due to their similarity to their background which is demonstrated with the RGB and corresponding depth map of a penguin in Figure 1(c). Finally, depth images can handle delusive color and texture in images (Figure 1(d)) that can mislead the object classification if solely relied on color and texture information.

Despite having conclusive evidence about the benefits of using extra depth information, it is challenging to process depth map and color image inputs simultaneously in object detection models due to the fundamental differences in depth and color images. Consequently, over the past few years, RGB-D based object detection has been tackled using two stream networks to extract features from color and depth images separately and then combining these features at selected stages of the model Gupta et al. [2016, 2014], Ophoff et al. [2018, 2019]. However, most fusion stages of the extracted depth and color features are naively selected. Further, such fusion schemes employ simple concatenation of features that lack proper learnable parameters to train with backpropagation of neural networks. More importantly, the depth and color feature fusion stage sometimes blocks proper information exchange between depth and color image features Xiao et al. [2013]. Moreover, some researchers encode the depth map into a different representation Gupta et al. [2014], Li et al. [2018], Xu et al. [2017] which is time consuming and designed based on intuition. The standard convolutional operation is designed considering feature extraction from color image but not from raw depth image. Therefore, there is a need to find an alternative for standard convolution to directly process raw depth image. Further, most of the state-of-the-art RGB-D object detection models rely on two-stage detectors from outmoded RCNN series of models Girshick [2015], Girshick et al. [2014] which makes them considerably slower when compared to more recent real-time object detection Bochkovskiy et al. [2020], Tan et al. [2020], Wang et al. [2021a] models.

We attempt to tackle some of the above mentioned issues using a depth aware involution based fusion network for RGB-D object detection. The proposed single stage architecture, shown in Figure 1, works in real-time incorporating two new components with notable performance. The specific contributions of this work are listed below.

- We propose a dynamic depth aware hyper-involution module as an alternative to standard convolution for proper utilization of raw depth information and spatial specific features.
- We propose an improved encoding-decoding type fusion stage in the middle layers of the model that can combine the features extracted from depth stream and RGB stream to extract the most significant semantic information.
- We develop a pipeline to automatically generate realistic RGB-D images from 3D CAD models and background images for training and testing the performance and applicability of the detection model in diverse environment.
- We build a completely new outdoor RGB-D dataset with annotations for RGB-D based object detection.

# 2 Related Works

This section explores the background on three different topics according to our specific research objectives. In recent years, the research community has fervently introduced a plethora of state-of-the-art models for conventional RGBbased object detection. The object detection architectures can be categorized into two groups namely: single stage and two-stage detectors Zaidi et al. [2022]. Single stage detectors predict the position and class label of the object within an image in a single pass through the neural network without the need for additional region proposals or refining components. At the moment, the leading single stage models Wang et al. [2022, 2021a,b] are the successors of YOLO Redmon et al. [2016], Redmon and Farhadi [2017, 2018] and FCOS Tian et al. [2019, 2020] series. Conversely, two-stage detectors use a combination of two neural networks to detect objects in the image. First the region proposal network (RPN) generates a set number of potential locations where objects may be present in the image. These proposals are then passed to the detection network which refines location and identification of the objects in the proposals. Some latest addition to state-of-the-art two-stage models includes Hong et al. [2022], Sun et al. [2021]. Overall, these RGB based detection models mainly introduce various components in their extended architecture to compete for speed and accuracy ignoring the importance of cross modal perception. In this paper, we investigate research challenges of RGB-D based object detection and develop an improved model for RGB-D based object detection. Therefore, this section first describes various existing RGB-D object detection architectures including their limitations followed by brief studies on alternatives to standard convolution and hyper-networks which are core components of our RGB-D based detection.

# 2.1 RGB-D Object Detection

# 2.1.1 HHAs

Gupta et al. Gupta et al. [2014] introduced a fusion-based model for the task of RGB-D based object detection. This is the first work that verified important arguments in favor of depth-aware methods to improve object detection performance. Moreover, they also introduced a geocentric embedding technique to convert raw depth images to three-channel HHA format (Horizontal disparity, Height above ground, and Angle with respect to gravity direction) before giving input to their model for extracting depth features. However, the depth image to HHA conversion process is hand designed which is unnecessarily time consuming Hazirbas et al. [2016]. In a sequel work, Gupta et al. Gupta et al. [2016] addressed scarcity of depth data for the training of RGBD models. The authors utilized supervision transfer which basically train the depth feature extraction backbone by teaching the network to regenerate the semantic representations at intermediate level learned from RGB based backbone pre-trained with a massive RGB image dataset. Although this strategy improved the accuracy when compared to their previous work Gupta et al. [2014], it relies on two-stage Fast RCNN detector Girshick [2015] which is not suitable for real time applications. Xu et al. Xu et al. [2017] also utilized the concept of supervision transfer Gupta et al. [2016] and proposed a three-stream model that slightly improved the performance of RGB-D detection. Nevertheless, this model also relies on the time consuming HHA conversion Girshick et al. [2014] of raw depth map and the three parallel backbones of the model, inspired from AlexNet Krizhevsky et al. [2012], has its own Region Proposal Network (RPN) and separate Faster RCNN head which further adds to the training time and computational cost. Cross-Modal Attentional Context (CMAC) algorithm proposed by Li et al. Li et al. [2018] utilized Long Short Term Memory (LSTM) Hochreiter and Schmidhuber [1997] to extract global context features from each region proposals and Spatial Transformer Networks (STN) Jaderberg et al. [2015] to accurately identify different parts of an object. However, this model also relies on HHA conversion of depth and there are some disadvantages of using LSTM as it consumes more memory, prone to easy over-fitting and sensitive to random weight initialization.

# 2.1.2 Raw Depth Maps

Some of the recent work on RGB-D object detection use raw depth map instead of converting it to HHA with their specific limitations. For instance, Zhang et al. Zhang et al. [2020a] introduced a model that consists of three major streams including a backbone for feature extraction from raw depth map and Channel Weights Fusion (CWF) that process the concatenated RGB-D features. However, in this model depth feature extraction prior is designed based on several intuition and considering only human depth image pattern inside indoor environment which potentially limits its capacity to extract depth information in diverse environments. In another work, Ophoff et al. Ophoff et al. [2018] explored three different stages of feature fusion for RGB-D based pedestrian detection. For each fusion stages of the model, a single stage object detector is utilized making it suitable for real time applications. Despite the real-time advantage, this work has drawbacks including naïve concatenation of the depth and RGB image features without any special trainable operation and the issue of increase in dimensions after feature concatenation. In Ophoff et al. [2019], the authors extended the model for multi-class object detection in real time and proposed simple fusion layer, i.e., use of convolution after concatenation to reduce the combined feature dimension. However, this model requires separate pre-training of depth and RGB network before training the main model and hence, making it redundant. A recent work Xiao et al. [2021] introduced two components to improve the information flow between depth and RGB features in

Convolution Name	Input	Specialty	Output	Туре	Computation and Parameters
Standard convolu- tion LeCun et al. [1998]	RGB	Learns various important image features	Feature ten- sor	Static	Varies
Deformable con- volution Dai et al. [2017]	RGB	Learns geometric trans- formation along with im- age features	Feature ten- sor	Dynamic	Higher than stan- dard convolution
DCNv2 Zhu et al. [2019]	RGB	Improved version of De- formable convolution and avoids irrelevant regions in image	Feature ten- sor	Dynamic	Higher than stan- dard convolution
PAC Su et al. [2019]	RGB	Adapts according to the content of images	Feature ten- sor	Dynamic	Higher than stan- dard convolution
CondConv Yang et al. [2019]	RGB	Input samples specific learning	Feature ten- sor	Dynamic	Higher than stan- dard convolution
Dynamic convolu- tion Chen et al. [2020]	RGB	Superposition of several convolution filters	Feature ten- sor	Dynamic	Higher than stan- dard convolution
Depth aware conv Wang and Neu- mann [2018]	RGB, Depth map	Apply a weight based on depth similarity only for semantic segmentation	Feature ten- sor	Dynamic	Similar to standard convolution
S-convChen et al. [2021]	RGB, Depth map	Learns spatial informa- tion from depth for better semantic segmentation	Feature ten- sor	Dynamic	Higher than stan- dard convolution
Depth guided fil- tering Ding et al. [2020]	RGB, Depth map	Filters and dilations are varied according to spe- cific pixels for monocular object detection task	Feature ten- sor	Dynamic	Higher than stan- dard convolution
Depth-wise con- volution Ma et al. [2018], Sandler et al. [2018], Tan and Le [2019], Chollet [2017]	RGB	Helps to improve effi- ciency of convolutional network	Feature ten- sor	Dynamic	Less than standard convolution
Involution Li et al. [2021]	RGB	Spatial specific and chan- nel agnostic	Feature ten- sor	Dynamic	Significantly less than standard convolution

 Table 1: A brief summary of existing alternatives to standard convolution.

RGB-D object detection. These two components help to bring significant performance improvements compared to state-of-the-art. Overall, despite several strategies to improve feature fusion of depth and RGB images, none of these works explored the effectiveness or alternatives of standard convolution operation to properly extract depth data.

## 2.2 Alternatives to Standard Convolution

In the recent past, different flexible and effective alternatives of standard convolution operation LeCun et al. [1998] have been proposed. A few of them dynamically adapt using pixel information while others adapt using depth. For instance, deformable convolution Dai et al. [2017] learns geometric transformations of images such as scale, pose and deformation of parts. Then a faster and lightweight deformation convolution called deformable ConvNets v2 (DCNv2) Zhu et al. [2019] were introduced, that remains unaffected by features from irrelevant regions of the image which was an issue in Dai et al. [2017]. Pixel Adaptive Convolution (PAC) Su et al. [2019] is adapted according to the contents of images while maintaining several favorable properties of standard convolution. A conditionally parameterized convolution, named CondConv Yang et al. [2019], can be learned based on specific input samples. Similarly, dynamic convolution Chen et al. [2020] adapts based on input samples and can be described as a superposition of multiple convolution kernels. Before applying the superposition, the kernels are aggregated by a value found by applying an attention model function on the input. Several studies attempted to utilize depth maps to manipulate convolution kernels.

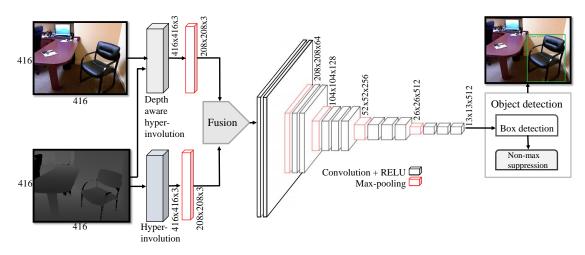


Figure 2: The proposed two streams and single stage detection architecture for real-time applications.

For example, Wang and Neumann [2018] introduced two modules which are referred to as depth-aware convolution and depth-aware average pooling where the output gets more impacted by pixels with similar depth value. Chen et al. introduced a different convolution module Chen et al. [2021], called s-conv, that improve segmentation performance by applying dimensional information to its filter weights and generating location adaptive filters. ShapeConv Cao et al. [2021] is another recent work that use depth map to extract information about the content of the patch besides its whereabout to improve the accuracy of semantic segmentation. For 3D object detection from images and depth map, authors in Ding et al. [2020] introduced a depth guided filtering scheme where the convolution filters and dilations are varied according to specific pixels and channels of different images. Another line of research deals with depth-wise convolution Ma et al. [2018], Sandler et al. [2018], Tan and Le [2019], Chollet [2017] which aims to improve efficiency of neural network, but this area of research should not be confused with convolution that are manipulated by depth input.

Contrary to the above facts, each of these alternative to the standard convolution has their own set of limitations. Like DCNv2 Zhu et al. [2019] is much slower and has more parameters compared to standard covolution kernel while CondConv Yang et al. [2019] and Dynamic convolution Chen et al. [2020] are less effective at lower layers of a model compared to higher layers. Moreover, the depth based convolutional operations were only designed for task like semantic segmentationWang and Neumann [2018], Chen et al. [2021], Cao et al. [2021] or 3D monocular object detection Ding et al. [2020]. On a seperate note, a recently introduced concept called Involution Li et al. [2021] reversed the fundamental concept of standard convolution to overcome problems like inter-channel redundancy and inability to learn long distance visual interactions. This approach shows great promise, as it is dynamic and requires significantly fewer parameters than other types of standard convolutions. Therefore in this research, we chose to modify involution to dynamically deal with raw depth input. Table 1 summarizes standard convolution alternatives.

## 2.3 Hyper-networks

Increasing the filter size of convolutional layers are proven to be useful for better capturing the long range information of neural networks Krizhevsky et al. [2017], Ronneberger et al. [2015]. In other words, the larger kernels helps to increase the expressiveness of convolution. However, the problem is that the trainable parameters of convolution layers increases significantly with filter size and hence increasing the computational cost. To this end, Ha et al. [2016] introduced a useful concept called Hyper-networks that can improve the expressiveness of neural network model without increasing the parameters count. The key idea here is to use a secondary neural network to generate weights for the main network. Using this concept Ha et al. achieved decent classification performance while reducing the number of parameters. Two other research from Wang et al. Wang et al. [2021c] and Hoopes et al. Hoopes et al. [2021] has showed the efficacy of hyper-networks for training deep neural networks that is compatible to the extent of regularization. Most recently Ma et al. [2022] introduced hyper-convolution that uses hyper-network to generate filter weights which help them to increase filter size without affecting the parameters of convolution. This hyper-convolution helped them to create a parameter efficient model for the task of biomedical image segmentation. However, the parameters of their hyper-network still depends on the number of input channels, output channels and number of nodes in the final layer of the hyper-network. Similarly, Nirkin et al. Nirkin et al. [2021] developed a patch-wise hyper-network, called

HyperSeg, which generates the weights of each block in the decoder immediately before they are consumed to solve a segmentation task.

# 3 The Model

In this section, we first introduce the main RGB-D detection architecture. Then we discuss the two main modules namely the depth aware hyper-involution and fusion designed specifically for the RGB-D detection. Finally, the synthetic RGB-D data generation pipeline is described in detail.

### 3.1 The Two Streams Architecture

As discussed in Section 2, most of the existing state-of-the-art RGB-D object detection models rely on two-stage detection architecture which negatively impact their real-time speed. Therefore, we design a single stage detector architecture which unlike a two-stage detector, does not require a separate sparse prediction stage and predicts bounding boxes in a single pass through the neural network. As demonstrated in Figure 2, first this model takes color image and its corresponding depth map as input to two different streams of the network. One stream of the network containing the depth aware hyper-involution (described in Section III. B) followed by a pooling layer are responsible for extracting the color image features with parallel attention to object's depth. The second stream of the network processes complementary semantic features from the corresponding depth map using a hyper-involution (which has the same filter generator as the depth aware hyper-involution, described in III. B.4, but excluding the depth aware filter) followed by pooling layer to make shapes compatible prior to the information fusion. The information extracted from the two streams of network is then combined using fusion stage described in Section III. C. The model after the fusion consists of a backbone network with 13 convolutional layers, shown in Figure 2, which is inspired by the success of Simonyan and Zisserman [2014]. An interesting feature of this backbone structure is that instead of having a large number of hyper-parameters, it has convolution layers of 3x3 filter with stride 1 and always use the same padding and maxpool layer of 2x2 filter of stride 2. This backbone structure plays a crucial role in significantly reducing the overall computational complexity of the detection model. Final stage of the detection model comprise a detection head that provides the final classification and localization prediction via non-max suppression layer. We use the loss function suggested by Redmon and Farhadi [2017] because of its compatibility with this model output and success in state-of-the-art single stage detectors Huang et al. [2018], Jo et al. [2017].

#### 3.2 Depth Aware Hyper-involution

Depth aware hyper-involution, as shown in Figure 4, is a module that we design as an alternative to the standard convolution to ensure that spatial and depth information is accounted while processing the color image features. To get an idea of this module, first we need to understand the basic operation and difference of convolution and involution.

#### 3.2.1 Standard Convolution

A standard convolution LeCun et al. [1998] is the weighted sum of local regions as a fixed sized filter moves in a sliding window fashion over an image. To elaborate this further, imagine an image tensor I of height H, width W and channels  $C_i$ . Each pixels inside the tensor can be denoted as  $I_{i,j} \in \mathbb{R}^{C_i}$  representing different image features. Let us denote a set of convolution kernels of size  $F \times F$  as  $\mathcal{K} \in \mathbb{R}^{C_n \times C_i \times F \times F}$  where  $C_n$  represents the number of kernels. When a set of convolution kernels undergo element wise multiplication and addition while sliding over the image tensor, the final output feature tensor can be defined using Equation 1.

$$O_{i,j,k} = \sum_{c=1}^{C_i} \sum_{m=\lfloor \frac{-F}{2} \rfloor}^{\lfloor \frac{F}{2} \rfloor} \sum_{n=\lfloor \frac{-F}{2} \rfloor}^{\lfloor \frac{F}{2} \rfloor} \mathcal{K}_{k,c,m+\lfloor \frac{F}{2} \rfloor,n+\lfloor \frac{F}{2} \rfloor} I_{i+m,j+n,c}$$
(1)

In Equation 1,  $k \in [1, C_n]$  and m and n index the offset positions in the kernel. One can notice that the problem with the convolution operation is that it applies a fixed convolution filter at every spatial positions in the image, also referred to as spatial agnostic feature, which suggests that it does not account for the difference in different spatial position in the image. Moreover, it applies separate filters for separate channels of the input image, referred to as channel specific feature, which is considered as a redundant operation adding to the computational cost.

#### 3.2.2 Involution

To address the above issues of standard convolution, involution operation Li et al. [2021] has been put forward. The main difference between the involution and the convolution is the spatial specific and channel agnostic features. Involution

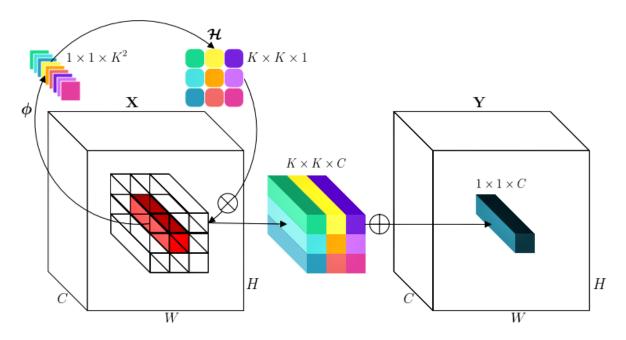


Figure 3: The working mechanism of Involution. The involution kernel  $\mathcal{H}^{i,j}$  (where G=1 for simplicity) is obtained by applying the function  $\phi$  on a single pixel located at (i, j) and then rearranging the channels to form a spatial neighborhood. The element wise multiplication and addition operation in involution is split into two steps as shown by the  $\otimes$  and  $\oplus$ , respectively, Image courtesy: Li et al. [2021].

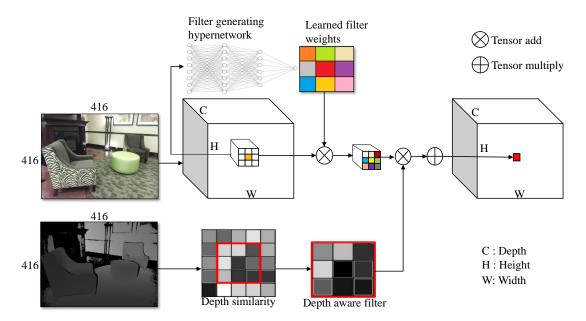


Figure 4: The working mechanism of Depth Aware Hyper-involution. The depth similarity is calculated from the depth map to produce a depth aware filter. Meanwhile, the filter generating hyper-network generate learned filter weights efficiently for each spatial region of the color image. These filters then undergo multiply and add operation with the input to generate the value of the output pixel.



Figure 5: Difference between pixels of RGB image and its corresponding depth map.

basically incorporates a generalized version of self-attention mechanisms that enable them to focus on specific regions of the input image and capture long-range dependencies. This enhances the module's ability to model complex spatial relationships in the data, making it a potentially more effective approach for image processing tasks. Additionally, the channel agnostic aspect helps to efficiently reduce parameters while still maintaining its ability to capture complex visual pattern in the data. Precisely, an involution kernel of size  $F \times F$  can be denoted as  $\mathcal{H} \in \mathbb{R}^{H \times W \times F \times F \times G}$  where *G* indicates the group of channels (*C*) in the input tensor that shares the same involution kernel. When such involution kernels undergo element wise multiplication and addition on the image tensor, the final output feature tensor can be defined as in Equation 2,

$$O_{i,j,k} = \sum_{m=\lfloor\frac{-F}{2}\rfloor}^{\lfloor\frac{F}{2}\rfloor} \sum_{n=\lfloor\frac{-F}{2}\rfloor}^{\lfloor\frac{F}{2}\rfloor} \mathcal{H}_{m+\lfloor\frac{F}{2}\rfloor,n+\lfloor\frac{F}{2}\rfloor,\lceil\frac{kG}{C}\rceil}^{i,j} I_{i+m,j+n,k}$$
(2)

In Equation 2,  $\mathcal{H}^{i,j}$  represents the involution kernel which is dynamically sampled from pixel position  $I_{i,j}$  in the input tensor. Therefore, unlike the fixed filter of convolution operation, the involution filter is dynamically generated based on each spatial position of the input images as shown in **Figure 3**. This characteristic helps the involution operation to give distinct focus on each spatial position in the image. Moreover, involution applies the same filter for a group channels in the input image thereby using much less parameters compared to a standard convolution and hence, reduces the memory consumption.

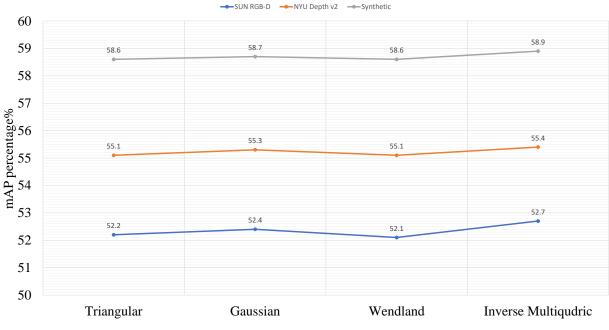
#### 3.2.3 Depth Aware Involution

Nevertheless, involution was designed specifically considering the feature extraction from color image. It remains unaware about the depth of each pixel or spatial information while extracting feature from the color image. For example, the RGB image in Figure 5 highlights three pixels where pixels L, M and N have the same pixel color as the chair and table has the same dark color. However, upon examining the depth map shown in Figure 5, it becomes clear that the depth of pixel L differs from that of pixels M and N. This is because the depth of pixel L is influenced by the chair, which is closer to the sensor than the part of the desk that pixels M and N correspond to.

To alleviate the effects of such unaccounted depth disparities in the detection accuracy, we redesign the involution operation to consider the spatial and geometric patterns from the depth map. Given an input image tensor I and depth map D, the output of our depth aware hyper-involution operation is formulated as follows (Equation 3).

$$O_{i,j,k} = \sum_{m = \lfloor \frac{-F}{2} \rfloor}^{\lfloor \frac{F}{2} \rfloor} \sum_{n = \lfloor \frac{-F}{2} \rfloor}^{\lfloor \frac{F}{2} \rfloor} \mathcal{P}_{m + \lfloor \frac{F}{2} \rfloor, n + \lfloor \frac{F}{2} \rfloor, \lceil \frac{kG}{C} \rceil}^{i,j}$$

 $\mathbf{W}_{m+\lfloor\frac{F}{2}\rfloor,n+\lfloor\frac{F}{2}\rfloor}^{i,j}I_{i+m,j+n,k} \quad (3)$ 



Weighing functions

Figure 6: Detection accuracy comparison using different depth similarity weighting functions on three different datasets.

where  $\mathcal{P}^{i,j}$  represents the kernel that is dynamically generated via a new parameter-efficient filter generation hypernetwork (described in Section 3.2.4) which is conditioned on the pixel  $I_{i,j}$ .  $\mathbf{W}_{m+\lfloor\frac{F}{2}\rfloor,n+\lfloor\frac{F}{2}\rfloor}^{i,j}$  is a weighing function that captures the depth similarity between two pixels  $D_{i,j}$  and  $D_{i+m,j+n}$  as in Equation 4.

$$\mathbf{W}_{p,q}^{i,j} = \frac{1}{\sqrt{1 + (\gamma \cdot (d(D_{i,j}) - d(D_{p,q})))^2}}$$
(4)

In Equation 4,  $d(D_{i,j})$  and  $d(D_{p,q})$  denotes the corresponding depth values at position  $D_{i,j}$  and  $D_{i+m,j+n}$ , respectively. The choice of Equation 4 is based on the idea that the depth differences of various spatial location and objects in the real scene should be addressed by using depth pixels from the depth map instead of solely relying on color that can often mislead like the one in Figure 5. Additionally, the function decay rate is controlled by the parameter  $\gamma$ . Section B.4 discusses a performance comparison that aims to investigate the impact of different depth weighing function options for the depth aware-hyper involution. The value of  $\gamma$  is a constant which can be tuned until the detection model reaches desired accuracy. In our case, the optimal value of  $\gamma$  was 9.5 after testing in the range 0.5 to 10 with an interval of 0.5. More importantly, Equation 4 calculation does not add any extra parameter to equation 3. Furthermore, it is important to know that almost all the RGB-D datasets used for this research rely on different existing algorithms to deal with missing depth pixel values. For example, NYU Depth v2 uses in-painting algorithm Levin et al. [2004] while SUN RGBD uses a different depth map improvement algorithm to estimate missing depth values Song et al. [2015]. Therefore, this equation is not affected by missing depth pixels. Note that the hyper-involution shown in Figure 2 in our main object detection algorithm has the same filter generation technique like the depth aware hyper-involution but does not have the depth aware part  $\mathbf{W}_{m+\lfloor \frac{F}{2} \rfloor, n+\lfloor \frac{F}{2} \rfloor}$  since it is used to extract complementary semantic features from depth map.

### 3.2.4 Depth Weighting Functions

We considered radial basis function (RBF) as our depth weighing function. An RBF is a function that calculates a real number output solely based on the distance between the input and a constant reference point. This reference point can be either the origin or a specific center point ?. To quantitatively verify the usefulness of the proposed RBF depth weighing function in Equation 4, we compare the performance with three other RBF kernels. First, we evaluate with a Gaussian function, shown in Equation 5, where the value decreases as the difference between two depth values increases and vise-versa.

$$\mathbf{W}_{p,q}^{i,j} = e^{-(\gamma |d(D_{i,j}) - d(D_{p,q})|)^2}$$
(5)

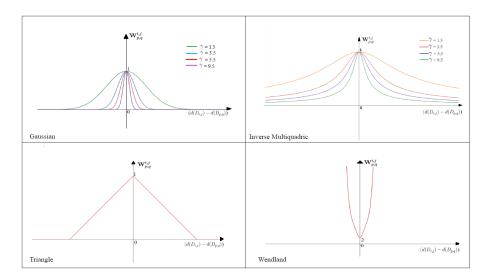


Figure 7: Graph plots of various RBF functions discussed.

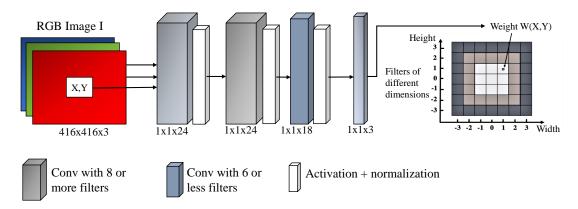


Figure 8: The filter generation hyper-network. This network samples each pixels in the RGB to learn the filter weights individually for each spatial region of the image.

In Equation 5,  $d(D_{i,j})$  and  $d(D_{p,q})$  denotes the corresponding depth values at  $D_{i,j}$  and  $D_{i+m,j+n}$ , respectively. The exponent is used in Equation 5 because it allows the function to decay rapidly as the difference between two depth values increases. To put it simply, when there is a greater difference in depth, the function returns a smaller value. Additionally, the exponential function decay rate is controlled by the parameter  $\gamma$ . Next, we tried Triangular function (Equation 6).

$$\mathbf{W}_{p,q}^{i,j} = \max(1 - |d(D_{i,j}) - d(D_{p,q})|, 0)$$
(6)

For Equation 6, the depth similarity value will always remain in range [0, 1]. Then we test our model with Equation 7 that was first introduced in ?, which is also referred as the Wendland  $c^2$  function.

$$\mathbf{W}_{p,q}^{i,j} = (1 - (d(D_{i,j}) - d(D_{p,q}))^4 + (4 \cdot (d(D_{i,j}) - d(D_{p,q})) + 1)$$
(7)

The graph plots in Figure 7 demonstrate how the weighting on these kernels varies with depth similarity. Equation 4 contributes to the optimal detection performance when compared on various datasets, as illustrated in Figure 6.

## 3.2.5 Filter Generation Hyper-network

We utilize a new function to map each 2D input kernel coordinate to the kernel value as demonstrated in Figure 8. The function is basically a parameter efficient hyper-network. The depth aware hyper-involution kernel weights are thus generated by a neural network (hyper-network) instead of independent learning. The trained weights of the kernel of a specific spatial location  $\theta_{ij}$  can be represented using the following function (Equation 8).

$$\theta_{i,j} = N_2 \cdot \lambda (N_1 \cdot X_{i,j}) \tag{8}$$




Figure 9: The heat maps in each row interpret the generated filters for an image instance from the NYU Depth v2 dataset. The columns after the input images illustrate the kernels of convolution, involution and depth aware hyper-involution respectively.

In Equation 8,  $N_1$  and  $N_2$  represent two linear transformations that collectively constitute a hyper-network.  $N_1$  is implemented via 3 layers of  $1 \times 1$  convolution where first two layers contains 8 filters with non-linear activation functions and the last layer consist of 6 filters. Meanwhile,  $N_2$  is implemented using a single filter of  $1 \times 1$  convolution followed by a broadcasting of the output based on the size of the kernel.  $\lambda$  implies batch normalization and non-linear activation functions that interleave two linear projections. The main advantage of using this hyper-network in our depth aware hyper-involution is that the number of trainable parameters remains independent of the choice of the kernel size which is not possible in involution Li et al. [2021] and standard convolution LeCun et al. [1998]. Thus, the expressiveness of our depth aware hyper-involution can be increased with larger kernel size while keeping the number of trainable parameters constant. Note that the hyper-network used in Ma et al. [2022] is also independent of kernel size but it still depends on the number of input channels, output channels and number of nodes in the final layer of their hyper-network. Whereas our hyper-network does not rely on the the number of channels or number of nodes as these values remains constant. It is also worth mentioning that the name hyper-involution is motivated by the use of such an efficient hyper-network Ha et al. [2016].

# 3.2.6 Visual Analysis

To visually analyze the trained depth aware hyper-involution kernel, we pick the sum of  $F \times F$  values from each kernel (here F represent the height and width of the kernel) as its representative value and compare it with similarly trained convolution and involution kernels. All the representatives at various geometric positions represent the corresponding heat map. A number of these heatmaps are demonstrated in Figure 9 where the columns following the input images represent mapping of learned kernels of convolution, involution and our depth aware hyper-involution respectively. From Figure 9, it is visible that depth aware hyper-involution is better at capturing various important semantic features of the input images by using the extra information from depth map. To be more specific, if one notice the heatmap of first row last column of Figure 9 the bookshelf at the back is properly mapped capturing all its sharp edges by the depth aware hyper-involution while the right corner of the bookshelf are obscured in the respective mapping of convolution and involution due to darkness. This clearly bolster the idea that our depth aware hyper-involution can highlight sharp

edges regardless of darkness by utilizing depth information. Another observation can be the second row last column of Figure 9 where the depth aware hyper-involution clearly maps and differentiate the darker regions of the input by highlight it with yellow color when compared with involution and convolution. In this image one can also notice that the depth aware hyper-involution also gives similar color coding in the heat map to the pairs of chairs that are in the same depth from the camera viewpoint which is possible by the extra information from depth. Moreover, depth aware hyper-involution as shown in the image in last row and forth column of Figure 9 where the flower texture in the bed are better mapped by the depth aware hyper-involution than the other two filters. Depth aware hyper-involution is also superior at preserving the texture information at different spatial regions of the original image which can be deduced from the image in third row last column of Figure 9 where the texture details of the floor is mapped with greater detail by the depth aware hyper-involution kernel which is an advantage of its spatial specific feature.

#### 3.3 Fusion Stage

The fusion stage combines the extracted features from color image with the extracted depth features. This stage is important considering that we use two separate streams of neural network structures to process the inputs where one stream extract complementary semantic information from depth map and the other extract features from color image. Hence, this module must ensure that the two different stream of information combines without losing any information. As discussed in Section 2.1.2, previous state-of-the-art research has limitations in their fusion, as the flow of information between RGB and depth features is blocked. This is because the information is only combined at a specific stage in the model, which hinders the backbone network from learning modality-specific representations. Moreover, some of the work uses simple concatenation operation to combine the RGB and depth feature map with no trainable parameters. Therefore, these networks cannot learn to adapt while combining modality specific information. To this end, we propose a unique fusion strategy that can train in parallel with the network and minimizes information loss while combining the two streams of information. In our fusion module demonstrated in Figure 10, we first try to address the modality specific difference between depth and RGB information by using a residual mapping. Residual mapping is used in the module to allow the network to learn the transformation of depth feature map into a compatible version that can undergo element-wise addition with RGB feature map. Then it performs element-wise addition to combine the residual mapping of depth and the RGB feature tensors. However, simply combining the two tensors with element-wise addition will not make this dynamically trainable with the model because of the lack of trainable weights. Moreover, simple element-wise addition of tensors may also produce a coarse representation of the combined feature map. Therefore, we follow an encoder-decoder structure after the element-wise addition stage, inspired by the success of this kind of networks for semantic segmentation tasks Siddique et al. [2021], Zhou et al. [2018]. The encoder part normally takes the added feature tensor and encode rich feature information via an up-sampling layer followed by a down-sampling convolution. Meanwhile, the decoder is responsible in generating more representative visual for the later part of the detector. The decoder can use fully connected layers for this purpose but it becomes computationally expensive. So we utilize transposed convolution operation which increases the dimensions of the input tensor by using a filter bigger than the input. The final element-wise addition copies the rich encoded information from the encoder and uses it as a part of the decoder. This enables the model to preserve information from a richer matrix and produce a fine grained feature map. Furthermore, as there are several trainable weights in convolution and transposed convolution of encoder and decoder blocks, it helps to train the fusion stage while training the detector.

To understand the effect of fusion against normal concatenation, we visualize their respective output feature maps. Some of these results are demonstrated in Figure 11 where the rows following the original images represent the output feature maps for an image instance after using normal concatenation and fusions stage respectively. The output feature maps of fusion stage qualitatively verify the fact that the fusion stage mechanism is much superior in combining the different modality of information and learn to preserve greater details from the original image and its depth. To be precise, if one compares the feature map in the second and third row of first column in Figure 11, the wall with the white board is clearly visible in the fusion feature whereas it is completely obscured in concatenation output. Similarly, a comparison of second and third row image of the second column in Figure 11 shows how the fusion feature map output captures the checkerboard texture of the wall behind the red curtains in the original image while this detail is missed concatenation output. Therefore, this visually support the idea behind using the encoder to encode rich semantic feature while the decoder up-sample the combined feature map. Another important distinction which can be observed if one compares the second and third row image of the third column in Figure 11 where the outer boundary of the chair and desk can be clearly visible in the fusion output unlike the concatenation output. Likewise, images in row two and three of the last column in Figure 11 shows how the fusion output preserves the outer boundary of the two monitors of the input image while the monitors look like a single monitor in the concatenation feature map. This comparison indicates that the fusion stage is better at learning while combining different modality of feature map input.

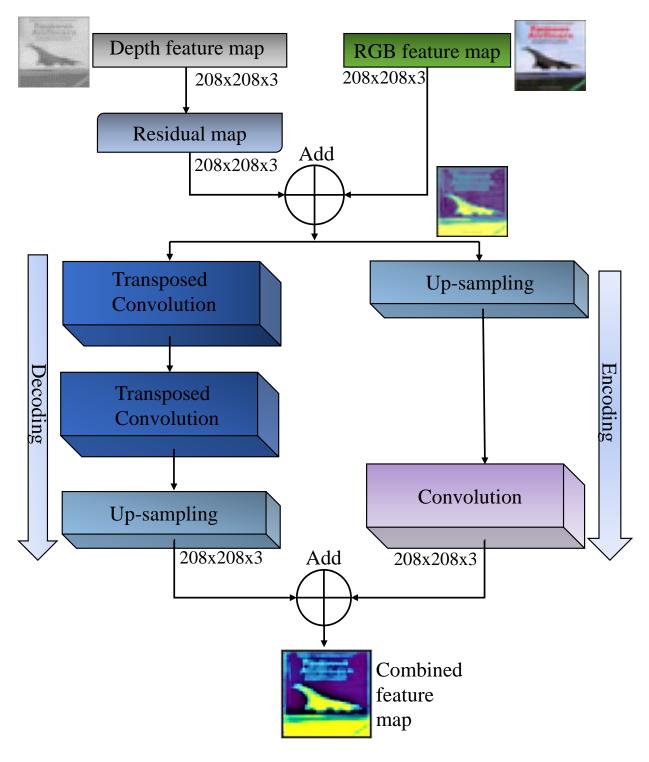


Figure 10: The working mechanism of the fusion stage module.




Figure 11: The figures in each row following the row of input images interpret the generated feature map output after the concatenation and fusion stage respectively. The image samples are taken from SUN RGB-D and NYU Depth v2.

#### 3.4 The Loss Function

Considering our single stage detector we select the loss function used in Redmon and Farhadi [2017] for training. This loss function mainly accounts for three different losses, namely the localization loss, classification loss, and confidence loss. The classification loss is computed using Equation 9

$$Loss_{class} = \sum_{i=0}^{S^2} I_i^{obj} \sum_{cl \in classes} (cl_p - cl_g)^2$$
(9)

Equation 9 utilizes a binary value  $I_i$  to indicate if an object is present in the grid cell *i*. The total number of grids present in the output tensor is denoted by  $S^2$ . Here,  $cl_p$  and  $cl_g$  represent the predicted class and ground truth class, respectively. Equation 10 is used to calculate the localization loss by using the center coordinates (x and y) and dimensions (w and h) of both the predicted and ground truth bounding boxes, with a parameter  $\lambda_{coordinate}$  set to 5 to apply more penalty for localization errors.

$$Loss_{local} = \lambda_{coord} \sum_{i=0}^{S^2} \sum_{j=0}^{A} I_{i,j}^{obj} [(x_{i,p} - x_{i,g})^2 + (y_{i,p} - y_{i,g})^2] + \lambda coord \sum_{i=0}^{S^2} \sum_{j=0}^{A} I_{i,j}^{obj} [(\sqrt{w_{i,p}} - \sqrt{w_{i,g}})^2 + (\sqrt{h_{i,p}} - \sqrt{h_{i,g}})^2]$$
(10)

In Equation 10, square root of the bounding boxes height and width are taken considering the fact that minor differences in the dimensions of larger boxes are less significant than in smaller boxes. Moreover, A stands for the the total anchor boxes used which are selected using K-means clustering. The class confidence loss is determined by Equation 11, where the confidence values of the prediction  $C_{i,p}$  and ground truth  $C_{i,g}$  are compared, including a parameter  $\lambda_{No-obj}$ set to 0.5 for minimizing the impact of confidence loss for cells with no objects present.

$$Loss_{conf} = \sum_{i=0}^{S^2} \sum_{j=0}^{A} I_{ij}^{obj} (C_{i,p} - C_{i,g})^2 + \lambda_{No-obj} \sum_{i=0}^{S^2} \sum_{j=0}^{A} I_{ij}^{noobj} (C_{i,p} - C_{i,g})^2$$
(11)

Overall, the loss function is expressed as Equation 12, which incorporates the three losses with the respective weightings.

$$Loss = Loss_{class} + Loss_{local} + Loss_{conf}$$
(12)

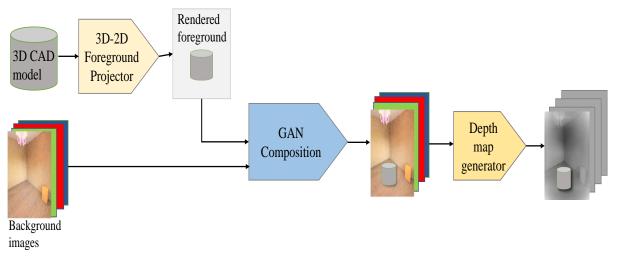


Figure 12: Automated RGB-D data generation pipeline.

### 3.5 Automatic RGB-D Data Generation

Prior works on RGB-D object detection mostly relied on benchmark datasets like SUN-RGBD and NYU Depth V2 to evaluate their model performance. Despite the fact that these two benchmark datasets have real data from different types of depth sensors and challenging scenes to evaluate model detection capabilities, they are limited to indoor scenes with objects captured mostly in homes, universities, office space, and furniture stores. Therefore, the generalization capability of the RGB-D detectors and their performance on other complex real-world scenarios with custom objects of interest are often unclear. Furthermore, detection of objects where the clients have no or few images of the objects of interest are common in industry settings. To this end, we designed a synthetic RGB-D data generation pipeline to further explore the ability of our model to detect custom objects in diverse environments. As demonstrated in Figure 12, our RGB-D data generation framework consists of three main components. Firstly, a 3D-2D foreground projector for generating the perspective projections of 3D CAD (Computer Aided Design) models. Then, a generative composition model to create realistic composite images of the projected foreground image with selected background images. Finally, a depth map generator that produces the depth maps corresponding to the composite images. To be precise, 3D-2D foreground projector module takes a 3D CAD model as input and generates 2D foreground perspective viewpoint images of the model. This generates 2D images using three important viewpoint parameters namely: azimuth, elevation, and distance. Besides these viewpoint parameters, additional orientations of the 3D models using 6 degrees of freedom is also exploited while generating the silhouettes of the CAD models. Next, we apply the Spatial Transformer Generative Adversarial Network (ST-GAN) Lin et al. [2018] to combine our generated foreground image to the background image while maintaining the geometric correction and the scene semantics. Then we utilize a hybrid version of the dense vision transformer (DPT-hybrid) Ranftl et al. [2021] as our final component, i.e., the depth map generator. DPT-hybrid initially takes the composite RGB images and transform them into tokens using the ResNet-50 He et al. [2016] feature extractor. This helps to produce aligned depth maps for each of the generated images. Interestingly, this pipeline were able to produce 16000 RGB-D data within 3 minutes on top of a Nvidia Quadro RTX 6000 GPU which suggest its high utility use case for the industry.

# 4 Experiments

In this section, we first provide an overview of the proposed outdoor datasets. Afterwards, we present the performance of the model on these datasets followed by analysis of different components by ablation study. We evaluate our RGB-D object detection model using the benchmark NYU Depth v2 Nathan Silberman and Fergus [2012] and SUN RGB-D Song et al. [2015] datasets. The official training test split guideline is followed for both of these dataset. To further explore the capacity of our model, we also use the synthetic RGB-D data generated by the automated pipeline containing around 16000 RGB-D data. As customary with all other object detection research, mean average precision (mAP) and average precision (AP) are used as evaluation metrics, following same technique proposed by PASCAL VOC Everingham et al. [2015].

One of the significant limitations of the benchmark RBG-D object detection dataset used in the literature is that they contain RGB-D data only from indoor environments. This limitation can leave several questions of the research community unanswered like the query about the performance of RGB-D object detection in challenging outdoor lighting condition or is RGB-D data only useful for indoors. To address such concern, in this thesis, we propose a new RGB-D dataset which we call the Outdoor RGD-D detect dataset which is fully annotated. All the RGB-D images pairs in this dataset are only focused on a variety of outdoor environments. The RGB images in this dataset is outsourced from three different benchmark dataset that includes the Places dataset Zhou et al. [2017], Open Images Kuznetsova et al. [2020], Krasin et al. [2017] and the multi-class wildlife dataset Zhang et al. [2020b]. The corresponding depth maps of the images were predicted using dense vision transformer (DPT-hybrid) Ranftl et al. [2021]. We select three object classes labels for detection in this dataset that include Human, Animals and Vehicle classes that are most commonly seen in outdoor environments. Despite having only three classes for detection it is a very challenging dataset for the detection model given the fact that the classes have a wide variety of sub types for example: Vehicle class has instances of bus, truck, suv, bike etc. while Animal class has images of Kangaroos, Ostrich, Dog, etc. Moreover, the outdoor environments in the images also have a huge variety which can range from dense forest to busy downtown area along with different weather and lighting conditions. The dataset has a total of 1819 RGB-D samples which is split into 997 samples for training and the remaining 822 samples for testing. Another important feature of this dataset is that it does not have any class imbalance unlike the frequently used benchmarks in the literature.

## 4.1 Implementation Details

We implemented our RGB-D detection model using Tensorflow version 2.5. We train our model on a remote server of ACENET Canada that has NVIDIA Quadro RTX 6000 GPU with 24 Gigabytes of memory. We also utilized MATLAB programming to decode the compressed NYU Depth v2 and SUN RGB-D dataset. A Python script has been written and used to organize these dataset folders according to our model input requirements. As suggested by Xu et al. [2017], Li et al. [2018], we select 19 furniture classes for object detection in these two datasets which are: bathtub, bed, bookshelf, box, chair, counter, desk, door, dresser, garbage bin, lamp, monitor, nightstand, pillow, sink, sofa, table, television, and toilet. For the synthetic data, we utilze our RGB-D data generation pipeline, as described in Section 3.4, to synthesize around 16000 RGB-D data. Then we used this sythetic data to train our RGB-D detection model. We choose 7 different small working object classes to evaluate our model which includes clamp, pipe, brace, nut, screwdriver, door-stopper and paintbrush.

For training the RGB-D object detection model we use Adam optimizer. It should be noted that we do not apply any pre-trained Imagenet weights and choose to train the model from scratch. The input images were resized to a size of  $415 \times 415$ . We train the SUN RGB-D and NYU Depth v2 dataset with a learning rate of 0.0005 for 150 epochs and 130 epochs respectively. Similarly, for the outdoor RGB-D dataset we apply a learning rate of 0.0005 for 160 epochs. For the synthetic data, we applied a learning rate of 0.0009 and trained for 120 epochs. For the non max suppression we select an IOU threshold of 0.5 because it strikes a good balance between retaining important information and removing duplicates.

## 4.2 Results on SUN RGB-D and NYU Depth v2

We compare the detection model with recent state-of-the-art RGB-D object detection methods. For these, we adopt the results reported in their papers to ensure fair comparison.

Our detection model achieves the best performance with mAP 55.4 % on NYU Depth v2 surpassing all state-of-the-art RGB-D detectors by at least 1 percent, as shown in Table 2. Moreover, the proposed model significantly improves the performance on several classes such as bed, monitor, desk and toilet. Low detection accuracy with a few objects were most likely caused object occlusion and noisy depth map as our model rely heavily on depth map information.

Table 3 reports the object detection accuracies of various models on SUN RGB-D. From Table 3, it is apparent that our model achieves the second best results on SUN RGB-D dataset reaching an mAP of 52.7 %. However, our model achieves significant performance on individual furniture classes like bed, sofa, toilet and monitor. The heterogeneity of the objects within the box class, including those of varying sizes like small cereal boxes and large packages found in a mail room, presents a challenge for accurate detection and results in a lower accuracy for this class. Furthermore, the desk class in the object detection benchmark Gupta et al. [2014] is facing an issue with accuracy due to ambiguous data. Precisely, some desks resemble tables and vice versa, creating difficulty in distinguishing between the two. Also, the fact that our model were designed to better utilize the boundary information of objects so the similar semantic pattern between desks and tables are likely causing difficulties in proper detection of the desk. Despite these difficulties, it is noteworthy that our model's accuracy for the desk class surpasses that of several other models in the literature. The instances of the lamp class in the dataset present a challenge for accurate classification due to the high intensity of

Classes	RGB-D RCNN Gupta et al. [2014]	<b>SuperTransfer</b> Gupta et al. [2016]	<b>AC-CNN</b> Li et al. [2016]	<b>CMAC</b> Li et al. [2018]	FetNet Xiao et al. [2021]	Ours
bathtub	22.90	50.60	52.20	55.60	56.40	53.30
lamp	29.30	42.50	42.90	45.00	50.80	49.50
bed	66.40	81.00	82.40	83.90	78.30	94.09
monitor	43.60	62.90	63.60	65.80	69.50	73.37
bookshelf	21.80	52.60	52.50	54.00	57.30	52.40
night- stand	39.50	54.70	55.20	57.60	59.00	59.60
box	3.00	5.40	8.60	9.80	8.00	17.50
pillow	37.40	49.10	49.70	52.70	60.80	56.45
chair	40.80	53.00	54.80	55.40	68.20	69.46
sink	24.20	50.00	51.40	53.80	60.30	52.40
counter	37.60	56.10	57.30	59.20	37.60	54.34
sofa	42.80	65.90	66.80	69.10	69.00	69.50
desk	10.20	21.00	22.70	24.10	32.50	38.73
table	24.30	31.90	33.50	35.00	36.00	36.90
door	20.50	34.60	34.10	36.30	44.20	41.20
tv	37.20	50.10	51.80	56.90	55.40	55.46
dresser	26.20	57.90	58.10	58.50	59.10	53.70
toilet	53.00	68.00	70.40	74.70	71.20	72.50
garbage- bin	37.60	46.20	46.50	47.20	51.90	52.20
mAP	32.50	49.10	50.20	52.30	54.00	55.40

Table 2: Experimental results on NYU Depth v2. The first, second and third best results are highlighted in green, blue and red color, respectively. Note that mAP values to be read as percentages.



Figure 13: A few detection results where the top five images shows detection on SUN RGB-D and the bottom images are detections on NYU Depth v2.

Classes	RGB-D RCNN Gupta et al. [2014]	<b>SuperTransfer</b> Gupta et al. [2016]	<b>AC-CNN</b> Li et al. [2016]	<b>CMAC</b> Li et al. [2018]	FetNet Xiao et al. [2021]	Ours
bathtub	49.60	65.30	65.80	69.00	62.50	63.98
lamp	22.00	32.10	33.80	35.60	65.00	61.29
bed	76.00	83.00	83.30	86.10	80.90	81.42
monitor	10.80	36.80	39.50	40.50	43.10	50.46
bookshelf	35.00	54.40	56.20	57.90	47.90	53.45
night- stand	37.20	46.60	47.10	49.80	62.00	60.93
box	5.80	14.40	16.40	18.20	13.30	18.17
pillow	16.50	23.40	25.20	26.70	63.90	52.09
chair	41.20	46.90	47.50	50.30	69.30	63.10
sink	41.90	43.90	45.30	46.60	65.40	66.98
counter	8.10	14.60	16.00	17.40	49.20	17.80
sofa	42.20	61.30	61.90	67.20	56.30	57.90
desk	16.60	23.90	24.90	26.80	30.40	35.40
table	43.00	48.70	49.00	52.90	49.50	49.71
door	4.20	15.30	16.60	17.30	52.60	51.80
tv	32.90	50.50	54.10	56.70	40.30	39.18
dresser	31.40	41.30	42.70	44.40	41.90	40.23
toilet	69.80	79.40	84.20	84.90	85.50	83.42
garbage- bin	46.80	51.00	53.40	54.40	56.90	54.00
mAP	35.20	43.80	45.40	47.50	54.50	52.70

Table 3: Experimental results on SUN RGB-D. The first, second and third best results are highlighted in green, blue and red color, respectively. Note that mAP values to be read as percentages.

light emission from the lamp obscuring the visible shape in the RGB images. Although the shape of the lamps are comparatively discernible in the depth maps but they are obtained from four distinct sensors in SUN RGB-D dataset. These variety in depth information, along with the differences between the depth maps and the RGB images, can negatively impact the accuracy of the lamp detection in our model because the depth aware hyper-involution relies on both RGB and depth data to learn its filter weights. Figure 13 visualize some of the detection from these two datasets for qualitative evaluation. The performance on benchmark NYU Depth v2 datasets indicates the efficacy of our detection architecture and its customized modules. Furthermore, the precision-recall curves displayed in Figure 14 demonstrate an appropriate equilibrium between precision and recall for several classes.

## 4.3 Results on Synthetic Dataset

We select 7 different small working object classes from synthesized data to evaluate our model which are: clamp, pipe, brace, nut, screwdriver, door-stopper and paintbrush. Figure 15 shows some of the qualitative detection results with red boxes on the synthetic data and also gives an overall idea about the quality of our synthesized data. The model achieved an overall mAP of 58.7 percent on this dataset, as shown in Table 4. It gets a low mAP for very small object like nuts which is mostly because of the noise in predicted depth data. More importantly, the model achieves significantly higher mAP on several individual small object classes like doorstopper, brace and clamp in complex synthetic factory environment. This results suggest the superiority of this model for object detection in complex environments like that of inside a factory.

# 4.4 Results on Outdoor RGB-D Dataset

Figure 16 shows some of the qualitative detection results on our outdoor RGB-D detection dataset. This figure shows that despite having only three classes for detection, the dataset poses great challenge for object detection due to the variety of objects in each class. For example, first image of row one and the first two images of row two of Figure 16

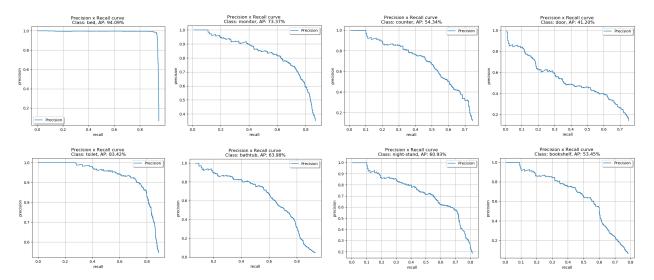


Figure 14: Precision recall curves for different classes on SUN RGB-D and NYU Depth v2. The top row shows classes in NYU Depth v2 while the bottom row shows classes in SUN RGB-D.



Figure 15: A few detection results on the synthesized data.

Method	mAP	doorstopper	pipe	clamp	screwdriver	brace	paintbrush	nut
FETNet Xiao et al. [2021]	56.8	80.6	71.3	59.6	68.1	49.6	54.7	14.3
Ours	58.9	84.1	74.9	67.2	62.7	53.0	52.5	17.9

Table 4: Experimental results on automatically synthesized dataset.

Method	mAP	Vehicle	Human	Animal
FETNet	78.4	79.5	77.7	78.1
Xiao et al.				
[2021]				
Ours	80.2	81.1	80.7	78.8

Table 5: Experimental results on outdoor RGB-D dataset.



Figure 16: A few detection result on the Outdoor RBG-D.

	Input			
Model	RGB	RGB-D	GFLOPs	
YOLOv2 Redmon and Farhadi [2017]	$\checkmark$		63.03	
Casecade-RCNNCai and Vasconcelos [2018]	$\checkmark$		168.3	
Faster-RCNN Ren et al. [2015]	$\checkmark$		140.5	
Cascade-RCNN+FEM+MVIT Xiao et al. [2021]		$\checkmark$	158.5	
Faster-RCNN+FEM+MVIT Xiao et al. [2021]		$\checkmark$	130.7	
FETNet Xiao et al. [2021]		$\checkmark$	279.3	
Our model		$\checkmark$	26.72	

Table 6: Inference GFLOPs comparison with state-of-the-art RGB and RGB-D based detection algorithms.

shows that our detector was able to detect the van, bus and truck as vehicle class despite their differences in visual features. The figures proves that the detector was able to learn this variety of feature within a class. The detector was also able to detect objects that were almost blurred in the image due to their speed just like the image in row one and column two of Figure 16. The detection results in first row third column of Figure 16 shows that the human was detected despite wearing a helmet that cover his head which proves that the detector has the generalization capacity. The detection of animal from far away in a dense jungle/forest environment in second row third column also suggest to the model's accuracy. In the quantitative experiments as shown in Table 5, our model achieved an mAP of 80.1 which is also significantly higher FETNet Xiao et al. [2021]. Therefore, both qualitative and quantitative results indicate the high capacity of our detection model in real world outdoor environments under a variety of lighting conditions.

# 4.5 Inference

Inference GFLOPs refers to the number of floating point operations required to perform a single prediction or inference step on a trained model. This measurement is often used to evaluate the computational complexity and performance of a given model, and is usually expressed in GigaFLOPs (10<sup>9</sup> FLOPs). The calculation of Inference GFLOPs involves counting the number of additions and multiplications required to compute the activations for each layer in a network for a given input, and converting that count to FLOPs. We compare the inference GFLOPs with several state-of-the-art RGB and RGB-D based object detectors to evaluate the real-time computational performance of our detection model. For inference time comparison of the RGB-D based detectors we select FETNet Xiao et al. [2021] and some other implementations of RGB-D based detection using their proposed module, as reported in their paper. As shown in Table 6, our detection model also significantly outperforms real-time single stage detector YOLOv2 Redmon and Farhadi [2017] in terms GFLOPs. This result also indicate the real-time performance of our RGB-D detection model. A potential reason for achieving significantly less inference GFLOPs is that our backbone structure has convolution layers of 3x3 filter with stride 1 which always use the same padding and maxpool layer of 2x2 filter of stride 2. The

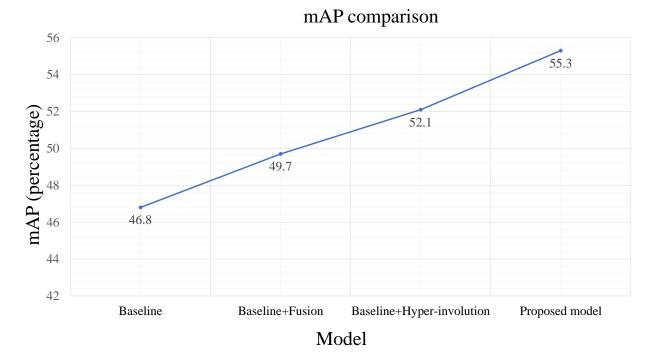


Figure 17: Comparison of mAP for different version of the model in ablation study.

fusion layer uses mostly 3 filters for its convolution operations. Moreover, we apply just 8 filters for depth aware hyper-involution which also contributes to the impressive inference times.

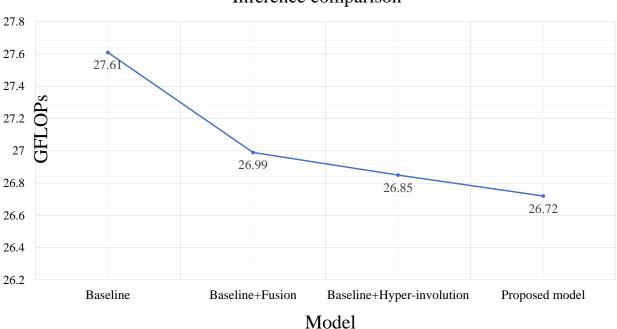
# 4.6 Ablation Study

## 4.6.1 Module Test

To consider a baseline for the purpose of ablation study we have modified the detection architecture by replacing the depth aware hyper-involution operation with standard convolution and replacing the proposed fusion stage with simple concatenation of features map. We then modified the baseline by replacing the concatenation with fusion to identify the performance of the proposed fusion. As demonstrated in the graph plot in 17 the original model achieved the highest accuracy which verify the usefulness of the depth aware hyper-involution. As shown in graph plot 18, our main detection model has the minimum inference GFLOPs when compared with the baseline and baseline with just fusion or depth aware-involution. This implies that the fusion stage and depth aware hyper-involution does not increase computational complexity and helps to maintain real-time performance of the detection model. Moreover, the model also has less parameters when compared to the model with only fusion and standard convolution which suggest the depth aware hyper-involution operation consume less memory than standard convolution which is shown in plot 19. As demonstrated in the plot 19, when normal concatenation is replaced with the suggested fusion in the baseline model, the number of parameters increases significantly. This indicates that the fusion module has more trainable parameters, which can enhance the model's learning ability.

## 4.6.2 Number of Parameters Vs Kernel Sizes

Furthermore, we conducted another ablation study to see the effect on number of parameters of depth aware hyperinvolution for different kernel sizes. We also compare it with the parameters of standard convolution LeCun et al. [1998] and involution Li et al. [2021] for similar kernel sizes. As shown in Table 7 and the graph plot in 20, the parameters of depth aware hyper-involution remains the same for all kernel sizes which is not the case in involution and standard convolution. Moreover, the number of parameters in depth aware hyper-involution is less than that of standard convolution for all sizes of filters. This clearly indicates the usefulness of the hyper-network in generating filters for the depth aware hyper-involution. Note that, we applied 8 filters for all these modules during comparison.



Inference comparison

Figure 18: Comparison of inference for different version of the model in ablation study.

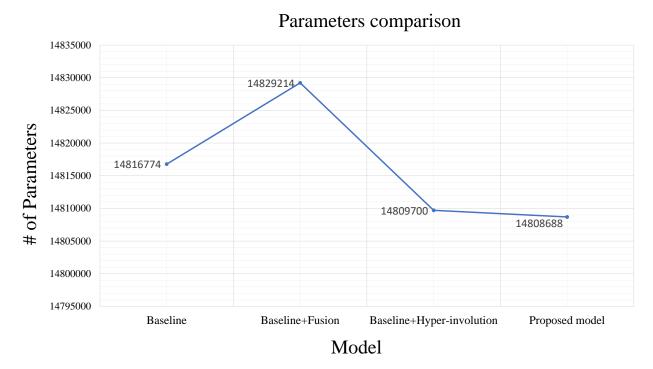


Figure 19: Comparison of parameters for different version of the model in ablation study.

Parameter comparison for various filter sizes

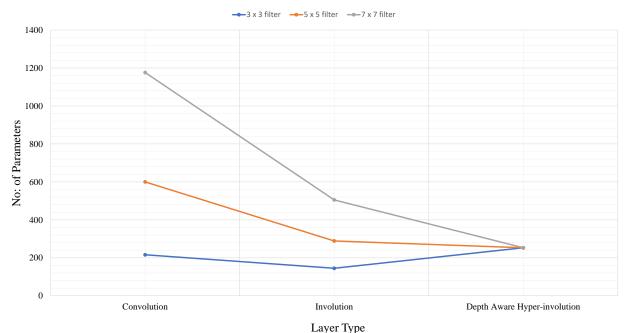


Figure 20: Parameter comparison for different kernel sizes of convolution, involution and our depth aware hyperinvolution.

Layer	3x3 filter	5x5 filter	7x7 filter
Standard convolution	216	600	1176
Involution	145	289	505
Depth aware hyper-	273	273	273
involution			

Table 7: Comparison of the number of parameters for different kernel sizes.

# 5 Conclusions

In this paper, we delineate the importance of depth maps for object detection task and investigated into the alternatives of convolution for a better feature extraction from RGB-D images. Aimed at maximizing the utilization of the depth information, we design a depth-weighted hyper-involution and a new fusion mechanism which enables dynamic learning during model training and prevents information loss. Building on top of these modules, we developed a single stage RGB-D based object detection model which uses minimal number of network parameters. The proposed object detection framework exhibits higher accuracy while maintaining low computational complexity. Qualitative and quantitative experiments performed using the proposed model on benchmark datasets suggest the effectiveness of the proposed architecture. Moreover, a fully automated RGB-D data synthesis pipeline was developed to tackle the scarcity of large datasets for RGB-D-based object detection research. We also introduced two new RGB-D datasets providing the research community with more options to evaluate and compare their RGB-D object detection, this filter has proven to map some important semantic features that can potentially be a good fit for other tasks such as object parts segmentation or salient object detection. A more focused investigation of depth aware hyper-involution module in the context of specific applications such as robotic surgery or augmented reality is necessary.

#### Acknowledgements

This work was supported by Mitacs through the Mitacs Accelerate program.

# References

- Xuran Pan, Zhuofan Xia, Shiji Song, Li Erran Li, and Gao Huang. 3d object detection with pointformer. In *Proceedings* of the IEEE/CVF Conference on Computer Vision and Pattern Recognition, pages 7463–7472, 2021.
- Charles R Qi, Yin Zhou, Mahyar Najibi, Pei Sun, Khoa Vo, Boyang Deng, and Dragomir Anguelov. Offboard 3d object detection from point cloud sequences. In *Proceedings of the IEEE/CVF Conference on Computer Vision and Pattern Recognition*, pages 6134–6144, 2021.
- Hao Tian, Yuntao Chen, Jifeng Dai, Zhaoxiang Zhang, and Xizhou Zhu. Unsupervised object detection with lidar clues. In *Proceedings of the IEEE/CVF Conference on Computer Vision and Pattern Recognition*, pages 5962–5972, 2021.
- Pushmeet Kohli Nathan Silberman, Derek Hoiem and Rob Fergus. Indoor segmentation and support inference from rgbd images. In *ECCV*, 2012.
- Sheri Polseno. Forced perspective photography, May 2020. URL https://www.foxboroughartpass.com/blog/ forced-perspective-photography.
- René Ranftl, Alexey Bochkovskiy, and Vladlen Koltun. Vision transformers for dense prediction. In *Proceedings of the IEEE/CVF International Conference on Computer Vision*, pages 12179–12188, 2021.
- Rankuzz.com. the most expert animals in camouflage techniques (cripsis), May 2020. URL https://www.rankuzz. com/en/entertainment/the-most-expert-animals-in-camouflage-techniques-cripsis-214.html.
- Starecat.com. Dog with shadow tiger stripes i almost had a heart attack this morning, May 2022. URL https: //starecat.com/dog-with-shadow-tiger-stripes-i-almost-had-a-heart-attack-this-morning/.
- Saurabh Gupta, Ross Girshick, Pablo Arbeláez, and Jitendra Malik. Learning rich features from rgb-d images for object detection and segmentation. In *European conference on computer vision*, pages 345–360. Springer, 2014.
- Zhibin Xiao, J Xue, Pengwei Xie, and Guijin Wang. Fetnet: Feature exchange transformer network for rgb-d object detection. The BMVC, 2021.
- Saurabh Gupta, Judy Hoffman, and Jitendra Malik. Cross modal distillation for supervision transfer. In *Proceedings of the IEEE conference on computer vision and pattern recognition*, pages 2827–2836, 2016.
- Tanguy Ophoff, Kristof Van Beeck, and Toon Goedemé. Improving real-time pedestrian detectors with rgb+ depth fusion. In 2018 15th IEEE International Conference on Advanced Video and Signal Based Surveillance (AVSS), pages 1–6. IEEE, 2018.
- Tanguy Ophoff, Kristof Van Beeck, and Toon Goedemé. Exploring rgb+ depth fusion for real-time object detection. *Sensors*, 19(4):866, 2019.
- Guanbin Li, Yukang Gan, Hejun Wu, Nong Xiao, and Liang Lin. Cross-modal attentional context learning for rgb-d object detection. *IEEE Transactions on Image Processing*, 28(4):1591–1601, 2018.
- Xiangyang Xu, Yuncheng Li, Gangshan Wu, and Jiebo Luo. Multi-modal deep feature learning for rgb-d object detection. *Pattern Recognition*, 72:300–313, 2017.
- Ross Girshick. Fast r-cnn. In *Proceedings of the IEEE international conference on computer vision*, pages 1440–1448, 2015.
- Ross Girshick, Jeff Donahue, Trevor Darrell, and Jitendra Malik. Rich feature hierarchies for accurate object detection and semantic segmentation. In *Proceedings of the IEEE conference on computer vision and pattern recognition*, pages 580–587, 2014.
- Alexey Bochkovskiy, Chien-Yao Wang, and Hong-Yuan Mark Liao. Yolov4: Optimal speed and accuracy of object detection. *arXiv preprint arXiv:2004.10934*, 2020.
- Mingxing Tan, Ruoming Pang, and Quoc V Le. Efficientdet: Scalable and efficient object detection. In *Proceedings of the IEEE/CVF conference on computer vision and pattern recognition*, pages 10781–10790, 2020.
- Chien-Yao Wang, Alexey Bochkovskiy, and Hong-Yuan Mark Liao. Scaled-yolov4: Scaling cross stage partial network. In *Proceedings of the IEEE/cvf conference on computer vision and pattern recognition*, pages 13029–13038, 2021a.
- Syed Sahil Abbas Zaidi, Mohammad Samar Ansari, Asra Aslam, Nadia Kanwal, Mamoona Asghar, and Brian Lee. A survey of modern deep learning based object detection models. *Digital Signal Processing*, page 103514, 2022.

- Chien-Yao Wang, Alexey Bochkovskiy, and Hong-Yuan Mark Liao. Yolov7: Trainable bag-of-freebies sets new state-of-the-art for real-time object detectors. *arXiv preprint arXiv:2207.02696*, 2022.
- Chien-Yao Wang, I-Hau Yeh, and Hong-Yuan Mark Liao. You only learn one representation: Unified network for multiple tasks. *arXiv preprint arXiv:2105.04206*, 2021b.
- Joseph Redmon, Santosh Divvala, Ross Girshick, and Ali Farhadi. You only look once: Unified, real-time object detection. In *Proceedings of the IEEE conference on computer vision and pattern recognition*, pages 779–788, 2016.
- Joseph Redmon and Ali Farhadi. Yolo9000: better, faster, stronger. In *Proceedings of the IEEE conference on computer vision and pattern recognition*, pages 7263–7271, 2017.
- Joseph Redmon and Ali Farhadi. Yolov3: An incremental improvement. arXiv preprint arXiv:1804.02767, 2018.
- Zhi Tian, Chunhua Shen, Hao Chen, and Tong He. Fcos: Fully convolutional one-stage object detection. In *Proceedings* of the IEEE/CVF international conference on computer vision, pages 9627–9636, 2019.
- Zhi Tian, Chunhua Shen, Hao Chen, and Tong He. Fcos: A simple and strong anchor-free object detector. *IEEE Transactions on Pattern Analysis and Machine Intelligence*, 2020.
- Qinghang Hong, Fengming Liu, Dong Li, Ji Liu, Lu Tian, and Yi Shan. Dynamic sparse r-cnn. In Proceedings of the IEEE/CVF Conference on Computer Vision and Pattern Recognition, pages 4723–4732, 2022.
- Peize Sun, Rufeng Zhang, Yi Jiang, Tao Kong, Chenfeng Xu, Wei Zhan, Masayoshi Tomizuka, Lei Li, Zehuan Yuan, Changhu Wang, et al. Sparse r-cnn: End-to-end object detection with learnable proposals. In *Proceedings of the IEEE/CVF conference on computer vision and pattern recognition*, pages 14454–14463, 2021.
- Yann LeCun, Léon Bottou, Yoshua Bengio, and Patrick Haffner. Gradient-based learning applied to document recognition. Proceedings of the IEEE, 86(11):2278–2324, 1998.
- Jifeng Dai, Haozhi Qi, Yuwen Xiong, Yi Li, Guodong Zhang, Han Hu, and Yichen Wei. Deformable convolutional networks. In *Proceedings of the IEEE international conference on computer vision*, pages 764–773, 2017.
- Xizhou Zhu, Han Hu, Stephen Lin, and Jifeng Dai. Deformable convnets v2: More deformable, better results. In *Proceedings of the IEEE/CVF Conference on Computer Vision and Pattern Recognition*, pages 9308–9316, 2019.
- Hang Su, Varun Jampani, Deqing Sun, Orazio Gallo, Erik Learned-Miller, and Jan Kautz. Pixel-adaptive convolutional neural networks. In Proceedings of the IEEE/CVF Conference on Computer Vision and Pattern Recognition, pages 11166–11175, 2019.
- Brandon Yang, Gabriel Bender, Quoc V Le, and Jiquan Ngiam. Condconv: Conditionally parameterized convolutions for efficient inference. Advances in Neural Information Processing Systems, 32, 2019.
- Yinpeng Chen, Xiyang Dai, Mengchen Liu, Dongdong Chen, Lu Yuan, and Zicheng Liu. Dynamic convolution: Attention over convolution kernels. In *Proceedings of the IEEE/CVF Conference on Computer Vision and Pattern Recognition*, pages 11030–11039, 2020.
- Weiyue Wang and Ulrich Neumann. Depth-aware cnn for rgb-d segmentation. In *Proceedings of the European* Conference on Computer Vision (ECCV), pages 135–150, 2018.
- Lin-Zhuo Chen, Zheng Lin, Ziqin Wang, Yong-Liang Yang, and Ming-Ming Cheng. Spatial information guided convolution for real-time rgbd semantic segmentation. *IEEE Transactions on Image Processing*, 30:2313–2324, 2021.
- Mingyu Ding, Yuqi Huo, Hongwei Yi, Zhe Wang, Jianping Shi, Zhiwu Lu, and Ping Luo. Learning depth-guided convolutions for monocular 3d object detection. In *Proceedings of the IEEE/CVF Conference on computer vision and pattern recognition workshops*, pages 1000–1001, 2020.
- Ningning Ma, Xiangyu Zhang, Hai-Tao Zheng, and Jian Sun. Shufflenet v2: Practical guidelines for efficient cnn architecture design. In *Proceedings of the European conference on computer vision (ECCV)*, pages 116–131, 2018.
- Mark Sandler, Andrew Howard, Menglong Zhu, Andrey Zhmoginov, and Liang-Chieh Chen. Mobilenetv2: Inverted residuals and linear bottlenecks. In *Proceedings of the IEEE conference on computer vision and pattern recognition*, pages 4510–4520, 2018.
- Mingxing Tan and Quoc Le. Efficientnet: Rethinking model scaling for convolutional neural networks. In *International conference on machine learning*, pages 6105–6114. PMLR, 2019.
- François Chollet. Xception: Deep learning with depthwise separable convolutions. In *Proceedings of the IEEE* conference on computer vision and pattern recognition, pages 1251–1258, 2017.
- Duo Li, Jie Hu, Changhu Wang, Xiangtai Li, Qi She, Lei Zhu, Tong Zhang, and Qifeng Chen. Involution: Inverting the inherence of convolution for visual recognition. In *Proceedings of the IEEE/CVF Conference on Computer Vision and Pattern Recognition*, pages 12321–12330, 2021.

- Caner Hazirbas, Lingni Ma, Csaba Domokos, and Daniel Cremers. Fusenet: Incorporating depth into semantic segmentation via fusion-based cnn architecture. In *Asian conference on computer vision*, pages 213–228. Springer, 2016.
- Alex Krizhevsky, Ilya Sutskever, and Geoffrey E Hinton. Imagenet classification with deep convolutional neural networks. *Advances in neural information processing systems*, 25, 2012.
- Sepp Hochreiter and Jürgen Schmidhuber. Long short-term memory. Neural computation, 9(8):1735–1780, 1997.
- Max Jaderberg, Karen Simonyan, Andrew Zisserman, et al. Spatial transformer networks. Advances in neural information processing systems, 28, 2015.
- Wenli Zhang, Jiaqi Wang, Xiang Guo, Kaizhen Chen, and Ning Wang. Two-stream rgb-d human detection algorithm based on rfb network. *IEEE Access*, 8:123175–123181, 2020a.
- Jinming Cao, Hanchao Leng, Dani Lischinski, Daniel Cohen-Or, Changhe Tu, and Yangyan Li. Shapeaware convolutional layer for indoor rgb-d semantic segmentation. In *Proceedings of the IEEE/CVF International Conference on Computer Vision*, pages 7088–7097, 2021.
- Alex Krizhevsky, Ilya Sutskever, and Geoffrey E Hinton. Imagenet classification with deep convolutional neural networks. *Communications of the ACM*, 60(6):84–90, 2017.
- Olaf Ronneberger, Philipp Fischer, and Thomas Brox. U-net: Convolutional networks for biomedical image segmentation. In *International Conference on Medical image computing and computer-assisted intervention*, pages 234–241. Springer, 2015.
- David Ha, Andrew Dai, and Quoc V Le. Hypernetworks. arXiv preprint arXiv:1609.09106, 2016.
- Alan Q Wang, Adrian V Dalca, and Mert R Sabuncu. Regularization-agnostic compressed sensing mri reconstruction with hypernetworks. *arXiv preprint arXiv:2101.02194*, 2021c.
- Andrew Hoopes, Malte Hoffmann, Bruce Fischl, John Guttag, and Adrian V Dalca. Hypermorph: Amortized hyperparameter learning for image registration. In *International Conference on Information Processing in Medical Imaging*, pages 3–17. Springer, 2021.
- Tianyu Ma, Adrian V Dalca, and Mert R Sabuncu. Hyper-convolution networks for biomedical image segmentation. In Proceedings of the IEEE/CVF Winter Conference on Applications of Computer Vision, pages 1933–1942, 2022.
- Yuval Nirkin, Lior Wolf, and Tal Hassner. Hyperseg: Patch-wise hypernetwork for real-time semantic segmentation. In *Proceedings of the IEEE/CVF Conference on Computer Vision and Pattern Recognition*, pages 4061–4070, 2021.
- Karen Simonyan and Andrew Zisserman. Very deep convolutional networks for large-scale image recognition. *arXiv* preprint arXiv:1409.1556, 2014.
- Rachel Huang, Jonathan Pedoeem, and Cuixian Chen. Yolo-lite: a real-time object detection algorithm optimized for non-gpu computers. In 2018 IEEE international conference on big data (big data), pages 2503–2510. IEEE, 2018.
- KangUn Jo, JungHyuk Im, Jingu Kim, and Dae-Shik Kim. A real-time multi-class multi-object tracker using yolov2. In 2017 IEEE International Conference on Signal and Image Processing Applications (ICSIPA), pages 507–511. IEEE, 2017.
- Anat Levin, Dani Lischinski, and Yair Weiss. Colorization using optimization. In ACM SIGGRAPH 2004 Papers, pages 689–694. 2004.
- Shuran Song, Samuel P Lichtenberg, and Jianxiong Xiao. Sun rgb-d: A rgb-d scene understanding benchmark suite. In *Proceedings of the IEEE conference on computer vision and pattern recognition*, pages 567–576, 2015.
- Nahian Siddique, Sidike Paheding, Colin P Elkin, and Vijay Devabhaktuni. U-net and its variants for medical image segmentation: A review of theory and applications. *Ieee Access*, 9:82031–82057, 2021.
- Zongwei Zhou, Md Mahfuzur Rahman Siddiquee, Nima Tajbakhsh, and Jianming Liang. Unet++: A nested u-net architecture for medical image segmentation. In *Deep learning in medical image analysis and multimodal learning for clinical decision support*, pages 3–11. Springer, 2018.
- Chen-Hsuan Lin, Ersin Yumer, Oliver Wang, Eli Shechtman, and Simon Lucey. St-gan: Spatial transformer generative adversarial networks for image compositing. In *Proceedings of the IEEE Conference on Computer Vision and Pattern Recognition*, pages 9455–9464, 2018.
- Kaiming He, Xiangyu Zhang, Shaoqing Ren, and Jian Sun. Deep residual learning for image recognition. In *Proceedings* of the IEEE conference on computer vision and pattern recognition, pages 770–778, 2016.
- M. Everingham, S. M. A. Eslami, L. Van Gool, C. K. I. Williams, J. Winn, and A. Zisserman. The pascal visual object classes challenge: A retrospective. *International Journal of Computer Vision*, 111(1):98–136, January 2015.

- Bolei Zhou, Agata Lapedriza, Aditya Khosla, Aude Oliva, and Antonio Torralba. Places: A 10 million image database for scene recognition. *IEEE Transactions on Pattern Analysis and Machine Intelligence*, 2017.
- Alina Kuznetsova, Hassan Rom, Neil Alldrin, Jasper Uijlings, Ivan Krasin, Jordi Pont-Tuset, Shahab Kamali, Stefan Popov, Matteo Malloci, Alexander Kolesnikov, Tom Duerig, and Vittorio Ferrari. The open images dataset v4: Unified image classification, object detection, and visual relationship detection at scale. *IJCV*, 2020.
- Ivan Krasin, Tom Duerig, Neil Alldrin, Vittorio Ferrari, Sami Abu-El-Haija, Alina Kuznetsova, Hassan Rom, Jasper Uijlings, Stefan Popov, Shahab Kamali, Matteo Malloci, Jordi Pont-Tuset, Andreas Veit, Serge Belongie, Victor Gomes, Abhinav Gupta, Chen Sun, Gal Chechik, David Cai, Zheyun Feng, Dhyanesh Narayanan, and Kevin Murphy. Openimages: A public dataset for large-scale multi-label and multi-class image classification. *Dataset available from https://storage.googleapis.com/openimages/web/index.html*, 2017.
- Teng Zhang, Liangchen Liu, Kun Zhao, Arnold Wiliem, Graham Hemson, and Brian Lovell. Omni-supervised joint detection and pose estimation for wild animals. *Pattern Recognition Letters*, 132:84–90, 2020b.
- Jianan Li, Yunchao Wei, Xiaodan Liang, Jian Dong, Tingfa Xu, Jiashi Feng, and Shuicheng Yan. Attentive contexts for object detection. *IEEE Transactions on Multimedia*, 19(5):944–954, 2016.
- Zhaowei Cai and Nuno Vasconcelos. Cascade r-cnn: Delving into high quality object detection. In *Proceedings of the IEEE conference on computer vision and pattern recognition*, pages 6154–6162, 2018.
- Shaoqing Ren, Kaiming He, Ross Girshick, and Jian Sun. Faster r-cnn: Towards real-time object detection with region proposal networks. Advances in neural information processing systems, 28, 2015.