CONSISTENCY MODELS AS A RICH AND EFFICIENT POLICY CLASS FOR REINFORCEMENT LEARNING

Zihan Ding, Chi Jin

Department of Electrical and Computer Engineering Princeton University {zihand, chij}@princeton.edu

ABSTRACT

Score-based generative models like the diffusion model have been testified to be effective in modeling multi-modal data from image generation to reinforcement learning (RL). However, the inference process of diffusion model can be slow, which hinders its usage in RL with iterative sampling. We propose to apply the consistency model as an efficient yet expressive policy representation, namely *consistency policy*, with an actor-critic style algorithm for three typical RL settings: offline, offline-to-online and online. For offline RL, we demonstrate the expressiveness of generative models as policies from multi-modal data. For offline-to-online RL, the consistency policy is shown to be more computational efficient than diffusion policy, with a comparable performance. For online RL, the consistency policy demonstrates significant speedup and even higher average performances than the diffusion policy.

1 Introduction

Parameterized policy representation is an important component for policy-based deep reinforcement learning (DRL) (Sutton & Barto, 2018; Arulkumaran et al., 2017; Dong et al., 2020). Prior works have developed a variety of policy parameterization methods. For discrete action space, existing policy parameterization includes Softmax action preferences (Sutton & Barto, 2018), Gumbel-Softmax for categorical distributions (Jang et al., 2016), decision trees (Frosst & Hinton, 2017; Ding et al., 2020), etc. For continuous action space, the most typical choice is unimodal Gaussian distribution. However, in practice the demonstration dataset often encompasses samples from a mixture of behavior policies. To capture the multi-modality in data distribution, Gaussian mixture model (GMM) (Jacobs et al., 1991; Ren et al., 2021), variational auto-encoders (VAE) (Kingma & Welling, 2013; Kumar et al., 2019), denoising diffusion probabilistic model (DDPM) (Ho et al., 2020; Song et al., 2020; Wang et al., 2022; Chi et al., 2023; Hansen-Estruch et al., 2023; Venkatraman et al., 2023) are adopted as policy representation.

The desiderata for policy representation in DRL includes: 1. The strong expressiveness of the function class is found to be critical for modeling multi-modal data distribution in offline RL (Wang et al., 2022) or imitation learning (IL) (Chi et al., 2023); 2. Differentiability of the model is usually required for ease of optimization with stochastic gradient descent; 3. Computational and time efficiency for sampling can be essential for RL agents learning from interactions with environments. Previous works with action diffusion models (i.e., diffusion policy) testify the expressiveness of diffusion models for multi-modal action distributions (Wang et al., 2022; Chi et al., 2023; Hansen-Estruch et al., 2023; Janner et al., 2022; Ajay et al., 2022). Although GMM and VAE also capture multi-modality, diffusion models with large sampling steps are found to be more expressive for IL and offline RL scenarios (Wang et al., 2022; Chi et al., 2023). However, it is known that the diffusion model with progressive denoising over a large number of steps can lead to slow sampling speed. The action inference can be a critical bottleneck for online RL heavily depends on sampling from environments. A direct usage of diffusion policies for online settings with policy gradient for optimization requires backpropagating through the diffusion networks for the number of sampling steps, which is not scalable for its large time consumption and memory occupancy. Consistency models (Song et al., 2023) based on probability flow ordinary differential equation (ODE) is proposed as a rescue with comparable performances as diffusion models but much less computational time, which allows few-step generation process thus significantly reduce the time consumption at inference stage.

This paper takes the first step adapting the consistency model—an expressive yet efficient generative model—as policy representation for DRL. The consistency policy is embedded in both behavioral

cloning (BC) method and an actor-critic (AC) algorithm, namely Consistency-BC and Consistency-AC. Experimental evaluation includes three typical RL settings: offline, offline-to-online and online. Policies with two generative models—diffusion model and consistency model—are thoroughly compared in all three settings on D4RL dataset (Fu et al., 2020). For offline RL, we propose a new loss scaling for stabilizing the training process of consistency policy with policy regularization, and demonstrate the expressiveness of two generative policy models. This is illustrated by showing BC with an expressive model like diffusion or consistency provides fairly good policies outperforming some previous offline RL methods. The performances are further improved by leveraging the actor-critic style algorithm with necessary policy regularization to avoid generating out-of-distribution actions. The fast sampling process of the consistency policy not only helps to reduce the training time, *e.g.*, by 43% for offline BC, but more importantly, improves the time efficiency for online interaction in the environments by accelerating action inference. For offline-to-online setting with initialized models trained on offline dataset and online setting with learning from scratch, the consistency policy shows comparable or even higher performances than the diffusion policy in some tasks, using significantly shorter wall-clock time for training and inference. The source code is available 1.

2 RELATED WORKS

Offline and Offline-to-Online RL. The *offline* RL is the problem of policy optimization with a fixed dataset. It is well known for suffering from the value overestimation problem for out-of-distribution states and actions from the dataset. Existing methods for solving this issue fall into categories of (1) explicitly constraining the learning policy with offline data using batch constraining, behavior cloning (BC) or divergence constraints (e.g., Kullback-Leibler, maximum mean discrepancy), including algorithms Batch-Constrained deep Q-learning (BCQ) (Fujimoto et al., 2019), TD3+BC (Fujimoto & Gu, 2021), Onestep RL (Brandfonbrener et al., 2021), Advantage Weighted Actor-Critic (AWAC) (Nair et al., 2020), Bootstrapping Error Accumulation Reduction (BEAR) (Kumar et al., 2019), BRAC (Wu et al., 2019), Diffusion Q-learning (Diffusion QL) (Wang et al., 2022), Extreme Q-learning (X-QL) (Garg et al., 2023) and Actor-Restricted Q-learning (ARQ) (Goo & Niekum, 2022), or (2) implicit regularization with pessimistic value estimation, like Conservative Q-learning (CQL) (Kumar et al., 2020), Random Ensemble Mixture (REM) (Agarwal et al., 2020), Implicit Q-learning (IQL) (Kostrikov et al., 2021), Implicit Diffusion Q-learning (IDQL) Hansen-Estruch et al. (2023), Model-based Offline Policy Optimization (MOPO) (Yu et al., 2020), etc. MoRel (Kidambi et al., 2020) is a model-based offline RL algorithm constructing pessimistic MDP for learning conservative policies, which does not clearly fall into above two categories.

Offline-to-online RL usually suffers from a catastrophic degraded performance at initial online training stage, due to the distribution shift of training samples. Previous research has studied online fine-tuning with offline data or pre-trained policies, including Hybrid Q learning (Song et al., 2022), RLPD (Ball et al., 2023), Cal-QL (Nakamoto et al., 2023), Action-free Guide (Zhu et al., 2023), Actor-Critic Alignment (ACA) (Yu & Zhang, 2023) and Lee et al. (2022).

Score-based Generative Model for RL. For policy representation in RL, recent work also uses Denoising Diffusion Probabilistic Models (DDPM) (Ho et al., 2020; Song et al., 2020), which we loosely refer to as the diffusion model (original diffusion model traces back to Sohl-Dickstein et al. (2015)) in this paper, to capture the multi-modal distributions in offline dataset. Diffusion QL (Wang et al., 2022) uses diffusion model for policy representation in the Q-learning+BC approach. Implicit Diffusion Q-learning (IDQL) (Hansen-Estruch et al., 2023) is a variant of IQL using diffusion policy. Diffusion policies (Chi et al., 2023) applies diffusion models for policy representation under imitation learning settings in robotics domain. Diffuser (Janner et al., 2022) and Decision Diffuser (Ajay et al., 2022) combines decision transformer architecture with diffusion models for model-based reinforcement learning from offline dataset. Diffusion policies are also used for goal-conditioned imitation learning (Reuss et al., 2023) and human behavior imitation (Pearce et al., 2023). Q-guided Policy Optimization (QGPO) (Lu et al., 2023) proposes a new formulation for intermediate guidance in diffusion sampling process. Latent Diffusion-Constrained Q-Learning (LDCQ) (Venkatraman et al., 2023) proposes to apply latent diffusion model with a batch-constrained Q value to handle the stitching issue and the extrapolation errors for offline dataset.

¹https://github.com/quantumiracle/Consistency_Model_For_Reinforcement_Learning

3 PRELIMINARIES

3.1 OFFLINE AND ONLINE RL

For RL, we define a Markov decision process $(\mathcal{S},\mathcal{A},R,\mathcal{T},\rho_0,\gamma)$, where \mathcal{S} is the state space, \mathcal{A} is the action space, $R(s,a):\mathcal{S}\times\mathcal{A}\to\mathbb{R}$ is the reward function, $\mathcal{T}(s'|s,a):\mathcal{S}\times\mathcal{A}\to\mathrm{Pr}(\mathcal{S})$ is the stochastic transition function, $\rho_0(s_0):\mathcal{S}\to\mathrm{Pr}(\mathcal{S})$ is the initial state distribution, and $\gamma\in[0,1]$ is the discount factor for value estimation. A stochastic policy $\pi(a|s):\mathcal{S}\to\mathrm{Pr}(\mathcal{A})$ determines the action $a\in\mathcal{A}$ for the agent to take given its current state $s\in\mathcal{S}$, and the optimization objective for the policy is its discounted cumulative reward: $\mathbb{E}_{\pi}[\sum_{t=0}^{\infty}\gamma^t r(s_t,a_t)]$. For offline RL, there exist a dataset $\mathcal{D}=\{(s,a,r,s',\mathsf{done})\}$ collected with some behavior policies π^b , and the current policy π is set to be optimized with \mathcal{D} . For online RL, the agent is allowed collect samples through interacting with the environment to compose an online training dataset $\tilde{\mathcal{D}}$ for optimizing its policy. We consider parameterized policy representation as π_{θ} .

3.2 Consistency Model

The diffusion model (Ho et al., 2020; Song et al., 2020) solves the multi-modal distribution matching problem with a stochastic differential equation (SDE), while the consistency model (Song et al., 2023) solves an equivalent probability flow ordinary differential equation (ODE): $\frac{d\mathbf{x}_{\tau}}{d\tau} = -\tau \nabla \log p_{\tau}(\mathbf{x}) \text{ with } p_{\tau}(\mathbf{x}) = p_{\text{data}}(\mathbf{x}) \otimes \mathcal{N}(\mathbf{0}, \tau^2 \mathbf{I}) \text{ for time period } \tau \in [0, T], \text{ where } p_{\text{data}}(\mathbf{x}) \text{ is the data distribution. The reverse process along the solution trajectory } \{\hat{\mathbf{x}}_{\tau}\}_{\tau \in [\epsilon, T]} \text{ of this ODE is the data generation process from initial random samples } \hat{\mathbf{x}}_T \sim \mathcal{N}(\mathbf{0}, T^2 \mathbf{I}), \text{ with } \epsilon \text{ as a small constant close to 0 for handling numerical problem at the boundary. For speeding up the sampling process from a diffusion model, consistency model shrinks the required number of sampling steps to a much smaller value than the diffusion model, without hurting the model generation performance much. Specifically, it approximates a parameterized consistency function <math>f_{\theta}: (\mathbf{x}_{\tau}, \tau) \to \mathbf{x}_{\epsilon}$, which is defined as a map from the noisy sample \mathbf{x}_{τ} at step τ back to the original sample \mathbf{x}_{ϵ} , instead of applying a step-by-step denoising function $p_{\theta}(\mathbf{x}_{\tau-1}|\mathbf{x}_{\tau})$ as the reverse diffusion process in diffusion model. The training and inference details of consistency model refer to Appendix B. For modeling the conditional distribution with condition variable c, the consistency function is changed to be $f_{\theta}(c,\mathbf{x}_{\tau},\tau)$, which is sightly different from original consistency model.

4 CONSISTENCY MODEL AS RL POLICY

The consistency model as policy representation in RL can be formulated in the following way. To map the consistency model to a policy in MDP, we set:

$$c \triangleq s, \quad \mathbf{x} \triangleq a, \quad p_{\text{data}}(\mathbf{x}) \triangleq p_{\mathcal{D}}(a|s), \quad \pi_{\theta}(s) \triangleq \text{Consistency_Inference}(s; f_{\theta}) \tag{1}$$

where $p_{\mathcal{D}}(a|s)$ is the action-state conditional distribution from offline dataset \mathcal{D} .

Consistency Action Inference. By setting the condition variable c as state s and generated variable x as action a, the consistency function f_{θ} can be used for generating actions from states following the conditional distribution of the dataset, *i.e.*, a behavior RL policy. The parameterized policy π_{θ} is defined implicitly in terms of f_{θ} , with which an action a conditioned on state s can be generated following the Consistency_Inference as Alg. 1 with predetermined $\{\tau_n|n\in[N]\}$ sequence. During the inference process, a trained consistency model $f_{\theta}(s,\hat{a}_{\tau_n},\tau_n)$ iteratively predicts denoised samples from the noisy inputs $\hat{a}_{\tau_n} = a + \sqrt{\tau_n^2 - \epsilon^2}z$ along the probability flow ODE trajectory at step $n \in [N]$, with Gaussian noise $z \sim \mathcal{N}(\mathbf{0},\mathbf{I})$. $\{\tau_n|n\in[N]\}$ is a sub-sequence of time points on a certain time period $[\epsilon,T]$ with $\tau_1=\epsilon,\tau_N=T$. For inference, the sub-sequence is a linspace of $[\epsilon,T]$ with (N-1) sub-intervals. A single-step version of Consistency_Inference can be achieved by just set $\{\tau_n|n=0,1\}=\{\epsilon,T\}$. Notice that T here is the time horizon for denoising process in the consistency model instead of the episode length of the sample trajectory.

Consistency Behavior Cloning. With the offline dataset \mathcal{D} , the conditional consistency model as policy can be trained with loss by adapting the original (Song et al., 2023):

$$\mathcal{L}_{c}(\theta) = \mathbb{E}_{n \sim \mathcal{U}(1, N-1), (s, a) \sim \mathcal{D}, z \sim \mathcal{N}(\mathbf{0}, \mathbf{I})} \left[\lambda(\tau_{n}) d \left(f_{\theta}(s, a_{\tau_{n+1}}, \tau_{n+1}), f_{\theta \tau}(s, a_{\tau_{n}}, \tau_{n}) \right) \right]$$
(2)

where $\lambda(\cdot)$ is a step-dependent weight function, $a_{\tau_n}=a+\tau_n z$ and $d(\cdot,\cdot)$ is the distance metric. $f_{\theta\tau}$ is exponential moving average of f_{θ} for stabilizing the target estimation in training. In classical actor-critic algorithm, there exists the same delayed update of the policy network $\pi_{\theta\tau}$ (i.e., $f_{\theta\tau}$) for estimating target Q-values, which is set to coincide with the target in estimating the consistency loss. The setting for τ_n is detailed in Appendix B. Pseudo-code of Consistency BC refers to Alg. 2.

Algorithm 1 Consistency Action Inference

```
\begin{array}{l} \textbf{Input}\, s, f_{\theta}, N, \{\tau_n\}_{n \in [N]} \\ \textbf{Initial}\, a \leftarrow f_{\theta}(s, \hat{a}_T, T), \hat{a}_T \sim \mathcal{N}(\mathbf{0}, T^2\mathbf{I}) \\ \textbf{for}\, n = N-1 \text{ to } 2 \, \textbf{do} \\ \qquad \hat{a}_{\tau_n} \leftarrow a + \sqrt{\tau_n^2 - \epsilon^2} z, z \sim \mathcal{N}(\mathbf{0}, \mathbf{I}) \\ \qquad a \leftarrow f_{\theta}(s, \hat{a}_{\tau_n}, \tau_n) \\ \textbf{end for} \\ \textbf{return}\, a \end{array}
```

Algorithm 2 Consistency Behavior Cloning

```
Input offline dataset \mathcal{D}
Initialize consistency policy \pi_{\theta}, target \theta^{\intercal} \leftarrow \theta
for iterations k = 1, ..., K do

Update policy \pi_{\theta} (with model f_{\theta}) using loss \mathcal{L}_c(\theta) as Eq. 2;

Update target: \theta^{\intercal} \leftarrow \alpha \theta^{\intercal} + (1 - \alpha)\theta
end for
```

Algorithm 3 Offline Consistency Actor-Critic

```
Input offline dataset \mathcal{D}
Initialize consistency policy network \pi_{\theta}, critic
networks Q_{\phi_1}, Q_{\phi_2}
Initialize target network parameters: \theta^{\intercal} \leftarrow \theta,
\phi_1^{\mathsf{T}} \leftarrow \phi_1, \phi_2^{\mathsf{T}} \leftarrow \phi_2
for policy training iterations k = 1,...,K do
      Sample minibatch \mathcal{B} = \{(s, a, r, s')\} \subseteq \mathcal{D};
      % Q-value Update
      Update Q_{\phi_1}, Q_{\phi_2} with Eq. 3;
      % Policy Update
      Update policy \pi_{\theta} (with model f_{\theta}) via Eq. 4;
      % Target Update
      Update target: \theta^\intercal \leftarrow \alpha \theta^\intercal + (1 - \alpha)\theta, \phi_i^\intercal \leftarrow
\alpha \phi_i^{\mathsf{T}} + (1 - \alpha) \phi_i, i \in \{1, 2\};
end for
return \pi_{\theta}, Q_{\phi_1}, Q_{\phi_2}
```

Consistency Actor-Critic. As as estimation of the state-action value of current policy, the parameterized $Q_{\phi}(s,a)$ function can be learned with the double Q-learning loss (Fujimoto et al., 2018) with batched data $\mathcal{B} \subset \mathcal{D}$:

$$\mathcal{L}(\phi) = \mathbb{E}_{(s,a,s')\sim\mathcal{B},a'\sim\pi_{\theta^{\mathsf{T}}}(\cdot|s')} \left[\left(\left(r(s,a) + \gamma \min_{i\in\{1,2\}} Q_{\phi_i^{\mathsf{T}}}(s',a') \right) - Q_{\phi_i}(s,a) \right)^2 \right]$$
(3)

with $Q_{\phi_i^\intercal}$ as a delayed update of $Q_{\phi_i}, i \in \{1,2\}$ for stabilizing training.

The regularized policy π_{θ} on offline dataset is learned with a combination of policy gradient through maximizing the expected $Q_{\phi}(s,a)$ function and a behavior cloning regularization with consistency loss $\mathcal{L}_{c}(\theta)$:

$$\mathcal{L}(\theta) = \mathcal{L}_c(\theta) + \eta \mathcal{L}_q(\theta) \tag{4}$$

where
$$\mathcal{L}_q(\theta) = -\mathbb{E}_{s \sim \mathcal{B}, a \sim \pi_{\theta}(s)} [Q_{\phi}(s, a)]$$
 (5)

where $a \sim \pi_{\theta}(s)$ is action inference from the consistency policy as Alg.1. It can be noticed that the actions generated with N denoising steps will produce the policy gradients through the $Q_{\phi}(s,a)$ in above equation, thus it also backpropagates through f_{θ} for N times in the gradient descent procedure, which can lead to additional time consumption apart from the multi-step model inference. Therefore, reducing the denoising steps N can be critical for the speed of this type of models as RL policies. The consistency actor-critic (Consistency-AC) algorithm is provided in pseudo-code Alg. 3.

Loss Scaling. The consistency loss as Eq. 2 matches the denoised predictions from two consecutive timesteps τ_n and τ_{n+1} . Due to the usage of N(k) schedule (detailed in Appendix B), their difference $|\tau_{n+1}-\tau_n|$ decreases as the training iteration k increases (thus N(k) also increases), which allows the consistency model to have a coarse-to-fine matching process across different time scales. This also leads to a decreasing loss value $\mathcal{L}(\theta;k)$ as k increases from 1 to K since the predictions from smaller time intervals are easier to match. Actually, the loss $\mathcal{L}_c(\theta)$ changes drastically across several magnitudes within an epoch, which leads to severe imbalance with the second loss term $\mathcal{L}_q(\theta)$ in Eq. 4. The coefficient η is a constant hyperparameter independent of k, so it cannot help to alleviate this issue. Although original consistency model applies $\lambda(\tau_n) \equiv 1$ for image generation, we empirically find that in offline RL this imbalance of two loss terms can hurt the effect of policy regularization in some tasks, as evidenced by ablation studies in Sec. 5.2. To solve this issue, we propose a k-dependent weighting mechanism to balance the values of two loss terms. This is found to improve the performances of this policy regularization method with consistency model on offline RL. Specifically, $\lambda(\cdot)$ in Eq. 2 is chosen to be: $\lambda(\tau_n,\tau_{n+1};k) = \frac{\xi}{|\tau_{n+1}(k)-\tau_n(k)|}$ where ξ is set according to tasks (or absorbed in η). The denominator captures the loss scale at iteration k conveniently.

5 EXPERIMENTAL EVALUATION

To evaluate the expressiveness and computational efficiency of the proposed consistency policy and corresponding algorithms, we conduct experiments on four task suites (Gym, AntMaze, Adroit, Kitchen) in

D4RL benchmarks under three canonical RL settings: offline (Sec. 5.1), Sec. 5.2), offline-to-online and online (Sec. 5.3). It is known that the D4RL offline dataset can exhibit multi-modality since the samples may be collected with a mixture of polices or along various sub-optimal trajectories, which makes the expressiveness of policy representation critical (Fu et al., 2020; Wang et al., 2022). For offline RL, the generative models as policies are evaluated with both behavior cloning (Consistency-BC, Diffusion-BC) and actor-critic type (Consistency-AC, Diffusion-QL) algorithms, in terms of both performances and computational time. The Diffusion-QL is also an actor-critic algorithm though with name QL. Variants of Consistency-AC are compared as ablation studies and the best performances are reported. For offline-to-online and online RL settings, the learning curves and final results are compared for different methods. For evaluation, each model is evaluated over 10 episodes for Gym tasks and 100 episodes for other tasks, following the settings in previous work (Wang et al., 2022). By default, the consistency policy applies the number of denoising steps N=2 with a saturated performances on most of D4RL tasks, while diffusion policy uses N=5 (Wang et al., 2022). Effects of different choices of N are discussed in Sec. 5.2.

5.1 OFFLINE RL: BEHAVIOR CLONING WITH EXPRESSIVE POLICY REPRESENTATION

Empirical finding 1: By behavior cloning alone (without any RL component), using an expressive policy representation with multi-modality like the consistency or diffusion model achieves performances comparable to many existing popular offline RL methods. Learning consistency policy requires much less computation than learning diffusion policy.

The proposed method **Consistency-BC** follows Alg. 2 with consistency policy for behavior cloning, and **Diffusion-BC** is by replacing the policy representation with a diffusion model and replace the policy loss with the diffusion model training loss $\mathcal{L}_d(\theta)$ as specified in paper (Wang et al., 2022). Results for classic BC with Gaussian policies and previous offline RL baselines, including AWAC (Nair et al., 2020), Diffuser (Janner et al., 2022), MoRel (Kidambi et al., 2020), Onestep RL (Brandfonbrener et al., 2021), TD3+BC (Fujimoto & Gu, 2021), Decision Transformer (DT) (Chen et al., 2021), BCQ (Fujimoto et al., 2019), BEAR (Kumar et al., 2019), BRAC (Wu et al., 2019) and REM (Agarwal et al., 2020), are adopted from previous paper (Wang et al., 2022). SAC (Haarnoja et al., 2018) is the

Table 1: The average scores of vanilla BC (with Gaussian), Consistency-BC, Diffusion-BC and several offline RL baselines on D4RL Gym, AntMaze, Adroit, and Kitchen tasks are shown. For Consistency-BC and Diffusion-BC, each cell has two values: one for offline model selection and another (in brackets) for online model selection. Each result is averaged over five random seeds with standard deviations reported. The bold values are the highest among each row.

Gym Tasks	BC	Consistency-BC	Diffusion-BC	AWAC	Diffuser	MoRel	Onestep RL	TD3+BC	DT
halfcheetah-m	42.6	$31.0\pm0.4(46.2\pm0.4)$	$45.4\pm1.8(46.3\pm0.2)$	43.5	44.2	42.1	48.4	48.3	42.6
hopper-m	52.9	$71.7 \pm 8.0 (78.3 \pm 2.6)$	$65.3 \pm 5.8 (71.1 \pm 5.5)$	57.0	58.5	95.4	59.6	59.3	67.6
walker2d-m	75.3	$83.1\pm0.3(84.1\pm0.3)$	$81.2 \pm 1.7 (84.3 \pm 0.5)$	72.4	79.7	77.8	81.8	83.7	74.0
halfcheetah-mr	36.6	$34.4 \pm 5.3 (45.4 \pm 0.7)$	$41.7\pm0.4(44.1\pm0.3)$	40.5	42.2	40.2	38.1	44.6	36.6
hopper-mr	18.1	99.7 $\pm 0.5 (100.4 \pm 0.6)$	$67.9 \pm 28.1 (99.1 \pm 2.3)$	37.2	96.8	93.6	97.5	60.9	82.7
walker2d-mr	26.0	$73.3 \pm 5.7 (80.8 \pm 2.4)$	$77.5 \pm 4.7 (80.8 \pm 4.5)$	27.0	61.2	49.8	49.5	81.8	66.6
halfcheetah-me	55.2	$32.7 \pm 1.2 (39.6 \pm 3.4)$	$90.8 \pm 1.1 (93.5 \pm 0.4)$	42.8	79.8	53.3	93.4	90.7	86.8
hopper-me	52.5	$90.6 \pm 9.3 (96.8 \pm 4.6)$	$107.6 \pm 4.3 (111.7 \pm 0.3)$	55.8	107.2	108.7	103.3	98.0	107.6
walker2d-me	107.5	$110.4\pm0.7(111.6\pm0.7)$	$108.9\pm0.6(110.5\pm0.5)$	74.5	108.4	95.6	113.0	110.1	108.1
Average	51.9	69.7 (75.9)	76.3 (82.4)	50.1	75.3	72.9	76.1	75.3	74.7
AntMaze Tasks	BC	Consistency-BC	Diffusion-BC	AWAC	BCQ	BEAR	Onestep RL	TD3+BC	DT
antmaze-u	54.6	$75.8 \pm 4.0 (87.0 \pm 4.5)$	$71.8\pm8.2(76.8\pm3.9)$	56.7	78.9	73.0	64.3	78.6	59.2
antmaze-ud	45.6	77.6 ± 6.3 (82.4 ± 3.4)	$61.2\pm9.4(78.8\pm7.0)$	49.3	55.0	61.0	60.7	71.4	53.0
antmaze-mp	0.0	56.8 \pm 30.1 (71.6 \pm 14.5)	$43.4 \pm 37.8 (56.8 \pm 34.5)$	0.0	0.0	0.0	0.3	10.6	0.0
antmaze-md	0.0	$31.6 \!\pm\! 22.4 (66.0 \!\pm\! 6.5)$	$29.8 \pm 36.3 (69.4 \pm 12.3)$	0.7	0.0	8.0	0.0	3.0	0.0
antmaze-lp	0.0	$10.2 \pm 4.6 (15.0 \pm 3.8)$	$14.6 \!\pm\! 11.2 (22.4 \!\pm\! 5.8)$	0.0	6.7	0.0	0.0	0.2	0.0
antmaze-ld	0.0	$12.8\pm8.2(19.8\pm4.0)$	$26.6 \!\pm\! 10.7 (33.0 \!\pm\! 8.2)$	1.0	2.2	0.0	0.0	0.0	0.0
Average	16.7	44.1 (57.0)	41.2 (53.3)	18.0	23.8	23.7	20.9	27.3	18.7
Adroit Tasks	BC	Consistency-BC	Diffusion-BC	SAC	BCQ	BEAR	BRAC-p	BRAC-v	REM
pen-human-v1	25.8	$52.4 \pm 13.7 (63.7 \pm 7.4)$	$61.1 \pm 5.9 (66.7 \pm 4.9)$	4.3	68.9	-1.0	8.1	0.6	5.4
pen-cloned-v1	38.3	$33.4{\pm}6.0(51.9{\pm}6.6)$	$57.6 \!\pm\! 9.5 (62.7 \!\pm\! 6.1)$	-0.8	44.0	26.5	1.6	-2.5	-1.0
Average	32.1	42.9 (57.8)	59.4 (64.7)	1.8	56.5	12.8	4.9	-1.0	2.2
Kitchen Tasks	BC	Consistency-BC	Diffusion-BC	SAC	BCQ	BEAR	BRAC-p	BRAC-v	AWR
kitchen-c	33.8	$45.2\pm5.0(50.9\pm3.6)$	76.5 ±8.9 (87.3±6.8)	15.0	8.1	0.0	0.0	0.0	0.0
kitchen-p	33.8	$22.6 \pm 3.8 (23.8 \pm 2.8)$	$50.3 \!\pm\! 3.0 (52.9 \!\pm\! 1.6)$	0.0	18.9	13.1	0.0	0.0	15.4
kitchen-m	47.5	$23.5\!\pm\!1.8(24.3\!\pm\!1.3)$	$56.5 \!\pm\! 6.6 (64.7 \!\pm\! 4.6)$	2.5	8.1	47.2	0.0	0.0	10.6
Average	38.4	30.4 (33.0)	61.1	5.8	11.7	20.1	0.0	0.0	8.7

algorithm used for collecting data in D4RL Gym tasks. Detailed hyperparameters for Consistency-BC and Diffusion-BC refer to Appendix C.1.

Results from Tab. 1 show the advantage of using multi-modal policy representation for offline RL even only with the BC method. For reference purpose, the values in the brackets allow for online evaluation to achieve the best model selection from the set of trained models, which serve as the maximal possible values for the standard offline selection without leveraging online evaluation. Compared with vanilla BC using the Gaussian distribution for policies, Consistency-BC with multi-modality outperforms it on 14/20 tasks, and Diffusion-BC has better or equivalent performance as BC



Figure 1: Average training time (seconds per epoch) for Consistency-BC and Diffusion-BC across tasks.

for 20/20 tasks. Through leveraging multi-modal representation in BC, the improvement of normalized scores averaged over tasks is significant, and this is mainly caused by the multi-modality within the offline dataset by mixing over policies. Moreover, compared with previous offline RL baselines, which do not just apply BC, the Consistency-BC and Diffusion-BC show comparable performances, and even superior performances for tasks like walker2d-medium-v2, hopper-medium-replay-v2, walker2d-medium-replay-v2, walker2d-medium-expert-v2 in Gym tasks, most of AntMaze, Adroit and Kitchen tasks. The consistency policy is slightly less expressive than the diffusion policy, which is within our expectation due to its heavy reduction on the sampling steps. However, the consistency policy shows higher computational efficiency than diffusion policy as compared in Fig. 1, with an average reduction of 42.97% computational time across 20 tasks. Detailed computational time for each task is provided in Appendix C.2 Tab. 6.

5.2 OFFLINE RL: CONSISTENCY ACTOR-CRITIC

Table 2: The performance of Consistency-AC and SOTA baselines on D4RL Gym, AntMaze, Adroit and Kitchen tasks for offline RL setting. For Consistency-AC and Diffusion-QL, each cell has two values: one for offline model selection and another (in brackets) for online model selection. The bold values are the highest among each row.

Tasks	CQL	IQL	ℋ-QL	ARQ	IDQL-A	Diffusion-QL	Consistency-AC
halfcheetah-m	44.0	47.4	48.3	45 ± 0.3	51.0	$51.1 \pm 0.5 (51.5 \pm 0.3)$	69.1 \pm 0.7 (71.9 \pm 0.8)
hopper-m	58.5	66.3	74.2	61 ± 0.4	65.4	$\textbf{90.5} \pm 4.6 (96.6 \pm 3.4)$	$80.7 \pm 10.5 (99.7 \pm 2.3)$
walker2d-m	72.5	78.3	84.2	81 ± 0.7	82.5	$87.0 \pm 0.9 (87.3 \pm 0.5)$	$83.1 \pm 0.3 (84.1 \pm 0.3)$
halfcheetah-mr	45.5	44.2	45.2	42 ± 0.3	45.9	$47.8 \pm 0.3 (48.3 \pm 0.2)$	58.7 ±3.9 (62.7 ±0.6)
hopper-mr	95.0	94.7	100.7	81 ± 24.2	92.1	$\textbf{101.3} \pm 0.6 (102.0 \pm 0.4)$	$99.7 \pm 0.5 (100.4 \pm 0.6)$
walker2d-mr	77.2	73.9	82.2	66 ± 7.0	85.1	$\textbf{95.5} \pm 1.5 \ (98.0 \pm 0.5)$	$79.5 \pm 3.6 (83.0 \pm 1.5)$
halfcheetah-me	91.6	86.7	94.2	91 ± 0.7	95.9	$\textbf{96.8} \pm 0.3~(97.2 \pm 0.4)$	$84.3 \pm 4.1 (89.2 \pm 3.3)$
hopper-me	105.4	91.5	111.2	110 ± 0.9	108.6	$111.1 \pm 1.3 (112.3 \pm 0.8)$	$100.4 \pm 3.5 (106.0 \pm 1.3)$
walker2d-me	108.8	109.6	112.7	109 ± 0.5	112.7	$110.1 \pm 0.3 (111.2 \pm 0.9)$	$110.4 \pm 0.7 (111.6 \pm 0.7)$
Average	77.6	77.0	83.7	76.2	82.1	87.9 (89.3)	85.1 (89.8)
antmaze-u	74.0	87.5	93.8	97 ± 0.8	94.0	$93.4 \pm 3.4 (96.0 \pm 3.3)$	$75.8 \pm 1.6 (85.6 \pm 3.9)$
antmaze-ud	84.0	62.2	82.0	62 ± 12.1	80.2	$66.2 \pm 8.6 (84.0 \pm 10.1)$	$77.6 \pm 6.3 (82.4 \pm 3.4)$
antmaze-mp	61.2	71.2	76.0	80 ± 8.3	84.5	$76.6 \pm 10.8 (79.8 \pm 8.7)$	$56.8 \pm 30.1 (71.6 \pm 14.5)$
Average	73.1	73.6	83.9	79.7	86.2	78.7 (86.6)	70.1 (79.9)
pen-human-v1	35.2	71.5	-	$45 \pm 5.2 (v0)$	-	72.8 ± 9.6 (75.7 ± 9.0)	$63.4 \pm 7.7 (67.9 \pm 5.3)$
pen-cloned-v1	27.2	37.3	-	$50\pm7.1~(v0)$	-	$\textbf{57.3} \pm 11.9 (60.8 \pm 11.8)$	$50.1 \pm 2.2 (53.7 \pm 3.4)$
Average	31.2	54.4	-	47.5	-	65.1 (68.3)	56.8 (60.8)
kitchen-c	43.8	62.5	82.4	37 ± 14.2	-	84.0 ± 7.4 (84.5 ± 6.1)	$51.9 \pm 6.0 (67.6 \pm 2.7)$
kitchen-p	49.8	46.3	73.7	50 ± 5.0	-	$60.5 \pm 6.9 (63.7 \pm 5.2)$	$38.2 \pm 1.8 (39.8 \pm 1.6)$
kitchen-m	51.0	51.0	62.5	39 ± 9.4	-	$\textbf{62.6} \pm 5.1 \ (66.6 \pm 3.3)$	$45.8 \pm 1.5 (46.7 \pm 0.9)$
Average	48.2	53.3	72.9	42.0	-	69.0 (71.6)	45.3 (51.4)
Total Average	66.2	69.6	-	67.4	-	80.3 (83.2)	72.1 (77.9)

Empirical finding 2: Replacing diffusion model with consistency model in TD3-BC type algorithm for offline RL will lead to speed up of model training and inference, with slightly worse performances while still outperforming some other baselines.

For offline RL, the proposed method **Consistency-AC** follows Alg. 3 with consistency model for policy representation, and the consistency policy is embedded in an actor-critic algorithm with BC policy regularization to avoid generating out-of-distribution actions. Results for previous baselines, including CQL (Kumar et al., 2020), IQL (Kostrikov et al., 2021), \mathcal{X} -QL (Garg et al., 2023), ARQ (Goo & Niekum, 2022), IDQL-A (Hansen-Estruch et al., 2023) and Diffusion-QL (Wang et al., 2022) are adopted from results reported in corresponding papers. Detailed hyperparameters for Consistency-AC and Diffusion-QL refer to Appendix C.1.

Results from Tab. 2 show the average normalized scores of different methods across five random seeds, with standard deviations reported for Diffusion-QL and Consistency-AC. The results in Tab. 2 are directly comparable with the results in Tab. 1 since they follow the same offline RL setting.

Tab. 2 shows that although Consistency-AC achieves a slightly lower average score (72.1) than Diffusion-QL (80.3), it outperforms the other baselines in most of the tasks, like Gym and Adroit. The AntMaze tasks are found to be hard for the Consistency-AC method, we conjecture that this is potentially caused by the sparse reward signals (as evidenced by Appendix A Fig. 5) in dataset, which makes the difficulty of Q-learning become more of a bottleneck than modeling the multi-modal distributions with behavior cloning. The conservativeness of the Q-value estimation might be important but orthogonal to the proposed consistency policy. Considering the reduction of denoising steps in the training and inference stages of Consistency-AC, it can be regarded as a trade-off between the computational efficiency and the approximation accuracy of multi-modal distribution, which will be discussed as following.

Method	N	Training Time (s per epoch)	Inference Time (ms per sample)	Avg. Norm Score
	50	206.44±16.70	30.65±2.10	-
	20	108.65±2.85	13.04 ± 0.90	$109.2 \pm 1.1 (111.1 \pm 1.9)$
Diffusion-QL	10	76.54 ± 10.74	6.87 ± 0.55	$108.6 \pm 0.6 (112.5 \pm 0.2)$
Dillusion-QL	5	57.06 ± 19.16	3.76 ± 0.29	$108.2 \pm 5.6 (112.3 \pm 0.2)$
	2	31.59 ± 10.32	1.96 ± 0.10	$53.6 \pm 16.6 (103.5 \pm 10.0)$
	1	30.23 ± 8.75	1.37 ± 0.09	$2.8\pm1.5(13.1\pm12.5)$
	50	150.84 ± 31.02	26.50 ± 1.92	-
	20	76.22 ± 9.92	11.12 ± 0.77	$101.3 \pm 6.3 (107.3 \pm 0.2)$
Consistency-AC	10	54.04 ± 4.43	5.95 ± 0.44	$98.4 \pm 4.3 (107.1 \pm 4.0)$
Consistency-AC	5	40.79 ± 2.79	3.39 ± 0.29	$101.4 \pm 4.7 (110.1 \pm 1.6)$
	2	31.94 ± 1.55	1.84 ± 0.21	$102.4 \pm 3.0 (106.2 \pm 1.6)$
	1	28.51 ± 1.78	1.23 ± 0.11	$6.2 \pm 5.4 (19.1 \pm 9.3)$

Table 3: Comparison of computational time for two methods with different denoising steps N on the task *hopper-medium-expert-v2*. The gray lines apply default N values for two models.

Computational Time. To evaluate the computational efficiency of Consistency-AC and Diffusion-QL with different denoising steps N, we conduct experiments for evaluating the training and inference time for $N \in \{1,2,5,10,20,50\}$ on the hoppermedium-expert-v2 environment. As generative models based on probability flow, both the consistency model and the diffusion model require the computational time directly dependent on the number of denoising steps N, and consistency model (Song et al., 2023) by design requires a smaller number of steps for achieving similar generative performances as the diffusion model. The results are summarized in Tab. 3 for both the training time (seconds per epoch) and the inference time

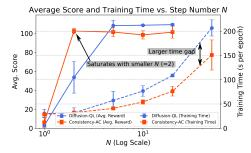


Figure 2: The average normalized scores and training time versus N for two models on *hopper-medium-expert*.

(milliseconds per sample) with the model training using different denoising steps N, as well as the average normalized scores for models trained after 2000 epochs with each N. Each cell contains the mean and standard deviation over five random seeds. Consistency-AC saturates its performance with only N=2 while Diffusion-QL saturates at N=5, which consumes about $1.786\times$ more training time

while yielding a slightly better performance $(1.057\times)$. The "-" in the table with N=50 indicates a missing value of the average score due to exceeding the limited time (72 hours) for the job. Moreover, as shown in Fig. 2, Consistency-AC has better scaling laws than Diffusion-QL for both training and inference in time consumption with increasing N, which is further testified by the linear fitting results in Appendix. C.2 Fig. 6.

Ablation Studies. Hansen-Estruch et al. (2023) proposes to use residual networks with layer normalization for network parameterization in diffusion policy, namely LN-Resnet, which is also tested for consistency policy in our experiments. As an ablation study, we compare different variants of Consistency-AC for offline RL setting, including (1) Consistency-BC by setting $\eta = 0$ and without using loss scaling ($\lambda(\tau_n) \equiv 1$ in Eq. 2); (2) only without loss scaling; (3) the standard setting with multi-layer perceptrons (MLP) networks for the parameterization of f_{θ} ; (4) the LN-Resnet parameterization of f_{θ} . These variants can be regarded as various hyperparameters or training settings for the proposed Consistency-AC algorithm, and the reported results in Tab. 2 are the best choices among these variants. The comparison results for four variants across four task domains are summarized in Fig. 3. Detailed results for this ablation study are shown in Appendix C.3. We find that LN-Resnet does not consistently improve over MLP across tasks for the consistency model but benefits mainly for the Adroit tasks. Without loss scaling, the performance degrades significantly (by 37.8% on average) for most tasks, although for some specific tasks (e.g., AntMaze) it may improve the performance a bit without loss scaling. For most tasks except for AntMaze, Consistency-BC cannot achieve the best performances and the Q-learning loss $\mathcal{L}_{q}(\theta)$ (as Eq. 5) with proper scaling helps to further improve the scores.

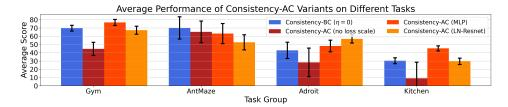


Figure 3: Comparison of variants of Consistency-AC across tasks in offline RL setting.

5.3 OFFLINE-TO-ONLINE AND ONLINE RL

Empirical finding 3: Consistency policy has a close but slightly worse performance than diffusion policy for offline-to-online RL, but a significant improvement of computational efficiency.

For online RL, we consider both online learning from scratch and the offline-to-online setting with the model trained on offline dataset as an initialization for online fine-tuning. As discussed in previous Sec. 5.2, the offline model can be selected in either an online or offline manner, respectively by model evaluation with or without online experience. Both types of models are used for initializing the policy and value models at the beginning of online fine-tuning. For online fine-tuning, it follows the standard actor-critic algorithm, that the Q value is updated with Eq. 3 using online data, and the policy is updated with the Q-learning loss $\mathcal{L}_q(\theta)$ only as Eq. 5. The algorithms use ϵ -greedy for exploration with a decaying schedule. Pseudo-codes for offline-to-online and online Consistency-AC are provided in Appendix D.1. Hyperparameters for training refer to Appendix D.2.

Table 4: Comparison	of normalized	scores (last e	poch) for i	methods in	offline-to-	online and or	iline RL.
Tuoie Companison	01 11011110111200	500105 (10000	PO U 11) 101 .		0111110		

				Offline-to-Online		0	nline
Gym Tasks	SAC	AWAC	ACA	Diffusion-QL	Consistency-AC	Diffusion-QL	Consistency-AC
halfcheetah-m	75.2	50.5	66.6	$99.6 \pm 2.3 (99.8 \pm 1.6)$	$98.7 \pm 1.8 (97.3 \pm 2.9)$	47.3 ± 2.9	55.1 ± 7.0
hopper-m	73.4	97.5	96.5	$77.2\pm25.6(60.0\pm11.8)$	$60.5\pm 8.6 (61.8\pm 26.6)$	82.8 ± 30.6	86.3±28.4
walker2d-m	79.6	1.9	74.7	$118.3 \pm 5.8 (117.5 \pm 5.9)$	$108.9 \pm 3.0 (107.9 \pm 10.5)$	77.0 ± 25.7	69.4 ± 38.9
halfcheetah-mr	68.9	46.8	59.0	$96.3\pm3.9(97.6\pm1.2)$	$80.7 \pm 10.5 (82.3 \pm 9.4)$	43.5 ± 5.7	56.5 ± 8.0
hopper-mr	74.0	96.0	85.5	$68.4\pm20.3(90.6\pm24.0)$	$74.6 \pm 25.1 (63.4 \pm 16.7)$	94.0 ± 12.2	75.8 ± 26.8
walker2d-mr	85.4	80.8	85.2	$95.7 \pm 18.8 (105.5 \pm 13.7)$	$102.0 \pm 11.6 (96.5 \pm 17.9)$	87.8 ± 29.0	69.0 ± 42.3
halfcheetah-me	82.2	68.8	93.7	$103.9 \pm 2.2 (102.9 \pm 1.8)$	$99.6 \pm 4.1 (95.1 \pm 9.7)$	39.7 ± 3.6	56.7 ± 5.8
hopper-me	65.4	73.1	98.0	$71.7 \pm 31.1 (67.9 \pm 18.6)$	$65.4 \pm 5.7 (54.7 \pm 28.4)$	62.5 ± 22.2	78.6 ± 14.6
walker2d-me	87.2	45.2	110.5	$117.0 \pm 6.3 (111.2 \pm 10.6)$	$101.8 \pm 13.3 (89.2 \pm 16.2)$	74.6 ± 39.0	86.2 ± 27.8
Average	76.8	62.3	85.5	94.2	88.0	67.7	70.4

Tab. 4 summarizes the quantitative results for average scores achieved with Consistency-AC and Diffusion-QL across five random seeds for two settings over 9 Gym tasks, as well as offline-to-online baseline methods SAC, AWAC and ACA (Yu & Zhang, 2023). Both the Consistency-AC and Diffusion-QL are pre-trained on the offline dataset for 2000 epochs. Each model is trained for one million steps

for online fine-tuning or learning from scratch. The results for SAC, AWAC and ACA are adopted from the paper (Yu & Zhang, 2023) with each model fine-tuned for 100k online steps. Each cell has two values: one for offline model selection as initialization and another (in brackets) for online model selection as initialization. The normalized scores are slightly lower for Consistency-AC compared with Diffusion-QL in offline-to-online settings, but higher in online RL from scratch. On average, the two methods achieve lower values in online setting than the offline-to-online setting, which testifies the improvement of learning efficiency by initializing with pre-trained generative policy models. However, since the training is set to have a fixed overall timesteps and using the same learning rate 1×10^{-5} , the purely online models do not converge to its optimal performances yet. The learning rate is chosen for the fine-tuning setting, and the purpose is not to show online RL can achieve scores higher than 100 with sufficient training but to compare with the offline-to-online setting, for demonstrating the effectiveness of initialized models with offline pre-training.

Empirical finding 4: Consistency policy could outperform diffusion policy for online RL setting mostly in computational efficiency and sometimes in sample efficiency, especially for hard tasks.




Figure 4: Learning curves of Diffusion-QL and Consistency-AC for online RL and offline-to-online RL with offline model selection in time axis (all trained with one million environment steps). Each curve is smoothed and averaged over five random seeds, and shaded regions show the 95% confidence interval.

Fig. 4 shows the learning curves of Consistency-AC and Diffusion-QL for both offline-to-online and online RL settings with one million online training steps on three example tasks (full results in Appendix D.3 Fig. 8). Different methods consume different time to finish the entire training. The diagrams are plotted with x-axis being the wall-clock time, therefore the curves exhibit different lengths. The diagrams with x-axis being the training steps are shown in Appendix D.4 Fig. 9. The results for offline-to-online setting with online model selection from the offline pre-trained models are provided in Appendix D.4 but with similar performances. For most tasks, the consistency policy has comparable performances with the diffusion policy and a significantly shorter time to finish the entire online training. The offline-to-online methods are usually more sample efficient than the online methods except for three hopper tasks, which are relatively easy to learn a good policy. For the online setting, the consistency policies demonstrate significantly more efficient learning than the diffusion policies, especially for more complex tasks like halfcheetah. Consistency policies show a sharper score-increasing slope for 8/9 tasks than the diffusion policies. Our conjecture is that the expressiveness of a model is more essential in offline setting than online setting. For a deterministic optimal policy in MDP, overly expressive policy models like diffusion may hinder the convergence in online setting by being too explorative. For offline-to-online setting, this advantage is less obvious presumably due to the lower initial performances of consistency policies from the offline pre-training. We refer to Appendix D.3 Tab. 9 and Fig. 7 for more analysis of the training time for two methods.

6 Conclusion

The consistency model as a RL policy strikes a balance between the computational efficiency and the modeling accuracy of multi-modal distribution on offline RL dataset, and achieves comparable performances with the diffusion policies but significant speedup in three typical RL settings. The proposed Consistency-AC algorithm leverages a novel policy representation with policy regularization for offline RL, orthogonal to other offline RL techniques. Future directions include combining the consistency policy with other techniques like conservative Q-value estimation for offline RL, better alignment and initialization from offline to online fine-tuning, advanced exploration methods for online RL, etc. Scaling up the task complexity, where more sampling steps are required for the generative models, will reveal a greater potential for consistency policy to show its benefits in retaining expressiveness while reducing the computational cost.

ACKNOWLEDGMENTS

This work was supported by National Science Foundation Grant NSF-IIS-2107304. The authors thank Qinqing Zheng for insightful discussions, and anonymous reviewers for feedback on an early version of this paper.

REFERENCES

- Rishabh Agarwal, Dale Schuurmans, and Mohammad Norouzi. An optimistic perspective on offline reinforcement learning. In *International Conference on Machine Learning*, pp. 104–114. PMLR, 2020.
- Anurag Ajay, Yilun Du, Abhi Gupta, Joshua Tenenbaum, Tommi Jaakkola, and Pulkit Agrawal. Is conditional generative modeling all you need for decision-making? *arXiv preprint arXiv:2211.15657*, 2022.
- Kai Arulkumaran, Marc Peter Deisenroth, Miles Brundage, and Anil Anthony Bharath. Deep reinforcement learning: A brief survey. *IEEE Signal Processing Magazine*, 34(6):26–38, 2017.
- Philip J Ball, Laura Smith, Ilya Kostrikov, and Sergey Levine. Efficient online reinforcement learning with offline data. *arXiv preprint arXiv:2302.02948*, 2023.
- David Brandfonbrener, Will Whitney, Rajesh Ranganath, and Joan Bruna. Offline rl without off-policy evaluation. *Advances in neural information processing systems*, 34:4933–4946, 2021.
- Lili Chen, Kevin Lu, Aravind Rajeswaran, Kimin Lee, Aditya Grover, Misha Laskin, Pieter Abbeel, Aravind Srinivas, and Igor Mordatch. Decision transformer: Reinforcement learning via sequence modeling. *Advances in neural information processing systems*, 34:15084–15097, 2021.
- Cheng Chi, Siyuan Feng, Yilun Du, Zhenjia Xu, Eric Cousineau, Benjamin Burchfiel, and Shuran Song. Diffusion policy: Visuomotor policy learning via action diffusion. *arXiv preprint arXiv:2303.04137*, 2023.
- Zihan Ding, Pablo Hernandez-Leal, Gavin Weiguang Ding, Changjian Li, and Ruitong Huang. Cdt: Cascading decision trees for explainable reinforcement learning. *arXiv preprint arXiv:2011.07553*, 2020.
- Hao Dong, Hao Dong, Zihan Ding, Shanghang Zhang, and Chang. *Deep Reinforcement Learning*. Springer, 2020.
- Nicholas Frosst and Geoffrey Hinton. Distilling a neural network into a soft decision tree. *arXiv* preprint arXiv:1711.09784, 2017.
- Justin Fu, Aviral Kumar, Ofir Nachum, George Tucker, and Sergey Levine. D4rl: Datasets for deep data-driven reinforcement learning. *arXiv preprint arXiv:2004.07219*, 2020.
- Scott Fujimoto and Shixiang Shane Gu. A minimalist approach to offline reinforcement learning. *Advances in neural information processing systems*, 34:20132–20145, 2021.
- Scott Fujimoto, Herke Hoof, and David Meger. Addressing function approximation error in actor-critic methods. In *International conference on machine learning*, pp. 1587–1596. PMLR, 2018.
- Scott Fujimoto, David Meger, and Doina Precup. Off-policy deep reinforcement learning without exploration. In *International conference on machine learning*, pp. 2052–2062. PMLR, 2019.
- Divyansh Garg, Joey Hejna, Matthieu Geist, and Stefano Ermon. Extreme q-learning: Maxent rl without entropy. *arXiv preprint arXiv:2301.02328*, 2023.
- Wonjoon Goo and Scott Niekum. Know your boundaries: The necessity of explicit behavioral cloning in offline rl. *arXiv preprint arXiv:2206.00695*, 2022.
- Tuomas Haarnoja, Aurick Zhou, Pieter Abbeel, and Sergey Levine. Soft actor-critic: Off-policy maximum entropy deep reinforcement learning with a stochastic actor. In *International conference on machine learning*, pp. 1861–1870. PMLR, 2018.

- Philippe Hansen-Estruch, Ilya Kostrikov, Michael Janner, Jakub Grudzien Kuba, and Sergey Levine. Idql: Implicit q-learning as an actor-critic method with diffusion policies. *arXiv preprint arXiv:2304.10573*, 2023.
- Jonathan Ho, Ajay Jain, and Pieter Abbeel. Denoising diffusion probabilistic models. *Advances in neural information processing systems*, 33:6840–6851, 2020.
- Robert A Jacobs, Michael I Jordan, Steven J Nowlan, and Geoffrey E Hinton. Adaptive mixtures of local experts. *Neural computation*, 3(1):79–87, 1991.
- Eric Jang, Shixiang Gu, and Ben Poole. Categorical reparameterization with gumbel-softmax. *arXiv* preprint arXiv:1611.01144, 2016.
- Michael Janner, Yilun Du, Joshua B Tenenbaum, and Sergey Levine. Planning with diffusion for flexible behavior synthesis. *arXiv preprint arXiv:2205.09991*, 2022.
- Tero Karras, Miika Aittala, Timo Aila, and Samuli Laine. Elucidating the design space of diffusion-based generative models. *Advances in Neural Information Processing Systems*, 35:26565–26577, 2022.
- Rahul Kidambi, Aravind Rajeswaran, Praneeth Netrapalli, and Thorsten Joachims. Morel: Model-based offline reinforcement learning. Advances in neural information processing systems, 33: 21810–21823, 2020.
- Diederik P Kingma and Max Welling. Auto-encoding variational bayes. *arXiv preprint* arXiv:1312.6114, 2013.
- Ilya Kostrikov, Ashvin Nair, and Sergey Levine. Offline reinforcement learning with implicit q-learning. arXiv preprint arXiv:2110.06169, 2021.
- Aviral Kumar, Justin Fu, Matthew Soh, George Tucker, and Sergey Levine. Stabilizing off-policy q-learning via bootstrapping error reduction. *Advances in Neural Information Processing Systems*, 32, 2019.
- Aviral Kumar, Aurick Zhou, George Tucker, and Sergey Levine. Conservative q-learning for offline reinforcement learning. *Advances in Neural Information Processing Systems*, 33:1179–1191, 2020.
- Seunghyun Lee, Younggyo Seo, Kimin Lee, Pieter Abbeel, and Jinwoo Shin. Offline-to-online reinforcement learning via balanced replay and pessimistic q-ensemble. In *Conference on Robot Learning*, pp. 1702–1712. PMLR, 2022.
- Cheng Lu, Huayu Chen, Jianfei Chen, Hang Su, Chongxuan Li, and Jun Zhu. Contrastive energy prediction for exact energy-guided diffusion sampling in offline reinforcement learning. *arXiv* preprint arXiv:2304.12824, 2023.
- Ashvin Nair, Abhishek Gupta, Murtaza Dalal, and Sergey Levine. Awac: Accelerating online reinforcement learning with offline datasets. *arXiv preprint arXiv:2006.09359*, 2020.
- Mitsuhiko Nakamoto, Yuexiang Zhai, Anikait Singh, Max Sobol Mark, Yi Ma, Chelsea Finn, Aviral Kumar, and Sergey Levine. Cal-ql: Calibrated offline rl pre-training for efficient online fine-tuning. arXiv preprint arXiv:2303.05479, 2023.
- Tim Pearce, Tabish Rashid, Anssi Kanervisto, Dave Bignell, Mingfei Sun, Raluca Georgescu, Sergio Valcarcel Macua, Shan Zheng Tan, Ida Momennejad, Katja Hofmann, et al. Imitating human behaviour with diffusion models. *arXiv preprint arXiv:2301.10677*, 2023.
- Jie Ren, Yewen Li, Zihan Ding, Wei Pan, and Hao Dong. Probabilistic mixture-of-experts for efficient deep reinforcement learning. *arXiv* preprint arXiv:2104.09122, 2021.
- Moritz Reuss, Maximilian Li, Xiaogang Jia, and Rudolf Lioutikov. Goal-conditioned imitation learning using score-based diffusion policies. *arXiv preprint arXiv:2304.02532*, 2023.
- Jascha Sohl-Dickstein, Eric Weiss, Niru Maheswaranathan, and Surya Ganguli. Deep unsupervised learning using nonequilibrium thermodynamics. In *International Conference on Machine Learning*, pp. 2256–2265. PMLR, 2015.

- Yang Song, Jascha Sohl-Dickstein, Diederik P Kingma, Abhishek Kumar, Stefano Ermon, and Ben Poole. Score-based generative modeling through stochastic differential equations. *arXiv* preprint *arXiv*:2011.13456, 2020.
- Yang Song, Prafulla Dhariwal, Mark Chen, and Ilya Sutskever. Consistency models. 2023.
- Yuda Song, Yifei Zhou, Ayush Sekhari, J Andrew Bagnell, Akshay Krishnamurthy, and Wen Sun. Hybrid rl: Using both offline and online data can make rl efficient. *arXiv preprint arXiv:2210.06718*, 2022.
- Richard S Sutton and Andrew G Barto. Reinforcement learning: An introduction. MIT press, 2018.
- Siddarth Venkatraman, Shivesh Khaitan, Ravi Tej Akella, John Dolan, Jeff Schneider, and Glen Berseth. Reasoning with latent diffusion in offline reinforcement learning. *arXiv preprint arXiv:2309.06599*, 2023.
- Zhendong Wang, Jonathan J Hunt, and Mingyuan Zhou. Diffusion policies as an expressive policy class for offline reinforcement learning. *arXiv* preprint arXiv:2208.06193, 2022.
- Yifan Wu, George Tucker, and Ofir Nachum. Behavior regularized offline reinforcement learning. *arXiv* preprint arXiv:1911.11361, 2019.
- Tianhe Yu, Garrett Thomas, Lantao Yu, Stefano Ermon, James Y Zou, Sergey Levine, Chelsea Finn, and Tengyu Ma. Mopo: Model-based offline policy optimization. *Advances in Neural Information Processing Systems*, 33:14129–14142, 2020.
- Zishun Yu and Xinhua Zhang. Actor-critic alignment for offline-to-online reinforcement learning. 2023.
- Deyao Zhu, Yuhui Wang, Jürgen Schmidhuber, and Mohamed Elhoseiny. Guiding online reinforcement learning with action-free offline pretraining. *arXiv preprint arXiv:2301.12876*, 2023.

A D4RL DATASET VISUALIZATION

T-SNE Plot

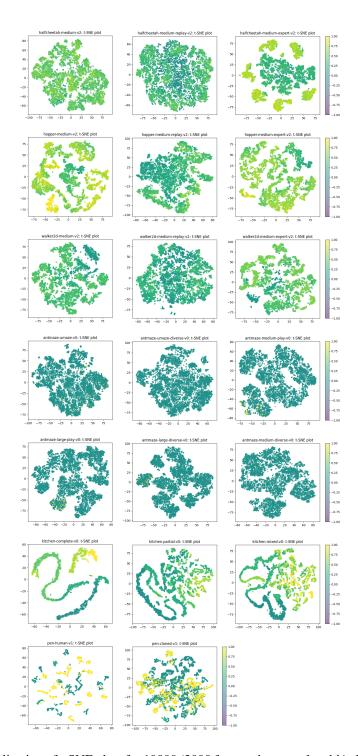


Figure 5: Visualization of t-SNE plots for 10000 (3000 for pen-human-v1 and kitchen-complete-v0) randomly selected (s,a) samples in D4RL dataset, colored by normalized reward (range [-1,1]).

B CONSISTENCY MODEL TRAINING AND INFERENCE DETAILS

Training. The consistency model f_{θ} for modeling data distribution $p_{\text{data}}(\mathbf{x})$ has the loss function (Song et al., 2023):

$$\mathcal{L}_{c}(\theta) = \mathbb{E}_{n \sim \mathcal{U}(1, N-1), \mathbf{x} \sim p_{\text{data}}(\mathbf{x}), \mathbf{z} \sim \mathcal{N}(\mathbf{0}, \mathbf{I})} \left[\lambda(\tau_{n}) d \left(f_{\theta}(\mathbf{x} + \tau_{n+1} \mathbf{z}, \tau_{n+1}), f_{\theta \tau}(\mathbf{x} + \tau_{n} \mathbf{z}, \tau_{n}) \right) \right]$$
(6)

where $d(\cdot, \cdot)$ is the distance metric and we use l_2 distance $d(\mathbf{x}, \mathbf{y}) = \|\mathbf{x} - \mathbf{y}\|_2^2$. For training, the sub-sequence $\{\tau_n | n \in [N]\}$ is different from inference, and it follows the Karras boundary (Karras et al., 2022) schedule: $\tau_n = \left(\epsilon^{1/\rho} + \frac{n-1}{N-1}(\tau_N^{1/\rho} - \epsilon^{1/\rho})\right)^{\rho}$. The schedule function $N(k) = \lceil \sqrt{\frac{k}{K}((s_1+1)^2 - s_0^2) + s_0^2} - 1 \rceil + 1$ with k as the current training iteration of a total K iterations within one epoch².

Inference. After training, the consistency model f_{θ} can be used for generating samples given initial noisy input $\hat{\mathbf{x}}_T \sim \mathcal{N}(\mathbf{0}, T^2\mathbf{I})$, following either single-step sampling $\mathbf{x} = f_{\theta}(\hat{\mathbf{x}}_T, T)$, or multistep sampling by iteratively calculating $\mathbf{x} = f_{\theta}(\hat{\mathbf{x}}_{\tau_n}, \tau_n)$ with $\hat{\mathbf{x}}_{\tau_n} = \mathbf{x} + \sqrt{\tau_n^2 - \epsilon^2}\mathbf{z}$ following a given time sequence $\{\tau_n | n \in [N]\}$. For inference, the time sequence is a linspace of $[\epsilon, T]$ with (N-1) sub-intervals as: $\tau_n = \frac{n-1}{N-1}(T-\epsilon) + \epsilon, n \in [N]$.

C OFFLINE RL EXPERIMENT DETAILS

C.1 HYPERPARAMETERS

The offline training of Consistency-BC and Consistency-AC uses a batch size of 256 for training 1000 epochs (500 for *pen-cloned-v1*, 1500 for Kitchen tasks, 2000 for Gym tasks) on D4RL tasks, cosine annealing decaying schedule for learning rates, with other hyperparameters listed in Tab. 5. $\xi = 100.0$ (in $\lambda(\cdot)$) in our experiments for loss scaling in Consistency-AC. Max Q backup (Kumar et al., 2020) is optional. Q norm indicates the normalization of subtracting the mean and dividing the standard deviation for the target Q values in stabilized training. Gradient norm is to clip the l_2 -norm of the gradients. The Diffusion-BC and Diffusion-QL training follows the hyperparameters of original paper (Wang et al., 2022).

Table 5: The hyperparameters for Consistency-AC in offline (including BC) training on D4RL Gym, AntMaze, Adroit and Kitchen tasks.

			Hyperpa	Hyperparameters		
Tasks	learning rate	η	Q norm	max Q backup	gradient norm	
halfcheetah-medium-v2	3×10^{-4}	1.0	False	False	9.0	
hopper-medium-v2	3×10^{-4}	0.1	False	False	9.0	
walker2d-medium-v2	3×10^{-4}	1.0	True	False	1.0	
halfcheetah-medium-replay-v2	3×10^{-4}	1.0	False	False	2.0	
hopper-medium-replay-v2	3×10^{-4}	0.1	False	False	4.0	
walker2d-medium-replay-v2	3×10^{-4}	0.1	False	False	4.0	
halfcheetah-medium-expert-v2	3×10^{-4}	1.0	False	False	7.0	
hopper-medium-expert-v2	3×10^{-4}	1.0	False	False	5.0	
walker2d-medium-expert-v2	3×10^{-4}	1.0	True	False	5.0	
antmaze-umaze-v0	3×10^{-4}	0.01	True	False	2.0	
antmaze-umaze-diverse-v0	3×10^{-4}	0.01	True	True	3.0	
antmaze-medium-play-v0	1×10^{-3}	0.01	False	True	2.0	
pen-human-v1	3×10^{-5}	0.01	True	False	7.0	
pen-cloned-v1	3×10^{-5}	0.01	True	False	8.0	
kitchen-complete-v0	3×10^{-4}	0.5	True	False	2.0	
kitchen-partial-v0	3×10^{-4}	0.5	True	False	2.0	
kitchen-mixed-v0	3×10^{-4}	0.5	True	False	2.0	

²Our experiments use constants $\epsilon = 0.002, T = 80; \rho = 7; s_0 = 2, s_1 = 150$ following Song et al. (2023)

C.2 COMPUTATIONAL TIME

Overall Training Time. Tab. 6 shows the comparison of Diffusion-BC and Consistency-BC in terms of the computational time during training for D4RL Gym, AntMaze, Adroit and Kitchen tasks. Each result is averaged over five random seeds with standard deviations reported. Since different environments are trained for various numbers of total epochs, the comparison is based on per-epoch time consumption. The two methods use the same batch size and number of iterations within each epoch, as well as the same network architecture.

Table 6: The training time (seconds per epoch) for two BC methods on D4RL Gym, AntMaze, Adroit and Kitchen tasks.

Tasks	Diffusion-BC	Consistency-BC
halfcheetah-m	67.93 ± 2.00	43.07 ± 0.61
hopper-m	61.00 ± 1.58	38.00 ± 0.49
walker2d-m	68.17 ± 1.51	43.58 ± 0.90
halfcheetah-mr	67.07 ± 2.07	42.75 ± 0.83
hopper-mr	64.89 ± 3.29	38.03 ± 0.47
walker2d-mr	66.11 ± 1.69	42.70 ± 0.54
halfcheetah-me	67.73 ± 1.78	43.60 ± 0.86
hopper-me	63.04 ± 4.25	38.56 ± 0.56
walker2d-me	69.10 ± 2.83	43.88 ± 0.72
Average	66.12 ± 2.33	41.57 ± 0.66
antmaze-u	97.13 ± 4.21	47.88 ± 2.59
antmaze-ud	104.83 ± 4.50	47.20 ± 2.23
antmaze-mp	109.66 ± 3.82	57.92 ± 4.46
antmaze-md	112.25 ± 2.41	51.80 ± 2.59
antmaze-lp	113.15 ± 1.01	56.52 ± 3.17
antmaze-ld	118.62 ± 3.42	53.89 ± 2.74
Average	109.27 ± 3.44	52.54 ± 3.05
pen-human-v1	92.20 ± 3.17	46.94 ± 2.92
pen-cloned-v1	94.64 ± 6.16	50.33 ± 2.23
Average	93.42 ± 4.67	48.64 ± 2.58
kitchen-c	96.77 ± 2.74	66.71 ± 4.64
kitchen-p	94.25 ± 2.27	61.85 ± 2.74
kitchen-m	93.02 ± 3.49	66.60 ± 2.59
Average	94.68 ± 2.83	65.05 ± 3.32
Total Average	86.08±3.16	49.09±2.34

Scaling Law. Fig. 6 further shows the scaling laws of training time and inference time with increasing N for Diffusion-QL and Consistency-AC in offline RL setting, based on results in Tab. 3 for environment *hopper-medium-expert-v2*. Notice that the coefficients of Consistency-AC are smaller than Diffusion-QL in both training (2.47 vs. 3.54) and inference (0.515 vs. 0.598), which indicates smaller time consumption with increasing N.

C.3 ABLATION STUDIES

Four variants of Consistency-AC are compared for offline RL setting, including (1) Consistency-BC by setting $\eta = 0$ and without using loss scaling ($\lambda(\tau_n) \equiv 1$ in Eq. 2); (2) only without loss scaling; (3) the standard setting with MLP networks for the parameterization of f_{θ} ; (4) the LN-Resnet parameterization of f_{θ} . These variants can be regarded as various hyperparameters or training settings for the proposed

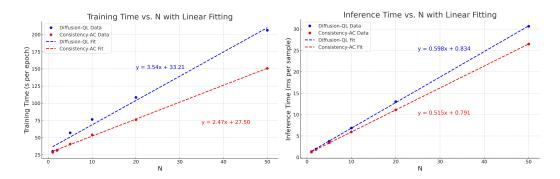


Figure 6: The training time (left) and inference time (right) versus denoising steps N for Diffusion-QL and Consistency-AC in offline RL, evaluated on *hopper-medium-expert-v2* environment.

Consistency-AC algorithm. The average scores for five random seeds over D4RL Gym, AntMaze, Adroit and Kitchen are shown in Tab. 7.

Table 7: The performance of Consistency-AC variants on D4RL Gym, AntMaze, Adroit and Kitchen tasks for offline RL setting. Each cell has two values: one for offline model selection and another (in brackets) for online model selection. Each result is averaged over five random seeds with standard deviations reported.

Gym Tasks	Consistency-BC ($\eta = 0$)	Consistency-AC (no loss scale)	Consistency-AC (MLP)	Consistency-AC (LN-Resnet)
halfcheetah-m	$31.0\pm0.4(46.2\pm0.4)$	$69.1\pm0.7(71.9\pm0.8)$	$50.1\pm0.4(50.4\pm0.2)$	$50.6\pm0.3(50.9\pm0.2)$
hopper-m	$71.7\pm 8.0 (78.3\pm 2.6)$	$80.7 \pm 10.5 (99.7 \pm 2.3)$	$78.0\pm3.9(86.4\pm4.0)$	$74.1 \pm 6.7 (83.7 \pm 8.5)$
walker2d-m	$83.1\pm0.3(84.1\pm0.3)$	$5.5 \pm 1.7 (21.2 \pm 1.6)$	$63.0\pm5.2(75.0\pm1.8)$	$66.2 \pm 5.2 (75.4 \pm 1.9)$
halfcheetah-mr	$34.4\pm5.3(45.4\pm0.7)$	$58.7 \pm 3.9 (62.7 \pm 0.6)$	$47.3\pm0.2(47.8\pm0.3)$	$47.8\pm0.3(48.4\pm0.1)$
hopper-mr	$99.7 \pm 0.5 (100.4 \pm 0.6)$	$80.2 \pm 9.0 (103.4 \pm 1.2)$	$94.5\pm6.4(100.9\pm0.2)$	$98.7 \pm 2.9 (100.6 \pm 0.3)$
walker2d-mr	$73.3 \pm 5.7 (80.8 \pm 2.4)$	$72.3\pm15.4(105.1\pm1.6)$	$76.8 \pm 5.5 (86.1 \pm 1.2)$	$79.5 \pm 3.6 (83.0 \pm 1.5)$
halfcheetah-me	$32.7 \pm 1.2 (39.6 \pm 3.4)$	$22.6 \pm 10.4 (55.2 \pm 11.6)$	$84.3 \pm 4.1 (89.2 \pm 3.3)$	$61.7 \pm 13.6 (68.4 \pm 6.7)$
hopper-me	$90.6 \pm 9.3 (96.8 \pm 4.6)$	$10.1 \pm 16.2 (10.8 \pm 15.6)$	$100.4 \pm 3.5 (106.0 \pm 1.3)$	$43.1 \pm 5.7 (54.5 \pm 11.2)$
walker2d-me	$110.4\pm0.7(111.6\pm0.7)$	$2.7 \pm 4.3 (14.9 \pm 6.9)$	$91.1 \pm 3.4 (97.7 \pm 3.2)$	$84.1 \pm 5.1 (97.5 \pm 1.6)$
Average	69.7 (75.9)	44.7 (60.5)	76.7 (82.2)	67.3 (73.6)
AntMaze Tasks	Consistency-BC (η = 0)	Consistency-AC (no loss scale)	Consistency-AC (MLP)	Consistency-AC (LN-Resnet)
antmaze-u	$75.8 \pm 4.0 (87.0 \pm 4.5)$	$75.4 \pm 5.8 (82.6 \pm 3.8)$	$68.8 \pm 2.3 (82.2 \pm 4.7)$	$75.8 \pm 1.6 (85.6 \pm 3.9)$
antmaze-ud	$77.6\pm6.3(82.4\pm3.4)$	$75.2 \pm 6.6 (80.2 \pm 2.8)$	$68.6 \pm 4.4 (78.4 \pm 1.1)$	$72.4 \pm 3.5 (81.2 \pm 1.9)$
antmaze-mp	$56.8 \pm 30.1 (71.6 \pm 14.5)$	$45.2\pm26.9(73.2\pm8.4)$	$52.2\pm29.8(70.4\pm7.1)$	$10.0\pm22.4(59.4\pm12.8)$
Average	70.1 (80.3)	65.3 (78.7)	63.2 (77.0)	52.7 (75.4)
Adroit Tasks	Consistency-BC ($\eta = 0$)	Consistency-AC (no loss scale)	Consistency-AC (MLP)	Consistency-AC (LN-Resnet)
pen-human-v1	$52.4 \pm 13.7 (63.7 \pm 7.4)$	$8.4\pm24.0(22.1\pm20.5)$	$60.6 \pm 10.2 (66.6 \pm 7.5)$	$63.4\pm7.7(67.9\pm5.3)$
pen-cloned-v1	$33.4\pm6.0(51.9\pm6.6)$	$48.2 \pm 10.8 (58.2 \pm 12.6)$	$35.8\pm3.9(40.5\pm2.6)$	$50.1 \pm 2.2 (53.7 \pm 3.4)$
Average	42.9 (57.8)	28.3 (40.2)	48.2 (53.6)	56.8 (60.8)
Kitchen Tasks	Consistency-BC (η = 0)	Consistency-AC (no loss scale)	Consistency-AC (MLP)	Consistency-AC (LN-Resnet)
kitchen-c	$45.2\pm5.0(50.9\pm3.6)$	$10.0\pm20.1(25.5\pm24.6)$	$51.9\pm6.0(67.6\pm2.7)$	$36.9 \pm 3.2 (38.0 \pm 2.5)$
kitchen-p	$22.6 \pm 3.8 (23.8 \pm 2.8)$	$7.7 \pm 16.9 (17.0 \pm 14.5)$	$38.2 \pm 1.8 (39.8 \pm 1.6)$	$25.8 \pm 5.5 (28.6 \pm 2.7)$
kitchen-m	$23.5\pm1.8(24.3\pm1.3)$	$9.7\!\pm\!21.3(15.8\!\pm\!20.2)$	$45.8 \pm 1.5 (46.7 \pm 0.9)$	$26.0\pm3.0(28.8\pm2.1)$
Average	30.4 (33.0)	9.1 (19.4)	45.3 (51.4)	29.6 (31.8)
Total Average	59.7 (67.0)	40.1 (54.1)	64.5 (72.5)	56.8 (65.0)

D OFFLINE-TO-ONLINE AND ONLINE RL DETAILS

D.1 ALGORITHMS

```
Algorithm 4 Offline-to-Online Consistency Actor-Algorithm 5 Online Consistency Actor-Critic
Critic
                                                                                Initialize policy \pi_{\theta} and critic networks
    Input offline pretrained policy \pi_{\theta} and critic net-
                                                                                Q_{\phi_1}, Q_{\phi_2}
    works Q_{\phi_1}, Q_{\phi_2}
                                                                               Initialize online dataset \tilde{\mathcal{D}} = \emptyset, target network
    Initialize online dataset \tilde{\mathcal{D}} = \emptyset, target network
                                                                               parameters: \theta^{\mathsf{T}} \leftarrow \theta, \phi_1^{\mathsf{T}} \leftarrow \phi_1, \phi_2^{\mathsf{T}} \leftarrow \phi_2
    parameters: \theta^{\mathsf{T}} \leftarrow \theta, \phi_1^{\mathsf{T}} \leftarrow \phi_1, \phi_2^{\mathsf{T}} \leftarrow \phi_2
                                                                                for episode j = 1,...,M do
    for episode j = 1,...,M do
                                                                                      Reset the environment and observe s_1.
          Reset the environment and observe s_1.
                                                                                      for t = 1, ..., H do
          for t = 1, ..., H do
                                                                                           % Collect Samples
               % Collect Samples
                                                                                           Infer action a_t based on s_t with consis-
               Infer action a_t based on s_t with consis-
                                                                                tency policy \pi_{\theta} by Alg. 1.
    tency policy \pi_{\theta} by Alg. 1.
                                                                                           Execute actions a_t, observe reward r_t,
               Execute actions a_t, observe reward r_t,
                                                                                next state s_{t+1}.
    next state s_{t+1}.
                                                                                           Store data sample (s_t, a_t, r_t, s_{t+1}) into
               Store data sample (s_t, a_t, r_t, s_{t+1}) into
                                                                                \tilde{\mathcal{D}}.
    \tilde{\mathcal{D}}.
                                                                                           Sample minibatch \mathcal{B} = \{(s, a, r, s')\}\subseteq
               Sample minibatch \mathcal{B} = \{(s, a, r, s')\}\subseteq
    \tilde{\mathcal{D}};
                                                                                           % Q-value Update
               % Q-value Update
                                                                                           Update Q_{\phi_1}, Q_{\phi_2} with Eq. 3;
               Update Q_{\phi_1}, Q_{\phi_2} with Eq. 3;
                                                                                           % Policy Update
               % Policy Update
                                                                                           Update policy \pi_{\theta} (with model f_{\theta}) via
               Update policy \pi_{\theta} (with model f_{\theta}) via
                                                                                loss \mathcal{L}_q(\theta) as Eq. 5;
    loss \mathcal{L}_q(\theta) as Eq. 5;
                                                                                           % Target Update
                % Target Update
                                                                                           Update target: \theta^{\intercal} \leftarrow \alpha \theta^{\intercal} + (1 - 1)^{\intercal}
               Update target: \theta^{\intercal} \leftarrow \alpha \theta^{\intercal} + (1 - \alpha \theta^{\intercal} + \alpha \theta^{\intercal})
                                                                                \alpha)\theta,\phi_i^{\mathsf{T}} \leftarrow \alpha \phi_i^{\mathsf{T}} + (1-\alpha)\phi_i, i \in \{1,2\};
    \alpha)\theta,\phi_i^{\mathsf{T}} \leftarrow \alpha \phi_i^{\mathsf{T}} + (1-\alpha)\phi_i, i \in \{1,2\};
                                                                                      end for
          end for
                                                                                end for
    end for
```

D.2 HYPERPARAMETERS

Table 8: The hyperparameters for <u>Consistency-AC offline-to-online</u> and online training on Gym tasks.

Hyperparameter	Value
learning rate	1×10^{-5}
batch size	256
ϵ -greedy schedule	linear
ϵ_0	1.0
ϵ_{∞}	0.01
exploration fraction	0.1
discount γ	0.99
buffer size	1×10^{5}

D.3 COMPUTATIONAL TIME

The overall training time for one million environment steps using Diffusion-QL and Consistency-AC in offline-to-online and online RL settings is shown in Tab. 9, with the average training time for each setting summarized in Fig. 7. The reduction of computational time in online setting is less significant than the offline setting (as Fig. 1) because there is a large portion of time consumed by the environment simulation steps following the agent's action inference. The improvement of model inference and update will not affect the environment simulation time.

Table 9: The overall training time (hours) for offline-to-online and online settings on Gym tasks.

	Offline-	-to-Online	Online		
Gym Tasks	Diffusion-QL	Consistency-AC	Diffusion-QL	Consistency-AC	
halfcheetah-m	11.55 ± 4.08	9.60 ± 2.33	9.09 ± 0.88	8.77 ± 0.96	
hopper-m	8.97 ± 1.48	6.90 ± 0.79	8.06 ± 0.88	6.99 ± 0.95	
walker2d-m	9.17 ± 0.29	8.19 ± 1.91	8.23 ± 1.04	6.98 ± 0.89	
halfcheetah-mr	9.18 ± 0.22	7.72 ± 0.89	8.72 ± 0.88	7.76 ± 1.02	
hopper-mr	8.22 ± 0.20	7.26 ± 1.69	8.12 ± 0.81	6.92 ± 0.78	
walker2d-mr	8.85 ± 0.22	7.32 ± 0.88	8.07 ± 1.01	7.05 ± 1.05	
halfcheetah-me	9.24 ± 0.21	8.46 ± 1.96	8.54 ± 0.74	7.65 ± 1.02	
hopper-me	8.28 ± 0.20	7.47 ± 0.57	8.02 ± 1.07	7.01 ± 0.99	
walker2d-me	9.93 ± 1.27	9.41 ± 2.26	8.35 ± 0.73	8.29 ± 0.86	
Average	$9.27 {\pm} 0.91$	8.04 ± 1.48	8.36 ± 0.89	7.49 ± 0.95	

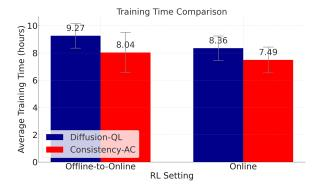


Figure 7: The average training time (hours) for offline-to-online and online training with Diffusion-QL and Consistency-AC on 9 Gym tasks.

D.4 MORE RESULTS

Table 10: Comparison of scores (unnormalized, maximum over epochs) for methods in offline-to-online and online RL settings.

	Offline	On	line	
Task	Diffusion-QL	Consistency-AC	Diffusion-QL	Consistency-AC
halfcheetah-m	$12445.9 \pm 315.8 (12428.4 \pm 222.9)$	$12280.3 \pm 124.1 (12273.4 \pm 206.3)$	5745.9 ± 388.5	6725.2 ± 944.4
hopper-m	$3626.1\pm50.9(3465.9\pm236.4)$	$3595.8 \pm 153.6 (3448.1 \pm 243.6)$	3673.5 ± 47.7	3589.7 ± 163.4
walker2d-m	$5774.8 \pm 217.3 (5561.4 \pm 260.2)$	$5536.1 \pm 360.3 (5662.0 \pm 114.3)$	4316.2 ± 612.1	3790.9 ± 1677.5
halfcheetah-mr	$12060.1 \pm 265.7 (12198.6 \pm 168.9)$	$9941.1 \pm 1343.2 (10274.1 \pm 1312.7)$	5218.5 ± 726.2	6890.3 ± 963.1
hopper-mr	$3657.0 \pm 263.3 (3855.4 \pm 84.7)$	$3262.4 \pm 708.1 (3652.2 \pm 390.0)$	3663.9 ± 29.7	3418.9 ± 613.2
walker2d-mr	$5240.6 \pm 682.8 (5584.5 \pm 347.0)$	$5092.3 \pm 408.5 (5394.4 \pm 708.3)$	4675.4 ± 214.5	3918.7 ± 1673.3
halfcheetah-me	$12916.7 \pm 202.5 (12676.7 \pm 178.1)$	$12480.7 \pm 359.3 (11916.9 \pm 1156.7)$	4725.6 ± 407.9	6889.6 ± 657.5
hopper-me	$3503.5 \pm 490.8 (3527.2 \pm 297.2)$	$3536.9 \pm 147.5 (5561.4 \pm 260.2)$	3668.8 ± 37.5	3701.0 ±49.2
walker2d-me	$5630.5 \pm 209.0 (5720.7 \pm 377.9)$	$5447.0 \pm 307.9 (5568.1 \pm 553.6)$	3887.1 ± 1701.5	5040.0 ± 166.0
Average	7206.1	6797.0	4397.2	4884.9

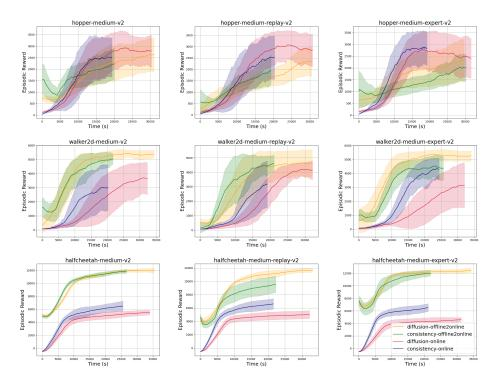


Figure 8: Learning curves of Diffusion-QL and Consistency-AC for online RL and offline-to-online RL with offline model selection in time axis (all trained with one million environment steps). Each curve is smoothed and averaged over five random seeds, and the shaded regions show the 95% confidence interval.

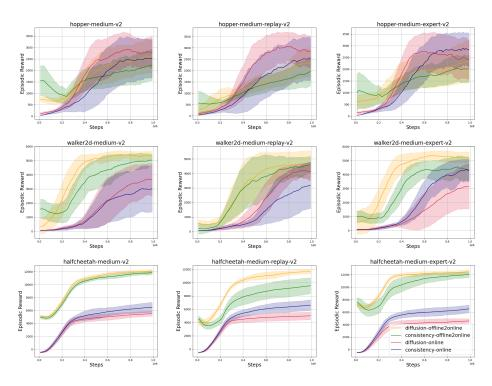


Figure 9: Learning curves of Diffusion-QL and Consistency-AC for online RL and offline-to-online RL with offline model selection in step axis. Each curve is smoothed and averaged over five random seeds, and the shaded regions show the 95% confidence interval.

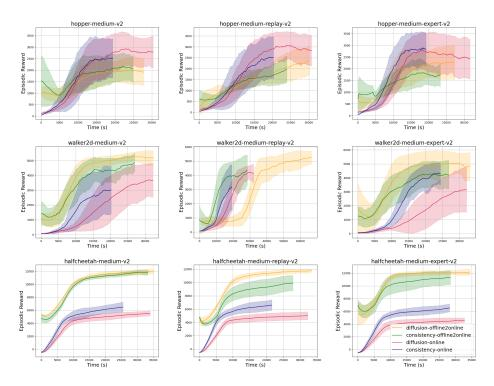


Figure 10: Learning curves of Diffusion-QL and Consistency-AC for online RL and offline-to-online RL with online model selection in time axis (all trained with one million environment steps). Each curve is smoothed and averaged over five random seeds, and the shaded regions show the 95% confidence interval.

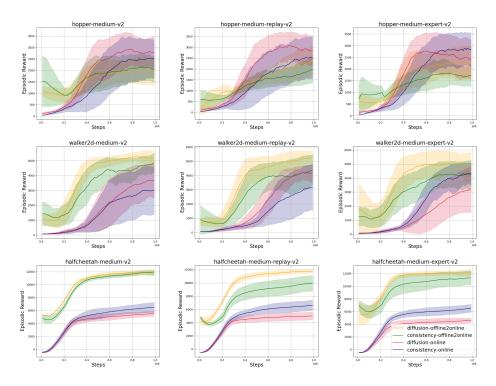


Figure 11: Learning curves of Diffusion-QL and Consistency-AC for online RL and offline-to-online RL with online model selection in step axis. Each curve is smoothed and averaged over five random seeds, and the shaded regions show the 95% confidence interval.