Algebraic and Statistical Properties of the Ordinary Least Squares Interpolator

Dennis Shen^{*1}, Dogyoon Song^{*2}, Peng Ding³, and Jasjeet S. Sekhon⁴

¹Department of Data Sciences & Operations, University of Southern California

²Department of Electrical Engineering and Computer Science, University of Michigan

³Department of Statistics, University of California, Berkeley

⁴Department of Statistics & Data Science, Yale University

September 28, 2023

Abstract

Deep learning research has uncovered the phenomenon of benign overfitting for overparameterized statistical models, which has drawn significant theoretical interest in recent years. Given its simplicity and practicality, the ordinary least squares (OLS) interpolator has become essential to gain foundational insights into this phenomenon. While properties of OLS are well established in classical settings, its behavior in high-dimensional settings is less explored (unlike for ridge or lasso regression) though significant progress has been made of late. We contribute to this growing literature by providing fundamental algebraic and statistical results for the minimum ℓ_2 -norm OLS interpolator. In particular, we provide high-dimensional algebraic equivalents of (i) the leave-k-out residual formula, (ii) Cochran's formula, and (iii) the Frisch-Waugh-Lovell theorem. These results aid in understanding the OLS interpolator's ability to generalize and have substantive implications for causal inference. Additionally, under the Gauss-Markov model, we present statistical results such as a high-dimensional extension of the Gauss-Markov theorem and an analysis of variance estimation under homoskedastic errors. To substantiate our theoretical contributions, we conduct simulation studies that further explore the stochastic properties of the OLS interpolator.

Keywords: benign overfitting; leave-one-out; jackknife; omitted-variable bias; Cochran's formula; Frisch-Waugh-Lovell theorem; Gauss-Markov theorem

^{*}Equal contribution. To whom correspondance should be addressed: dennis.shen@marshall.usc.edu, dogyoons@umich.edu. The code to replicate the results in this article is available at https://github.com/deshen24/OLS_interpolator.

Contents

1	Introduction 4					
	1.1	Contributions	4			
	1.2	Notation	7			
2	The	The ordinary least squares (OLS) estimator				
	2.1	The minimum Euclidean-norm OLS estimator	8			
	2.2	OLS in the classical regime	8			
	2.3	OLS in the high-dimensional regime	9			
3	Rov	w-partitioned regression	10			
	3.1	Algebraic formulas for row-subsampled OLS	10			
		3.1.1 General formulas	10			
		3.1.2 Leave-one-out configuration	11			
2	3.2	Applications toward the generalization performance of OLS	14			
		3.2.1 Point prediction	14			
		3.2.2 Inference under the jackknife and jackknife+	15			
4	Col	umn-partitioned regression	20			
	4.1	Column-subsampled OLS	20			
	4.2	Partially regularized OLS	21			
	4.3	Applications toward treatment effect estimation	23			
		4.3.1 Observational studies with unmeasured confounding	23			
		4.3.2 Covariate adjustment in randomized experiments	24			
5	Sta	tistical results	25			
	5.1	Setting	25			
		5.1.1 Stochastic assumptions	25			
		5.1.2 Statistical inference	26			
		5.1.3 Some general results	26			
	5.2	The Gauss-Markov theorem	27			
	5.3	Homoskedastic variance estimation	28			
6	Sim	nulations	29			
	6.1	.1 Predictive inference with jackknife and jackknife+				
	6.2	Homoskedastic variance estimation	31			
7	Cor	nclusion	33			

A	Recollecting notation	38
в	The Moore-Penrose pseudoinverse and its properties	38
С	Deferred proofs from Section 3	40
	C.1 Proof of Theorem 1	40
	C.2 Proof of Corollary 1	41
	C.3 Alternative proof of Corollary 2	41
	C.4 Proof of Corollary 3	43
	C.5 Proof of Corollary 7	43
D	Deferred proofs from Section 4	44
	D.1 Proof of Theorem 2	44
	D.2 Proof of Theorem 3	45
	D.2.1 Proof of the high-dimensional FWL theorem	45
	D.2.2 Proof of supplementary results in Theorem 3	46
Е	Deferred proofs from Section 5	49
	E.1 Proof of Theorem 4	49
	E.2 Proof of Theorem 5	50

1 Introduction

In recent years, the study of overparameterized statistical models in deep learning has unveiled a fascinating phenomenon known as benign overfitting [ZBH⁺17, Bel21]. This discovery has ignited considerable theoretical interest in statistics and machine learning. The ordinary least squares (OLS) interpolator is central to exploring this phenomenon.

The OLS estimator is a widely embraced tool prized for its simplicity and broad applicability across domains. It serves as a critical instrument for both theoretical understanding and practical implementation. Given a set of covariates $X \in \mathbb{R}^{n \times p}$ and responses $y \in \mathbb{R}^n$, the OLS estimator is obtained by regressing y on X. The minimum ℓ_2 -norm OLS estimator is defined as $\hat{\beta} = X^{\dagger}y$, where X^{\dagger} is the Moore-Penrose pseudoinverse of X. This estimator is a solution of the OLS problem, $\hat{\beta} \in \arg \min_{\beta \in \mathbb{R}^p} ||y - X\beta||_2^2$, and is called the OLS interpolator when $||y - X\hat{\beta}||_2^2 = 0$. The properties of OLS are extensively studied in classical settings. By contrast, its behavior in high-dimensions, where the number of parameters p exceeds the sample size n, remains relatively under-explored compared to its counterparts with explicit regularization, such as ridge or lasso regression. Recent works, however, have made significant progress towards comprehending OLS in high-dimensions under particular statistical frameworks [MVSS20, BLIT20, BHX20, HMRT22].

We aim to establish a foundational understanding of the OLS interpolator by providing basic algebraic and statistical properties that parallel those found in the classical setting. Specifically, we investigate the algebraic properties of the minimum ℓ_2 -norm OLS interpolator and extend key results from the classical regime (p < n) to the high-dimensional setting. Notably, we uncover high-dimensional counterparts of several key results in the classical setting, including algebraic equivalents of the leave-k-out residual formula, Cochran's formula [Coc38, Cox07, Fis25], and the Frisch-Waugh-Lovell theorem [FW33, Lov63]. Analogous to their classical counterparts, these results (i) provide insights to deepen the understanding of the overparameterized OLS interpolator's ability to generalize without explicit regularization and (ii) hold substantive implications for treatment effect estimation in observational and experimental studies.

We then examine the statistical aspects of the OLS interpolator within the Gauss-Markov linear model framework. In particular, we offer a high-dimensional extension of the Gauss-Markov theorem that reveals that the OLS interpolator remains the best unbiased linear estimator in the high-dimensional regime, albeit with slight restrictions. Building on our algebraic leave-one-out results, we also propose a natural variance estimator under homoskedastic noise settings for both the classical and high-dimensional regimes; our analysis shows that the proposed variance estimator is unbiased in the classical case but conservative in high-dimensions. To complement our theoretical contributions, we conduct extensive numerical simulation studies that further probe the stochastic properties of the OLS interpolator.

1.1 Contributions

Here, we summarize the key contributions in this article.

Algebraic results. In Sections 3 and 4, we provide high-dimensional analogs of three fundamental results about the OLS estimator in the classical regime. These purely algebraic results stand independently of any specific statistical modeling assumptions.

• Leave-k-out formulas. In Section 3.1, we present a high-dimensional analog of the leave-k-out formula (Theorem 1). Our result represents the OLS interpolator derived from the subsampled data as a projection of the full-sample OLS interpolator. We also provide high-dimensional leave-one-out (LOO) formulas for the OLS estimator (Corollary 2) and residuals (Corollary 3). These results are useful for understanding the sensitivity of the OLS interpolator to the augmentation and omission of data points in the sample and, thereby, provide insights into the generalization behavior of OLS.

In Section 3.2, we discuss applications of these results through the LOO prediction residuals. Section 3.2.1 focuses on point prediction and provides (1) a handy formula for the predicted residual error sum of squares (PRESS) statistic, which is a popular cross-validation metric used to evaluate predictive capability and (2) an online update formula for the OLS interpolator for streaming data. In Section 3.2.2, we explore the connection between LOO residuals and the jackknife. We also discuss predictive inference based on the jackknife [Que49, Que56] and jackknife+ [BCRT21].

- Cochran's formula. In Section 4.1, we provide a high-dimensional counterpart of Cochran's formula (Theorem 2). Our result relates the OLS interpolator based on a subset of covariate variables (also known as "short regression") to the OLS interpolator based on the full set of covariates (also known as "long regression"). We show that Cochran's formula in the classical regime continues to hold in high-dimensions for the minimum l₂-norm OLS interpolators; moreover, a weaker form of the formula concerning prediction holds for any pair of OLS interpolators, not necessarily having minimum l₂-norm. In Section 4.3.1, we discuss an important implication of this result for treatment effect estimation in observational studies; namely, to quantify the biases induced by unmeasured confounders.
- Frisch-Waugh-Lovell (FWL) theorem. In Section 4.2, we present a high-dimensional equivalent of the FWL theorem (Theorem 3), which is aimed at accurately measuring the influence of a covariate variable on the response after adjusting for the effects from the other variables. Specifically, we consider the OLS interpolator that is (implicitly) "partially regularized" only for a subset of covariates rather than fully regularized for the entire collection of covariates (as in the standard minimum ℓ_2 -norm OLS). We obtain the same formula as in the classical FWL theorem for the regularized covariates and obtain a similar yet different expression for the "un-regularized" covariates.

In Section 4.3.2, we discuss an application of our result for covariate adjustment, a common approach for estimating treatment effects in randomized experiments.

Stochastic results. Section 5 focuses on the OLS interpolator's statistical properties and presents stochastic results under the generalized Gauss-Markov linear model. These stochastic results include a high-

Result	Section	Classical counterpart	Implications/Applications
Theorem 1	Section 3.1	Leave- k -out formula	Generalization and predictive inference
Theorem 2	Section 4.1	Cochran's formula	Quantification of omitted-variable bias
Theorem $\frac{3}{2}$	Section 4.2	Frisch-Waugh-Lovell (FWL) theorem	Interpretation of OLS coefficients
Theorem 4	Section 5.2	Gauss-Markov theorem	Optimality of the OLS interpolator
Theorem 5	Section 5.3	Homoskedastic variance estimator	(Conservative) variance estimation

Table 1: Summary of main results in this paper.

dimensional extension of the Gauss-Markov theorem and a variance estimator based on the LOO residuals under homoskedastic errors.

- Gauss-Markov theorem. In Section 5.2, we present a high-dimensional extension of the Gauss-Markov theorem (Theorem 4) that establishes the optimality of the OLS interpolator among unbiased linear estimators, albeit with certain restrictions compared to the classical counterpart. Since the true linear regression model β is not identifiable in high-dimensions, it is reasonable to focus on estimating the projection of β onto the rowspace of the design matrix. Our result proves that the OLS interpolator exhibits minimal covariance in estimating this projection of β .
- Homoskedastic variance estimator. In Section 5.3, we propose a natural variance estimator for both the classical and high-dimensional regimes assuming homoskedastic errors, and analyze its bias (Theorem 5). To the best of our knowledge, this variance estimator is novel and has not been previously examined in the literature, even within the classical regime. We show that this estimator is unbiased in classical settings but is conservative (i.e., it has a nonnegative bias) in high-dimensions.

Simulations. In Section 6, we complement our theoretical results by studying the stochastic properties of the OLS interpolator through simulations. We test the performance of the prediction intervals based on the jackknife and jackknife+ (Section 6.1) strategies, as well as the variance estimator based on the LOO prediction residuals (Section 6.2).

See Table 1 for a comprehensive overview of the main results in this paper.

Remark 1 (Statement of results). To better compare our high-dimensional results with their known counterparts from the classical regression literature, we will often present both sets of results in the same statement. Unless specified otherwise, all results in the classical regime are simply a restatement of previously known results from the literature, i.e., such classical results are not novel results developed in this article.

1.2 Notation

General notation. Let \mathbb{N} denote the set of positive integers, and \mathbb{R} denote the set of real numbers. For any $n \in \mathbb{N}$, the set [n] is defined as $\{1, \ldots, n\}$, and \mathbb{R}^n represents the *n*-dimensional vector space over \mathbb{R} , equipped with the Euclidean inner product $\langle \boldsymbol{x}, \boldsymbol{y} \rangle = \sum_{i=1}^n x_i y_i$ for $\boldsymbol{x}, \boldsymbol{y} \in \mathbb{R}^n$. We let $\|\boldsymbol{v}\|_2 \coloneqq \langle \boldsymbol{v}, \boldsymbol{v} \rangle^{1/2}$. We reserve the symbol \boldsymbol{e}_i to signify the *i*-th standard basis vector of \mathbb{R}^n for each $i \in [n]$. For any vector subspace $\mathcal{V} \subseteq \mathbb{R}^n$, we let $\Pi_{\mathcal{V}} : \mathbb{R}^n \to \mathcal{V}$ denote the orthogonal projection onto \mathcal{V} , and $\mathcal{V}^{\perp} \coloneqq \{\boldsymbol{w} \in \mathbb{R}^n : \langle \boldsymbol{w}, \boldsymbol{v} \rangle = 0, \forall \boldsymbol{v} \in \mathcal{V}\}$ indicate the orthogonal complement of \mathcal{V} in \mathbb{R}^n . By default, a vector in \mathbb{R}^n is assumed to take its column vector representation of size $n \times 1$ unless explicitly mentioned otherwise.

For any $n \in \mathbb{N}$, let \mathbf{I}_n denote the $n \times n$ identity matrix. Similarly, for any $n, p \in \mathbb{N}$, we use $\mathbf{1}_{n,p} \in \mathbb{R}^{n \times p}$ to denote the $n \times p$ matrix of all entries being 1 and $\mathbf{0}_{n,p} \in \mathbb{R}^{n \times p}$ to denote the $n \times p$ matrix of all entries being 0. To streamline notation, $\mathbf{1}_n$ and $\mathbf{0}_n$ are used in place of $\mathbf{1}_{n,1}$ and $\mathbf{0}_{n,1}$, respectively. Additionally, $\mathbf{0}$ may be employed for brevity to denote the zero vector/matrix without explicitly specifying its dimensions.

We use bold lowercase symbols to indicate vectors and bold uppercase symbols for matrices. Entries of vectors/matrices are referenced using the same letter in regular font, e.g., v_i denotes the *i*-th coordinate of \boldsymbol{v} and M_{ij} represents the (i, j)-th element of \boldsymbol{M} . Sets are represented using calligraphic symbols such as \mathcal{S} , and the complement of \mathcal{S} is denoted as \mathcal{S}^c . For a set \mathcal{S} and a real-valued function $f : \mathcal{S} \to \mathbb{R}$, we denote by $\arg\min_{x\in\mathcal{S}} f(x) \coloneqq \{x\in\mathcal{S}: f(x) \leq f(x') \text{ for all } x'\in\mathcal{S}\}$ the set of minimizers of f over \mathcal{S} .

More matrix notation. For any matrix $M \in \mathbb{R}^{n \times p}$, $||M||_{\mathrm{F}} \coloneqq \operatorname{tr} (M^{\top}M)^{1/2}$ denotes its Frobenius norm. We utilize M^{\top} , M^{-1} , and M^{\dagger} to denote the transpose, inverse (if invertible), and Moore-Penrose pseudoinverse of M, respectively. If M has a compact singular value decomposition (SVD) denoted $M = USV^{\top}$, then $M^{\dagger} = VS^{-1}U^{\top}$. Furthermore, $M^{\dagger} = M^{-1}$ when M is invertible. The column space and row space of M are denoted as $\operatorname{colsp}(M) \subseteq \mathbb{R}^n$ and $\operatorname{rowsp}(M) \subseteq \mathbb{R}^p$, respectively. Additionally, we introduce $\mathcal{N}(M) = \operatorname{rowsp}(M)^{\perp}$ to represent the nullspace of M.

Let $P_M \coloneqq MM^{\dagger}$ symbolize the projection matrix onto the column space of M (also known as the "hat matrix"). This matrix satisfies that $P_M u = \prod_{\text{colsp}(M)}(u)$ for all $u \in \mathbb{R}^n$. We define $P_M^{\perp} = I_n - P_M$ to succinctly represent the projection matrix onto the orthogonal complement of colsp(M); note that $P_M^{\perp} = \prod_{\text{colsp}(M)^{\perp}}$. Moreover, let $G_M = (MM^{\top})^{\dagger} \in \mathbb{R}^{n \times n}$ denote the "inverse Gram matrix" for the rows of M.

To denote submatrices, a paired subscript is used. For nonempty sets $\mathcal{I} \subseteq [n]$ and $\mathcal{J} \subseteq [p]$, we designate $M_{\mathcal{I},\mathcal{J}} \in \mathbb{R}^{|\mathcal{I}| \times |\mathcal{J}|}$ as the submatrix of M containing elements M_{ij} with $(i, j) \in \mathcal{I} \times \mathcal{J}$ only. In cases where $\mathcal{I} = [n]$, we may opt for $M_{\star,\mathcal{J}}$ to represent $M_{\mathcal{I},\mathcal{J}}$, and if $\mathcal{J} = [p]$, we can use $M_{\mathcal{I},\star}$ instead of $M_{\mathcal{I},\mathcal{J}}$. For vectors, we let $v_{\mathcal{I}}$ indicate the subvector of v that consists solely of the coordinates with indices in \mathcal{I} . In our notation, the transpose and pseudoinverse operations take precedence over the submatrix operation. For instance, $M_{\mathcal{I},\mathcal{I}}^{\dagger}$ signifies a submatrix of M^{\dagger} , while $(M_{\mathcal{I},\mathcal{J}})^{\dagger}$ is the pseudoinverse of the submatrix $M_{\mathcal{I},\mathcal{J}}$.

We use the same notation diag to denote two maps that output a diagonal matrix. For a vector $\boldsymbol{v} \in \mathbb{R}^n$, let diag $(\boldsymbol{v}) \coloneqq \sum_{i=1}^n v_i \boldsymbol{e}_i \boldsymbol{e}_i^\top$. For a square matrix $\boldsymbol{M} \in \mathbb{R}^{n \times n}$, let diag $(\boldsymbol{M}) \coloneqq \sum_{i=1}^n M_{ii} \boldsymbol{e}_i \boldsymbol{e}_i^\top$.

2 The ordinary least squares (OLS) estimator

We assume access to in-sample, or training, data $\{(\boldsymbol{x}_i, y_i) : i \in [n]\}$, where $\boldsymbol{x}_i \in \mathbb{R}^p$ and $y_i \in \mathbb{R}$ are the *i*-th covariate and response, respectively. Let $\boldsymbol{X} \in \mathbb{R}^{n \times p}$ collect the covariates and $\boldsymbol{y} \in \mathbb{R}^n$ collect the responses.

2.1 The minimum Euclidean-norm OLS estimator

We are interested in the minimum Euclidean-norm (i.e., ℓ_2 -norm) ordinary least squares (OLS) estimator based on the data (\mathbf{X}, \mathbf{y}) , which is formally defined below.

Definition 1. Let $S := \arg \min_{\beta' \in \mathbb{R}^p} \| \boldsymbol{y} - \boldsymbol{X}\beta' \|_2^2$ denote set of vectors that minimize the in-sample ℓ_2 -error. The minimum ℓ_2 -norm OLS estimator, denoted by $\hat{\boldsymbol{\beta}}$, is defined as the minimizer satisfying

$$\widehat{\boldsymbol{\beta}} \in \underset{\boldsymbol{\beta} \in \mathcal{S}}{\arg\min} \|\boldsymbol{\beta}\|_2^2.$$
(1)

While the expression in (1) only provides an implicit characterization of $\hat{\beta}$, we emphasize that the set $\arg\min_{\beta\in\mathcal{S}}\|\beta\|_2^2$ is always a singleton that has only one element, thereby making $\hat{\beta}$ well-defined. In the case when rank $(\mathbf{X}) \geq p$ (i.e., when rank $(\mathbf{X}) = p$), the set \mathcal{S} consists of only a single element, i.e., $\mathcal{S} = \{\mathbf{X}^{\dagger}\mathbf{y}\}$ and thus, $\hat{\beta} = \mathbf{X}^{\dagger}\mathbf{y}$. When rank $(\mathbf{X}) < p$, the set \mathcal{S} takes the form of an affine subspace in \mathbb{R}^p of codimension rank (\mathbf{X}) , i.e., $\mathcal{S} = \{\mathbf{X}^{\dagger}\mathbf{y} + \mathbf{v} \in \mathbb{R}^p : \mathbf{v} \in \mathcal{N}(\mathbf{X})\}$; notably, \mathcal{S} is a convex set. Given that the quadratic objective function $\|\beta\|_2^2$ is both strictly convex and coercive (meaning $\|\beta\|_2^2 \to \infty$ as $\|\beta\|_2 \to \infty$), a unique minimum solution exists for the convex optimization problem (1). Now, observe that $\mathbf{X}^{\dagger}\mathbf{y} \in \mathrm{rowsp}(\mathbf{X}) = \mathcal{N}(\mathbf{X})^{\perp}$ and thus, $\langle \mathbf{X}^{\dagger}\mathbf{y}, \mathbf{v} \rangle = 0$ for all $\mathbf{v} \in \mathcal{N}(\mathbf{X})$. Therefore, $\|\mathbf{X}^{\dagger}\mathbf{y} + \mathbf{v}\|_2^2 = \|\mathbf{X}^{\dagger}\mathbf{y}\|_2^2 + \|\mathbf{v}\|_2^2 \geq \|\mathbf{X}^{\dagger}\mathbf{y}\|_2^2$, with equality holding if and only if $\mathbf{v} = 0$. Consequently, $\hat{\boldsymbol{\beta}} = \mathbf{X}^{\dagger}\mathbf{y}$, regardless of the rank of \mathbf{X} .

We introduce a map $\mathsf{OLS}: (X, y) \mapsto X^{\dagger}y$ for the convenience of subsequent expositions, and write

$$\mathsf{OLS}(\boldsymbol{X}, \boldsymbol{y}) \coloneqq \boldsymbol{X}^{\dagger} \boldsymbol{y} = \widehat{\boldsymbol{\beta}}.$$
(2)

In Sections 2.2 and 2.3 to follow, we consider the two primary problem settings; namely, the classical and high-dimensional regimes, and introduce assumptions, thereby providing interpretations for (2).

2.2 OLS in the classical regime

Recall that the classical regime is characterized by n > p, i.e., the number of samples exceeds the number of covariates. Here we state a canonical assumption placed on \boldsymbol{X} within this context.

(A1) X has full column rank, i.e., rank (X) = p.

Assumption (A1) can hold only if $n \ge p$. As aforementioned, this implies that S is a singleton; hence, the OLS solution is unique. Moreover, under Assumption (A1), we note that $\mathbf{X}^{\top}\mathbf{X}$ is invertible and thus, $\mathbf{X}^{\dagger} = (\mathbf{X}^{\top}\mathbf{X})^{-1}\mathbf{X}^{\top}$. As a result, the expression in (2) restores the traditional OLS formula:

$$\widehat{oldsymbol{eta}} = ig(oldsymbol{X}^ opoldsymbol{X}ig)^{-1}oldsymbol{X}^ opoldsymbol{y}.$$

Now, recall the notation that for any nonempty set $\mathcal{J} \subseteq [p]$, we represent $X_{\star,\mathcal{J}} \in \mathbb{R}^{n \times |\mathcal{J}|}$ as the submatrix of X that conserves the columns of X that are indexed by elements in \mathcal{J} . With this notation, observe that Assumption (A1) implies that both of the submatrices $X_{\star,\mathcal{J}}$ and X_{\star,\mathcal{J}^c} have full column rank for any $\mathcal{J} \subset [p]$, since the columns of X are linearly independent.

2.3 OLS in the high-dimensional regime

The primary focus in this paper lies within the high-dimensional regime, where $n \leq p$. As needed, we impose the following assumptions on X.

(B1) X has full row rank, i.e., rank (X) = n.

Assumption (B1) holds only if $n \leq p$. It implies that $\operatorname{colsp}(\mathbf{X}) = \mathbb{R}^n$, and $\min_{\beta' \in \mathbb{R}^p} \|\mathbf{y} - \mathbf{X}\beta'\|_2^2 = 0$. Consequently, for any $\beta \in S$, the relationship $y_i = \langle \mathbf{x}_i, \beta \rangle$ holds for all $i \in [n]$, i.e., every solution in S "interpolates" the in-sample data. By contrast, the classical regime with Assumption (A1) yields a solution that can have nontrivial in-sample residuals. Under Assumption (B1), we refer to any $\beta \in S$ as the "OLS interpolator," acknowledging their interpolating property. We specifically designate the minimum ℓ_2 -norm solution as the "minimum ℓ_2 -norm OLS interpolator." Henceforth, whenever we mention "the OLS interpolator," we refer to the minimum ℓ_2 -norm OLS interpolator $\hat{\beta}$ (Definition 1), unless explicitly stated otherwise.

In the high-dimensional regime under Assumption (B1), we offer a useful alternative geometric viewpoint to interpret the OLS formula (2).

Remark 2 (Geometric viewpoint for the high-dimensional OLS). Under Assumption (B1), XX^{\top} is invertible and hence, $X^{\dagger} = X^{\top}(XX^{\top})^{-1}$. Therefore,

$$\widehat{\boldsymbol{\beta}} = \boldsymbol{X}^{\top} \left(\boldsymbol{X} \boldsymbol{X}^{\top} \right)^{-1} \boldsymbol{y}.$$
(3)

To interpret the expression (3), we first observe that $\mathbf{X}\mathbf{X}^{\top}$ is a positive definite matrix. Hence, we may define an induced inner product $\langle \cdot, \cdot \rangle_{\mathbf{X}} : \mathbb{R}^n \times \mathbb{R}^n \to \mathbb{R}$ such that $\langle \mathbf{v}, \mathbf{w} \rangle_{\mathbf{X}} = \mathbf{v}^{\top} (\mathbf{X}\mathbf{X}^{\top})^{-1} \mathbf{w}$. By viewing \mathbf{X}^{\top} as an ordered collection $\{\mathbf{x}'_j \in \mathbb{R}^n : j \in [p]\}$ of n-dimensional vectors associated with the p covariate variables such that the *i*-th coordinate of \mathbf{x}'_j denotes the value of variable *j* in the *i*-th sample, we observe

$$\widehat{eta}_j = \langle oldsymbol{x}'_j, oldsymbol{y}
angle_{oldsymbol{X}}, \qquad orall j \in [p]_j$$

That is, the *j*-th coefficient of the OLS interpolator is equal to the **X**-induced inner product between the *n*-dimensional data vectors for the variable *j* and the response, which captures the alignment between \mathbf{x}'_j and \mathbf{y} measured in the "distorted geometry" induced by the design matrix \mathbf{X} .

Further, we may impose an added regularity assumption on the column-partitioned submatrices of X.

(B2) For a nonempty set $\mathcal{J} \subseteq [p]$, $\mathbf{X}_{\star,\mathcal{J}}$ has full row rank and $\mathbf{X}_{\star,\mathcal{J}^c}$ has full column rank, i.e., rank $(\mathbf{X}_{\star,\mathcal{J}}) = n$ and rank $(\mathbf{X}_{\star,\mathcal{J}^c}) = |\mathcal{J}^c|$.

Note that (B2) implies (B1) because rank $(X) \ge \operatorname{rank}(X_{\star,\mathcal{J}})$ and thus, is a stronger assumption than (B1).

3 Row-partitioned regression

In this section, we analyze properties of the minimum ℓ_2 -norm OLS estimator when the rows of X are partitioned into two disjoint subsets. Formally, consider a nonempty set $\mathcal{I} \subseteq [n]$. We define $y_{\mathcal{I}} \in \mathbb{R}^{|\mathcal{I}|}$ as the subvector of y obtained by retaining the coordinates of y with indices in \mathcal{I} . Anaogously, we construct $X_{\mathcal{I},\star} \in \mathbb{R}^{|\mathcal{I}| \times p}$ as the row-submatrix of X. With this notation, we investigate the minimum ℓ_2 -norm OLS estimator based on the subsampled data $\{(x_i, y_i) : i \in \mathcal{I}\}$:

$$\widehat{\boldsymbol{eta}}^{(\mathcal{I},\star)}\coloneqq \mathtt{OLS}(\boldsymbol{X}_{\mathcal{I},\star}, \boldsymbol{y}_{\mathcal{I}}) = \boldsymbol{X}_{\mathcal{I},\star}^{\dagger} \boldsymbol{y}_{\mathcal{I}}.$$

To clarify our notation, we emphasize that the superscript (\mathcal{I}, \star) indicates that $\widehat{\boldsymbol{\beta}}^{(\mathcal{I}, \star)}$ is determined from the submatrix $\boldsymbol{X}_{\mathcal{I},\star}$; this is to avoid any confusion from subscripts, which are reserved for indicating subvectors.

In Section 3.1 below, we present properties of $\hat{\boldsymbol{\beta}}^{(\mathcal{I},\star)}$, followed by applications of these results in Section 3.2.

3.1 Algebraic formulas for row-subsampled OLS

3.1.1 General formulas

Our first primary result relates the OLS estimates based on the subsampled data $(X_{\mathcal{I},\star}, y_{\mathcal{I}})$ to the OLS estimate based on the full data (X, y); we relegate its proof to Appendix C.1.

Theorem 1. Let $X \in \mathbb{R}^{n \times p}$, $y \in \mathbb{R}^n$, and $\mathcal{I} \subseteq [n]$ be a nonempty set.

(a) Classical regime (n > p): If Assumption (A1) holds, then

$$\widehat{\boldsymbol{\beta}}^{(\mathcal{I},\star)} = \widehat{\boldsymbol{\beta}} - \left(\boldsymbol{X}^{\dagger}\right)_{\star,\mathcal{I}^{c}} \cdot \left\{ \left(\boldsymbol{P}_{\boldsymbol{X}}^{\perp}\right)_{\mathcal{I}^{c},\mathcal{I}^{c}} \right\}^{-1} \cdot \widehat{\boldsymbol{\varepsilon}}_{\mathcal{I}^{c}}, \tag{4}$$

where $\widehat{\boldsymbol{\varepsilon}} = \boldsymbol{y} - \boldsymbol{X}\widehat{\boldsymbol{\beta}}$ denotes the in-sample residual vector.

(b) High-dimensional regime $(n \le p)$: If Assumption (B1) holds, then

$$\widehat{\boldsymbol{\beta}}^{(\mathcal{I},\star)} = \Pi_{\text{rowsp}(\boldsymbol{X}_{\mathcal{I},\star})} (\widehat{\boldsymbol{\beta}}) = (\boldsymbol{X}_{\mathcal{I},\star})^{\dagger} \boldsymbol{X}_{\mathcal{I},\star} \cdot \widehat{\boldsymbol{\beta}}.$$
 (5)

Theorem 1 establishes a relationship between the row-subsampled minimum ℓ_2 -norm OLS estimator derived from \mathcal{I} and the full-sample OLS estimator. For the classical regime, (4) is a well-known result that can be derived straightforwardly from the definition using the Woodbury matrix identity, although statisticians may find the following equivalent form more familiar:

$$\widehat{\boldsymbol{\beta}}^{(\mathcal{I},\star)} = \widehat{\boldsymbol{\beta}} - \left(\boldsymbol{X}^{\top}\boldsymbol{X}\right)^{-1} \left(\boldsymbol{X}_{\mathcal{I}^{c},\star}\right)^{\top} \cdot \left\{\boldsymbol{I}_{|\mathcal{I}^{c}|} - \boldsymbol{X}_{\mathcal{I}^{c},\star} \left(\boldsymbol{X}^{\top}\boldsymbol{X}\right)^{-1} \left(\boldsymbol{X}_{\mathcal{I}^{c},\star}\right)^{\top}\right\}^{-1} \cdot \widehat{\boldsymbol{\varepsilon}}_{\mathcal{I}^{c}}.$$
(6)

Note that $X_{\mathcal{I}^c,\star}(X^{\top}X)^{-1}(X_{\mathcal{I}^c,\star})^{\top} = H_{\mathcal{I}^c,\mathcal{I}^c}$ is a principal submatrix of $H \coloneqq P_X = X(X^{\top}X)^{-1}X^{\top}$, which is often called the "hat matrix" in the statistics literature. The equivalence between (4) and (6) can be verified by observing

$$(\boldsymbol{X}^{\top}\boldsymbol{X})^{-1}(\boldsymbol{X}_{\mathcal{I}^{c},\star})^{\top} = ((\boldsymbol{X}^{\top}\boldsymbol{X})^{-1}\boldsymbol{X})_{\star,\mathcal{I}^{c}} \quad \text{and} \quad \boldsymbol{I}_{|\mathcal{I}^{c}|} - \boldsymbol{H}_{\mathcal{I}^{c},\mathcal{I}^{c}} = (\boldsymbol{I}_{n} - \boldsymbol{P}_{\boldsymbol{X}})_{\mathcal{I}^{c},\mathcal{I}^{c}} = (\boldsymbol{P}_{\boldsymbol{X}}^{\perp})_{\mathcal{I}^{c},\mathcal{I}^{c}}.$$

Remark 3 (Hat matrix). The projection matrix $\mathbf{H} = \mathbf{P}_{\mathbf{X}}$ is called the "hat matrix" because $\hat{\mathbf{y}} = \mathbf{X}\hat{\boldsymbol{\beta}} = \mathbf{H}\mathbf{y}$. In the classical regime under Assumption (A1), $\mathbf{H} = \mathbf{X}(\mathbf{X}^{\top}\mathbf{X})^{-1}\mathbf{X}^{\top}$ and the diagonal entries H_{ii} satisfy $0 \leq H_{ii} \leq 1$ and $\sum_{i=1}^{n} H_{ii} = \operatorname{tr}(\mathbf{H}) = p < n$ because \mathbf{H} is an idempotent matrix with rank p. In the high-dimensional regime under Assumption (B1), $\mathbf{H} = \mathbf{I}_n$ and $\hat{\mathbf{y}} = \mathbf{y}$. Moreover, $H_{ii} = \mathbf{x}_i^{\top} (\mathbf{X}^{\top}\mathbf{X})^{\top}\mathbf{x}_i = 1$ for all $i \in [n]$.

For the high-dimensional regime, (5) reveals that the row-subsampled minimum ℓ_2 -norm OLS estimator derived from \mathcal{I} can be computed by simply taking an orthogonal projection of that from the full-sample onto the subspace spanned by the subsampled rows. Although this formulation offers interesting geometric insights, one might question whether the row-subsampled OLS interpolator can be expressed in terms of the complementary set $\mathcal{I}^c = [n] \setminus \mathcal{I}$. This is particularly relevant for contexts such as leave-one-out (or more generally, leave-k-out), where $\mathcal{I} = [n] \setminus \{i\}$ for some $i \in [n]$. In this context, we present a convenient alternative expression.

Corollary 1. Consider the setup of Theorem 1. If Assumption (B1) holds, then

$$\widehat{\boldsymbol{\beta}}^{(\mathcal{I},\star)} = \Pi_{\operatorname{colsp}(\boldsymbol{X}_{\star,\mathcal{I}^c}^{\dagger})^{\perp}}(\widehat{\boldsymbol{\beta}}) = \left\{ \boldsymbol{I}_p - \boldsymbol{X}_{\star,\mathcal{I}^c}^{\dagger} \left(\boldsymbol{X}_{\star,\mathcal{I}^c}^{\dagger} \right)^{\dagger} \right\} \cdot \widehat{\boldsymbol{\beta}}.$$

We provide a proof of Corollary 1 in Appendix C.2.

3.1.2 Leave-one-out configuration

We focus on an important, specialized case where $\mathcal{I} = \{i\}^c = [n] \setminus \{i\}$ is the entire population except one element $i \in [n]$. We refer to this case as the "leave-one-out" (LOO) configuration. To avoid cluttered notation, let $\mathbf{X}_{\sim i} \coloneqq \mathbf{X}_{\{i\}^c,\star} \in \mathbb{R}^{(n-1)\times p}$ and $\mathbf{y}_{\sim i} = \mathbf{y}_{\{i\}^c} \in \mathbb{R}^{n-1}$ denote the leave-*i*-out data. We denote the corresponding OLS estimator after leaving out the *i*-th datapoint as

$$\widehat{\boldsymbol{\beta}}^{(\sim i)}\coloneqq \mathtt{OLS}(\boldsymbol{X}_{\sim i}, \boldsymbol{y}_{\sim i}) = \boldsymbol{X}_{\sim i}^{\dagger} \boldsymbol{y}_{\sim i}.$$

We reemphasize that our use of the superscript (~ i) indicates that $\hat{\boldsymbol{\beta}}^{(\sim i)}$ is derived from $\boldsymbol{X}_{\sim i}$ and not a subvector of $\hat{\boldsymbol{\beta}}$ linked to coordinates other than *i*.

Leave-one-out OLS formula. In Corollary 2 below, we quantify the gap between the leave-*i*-out and full-sample minimum ℓ_2 -norm OLS estimators in the classical and high-dimensional regimes. Recall $G_X = (XX^{\top})^{\dagger}$ denotes the "inverse Gram matrix" for the rows of X.

Corollary 2. Let $X \in \mathbb{R}^{n \times p}$, $y \in \mathbb{R}^n$, and $\mathcal{I} = \{i\}^c$ for any $i \in [n]$.

(a) Classical regime (n > p): If Assumption (A1) holds, then

$$\widehat{\boldsymbol{\beta}}^{(\sim i)} = \widehat{\boldsymbol{\beta}} - \widehat{\varepsilon}_i \cdot \frac{(\boldsymbol{X}^\top \boldsymbol{X})^{-1} \boldsymbol{x}_i}{1 - \boldsymbol{x}_i^\top (\boldsymbol{X}^\top \boldsymbol{X})^{-1} \boldsymbol{x}_i},\tag{7}$$

where $\widehat{\varepsilon}_i = y_i - \boldsymbol{x}_i^\top \widehat{\boldsymbol{\beta}}$ denotes the *i*-th in-sample residual.

(b) High-dimensional regime $(n \le p)$: If Assumption (B1) holds, then

$$\widehat{\boldsymbol{\beta}}^{(\sim i)} = \left\{ \boldsymbol{I}_p - \frac{\boldsymbol{X}^{\dagger} \cdot \boldsymbol{e}_i \boldsymbol{e}_i^{\top} \cdot \boldsymbol{X}^{\dagger, \top}}{\boldsymbol{e}_i^{\top} \cdot \boldsymbol{G}_{\boldsymbol{X}} \cdot \boldsymbol{e}_i} \right\} \cdot \widehat{\boldsymbol{\beta}}.$$
(8)

Proof of Corollary 2. Let $\mathcal{I} = \{i\}^c$, and observe that $\mathbf{X}_{\star,\mathcal{I}^c}^{\dagger} = \mathbf{X}^{\dagger} \mathbf{e}_i \in \mathbb{R}^{p \times 1}$. Then it suffices to observe that $\mathbf{v}^{\dagger} = \|\mathbf{v}\|_2^{-2} \cdot \mathbf{v}^{\top}$ for any nonzero vector $\mathbf{v} \in \mathbb{R}^{p \times 1}$ by the definition of pseudoinverse.

Regarding the content of Corollary 2, we make two observations about the formula (7). First, in the high-dimensional interpolating regime under Assumption (B1), the in-sample residuals $\hat{\varepsilon}_i$ in (7) become zero as well as the denominator $1 - \boldsymbol{x}_i^{\top} (\boldsymbol{X}^{\top} \boldsymbol{X})^{-1} \boldsymbol{x}_i = 0$. Thus, even if we define 0/0 = 0, we cannot hope to obtain an expression analogous to (7) in the high-dimensional setting.

Instead, in the high-dimensional regime, we obtain a LOO formula (8) for $\hat{\boldsymbol{\beta}}^{(\sim i)}$ as an orthogonal projection of $\boldsymbol{\beta}$ onto span $(\boldsymbol{X}^{\dagger} \cdot \boldsymbol{e}_i)^{\perp}$, which is a subspace of co-dimension 1 in \mathbb{R}^p . By observing $\boldsymbol{X}^{\dagger} \cdot \boldsymbol{e}_i = (\boldsymbol{X}^{\dagger} \boldsymbol{X})^{\dagger} \cdot \boldsymbol{x}_i$, the formula (8) can also be written in the following equivalent form, which might appear more familiar to the statistics community:

$$\widehat{oldsymbol{eta}}^{(\sim i)} = \left\{ oldsymbol{I}_p - rac{(oldsymbol{X}^{ op}oldsymbol{X}_ioldsymbol{x}_i^{ op}(oldsymbol{X}^{ op}oldsymbol{X}_i)^{\dagger}}{oldsymbol{x}_i^{ op}[(oldsymbol{X}^{ op}oldsymbol{X})^{\dagger}]^2oldsymbol{x}_i}
ight\} \cdot \widehat{oldsymbol{eta}}.$$

While we already proved Corollary 2 as an immediate outcome of Corollary 1, we also provide an alternative, direct proof of Corollary 2 in Appendix C.3. This alternative proof relies on the generalized Sherman-Morrison formula for the pseudoinverse, which may interest some readers.

Leave-one-out prediction residual formula. Let $\tilde{\varepsilon}_i := y_i - x_i^{\top} \hat{\beta}^{(\sim i)}$ represent the leave-*i*-out prediction residual, calculated as the difference between y_i and the prediction made by the leave-*i*-out OLS model $\hat{\beta}^{(\sim i)}$ applied to x_i . As we will shortly discuss in Section 3.2, this prediction residual is useful for understanding the generalization capabilities of the OLS interpolator. However, one immediate drawback of calculating LOO prediction residuals is the necessity of estimating *n* distinct LOO models, $\hat{\beta}^{(\sim i)}$ for all $i \in [n]$. To address this challenge, we provide a "shortcut" formula to efficiently compute the *n* LOO prediction residuals, represented as a LOO prediction residual vector $\tilde{\boldsymbol{\varepsilon}} \in \mathbb{R}^n$, which avoids the need to learn multiple distinct models. Refer to Appendix C.4 for a proof of Corollary 3.

Corollary 3. Let $X \in \mathbb{R}^{n \times p}$ and $y \in \mathbb{R}^{n}$.

(a) Classical regime (n > p): If Assumption (A1) holds, then

$$\widetilde{\boldsymbol{\varepsilon}} = \left[\operatorname{diag}(\boldsymbol{P}_{\boldsymbol{X}}^{\perp})\right]^{-1} \cdot \boldsymbol{P}_{\boldsymbol{X}}^{\perp} \boldsymbol{y},\tag{9}$$

where we recall $\boldsymbol{P}_{\boldsymbol{X}}^{\perp} = \boldsymbol{I}_n - \boldsymbol{X}(\boldsymbol{X}^{\top}\boldsymbol{X})^{-1}\boldsymbol{X}^{\top}.$

(b) High-dimensional regime $(n \le p)$: If Assumption (B1) holds, then

$$\widetilde{\boldsymbol{\varepsilon}} = \left[\operatorname{diag}(\boldsymbol{G}_{\boldsymbol{X}}) \right]^{-1} \cdot \boldsymbol{G}_{\boldsymbol{X}} \boldsymbol{y}, \tag{10}$$

where we recall $\boldsymbol{G}_{\boldsymbol{X}} = (\boldsymbol{X}\boldsymbol{X}^{\top})^{-1}$.

From (9) and (10), we see that the LOO residuals in both the classical and high-dimensional regimes can be directly computed from (\mathbf{X}, \mathbf{y}) in a single shot without ever having to construct and assess the performance of *n* distinct models. Moreover, (9) and (10) reveal that the expressions for the LOO residuals take the same form in both regimes, albeit with different constructions of P_X^{\perp} and G_X . On this note, we remark that in the classical regime, the vector $P_X^{\perp}\mathbf{y} = (I_n - H)\mathbf{y} = \mathbf{y} - \hat{\mathbf{y}}$ represents the OLS estimator's in-sample residuals. Thus, there is a simple transformation between the OLS estimator's in-sample and LOO residuals as in (9). Such a relationship does not hold in high-dimensions as the in-sample residuals of the OLS interpolator are zero.

Remark 4 (Resemblance between two matrices). Here, we remark on the similarity between the two matrices that appear in (9) and (10). In the classical regime, if $H_{ii} < 1$ for all $i \in [n]$, then diag (P_X^{\perp}) is invertible and $\left(\left[\operatorname{diag}(P_X^{\perp})\right]^{-1} \cdot P_X^{\perp}\right)_{ii} = 1$ for all $i \in [n]$. In the high-dimensional regime, if Assumption (B1) holds, then G_X is positive definite and diag (G_X) is invertible, which yields $\left(\left[\operatorname{diag}(G_X)\right]^{-1} \cdot G_X\right)_{ii} = 1$ for all $i \in [n]$. Due to their resemblance, we conjecture that these matrices may admit geometric interpretations that can shed light on their roles in relating the response y to the LOO residual $\tilde{\varepsilon}$. We leave this exploration as an open question for future research.

Revisiting the LOO OLS formula using LOO residuals. Combining Corollaries 2 and 3, we obtain the following formula for the LOO OLS estimates expressed in terms of the LOO residuals.

Corollary 4. Let $X \in \mathbb{R}^{n \times p}$ and $y \in \mathbb{R}^{n}$.

(a) Classical regime (n > p): If Assumption (A1) holds, then for any $i \in [n]$,

$$\widehat{\boldsymbol{\beta}}^{(\sim i)} - \widehat{\boldsymbol{\beta}} = -\widetilde{\varepsilon}_i \cdot (\boldsymbol{X}^\top \boldsymbol{X})^{-1} \boldsymbol{x}_i, \qquad (11)$$

where $\tilde{\varepsilon}_i$ is the *i*-th coordinate of the LOO residual vector $\tilde{\boldsymbol{\varepsilon}} = \left[\operatorname{diag}(\boldsymbol{P}_{\boldsymbol{X}}^{\perp})\right]^{-1} \cdot \boldsymbol{P}_{\boldsymbol{X}}^{\perp} \boldsymbol{y}$, as defined in (9).

(b) High-dimensional regime $(n \le p)$: If Assumption (B1) holds, then for any $i \in [n]$,

$$\widehat{\boldsymbol{\beta}}^{(\sim i)} - \widehat{\boldsymbol{\beta}} = -\widetilde{\varepsilon}_i \cdot (\boldsymbol{X}^\top \boldsymbol{X})^{\dagger} \boldsymbol{x}_i, \qquad (12)$$

where $\tilde{\varepsilon}_i$ is the *i*-th coordinate of the LOO residual vector $\tilde{\boldsymbol{\varepsilon}} = \left[\operatorname{diag}(\boldsymbol{G}_{\boldsymbol{X}})\right]^{-1} \cdot \boldsymbol{G}_{\boldsymbol{X}} \boldsymbol{y}$, as defined in (10).

Proof of Corollary 4. The formula for the classical regime is well known and can be derived by plugging (9) into (7) with $\tilde{\varepsilon}_i = (1 - H_{ii})^{-1} \hat{\varepsilon}_i$, where $H_{ii} = \boldsymbol{x}_i^{\top} (\boldsymbol{X}^{\top} \boldsymbol{X})^{-1} \boldsymbol{x}_i$. Similarly in high-dimensions, we combine (8) with (10) to obtain that for any $i \in [n]$,

$$\begin{split} \widehat{\boldsymbol{\beta}}^{(\sim i)} &- \widehat{\boldsymbol{\beta}} = -\frac{\boldsymbol{X}^{\dagger} \cdot \boldsymbol{e}_{i} \boldsymbol{e}_{i}^{\top} \cdot \boldsymbol{X}^{\dagger,\top}}{\boldsymbol{e}_{i}^{\top} \cdot \boldsymbol{G}_{\boldsymbol{X}} \cdot \boldsymbol{e}_{i}} \widehat{\boldsymbol{\beta}} \\ &= -\boldsymbol{X}^{\dagger} \boldsymbol{e}_{i} \cdot \frac{\boldsymbol{e}_{i}^{\top} \cdot \boldsymbol{G}_{\boldsymbol{X}} \cdot \boldsymbol{y}}{\boldsymbol{e}_{i}^{\top} \cdot \boldsymbol{G}_{\boldsymbol{X}} \cdot \boldsymbol{e}_{i}} & \qquad \because \widehat{\boldsymbol{\beta}} = \boldsymbol{X}^{\dagger} \boldsymbol{y} \text{ and } \boldsymbol{G}_{\boldsymbol{X}} = \boldsymbol{X}^{\dagger,\top} \boldsymbol{X}^{\dagger} \\ &= -(\boldsymbol{X}^{\top} \boldsymbol{X})^{\dagger} \boldsymbol{x}_{i} \cdot \frac{\boldsymbol{e}_{i}^{\top} \cdot \boldsymbol{G}_{\boldsymbol{X}} \cdot \boldsymbol{y}}{\text{diag}(\boldsymbol{G}_{\boldsymbol{X}})_{ii}} & \qquad \because \boldsymbol{X}^{\dagger} \boldsymbol{e}_{i} = (\boldsymbol{X}^{\top} \boldsymbol{X})^{\dagger} \boldsymbol{x}_{i} \\ &= -(\boldsymbol{X}^{\top} \boldsymbol{X})^{\dagger} \boldsymbol{x}_{i} \cdot \widetilde{\boldsymbol{\varepsilon}}_{i}. \end{split}$$

Corollary 4 establishes that the difference between the leave-*i*-out and full-sample minimum ℓ_2 -norm OLS estimators not only can be expressed via the leave-*i*-out residuals, but also maintains the same formulation in both data regimes. While (11) and (12) might seem circular since the LOO residuals are computed from the LOO OLS estimates by definition, they are useful in deriving subsequent results in Section 3.2.

3.2 Applications toward the generalization performance of OLS

Although the row partitioning and the LOO formulas described in Section 3.1 may appear abstract, the results and insights derived therein are instrumental to studying the generalization performance of OLS. The properties of the OLS estimators based on subsampled data offer insights into the stability and generalizability of the OLS, and can be used to design and analyze more sophisticated variations of the OLS estimator, e.g., through techniques such as sketching and bagging [WS23]. In classical settings, in-sample residuals can serve as a measure to quantify out-of-sample generalization. However, these residuals are zero in the high-dimensional interpolating regime and are uninformative. To address this, we turn to the LOO residuals as a useful substitute for the in-sample residuals.

This section is organized as follows. In Section 3.2.1, we showcase the value of LOO prediction residuals in point prediction contexts. In Section 3.2.2, we explore the connection between the LOO residuals and jackknife estimation and discuss its utility for predictive inference.

3.2.1 Point prediction

PRESS [All74] statistic for cross-validation. In many settings, the researcher would like to estimate the performance of a model on out-of-sample data. For regression analysis, the predicted residual error sum of squares (PRESS) statistic, which is a type of cross-validation metric that is popularly used to judge the predictive capability of the model by providing a summary measure of the model's fit to observations that were not themselves used during training. To compute PRESS, a researcher would systematically hold out each data pair (x_i, y_i) and learn a model on the remaining datapoints; then, the leave-*i*-th out residual is evaluated between y_i and the prediction of the model applied to x_i .

Recall that $\tilde{\boldsymbol{\varepsilon}} \in \mathbb{R}^n$ is the LOO residual vector such that $\tilde{\varepsilon}_i \coloneqq y_i - \boldsymbol{x}_i^\top \hat{\boldsymbol{\beta}}^{(\sim i)}$ denote the leave-*i*-out prediction residuals. Then, PRESS is calculated as follows:

$$\mathsf{PRESS} \coloneqq \sum_{i=1}^n \widetilde{\varepsilon}_i^2 = \|\widetilde{\varepsilon}\|_2^2$$

Based on Corollary 3, we obtain a convenient computational formula for the PRESS statistic as follows.

Corollary 5. Let $X \in \mathbb{R}^{n \times p}$ and $y \in \mathbb{R}^n$. Then

$$\mathsf{PRESS} = \begin{cases} \boldsymbol{y}^{\top} \cdot \left(\boldsymbol{P}_{\boldsymbol{X}}^{\perp} \cdot \left[\operatorname{diag}(\boldsymbol{P}_{\boldsymbol{X}}^{\perp}) \right]^{-1} \cdot \left[\operatorname{diag}(\boldsymbol{P}_{\boldsymbol{X}}^{\perp}) \right]^{-1} \cdot \boldsymbol{P}_{\boldsymbol{X}}^{\perp} \right) \cdot \boldsymbol{y} & \text{if Assumption (A1) holds } (n > p), \\ \boldsymbol{y}^{\top} \cdot \left(\boldsymbol{G}_{\boldsymbol{X}} \cdot \left[\operatorname{diag}(\boldsymbol{G}_{\boldsymbol{X}}) \right]^{-1} \cdot \left[\operatorname{diag}(\boldsymbol{G}_{\boldsymbol{X}}) \right]^{-1} \cdot \boldsymbol{G}_{\boldsymbol{X}} \right) \cdot \boldsymbol{y} & \text{if Assumption (B1) holds } (n \le p). \end{cases}$$

Gauss updating formula for online regression. Consider the online setting in which data points arrive sequentially streaming. In particular, suppose we construct $\hat{\boldsymbol{\beta}}^{(n)} \in \mathbb{R}^p$ from the first *n* data points, which are recorded in $\boldsymbol{X}^{(n)} \in \mathbb{R}^{n \times p}$ and $\boldsymbol{y}^{(n)} \in \mathbb{R}^n$. Then our task is to update $\hat{\boldsymbol{\beta}}^{(n)}$ with the novel datapoint $(\boldsymbol{x}_{n+1}, y_{n+1})$ to obtain $\hat{\boldsymbol{\beta}}^{(n+1)}$. Below, we provide a formula to perform this update.

Corollary 6. Let $X^{(n)} \in \mathbb{R}^{n \times p}$ and $y^{(n)} \in \mathbb{R}^n$. Let (x_{n+1}, y_{n+1}) denote a novel datapoint.

(a) Classical regime (n > p): If Assumption (A1) holds, then

$$\widehat{\boldsymbol{\beta}}^{(n+1)} = \widehat{\boldsymbol{\beta}}^{(n)} + \widetilde{\varepsilon}_{n+1} \cdot \boldsymbol{\gamma}^{(n+1)},$$

$$where \ \widetilde{\varepsilon}_{n+1} = y_{n+1} - \boldsymbol{x}_{n+1}^{\top} \widehat{\boldsymbol{\beta}}^{(n)} \ and \ \boldsymbol{\gamma}^{(n+1)} = \left(\boldsymbol{X}^{(n+1)^{\top}} \boldsymbol{X}^{(n+1)} \right)^{-1} \boldsymbol{x}_{n+1}.$$

$$(13)$$

(b) High-dimensional regime $(n \le p)$: If Assumption (B1) holds, then

$$\widehat{\boldsymbol{\beta}}^{(n+1)} = \widehat{\boldsymbol{\beta}}^{(n)} + \widetilde{\varepsilon}_{n+1} \cdot \boldsymbol{\gamma}^{(n+1)}, \tag{14}$$

where
$$\widetilde{\varepsilon}_{n+1} = y_{n+1} - \boldsymbol{x}_{n+1}^{\top} \widehat{\boldsymbol{\beta}}^{(n)}$$
 and $\boldsymbol{\gamma}^{(n+1)} = \left(\boldsymbol{X}^{(n+1)^{\top}} \boldsymbol{X}^{(n+1)} \right)^{\dagger} \boldsymbol{x}_{n+1}$

Proof of Corollary 6. If we view the first n+1 data points as the full data, i.e., $\mathbf{X} = \mathbf{X}^{(n+1)}$ and $\mathbf{y} = \mathbf{y}^{(n+1)}$, then $\hat{\boldsymbol{\beta}}^{(n)}$ is the leave-(n+1)-out solution. Applying Corollaries 2 and 4 gives the desired result.

In words, Corollary 6 states that the adjustment from $\widehat{\boldsymbol{\beta}}^{(n)}$ to $\widehat{\boldsymbol{\beta}}^{(n+1)}$ is related to the predicted residual $\widetilde{\varepsilon}_{n+1}$. If the predicted residual for the (n+1)-th observation is large, then the adjustment is consequentially large; at the same time, if the predicted residual is zero, then no adjustment is necessary. Notably, the adjustment takes the same form in both data regimes.

Finally, we note that (13) and (14) can be efficiently computed by first viewing $\mathbf{X}^{(n+1)^{\top}}\mathbf{X}^{(n+1)}$ as the rank-one update of $\mathbf{X}^{(n)^{\top}}\mathbf{X}^{(n)}$, i.e., $\mathbf{X}^{(n+1)^{\top}}\mathbf{X}^{(n+1)} = \mathbf{X}^{(n)^{\top}}\mathbf{X}^{(n)} + \mathbf{x}_{n+1}\mathbf{x}_{n+1}^{\top}$, and then applying the Sherman-Morrison formula to (13) and its generalization for pseudoinverses [Mey73] to (14); see Lemma 3 in Appendix C.3 for the latter result.

3.2.2 Inference under the jackknife and jackknife+

Whereas Section 3.2.1 provided an approach to evaluate the predictive capability of the OLS interpolator and update it through its LOO residuals, this subsection focuses on variance estimation and predictive inference. In particular, we consider the jackknife, a general resampling strategy proposed by Quenouille [Que49, Que56] and popularized by Tukey [Tuk58]. As we will see, the jackknife is closely connected to the LOO configuration.

The jackknife for $\hat{\beta}$. We begin by discussing the jackknife procedure for $\hat{\beta}$.

I: Point estimator. The jackknife estimate of $\widehat{\boldsymbol{\beta}}$ is defined as

$$\widehat{\boldsymbol{\beta}}^{\text{Jack}} = n\widehat{\boldsymbol{\beta}} - (n-1)\widetilde{\boldsymbol{\beta}},\tag{15}$$

where $\tilde{\boldsymbol{\beta}} = n^{-1} \sum_{i=1}^{n} \hat{\boldsymbol{\beta}}^{(\sim i)}$. We can also construct the *i*-th LOO pseudo-value as $\tilde{\boldsymbol{\beta}}^{(i)} = n\hat{\boldsymbol{\beta}} - (n-1)\hat{\boldsymbol{\beta}}^{(\sim i)}$. In turn, we can rewrite (15) as the empirical mean of the *n* LOO pseudo-values, i.e.,

$$\widehat{\boldsymbol{\beta}}^{\text{Jack}} = \frac{1}{n} \sum_{i=1}^{n} \widetilde{\boldsymbol{\beta}}^{(i)}.$$
(16)

Given the connection between the jackknife and the LOO configuration, we investigate the LOO residuals through the lens of the jackknife estimate of the OLS minimum ℓ_2 -norm estimator in the corollary below. A proof of Corollary 7 is provided in Appendix C.5.

Corollary 7. Let $X \in \mathbb{R}^{n \times p}$ and $y \in \mathbb{R}^{n}$.

(a) Classical regime (n > p): If Assumption (A1) holds, then

$$\left\{ \boldsymbol{P}_{\boldsymbol{X}} - \frac{n}{n-1} \cdot \operatorname{diag}\left(\boldsymbol{P}_{\boldsymbol{X}}^{\perp}\right) \right\} \cdot \widetilde{\boldsymbol{\varepsilon}} = \frac{n}{n-1} \cdot \left(\boldsymbol{X}\widehat{\boldsymbol{\beta}}^{\operatorname{Jack}} - \boldsymbol{y}\right),$$
(17)

where the LOO residual vector $\tilde{\boldsymbol{\varepsilon}} = \left[\operatorname{diag}(\boldsymbol{P}_{\boldsymbol{X}}^{\perp})\right]^{-1} \cdot \boldsymbol{P}_{\boldsymbol{X}}^{\perp} \boldsymbol{y}$, as defined in (9).

(b) High-dimensional regime $(n \leq p)$: If Assumption (B1) holds, then

$$\widetilde{\boldsymbol{\varepsilon}} = \frac{n}{n-1} \cdot \left(\boldsymbol{X} \widehat{\boldsymbol{\beta}}^{\text{Jack}} - \boldsymbol{y} \right), \tag{18}$$

where the LOO residual vector $\tilde{\boldsymbol{\varepsilon}} = \left[\operatorname{diag}(\boldsymbol{G}_{\boldsymbol{X}})\right]^{-1} \cdot \boldsymbol{G}_{\boldsymbol{X}} \boldsymbol{y}$, as defined in (10).

Corollary 7 reveals a close link between the estimation of the LOO residuals and the jackknife. In the classical regime, the relationship between the jackknife and the LOO residuals is clear and has been well known, albeit in a slightly different form from (17); see [Hin77, Eq. (2.4)] for example. However, we highlight that Corollary 7, in combination with the closed-form expressions for the LOO residuals ε , provides a handy computational mean to compute $\hat{\beta}^{\text{Jack}}$ without needing to learn *n* distinct models:

$$\widehat{\boldsymbol{\beta}}^{\text{Jack}} = \boldsymbol{X}^{\dagger} \boldsymbol{y} + \boldsymbol{X}^{\dagger} \cdot \left\{ \frac{n-1}{n} \cdot \boldsymbol{P}_{\boldsymbol{X}} - \text{diag}\left(\boldsymbol{P}_{\boldsymbol{X}}^{\perp}\right) \right\} \cdot \widetilde{\boldsymbol{\varepsilon}}$$
$$= \widehat{\boldsymbol{\beta}} + \boldsymbol{X}^{\dagger} \cdot \left\{ \frac{n-1}{n} \cdot \boldsymbol{P}_{\boldsymbol{X}} - \text{diag}\left(\boldsymbol{P}_{\boldsymbol{X}}^{\perp}\right) \right\} \cdot \left[\text{diag}(\boldsymbol{P}_{\boldsymbol{X}}^{\perp}) \right]^{-1} \cdot \boldsymbol{P}_{\boldsymbol{X}}^{\perp} \boldsymbol{y}.$$

Furthermore, (18) demonstrates that the OLS interpolator's LOO residuals, which can be computed as per (10), can equivalently be calculated by simply rescaling the in-sample residuals based on the jackknife estimate. Note that $\hat{\boldsymbol{\beta}}^{\text{Jack}} \in \text{rowsp}(\boldsymbol{X})$ because $\hat{\boldsymbol{\beta}}, \hat{\boldsymbol{\beta}}^{(\sim i)} \in \text{rowsp}(\boldsymbol{X})$ by definition of the minimum ℓ_2 -norm OLS interpolator. Therefore, one can similarly express $\hat{\boldsymbol{\beta}}^{\text{Jack}}$ in terms of $\tilde{\boldsymbol{\epsilon}}$ in the high-dimensional regime as

$$\widehat{\boldsymbol{\beta}}^{\text{Jack}} = \boldsymbol{X}^{\dagger} \boldsymbol{y} + \frac{n-1}{n} \widetilde{\boldsymbol{\varepsilon}} = \widehat{\boldsymbol{\beta}} + \frac{n-1}{n} \left[\text{diag}(\boldsymbol{G}_{\boldsymbol{X}}) \right]^{-1} \cdot \boldsymbol{G}_{\boldsymbol{X}} \boldsymbol{y}.$$

Although there exists a rescaling factor that left multiples $\tilde{\varepsilon}$ on the left-hand side of (17) in the classical regime, this matrix factor reduces the identity matrix when Assumption (B1) holds since $P_X = I_n$. Thus, in principle, the high-dimensional formula (18) can be written in the same formulation as (17).

II: Variance estimator. The jackknife estimation procedure is often used in the classical regime to construct a variance estimator of $\hat{\beta}$. In fact, the HC3 correction of the well-known Eicker-Hubert-White (EHW) variance estimator [Eic67, Hub67, Whi80] for $\hat{\beta}$ was motivated by the jackknife. Amongst the many EHW variants, Long and Ervin [LE00] recommended the HC3 correction based on extensive simulation studies.

Formally, the HC3 correction is defined as

$$\widehat{\boldsymbol{V}}^{\text{Jack}} = \frac{1}{(n-1)^2} \sum_{i=1}^{n} \left(\widetilde{\boldsymbol{\beta}}^{(i)} - \widehat{\boldsymbol{\beta}} \right) \left(\widetilde{\boldsymbol{\beta}}^{(i)} - \widehat{\boldsymbol{\beta}} \right)^{\top}.$$
(19)

Here, we remark that centering at the unbiased estimator $\hat{\beta}$ in (19) simplifies the formula, although the original definition of the Jackknife variance estimator is centered at $\hat{\beta}^{\text{Jack}}$.

Corollary 8. Let $X \in \mathbb{R}^{n \times p}$ and $y \in \mathbb{R}^{n}$.

(a) Classical regime (n > p): If Assumption (A1) holds, then

$$\widehat{\boldsymbol{V}}^{\text{Jack}} = \boldsymbol{X}^{\dagger} \cdot \boldsymbol{\Omega} \cdot (\boldsymbol{X}^{\dagger})^{\top}, \qquad (20)$$

where $\mathbf{\Omega} = \sum_{i=1}^{n} \widetilde{\varepsilon}_{i}^{2} \cdot \mathbf{e}_{i} \mathbf{e}_{i}^{\top}$ with $\widetilde{\varepsilon}_{i}$ denoting the *i*-th entry of the LOO residual vector $\widetilde{\mathbf{\varepsilon}}$ as in (9).

(b) High-dimensional regime $(n \le p)$: If Assumption (B1) holds, then

$$\widehat{\boldsymbol{V}}^{\text{Jack}} = \boldsymbol{X}^{\dagger} \cdot \boldsymbol{\Omega} \cdot (\boldsymbol{X}^{\dagger})^{\top}, \qquad (21)$$

where $\mathbf{\Omega} = \sum_{i=1}^{n} \widetilde{\varepsilon}_{i}^{2} \cdot \boldsymbol{e}_{i} \boldsymbol{e}_{i}^{\top}$ with $\widetilde{\varepsilon}_{i}$ denoting the *i*-th entry of the LOO residual vector $\widetilde{\boldsymbol{\varepsilon}}$ as in (10).

Proof. In both the classical and high-dimensional regimes,

$$\begin{aligned} \widetilde{\boldsymbol{\beta}}^{(i)} &= n\widehat{\boldsymbol{\beta}} - (n-1)\widehat{\boldsymbol{\beta}}^{(\sim i)} \\ &= n\widehat{\boldsymbol{\beta}} - (n-1) \cdot \left\{ \widehat{\boldsymbol{\beta}} - \widetilde{\varepsilon}_i (\boldsymbol{X}^\top \boldsymbol{X})^\dagger \boldsymbol{x}_i \right\} & \because \text{Corollary 4} \\ &= \widehat{\boldsymbol{\beta}} + (n-1) \cdot \widetilde{\varepsilon}_i \cdot \boldsymbol{X}^\dagger \cdot \boldsymbol{e}_i, & \because (\boldsymbol{X}^\top \boldsymbol{X})^\dagger \boldsymbol{x}_i = \boldsymbol{X}^\dagger \cdot \boldsymbol{e}_i \end{aligned}$$

where the LOO residuals $\tilde{\varepsilon}_i$ are appropriately defined for each of the classical and high-dimensional settings. We used the fact $(\mathbf{X}^{\top}\mathbf{X})^{-1} = (\mathbf{X}^{\top}\mathbf{X})^{\dagger}$ in the classical regime. Accordingly, the HC3 correction of the EHW variance estimator (19) admits the expression

$$\widehat{\boldsymbol{V}}^{\text{Jack}} = \boldsymbol{X}^{\dagger} \cdot \left(\sum_{i=1}^{n} \widetilde{\varepsilon}_{i}^{2} \cdot \boldsymbol{e}_{i} \boldsymbol{e}_{i}^{\top}\right) \cdot \left(\boldsymbol{X}^{\dagger}\right)^{\top}$$

in both data regimes.

Comparing the expressions in (20) and (21), we observe that \hat{V}^{Jack} maintains the same form in both data regimes. Since the LOO residual $\tilde{\epsilon}$ can be computed via "shortcut" formulas in (9) and (10), we can also compute \hat{V}^{Jack} using simple matrix multiplications without needing to learn *n* distinct models. However, the actual computation naturally differs due to the distinct calculation of the LOO residuals $\tilde{\epsilon}$.

Predictive inference. Suppose that we have random training data $(\boldsymbol{x}_i, y_i) \in \mathbb{R}^d \times \mathbb{R}$ for $i \in [n]$ and a new test point $(\boldsymbol{x}_{n+1}, y_{n+1})$. A reliable prediction interval for a new test point is often desirable. That is, for a number $\alpha \in [0, 1]$, we want to construct a prediction interval $\widehat{\mathcal{PI}}_{\alpha}$ with target coverage level $1 - \alpha$ as a function of the *n* training data points. Formally, given $\{(\boldsymbol{x}_i, y_i) : i \in [n]\}$ and α , we want the map $\widehat{\mathcal{PI}}_{\alpha} : \boldsymbol{x}_{n+1} \mapsto \widehat{\mathcal{PI}}_{\alpha}(\boldsymbol{x}_{n+1}) \subseteq \mathbb{R}$ to satisfy

$$\mathbb{P}\left\{y_{n+1}\in\widehat{\mathcal{PI}}_{\alpha}(\boldsymbol{x}_{n+1})\right\}\geq 1-\alpha,$$

where the probability is taken with respect to the randomness in both the training data and the new test point.

A straightforward approach is to use the in-sample residuals to estimate the prediction error at a new test point x_{n+1} , for example, by considering

$$\widehat{\mathcal{PI}}_{\alpha}(\boldsymbol{x}_{n+1}) = \left[\widehat{y}_{n+1} - r_{\alpha}, \widehat{y}_{n+1} + r_{\alpha}\right],$$

where $\widehat{y}_{n+1} = \boldsymbol{x}_{n+1}^{\top} \widehat{\boldsymbol{\beta}}$ and $r_{\alpha} \coloneqq$ the $(1 - \alpha)$ quantile of $\{|y_i - \boldsymbol{x}_i^{\top} \widehat{\boldsymbol{\beta}}| : i \in [n]\}$. However, this approach can lead to undercoverage, meaning that $\mathbb{P}\{y_{n+1} \in \widehat{\mathcal{PI}}_{\alpha}(\boldsymbol{x}_{n+1})\}$ tends to be lower than the target level $1 - \alpha$.

I: Standard jackknife. To address this problem, the standard jackknife prediction method uses the LOO residuals instead of the in-sample residuals to construct a prediction interval.

To be precise, for any $\alpha \in [0, 1]$, the jackknife prediction interval is defined as follows:

$$\widehat{\mathcal{PI}}_{\alpha}^{\text{Jack}}(\boldsymbol{x}_{n+1}) = \left[\widehat{y}_{n+1} - r_{\alpha}^{\text{Jack}}, \widehat{y}_{n+1} + r_{\alpha}^{\text{Jack}}\right],$$
(22)

where $r_{\alpha}^{\text{Jack}} := \text{the } (1 - \alpha)$ quantile of $\{|\tilde{\varepsilon}_i| : i \in [n]\}$. Recall that $\tilde{\varepsilon}_i := y_i - \boldsymbol{x}_i^{\top} \hat{\boldsymbol{\beta}}^{(\sim i)}$ denotes the leave-*i*-out prediction residual, and these LOO residuals can be efficiently computed via the computational shortcut formulas in (9) (classical regime) or (10) (high-dimensional regime) of Corollary 3. Intuitively, the jack-knife approach should mitigate the overfitting problem by using LOO residuals and achieve the desired coverage on average.

II: The jackknife+. Despite its widespread use, the jackknife approach is criticized for two drawbacks: (1) the lack of universal theoretical guarantees, and (2) the tendency of undercoverage in the case where the regression algorithm is unstable [BCRT21]. As a remedy, Barber et al. [BCRT21] introduced the jackknife+, a novel and theoretically sound method for constructing predictive intervals. While both the jackknife and jackknife+ use the LOO residuals, the jackknife+ also uses the LOO predictions for the test point.

Formally, for $\alpha \in [0,1]$ and a finite set \mathcal{R} , we define the quantile function as

$$\widehat{q}_{\alpha}(\mathcal{R}) \coloneqq \begin{cases} \text{the } \lceil (1-\alpha)(|\mathcal{R}|+1) \rceil \text{-th smallest value in } \mathcal{R} & \text{if } \alpha \geq \frac{1}{|\mathcal{R}|+1}, \\ \\ \infty & \text{if } \alpha < \frac{1}{|\mathcal{R}|+1}, \end{cases}$$

where $|\mathcal{R}|$ is the cardinality of the set \mathcal{R} . For any $\alpha \in [0, 1]$, the jackknife+ prediction interval is defined as

$$\widehat{\mathcal{P}I}_{\alpha}^{\text{Jack+}}(\boldsymbol{x}_{n+1}) = \left[-\widehat{q}_{\alpha} \left\{ -\boldsymbol{x}_{n+1}^{\top} \widehat{\boldsymbol{\beta}}^{(\sim i)} + |\widetilde{\varepsilon}_{i}| : i \in [n] \right\}, \quad \widehat{q}_{\alpha} \left\{ \boldsymbol{x}_{n+1}^{\top} \widehat{\boldsymbol{\beta}}^{(\sim i)} + |\widetilde{\varepsilon}_{i}| : i \in [n] \right\} \right].$$
(23)

As discussed in [BCRT21], the jackknife+ prediction interval can be interpreted as an interval around the *median* prediction of the LOO predictions,

$$\operatorname{Median}\left(\boldsymbol{x}_{n+1}^{\top}\widehat{\boldsymbol{\beta}}^{(\sim 1)},\ldots,\boldsymbol{x}_{n+1}^{\top}\widehat{\boldsymbol{\beta}}^{(\sim n)}\right),$$

which is guaranteed to be in $\widehat{\mathcal{PI}}_{\alpha}^{\text{Jack}+}(\boldsymbol{x}_{n+1})$ for all $\alpha \leq 1/2$; although, this interval is generally not symmetric around this median.

Given the efficacy of the jackknife+ method, we provide a shortcut to compute the LOO predictions for the OLS minimum ℓ_2 -norm estimator. To state our result, recall $\hat{y}_{n+1} = \boldsymbol{x}_{n+1}^{\top} \hat{\boldsymbol{\beta}}$ denotes the predicted value at \boldsymbol{x}_{n+1} based on the full-sample OLS.

Corollary 9. Let $X \in \mathbb{R}^{n \times p}$, $y \in \mathbb{R}^n$, and $x_{n+1} \in \mathbb{R}^p$.

(a) Classical regime (n > p): If Assumption (A1) holds, then

$$\boldsymbol{x}_{n+1}^{\top} \begin{bmatrix} \widehat{\boldsymbol{\beta}}^{(\sim 1)} & \cdots & \widehat{\boldsymbol{\beta}}^{(\sim n)} \end{bmatrix} = \widehat{y}_{n+1} \cdot \boldsymbol{1}_{n}^{\top} - \boldsymbol{x}_{n+1}^{\top} \cdot \boldsymbol{X}^{\dagger} \cdot \operatorname{diag}(\widetilde{\boldsymbol{\varepsilon}}),$$
(24)

where the LOO residual vector $\tilde{\boldsymbol{\varepsilon}} = \left[\operatorname{diag}(\boldsymbol{P}_{\boldsymbol{X}}^{\perp})\right]^{-1} \cdot \boldsymbol{P}_{\boldsymbol{X}}^{\perp} \boldsymbol{y}$, as defined in (9).

(b) High-dimensional regime $(n \leq p)$: If Assumption (B1) holds, then

$$\boldsymbol{x}_{n+1}^{\top} \begin{bmatrix} \widehat{\boldsymbol{\beta}}^{(\sim 1)} & \cdots & \widehat{\boldsymbol{\beta}}^{(\sim n)} \end{bmatrix} = \widehat{y}_{n+1} \cdot \boldsymbol{1}_{n}^{\top} - \boldsymbol{x}_{n+1}^{\top} \cdot \boldsymbol{X}^{\dagger} \cdot \operatorname{diag}(\widetilde{\boldsymbol{\varepsilon}}),$$
(25)

where the LOO residual vector $\tilde{\boldsymbol{\varepsilon}} = \left[\operatorname{diag}(\boldsymbol{G}_{\boldsymbol{X}})\right]^{-1} \cdot \boldsymbol{G}_{\boldsymbol{X}} \boldsymbol{y}$, as defined in (10).

Proof of Corollary 9. For each $i \in [n]$, we have

$$\begin{aligned} \boldsymbol{x}_{n+1}^{\top} \widehat{\boldsymbol{\beta}}^{(\sim i)} &= \boldsymbol{x}_{n+1}^{\top} \cdot \left\{ \widehat{\boldsymbol{\beta}} - (\boldsymbol{X}^{\top} \boldsymbol{X})^{\dagger} \boldsymbol{x}_{i} \widetilde{\varepsilon}_{i} \right\} & \because \text{Corollary 4} \\ &= \widehat{y}_{n+1} - \boldsymbol{x}_{n+1}^{\top} (\boldsymbol{X}^{\top} \boldsymbol{X})^{\dagger} \boldsymbol{x}_{i} \widetilde{\varepsilon}_{i} & \because \widehat{y}_{n+1} = \boldsymbol{x}_{n+1}^{\top} \widehat{\boldsymbol{\beta}} \\ &= \widehat{y}_{n+1} - \boldsymbol{x}_{n+1}^{\top} \boldsymbol{X}^{\dagger} \boldsymbol{e}_{i} \boldsymbol{e}_{i}^{\top} \widetilde{\boldsymbol{\varepsilon}} & \because \boldsymbol{x}_{i} = \boldsymbol{X}^{\top} \boldsymbol{e}_{i} \text{ and } \widetilde{\varepsilon}_{i} = \boldsymbol{e}_{i}^{\top} \widetilde{\boldsymbol{\varepsilon}} \end{aligned}$$

in both data regimes. Collecting the expressions $x_{n+1}^{\top} \hat{\beta}^{(\sim i)}$ in a single matrix-vector equation, we obtain

$$\boldsymbol{x}_{n+1}^{\top} \begin{bmatrix} \widehat{\boldsymbol{\beta}}^{(\sim 1)} & \cdots & \widehat{\boldsymbol{\beta}}^{(\sim n)} \end{bmatrix} = \widehat{y}_{n+1} \cdot \boldsymbol{1}_{1,n} - \boldsymbol{x}_{n+1}^{\top} \boldsymbol{X}^{\dagger} \cdot \operatorname{diag}(\widetilde{\boldsymbol{\varepsilon}}),$$

where we recall $\operatorname{diag}(\widetilde{\boldsymbol{\varepsilon}}) \coloneqq \sum_{i=1}^{n} \widetilde{\varepsilon}_{i} \boldsymbol{e}_{i} \boldsymbol{e}_{i}^{\top}$.

It is evident from (24) and (25) that the predicted value based on the leave-*i*-out samples can be directly computed from (\mathbf{X}, \mathbf{y}) in a single operation for all $i \in [n]$ without having to construct and evaluate the performance of n individual models.

4 Column-partitioned regression

Let $\mathcal{J} \subseteq [p]$ be a nonempty set. Recall that $\mathbf{X}_{\star,\mathcal{J}} \in \mathbb{R}^{n \times |\mathcal{J}|}$ and $\mathbf{X}_{\star,\mathcal{J}^c} \in \mathbb{R}^{n \times |\mathcal{J}^c|}$ are column-partitioned submatrices of \mathbf{X} . In what follows, we consider two distinct but similar contexts where the columns of \mathbf{X} are partitioned. In Section 4.1, we analyze characteristics of the OLS estimator based on a subset of covariates $(\mathbf{X}_{\star,\mathcal{J}})$ in comparison to the OLS estimator reliant on the complete covariate set. In Section 4.2, we explore properties of the OLS estimator that minimizes the \mathcal{J} -seminorm, i.e., the norm of a vector $\hat{\boldsymbol{\beta}} \in \mathbb{R}^p$ confined to the index subset \mathcal{J} . Before we proceed, we direct the readers' attention to our remark concerning the accompaniment by classical results (Remark 1), which remains pertinent within this section.

4.1 Column-subsampled OLS

We define three sets as follows:

$$S_{1} \coloneqq \underset{\boldsymbol{\beta} \in \mathbb{R}^{p}}{\operatorname{arg\,min}} \|\boldsymbol{y} - \boldsymbol{X}\boldsymbol{\beta}\|_{2}^{2},$$

$$S_{2} \coloneqq \underset{\boldsymbol{\alpha} \in \mathbb{R}^{|\mathcal{J}|}}{\operatorname{arg\,min}} \|\boldsymbol{y} - \boldsymbol{X}_{\star,\mathcal{J}}\boldsymbol{\alpha}\|_{2}^{2},$$

$$S_{3} \coloneqq \underset{\boldsymbol{\Delta} \in \mathbb{R}^{|\mathcal{J}| \times |\mathcal{J}^{c}|}}{\operatorname{arg\,min}} \|\boldsymbol{X}_{\star,\mathcal{J}^{c}} - \boldsymbol{X}_{\star,\mathcal{J}}\boldsymbol{\Delta}\|_{F}^{2}.$$
(26)

Note that the set S_1 in (26) precisely corresponds to the set of OLS solutions, S, in Definition 1. Below, we present a result that establishes a connection between the solution sets S_1 , S_2 , and S_3 . Recall that for a vector $v \in \mathbb{R}^p$ and a set $\mathcal{J} \subseteq [p]$, we denote $v_{\mathcal{J}}$ as the subvector of v containing coordinates with indices exclusively within \mathcal{J} , and $v_{\mathcal{J}^c}$ as the subvector containing coordinates with indices within \mathcal{J}^c .

Theorem 2 (Cochran's formula). Let $X \in \mathbb{R}^{n \times p}$, $y \in \mathbb{R}^n$, and $\mathcal{J} \subseteq [p]$ be a nonempty set.

(a) Classical regime (n > p): If Assumption (A1) holds, then for any $\widehat{\beta} \in S_1$, $\widehat{\alpha} \in S_2$, $\widehat{\Delta} \in S_3$,

$$\widehat{\alpha} = \widehat{\beta}_{\mathcal{J}} + \widehat{\Delta}\widehat{\beta}_{\mathcal{J}^c}.$$
(27)

(b) High-dimensional regime $(n \leq p)$: If Assumption (B2) holds, then for any $\widehat{\beta} \in S_1$, $\widehat{\alpha} \in S_2$, $\widehat{\Delta} \in S_3$,

$$\boldsymbol{X}_{\star,\mathcal{J}}\widehat{\boldsymbol{\alpha}} = \boldsymbol{X}_{\star,\mathcal{J}}\left(\widehat{\boldsymbol{\beta}}_{\mathcal{J}} + \widehat{\boldsymbol{\Delta}}\widehat{\boldsymbol{\beta}}_{\mathcal{J}^c}\right),\tag{28}$$

where $X_{\star,\mathcal{J}} \in \mathbb{R}^{n \times |\mathcal{J}|}$ is the submatrix of X corresponding to the covariates with indices in \mathcal{J} . Moreover, if $\hat{\beta} \in S_1$, $\hat{\alpha} \in S_2$, $\hat{\Delta} \in S_3$ are each the unique minimum ℓ_2 -norm solutions, then

$$\widehat{\alpha} = \widehat{\beta}_{\mathcal{J}} + \widehat{\Delta}\widehat{\beta}_{\mathcal{J}^c}.$$
(29)

A proof of Theorem 2 is provided in Appendix D.1. The result presented in (27), which is established in the classical regime, is attributed to [Coc38] and is known as *Cochran's formula*. In this view, (28) and (29) can be seen as the extension of Cochran's formula to high-dimensions. We compare the two results.

In the classical regime, the sets S_1 to S_3 are singleton sets, which implies that the solutions $(\widehat{\alpha}, \widehat{\beta}, \widehat{\Delta})$ are unique. By contrast, in the high-dimensional regime, S_1 to S_3 contain infinitely many solutions, rendering the relationship in (28) valid for infinitely many tuples. Despite this multitude of triplets $(\widehat{\alpha}, \widehat{\beta}, \widehat{\Delta})$, they solely differ in the null space of the sub-design matrix $X_{\star,\mathcal{J}}$, and thus, the expressions on both sides of (28) yield identical prediction values for all $(\widehat{\alpha}, \widehat{\beta}, \widehat{\Delta}) \in S_2 \times S_1 \times S_3$. In essence, the relationship presented in (28) can be construed as the predictive counterpart of Cochran's formula.

However, it is feasible to reinstate the classical Cochran's formula even within high-dimensionals, provided that additional minimum ℓ_2 -norm constraints are imposed on the solutions within S_1 to S_3 . When considering the minimum ℓ_2 -norm solutions within S_1 to S_3 , we obtain (29) for the tuple $(\hat{\alpha}, \hat{\beta}_{\mathcal{J}}, \hat{\beta}_{\mathcal{J}^c}, \hat{\Delta})$, which exhibits the same relationship as that presented in (27) for the classical regime.

4.2 Partially regularized OLS

Here, we focus on the set S_1 as defined in (26). We define the \mathcal{J} -partially regularized OLS estimator as

$$\widehat{\boldsymbol{\beta}}^{[\mathcal{J}]} \in \underset{\boldsymbol{\beta} \in \mathcal{S}_1}{\arg\min} \|\boldsymbol{\beta}_{\mathcal{J}}\|_2^2, \tag{30}$$

where $\beta_{\mathcal{J}} \in \mathbb{R}^{|\mathcal{J}|}$ is the subvector of β whose coordinates are associated with $X_{\star,\mathcal{J}}$. When comparing the \mathcal{J} -partially regularized OLS estimator with the minimum ℓ_2 -norm OLS estimator, as defined in Definition 1, we see that the former solely minimizes the coefficients corresponding to those columns indexed by \mathcal{J} whereas the latter minimizes all coefficients. It is clear that if $\mathcal{J} = [p]$, then these two estimators coincide. At the same time, if rank $(\mathbf{X}) \geq p$, then \mathcal{S}_1 is a singleton set and the two estimators coincide once more regardless of the index set \mathcal{J} .

We now provide the decompositional form for the \mathcal{J} -partially regularized OLS estimator into expressions for those coefficients corresponding to \mathcal{J} and \mathcal{J}^c separately, the proof of which is presented in Appendix D.2. **Theorem 3** (Frisch-Waugh-Lovell theorem). Let $\mathbf{X} \in \mathbb{R}^{n \times p}$, $\mathbf{y} \in \mathbb{R}^n$, and $\mathcal{J} \subseteq [p]$ be a nonempty set. Denote $\mathbf{V} = \mathbf{X}_{\star,\mathcal{J}}$ and $\mathbf{W} = \mathbf{X}_{\star,\mathcal{J}^c}$.

(a) Classical regime (n > p): If Assumption (A1) holds, then

$$\widehat{\boldsymbol{\beta}}_{\mathcal{J}}^{[\mathcal{J}]} = \left(\boldsymbol{P}_{\boldsymbol{W}}^{\perp} \boldsymbol{V} \right)^{\dagger} \boldsymbol{P}_{\boldsymbol{W}}^{\perp} \boldsymbol{y}, \tag{31}$$

$$\widehat{\boldsymbol{\beta}}_{\mathcal{J}^c}^{[\mathcal{J}]} = \left(\boldsymbol{P}_{\boldsymbol{V}}^{\perp} \boldsymbol{W} \right)^{\dagger} \boldsymbol{P}_{\boldsymbol{V}}^{\perp} \boldsymbol{y}.$$
(32)

(b) High-dimensional regime $(n \leq p)$: If Assumption (B1) holds, then

$$\widehat{\boldsymbol{\beta}}_{\mathcal{J}}^{[\mathcal{J}]} = (\boldsymbol{P}_{\boldsymbol{W}}^{\perp} \boldsymbol{V})^{\dagger} \boldsymbol{P}_{\boldsymbol{W}}^{\perp} \boldsymbol{y}.$$
(33)

If Assumption (B2) additionally holds, then

$$\widehat{\boldsymbol{\beta}}_{\mathcal{J}}^{[\mathcal{J}]} = \boldsymbol{P}_{\boldsymbol{V}^{\top}} \boldsymbol{P}_{\boldsymbol{V}^{\dagger}\boldsymbol{W}}^{\perp} \boldsymbol{V}^{\dagger} \boldsymbol{y}, \qquad (34)$$

$$\widehat{\boldsymbol{\beta}}_{\mathcal{J}^c}^{[\mathcal{J}]} = \left(\boldsymbol{V}^{\dagger} \boldsymbol{W} \right)^{\dagger} \boldsymbol{V}^{\dagger} \boldsymbol{y}.$$
(35)

Let us dissect the results in Theorem 3. To begin, we note that the expression presented in (31), which is established in the classical regime, is attributed to [FW33] and [Lov63]. This result is commonly recognized as the Frisch-Waugh-Lovell (FWL) theorem within econometrics. Here, it is pertinent to remark that the set S_1 becomes a singleton in the classical regime under Assumption (A1). Consequently, the roles of \mathcal{J} and \mathcal{J}^c are symmetric in this setting.

Considering (31), we regard (33) as its corresponding counterpart in the high-dimensional regime. As such, we proceed to discuss the interpretation of this expression and elucidate the additional outcomes in (34) and (35).

(i) The FWL formula (33): Interestingly, (33) takes the same form as (31) and thus, has the same interpretation. Specifically, (33) is computed by regressing $P_W^{\perp} y$ on $P_W^{\perp} V$, where $P_W^{\perp} y$ is the residual vector from the OLS fit of y on W and $P_W^{\perp} V$ is the residual matrix from the column-wise OLS fit of V on W. In words, (33) measures the "impact" of V on y after "adjusting" for the impact of W.

Additionally, we can further rewrite (33) as

$$\begin{aligned} \widehat{\boldsymbol{\beta}}_{\mathcal{J}}^{[\mathcal{J}]} &= \left\{ (\boldsymbol{P}_{\boldsymbol{W}}^{\perp} \boldsymbol{V})^{\top} (\boldsymbol{P}_{\boldsymbol{W}}^{\perp} \boldsymbol{V}) \right\}^{\dagger} (\boldsymbol{P}_{\boldsymbol{W}}^{\perp} \boldsymbol{V})^{\top} \cdot \boldsymbol{P}_{\boldsymbol{W}}^{\perp} \boldsymbol{y} \\ &= \left\{ (\boldsymbol{P}_{\boldsymbol{W}}^{\perp} \boldsymbol{V})^{\top} (\boldsymbol{P}_{\boldsymbol{W}}^{\perp} \boldsymbol{V}) \right\}^{\dagger} (\boldsymbol{P}_{\boldsymbol{W}}^{\perp} \boldsymbol{V})^{\top} \boldsymbol{y} \\ &= (\boldsymbol{P}_{\boldsymbol{W}}^{\perp} \boldsymbol{V})^{\dagger} \boldsymbol{y}. \end{aligned}$$
(36)

Recall the two-step procedure to calculate $\widehat{\boldsymbol{\beta}}_{\mathcal{J}}^{[\mathcal{J}]}$ by regressing $\boldsymbol{P}_{\boldsymbol{W}}^{\perp}\boldsymbol{y}$ on $\boldsymbol{P}_{\boldsymbol{W}}^{\perp}\boldsymbol{V}$ after "residualization." The expression in (36) suggests that it is not crucial to residualize the response \boldsymbol{y} separately because it will be automatically accompanied by residualizing \boldsymbol{V} .

(ii) Additional outcomes in (34) and (35): While both (31) and (33) admit the same formulation, it may no longer be possible to express $\widehat{\beta}_{\mathcal{J}^c}^{[\mathcal{J}]}$ in the same form as in (32) in the high-dimensional setting. This is due to asymmetry between \mathcal{J} and \mathcal{J}^c caused by the partial regularization, as evident from (30).

To address this, we present supplementary results by imposing a stronger assumption in Assumption (B2). Given that Assumption (B2) implies Assumption (B1), the expression for $\hat{\beta}_{\mathcal{J}}^{[\mathcal{J}]}$ in (34) must be identical to that in (33) under Assumption (B2), despite their visible dissimilarity. That is,

Assumption (B2)
$$\Longrightarrow$$
 $(\boldsymbol{P}_{\boldsymbol{W}}^{\perp}\boldsymbol{V})^{\dagger}\boldsymbol{P}_{\boldsymbol{W}}^{\perp} = \boldsymbol{P}_{\boldsymbol{V}^{\top}}\boldsymbol{P}_{\boldsymbol{V}^{\dagger}\boldsymbol{W}}^{\perp}\boldsymbol{V}^{\dagger}.$ (37)

While the equation (37) might offer an intuitive geometric interpretation based on the subspaces associated to V and W, we currently do not have a clear interpretation and record this fact for potential reference.

It is important to acknowledge that the expressions for $\widehat{\boldsymbol{\beta}}_{\mathcal{J}^c}^{[\mathcal{J}]}$ in (32) and (35) are different, which is to be expected. To see this, observe that Assumption (B2) implies $\boldsymbol{P}_{\boldsymbol{V}} = \boldsymbol{I}_n$, resulting in $\boldsymbol{P}_{\boldsymbol{V}}^{\perp} = \boldsymbol{0}$. At the same time, $\operatorname{colsp}((\boldsymbol{V}\boldsymbol{V}^{\top})^{-1}\boldsymbol{W}) \subseteq \operatorname{colsp}(\boldsymbol{V})$ whereas $\operatorname{colsp}(\boldsymbol{P}_{\boldsymbol{V}}^{\perp}\boldsymbol{W}) \subseteq \operatorname{colsp}(\boldsymbol{V})^{\perp}$. Instead, (35) demonstrates that $\hat{\boldsymbol{\beta}}_{\mathcal{J}^c}^{[\mathcal{J}]} = \mathsf{OLS}(\boldsymbol{V}^{\dagger}\boldsymbol{W}, \boldsymbol{V}^{\dagger}\boldsymbol{y})$. That is, $\hat{\boldsymbol{\beta}}_{\mathcal{J}^c}^{[\mathcal{J}]}$ can be obtained by regressing $\boldsymbol{V}^{\dagger}\boldsymbol{y}$ onto $\boldsymbol{V}^{\dagger}\boldsymbol{W}$. Alternatively, we can express (35) as

$$\widehat{\boldsymbol{\beta}}_{\mathcal{J}^{c}}^{[\mathcal{J}]} = \left\{ (\boldsymbol{V}^{\dagger}\boldsymbol{W})^{\top} (\boldsymbol{V}^{\dagger}\boldsymbol{W}) \right\}^{\dagger} (\boldsymbol{V}^{\dagger}\boldsymbol{W})^{\top} \boldsymbol{V}^{\dagger}\boldsymbol{y} \\ = \left\{ (\boldsymbol{G}_{\boldsymbol{V}}\boldsymbol{W})^{\top} \cdot \boldsymbol{G}_{\boldsymbol{V}}^{-1} \cdot (\boldsymbol{G}_{\boldsymbol{V}}\boldsymbol{W}) \right\}^{\dagger} (\boldsymbol{G}_{\boldsymbol{V}}\boldsymbol{W})^{\top} \cdot \boldsymbol{G}_{\boldsymbol{V}}^{-1} \cdot \boldsymbol{G}_{\boldsymbol{V}}\boldsymbol{y},$$
(38)

$$= \left\{ \left(\boldsymbol{G}_{\boldsymbol{V}} \boldsymbol{W} \right)^{\top} \cdot \boldsymbol{G}_{\boldsymbol{V}}^{-1} \cdot \left(\boldsymbol{G}_{\boldsymbol{V}} \boldsymbol{W} \right) \right\}^{\dagger} \left(\boldsymbol{G}_{\boldsymbol{V}} \boldsymbol{W} \right)^{\top} \cdot \boldsymbol{y},$$
(39)

where $G_V = (VV^{\top})^{-1}$. In this view, (38) can be interpreted as the generalized least squares [Ait36]. This interpretation involves regressing the "response" $G_V y$ on the "covariates" $G_V W$, assuming a conditional noise variance of G_V .

As discussed in Section 3.2.1, $G_V y$ and $G_V W$ also represent the (scaled) LOO residuals between (V, y) and (V, W), respectively, and thus, play an analogous role to the in-sample residuals. In turn, similar to (34), we can view (38) as measuring the impact of W on y after adjusting for the impact of V. Further, similar to (36), (39) reveals that it is crucial to residualize W but not y.

4.3 Applications toward treatment effect estimation

A key application of Theorems 2 and 3 is the estimation of treatment effects. This is a central goal across numerous domains, ranging from the social sciences to medicine and e-commerce.

General setting. Consider *n* units. For each unit $i \in [n]$, let $x_i \in \mathbb{R}^p$ denote the vector of covariates, $Y_i(1), Y_i(0) \in \mathbb{R}$ denote the potential outcomes with and without treatment, respectively, and $Z_i \in \{0, 1\}$ denote the binary treatment indicator. Let

$$Y_{i} = Z_{i} \cdot Y_{i}(1) + (1 - Z_{i}) \cdot Y_{i}(0)$$

denote the observed outcome for the i-th unit. Our objective is to estimate the average treatment effect (ATE), defined as the expected value of the difference:

$$\tau = \mathbb{E}[Y(1) - Y(0)] = \frac{1}{n} \sum_{i=1}^{n} \{Y_i(1) - Y_i(0)\}.$$

Using this notation, we describe two canonical settings for treatment effect estimation: observational studies and randomized experiments. By carefully defining the index sets \mathcal{J} and \mathcal{J}^c and providing meanings, Theorems 2 and 3 offer profound insights within these contexts.

4.3.1 Observational studies with unmeasured confounding

Consider a study aimed at estimating the ATE τ from observational data. A popular strategy for ATE estimation is to regress Y_i on (Z_i, \boldsymbol{x}_i) , and then to interpret the regression coefficient associated with Z_i as the treatment effect estimator $\hat{\tau}$. However, in many cases, observational studies may suffer from unobserved

(or unmeasured) confounding, i.e., the treatment and control units may differ in important but unobserved aspects. For instance, when regressing Y_i on (Z_i, \boldsymbol{x}_i) , crucial variables \boldsymbol{u}_i for each unit *i* could have been omitted. When \boldsymbol{u}_i is related to both Z_i and Y_i , even conditional on \boldsymbol{x}_i (i.e., \boldsymbol{u}_i is an unmeasured confounder), the OLS coefficient of Z_i will be biased.

The consequences of neglecting the confounders \boldsymbol{u}_i in the analysis can be quantified using Theorem 2. Let $\boldsymbol{y} = \begin{bmatrix} Y_1 & \cdots & Y_n \end{bmatrix}^{\top}$ and $\boldsymbol{X} = \begin{bmatrix} \boldsymbol{X}^{\text{obs}} & \boldsymbol{X}^{\text{mis}} \end{bmatrix}$, where

$$oldsymbol{X}^{ ext{obs}} = egin{bmatrix} Z_1 & oldsymbol{x}_1^{ op} \ dots & dots \ Z_n & oldsymbol{x}_n^{ op} \end{bmatrix} \qquad ext{and} \qquad oldsymbol{X}^{ ext{mis}} = egin{bmatrix} oldsymbol{u}_1^{ op} \ dots \ oldsymbol{u}_n^{ op} \end{bmatrix}.$$

Corollary 10. Recall the notation established in Section 4.1. Let $X_{\star,\mathcal{J}} = X^{\text{obs}}$ and $X_{\star,\mathcal{J}^c} = X^{\text{mis}}$. Then, (27)–(29) of Theorem 2 hold under appropriate conditions.

The formulas associated with Corollary 10 are commonly referred to as the omitted-variable bias formulas [AP08] in econometrics, owing to their capability of quantifying the bias in the OLS coefficient of $X_{\star,\mathcal{J}}$ incurred by omitting variables in X_{\star,\mathcal{J}^c} . In essence, when the OLS coefficient $\hat{\beta}_{\mathcal{J}}$ for $X_{\star,\mathcal{J}}$ derived from the full regression based on all variables is unbiased, the OLS coefficient $\hat{\alpha}$ obtained from the column-subsampled regression has a bias term $\hat{\Delta}\hat{\beta}_{\mathcal{J}^c}$. This bias term equals the product of two factors: the OLS coefficient of $X_{\star,\mathcal{J}}$ derived by regressing $X_{\star,\mathcal{J}}$ on X_{\star,\mathcal{J}^c} and the coefficient of X_{\star,\mathcal{J}^c} in the full regression.

4.3.2 Covariate adjustment in randomized experiments

Consider a randomized experiment. Unlike the observational study setting of Section 4.3.1, there are no unobserved confounders since the treatment is randomly assigned. As such, the simple difference-in-means, which takes the difference of the sample outcome means of the treatment and control groups, provides an unbiased estimator of τ . Nevertheless, the covariates are completely ignored in the estimation procedure using the difference-in-means.

Despite the attractiveness of the difference-in-means estimator, the hope is that utilizing covariate information can improve estimation efficiency. In this spirit, Fisher [Fis25] proposed the analysis of covariance (ANCOVA), which regresses Y_i on (Z_i, \boldsymbol{x}_i) and uses the coefficient of Z_i , denoted as $\hat{\tau}$, as the estimator of τ . Within the classical regime, this remains a standard strategy across numerous fields. We can extend ANCOVA to high-dimensions by revisiting (30) and defining the index sets \mathcal{J} and \mathcal{J}^c appropriately.

To be precise, we consider the following partially regularized OLS interpolator:

$$\widehat{\boldsymbol{\beta}}^{\exp} \in \underset{\boldsymbol{\beta}^{\exp} \in \mathcal{S}_{1}^{\exp}}{\operatorname{arg\,min}} \|\boldsymbol{\beta}\|_{2} \quad \text{subject to} \qquad \mathcal{S}_{1}^{\exp} = \underset{\boldsymbol{\beta}^{\exp} \in \mathbb{R}^{p+1}}{\operatorname{arg\,min}} \|\boldsymbol{y} - \boldsymbol{X}^{\exp} \boldsymbol{\beta}^{\exp}\|_{2}^{2},$$
where
$$\boldsymbol{\beta}^{\exp} = \begin{bmatrix} \alpha \\ \boldsymbol{\beta} \end{bmatrix}, \quad \boldsymbol{y} = \begin{bmatrix} Y_{1} \\ \vdots \\ Y_{n} \end{bmatrix}, \quad \text{and} \quad \boldsymbol{X}^{\exp} = \begin{bmatrix} Z_{1} & \boldsymbol{x}_{1}^{\top} \\ \vdots \\ Z_{n} & \boldsymbol{x}_{n}^{\top} \end{bmatrix}$$

Indexing the coordinates of $\hat{\beta}^{exp} \in \mathbb{R}^{p+1}$ with $\{0, \ldots, p\}$, we can write the estimator as

$$\widehat{\boldsymbol{\tau}} = \widehat{\boldsymbol{\beta}}_0^{\exp}.$$

By letting $\mathcal{J} = \{1, \ldots, p\}$ and $\mathcal{J}^c = \{0\}$, Theorem 3 immediately provides the closed-form expression for this estimator, $\hat{\tau} = \hat{\boldsymbol{\beta}}_{\mathcal{J}^c}^{\exp}$, interpreted as the subvector of the partially regularized OLS estimator $\hat{\boldsymbol{\beta}}^{\exp}$.

Corollary 11. Let $\boldsymbol{y} = \begin{bmatrix} Y_1, \dots, Y_n \end{bmatrix}^\top \in \mathbb{R}^{n \times 1}, \ \boldsymbol{X} = \begin{bmatrix} \boldsymbol{x}_1 & \cdots & \boldsymbol{x}_n \end{bmatrix}^\top \in \mathbb{R}^{n \times p}, \ \boldsymbol{Z} = \begin{bmatrix} Z_1 & \cdots & Z_n \end{bmatrix}^\top \in \mathbb{R}^{n \times 1}.$

(a) Classical regime (n > p): If Assumption (A1) holds, then

$$\widehat{\tau} = \left(\boldsymbol{P}_{\boldsymbol{X}}^{\perp} \boldsymbol{Z} \right)^{\mathsf{T}} \boldsymbol{P}_{\boldsymbol{X}}^{\perp} \boldsymbol{y}$$

(b) High-dimensional regime $(n \leq p)$: If Assumption (B1) holds, then

$$\widehat{ au} = \left(oldsymbol{X}^{\dagger}oldsymbol{Z}
ight)^{\intercal}oldsymbol{X}^{\dagger}oldsymbol{y}$$

Proof of Corollary 11. The Frisch-Waugh-Lovell theorem (Theorem 3) directly implies this corollary. Specifically, it suffices to choose V = X and W = Z in the expressions for $\hat{\beta}_{\mathcal{I}^c}^{[\mathcal{I}]}$ in (35) and (32).

Remark 5 (Beyond ANCOVA). Under the potential outcomes framework of Neyman [Ney23], Freedman [Fre08a, Fre08b] analyzed ANCOVA and highlighted several negative results. In response to these criticisms, Lin [Lin13] provided a remedy by regressing Y_i on $(Z_i, \boldsymbol{x}_i, Z_i \cdot \boldsymbol{x}_i)$. This estimator is equivalent to regressing Y_i on $(1, \boldsymbol{x}_i)$ for treatment and control separately, and taking the difference of the coefficients associated with each intercept as the estimator of τ . Notably, the current literature exists within the classical regime. Theorem 3 may be useful to analyze the estimator proposed by [Lin13] in high-dimensions. We leave a formal treatment on this subject as important future work.

5 Statistical results

Up until this point, we have not made any stochastic assumptions. As such, all results thus far are purely algebraic. The purpose of this section is to now investigate statistical properties of the OLS minimum ℓ_2 -norm estimator under a particular stochastic model.

5.1 Setting

5.1.1 Stochastic assumptions

To perform inference, we postulate the Generalized Gauss-Markov linear model [Ait36].

(C1) Let $X \in \mathbb{R}^{n \times p}$ and $\beta \in \mathbb{R}^{p}$. A random vector $y \in \mathbb{R}^{n}$ is generated by

$$\boldsymbol{y} = \boldsymbol{X}\boldsymbol{\beta} + \boldsymbol{\varepsilon},\tag{40}$$

where **X** is fixed, and $\boldsymbol{\varepsilon}$ is a random vector with $\mathbb{E}[\boldsymbol{\varepsilon}] = \mathbf{0}$ and $\operatorname{Cov}(\boldsymbol{\varepsilon}) = \boldsymbol{\Sigma}$.

We note that (X,β) are considered deterministic quantities. Hence, the randomness in y is driven by ε .

5.1.2 Statistical inference

Throughout this section, we define

$$\boldsymbol{\beta}^* = \boldsymbol{P}_{\boldsymbol{X}^{ op}} \boldsymbol{\beta} = \boldsymbol{X}^{\dagger} \boldsymbol{X} \boldsymbol{\beta}$$

as the orthogonal projection of β onto $\operatorname{rowsp}(X)$. Note that $\beta' = \beta^*$ is the minimum ℓ_2 -norm solution to the equation $\mathbb{E}[y] = X\beta'$ under Assumption (C1).

In the classical regime under Assumption (A1), $\mathbf{X}^{\dagger}\mathbf{X} = \mathbf{I}_{p}$, and therefore, $\boldsymbol{\beta}^{*} = \boldsymbol{\beta}$. However, in the high-dimensional regime (p > n), the *p*-dimensional vector $\boldsymbol{\beta}$ cannot be uniquely determined solely from n measurements. Instead, we can identify a subspace $\mathcal{V}_{\boldsymbol{\beta}} \subseteq \mathbb{R}^{p}$ with codimension p - n that contains $\boldsymbol{\beta}$ and is orthogonal to rowsp (\mathbf{X}) in \mathbb{R}^{p} . Thus, we may aim at a more realistic objective of estimating $\boldsymbol{\beta}^{*} = \pi_{\mathrm{rowsp}(\mathbf{X})}(\boldsymbol{\beta}) = \arg\min_{\boldsymbol{\beta}' \in \mathcal{V}_{\boldsymbol{\beta}}} \|\boldsymbol{\beta}'\|_{2}$ instead of trying to estimate $\boldsymbol{\beta}$ in a similar manner as the ridge regression estimator of [SD12].

5.1.3 Some general results

The following lemma presents an elementary result on the first and second moments of $\hat{\beta} = OLS(X, y)$ under Assumption (C1).

Proposition 1. Let $X \in \mathbb{R}^{n \times p}$, $y \in \mathbb{R}^n$, and Assumption (C1) hold.

(a) Classical regime (n > p): Then we have

$$\mathbb{E}[\widehat{oldsymbol{eta}}] = oldsymbol{eta}, \qquad ext{Cov}(\widehat{oldsymbol{eta}}) = oldsymbol{X}^\dagger \cdot oldsymbol{\Sigma} \cdot (oldsymbol{X}^\dagger)^ op.$$

(b) High-dimensional regime $(n \leq p)$: Then we have

$$\mathbb{E}[\widehat{\boldsymbol{\beta}}] = \boldsymbol{\beta}^*, \qquad \operatorname{Cov}(\widehat{\boldsymbol{\beta}}) = \boldsymbol{X}^{\dagger} \cdot \boldsymbol{\Sigma} \cdot (\boldsymbol{X}^{\dagger})^{\top}.$$

Proof of Proposition 1. Recall from (2) that $\widehat{\boldsymbol{\beta}} = \boldsymbol{X}^{\dagger}\boldsymbol{y}$ and thus, $\widehat{\boldsymbol{\beta}} = \boldsymbol{X}^{\dagger}(\boldsymbol{X}\boldsymbol{\beta} + \boldsymbol{\varepsilon}) = \boldsymbol{\beta}^{*} + \boldsymbol{X}^{\dagger}\boldsymbol{\varepsilon}$. Then it follows from Assumption (C1) that $\mathbb{E}[\widehat{\boldsymbol{\beta}}] = \boldsymbol{\beta}^{*}$ and $\operatorname{Cov}(\widehat{\boldsymbol{\beta}}) = \boldsymbol{X}^{\dagger} \cdot \mathbb{E}[\boldsymbol{\varepsilon}\boldsymbol{\varepsilon}^{\top}] \cdot (\boldsymbol{X}^{\dagger})^{\top} = \boldsymbol{X}^{\dagger} \cdot \boldsymbol{\Sigma} \cdot (\boldsymbol{X}^{\dagger})^{\top}$. \Box

Given that the OLS minimum ℓ_2 -norm estimator admits the same expression in both regimes, as discussed in Section 2.1, it is not surprising that the first and second moments of $\hat{\beta}$ admit the same expression as well.

Furthermore, we remark that $\tilde{\boldsymbol{\beta}} \in \mathbb{R}^p$ is an unbiased estimator of $\boldsymbol{\beta}^*$ if and only if $\tilde{\boldsymbol{\beta}}$ matches the predictive capabilities of $\boldsymbol{\beta}$ with respect to \boldsymbol{X} , as expressed by $\mathbb{E}[\boldsymbol{X}\tilde{\boldsymbol{\beta}}] = \boldsymbol{X}\boldsymbol{\beta}$. We formalize this observation in the following proposition.

Proposition 2. Let $X \in \mathbb{R}^{n \times p}$ and let $\beta \in \mathbb{R}^{p}$. Suppose that either Assumption (A1) or Assumption (B1) holds. For any estimator $\tilde{\beta} \in \mathbb{R}^{p}$ of $\beta^{*} = X^{\dagger}X\beta$, the following are true:

(a) If $\mathbb{E}[\widetilde{\beta}] = \beta^*$, then $\mathbb{E}[\mathbf{X}\widetilde{\beta}] = \mathbf{X}\beta$.

(b) Conversely, if $\mathbb{E}[\mathbf{X}\widetilde{\boldsymbol{\beta}}] = \mathbf{X}\boldsymbol{\beta}$, then $\mathbf{X}^{\dagger}\mathbf{X} \cdot \mathbb{E}[\widetilde{\boldsymbol{\beta}}] = \boldsymbol{\beta}^{*}$.

Proof of Proposition 2. To prove (a), observe that $\mathbf{X}^{\dagger}\mathbf{X} = \mathbf{I}_{p}$ when Assumption (A1) holds (rank (\mathbf{X}) = p) and $\mathbf{X}\mathbf{X}^{\dagger} = \mathbf{I}_{n}$ when Assumption (B1) holds (rank (\mathbf{X}) = n). Due to the linearity of expectation, $\mathbb{E}[\mathbf{X}\widetilde{\boldsymbol{\beta}}] = \mathbf{X}\mathbb{E}[\widetilde{\boldsymbol{\beta}}] = \mathbf{X}\boldsymbol{\beta}^{*} = \mathbf{X}\mathbf{X}^{\dagger}\mathbf{X}\boldsymbol{\beta} = \mathbf{X}\boldsymbol{\beta}.$

To establish (b), suppose that $\mathbb{E}[X\widetilde{\beta}] = X\beta$. Then, $\mathbb{E}[\widetilde{\beta}] = X^{\dagger}X\mathbb{E}[\widetilde{\beta}] = X^{\dagger}\mathbb{E}[X\widetilde{\beta}] = X^{\dagger}X\beta = \beta^{*}$. \Box

5.2 The Gauss-Markov theorem

Consider the specialized setting where the noise variance is homoskedastic, i.e., $\Sigma = \sigma^2 I_n$. Next, we provide an analogous result of the Gauss-Markov theorem in high-dimensions. To this end, we use the following useful notation: given two symmetric matrices A, B, we write $A \leq B$ to denote the Löwner order, i.e., B - A is positive semidefinite.

Theorem 4 (Gauss-Markov theorem). Let $X \in \mathbb{R}^{n \times p}$, $y \in \mathbb{R}^n$, and Assumption (C1) holds with $\Sigma = \sigma^2 I_n$.

- (a) Classical regime (n > p): Suppose that Assumption (A1) holds. If $\hat{\boldsymbol{\beta}} = \text{OLS}(\boldsymbol{X}, \boldsymbol{y})$ and $\tilde{\boldsymbol{\beta}}$ is any unbiased estimator of $\boldsymbol{\beta}$ that is linear in \boldsymbol{y} , then $\text{Cov}(\hat{\boldsymbol{\beta}}) \preceq \text{Cov}(\tilde{\boldsymbol{\beta}})$.
- (b) High-dimensional regime $(n \leq p)$: Suppose that Assumption (B1) holds. If $\hat{\boldsymbol{\beta}} = \text{OLS}(\boldsymbol{X}, \boldsymbol{y})$ and $\tilde{\boldsymbol{\beta}}$ is an estimator of $\boldsymbol{\beta}$ that is linear in \boldsymbol{y} such that $\mathbb{E}[\boldsymbol{X}\tilde{\boldsymbol{\beta}}] = \boldsymbol{X}\boldsymbol{\beta}$, then

1.
$$\boldsymbol{v}^{\top} \operatorname{Cov}(\widehat{\boldsymbol{\beta}}) \boldsymbol{v} \leq \boldsymbol{v}^{\top} \operatorname{Cov}(\widehat{\boldsymbol{\beta}}) \boldsymbol{v}$$
 for all $\boldsymbol{v} \in \operatorname{rowsp}(\boldsymbol{X})$,

2. $\operatorname{tr} \operatorname{Cov}(\widehat{\boldsymbol{\beta}}) \leq \operatorname{tr} \operatorname{Cov}(\widetilde{\boldsymbol{\beta}}).$

In the classical regime (n > p), Theorem 4 states that $\boldsymbol{v}^{\top} \operatorname{Cov}(\widehat{\boldsymbol{\beta}}) \boldsymbol{v} \leq \boldsymbol{v}^{\top} \operatorname{Cov}(\widetilde{\boldsymbol{\beta}}) \boldsymbol{v}$ for all unbiased linear estimators $\widetilde{\boldsymbol{\beta}}$ and all vectors $\boldsymbol{v} \in \mathbb{R}^p$. This fundamental result is credited to Gauss [Gau23] and is known as the Gauss-Markov theorem.

When $n \leq p$, constructing an unbiased estimator for β is infeasible without additional assumptions due to the information loss caused by multiplying β with X. In such cases, our goal is to estimate $\tilde{\beta}$ that is "unbiased through the lens of X." This objective is reflected in the specification $\mathbb{E}[X\tilde{\beta}] = X\beta$ for the class of linear estimators considered in part (b) of Theorem 4. Observe that this is the same with the class of linear estimators $\tilde{\beta}$ such that $\pi_{\text{rowsp}}(X)(\tilde{\beta}) = \beta^*$ by Proposition 2.

In high-dimensions, Theorem 4 provides a slightly weaker, yet conceptually similar conclusion. Part (b) of Theorem 4 states that $\hat{\beta}$ is "best" among all linear estimators of β that satisfy $X\tilde{\beta} = X\beta$ in the following two senses: (1) $\hat{\beta}$ has the minimal covariance when restricted to the subspace rowsp $(X) \subseteq \mathbb{R}^p$, and (2) $Cov(\hat{\beta})$ has the smallest sum of eigenvalues, which is equal to the trace or nuclear norm of the covariance.

Remark 6 (A simple counter-example). In the high-dimensional regime, we cannot achieve the exact same strong conclusion as in the classical regime. Here, we provide a simple counter-example with n = 1 and

p = 2. Let $\mathbf{X} = [1, 0]$. Then $\mathbf{X}^{\dagger} = \mathbf{X}^{\top}$ and $S_R = \{\mathbf{X}^{\top} + \alpha \mathbf{e}_2 : \alpha \in \mathbb{R}\}$. Letting $\widetilde{\boldsymbol{\beta}}_{\alpha} = (\mathbf{X}^{\top} + \alpha)\mathbf{y}$ and $\widehat{\boldsymbol{\beta}} = \mathbf{X}^{\top}\mathbf{y}$, we can easily verify that

$$\operatorname{Cov}(\widetilde{\boldsymbol{\beta}}_{\alpha}) = \begin{bmatrix} 1 & \alpha \\ \alpha & \alpha^2 \end{bmatrix}, \quad \operatorname{Cov}(\widehat{\boldsymbol{\beta}}) = \begin{bmatrix} 1 & 0 \\ 0 & 0 \end{bmatrix}$$

Observe that

$$\operatorname{Cov}(\widetilde{\boldsymbol{\beta}}_{\alpha}) - \operatorname{Cov}(\widehat{\boldsymbol{\beta}}) = \begin{bmatrix} 0 & \alpha \\ \alpha & \alpha^2 \end{bmatrix}$$

is not positive semidefinite unless $\alpha = 0$.

Remark 7 (Extension to Gauss-Markov model with heteroskedastic errors). Suppose that Assumption (C1) holds with $\Sigma = \text{Cov}(\varepsilon)$ being a positive definite matrix, which is not necessarily a scaled identity matrix $\sigma^2 \mathbf{I}_n$ for some $\sigma > 0$. Letting $\Sigma^{1/2} = \mathbf{U} \mathbf{S}^{1/2} \mathbf{U}^{\top}$, where $\mathbf{U} \mathbf{S} \mathbf{U}^{\top}$ is an eigendecomposition of Σ and $\Sigma^{-1/2} = (\Sigma^{1/2})^{-1}$, we can transform the data and rewrite (40) as

$$\mathbf{\Sigma}^{-1/2} oldsymbol{y} = \mathbf{\Sigma}^{-1/2} oldsymbol{X} oldsymbol{eta} + \mathbf{\Sigma}^{-1/2} oldsymbol{arepsilon}$$

Observe that the transformed error $\varepsilon' \coloneqq \Sigma^{-1/2} \varepsilon$ has mean **0** and covariance I_n . Therefore, the estimator

$$\widehat{oldsymbol{eta}}^{oldsymbol{\Sigma}}\coloneqq ext{OLS}ig(oldsymbol{\Sigma}^{-1/2}oldsymbol{X},oldsymbol{\Sigma}^{-1/2}oldsymbol{y}ig)=ig(oldsymbol{\Sigma}^{-1/2}oldsymbol{X}ig)^{\dagger}oldsymbol{\Sigma}^{-1/2}oldsymbol{y}$$

is the best linear unbiased estimator in the sense of Theorem 4. Note that in the classical regime, this estimator $\hat{\beta}^{\Sigma}$ is indeed the generalized OLS estimator [Ait36]:

$$\widehat{\boldsymbol{\beta}}^{\boldsymbol{\Sigma}} = \left(\boldsymbol{\Sigma}^{-1/2} \boldsymbol{X}\right)^{\dagger} \boldsymbol{\Sigma}^{-1/2} \boldsymbol{y} \\ = \left\{ \left(\boldsymbol{\Sigma}^{-1/2} \boldsymbol{X}\right)^{\top} \left(\boldsymbol{\Sigma}^{-1/2} \boldsymbol{X}\right) \right\}^{-1} \cdot \left(\boldsymbol{\Sigma}^{-1/2} \boldsymbol{X}\right)^{\top} \boldsymbol{\Sigma}^{-1/2} \boldsymbol{y} \\ = \left\{ \boldsymbol{X}^{\top} \boldsymbol{\Sigma}^{-1} \boldsymbol{X} \right\}^{-1} \cdot \boldsymbol{X}^{\top} \boldsymbol{\Sigma}^{-1} \boldsymbol{y}.$$

5.3 Homoskedastic variance estimation

We continue under the homoskedastic setting described in Section 5.2. In the classical regime, the in-sample residuals are often central in the construction of an unbiased estimator for σ^2 :

$$\widehat{\sigma}^2 = \frac{1}{n-p} \cdot \| \boldsymbol{P}_{\boldsymbol{X}}^{\perp} \boldsymbol{y} \|_2^2.$$
(41)

Of course, it is not prudent to apply the same strategy in (41) for the high-dimensional regime as the OLS interpolator perfectly fits the in-sample data, i.e., $P_X^{\perp} y = 0$. For this purpose, we turn to the LOO residuals, which are nontrivial in both data regimes, to construct a variance estimator for σ^2 . See Section 3.2.1 for a refresher on the LOO residuals for each setting.

Theorem 5. Let $X \in \mathbb{R}^{n \times p}$, $y \in \mathbb{R}^n$, and Assumption (C1) hold with $\Sigma = \sigma^2 I_n$.

(a) Classical regime (n > p): Let Assumption (A1) hold. Define the variance estimator as

$$\widehat{\sigma}^2 = \frac{\|\widetilde{\boldsymbol{\varepsilon}}\|_2^2}{\left\| \left[\operatorname{diag}(\boldsymbol{P}_{\boldsymbol{X}}^{\perp}) \right]^{-1} \cdot \boldsymbol{P}_{\boldsymbol{X}}^{\perp} \right\|_{\mathrm{F}}^2},\tag{42}$$

where P_X^{\perp} and $\tilde{\epsilon}$ are defined as in (9), and $\|\cdot\|_{\mathrm{F}}$ is the Frobenius norm. Then

$$\mathbb{E}[\hat{\sigma}^2] = \sigma^2. \tag{43}$$

(b) High-dimensional regime $(n \leq p)$: Let Assumption (B1) hold. Define the variance estimator as

$$\widehat{\sigma}^{2} = \frac{\|\widetilde{\boldsymbol{\varepsilon}}\|_{2}^{2}}{\|\left[\operatorname{diag}(\boldsymbol{G}_{\boldsymbol{X}})\right]^{-1} \cdot \boldsymbol{G}_{\boldsymbol{X}}\|_{\mathrm{F}}^{2}},\tag{44}$$

where G_X and $\tilde{\varepsilon}$ are defined as in (10). Then

$$\mathbb{E}[\widehat{\sigma}^2] = \sigma^2 + \frac{\left\|\mathbb{E}[\widehat{\boldsymbol{\varepsilon}}]\right\|_2^2}{\left\|\left[\operatorname{diag}(\boldsymbol{G}_{\boldsymbol{X}})\right]^{-1} \cdot \boldsymbol{G}_{\boldsymbol{X}}\right\|_{\mathrm{F}}^2}.$$
(45)

Beginning with the classical regime, Theorem 5 establishes that the LOO residuals can be used to construct an unbiased variance estimator. To the best of our knowledge, the estimator defined in (42) has not been proposed in the literature. Meanwhile, (45) shows that the analogous variance estimator in the high-dimensional regime (44) is conservative with bias

$$\frac{\|\mathbb{E}[\tilde{\boldsymbol{\varepsilon}}]\|_{2}^{2}}{\|[\operatorname{diag}(\boldsymbol{G}_{\boldsymbol{X}})]^{-1} \cdot \boldsymbol{G}_{\boldsymbol{X}}\|_{\mathrm{F}}^{2}}, \quad \text{where} \quad \mathbb{E}[\tilde{\boldsymbol{\varepsilon}}] = \left[\operatorname{diag}(\boldsymbol{G}_{\boldsymbol{X}})\right]^{-1} \cdot \boldsymbol{G}_{\boldsymbol{X}} \mathbb{E}[\boldsymbol{y}]. \tag{46}$$

Though overly complicated, (43) can also be expressed analogously to (45); however, within the classical regime, we have

$$\mathbb{E}[\widetilde{\boldsymbol{\varepsilon}}] = \left[\operatorname{diag}(\boldsymbol{P}_{\boldsymbol{X}}^{\perp})\right]^{-1} \cdot (\boldsymbol{P}_{\boldsymbol{X}}^{\perp}) \cdot \mathbb{E}[\boldsymbol{y}] = \left[\operatorname{diag}^{-1}(\boldsymbol{P}_{\boldsymbol{X}}^{\perp})\right]^{-1} \cdot \boldsymbol{P}_{\boldsymbol{X}}^{\perp} \cdot \boldsymbol{X}\boldsymbol{\beta}^{*} = \boldsymbol{0},$$

since $P_X^{\perp} \cdot X = 0$. In turn, $\hat{\sigma}^2$, as defined in (42), is unbiased.

In Section 6 to follow, we conduct simulations to assess the performance of the variance estimator in (44).

6 Simulations

This section extends our exploration of the OLS interpolator's stochastic properties via simulation studies.

6.1 Predictive inference with jackknife and jackknife+

Here, we focus on conducting predictive inference for new out-of-sample data points using the jackknife and jackknife+ prediction intervals described in Section 3.2.2. In particular, we aim to investigate the coverage properties of these intervals for the OLS interpolator. We emphasize that the sampling procedure for this subsection considers $\{(x_i, y_i) : i \in [n+1]\}$ as i.i.d. random draws.

Sample size	jackknife		jackknife+	
Sample Size	Coverage probability	Interval length	Coverage probability	Interval length
n = 25	0.865	4.433	0.922	5.268
n = 50	0.876	4.609	0.898	4.872
n = 75	0.885	4.808	0.909	5.095
n = 100	0.883	5.094	0.901	5.249
n = 125	0.880	5.609	0.903	5.827
n = 150	0.880	6.584	0.903	6.758
n = 175	0.860	8.865	0.904	9.281
n = 200	0.524	53.203	0.919	70.575

Table 2: Coverage results for nominal 90% confidence intervals across 10000 replications.

Table 3: Coverage results for nominal 95% confidence intervals across 10000 replications.

Sample size	jackkni	fe	jackknife+	
Sample Size	Coverage probability	Interval length	Coverage probability	Interval length
n = 25	0.915	5.117	0.961	6.380
n = 50	0.925	5.399	0.957	6.188
n = 75	0.932	5.635	0.959	6.289
n = 100	0.934	5.970	0.952	6.273
n = 125	0.928	6.563	0.949	6.926
n = 150	0.929	7.657	0.955	8.140
n = 175	0.907	10.186	0.955	11.062
n = 200	0.605	69.261	0.961	95.147

Data generating process. We set p = 200, and choose $\boldsymbol{\beta} = p^{-1/2} \cdot \mathbf{1}_p$. For each simulation instance, the data $\{(\boldsymbol{x}_i, y_i) : i \in [n+1]\}$ is generated by drawing i.i.d. random covariates $\boldsymbol{x}_i \sim \mathsf{N}(\mathbf{0}, \boldsymbol{I}_p)$ and responses $y_i \sim \mathsf{N}(\boldsymbol{x}_i^\top \boldsymbol{\beta}, 1)$ for all $i \in [n+1]$, where $\mathsf{N}(\boldsymbol{\mu}, \boldsymbol{\Sigma})$ represents the Gaussian distribution with mean $\boldsymbol{\mu}$ and covariance $\boldsymbol{\Sigma}$. We repeat the simulation 10000 times for each sample size $n \in \{25, 50, 75, 100, 125, 150, 175, 200\}$.

Simulation results. For each simulation repeat, we construct two predictive intervals: one based on the jackknife as in (22) and the other based on the jackknife+ as in (23). Empirical coverage probabilities and average interval lengths for y_{n+1} over all repeats at the 90% and 95% nominal marks are reported in Tables 2 and 3, respectively. The results indicate that the jackknife+ coverage consistently achieves the nominal target across all sample sizes, while the jackknife slightly undercovers in general, with more pronounced undercoverage occurring when $n \ll p$ (i.e., n = 25) and $n \approx p$ (i.e., n = 175 or 200). These cases correspond to the settings where the OLS interpolator becomes more "unstable," aligning with the observations from the simulation studies of [BCRT21]. We reiterate that our key contribution within this context lies in the formulas established in Corollaries 3 and 9, which enable efficient computation of the LOO residuals and fast construction of jackknife and jackknife+ prediction intervals for the OLS interpolator.

6.2 Homoskedastic variance estimation

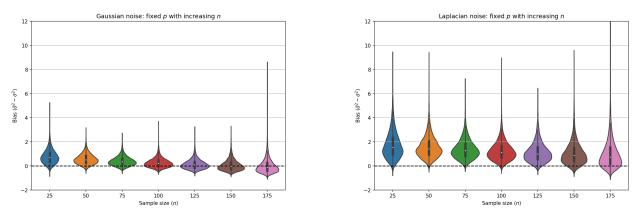
To evaluate the performance of the LOO-residual-based homoskedastic variance estimator outlined in (44), we conduct three simulations to examine its finite-sample bias from various perspectives. Although we assume the Gauss-Markov model per Assumption (C1), where X is fixed and ε is random in generating y, we also introduce randomness in X in our experiments to assess the estimator's average performance.

Simulation I: We first study the bias with fixed p and varying n, exploring two response noise distributions.

Data generating process. We fix p = 200 and set $\beta = p^{-1/2} \cdot \mathbf{1}_p$. We consider varying sample sizes $n \in \{25, 50, 75, 100, 125, 150, 175\}$ and conduct 10000 simulation repeats for each n. For each repeat, we generate i.i.d. random covariates $\mathbf{x}_i \sim \mathsf{N}(\mathbf{0}, \mathbf{I}_p)$ for all $i \in [n]$; the response $\mathbf{y} = \mathbf{X}\beta + \boldsymbol{\varepsilon}$ is constructed by sampling random noise $\boldsymbol{\varepsilon}$ with entries drawn i.i.d. from either a Gaussian or Laplacian distribution with mean zero and unit variance. The Gaussian and Laplacian distributions are representative choices from the class of sub-Gaussian and sub-exponential distributions, respectively.

Simulation results. In each simulation repeat, we compute the LOO-residual-based homoskedastic variance estimator for the OLS interpolator, as presented in (44). Figure 1 displays violin plots that visualize the estimated density for the distribution of the variance estimation error, i.e., $\hat{\sigma}^2 - \sigma^2$, for individual sample sizes. As expected from (45) in Theorem 5, the LOO-residual-based variance estimator is conservative. Nonetheless, our simulations reveal a decreasing trend in the average estimation error as the sample size ngrows, even though its variance might increase. In particular, for Gaussian noise, the average estimation error is nearly zero when $n \in \{125, 150, 175\}$ (Figure 1a). For Laplacian noise, the estimation errors tend to be larger than the Gaussian case (see Figure 1b), likely due to the heavier tail of the noise distribution.

Simulation II: Next, we analyze the bias with a fixed ratio of n/p and increasing dimension p.



(a) Gaussian noise with mean zero and unit variance.

(b) Laplacian noise with mean zero and unit variance.

Figure 1: Violin plots for the estimation error $\hat{\sigma}^2 - \sigma^2$ of the LOO-residual-based variance estimator in (44) for the OLS interpolator over 10000 repeats with fixed p = 200 and varying $n \in \{25, 50, 75, 100, 125, 150, 175\}$. For both noise distributions, the average estimation error appears to decrease as the sample size n increases.

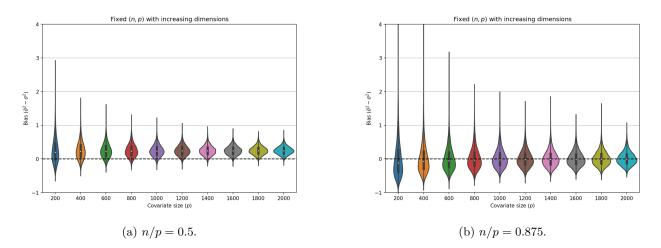


Figure 2: Violin plots for the estimation error $\hat{\sigma}^2 - \sigma^2$ of the LOO-residual-based variance estimator in (44) for the OLS interpolator over 10000 repeats with a fixed aspect ratio n/p and varying $p \in \{200, 400, \dots, 2000\}$.

Data generating process. Building on Simulation I, we consider two fixed aspect ratios, $n/p \in \{0.5, 0.875\}$. For each covariate size $p \in \{200, 400, 600, \dots, 2000\}$, we generate the true model $\beta = p^{-1/2} \cdot \mathbf{1}_p$. Then, we repeat the simulation 10000 times for each setting by drawing i.i.d. random covariates $\mathbf{x}_i \sim \mathsf{N}(\mathbf{0}, \mathbf{I}_p)$ for each $i \in [n]$ and generating the response $\mathbf{y} = \mathbf{X}\beta + \boldsymbol{\varepsilon}$ by sampling random response noise as $\boldsymbol{\varepsilon} \sim \mathsf{N}(\mathbf{0}, \mathbf{I}_n)$.

Simulation results. In each simulation repeat, we compute the variance estimator in (44). Figure 2 visualizes the estimated density of the estimation error $\hat{\sigma}^2 - \sigma^2$ for the variance estimator at each p. We observe that the average estimation error remains stable across p while the variance of the estimation error appears to decrease as the dimension p increases. When comparing the two aspect ratios (Figures 2a and 2b), we notice a smaller average estimation error (closer to zero) and a larger variance for n/p = 0.875.

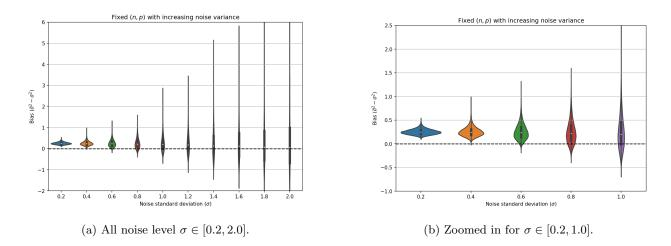


Figure 3: Violin plots for the estimation error $\hat{\sigma}^2 - \sigma^2$ of the LOO-residual-based variance estimator in (44) over 10000 repeats with fixed p = 200 and n = 100, and varying $\sigma \in \{0.2, 0.4, \dots, 2.0\}$. With increasing σ , the average estimation error converges to zero, but the variance increases.

Simulation III: Finally, we investigate the bias for a fixed (n, p) pair with increasing noise variance σ^2 .

Data generating process. We maintain a fixed aspect ratio of n/p = 0.5 with p = 200 and n = 100. Again, we set $\beta = p^{-1/2} \cdot \mathbf{1}_p$. As before, we conduct 10000 simulation repeats for each noise standard deviation $\sigma \in \{0.2, 0.4, 0.6, \dots, 2.0\}$ by generating i.i.d. random covariates $\mathbf{x}_i \sim \mathsf{N}(\mathbf{0}, \mathbf{I}_p), \forall i \in [n]$ and response $\mathbf{y} = \mathbf{X}\beta + \boldsymbol{\varepsilon}$, where $\boldsymbol{\varepsilon}$ is sampled from $\mathsf{N}(\mathbf{0}, \sigma^2 \mathbf{I}_n)$.

Simulation results. Figure 3 illustrates the estimated density of the estimation error $\hat{\sigma}^2 - \sigma^2$ for the variance estimator (44) over varying σ . Figure 3a provides an overview of the results across all $\sigma \in [0.2, 2.0]$, while Figure 3b offers a closer look for the results with $\sigma \leq 1.0$. Our simulations indicate that the average estimation error converges to zero as the noise amplitude σ increases, although the variance of estimation error increases. Specifically, our observations suggest that the bias $\mathbb{E}[\hat{\sigma}^2] - \sigma^2$ primarily depends on the design matrix X and parameter β , as implied by (45) and (46).

7 Conclusion

This paper explored the OLS interpolator's fundamental algebraic and statistical properties in the highdimensional (p > n) regime. We derived high-dimensional counterparts of several key algebraic results, including (i) the leave-k-out residual formula, (ii) Cochran's formula, and (iii) the Frisch-Waugh-Lovell theorem. We reemphasize that these results are agnostic to statistical modeling assumptions. Our results contribute to understanding the OLS interpolator's ability to generalize and its implications for treatment effect estimation in causal inference. On the stochastic front, we extended fundamental results from the classical regime, such as (i) the Gauss-Markov theorem and (ii) homoskedastic variance estimation under the Gauss-Markov model to high-dimensions. These results establish the optimality of the OLS interpolator among linear unbiased estimators and provide a basis for conducting statistical inference, albeit with slight conservatism.

Looking ahead, we envision several promising directions for future research. First, extending our stochastic results to accommodate statistical inference under heteroskedasticity would be valuable. Next, it would be helpful to develop statistical results for the covariate-adjusted treatment effect estimator (e.g., in Corollary 11), including its asymptotic distribution and variance estimation under the design-based framework [Ney23, Fre08a, Fre08b, Lin13]. Furthermore, leveraging the insights from this paper, we anticipate that analyzing variations of the OLS interpolator, achieved through techniques like sketching and bagging [WS23], may offer a deeper understanding of overparameterized statistical models.

In summary, our work augments the evolving knowledge about the OLS interpolator, providing insights into the performance of overparameterized models. Rooted in algebraic and geometric principles, our approach and results complement ongoing efforts to understand benign overfitting in overparameterized models. For instance, efforts directed towards a precise analysis of prediction risks [LL23] and those pursuing explanations for such phenomenon [SIV23] may find resonance with our findings. We hope the algebraic and statistical properties elucidated in this paper will inspire future research, advancing our comprehension of this recently discovered phenomenon and fostering the development of methods that exploit it in applications.

References

- [Ait36] Alexander C. Aitken. Iv.—On least squares and linear combination of observations. *Proceedings* of the Royal Society of Edinburgh, 55:42–48, 1936.
- [All74] David M. Allen. The relationship between variable selection and data agumentation and a method for prediction. *Technometrics*, 16(1):125–127, 1974.
- [AP08] Joshua D. Angrist and Jörn-S. Pischke. Mostly Harmless Econometrics: An Empiricist's Companion. Princeton: Princeton University Press, 2008.
- [BCRT21] Rina F. Barber, Emmanuel J. Candès, Aaditya Ramdas, and Ryan J. Tibshirani. Predictive inference with the Jackknife+. The Annals of Statistics, 49(1):486 – 507, 2021.
- [Bel21] Mikhail Belkin. Fit without fear: Remarkable mathematical phenomena of deep learning through the prism of interpolation. *Acta Numerica*, 30:203–248, 2021.
- [BHX20] Mikhail Belkin, Daniel Hsu, and Ji Xu. Two models of double descent for weak features. SIAM Journal on Mathematics of Data Science, 2(4):1167–1180, 2020.
- [BLLT20] Peter L. Bartlett, Philip M. Long, Gábor Lugosi, and Alexander Tsigler. Benign overfitting in linear regression. Proceedings of the National Academy of Sciences, 117(48):30063–30070, 2020.

- [BV04] Stephen P. Boyd and Lieven Vandenberghe. *Convex Optimization*. Cambridge University Press, 2004.
- [Coc38] William G. Cochran. The omission or addition of an independent variate in multiple linear regression. Supplement to the Journal of the Royal Statistical Society, 5(2):171–176, 1938.
- [Cox07] David R. Cox. On a generalization of a result of WG Cochran. *Biometrika*, 94(3):755–759, 2007.
- [Eic67] Friedhelm Eicker. Limit theorems for regressions with unequal and dependent errors. In Proceedings of the Fifth Berkeley Symposium on Mathematical Statistics and Probability, volume 1: Statistics, pages 59–82, Berkeley, CA, 1967. University of California Press.
- [Fis25] Ronald A. Fisher. *Statistical Methods for Research Workers*. Oliver and Boyd (Edinburgh), 1925.
- [Fre08a] David A. Freedman. On regression adjustments in experiments with several treatments. The Annals of Applied Statistics, 2(1):176–196, 2008.
- [Fre08b] David A. Freedman. On regression adjustments to experimental data. Advances in Applied Mathematics, 40(2):180–193, 2008.
- [FW33] Ragnar Frisch and Frederick V. Waugh. Partial time regressions as compared with individual trends. *Econometrica*, 1(4):387–401, 1933.
- [Gau23] Carl-F. Gauss. Theoria Combinationis Observationum Erroribus Minimis Obnoxiae. Henricus Dieterich, 1823.
- [Gre66] Thomas N. E. Greville. Note on the generalized inverse of a matrix product. *SIAM Review*, 8(4):518–521, 1966.
- [GVL13] Gene H. Golub and Charles F. Van Loan. *Matrix Computations*. The Johns Hopkins University Press, fourth edition, 2013.
- [Hin77] David V. Hinkley. Jackknifing in unbalanced situations. *Technometrics*, 19:285–292, 1977.
- [HMRT22] Trevor Hastie, Andrea Montanari, Saharon Rosset, and Ryan J. Tibshirani. Surprises in highdimensional ridgeless least squares interpolation. The Annals of Statistics, 50(2):949 – 986, 2022.
- [Hub67] Peter J. Huber. The behavior of maximum likelihood estimates under nonstandard conditions. In *Proceedings of the Fifth Berkeley Symposium on Mathematical Statistics and Probability*, volume 1: Statistics, pages 221–233, Berkeley, CA, 1967. University of California Press.
- [LE00] J. Scott Long and Laurie H. Ervin. Using heteroscedasticity consistent standard errors in the linear regression model. *The American Statistician*, 54(3):217–224, 2000.

- [Lin13] Winston Lin. Agnostic notes on regression adjustments to experimental data: Reexamining Freedman's critique. The Annals of Applied Statistics, 7(1):295 – 318, 2013.
- [LL23] Sungyoon Lee and Sokbae Lee. The mean squared error of the ridgeless least squares estimator under general assumptions on regression errors. *arXiv preprint arXiv:2305.12883*, 2023.
- [Lov63] Michael C Lovell. Seasonal adjustment of economic time series and multiple regression analysis. Journal of the American Statistical Association, 58:993–1010, 1963.
- [Mey73] Carl D. Meyer. Generalized inversion of modified matrices. SIAM Journal on Applied Mathematics, 24(3):315–323, 1973.
- [MVSS20] Vidya Muthukumar, Kailas Vodrahalli, Vignesh Subramanian, and Anant Sahai. Harmless interpolation of noisy data in regression. IEEE Journal on Selected Areas in Information Theory, 1(1):67–83, 2020.
- [Ney23] Jerzy Neyman. On the application of probability theory to agricultural experiments: Essay on principles (with discussion). Section 9 (translated). reprinted ed. Statistical Science, 5:465–472, 1923.
- [Pen55] Roger Penrose. A generalized inverse for matrices. 51(3):406–413, 1955.
- [Que49] Maurice H. Quenouille. Approximate tests of correlation in time-series. Journal of the Royal Statistical Society Series B (Methodological), 11:68–84, 1949.
- [Que56] Maurice H. Quenouille. Notes on bias in estimation. *Biometrika*, 43(3/4):353–360, 1956.
- [SD12] Jun Shao and Xinwei Deng. Estimation in high-dimensional linear models with deterministic design matrices. *The Annals of Statistics*, 40(2):812–831, 2012.
- [SIV23] Jann Spiess, Guido Imbens, and Amar Venugopal. Double and single descent in causal inference with an application to high-dimensional synthetic control. arXiv preprint arXiv:2305.00700, 2023.
- [Ste77] Gilbert W. Stewart. On the perturbation of pseudo-inverses, projections and linear least squares problems. *SIAM Review*, 19(4):634–662, 1977.
- [Tuk58] John Tukey. Bias and confidence in not quite large samples. Annals of Mathematical Statistics, 29(2):614–623, 1958.
- [Whi80] Halbert White. A heteroskedasticity-consistent covariance matrix estimator and a direct test for heteroskedasticity. *Econometrica*, 48(4):817–838, 1980.
- [WS23] Mingqi Wu and Qiang Sun. Ensemble linear interpolators: The role of ensembling. *arXiv preprint arXiv:2309.03354*, 2023.

[ZBH⁺17] Chiyuan Zhang, Samy Bengio, Moritz Hardt, Benjamin Recht, and Oriol Vinyals. Understanding deep learning requires rethinking generalization. In International Conference on Learning Representations, 2017.

SUPPLEMENTARY MATERIALS

The supplementary materials are structured as follows. In Section A, we recall the notation defined in the main text. Section B overviews basic properties of the Moore-Penrose pseudoinverse. Sections C, D, and E contain the proofs of theorems, propositions, and corollaries deferred from Sections 3, 4, and 5, respectively.

A Recollecting notation

Here, we recall some notation from the main text of the paper. We use boldface symbols to indicate vectors and matrices, and use calligraphic symbols to denote sets. For a matrix \boldsymbol{M} , we let $\operatorname{colsp}(\boldsymbol{M})$ and $\operatorname{rowsp}(\boldsymbol{M})$ denote its column space and row space, respectively. We also use \boldsymbol{M}^{\top} , \boldsymbol{M}^{-1} , and \boldsymbol{M}^{\dagger} to denote the transpose, inverse (if invertible), and Moore-Penrose pseudoinverse of \boldsymbol{M} , respectively. Recall that $\boldsymbol{P}_{\boldsymbol{M}} = \boldsymbol{M}\boldsymbol{M}^{\dagger}$ and $\boldsymbol{P}_{\boldsymbol{M}^{\top}} = \boldsymbol{M}^{\dagger}\boldsymbol{M}$ represent the projection matrices onto $\operatorname{colsp}(\boldsymbol{M})$ and $\operatorname{rowsp}(\boldsymbol{M})$, respectively. Additionally, remember that $\boldsymbol{P}_{\boldsymbol{M}}^{\perp} = \boldsymbol{I} - \boldsymbol{P}_{\boldsymbol{M}}$ denotes the projection matrix onto $\operatorname{colsp}(\boldsymbol{M})^{\perp}$, the orthogonal complement of $\operatorname{colsp}(\boldsymbol{M})$ in \mathbb{R}^n . Moreover, we let $\boldsymbol{G}_{\boldsymbol{M}} = (\boldsymbol{M}\boldsymbol{M}^{\top})^{\dagger} \in \mathbb{R}^{n \times n}$ denote the "inverse Gram matrix" for the rows of \boldsymbol{M} .

For any $n \in \mathbb{N}$, let \mathbf{I}_n denote the $n \times n$ identity matrix. Similarly, for any $n, p \in \mathbb{N}$, we use $\mathbf{1}_{n,p} \in \mathbb{R}^{n \times p}$ to denote the $n \times p$ matrix of all entries being 1 and $\mathbf{0}_{n,p} \in \mathbb{R}^{n \times p}$ to denote the $n \times p$ matrix of all entries being 0. To streamline notation, $\mathbf{1}_n$ and $\mathbf{0}_n$ are used in place of $\mathbf{1}_{n,1}$ and $\mathbf{0}_{n,1}$, respectively. Additionally, $\mathbf{0}$ may be employed for brevity to denote the zero vector/matrix without explicitly specifying its dimensions. We overload the notation diag to signify two types of maps that output diagonal matrices: (1) for any vector $\mathbf{v} \in \mathbb{R}^n$, let diag $(\mathbf{v}) \coloneqq \sum_{i=1}^n v_i \mathbf{e}_i \mathbf{e}_i^{\top}$; and (2) for any square matrix $\mathbf{M} \in \mathbb{R}^{n \times n}$, let diag $(\mathbf{M}) \coloneqq \sum_{i=1}^n M_{ii} \mathbf{e}_i \mathbf{e}_i^{\top}$ denote the diagonal matrix that retains only the diagonal elements of \mathbf{M} .

Recall we use a paired subscript to denote submatrices. For nonempty sets $\mathcal{I} \subseteq [n]$ and $\mathcal{J} \subseteq [p]$, we designate $M_{\mathcal{I},\mathcal{J}} \in \mathbb{R}^{|\mathcal{I}| \times |\mathcal{J}|}$ as the submatrix of M exclusively containing elements M_{ij} with $(i, j) \in \mathcal{I} \times \mathcal{J}$. For any matrix $M \in \mathbb{R}^{n \times p}$ and any index subsets $\mathcal{I} \subseteq [n]$ and $\mathcal{J} \subseteq [p]$, we additionally define $\widetilde{M}_{\mathcal{I},\mathcal{J}} \in \mathbb{R}^{n \times p}$ as the matrix resulting from replacing M_{ij} in M with 0 whenever either $i \notin \mathcal{I}$ or $j \notin \mathcal{J}$; note that $\widetilde{M}_{\mathcal{I},\mathcal{J}}$ is essentially a zero-padded replica of $M_{\mathcal{I},\mathcal{J}}$ that has the same dimensions as M.

B The Moore-Penrose pseudoinverse and its properties

Definition 2. For $M \in \mathbb{R}^{m \times n}$, a pseudoinverse of M is defined as a matrix $M^{\dagger} \in \mathbb{R}^{n \times m}$ satisfying all of the following for criteria, known as the Moore-Penrose criteria [Pen55]:

- 1. $MM^{\dagger}M = M;$
- 2. $\boldsymbol{M}^{\dagger}\boldsymbol{M}\boldsymbol{M}^{\dagger}=\boldsymbol{M}^{\dagger};$

- 3. $(\boldsymbol{M}\boldsymbol{M}^{\dagger})^{\top} = \boldsymbol{M}\boldsymbol{M}^{\dagger};$
- 4. $(\boldsymbol{M}^{\dagger}\boldsymbol{M})^{\top} = \boldsymbol{M}^{\dagger}\boldsymbol{M}.$

For any matrix \boldsymbol{M} , the pseudoinverse \boldsymbol{M}^{\dagger} exists and is unique [GVL13]; i.e., there is precisely one matrix \boldsymbol{M}^{\dagger} that satisfies the four properties of Definition 2. Moreover, it can be computed using the singular value decomposition; if $\boldsymbol{M} = \boldsymbol{U}\boldsymbol{S}\boldsymbol{V}^{\top}$ is a compact singular value decomposition, in which \boldsymbol{S} is a square diagonal matrix of size $r \times r$ where $r = \operatorname{rank}(\boldsymbol{M}) \leq \min\{m, n\}$, the pseudoinverse takes the form $\boldsymbol{M}^{\dagger} = \boldsymbol{V}\boldsymbol{S}^{-1}\boldsymbol{U}^{\top}$.

Basic properties. Here we review some useful properties of the pseudoinverse.

- (a) If M is invertible, its pseudoinverse is its inverse, i.e., $M^{\dagger} = M^{-1}$.
- (b) The pseudoinverse of the pseudoinverse is the original matrix, i.e., $(M^{\dagger})^{\dagger} = M$.
- (c) Pseudoinverse commutes with transposition: $(M^{\top})^{\dagger} = (M^{\dagger})^{\top}$. Thus, we may use notations such as $M^{\dagger,\top}$ or $M^{\top,\dagger}$ exchangeably, omitting parentheses for notational brevity.
- (d) The pseudoinverse of a scalar multiple of M is the reciprocal multiple of M^{\dagger} : $(\alpha M)^{\dagger} = \alpha^{-1} M^{\dagger}$ for $\alpha \neq 0$.
- (e) If a column-wise partitioned block matrix $M = \begin{bmatrix} A & B \end{bmatrix}$ is of full column rank (has linearly independent columns), then

$$\boldsymbol{M}^{\dagger} = \begin{bmatrix} \boldsymbol{A} & \boldsymbol{B} \end{bmatrix}^{\dagger} = \begin{bmatrix} (\boldsymbol{P}_{\boldsymbol{B}}^{\perp} \boldsymbol{A})^{\dagger} \\ (\boldsymbol{P}_{\boldsymbol{A}}^{\perp} \boldsymbol{B})^{\dagger} \end{bmatrix},$$
$$\boldsymbol{M}^{\top,\dagger} = \begin{bmatrix} \boldsymbol{A}^{\top} \\ \boldsymbol{B}^{\top} \end{bmatrix}^{\dagger} = \begin{bmatrix} (\boldsymbol{A}^{\top} \boldsymbol{P}_{\boldsymbol{B}}^{\perp})^{\dagger} & (\boldsymbol{B}^{\top} \boldsymbol{P}_{\boldsymbol{A}}^{\perp})^{\dagger} \end{bmatrix}.$$
(S.1)

Recall the property $(\mathbf{AB})^{-1} = \mathbf{B}^{-1}\mathbf{A}^{-1}$, which holds for invertible matrices \mathbf{A} and \mathbf{B} . A similar correspondence exists for the pseudoinverse under certain conditions, although it is not universally applicable. Here, we present several equivalent conditions for this relationship, outlined in [Gre66], as a lemma.

Lemma 1. Let A, B be real matrices. The following are equivalent:

- (i) $(AB)^{\dagger} = B^{\dagger}A^{\dagger}$.
- (ii) $A^{\dagger}ABB^{\top}A^{\top} = BB^{\top}A^{\top}$ and $BB^{\dagger}A^{\top}AB = A^{\top}AB$.
- (iii) $\mathbf{A}^{\dagger} \mathbf{A} \mathbf{B} \mathbf{B}^{\top}$ and $\mathbf{A}^{\top} \mathbf{A} \mathbf{B} \mathbf{B}^{\dagger}$ are both symmetric.

(iv)
$$A^{\dagger}ABB^{\top}A^{\top}ABB^{\dagger} = BB^{\top}A^{\top}A$$

(v) $A^{\dagger}AB = B(AB)^{\dagger}AB$ and $BB^{\dagger}A^{\top} = A^{\top}AB(AB)^{\dagger}$.

Perturbation theory. We gather well-established results from matrix perturbation theory and present them as a lemma.

Lemma 2 ([Ste77, Theorem 3.2]). Let $A, B \in \mathbb{R}^{m \times n}$. Then

$$B^{\dagger} - A^{\dagger} = -B^{\dagger} P_{B} (B - A) P_{A^{\top}} A^{\dagger} + B^{\dagger} P_{B} P_{A}^{\perp} - P_{B^{\top}}^{\perp} P_{A^{\top}} A^{\dagger},$$
(S.2)
$$B^{\dagger} - A^{\dagger} = -B^{\dagger} P_{B} (B - A) P_{A^{\top}} A^{\dagger} + (B^{\top} B)^{\dagger} P_{B^{\top}} (B - A)^{\top} P_{A}^{\perp} - P_{B^{\top}}^{\perp} (B - A)^{\top} P_{A} (AA^{\top})^{\dagger}.$$

C Deferred proofs from Section 3

In this section, we present all proofs postponed from Section 3. Recall from Remark 1 that we have presented results for both classical regime and high-dimensional regime in many of our theorem statements, but most of the classical results are already known in the literature. Thus, we primarily derive results for the high-dimensional regime. For those results within the classical regime that are novel, we will explicitly highlight its novelty and also provide its proof.

C.1 Proof of Theorem 1

Proof of Theorem 1. Recall that $\widetilde{X}_{\mathcal{I},\star} \in \mathbb{R}^{n \times p}$ is the matrix such that the *i*-th row of $\widetilde{X}_{\mathcal{I},\star}$ is equal to the *i*-th row of X if and only if $i \in \mathcal{I}$ (**0**_p otherwise). Under Assumption (B1), X has independent rows. Thus,

$$\widehat{\boldsymbol{\beta}}^{(\mathcal{I},\star)} = (\boldsymbol{X}_{\mathcal{I},\star})^{\dagger} \boldsymbol{y}_{\mathcal{I}}$$

$$= \begin{bmatrix} (\boldsymbol{X}_{\mathcal{I},\star})^{\dagger} & \mathbf{0} \end{bmatrix} \begin{bmatrix} \boldsymbol{y}_{\mathcal{I}} \\ \boldsymbol{y}_{\mathcal{I}^{c}} \end{bmatrix}$$

$$= \begin{bmatrix} \boldsymbol{X}_{\mathcal{I},\star} \\ \mathbf{0} \end{bmatrix}^{\dagger} \begin{bmatrix} \boldsymbol{y}_{\mathcal{I}} \\ \boldsymbol{y}_{\mathcal{I}^{c}} \end{bmatrix} \qquad \because (\mathbf{S}.1)$$

$$= (\widetilde{\boldsymbol{X}}_{\mathcal{I},\star})^{\dagger} \boldsymbol{y}.$$

Therefore, $\widehat{\boldsymbol{\beta}}^{(\mathcal{I},\star)} - \widehat{\boldsymbol{\beta}} = \left((\widetilde{\boldsymbol{X}}_{\mathcal{I},\star})^{\dagger} - \boldsymbol{X}^{\dagger} \right) \boldsymbol{y}.$

Let $\mathcal{I}^c := [n] \setminus \mathcal{I}$ denote the complement of \mathcal{I} in [n]. Applying Lemma 2 with $\mathbf{A} = \mathbf{X}$ and $\mathbf{B} = \widetilde{\mathbf{X}}_{\mathcal{I},\star}$, we deduce from (S.2) that

$$\widetilde{\boldsymbol{X}}_{\mathcal{I},\star}^{\dagger} - \boldsymbol{X}^{\dagger} = -\underbrace{(\widetilde{\boldsymbol{X}}_{\mathcal{I},\star})^{\dagger} \boldsymbol{P}_{\widetilde{\boldsymbol{X}}_{\mathcal{I},\star}}}_{=(\widetilde{\boldsymbol{X}}_{\mathcal{I},\star})^{\dagger}} \underbrace{(\widetilde{\boldsymbol{X}}_{\mathcal{I},\star} - \boldsymbol{X})}_{=-\widetilde{\boldsymbol{X}}_{\mathcal{I}^{c},\star}} \underbrace{\boldsymbol{P}_{\boldsymbol{X}^{\top}} \boldsymbol{X}^{\dagger}}_{=\boldsymbol{X}^{\dagger}} + (\widetilde{\boldsymbol{X}}_{\mathcal{I},\star})^{\dagger} \underbrace{\boldsymbol{P}_{\widetilde{\boldsymbol{X}}_{\mathcal{I},\star}} \boldsymbol{P}_{\boldsymbol{X}}^{\perp}}_{=\boldsymbol{0}} - \boldsymbol{P}_{(\widetilde{\boldsymbol{X}}_{\mathcal{I},\star})^{\top}}^{\perp} \underbrace{\boldsymbol{P}_{\boldsymbol{X}^{\top}} \boldsymbol{X}^{\dagger}}_{=\boldsymbol{X}^{\dagger}}$$
$$= \left((\widetilde{\boldsymbol{X}}_{\mathcal{I},\star})^{\dagger} \widetilde{\boldsymbol{X}}_{\mathcal{I}^{c},\star} - \boldsymbol{P}_{(\widetilde{\boldsymbol{X}}_{\mathcal{I},\star})^{\top}}^{\perp} \right) \boldsymbol{X}^{\dagger}$$
$$= -\boldsymbol{P}_{(\widetilde{\boldsymbol{X}}_{\mathcal{I},\star})^{\top}}^{\perp} \boldsymbol{X}^{\dagger}, \tag{S.3}$$

where the last equality follows from

$$(\widetilde{\boldsymbol{X}}_{\mathcal{I},\star})^{\dagger}\widetilde{\boldsymbol{X}}_{\mathcal{I}^{c},\star} = \left((\widetilde{\boldsymbol{X}}_{\mathcal{I},\star})^{\top}\widetilde{\boldsymbol{X}}_{\mathcal{I},\star} \right)^{\dagger} (\widetilde{\boldsymbol{X}}_{\mathcal{I},\star})^{\top}\widetilde{\boldsymbol{X}}_{\mathcal{I}^{c},\star} = \boldsymbol{0}.$$

Therefore, we conclude that

$$\widehat{\boldsymbol{\beta}}^{(\mathcal{I},\star)} = \left(\widehat{\boldsymbol{\beta}}^{(\mathcal{I},\star)} - \widehat{\boldsymbol{\beta}}\right) + \widehat{\boldsymbol{\beta}}$$

$$= -P_{(\widetilde{\boldsymbol{X}}_{\mathcal{I},\star})^{\top}}^{\perp} \boldsymbol{X}^{\dagger} \boldsymbol{y} + \boldsymbol{X}^{\dagger} \boldsymbol{y} \qquad \because (\mathbf{S}.3)$$

$$= P_{(\widetilde{\boldsymbol{X}}_{\mathcal{I},\star})^{\top}}^{\perp} \boldsymbol{X}^{\dagger} \boldsymbol{y}$$

$$= P_{(\widetilde{\boldsymbol{X}}_{\mathcal{I},\star})^{\top}}^{\perp} \widehat{\boldsymbol{\beta}} \qquad \because \widehat{\boldsymbol{\beta}} = \boldsymbol{X}^{\dagger} \boldsymbol{y}$$

$$= P_{(\boldsymbol{X}_{\mathcal{I},\star})^{\top}}^{\perp} \widehat{\boldsymbol{\beta}} \qquad \because \operatorname{rowsp}(\widetilde{\boldsymbol{X}}_{\mathcal{I},\star}) = \operatorname{rowsp}(\boldsymbol{X}_{\mathcal{I},\star})$$

$$= (\boldsymbol{X}_{\mathcal{I},\star})^{\dagger} \boldsymbol{X}_{\mathcal{I},\star} \widehat{\boldsymbol{\beta}} = \Pi_{\operatorname{rowsp}(\boldsymbol{X}_{\mathcal{I},\star})}^{\perp} (\widehat{\boldsymbol{\beta}}).$$

C.2 Proof of Corollary 1

Proof of Corollary 1. Define two vector subspaces of \mathbb{R}^p as follows:

$$\mathcal{V}_1 \coloneqq \operatorname{span}\left\{ \boldsymbol{X}^{\top} \boldsymbol{e}_i : i \in \mathcal{I}
ight\} = \operatorname{rowsp}(\boldsymbol{X}_{\mathcal{I},\star}) \subseteq \operatorname{rowsp}(\boldsymbol{X}),$$

 $\mathcal{V}_2 \coloneqq \operatorname{span}\left\{ \boldsymbol{X}^{\dagger} \boldsymbol{e}_i : i \in \mathcal{I}^c
ight\} = \operatorname{colsp}\left(\boldsymbol{X}_{\star,\mathcal{I}^c}^{\dagger}
ight) \subseteq \operatorname{colsp}(\boldsymbol{X}^{\dagger}).$

Note that if Assumption (B1) holds, then the following three statements are true:

(Ob1) $\operatorname{rowsp}(\boldsymbol{X}) = \operatorname{colsp}(\boldsymbol{X}^{\dagger})$ is an *n*-dimensional subspace of \mathbb{R}^{p} .

(Ob2) dim $\mathcal{V}_1 = |\mathcal{I}|$ and dim $\mathcal{V}_2 = |\mathcal{I}^c| = n - |\mathcal{I}|$.

(Ob3) $\mathcal{V}_1 \perp \mathcal{V}_2$, i.e., $\langle v_1, v_2 \rangle = 0$ for all $(v_1, v_2) \in \mathcal{V}_1 \times \mathcal{V}_2$. This can be readily verified by observing $\mathbf{P}_{\mathbf{X}} = \mathbf{I}_n$. Let $\mathcal{X} \coloneqq \{\mathbf{X}^\top \mathbf{e}_i : i \in \mathcal{I}\} \cup \{\mathbf{X}^\dagger \mathbf{e}_i : i \in \mathcal{I}^c\} \subset \mathbb{R}^p$ and observe that \mathcal{X} is linearly independent due to (Ob2) and (Ob3). Since $\mathcal{X} \subseteq \operatorname{rowsp}(\mathbf{X})$ and $|\mathcal{X}| = \dim \operatorname{rowsp}(\mathbf{X})$, it follows from (Ob1) that $\operatorname{span}(\mathcal{X}) = \operatorname{rowsp}(\mathbf{X})$. Note that $\operatorname{span}(\mathcal{X}) = \mathcal{V}_1 + \mathcal{V}_2$. Therefore, \mathcal{V}_1 is the orthogonal complement of \mathcal{V}_2 in $\operatorname{rowsp}(\mathbf{X})$. Since $\widehat{\boldsymbol{\beta}} = \mathbf{X}^\dagger \mathbf{y} \in \operatorname{rowsp}(\mathbf{X})$, we have $\Pi_{\mathcal{V}_1}(\widehat{\boldsymbol{\beta}}) = \Pi_{\mathcal{V}_2^\perp}(\widehat{\boldsymbol{\beta}})$. Consequently, we obtain

$$\begin{split} \widehat{\boldsymbol{\beta}}^{(\mathcal{I},\star)} &= \Pi_{\mathcal{V}_1}(\widehat{\boldsymbol{\beta}}) & \because \text{Theorem 1} \\ &= \Pi_{\mathcal{V}_2^{\perp}}(\widehat{\boldsymbol{\beta}}) \\ &= \left\{ \boldsymbol{I}_p - \boldsymbol{X}_{\star,\mathcal{I}^c}^{\dagger} (\boldsymbol{X}_{\star,\mathcal{I}^c}^{\dagger})^{\dagger} \right\} \cdot \widehat{\boldsymbol{\beta}}. \end{split}$$

This gives our desired result.

C.3 Alternative proof of Corollary 2

We present an alternative, direct proof of Corollary 2. To this end, we first state a helpful classical result on the pseudoinverse of a rank-one perturbation of a matrix from [Mey73].

Lemma 3 ([Mey73, Theorem 6]). Let $\mathbf{A} \in \mathbb{R}^{n \times p}$, $\mathbf{c} \in \mathbb{R}^n$, and $\mathbf{d} \in \mathbb{R}^p$. If $\mathbf{c} \in \operatorname{colsp}(\mathbf{A})$, $\mathbf{d} \in \operatorname{rowsp}(\mathbf{A})$, and $1 + \mathbf{d}^{\top} \mathbf{A}^{\dagger} \mathbf{c} = 0$, then

$$(\boldsymbol{A} + \boldsymbol{c}\boldsymbol{d}^{\top})^{\dagger} = \boldsymbol{A}^{\dagger} - \boldsymbol{k}\boldsymbol{k}^{\dagger}\boldsymbol{A}^{\dagger} - \boldsymbol{A}^{\dagger}\boldsymbol{h}^{\dagger,\top}\boldsymbol{h}^{\top} + (\boldsymbol{k}^{\dagger}\boldsymbol{A}^{\dagger}\boldsymbol{h}^{\dagger,\top})\boldsymbol{k}\boldsymbol{h}^{\top},$$

where $\boldsymbol{k} = \boldsymbol{A}^{\dagger} \boldsymbol{c} \in \mathbb{R}^{p}$ and $\boldsymbol{h} = \boldsymbol{A}^{\dagger,\top} \boldsymbol{d} \in \mathbb{R}^{n}$.

Alternative proof of Corollary 2. Let $\mathbf{M} = \mathbf{X}\mathbf{X}^{\top}$ be the Gram matrix of $\{\mathbf{x}_1, \ldots, \mathbf{x}_n\} \subset \mathbb{R}^p$, the rows of \mathbf{X} , such that $\mathbf{M}_{ij} = \langle \mathbf{x}_i, \mathbf{x}_j \rangle$. Recall that $\mathbf{X}_{\sim i} \coloneqq \mathbf{X}_{\{i\}^c, \star} \in \mathbb{R}^{(n-1) \times p}$ and $\mathbf{y}_{\sim i} = \mathbf{y}_{\{i\}^c} \in \mathbb{R}^{n-1}$ denote the leave-*i*-out data. Observe that

$$\boldsymbol{X}_{\sim i}^{\top} \boldsymbol{X}_{\sim i} = \boldsymbol{X}^{\top} \boldsymbol{X} - \boldsymbol{x}_{i} \boldsymbol{x}_{i}^{\top} \quad \text{and} \quad \boldsymbol{X}_{\sim i}^{\top} \boldsymbol{y}_{\sim i} = \boldsymbol{X}^{\top} \boldsymbol{y} - y_{i} \boldsymbol{x}_{i} = \boldsymbol{X}^{\top} \left(\boldsymbol{I}_{n} - \boldsymbol{e}_{i} \boldsymbol{e}_{i}^{\top} \right) \boldsymbol{y}, \quad (S.4)$$

where we recall that $e_i \in \mathbb{R}^n$ is the *i*-th standard basis vector in \mathbb{R}^n .

We apply Lemma 3 with $\boldsymbol{A} = \boldsymbol{X}^{\top} \boldsymbol{X}, \, \boldsymbol{c} = \boldsymbol{x}_i = \boldsymbol{X}^{\top} \boldsymbol{e}_i$, and $\boldsymbol{d} = -\boldsymbol{x}_i = -\boldsymbol{X}^{\top} \boldsymbol{e}_i$. Then,

$$oldsymbol{k} = oldsymbol{A}^{\dagger}oldsymbol{c} = oldsymbol{\left(X^{ op}X
ight)}^{\dagger}oldsymbol{X}^{ op}oldsymbol{e}_i = oldsymbol{X}^{\dagger}oldsymbol{e}_i \qquad ext{and} \qquad oldsymbol{h} = oldsymbol{A}^{\dagger, op}oldsymbol{d} = -oldsymbol{X}^{\dagger}oldsymbol{e}_i$$

because $A^{\dagger} = X^{\dagger}(X^{\top})^{\dagger}$. Since $v^{\dagger} = \|v\|_2^{-2} \cdot v^{\top}$ for any vector v, we observe that

$$\begin{aligned} \boldsymbol{k}\boldsymbol{k}^{\dagger}\boldsymbol{A}^{\dagger} &= \frac{\boldsymbol{k}\boldsymbol{k}^{\top}}{\|\boldsymbol{k}\|_{2}^{2}}\boldsymbol{A}^{\dagger} = \frac{\boldsymbol{X}^{\top}\boldsymbol{e}_{i}\boldsymbol{e}_{i}^{\top}(\boldsymbol{X}^{\dagger})^{\top}}{\boldsymbol{e}_{i}^{\top}(\boldsymbol{X}^{\dagger})^{\top}\boldsymbol{X}^{\dagger}\boldsymbol{e}_{i}} (\boldsymbol{X}^{\top}\boldsymbol{X})^{\dagger} &= \boldsymbol{X}^{\dagger}\frac{\boldsymbol{e}_{i}\boldsymbol{e}_{i}^{\top}}{\boldsymbol{e}_{i}^{\top}\boldsymbol{M}^{\dagger}\boldsymbol{e}_{i}}\boldsymbol{M}^{\dagger}(\boldsymbol{X}^{\top})^{\dagger}, \\ \boldsymbol{A}^{\dagger}\boldsymbol{h}^{\dagger,\top}\boldsymbol{h}^{\top} &= \boldsymbol{A}^{\dagger}\frac{\boldsymbol{h}\boldsymbol{h}^{\top}}{\|\boldsymbol{h}\|_{2}^{2}} = (\boldsymbol{X}^{\top}\boldsymbol{X})^{\dagger}\frac{\boldsymbol{X}^{\dagger}\boldsymbol{e}_{i}\boldsymbol{e}_{i}^{\top}(\boldsymbol{X}^{\dagger})^{\top}}{\boldsymbol{e}_{i}^{\top}(\boldsymbol{X}^{\dagger})^{\top}\boldsymbol{X}^{\dagger}\boldsymbol{e}_{i}} &= \boldsymbol{X}^{\dagger}\boldsymbol{M}^{\dagger}\frac{\boldsymbol{e}_{i}\boldsymbol{e}_{i}^{\top}}{\boldsymbol{e}_{i}^{\top}\boldsymbol{M}^{\dagger}\boldsymbol{e}_{i}} (\boldsymbol{X}^{\top})^{\dagger}, \\ (\boldsymbol{k}^{\dagger}\boldsymbol{A}^{\dagger}\boldsymbol{h}^{\dagger,\top})\boldsymbol{k}\boldsymbol{h}^{\top} &= \frac{\boldsymbol{k}^{\top}\boldsymbol{A}^{\dagger}\boldsymbol{h}}{\|\boldsymbol{k}\|_{2}^{2}\|\boldsymbol{h}\|_{2}^{2}}\boldsymbol{k}\boldsymbol{h}^{\top} &= \frac{\boldsymbol{e}_{i}^{\top}(\boldsymbol{X}^{\dagger})^{\top}(\boldsymbol{X}^{\top}\boldsymbol{X})^{\dagger}\boldsymbol{X}^{\dagger}\boldsymbol{e}_{i}}{(\boldsymbol{e}_{i}^{\top}\boldsymbol{M}^{\dagger}\boldsymbol{e}_{i})^{2}} \cdot \boldsymbol{X}^{\dagger}\boldsymbol{e}_{i}\boldsymbol{e}_{i}^{\top}(\boldsymbol{X}^{\dagger})^{\top} &= \frac{\boldsymbol{e}_{i}^{\top}\boldsymbol{M}^{\dagger}^{2}\boldsymbol{e}_{i}}{(\boldsymbol{e}_{i}^{\top}\boldsymbol{M}^{\dagger}\boldsymbol{e}_{i})^{2}} \cdot \boldsymbol{X}^{\dagger}\boldsymbol{e}_{i}\boldsymbol{e}_{i}^{\top}(\boldsymbol{X}^{\dagger})^{\top}. \end{aligned}$$

Thereafter, applying Lemma 3, we obtain that

$$\begin{split} \left(\boldsymbol{X}_{\sim i}^{\top}\boldsymbol{X}_{\sim i}\right)^{\dagger} &= \left(\boldsymbol{X}^{\top}\boldsymbol{X} - \boldsymbol{x}_{i}\boldsymbol{x}_{i}^{\top}\right)^{\dagger} \\ &= \left(\boldsymbol{X}^{\top}\boldsymbol{X}\right)^{\dagger} - \boldsymbol{X}^{\dagger}\frac{\boldsymbol{e}_{i}\boldsymbol{e}_{i}^{\top}}{\boldsymbol{e}_{i}^{\top}\boldsymbol{M}^{\dagger}\boldsymbol{e}_{i}}\boldsymbol{M}^{\dagger}(\boldsymbol{X}^{\top})^{\dagger} - \boldsymbol{X}^{\dagger}\boldsymbol{M}^{\dagger}\frac{\boldsymbol{e}_{i}\boldsymbol{e}_{i}^{\top}}{\boldsymbol{e}_{i}^{\top}\boldsymbol{M}^{\dagger}\boldsymbol{e}_{i}}(\boldsymbol{X}^{\top})^{\dagger} + \frac{\boldsymbol{e}_{i}^{\top}\boldsymbol{M}^{\dagger}^{2}\boldsymbol{e}_{i}}{\left(\boldsymbol{e}_{i}^{\top}\boldsymbol{M}^{\dagger}\boldsymbol{e}_{i}\right)^{2}} \cdot \boldsymbol{X}^{\dagger}\boldsymbol{e}_{i}\boldsymbol{e}_{i}^{\top}(\boldsymbol{X}^{\dagger})^{\top} \end{split}$$

$$= \mathbf{X}^{\dagger} \left\{ \mathbf{I}_{n} - \frac{\mathbf{e}_{i} \mathbf{e}_{i}^{\top}}{\mathbf{e}_{i}^{\top} \mathbf{M}^{\dagger} \mathbf{e}_{i}} \mathbf{M}^{\dagger} - \mathbf{M}^{\dagger} \frac{\mathbf{e}_{i} \mathbf{e}_{i}^{\top}}{\mathbf{e}_{i}^{\top} \mathbf{M}^{\dagger} \mathbf{e}_{i}} + \frac{\mathbf{e}_{i}^{\top} \mathbf{M}^{\dagger^{2}} \mathbf{e}_{i}}{\left(\mathbf{e}_{i}^{\top} \mathbf{M}^{\dagger} \mathbf{e}_{i}\right)^{2}} \mathbf{e}_{i} \mathbf{e}_{i}^{\top} \right\} (\mathbf{X}^{\dagger})^{\top}.$$
(S.5)

Combining (S.4) and (S.5), we have

$$\begin{split} \widehat{\boldsymbol{\beta}}^{(\sim i)} &= \left(\boldsymbol{X}_{\sim i}^{\top} \boldsymbol{X}_{\sim i}\right)^{\dagger} \boldsymbol{X}_{\sim i}^{\top} \boldsymbol{y}_{\sim i} \\ &= \boldsymbol{X}^{\dagger} \left\{ \boldsymbol{I}_{n} - \frac{\boldsymbol{e}_{i} \boldsymbol{e}_{i}^{\top}}{\boldsymbol{e}_{i}^{\top} \boldsymbol{M}^{\dagger} \boldsymbol{e}_{i}} \boldsymbol{M}^{\dagger} - \boldsymbol{M}^{\dagger} \frac{\boldsymbol{e}_{i} \boldsymbol{e}_{i}^{\top}}{\boldsymbol{e}_{i}^{\top} \boldsymbol{M}^{\dagger} \boldsymbol{e}_{i}} + \frac{\boldsymbol{e}_{i}^{\top} \boldsymbol{M}^{\dagger^{2}} \boldsymbol{e}_{i}}{\left(\boldsymbol{e}_{i}^{\top} \boldsymbol{M}^{\dagger} \boldsymbol{e}_{i}\right)^{2}} \boldsymbol{e}_{i} \boldsymbol{e}_{i}^{\top} \right\} \underbrace{(\boldsymbol{X}^{\dagger})^{\top} \boldsymbol{X}^{\top}}_{=\boldsymbol{I}_{n}} \left(\boldsymbol{I}_{n} - \boldsymbol{e}_{i} \boldsymbol{e}_{i}^{\top}\right) \boldsymbol{y} \\ &= \boldsymbol{X}^{\dagger} \left\{ \boldsymbol{I}_{n} - \frac{\boldsymbol{e}_{i} \boldsymbol{e}_{i}^{\top}}{\boldsymbol{e}_{i}^{\top} \boldsymbol{M}^{\dagger} \boldsymbol{e}_{i}} \boldsymbol{M}^{\dagger} \right\} \boldsymbol{y} \\ &= \left\{ \boldsymbol{I}_{n} - \frac{\left(\boldsymbol{X}^{\dagger} \boldsymbol{e}_{i}\right) \cdot \left(\boldsymbol{X}^{\dagger} \boldsymbol{e}_{i}\right)^{\top}}{\left\|\boldsymbol{X}^{\dagger} \boldsymbol{e}_{i}\right\|_{2}^{2}} \right\} \boldsymbol{X}^{\dagger} \boldsymbol{y}. \qquad \because \boldsymbol{M}^{\dagger} = (\boldsymbol{X}^{\dagger})^{\top} \boldsymbol{X}^{\dagger} \end{split}$$

Observing $\widehat{\boldsymbol{\beta}} = \boldsymbol{X}^{\dagger} \boldsymbol{y}$ completes the proof.

C.4 Proof of Corollary 3

Proof of Corollary 3. Recall from Assumption (B1) that we have $y = X\hat{\beta}$. Coupled with Corollary 2, we rewrite the leave-*i*-out prediction residual as

$$\widetilde{\varepsilon}_{i} = \boldsymbol{x}_{i}^{\top} \cdot \left(\widehat{\boldsymbol{\beta}} - \widehat{\boldsymbol{\beta}}^{(\sim i)}\right)$$

$$= \boldsymbol{x}_{i}^{\top} \cdot \left(\frac{(\boldsymbol{X}^{\top}\boldsymbol{X})^{\dagger}\boldsymbol{x}_{i}\boldsymbol{x}_{i}^{\top}(\boldsymbol{X}^{\top}\boldsymbol{X})^{\dagger}}{\|(\boldsymbol{X}^{\top}\boldsymbol{X})^{\dagger}\boldsymbol{x}_{i}\|_{2}^{2}}\right) \cdot \widehat{\boldsymbol{\beta}}$$

$$= \frac{\boldsymbol{x}_{i}^{\top}(\boldsymbol{X}^{\top}\boldsymbol{X})^{\dagger}}{\|(\boldsymbol{X}^{\top}\boldsymbol{X})^{\dagger}\boldsymbol{x}_{i}\|_{2}^{2}} \cdot \widehat{\boldsymbol{\beta}},$$
(S.6)

where the final equality follows since $\boldsymbol{x}_i^{\top} (\boldsymbol{X}^{\top} \boldsymbol{X})^{\dagger} \boldsymbol{x}_i = 1$, cf. Remark 3. Noting that $\boldsymbol{x}_i = \boldsymbol{X}^{\top} \boldsymbol{e}_i$ and recalling $\widehat{\boldsymbol{\beta}} = (\boldsymbol{X}^{\top} \boldsymbol{X})^{\dagger} \boldsymbol{X}^{\top} \boldsymbol{y}$, we further simplify (S.6) as

$$\widetilde{arepsilon}_i = rac{oldsymbol{e}_i^ op (oldsymbol{X}oldsymbol{X}^ op)^{-1}oldsymbol{y}}{oldsymbol{e}_i^ op (oldsymbol{X}oldsymbol{X}^ op)^{-1}oldsymbol{e}_i}.$$

To complete the proof, let $\boldsymbol{D} = \operatorname{diag}(\boldsymbol{G}_{\boldsymbol{X}}) = \operatorname{diag}((\boldsymbol{X}\boldsymbol{X}^{\top})^{-1})$ and observe that for all $i \in [n]$,

$$egin{aligned} m{e}_i^ op \left(m{D}^{-1}\cdotm{G}_{m{X}}m{y}
ight) &= rac{1}{m{e}_i^ op m{D}m{e}_i}m{e}_i^ op \left(m{X}m{X}^ op\right)^{-1}m{y} & & \because m{D}^{-1}m{e}_i &= rac{1}{m{e}_i^ op m{D}m{e}_i}m{e}_i \ \end{aligned}$$
 $&= rac{m{e}_i^ op \left(m{X}m{X}^ op\right)^{-1}m{y}}{m{e}_i^ op \left(m{X}m{X}^ op\right)^{-1}m{e}_i} & & = \widetilde{arepsilon}_i. \end{aligned}$

Therefore, $\tilde{\boldsymbol{\varepsilon}} = \left[\operatorname{diag}(\boldsymbol{G}_{\boldsymbol{X}})\right]^{-1} \cdot \boldsymbol{G}_{\boldsymbol{X}} \boldsymbol{y}.$

C.5 Proof of Corollary 7

Proof of Corollary 7. We present the proofs for both the classical and high-dimensional regimes. In this proof, we first prove the equations for the LOO residuals and then the formulas for the variance estimators.

Observe that for both classical and high-dimensional regimes, the *i*-th LOO pseudo-value is written as

$$\widetilde{\boldsymbol{\beta}}^{(i)} = n\widehat{\boldsymbol{\beta}} - (n-1)\widehat{\boldsymbol{\beta}}^{(\sim i)}$$

$$= n\widehat{\boldsymbol{\beta}} - (n-1) \cdot \left\{ \widehat{\boldsymbol{\beta}} - \widetilde{\varepsilon}_i (\boldsymbol{X}^\top \boldsymbol{X})^{\dagger} \boldsymbol{x}_i \right\} \quad \because \text{ Corollary 4}$$

$$= \widehat{\boldsymbol{\beta}} + (n-1) \cdot \widetilde{\varepsilon}_i (\boldsymbol{X}^\top \boldsymbol{X})^{\dagger} \boldsymbol{x}_i. \quad (S.7)$$

Note that we used the fact $(\mathbf{X}^{\top}\mathbf{X})^{-1} = (\mathbf{X}^{\top}\mathbf{X})^{\dagger}$ when applying Corollary 4 for the classical regime. In turn, (S.7) implies that the jackknife point estimator, as expressed in (16), can be written as

$$\widehat{\boldsymbol{\beta}}^{\text{Jack}} = \frac{1}{n} \sum_{i=1}^{n} \widetilde{\boldsymbol{\beta}}^{(i)} = \widehat{\boldsymbol{\beta}} + \left(\frac{n-1}{n}\right) \boldsymbol{X}^{\dagger} \widetilde{\boldsymbol{\varepsilon}}.$$
(S.8)

Multiplying X from left to both sides of (S.8) and subtracting y, we obtain

$$\boldsymbol{X}\widehat{\boldsymbol{\beta}}^{\text{Jack}} - \boldsymbol{y} = \boldsymbol{X}\left\{\widehat{\boldsymbol{\beta}} + \left(\frac{n-1}{n}\right)\boldsymbol{X}^{\dagger}\widetilde{\boldsymbol{\varepsilon}}\right\} - \boldsymbol{y}$$
$$= \left(\boldsymbol{X}\widehat{\boldsymbol{\beta}} - \boldsymbol{y}\right) + \left(\frac{n-1}{n}\right)\boldsymbol{P}_{\boldsymbol{X}}\widetilde{\boldsymbol{\varepsilon}},$$
(S.9)

where we recall $\boldsymbol{P}_{\boldsymbol{X}} = \boldsymbol{X} \boldsymbol{X}^{\dagger}$.

(a) Proof of (17) (classical regime): We first note that $y - X\hat{\beta} = y - XX^{\dagger}y = P_X^{\perp}y$ precisely corresponds to the in-sample residuals. Thus, (S.9) yields

$$\begin{split} \boldsymbol{X}\widehat{\boldsymbol{\beta}}^{\text{Jack}} - \boldsymbol{y} &= -\boldsymbol{P}_{\boldsymbol{X}}^{\perp}\boldsymbol{y} + \left(\frac{n-1}{n}\right)\boldsymbol{P}_{\boldsymbol{X}}\widetilde{\boldsymbol{\varepsilon}} \\ &= -\text{diag}\left(\boldsymbol{P}_{\boldsymbol{X}}^{\perp}\right)\cdot\widetilde{\boldsymbol{\varepsilon}} + \left(\frac{n-1}{n}\right)\boldsymbol{P}_{\boldsymbol{X}}\widetilde{\boldsymbol{\varepsilon}} & \because \text{Corollary 3, (9)} \\ &= \left\{ \left(\frac{n-1}{n}\right)\boldsymbol{P}_{\boldsymbol{X}} - \text{diag}\left(\boldsymbol{P}_{\boldsymbol{X}}^{\perp}\right) \right\}\cdot\widetilde{\boldsymbol{\varepsilon}}, \end{split}$$

where the LOO residual vector $\tilde{\boldsymbol{\varepsilon}}$ is as defined as in (9).

(b) Proof of (18) (high-dimensional regime): Contextualizing (S.9) in the high-dimensional regime, we observe that under Assumption (B1), (i) $\hat{X}\hat{\beta} - y = 0$ and (ii) $P_X = I_n$. Hence,

$$\boldsymbol{X}\widehat{\boldsymbol{\beta}}^{\text{Jack}} - \boldsymbol{y} = \left(\frac{n-1}{n}\right)\boldsymbol{P}_{\boldsymbol{X}}\widetilde{\boldsymbol{\varepsilon}} = \left(\frac{n-1}{n}\right)\widetilde{\boldsymbol{\varepsilon}},$$

where the LOO residual vector $\tilde{\boldsymbol{\varepsilon}}$ is as defined as in (10).

U	L		

D Deferred proofs from Section 4

D.1 Proof of Theorem 2

Proof of Theorem 2. Note that rank $(X_{\star,\mathcal{J}}) = n$ by Assumption (B2). As a result,

$$\begin{split} \min_{\boldsymbol{\alpha} \in \mathbb{R}^{|\mathcal{J}|}} \| \boldsymbol{y} - \boldsymbol{X}_{\star,\mathcal{J}} \boldsymbol{\alpha} \|_{2}^{2} &= 0, \\ \min_{\boldsymbol{\Delta} \in \mathbb{R}^{|\mathcal{J}| \times |\mathcal{J}^{c}|}} \| \boldsymbol{X}_{\star,\mathcal{J}^{c}} - \boldsymbol{X}_{\star,\mathcal{J}} \boldsymbol{\Delta} \|_{F}^{2} &= 0. \end{split}$$

Therefore,

$$\boldsymbol{y} = \boldsymbol{X}_{\star,\mathcal{J}} \widehat{\boldsymbol{\alpha}}, \qquad \forall \widehat{\boldsymbol{\alpha}} \in \mathcal{S}_2,$$
 (S.10)

$$\boldsymbol{X}_{\star,\mathcal{J}^c} = \boldsymbol{X}_{\star,\mathcal{J}}\widehat{\boldsymbol{\Delta}}, \qquad \forall \widehat{\boldsymbol{\Delta}} \in \mathcal{S}_3.$$
(S.11)

Likewise, rank $(\mathbf{X}) = n$ as $n = \operatorname{rank}(\mathbf{X}_{\star,\mathcal{J}}) \le \operatorname{rank}(\mathbf{X}) \le \min\{n,p\}$. Thus,

$$\boldsymbol{y} = \boldsymbol{X}\widehat{\boldsymbol{\beta}} = \boldsymbol{X}_{\star,\mathcal{J}}\widehat{\boldsymbol{\beta}}_{\mathcal{J}} + \boldsymbol{X}_{\star,\mathcal{J}^c}\widehat{\boldsymbol{\beta}}_{\mathcal{J}^c}, \qquad \forall \widehat{\boldsymbol{\beta}} \in \mathcal{S}_1.$$
(S.12)

Combining (S.11) and (S.12) yields

$$oldsymbol{y} = oldsymbol{X}_{\star,\mathcal{J}}\left(\widehat{oldsymbol{eta}}_{\mathcal{J}} + \widehat{oldsymbol{\Delta}}\widehat{oldsymbol{eta}}_{\mathcal{J}^c}
ight).$$

This equation in combination with (S.10) implies the first conclusion in (28):

$$oldsymbol{X}_{\star,\mathcal{J}}\widehat{oldsymbol{lpha}} = oldsymbol{X}_{\star,\mathcal{J}}\left(\widehat{oldsymbol{eta}}_{\mathcal{J}} + \widehat{oldsymbol{\Delta}}\widehat{oldsymbol{eta}}_{\mathcal{J}^c}
ight), \qquad orall ig(\widehat{oldsymbol{eta}},\widehat{oldsymbol{lpha}},\widehat{oldsymbol{\Delta}}ig) \in \mathcal{S}_1 imes \mathcal{S}_2 imes \mathcal{S}_3$$

Suppose that $\hat{\beta} \in S_1$, $\hat{\alpha} \in S_2$, $\hat{\Delta} \in S_3$ are each the unique minimum ℓ_2 -norm solutions. Then

$$\widehat{eta} = oldsymbol{X}^\dagger oldsymbol{y}, \qquad \widehat{oldsymbol{lpha}} = oldsymbol{X}_{\star,\mathcal{J}}^\dagger oldsymbol{y}, \qquad \widehat{oldsymbol{\Delta}} = oldsymbol{X}_{\star,\mathcal{J}}^\dagger oldsymbol{X}_{\star,\mathcal{J}^c}.$$

Since $\widehat{\boldsymbol{\beta}} = \boldsymbol{X}^{\dagger} \boldsymbol{y}$, we have $\widehat{\boldsymbol{\beta}} \in \operatorname{rowsp}(\boldsymbol{X})$ and thus, $\widehat{\boldsymbol{\beta}}_{\mathcal{J}} \in \operatorname{rowsp}(\boldsymbol{X}_{\star,\mathcal{J}})$. As such, we obtain

$$\begin{aligned} \widehat{\boldsymbol{\beta}}_{\mathcal{J}} + \widehat{\boldsymbol{\Delta}} \widehat{\boldsymbol{\beta}}_{\mathcal{J}^{c}} &= \boldsymbol{X}_{\star,\mathcal{J}}^{\dagger} \boldsymbol{X}_{\star,\mathcal{J}} \widehat{\boldsymbol{\beta}}_{\mathcal{J}} + \boldsymbol{X}_{\star,\mathcal{J}}^{\dagger} \boldsymbol{X}_{\star,\mathcal{J}^{c}} \widehat{\boldsymbol{\beta}}_{\mathcal{J}^{c}} & \qquad \because \widehat{\boldsymbol{\beta}}_{\mathcal{J}} = \boldsymbol{\Pi}_{\boldsymbol{X}_{\star,\mathcal{J}}^{\top}} \widehat{\boldsymbol{\beta}}_{\mathcal{J}} = \boldsymbol{X}_{\star,\mathcal{J}}^{\dagger} \boldsymbol{X}_{\star,\mathcal{J}} \widehat{\boldsymbol{\beta}}_{\mathcal{J}} \\ &= \begin{bmatrix} \boldsymbol{X}_{\star,\mathcal{J}}^{\dagger} \boldsymbol{X}_{\star,\mathcal{J}} & \boldsymbol{0} \end{bmatrix} \widehat{\boldsymbol{\beta}} + \begin{bmatrix} \boldsymbol{0} & \boldsymbol{X}_{\star,\mathcal{J}}^{\dagger} \boldsymbol{X}_{\star,\mathcal{J}^{c}} \end{bmatrix} \widehat{\boldsymbol{\beta}} \\ &= \boldsymbol{X}_{\star,\mathcal{J}}^{\dagger} \boldsymbol{X} \boldsymbol{X}^{\dagger} \boldsymbol{y} & \qquad \because \widehat{\boldsymbol{\beta}} = \boldsymbol{X}^{\dagger} \boldsymbol{y} \\ &= \boldsymbol{X}_{\star,\mathcal{J}}^{\dagger} \boldsymbol{y} & \qquad \because \widehat{\boldsymbol{\beta}} = \boldsymbol{X}^{\dagger} \boldsymbol{y} \\ &= \boldsymbol{X}_{\star,\mathcal{J}}^{\dagger} \boldsymbol{y} & \qquad \because \boldsymbol{X} \boldsymbol{X}^{\dagger} = \boldsymbol{I}_{n} \text{ by Assumption (B2)} \\ &= \widehat{\boldsymbol{\alpha}}. \end{aligned}$$

This concludes the proof.

D.2 Proof of Theorem 3

We prove Theorem 3 in two steps. First, we prove the formula (33) in Section D.2.1 and thereafter, we prove additional outcomes (34) and (35) in Section D.2.2.

D.2.1 Proof of the high-dimensional FWL theorem

Proof of the formula (33). Recall that Assumption (B1) implies rank $(\mathbf{X}) = n$. As such, $\hat{\boldsymbol{\beta}}$ satisfies the interpolating property:

$$\boldsymbol{y} = \boldsymbol{V} \widehat{\boldsymbol{\beta}}_{\mathcal{J}}^{[\mathcal{J}]} + \boldsymbol{W} \widehat{\boldsymbol{\beta}}_{\mathcal{J}^c}^{[\mathcal{J}]}.$$
(S.13)

Next, we plug the decomposition $V = P_W V + P_W^{\perp} V$ into (S.13) to obtain

$$\boldsymbol{y} = \boldsymbol{P}_{\boldsymbol{W}}^{\perp} \boldsymbol{V} \widehat{\boldsymbol{\beta}}_{\mathcal{J}}^{[\mathcal{J}]} + \boldsymbol{P}_{\boldsymbol{W}} \boldsymbol{V} \widehat{\boldsymbol{\beta}}_{\mathcal{J}}^{[\mathcal{J}]} + \boldsymbol{W} \widehat{\boldsymbol{\beta}}_{\mathcal{J}^c}^{[\mathcal{J}]}.$$
(S.14)

Multiplying $\boldsymbol{P}_{\boldsymbol{W}}^{\perp}$ to both sides of (S.14) from the left yields

$$oldsymbol{P}_{oldsymbol{W}}^{\perp}oldsymbol{y}=oldsymbol{P}_{oldsymbol{W}}^{\perp}oldsymbol{V}\widehat{oldsymbol{eta}}_{\mathcal{J}}^{[\mathcal{J}]}$$

because (i) $(\boldsymbol{P}_{\boldsymbol{W}}^{\perp})^2 = \boldsymbol{P}_{\boldsymbol{W}}^{\perp}$, (ii) $\boldsymbol{P}_{\boldsymbol{W}}^{\perp}\boldsymbol{P}_{\boldsymbol{W}} = \mathbf{0}$, and (iii) $\boldsymbol{P}_{\boldsymbol{W}}^{\perp}\boldsymbol{W} = \mathbf{0}$. Consequently, it follows from the definition of the \mathcal{J} -partially regularized OLS estimator in (30) that $\hat{\boldsymbol{\beta}}_{\mathcal{J}}^{[\mathcal{J}]}$ is the minimum ℓ_2 -norm solution among the interpolators, i.e.,

$$\widehat{\boldsymbol{\beta}}_{\mathcal{J}}^{[\mathcal{J}]} = \mathtt{OLS}(\boldsymbol{P}_{\boldsymbol{W}}^{\perp}\boldsymbol{V}, \boldsymbol{P}_{\boldsymbol{W}}^{\perp}\boldsymbol{y}) = (\boldsymbol{P}_{\boldsymbol{W}}^{\perp}\boldsymbol{V})^{\dagger}\boldsymbol{P}_{\boldsymbol{W}}^{\perp}\boldsymbol{y}.$$

D.2.2 Proof of supplementary results in Theorem 3

Subsequently, we establish the additional results presented in (34) and (35) to complete the proof of Theorem 3. This part of the proof hinges on the utilization of block matrix inversion through the application of the Schur complement, which is stated as a lemma below.

Lemma 4 ([BV04, Chapter A.5.5]). Let $M = \begin{bmatrix} A & B \\ B^{\top} & C \end{bmatrix}$ be a symmetric block partitioned matrix such that $\det A \neq 0$. Let $S = C - B^{\top} A^{-1} B$ is the Schur complement of A in M. Then $\det M = \det A \cdot \det S$, and moreover, if $\det S \neq 0$, then

$$M^{-1} = egin{bmatrix} A & B \ B^ op & C \end{bmatrix}^{-1} = egin{bmatrix} A^{-1} + A^{-1}BS^{-1}B^ op A^{-1} & -A^{-1}BS^{-1} \ -S^{-1}B^ op A^{-1} & S^{-1} \end{bmatrix}.$$

Completing the proof of Theorem 3. To ensure clarity and accessibility, we present this proof in three steps, which are outlined below. In Step 1, we establish the necessary and sufficient conditions for the optimality of $\hat{\beta}^{[\mathcal{J}]}$ in the partially regularized OLS problem (30). These conditions are expressed as a system of linear equations involving both the primal and dual variables, known as the Karush-Kuhn-Tucker (KKT) system; see (S.17) below. In Step 2, we employ the Schur complement to compute the inverse of the KKT matrix, yielding the expression presented in (S.20). In Step 3, we utilize the inverse KKT matrix obtained in Step 2 to solve the KKT system from Step 1, thereby concluding the proof.

Step 1. Expressing the optimality conditions as a KKT system. Let $q = |\mathcal{J}|$. Without loss of generality, we may assume $\mathcal{J} = [q] \subseteq [p]$ by an appropriate permutation of coordinates, if necessary. Then we observe that Assumption (B2) implies Assumption (B1), and thus, $\hat{\beta}^{[\mathcal{J}]}$ is the solution of the following optimization problem:

minimize
$$\frac{1}{2}\boldsymbol{\beta}^{\top}\boldsymbol{Q}\boldsymbol{\beta}$$
 subject to $\boldsymbol{X}\boldsymbol{\beta} = \boldsymbol{y},$ (S.15)

where $\boldsymbol{Q} = \begin{bmatrix} \boldsymbol{I}_q & \boldsymbol{0} \\ \boldsymbol{0} & \boldsymbol{0} \end{bmatrix}$. The Lagrangian of the problem (S.15) is given as

$$\mathcal{L}(oldsymbol{eta},oldsymbol{
u}) = rac{1}{2}oldsymbol{eta}^{ op}oldsymbol{Q}oldsymbol{eta} + oldsymbol{
u}^{ op}ig(oldsymbol{X}oldsymbol{eta} - oldsymbol{y}ig).$$

It is well known that $\beta = \beta^{\text{opt}} \in \mathbb{R}^p$ is optimal for the problem (S.15) if and only if there exists a dual certificate $\boldsymbol{\nu}^{\text{opt}} \in \mathbb{R}^n$ such that

$$egin{aligned}
abla_eta \mathcal{L}(eta^{ ext{opt}},oldsymbol{
u}^{ ext{opt}}) &= oldsymbol{Q}eta^{ ext{opt}} + oldsymbol{X}^ op oldsymbol{
u}^{ ext{opt}} &= oldsymbol{0} \
abla_oldsymbol{
u}\mathcal{L}(eta^{ ext{opt}},oldsymbol{
u}^{ ext{opt}}) &= oldsymbol{X}eta^{ ext{opt}} - oldsymbol{y} = oldsymbol{0}, \end{aligned}$$

which are called the KKT conditions in the optimization literature. These optimality conditions can be written as a system of p + n linear equations in the p + n variables β^{opt} , ν^{opt} :

$$\begin{bmatrix} \boldsymbol{Q} & \boldsymbol{X}^{\top} \\ \boldsymbol{X} & \boldsymbol{0} \end{bmatrix} \begin{bmatrix} \boldsymbol{\beta}^{\text{opt}} \\ \boldsymbol{\nu}^{\text{opt}} \end{bmatrix} = \begin{bmatrix} \boldsymbol{0} \\ \boldsymbol{y} \end{bmatrix}.$$
 (S.16)

Recall we introduced $V = X_{*,\mathcal{J}}$ and $W = X_{*,\mathcal{J}^c}$ for a shorthand notation. We rewrite the KKT system (S.16) as

$$\underbrace{\begin{bmatrix} \boldsymbol{I}_{q} & \boldsymbol{0} & \boldsymbol{V}^{\top} \\ \boldsymbol{0} & \boldsymbol{0} & \boldsymbol{W}^{\top} \\ \boldsymbol{V} & \boldsymbol{W} & \boldsymbol{0} \end{bmatrix}}_{=:\boldsymbol{M}} \begin{bmatrix} \boldsymbol{\beta}_{\mathcal{J}}^{\text{opt}} \\ \boldsymbol{\beta}_{\mathcal{J}^{c}}^{\text{opt}} \\ \boldsymbol{\nu}^{\text{opt}} \end{bmatrix} = \begin{bmatrix} \boldsymbol{0} \\ \boldsymbol{0} \\ \boldsymbol{y} \end{bmatrix}.$$
(S.17)

Step 2. Computing the inverse of the KKT matrix M. Observe that $A := I_q$ is invertible and so is the Schur complement of the block A of the matrix M, i.e., $M/A := \begin{bmatrix} \mathbf{0} & \mathbf{W}^\top \\ \mathbf{W} & \mathbf{0} \end{bmatrix} - \begin{bmatrix} \mathbf{0} \\ \mathbf{V} \end{bmatrix} I_q^{-1} \begin{bmatrix} \mathbf{0} & \mathbf{V}^\top \end{bmatrix} =$

 $\begin{bmatrix} \mathbf{0} & \mathbf{W}^\top \\ \mathbf{W} & -\mathbf{V}\mathbf{V}^\top \end{bmatrix}$. Here we prove the invertibility of \mathbf{M}/\mathbf{A} .

Proof of the invertibility of M/A. Assume that M/A is not invertible. Then $\mathcal{N}(M/A) \neq \{0\}$, and there exists a nonzero vector $\boldsymbol{v} = \begin{bmatrix} \boldsymbol{v}_1 \\ \boldsymbol{v}_2 \end{bmatrix}$ such that $\boldsymbol{v}_1 \in \mathbb{R}^{p-q}$, $\boldsymbol{v}_2 \in \mathbb{R}^n$, and $(M/A)\boldsymbol{v} = \boldsymbol{0}$. That is,

$$egin{bmatrix} oldsymbol{0} & oldsymbol{W}^{ op} \ oldsymbol{W} & -oldsymbol{V}oldsymbol{V}^{ op} \end{bmatrix} egin{bmatrix} oldsymbol{v}_1 \ oldsymbol{v}_2 \end{bmatrix} = egin{bmatrix} oldsymbol{W}^{ op}oldsymbol{v}_2 \ oldsymbol{W}oldsymbol{v}_1 - oldsymbol{V}oldsymbol{V}^{ op}oldsymbol{v}_2 \end{bmatrix} = oldsymbol{0}.$$

It follows that

$$\boldsymbol{v}_{2}^{\top}\left(\boldsymbol{W}\boldsymbol{v}_{1}-\boldsymbol{V}\boldsymbol{V}^{\top}\boldsymbol{v}_{2}\right)=\left(\boldsymbol{W}^{\top}\boldsymbol{v}_{2}\right)^{\top}\boldsymbol{v}_{1}-\boldsymbol{v}_{2}^{\top}\boldsymbol{V}\boldsymbol{V}^{\top}\boldsymbol{v}_{2}=-\left\|\boldsymbol{V}^{\top}\boldsymbol{v}_{2}\right\|_{2}^{2}=0.$$

This implies that $\mathbf{V}^{\top}\mathbf{v}_2 = \mathbf{0}$. Since rank $(\mathbf{V}) = n$ due to Assumption (B2), we must have $\mathbf{v}_2 = \mathbf{0}$, and therefore, $\mathbf{v}_1 \neq \mathbf{0}$. However, this yields $\mathbf{W}\mathbf{v}_1 - \mathbf{V}\mathbf{V}^{\top}\mathbf{v}_2 = \mathbf{W}\mathbf{v}_1 = \mathbf{0}$, which contradicts the assumption that dim rowsp $(\mathbf{W}) = \operatorname{rank}(\mathbf{W}) = p - q$. Consequently, $\mathcal{N}(\mathbf{M}/\mathbf{A}) = \{\mathbf{0}\}$, and \mathbf{M}/\mathbf{A} is invertible.

By Lemma 4, since A and M/A are both invertible, M is invertible, and moreover, its inverse can be computed using the Schur complement as

$$M^{-1} = \begin{bmatrix} A^{-1} + A^{-1}B(M/A)^{-1}B^{\top}A^{-1} & -A^{-1}B(M/A)^{-1} \\ -(M/A)^{-1}B^{\top}A^{-1} & (M/A)^{-1} \end{bmatrix} \text{ where } B = \begin{bmatrix} 0 & V^{\top} \end{bmatrix}$$
$$= \begin{bmatrix} I_q + B(M/A)^{-1}B^{\top} & -B(M/A)^{-1} \\ -(M/A)^{-1}B^{\top} & (M/A)^{-1} \end{bmatrix}.$$
(S.18)

In order to compute the inverse of the Schur complement, $\left(\boldsymbol{M}/\boldsymbol{A}
ight)^{-1}$, we let

$$\widetilde{M} := M/A = egin{bmatrix} \mathbf{0} & \mathbf{W}^{ op} \ \mathbf{W} & -\mathbf{V}\mathbf{V}^{ op} \end{bmatrix}$$

and observe that VV^{\top} is invertible due to the assumption that rank (V) = n. The Schur complement of $-VV^{\top}$ in \widetilde{M} , which we denote by \widetilde{S} , is given as

$$\widetilde{\boldsymbol{S}} = \boldsymbol{0} - \boldsymbol{W}^{\top} (-\boldsymbol{V}\boldsymbol{V}^{\top})^{-1} \boldsymbol{W} = \boldsymbol{W}^{\top} \boldsymbol{V}^{\dagger,\top} \boldsymbol{V}^{\dagger} \boldsymbol{W} = (\boldsymbol{V}^{\dagger} \boldsymbol{W})^{\top} (\boldsymbol{V}^{\dagger} \boldsymbol{W}).$$

By Lemma 4, we obtain

$$\widetilde{\boldsymbol{M}}^{-1} = \begin{bmatrix} \widetilde{\boldsymbol{S}}^{-1} & -\widetilde{\boldsymbol{S}}^{-1} \boldsymbol{W}^{\top} (-\boldsymbol{V} \boldsymbol{V}^{\top})^{-1} \\ -(-\boldsymbol{V} \boldsymbol{V}^{\top})^{-1} \boldsymbol{W} \widetilde{\boldsymbol{S}}^{-1} & (-\boldsymbol{V} \boldsymbol{V}^{\top})^{-1} + (-\boldsymbol{V} \boldsymbol{V}^{\top})^{-1} \boldsymbol{W} \widetilde{\boldsymbol{S}}^{-1} \boldsymbol{W}^{\top} (-\boldsymbol{V} \boldsymbol{V}^{\top})^{-1} \end{bmatrix}.$$

Then we observe that

$$\begin{split} -\widetilde{\boldsymbol{S}}^{-1}\boldsymbol{W}^{\top}(-\boldsymbol{V}\boldsymbol{V}^{\top})^{-1} &= \widetilde{\boldsymbol{S}}^{-1}\boldsymbol{W}^{\top}\boldsymbol{V}^{\dagger,\top}\boldsymbol{V}^{\dagger} \\ &= (\boldsymbol{V}^{\dagger}\boldsymbol{W})^{\dagger}(\boldsymbol{V}^{\dagger}\boldsymbol{W})^{\top,\dagger}(\boldsymbol{V}^{\dagger}\boldsymbol{W})^{\top}\boldsymbol{V}^{\dagger} \\ &= (\boldsymbol{V}^{\dagger}\boldsymbol{W})^{\dagger}\boldsymbol{V}^{\dagger}, \\ -(-\boldsymbol{V}\boldsymbol{V}^{\top})^{-1}\boldsymbol{W}\widetilde{\boldsymbol{S}}^{-1} &= \boldsymbol{V}^{\top,\dagger}(\boldsymbol{V}^{\dagger}\boldsymbol{W})(\boldsymbol{V}^{\dagger}\boldsymbol{W})^{\dagger}(\boldsymbol{V}^{\dagger}\boldsymbol{W})^{\top,\dagger} \\ &= \boldsymbol{V}^{\top,\dagger}(\boldsymbol{V}^{\dagger}\boldsymbol{W})^{\top,\dagger}. \end{split}$$

Likewise,

$$(-\boldsymbol{V}\boldsymbol{V}^{\top})^{-1} + (-\boldsymbol{V}\boldsymbol{V}^{\top})^{-1}\boldsymbol{W}\widetilde{\boldsymbol{S}}^{-1}\boldsymbol{W}^{\top}(-\boldsymbol{V}\boldsymbol{V}^{\top})^{-1} = -\boldsymbol{V}^{\top,\dagger}\boldsymbol{V}^{\dagger} + \boldsymbol{V}^{\top,\dagger}\boldsymbol{V}^{\dagger}\boldsymbol{W}\cdot(\boldsymbol{V}^{\dagger}\boldsymbol{W})^{\dagger}\boldsymbol{V}^{\dagger} \\ = -\boldsymbol{V}^{\top,\dagger}\left(\boldsymbol{I}_{q} - \boldsymbol{P}_{\boldsymbol{V}^{\dagger}\boldsymbol{W}}\right)\boldsymbol{V}^{\dagger}$$

As a result, we have

$$\widetilde{\boldsymbol{M}}^{-1} = \begin{bmatrix} \left(\boldsymbol{V}^{\dagger}\boldsymbol{W}\right)^{\dagger} \left(\boldsymbol{V}^{\dagger}\boldsymbol{W}\right)^{\top,\dagger} & \left(\boldsymbol{V}^{\dagger}\boldsymbol{W}\right)^{\dagger}\boldsymbol{V}^{\dagger} \\ \boldsymbol{V}^{\top,\dagger} \left(\boldsymbol{V}^{\dagger}\boldsymbol{W}\right)^{\top,\dagger} & -\boldsymbol{V}^{\top,\dagger} \left(\boldsymbol{I}_{q} - \boldsymbol{P}_{\boldsymbol{V}^{\dagger}\boldsymbol{W}}\right)\boldsymbol{V}^{\dagger} \end{bmatrix}.$$
(S.19)

Finally, we insert the expression (S.19) for $\widetilde{M}^{-1} = (M/A)^{-1}$ into (S.18). Observe that

$$-B(M/A)^{-1} = -\begin{bmatrix} \mathbf{0} & \mathbf{V}^{\top} \end{bmatrix} \begin{bmatrix} (\mathbf{V}^{\dagger} \mathbf{W})^{\dagger} (\mathbf{V}^{\dagger} \mathbf{W})^{\top,\dagger} & (\mathbf{V}^{\dagger} \mathbf{W})^{\dagger} \mathbf{V}^{\dagger} \\ \mathbf{V}^{\top,\dagger} (\mathbf{V}^{\dagger} \mathbf{W})^{\top,\dagger} & -\mathbf{V}^{\top,\dagger} (\mathbf{I}_{q} - \mathbf{P}_{\mathbf{V}^{\dagger} \mathbf{W}}) \mathbf{V}^{\dagger} \end{bmatrix}$$
$$= \begin{bmatrix} -\mathbf{V}^{\top} \mathbf{V}^{\top,\dagger} (\mathbf{V}^{\dagger} \mathbf{W})^{\top,\dagger} & \mathbf{V}^{\top} \mathbf{V}^{\top,\dagger} (\mathbf{I}_{q} - \mathbf{P}_{\mathbf{V}^{\dagger} \mathbf{W}}) \mathbf{V}^{\dagger} \end{bmatrix}$$
$$= \mathbf{P}_{\mathbf{V}^{\top}} \begin{bmatrix} -(\mathbf{V}^{\dagger} \mathbf{W})^{\top,\dagger} & \mathbf{P}_{\mathbf{V}^{\dagger} \mathbf{W}}^{\perp} \mathbf{V}^{\dagger} \end{bmatrix},$$
$$B(M/A)^{-1}B^{\top} = \mathbf{P}_{\mathbf{V}^{\top}} \begin{bmatrix} (\mathbf{V}^{\dagger} \mathbf{W})^{\top,\dagger} & -\mathbf{P}_{\mathbf{V}^{\dagger} \mathbf{W}}^{\perp} \mathbf{V}^{\dagger} \end{bmatrix} \begin{bmatrix} \mathbf{0} \\ \mathbf{V} \end{bmatrix}$$
$$= -\mathbf{P}_{\mathbf{V}^{\top}} \mathbf{P}_{\mathbf{V}^{\dagger} \mathbf{W}}^{\perp} \mathbf{P}_{\mathbf{V}^{\top}}.$$

Therefore, we obtain

$$\boldsymbol{M}^{-1} = \begin{bmatrix} \boldsymbol{I}_{q} - \boldsymbol{P}_{\boldsymbol{V}^{\top}} \boldsymbol{P}_{\boldsymbol{V}^{\dagger} \boldsymbol{W}} \boldsymbol{P}_{\boldsymbol{V}^{\top}} & -\boldsymbol{P}_{\boldsymbol{V}^{\top}} \left(\boldsymbol{V}^{\dagger} \boldsymbol{W} \right)^{\top,\dagger} & \boldsymbol{P}_{\boldsymbol{V}^{\top}} \boldsymbol{P}_{\boldsymbol{V}^{\dagger} \boldsymbol{W}} \boldsymbol{V}^{\dagger} \\ - \left(\boldsymbol{V}^{\dagger} \boldsymbol{W} \right)^{\dagger} \boldsymbol{P}_{\boldsymbol{V}^{\top}} & \left(\boldsymbol{V}^{\dagger} \boldsymbol{W} \right)^{\dagger} \left(\boldsymbol{V}^{\dagger} \boldsymbol{W} \right)^{\top,\dagger} & \left(\boldsymbol{V}^{\dagger} \boldsymbol{W} \right)^{\dagger} \boldsymbol{V}^{\dagger} \\ \boldsymbol{V}^{\dagger,\top} \boldsymbol{P}_{\boldsymbol{V}^{\top}} \boldsymbol{P}_{\boldsymbol{V}^{\dagger} \boldsymbol{W}}^{\perp} & \boldsymbol{V}^{\top,\dagger} \left(\boldsymbol{V}^{\dagger} \boldsymbol{W} \right)^{\top,\dagger} & -\boldsymbol{V}^{\top,\dagger} \boldsymbol{P}_{\boldsymbol{V}^{\dagger} \boldsymbol{W}}^{\perp} \boldsymbol{V}^{\dagger} \end{bmatrix}.$$
(S.20)

Step 3. Concluding the proof. Lastly, we solve the KKT system (S.17) in Step 1, using the expression (S.20) for the inverse of the KKT matrix obtained in Step 2. Specifically, solving this system yields

$$egin{aligned} eta_{\mathcal{J}}^{ ext{opt}} &= oldsymbol{P}_{oldsymbol{V}^{ op}}oldsymbol{P}_{oldsymbol{V}^{ op}}oldsymbol{W}^{ op}oldsymbol{W}^{ op}oldsymbol{W}^{ op}oldsymbol{V}^{ op}oldsymbol{y}, \ eta_{\mathcal{J}^c}^{ ext{opt}} &= ig(oldsymbol{V}^{ op}oldsymbol{W}ig)^{ op}oldsymbol{V}^{ op}oldsymbol{y}. \end{aligned}$$

This completes the proof.

E Deferred proofs from Section 5

E.1 Proof of Theorem 4

Proof of Theorem 4. First of all, we prove the classical Gauss-Markov theorem in our notation. If Assumption (A1) holds, then there exists a left inverse M of X such that $MX = I_p$. Observe that the set of left inverses of X can be written as $S_{\rm L} = \{M \in \mathbb{R}^{p \times n} : M = X^{\dagger} + N \text{ with } NX = 0\}$. The set of unbiased linear estimators of β is given as $\{\tilde{\beta} = My : M \in S_{\rm L}\}$ because

$$\mathbb{E}[My] = \mathbb{E}[MX\beta + M\varepsilon] = MX\beta.$$

Furthermore, for any deterministic matrix $\boldsymbol{M} \in \mathbb{R}^{p \times n}$,

$$\operatorname{Cov}(\boldsymbol{M}\boldsymbol{y}) = \operatorname{Cov}(\boldsymbol{M}\boldsymbol{\varepsilon}) = \boldsymbol{M} \cdot \operatorname{Cov}(\boldsymbol{\varepsilon}) \cdot \boldsymbol{M}^{\top} = \sigma^2 \cdot \boldsymbol{M}\boldsymbol{M}^{\top}$$
(S.21)

where the last equality follows from the homoskedasticity assumption $\text{Cov}(\varepsilon) = \sigma^2 \mathbf{I}_n$. Therefore, for any $\mathbf{M} = \mathbf{X}^{\dagger} + \mathbf{N} \in S_{\text{L}}$,

$$\begin{aligned} \operatorname{Cov}(\boldsymbol{M}\boldsymbol{y}) &= \sigma^2 \cdot \left(\boldsymbol{X}^{\dagger} + \boldsymbol{N}\right) \left(\boldsymbol{X}^{\dagger} + \boldsymbol{N}\right)^{\top} \\ &= \sigma^2 \cdot \left(\boldsymbol{X}^{\dagger} \boldsymbol{X}^{\dagger^{\top}} + \boldsymbol{X}^{\dagger} \boldsymbol{N}^{\top} + \boldsymbol{N} \boldsymbol{X}^{\dagger^{\top}} + \boldsymbol{N} \boldsymbol{N}^{\top}\right) \\ &= \sigma^2 \cdot \left(\boldsymbol{X}^{\dagger} \boldsymbol{X}^{\dagger^{\top}} + \boldsymbol{N} \boldsymbol{N}^{\top}\right) \\ &= \operatorname{Cov}(\boldsymbol{X}^{\dagger} \boldsymbol{y}) + \sigma^2 \boldsymbol{N} \boldsymbol{N}^{\top}. \end{aligned}$$

Since NN^{\top} is positive semidefinite, $Cov(X^{\dagger}y) \preceq Cov(My)$ for all $M \in S_{L}$.

In the case of $n \leq p$, if Assumption (B1) holds, then X admits a right inverse M such that $XM = I_n$. The set of right inverses of X can be written as $S_R = \{M \in \mathbb{R}^{p \times n} : M = X^{\dagger} + N \text{ with } XN = 0\}$. As above,

the set of linear estimators of β that have the same predictive power with β is given by $\left\{ \widetilde{\beta} = My : M \in S_{\mathrm{R}} \right\}$ because

$$\mathbb{E}[XMy] = \mathbb{E}[XMX\beta] + \mathbb{E}[XMy] = XMX\beta.$$

Recall from (S.21) that $\operatorname{Cov}(\boldsymbol{M}\boldsymbol{y}) = \sigma^2 \cdot \boldsymbol{M}\boldsymbol{M}^\top$ for any deterministic matrix \boldsymbol{M} under the homoskedasticity assumption $\operatorname{Cov}(\varepsilon) = \sigma^2 \boldsymbol{I}_n$. Therefore, for any $\boldsymbol{M} = \boldsymbol{X}^\dagger + \boldsymbol{N} \in \mathcal{S}_{\mathrm{R}}$,

$$\operatorname{Cov}(\boldsymbol{M}\boldsymbol{y}) = \sigma^2 \cdot \left(\boldsymbol{X}^{\dagger} \boldsymbol{X}^{\dagger^{\top}} + \boldsymbol{X}^{\dagger} \boldsymbol{N}^{\top} + \boldsymbol{N} \boldsymbol{X}^{\dagger^{\top}} + \boldsymbol{N} \boldsymbol{N}^{\top} \right).$$
(S.22)

Firstly, for any $\boldsymbol{v} \in \operatorname{rowsp}(\boldsymbol{X})$,

$$\boldsymbol{v}^{\top} \operatorname{Cov}(\boldsymbol{M}\boldsymbol{y}) \boldsymbol{v} = \boldsymbol{v}^{\top} \operatorname{Cov}(\widehat{\boldsymbol{\beta}}) \boldsymbol{v} + \sigma^{2} \cdot \boldsymbol{v}^{\top} \boldsymbol{N} \boldsymbol{N}^{\top} \boldsymbol{v} + \sigma^{2} \cdot \boldsymbol{v}^{\top} \left(\boldsymbol{X}^{\dagger} \boldsymbol{N}^{\top} + \boldsymbol{N} \boldsymbol{X}^{\dagger^{\top}} \right) \boldsymbol{v}$$
$$= \boldsymbol{v}^{\top} \operatorname{Cov}(\widehat{\boldsymbol{\beta}}) \boldsymbol{v} + \sigma^{2} \cdot \left\| \boldsymbol{N}^{\top} \boldsymbol{v} \right\|^{2}$$
$$\geq \boldsymbol{v}^{\top} \operatorname{Cov}(\widehat{\boldsymbol{\beta}}) \boldsymbol{v}$$

because XN = 0 implies $v^{\top}N = 0$ for all $v \in \text{rowsp}(X)$.

Secondly, we obtain from (S.22) that

$$\begin{aligned} \operatorname{tr}\operatorname{Cov}(\boldsymbol{M}\boldsymbol{y}) &= \sigma^2 \cdot \left(\operatorname{tr}\left(\boldsymbol{X}^{\dagger}\boldsymbol{X}^{\dagger^{\top}}\right) + \operatorname{tr}\left(\boldsymbol{X}^{\dagger}\boldsymbol{N}^{\top}\right) + \operatorname{tr}\left(\boldsymbol{N}\boldsymbol{X}^{\dagger^{\top}}\right) + \operatorname{tr}\left(\boldsymbol{N}\boldsymbol{N}^{\top}\right) \right) & \because \text{ linearity of trace} \\ &= \sigma^2 \cdot \left(\operatorname{tr}\left(\boldsymbol{X}^{\dagger}\boldsymbol{X}^{\dagger^{\top}}\right) + \operatorname{tr}\left(\boldsymbol{N}^{\top}\boldsymbol{X}^{\dagger}\right) + \operatorname{tr}\left(\boldsymbol{X}^{\dagger^{\top}}\boldsymbol{N}\right) + \operatorname{tr}\left(\boldsymbol{N}\boldsymbol{N}^{\top}\right) \right) & \because \operatorname{tr}\left(\boldsymbol{A}\boldsymbol{B}\right) = \operatorname{tr}\left(\boldsymbol{B}\boldsymbol{A}\right) \\ &= \sigma^2 \cdot \left(\operatorname{tr}\left(\boldsymbol{X}^{\dagger}\boldsymbol{X}^{\dagger^{\top}}\right) + \operatorname{tr}\left(\boldsymbol{N}\boldsymbol{N}^{\top}\right) \right) & \because \boldsymbol{N}^{\top}\boldsymbol{X}^{\dagger} = \boldsymbol{X}^{\dagger^{\top}}\boldsymbol{N} = \boldsymbol{0} \\ &\geq \operatorname{tr}\operatorname{Cov}(\boldsymbol{X}^{\dagger}\boldsymbol{y}). \end{aligned}$$

E.2 Proof of Theorem 5

Proof of Theorem 5. If Assumption (C1) holds with $\Sigma = \sigma^2 I$, then we have for any deterministic matrix $M \in \mathbb{R}^{n \times n}$

$$\mathbb{E}[\boldsymbol{y}^{\top}\boldsymbol{M}\boldsymbol{y}] = \mathbb{E}\left[\left(\boldsymbol{X}\boldsymbol{\beta}^{*} + \boldsymbol{\varepsilon}\right)^{\top}\boldsymbol{M}\left(\boldsymbol{X}\boldsymbol{\beta}^{*} + \boldsymbol{\varepsilon}\right)\right]$$
$$= (\boldsymbol{\beta}^{*})^{\top}\boldsymbol{X}^{\top}\boldsymbol{M}\boldsymbol{X}\boldsymbol{\beta}^{*} + \mathbb{E}\left[\boldsymbol{\varepsilon}^{\top}\boldsymbol{M}\boldsymbol{\varepsilon}\right]$$
$$= (\boldsymbol{\beta}^{*})^{\top}\boldsymbol{X}^{\top}\boldsymbol{M}\boldsymbol{X}\boldsymbol{\beta}^{*} + \sigma^{2}\cdot\operatorname{tr}(\boldsymbol{M}), \qquad (S.23)$$

where the last equality follows from

$$\mathbb{E}[\boldsymbol{\varepsilon}^{\top}\boldsymbol{M}\boldsymbol{\varepsilon}] = \mathbb{E}[\operatorname{tr}(\boldsymbol{\varepsilon}^{\top}\boldsymbol{M}\boldsymbol{\varepsilon})] = \mathbb{E}[\operatorname{tr}(\boldsymbol{M}\boldsymbol{\varepsilon}\boldsymbol{\varepsilon}^{\top})] = \operatorname{tr}(\boldsymbol{M}\cdot\mathbb{E}[\boldsymbol{\varepsilon}\boldsymbol{\varepsilon}^{\top}]) = \sigma^{2}\cdot\operatorname{tr}(\boldsymbol{M}).$$

We now present the proof for each data regime.

(a) Classical regime: Recall from Corollary 3 that the LOO residuals in the classical regime obey $\tilde{\boldsymbol{\varepsilon}} = \left[\operatorname{diag}(\boldsymbol{P}_{\boldsymbol{X}}^{\perp})\right]^{-1} \cdot \boldsymbol{P}_{\boldsymbol{X}}^{\perp} \boldsymbol{y}$. As such, we obtain

$$\mathbb{E}[\widetilde{\boldsymbol{\varepsilon}}^{\top}\widetilde{\boldsymbol{\varepsilon}}] = \mathbb{E}[\boldsymbol{y}^{\top}\boldsymbol{P}_{\boldsymbol{X}}^{\perp} \cdot \left[\operatorname{diag}(\boldsymbol{P}_{\boldsymbol{X}}^{\perp})\right]^{-1} \cdot \left[\operatorname{diag}(\boldsymbol{P}_{\boldsymbol{X}}^{\perp})\right]^{-1} \cdot \boldsymbol{P}_{\boldsymbol{X}}^{\perp}\boldsymbol{y}]$$

$$= \sigma^{2} \cdot \operatorname{tr} \left(\boldsymbol{P}_{\boldsymbol{X}}^{\perp} \cdot \left[\operatorname{diag}(\boldsymbol{P}_{\boldsymbol{X}}^{\perp})\right]^{-1} \cdot \left[\operatorname{diag}(\boldsymbol{P}_{\boldsymbol{X}}^{\perp})\right]^{-1} \cdot \boldsymbol{P}_{\boldsymbol{X}}^{\perp}\right) \qquad \because (S.23) \& \boldsymbol{P}_{\boldsymbol{X}}^{\perp}\boldsymbol{X} = \boldsymbol{0}$$

$$= \sigma^{2} \cdot \left\| \left[\operatorname{diag}(\boldsymbol{P}_{\boldsymbol{X}}^{\perp})\right]^{-1} \cdot \boldsymbol{P}_{\boldsymbol{X}}^{\perp} \right\|_{\mathrm{F}}^{2}$$

because tr $(\boldsymbol{M}^{\top}\boldsymbol{M}) = \|\boldsymbol{M}\|_{\mathrm{F}}^2$. Hence,

$$\mathbb{E}\left[\frac{\|\widetilde{\boldsymbol{\varepsilon}}\|_{2}^{2}}{\left\|\left[\operatorname{diag}(\boldsymbol{P}_{\boldsymbol{X}}^{\perp})\right]^{-1}\cdot\boldsymbol{P}_{\boldsymbol{X}}^{\perp}\right\|_{\mathrm{F}}^{2}}\right] = \sigma^{2}.$$

(b) *High-dimensional regime*: Next, recall from Corollary 3 that the LOO residuals in high-dimensions obey $\tilde{\boldsymbol{\varepsilon}} = \left[\operatorname{diag}(\boldsymbol{G}_{\boldsymbol{X}})\right]^{-1} \cdot \boldsymbol{G}_{\boldsymbol{X}} \boldsymbol{y}$. Similarly as above, we apply (S.23) to obtain

$$\begin{split} \mathbb{E}[\widetilde{\boldsymbol{\varepsilon}}^{\top}\widetilde{\boldsymbol{\varepsilon}}] &= \mathbb{E}[\boldsymbol{y}^{\top}\boldsymbol{G}_{\boldsymbol{X}} \cdot \left[\operatorname{diag}(\boldsymbol{G}_{\boldsymbol{X}})\right]^{-1} \cdot \left[\operatorname{diag}(\boldsymbol{G}_{\boldsymbol{X}})\right]^{-1} \cdot \boldsymbol{G}_{\boldsymbol{X}}\boldsymbol{y}] \\ &= (\boldsymbol{\beta}^{*})^{\top}\boldsymbol{X}^{\top} \left(\boldsymbol{G}_{\boldsymbol{X}} \cdot \left[\operatorname{diag}(\boldsymbol{G}_{\boldsymbol{X}})\right]^{-1} \cdot \left[\operatorname{diag}(\boldsymbol{G}_{\boldsymbol{X}})\right]^{-1} \cdot \boldsymbol{G}_{\boldsymbol{X}}\right) \boldsymbol{X} \boldsymbol{\beta}^{*} \\ &+ \sigma^{2} \cdot \operatorname{tr} \left(\boldsymbol{G}_{\boldsymbol{X}} \cdot \left[\operatorname{diag}(\boldsymbol{G}_{\boldsymbol{X}})\right]^{-1} \cdot \left[\operatorname{diag}(\boldsymbol{G}_{\boldsymbol{X}})\right]^{-1} \cdot \boldsymbol{G}_{\boldsymbol{X}}\right) \\ &= \left\|\mathbb{E}[\widetilde{\boldsymbol{\varepsilon}}]\right\|_{2}^{2} + \sigma^{2} \cdot \left\|\left[\operatorname{diag}(\boldsymbol{G}_{\boldsymbol{X}})\right]^{-1} \cdot \boldsymbol{G}_{\boldsymbol{X}}\right\|_{\mathrm{F}}^{2}, \end{split}$$

where the last equality follows from the observation that $\mathbb{E}[\tilde{\boldsymbol{\varepsilon}}] = \left[\operatorname{diag}(\boldsymbol{G}_{\boldsymbol{X}})\right]^{-1} \cdot \boldsymbol{G}_{\boldsymbol{X}} \boldsymbol{X} \boldsymbol{\beta}^*$. Hence,

$$\mathbb{E}\left[\frac{\|\widetilde{\boldsymbol{\varepsilon}}\|_{2}^{2}}{\left\|\left[\operatorname{diag}(\boldsymbol{G}_{\boldsymbol{X}})\right]^{-1}\cdot\boldsymbol{G}_{\boldsymbol{X}}\right\|_{\mathrm{F}}^{2}}\right] = \sigma^{2} + \frac{\left\|\mathbb{E}[\widetilde{\boldsymbol{\varepsilon}}]\right\|_{2}^{2}}{\left\|\left[\operatorname{diag}(\boldsymbol{G}_{\boldsymbol{X}})\right]^{-1}\cdot\boldsymbol{G}_{\boldsymbol{X}}\right\|_{\mathrm{F}}^{2}}.$$

This completes the proof.