If you cite this paper, please use the IMC reference: Zeya Umayya, Dhruv Malik, Devashish Gosain, and Piyush Kumar Sharma. PTPerf: On the performance evaluation of Tor Pluggable Transports. In Proceedings of the ACM Internet Measurement Conference (IMC '23), October 24–26, 2023, Montreal, QC, Canada.

PTPerf: On the performance evaluation of Tor Pluggable Transports

Zeya Umayya IIIT Delhi zeyau@iiitd.ac.in

Devashish Gosain imec-COSIC, KU Leuven BITS Pilani Goa devashishg@goa.bits-pilani.ac.in

ABSTRACT

Tor, one of the most popular censorship circumvention systems, faces regular blocking attempts by censors. Thus, to facilitate access, it relies on "pluggable transports" (PTs) that disguise Tor's traffic and make it hard for the adversary to block Tor. However, these are not yet well studied and compared for the performance they provide to the users. Thus, we conduct a first comparative performance evaluation of a total of 12 PTs—the ones currently supported by the Tor project and those that can be integrated in the future.

Our results reveal multiple facets of the PT ecosystem. (1) PTs' download time significantly varies even under similar network conditions. (2) All PTs are not equally reliable. Thus, clients who regularly suffer censorship may falsely believe that such PTs are blocked. (3) PT performance depends on the underlying communication primitive. (4) PTs performance significantly depends on the website access method (browser or command-line). Surprisingly, for some PTs, website access time was even less than vanilla Tor.

Based on our findings from more than 1.25M measurements, we provide recommendations about selecting PTs and believe that our study can facilitate access for users who face censorship.

CCS CONCEPTS

• Networks \rightarrow Network measurement; Network privacy and anonymity.

KEYWORDS

Tor, Pluggable Transports, Anti-censorship

ACM Reference Format:

Zeya Umayya, Dhruv Malik, Devashish Gosain, and Piyush Kumar Sharma. 2023. PTPerf: On the performance evaluation of Tor Pluggable Transports. In Proceedings of the 2023 ACM Internet Measurement Conference (IMC '23), October 24–26, 2023, Montreal, QC, Canada. ACM, New York, NY, USA, 25 pages. https://doi.org/10.1145/3618257.3624817

IMC '23, October 24-26, 2023, Montreal, QC, Canada

© 2023 Copyright held by the owner/author(s). Publication rights licensed to ACM. ACM ISBN 979-8-4007-0382-9/23/10...\$15.00 https://doi.org/10.1145/3618257.3624817 Dhruv Malik IIIT Delhi dhruv20373@iiitd.ac.in

Piyush Kumar Sharma imec-COSIC, KU Leuven pkumar@esat.kuleuven.be

1 INTRODUCTION

Internet censorship has become pervasive over the years, and hence, there exists a plethora of research, both in identifying censorship mechanisms [22, 63, 78, 87, 96, 103] as well as bypassing them [18, 59, 94]. Among various circumvention solutions, Tor is one of the oldest and most popular systems [18] with more than 2.5M average concurrent users [27]. Thus, Tor has witnessed several attempts by adversaries to prevent users from accessing it [19, 22, 100]. But, such attempts have been dealt with a suitable workaround, leading to a cat-and-mouse game between the censors and anti-censorship researchers.

Thus, it is becoming increasingly important to enhance the circumvention ecosystem. This is also highlighted by Russia's excessive Internet restrictions during the Ukraine war [61, 62], which prevented Russian citizens from accessing information from outside the country. Similarly, in September 2022, civil unrest and massive protests erupted in Iran [60]. To curb the unrest, the Iranian government blocked access to numerous Internet services [34, 40], along with regular Internet shutdowns [64, 65]. The regime also censored the Tor network [67]. Thus, people resorted to using "pluggable transports" (PTs) offered by the Tor project [90] to access the blocked content.

PTs essentially work as a gateway to the Tor network and masquerade Tor traffic as some random-looking or benign Internet application traffic (*e.g.*, web streaming). This makes it hard for the adversary to fingerprint and filter Tor traffic. Thus, almost all research on PTs focuses on making them unobservable to the censor to resist blocking. However, another crucial aspect that warrants attention is the *performance* provided by these PTs when used in conjunction with Tor. In scenarios where users are stressed and under fear of using circumvention solutions, poorly performing PTs might add to their woes. There exist many PTs, but there is no comprehensive analysis about how they perform, how reliable they are, whether they can facilitate access only for websites or for other applications like bulk downloads *etc*.

To this end, we conduct the first comparative performance evaluation of PTs. We evaluated a total of 12 PTs—meek [3], conjure [92], snowflake [25], dnstt [24], webtunnel [93], marionette [21], psiphon [74], stegotorus [98], camoufler [83], cloak [14], shadowsocks [81], and obfs4 [2]. We assess their performance for the most common use cases of accessing websites and bulk downloads. Apart from website access (or file download), we also consider additional parameters such as the time to first byte (TTFB), speed index [12], the

Permission to make digital or hard copies of all or part of this work for personal or classroom use is granted without fee provided that copies are not made or distributed for profit or commercial advantage and that copies bear this notice and the full citation on the first page. Copyrights for components of this work owned by others than the author(s) must be honored. Abstracting with credit is permitted. To copy otherwise, or republish, to post on servers or to redistribute to lists, requires prior specific permission and/or a fee. Request permissions from permissions@acm.org.

impact of location, the impact of the transmission medium, and how reliably the PTs can download the content. Through 1.25M measurements spanning more than a year, we made multiple observations and deduced statistically significant inferences.

Performance trend for website accesses: For website access performance, we visited the Tranco top 1k and a curated list of blocked 1k websites. Our evaluation reveals that obfs4, webtunnel, cloak, and conjure were the best-performing PTs with an average access time of 2.4s, 3.2s, 2.8s, and 2.5s, respectively. But, camoufler, meek, and dnstt took significantly more time for the same with 12.8s, 5.8s, and 4.4s. The least performing PT with respect to website access was marionette (20.8s), with 8× more time in comparison to vanilla Tor (2.3s).

Performance trend for bulk downloads and reliability implications: For bulk downloads, we recorded the time for downloading files of varying sizes (5, 10, 20, 50, and 100 MB). Here again, we observed that some PTs, *e.g.*, obfs4 and cloak, performed better than all other PTs. For instance, they took 64s and 53s to download a file of 50 MB; whereas camoufler incurred the maximum time of 173s to download the same file. Interestingly, we observed that some PTs were not able to download the files in all the download attempts. We quantified this unreliable behavior and observed that meek, dnstt, and snowflake were unable to download files successfully in more than 80% of the attempts. Thus, these PTs may not be the best choice for downloading bulk content.

Impact of change in location and transmission medium: We performed our experiments (website access and bulk downloads) across nine different client and server locations. We did not observe any change in *trends* for the performance of these PTs based on location. Similarly, our experiments of accessing these PTs via wireless medium did not have any significant impact on performance. Thus, any of these PTs can be used across locations and across mediums without any observable degradation in performance.

Inferences on overall PT ecosystem: Using our measurement results, we found multiple insights. Firstly, we analyzed the performance of these PTs based on their underlying technology that provides unobservability to the PTs. To this end, we categorize them as tunneling, mimicry, fully encrypted, and proxy-layer PTs (for details, see Section 2). We observed that the fully-encrypted and proxy-layer-based PTs performed better than the other categories. This is because the PTs in mimicry and tunneling categories are restricted by the underlying protocol they try to mimic or tunnel. We observed variations in performance even within the categories. For example, in tunneling-based PTs, camoufler and dnstt took significantly longer time to access resources in comparison to webtunnel. This is because camoufler relies on instant messaging apps to send content and is thus rate-limited in the number of requests a client can send using the API of these apps. Similarly, dnstt requires sending DNS requests to DoH/DoT servers for which the response size is limited, resulting in slightly reduced performance. However, there is no such limitation in webtunnel. We discuss other categories and their performance in detail in Section 4.2.

Secondly, as a common practice for evaluating circumvention systems, we used a command-line utility curl to perform our experiments. However, an actual user generally accesses websites using

the browser; thus, we did additional experiments to access websites via browser automation using the selenium framework [80]. As expected, we observed that overall, all the PTs took more time to access the websites compared to curl as multiple web resources would be requested via the browser compared to the default page of the website requested by curl. However, with the selenium-based website access, we noticed that a few PTs *viz*. obfs4, webtunnel, and conjure incurred less time than vanilla Tor. We investigated this observation and found that the first hop (in the Tor circuit construction) may significantly impact the performance observed via these PTs (see details in Section 4.2.1).

Thirdly, some of our measurements coincided with the unrest in Iran [34, 40]. For this duration, there was a sudden increase in the usage of PTs. We particularly were able to see and quantify variation in the performance of snowflake during this time as it was the most widely used PT during the unrest in Iran [55]. Our results indicate that under high load, the performance of these PTs deteriorates, and further efforts are required to scale these systems during the peak loads (see Section 5.3).

Since our measurement study involved accessing websites and downloading files via the public Tor network, we carefully planned our measurements so as not to overload the volunteer-operated Tor relays. We followed the ethical practices mentioned in the Belmont report [7] throughout the study (see Section 5.1).

Notably, we analyzed a total of 28 PTs for evaluation, out of which only 12 were either already integrated or had the possibility of integration with Tor. We provide a summary of all these 28 PTs along with their features and implementation challenges in Table 2. We make our code and analysis scripts public at [76, 77].

2 BACKGROUND

Tor is an overlay network of proxies (or relays) that uses onion routing to facilitate *anonymous* communication over the Internet [18]. Since Tor is a proxy-based system, it is often also used to bypass censorship in various countries. This results in censors restricting access to Tor by blocking the publicly known IP addresses of relays [17, 50]. Tor thus relies on *pluggable transports* (PTs) to safeguard itself from being blocked by determined censors such as China. These PTs facilitate access to the Tor network by providing alternate means to connect. They disguise the Tor traffic, making them difficult to classify and block. Interestingly, some existing anti-censorship systems (*e.g.*, camoufler [83], psiphon [74]) can also be used to transport the Tor traffic outside the censor's purview. Thus, in this work, we test the feasibility of using them as PTs in addition to the standard PTs supported by Tor (*e.g.*, obfs4 [2]).

Generally, a PT consists of two components: the client and the server (proxy). The client connects to the server while maintaining the properties (such as traffic patterns) of the corresponding transport. Once the connection is established, it acts as a tunnel to transfer Tor traffic.

There are multiple ways in which pluggable transports can be categorized. For example, they can be classified based on— *communication primitive* they use to evade blocking (mimicry, obfuscation, adding an extra layer of the proxy, tunneling *etc.*)—their *integration status* with Tor (officially integrated, in the process of integration *etc.*)—their *implementation style* (PT server acting as Tor guard,

PT server separate from Tor guard *etc.*). Since PTs use different communication primitives to masquerade their clients' traffic as uncensored traffic, it may impact their performance. For instance, dnstt [24] sends content inside the encrypted DNS request-response pairs using DNS over HTTPS servers [69, 72], whereas cloak [14] mimics users' traffic to resemble regular web browser traffic. Thus, we categorize PTs based on the underlying technology they use to evade blocking.

2.1 Proxy-layer based pluggable transports

This class of PTs adds an additional layer of proxy before connecting with the Tor network.

Meek [3], uses domain fronting [31] as the underlying technology to evade censors. Domain fronting enables a user to deploy a service (*e.g.*, appspot.com) with a service-specific domain (*e.g.*, forbidden.appspot.com). However, to access the deployed service, the user can use the domain of the fronting service (*e.g.*, appspot.com) in the plain text headers and specify the service-specific domain in the encrypted payload. This keeps a pretense to the adversary that the client is accessing some benign domain of the fronting service (visible in all plain-text fields *viz*. DNS and TLS ClientHello SNI field). However, in practice, the deployed service facilitates the client to access the censored content, all hidden inside the encrypted HTTPS communication.¹

Psiphon [74] provides a network of proxy servers that the clients can connect to circumvent censorship. The core mechanism for connecting to psiphon servers is establishing an SSH tunnel [75]. The SSH public key for authenticating to the server is pre-shared with the client. Psiphon can also be manually configured to add different tunneling or obfuscation protocols. For the purpose of evaluation, we use the default psiphon configuration that uses SSH tunneling.

Conjure [36] is a refraction networking (formerly called decoy routing) system [94] that relies on support from an Internet Service Provider (ISP) to deploy the circumvention infrastructure. The basic idea behind decoy routing is to make a router as a proxy (also known as a decoy router) such that when a user sends a request to an uncensored website, an on-path decoy router can proxy the request to a censored website. To a censor, it would appear that the user is communicating with a legitimate website, while in practice, it accesses the censored website (with the help of the decoy router). However, there are a limited number of such uncensored sites; thus, conjure leverages the unused IP address space of ISPs deploying the decoy routing infrastructure. Instead of using actual uncensored destinations for proxy connections, it connects to ISP's phantom IP addresses where no web server exists.

Snowflake [25] relies on WebRTC services to function. A snowflake client uses a domain fronted (or HTTPS) server (known as a broker) to connect to volunteer-run short-lived WebRTC snowflake proxies. Broker is used only once for connecting clients to the proxies. Subsequently, clients and proxies communicate directly (without involving the broker). Snowflake relies on the availability of a large number of WebRTC proxies such that blocking all of

them by the censor is difficult. Thus, these proxies are essentially browser plugins designed so non-technical users can easily run them. It must be noted that since the target users deploying the proxy are in a home network, they would probably be behind a NAT. Thus, it would be difficult for the censor to recklessly block requests to public IPs as they would unintentionally also block access to legitimate users behind those NATs.

2.2 Tunneling-based pluggable transports

These PTs encapsulate the web traffic in standard application protocol messages *e.g.*, video streams, IM apps *etc*.

Dnstt [24] is a recent tunneling-based solution. To a censor, it would appear that the dnstt client is communicating with a DNS resolver over an encrypted channel. But in practice, the client would fetch the censored content. It takes advantage of DNS over HTTPS/TLS resolvers [69, 72] to hide the traffic from a censor. These recursive resolvers (in our case OpenDNS DoH resolvers [68]) act as a proxy to forward the dnstt client's requests to dnstt servers. Note that there is a limit on the size of response messages that a public DoH server supports, typically 512 bytes [24].

Camoufler [83] uses instant messaging (IM) applications (such as WhatsApp, Telegram *etc.*) as a medium to tunnel censored content. A client is required to have an account on any IM app. It can then use this account to send messages/content to another IM account in a non-censored region. The IM app in the non-censored region deploys the proxy software in the background. Thus, the censor only observes standard IM traffic being exchanged between IM clients and IM servers. Moreover, IM apps are generally end-toend encrypted, making it more difficult for the censor to identify *camoufler*. Thus, to block the system, the censor requires blocking all IM apps. This may cause collateral damage as IM apps are an important part of digital space with high personal and business usage.

WebTunnel [93] tunnels the censored content inside the regular HTTPS traffic. At its core, it uses HTTPT [37] (an existing anticensorship system) to establish the HTTP tunnel. The webtunnel server side has two components—a customized server program (with a valid TLS certificate) and the Tor bridge program. The client first establishes a TLS connection with the webtunnel server, and thus a censor can only observe a regular TLS connection with an unblocked domain. Once the connection is established, the webtunnel client sends Tor traffic (received from the Tor client utility) inside the established HTTPS tunnel. On the other side, the webtunnel server decapsulates the Tor traffic and forwards the traffic to the Tor bridge utility.

2.3 Mimicry-based pluggable transports

These PTs disguise and transport blocked content as other regular application protocol messages. They attempt to mimic all the features of the underlying protocol.

Cloak [14] provides a communication channel that obfuscates the user traffic to resemble regular web browser traffic. It can also be used to obfuscate the proxy's traffic. The cloak server uses a series of steganographic techniques to authenticate clients in zero RTT. Whenever a client wants to connect to the cloak server, it creates a TLS ClientHello packet with appropriate values, including the client

¹Note that assigning PTs to different categories is not mutually exclusive. For instance, meek can also be considered as tunneling as it tunnels the censored traffic inside the innocuous-looking web traffic. As a best effort, we assign a PT to a category where the underlying technology could heavily impact its performance.

Zeya Umayya, Dhruv Malik, Devashish Gosain, and Piyush Kumar Sharma

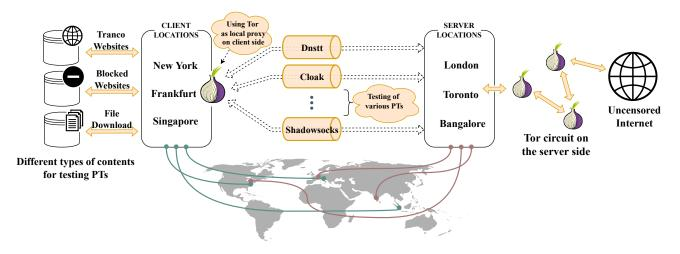


Figure 1: Overview of our approach: At multiple geographic locations, we host our pluggable transport (PT) clients and servers. We measure the performance of 12 PTs, including dnstt, cloak, and shadowsocks *etc*. We measure the download time for different targets *viz*. Tranco top-1k, 1k blocked websites, and files of different sizes.

random, desired proxy type (*e.g.*, Tor), and a non-blocked domain name (*e.g.*, uncensored.com). The plain text TLS ClientHello SNI field is set as an unblocked domain to fool the adversary. Once the cloak server receives the packet from a client, it validates the packet by inspecting the client random, and on successful validation, relays the traffic to the Tor network.

Stegotorus [98] uses steganography to encode and hide the Tor clients' data into innocuous-looking cover traffic such as HTTP. Stegotorus client uses a "chopper" method to convert fixed-size Tor cells to variable-sized blocks. At the client side, the chopper protocol sends these blocks unordered over multiple TCP connections to the Stegotorus server that reassembles them in Tor cells format. Finally, it relays the traffic to the Tor network.

Marionette [21] tries to obfuscate network traffic by giving a tunable and programmable network traffic generator. Marionette gives the control of using appropriate obfuscation methods to clients since each client might be facing a different kind of adversary. Such capability is controlled by using a lightweight domain-specific language. It takes arguments such as *connection type* (*i.e.*, TCP), *port* where the server is listening, and the *method* (*e.g.*, FTP) with which Marionette obfuscates the traffic. The flexibility to program the encrypted traffic properties using statistical methods makes it difficult for the censors to block the system using standard traffic analysis.

2.4 Fully-encrypted pluggable transports

These PTs encrypt the traffic to make it appear as a random byte stream to a censor.

Obfs4 [2] is a proxy system. It is a successor of the the scramblesuit protocol proposed by Winter *et al.* [99, 101]. Apart from the traditional proxy functionality, obfs4 provides additional features. These features include (1) obfuscating the application data (using scramblesuit) such that it appears completely random to a censor, (2) authenticating the legitimate clients using an out-of-band shared secret, making it difficult for the censor to probe for proxy functionality.

Shadowsocks [81] is also a proxy system that obfuscates the proxied content. It comprises two components. A client that encrypts the application traffic to appear as a uniformly random byte stream. A server that decrypts and proxies the client's traffic to the blocked destinations. There are multiple configurable options available to the shadowsocks clients that can lead to different types of traffic obfuscation.

2.5 Other pluggable transports

Apart from the PTs mentioned above, there exist other circumvention systems that cannot be evaluated as potential PTs due to various reasons. Some of them have publicly available source code but still can not be integrated with Tor due to reasons like dependency and code compilation issues *e.g.*, deltaShaper. Then, some systems like covertCast [53] are non-functional (*e.g.*, source code not available). We summarize all such PTs in Table 2.

3 RELATED WORK

The prior work on pluggable transports has mainly focused on their detectability by a censor. Khattak et al. [45, 46] surveyed different censorship resistance systems, including the PTs. They proposed a framework to gauge and classify the circumvention capabilities of such systems. Other studies [47, 82] focus on detecting different PTs under changing adversarial conditions. The authors show that the packet size and number of bytes sent in a flow are important features for detecting pluggable transports. Similar detection strategies have been developed by multiple other studies [41, 51, 86, 102] that use machine learning methods to evaluate meek, obfs3, obfs4, scrambleSuit [101] and Format-Transforming Encryption (FTE) [20]. However, none of the above studies focus on the performance evaluation of PTs with respect to real-world deployment, varying geographical locations etc. Thus, in this research, we present the first study to quantify the comparative performance of PTs comprehensively.

Measurement Type	Number of Measurements	Target
Website Download (curl)	149.5 k	Tranco top-1k & CBL-1k
Website Download (selenium)	174 k	Tranco top-1k & CBL-1k
File Downloads (curl)	2.7 k	5 MB, 10 MB, 20 MB, 50 MB, 100 MB
File Downloads (selenium)	2.7 k	5 MB, 10 MB, 20 MB, 50 MB, 100 MB
Medium Change (wired/wireless)	60 k	Tranco top-500 & CBL-500
Speed Index	60 k	Tranco top-1k
Pluggable Transport Overhead	40 k	Tranco top-1k
Location Variation	686 k	Tranco top-1k & CBL-1k

Table 1: Overview of different measurement types. CBL-1k represents 1000 blocked websites from Citizen Lab [48] and Berkman research center [8].

4 EVALUATION & ANALYSIS

In this section, we present the evaluation of the 12 PTs described in Section 2. Figure 1 illustrates the overview of our experimental setup and approach, and Table 1 presents an overview of the individual measurements. We now describe our experimental setup, performance parameters, and the evaluation of the PTs.

4.1 Experimental setup

A PT consists of two components: a PT client and a PT server. Depending upon how PTs are implemented (*e.g.*, some PT servers can act as guard nodes and some cannot), they have different configurations. The PTs we study can be divided into three sets based on implementation.

The first set of PTs is where the PT server also acts as the first hop in a Tor circuit. This effectively leads to a total of three hops between the client and the website—PT server/guard, middle Tor relay, and exit Tor relay. PTs belonging to this category are obfs4 meek, conjure, and webtunnel. Note that in dnstt, the PT server acts as a guard node. But still, there are four hops between the client and the website as the client first communicates with the DoH recursive resolver before accessing the Tor network.

The second set of PTs is where the PT server is separate from the Tor circuit's first hop, effectively leading to four hops between the client and the website. In this class of PTs, at the client side, application traffic is sent to the Tor client, which in turn forwards it to the PT client utility (all running inside the client's host machine). PT client utility then transfers the traffic to the PT server (a different host). PT server relays the traffic to the Tor guard node specified by the client. The PTs in this category include shadowsocks, snowflake, camoufler, stegotorus, massbrowser, and psiphon.

The third set of PTs also has four hops between the client and the website. However, in this category, on the client side, application traffic is directly sent to the PT client (all inside the client's host). PT client forwards the received traffic to the PT server (a different host), where the standard Tor client runs. The Tor client then creates a three-hop circuit to the website. PTs in this category include marionette and cloak.

Wherever required, we hosted our PT client, PT server, and Tor client on cloud hosting infrastructure. Our experimental setups include a client machine that runs the PT client along with the Tor client utility (for sets 1 and 2). The other end of the setup consisted of a server machine that runs the server PT utility (and Tor client utility for set 3). For accessing the default webpage of websites, the client requests a web resource with the help of curl [15] or selenium (for browser automation). We configured curl to send all the requests to the local SOCKS port. This SOCKS port was of the Tor client utility for sets 1 and 2, whereas it was of the PT client for set 3. Based on the underlying transport, PT obfuscates and sends the content to the PT server. The PT server then forwards the request to the Tor network, through which the request finally reaches the web server that hosts the content. Additionally, a significant implementation effort was required to integrate some of the PTs with Tor. We highlight some of those challenges in Table 2 and Appendix A.3.

Using our experimental setup, we launched a measurement campaign to measure the performance of 12 PTs with different parameters, targets, location variation $etc.^2$ Table 1 presents an overview of our individual measurements.

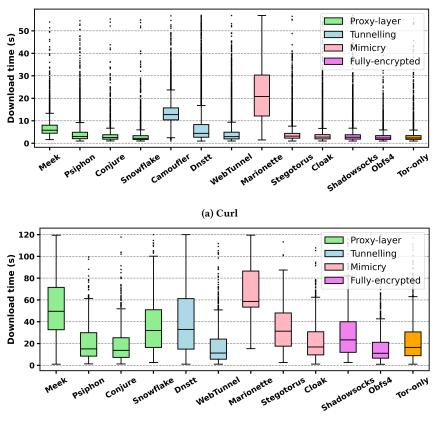
4.2 Website access time

Website access time captures a prevalent use case of these PTs. It represents the time the PTs took to access the default web pages of different websites. A PT that yields lower access time is better suited for accessing websites.

To assess the web access performance, we consider two sets of websites: (1) **Tranco top-1k** popular websites [71], and (2) randomly selected 1000 potentially blocked websites from Citizen Lab [48] and Berkman research center [8] lists (abbreviated as **CBL-1k**). The CBL-1k websites are a good representative of websites that Tor clients might access.

Using curl, we accessed each website five times using PT's default configuration and computed the average access time per website. Figure 2a shows the box plot of average access time for each of Tranco top-1k and CBL-1k websites (via different PTs and vanilla Tor). The PTs are arranged based on their classification category (*e.g.*, green color representing proxy-layer PTs). Within each category, we arrange them in decreasing value of the median download time. To measure the statistical significance of our results, we performed paired t-tests [43] for each pair of PTs. We report the corresponding *P*-value, t-value, 95% confidence interval (CI), and the mean difference in Appendix Tables 3 and 4.

²For obfs4, meek, and snowflake PTs, we use their default servers (provided by Tor). For the rest, we host our own PT servers as they are currently not supported by Tor. See Appendix A.3 for details.



(b) Selenium

Figure 2: Website access time for all pluggable transports.

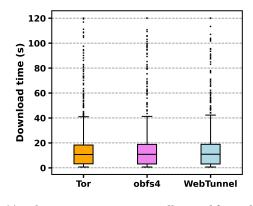
Overall, we observe that proxy-layer and fully encrypted PTs perform better than tunneling-based and mimicry-based PTs. The paired t-test results reveal that the mean download time of proxy-layer PTs is 2.88s less than tunneling-based PTs (t=-20.23, P<.001) with 95% CI [-3.16, -2.60] and 3.23s less than mimicry-based PTs (t=-24.55, P<.001) with 95% CI [-3.49, -2.97]. Similarly, the mean download time of fully encrypted PTs is 4.91s less than tunneling-based PTs (t=-30.26, P<.001) with 95% CI [-5.23, -4.59] and 5.21s less than mimicry-based PTs (t=-38.25, P<.001) with 95% CI [-5.48, -4.94]. We tabulate the test results for different PT category pairs in Appendix Table 10.

In the proxy-layer PTs, meek takes the most time of 5.8s to access websites, and snowflake takes the least 2.3s. We statistically verify that meek incurs significantly higher time than the rest of the proxy-layer PTs, and snowflake takes significantly lower time than the others (see Appendix Table 4). Further, the paired t-test shows a significant difference between meek (M=8.37, SD=4.49) and snowflake (M=3.93, SD=3.72); [t=35.59, *P*<.001]. The 95% CI is [4.19, 4.68].

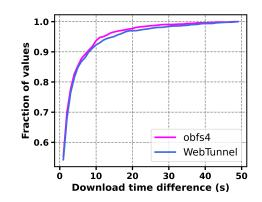
Whereas in tunneling-based PTs, camoufler takes the maximum time of 12.8s and webtunnel the lowest with a value of 2.9s. We statistically verify the same (see Appendix table 4 for details). The paired t-test shows a significant difference between camoufler (M=16.04, SD=4.74) and webtunnel (M=4.70, SD=3.64); [t=60.55, P<.001]. The 95% CI is [10.97, 11.70]. Most PTs in the fully encrypted and mimicry category performed well except for marionette, which took an average time of 20.8s. Across all PTs, marionette was the least performing PT, whereas obfs4 and snowflake were the best ones. The reason for the marionette's low performance can be attributed to the fact that it attempts to obfuscate traffic by programming a user model, which can be harder to optimize for good performance [21]. Moreover, the good-performing transports introduce minimal overhead, leading to web access times nearly the same as vanilla Tor.³

For many existing anti-censorship systems, the web access performance is evaluated using the command line utilities (*e.g.*, cur1) [83, 84]. However, from the user experience perspective, a better approach would be capturing the actual browsing behavior. When a user types in a URL in the browser, first, the default webpage is downloaded, and subsequently, there are multiple web requests generated by the default webpage to load additional resources (*e.g.*, javascript, embedded images). This behavior is not captured by simply using cur1 to access the default webpage and thus may not reflect the actual performance experienced by a regular user [1].

 $^{^3{\}rm The}$ trend for accessing CBL-1k was similar to Tranco top-1k. Thus, we show a common box plot for both sets.



(a) Website access time using vanilla Tor, obfs4, and webtunnel.



(b) ECDF of time difference for each website via vanilla Tor and PT.

Figure 3: Website access time using a fixed circuit.

Thus, to observe any potential difference in the download times, we extended our evaluation by accessing the websites using *selenium web browser automation*. Here again, we accessed the Tranco top-1k and CBL-1k websites and recorded the time different PTs took to load all the components of a webpage. Figure 2b depicts the average page load time for each website. Here again, we conducted paired t-tests for each pair of PTs and reported the *P*-value, t-value, 95% CI, and the mean difference in Appendix Tables 5 and 6.

As expected, the overall website access time significantly increased for all PTs compared to accessing just the default webpage using curl. In general, the trend was similar to curl download times, but there were a few deviations. In the proxy-layer PTs, although meek still remained the worst-performing PT, the best-performing PT changed from snowflake to conjure. Snowflake's median time of 32s was almost $2.5 \times$ more than conjure (13.7s). The paired t-test shows a significant difference between snowflake (M=35.64, SD=22.37) and conjure (M=17.36, SD=14.09); [t=29.00, P<.001]. The 95% CI is [17.04 to 19.52]. One possible explanation is that the snowflake server was overloaded when we performed selenium-based experiments (see details in Section 5.3). Additionally, we note that in tunneling-based PTs, camoufler could not be evaluated as it does not support multiple simultaneous requests (generated by the selenium browser automation).

4.2.1 **Some PTs performed better than vanilla Tor**. PTs modify the Tor traffic, involve additional proxying operations, and some involve additional hop(s) as well. Thus, their download performance should either be inferior (or, in the best case, similar) to Tor. But our experimental results indicate otherwise. We observed a surprising trend—obfs4, webtunnel, and conjure performed better than vanilla Tor (see Figure 2b). The paired t-test shows a significant difference between Tor and obfs4 ([t = 16.68, *P*<.001], the 95% CI is [5.23, 6.63]), Tor and webtunnel ([t = 8.68, *P*<.001], the 95% CI is [3.25, 5.14]), Tor and conjure ([t = 7.90, *P*<.001], the 95% CI is [2.28, 3.79]).

To investigate this performance difference, we revisited the architectures of these PTs and communicated with the Tor developers who maintain these PTs. We realized that Tor manages some highend servers of these PTs, and there is a consistent effort to optimize for performance. Since the PT servers (of these PTs) themselves act as the guard relay (see Section 4.1), we hypothesized that these PT servers are more optimized for performance compared to a volunteer-operated guard relay. This might explain the potential reason for the observed performance differences.

Hosting private PT servers: To confirm the hypothesis, we designed an experiment where rather than using Tor's default PT servers, we deployed our private PT servers.⁴ We again accessed these websites involving our PT servers with the expectation that for low-end cloud servers, the download time should be comparable to the vanilla Tor. But, the trend did not change—these PTs incurred lower time to access the websites than direct Tor; for obfs4, the average download time was 19.2s, but for vanilla Tor, it was 24.6s (22% more than obfs4). These results challenged our initial hypothesis and indicated that there is something more fundamental than just high-end servers and optimizations that are affecting the performance of these PTs. Thus, we designed a series of experiments to identify the precise reason for such performance differences.⁵

Fixing the Tor circuit: In this set of experiments, we accessed websites using vanilla Tor and PT via a fixed Tor circuit (*i.e.*, the same guard, middle, and exit node). The rationale for this experiment was to fix the variable components and observe if there is still any difference in performance.

For both PT and vanilla Tor, fixing the middle and exit nodes is straightforward; however, it's non-trivial to ensure the *same* host as the first hop. This is because vanilla Tor uses a regular guard node, whereas a PT uses the PT server as the first hop of the circuit. Thus, to ensure the same first hop, we configured our guard node and private PT server on the same cloud host. We sampled five Tranco websites (static, news, video streaming, gaming, and online shopping) as target websites for this test. In a single iteration, we accessed each of them using vanilla Tor, obfs4, and webtunnel. Note that in each iteration, we used our own guard (for vanilla Tor) and

⁴We could not host our own conjure server as it needs ISP deployment.

⁵ Initially, we decided to use Ting [11] to identify and quantify the bottleneck in the Tor circuit. But on careful inspection, we found that it cannot be used with PTs (see Appendix A.5 for details).

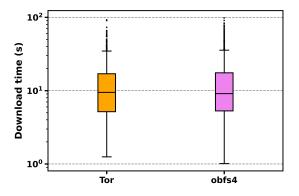


Figure 4: Website access time for Tor and obfs4 using a fixed guard and variable middle and exit nodes. (Y-axis in log scale)

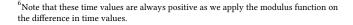
our private PT server (for obfs4 and webtunnel) as the first hop and a fixed middle and exit node. We performed a total of 500 iterations (for each website), and for every iteration, the middle–exit node pairs were different.

Figure 3a shows three box plots of website access time corresponding to vanilla Tor (M=13.41, SD=14.58), obfs4 (M=13.17, SD= 14.54), and webtunnel (M=13.59, SD=14.81). Ideally, using the same circuit, we should observe similar performance with and without PT for a given website. In Figure 3a, we see the expected behavior—*i.e.*, nearly identical boxplots. Moreover, the results of the paired t-test further indicate that there is a non-significant, very small difference between webtunnel–Tor, obfs4–Tor, and webtunnel–obfs4. For webtunnel–Tor, the 95% CI is [-0.34, 0.70], with [t=0.66, *P*=0.508]. For obfs4–Tor, the 95% CI is [-0.72, 0.24], with [t=-0.98, *P*=0.327]. For webtunnel–obfs4, the 95% CI is [-0.07, 0.91] with [t=1.66, *P*=0.95].

We went a step ahead and made a more nuanced comparison. We analyzed the results for each accessed website individually. To that end, we calculated the absolute time difference of a particular website when accessed via PT and via vanilla Tor.⁶ Figure 3b depicts the ECDF of these time differences. It is evident that for more than 80% of the cases, the difference in download time was less than 5s.

Overall, this result establishes that when the relays are the same, the performance of vanilla Tor and PT is also nearly the same. But, during our initial experiments (see Figure 2b), the circuits and the corresponding relays were not the same. This indicates that the performance difference could be due to the different selected relays.

Fixing the guard node: We designed our second set of experiments to study the impact of the middle and exit nodes on the observed performance. Generally, for a client, the guard node does not change often [73]. Thus, in this set of experiments, on the same cloud host, we ran our own guard utility and also the PT server. We used this host as our first hop: for vanilla Tor, we used our guard; for PTs, we used our private PT server. Middle and exit relays were selected by the Tor client program using Tor's default circuit selection algorithm. We then accessed Tranco top-1k websites via vanilla Tor and the PT. As can be seen in Figure 4, we observed almost the



Zeya Umayya, Dhruv Malik, Devashish Gosain, and Piyush Kumar Sharma

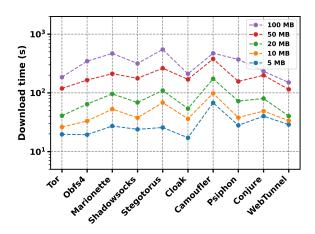


Figure 5: File download time for files of varying sizes using different pluggable transports. (Y-axis in log scale)

same performance for vanilla Tor and obfs4.⁷ We repeated the same set of experiments by running our own guard and PT server on the cloud-hosting machines at three geographic locations. The trend was similar; download times of Tranco top-1k were nearly the same. This strongly suggests that a sufficient variety of middle and exit nodes does not influence the overall performance, and the first hop (guard node/PT server) largely impacts the download performance.

With this knowledge, we can explain the anomalous behavior of seeing a better performance of some PTs than vanilla Tor. The regular guard nodes are volunteer-run and transfer most of the client traffic seen by the Tor network. But, in contrast, PTs are only used when the default Tor is blocked, and thus, PT servers are generally *less occupied* by clients, leading to better performance. Note that this observation is only for the proxy-layer PTs. Other PTs do not perform better than Tor despite having low client traffic, as the actual bottleneck may be the restrictive nature of the underlying communication method they use.⁸ For instance, dnstt is limited by DNS packet sizes.

Our experimental results thus indicate that the first hop largely governs the download performance for a Tor circuit. This observation can be extended to the general performance characteristics of the Tor network. However, it is a separate research project in itself, and thus, we keep it out of the scope of current work.

4.3 File download time

This parameter represents the time taken to download files of varying sizes (*i.e.*, 5, 10, 20, 50, and 100 MB). It represents the scenario where clients download videos, documents *etc.* via these PTs. To perform the experiments, we set up a cloud server and hosted files of varying sizes on it. We then used different PTs to download each file multiple times (10) via the Tor network. We recorded the average download time (via curl) and plotted it for different PTs in Figure 5.

In Figure 5, we see that across file sizes, some PTs (*e.g.*, obfs4, cloak) perform well compared to other transports, and some yielded

⁷We repeated the same experiment for the other PT, and we observed a similar trend.
⁸Note that there may also be other reasons for this observation (see Sec. 5.3 for details).

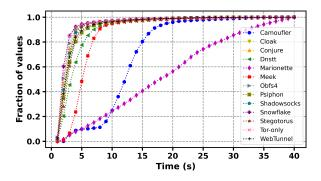


Figure 6: Time to first byte (TTFB) for all pluggable transports when accessing websites.

poor performance (*e.g.*, marionette, camoufler). Paired t-test for all PT pairs shows that four PTs, *viz.* obfs4, cloak, psiphon, and webtunnel, performed significantly better than the remaining PTs, and there were no significant differences among these four PTs. In contrast, these tests also reveal that marionette's download time is significantly more than that of other PTs. See Appendix Table 7 for details.

For a file size of 10 MB, obfs4 and cloak took, on average, 33s and 36s. Other transports took considerably more time, with camoufler taking 98s, almost $3 \times$ more than obfs4. The high download time for camoufler can be attributed to the rate limit imposed by IM providers to send and receive content via their APIs. We obtained similar results for selenium-based file downloads, with obfs4, cloak, and conjure performing better than other transports.

Note that there were other PTs that did not succeed in downloading a file at all. In Figure 5, we only show the values for PTs that succeeded in downloading files of each size at least twice. Dnstt, snowflake, and meek could not do that for most of the file sizes in our experiments and thus are excluded from the figure. For instance, meek could download files of different sizes only once out of ten attempts, with significantly high download times. For a 5 MB file, it required 110.5s; for 10 MB, it took 224.9s; for 50 MB, it incurred 1028.8s; a 100 MB file was downloaded in 1558.9s. We quantify this unreliable behavior of the PTs failing to download content in detail in Section 4.6. Overall, our results suggest that PTs such as obfs4, cloak, psiphon, and webtunnel can be used for fast downloads, whereas others can be used to achieve satisfactory performance.

4.4 Time to first byte (TTFB)

TTFB is the time difference between initiating a request for a web resource and receiving the first byte of application data. Thus, it captures the initial bootstrap latency incurred by the PT. If the TTFB is high, the transport may not be well suited for interactive applications such as web browsing.

We show the ECDF of TTFB values for all PTs across all websites in Figure 6. Except for meek (shown as **x**), marionette (shown as •), and camoufler (shown as •), the response time of other PTs is relatively small, with more than 80% of the websites getting their first data byte in less than 5s. Marionette has the highest response

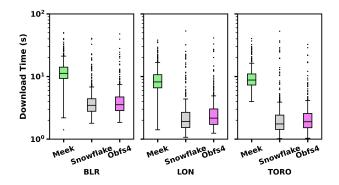


Figure 7: Website access time for meek, obfs4, and snowflake for different locations: Bangalore (BLR), London (LON), Toronto (TORO). (Y-axis in log scale)

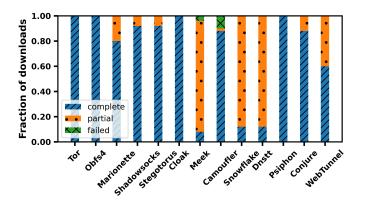
time, with about 40% of websites taking more than 20s to get their first byte. In meek, the response time is between 2.5s to 7.5s for about 90% of the websites, whereas in camoufler, it was 2.5s to 17.5s for the same.

The potential reason for meek and camoufler resulting in high response time is likely due to their design considerations. For instance, meek involves substantial initial processing. The fronting service (to which the client connects) completes the TLS handshake (with the meek client), decrypts the HTTPS request, and then forwards it to the actual intended server. Also, the meek bridge is rate-limited by its maintainer [28]. This could also be the reason for high TTFB. Thus, any PT except for meek, marionette, and camoufler can be considered for applications that require low response time.

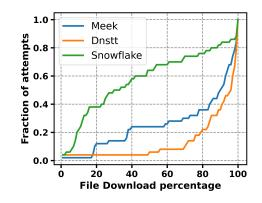
4.5 Impact of location

Clients residing at different geographical locations might experience different performances for the same PT. Thus, we measure the performance of a PT by varying client and server locations among a total of six countries across three continents. We selected two locations each in North America (New York and Toronto), Europe (Frankfurt and London), and Asia (Bangalore and Singapore). We then considered three locations for clients (Bangalore, London, and Toronto) and three for servers (Singapore, Frankfurt, and New York) and performed the experiments for all 9 (3x3) possible client-server combinations.

Here again, we accessed websites and downloaded files via all the PTs. As an example, in Figure 7, we show the website access time of meek, snowflake, and obfs4 across the three different client locations. It can be seen that the *trend* of snowflake and obfs4 being better than meek remains consistent across different locations. For other PTs also, we observed a similar performance trend as the one shown in Figure 2a. Moreover, irrespective of the server location, we observed that the access time was higher when the client was in Bangalore than in London or Toronto. This is because most Tor relays are hosted in Europe and North America [13], and thus, clients' traffic from Asia may have to travel longer geographical distances. We obtained a similar performance trend when downloading files of different sizes.



(a) Fraction of complete, partial, or failed file downloads.



(b) ECDF of fraction of file download attempts vs. portion of files downloaded.

Figure 8: Reliability of pluggable transports.

4.6 Reliability

As previously mentioned in Section 4.3, some PTs may not always be able to download the complete content. We characterize this behavior by collecting instances where a particular file download (or website access) was *not at all* completed or *partially* completed. We count such instances for all PTs across all experiments.

In Figure 8a, we show these values as a stacked bar plot for file downloads. It is clear that dnstt, meek, and snowflake do not perform well while downloading files. In more than 80% of the instances, the files were only *partially* downloaded by these. Moreover, in camoufler and meek, in about 10% of the instances, the file was *not at all* downloaded.

In Figure 8b, we plot the ECDF of the portion of the file downloaded in different attempts. The figure contains the result for meek, dnstt, and snowflake as we observed maximum unsuccessful download attempts with these PTs. We downloaded different file sizes (5, 10, 20, 50, and 100 MB) 20 times each and recorded what fraction of a file was downloaded to the client machine. We can see that in 60% of the download attempts, snowflake downloaded less than 40% of any file. But, meek and dnstt were able to download more content, *i.e.*, less than 92% and 96% of the total file size. In just about 10%–20% of total attempts, we observed a complete download.

The reason meek cannot download files reliably is likely because the public meek bridge is rate-limited [28].⁹ Since file access requires downloading significantly more data than accessing websites, the impact of rate limiting seems more pronounced.

In dnstt, data transmission is limited by the underlying DNS packet sizes (see Section 2), and snowflake servers observed an unprecedented increase in users from Iran (see Section 5.3). As snowflake downloaded the least content for most of the incomplete file downloads, we may infer that an increase in user load at the PT server more drastically impacts the overall performance than other causes of performance degradation (*e.g.*, constraints imposed by the underlying communication primitives). But there could be other potential reasons for such frequent incomplete file downloads, *e.g.*, multiple proxy transitions in an ongoing snowflake connection. If

the snowflake proxy changes while downloading a file, it may lead to failure. In the future, we plan to conduct a detailed investigation to identify the precise reason for these failures.

Although for website access, meek, dnstt, and snowflake resulted in higher web access times than other PTs (see Figure 2b), we did not observe this unreliable behavior of incomplete webpage download by them. Hence, they can still be used for accessing websites. A potential reason for this behavior is that file download requires maintaining a connection for a long time compared to web access. Thus, there is a higher chance of connection termination if the PTs have high resource utilization. The remaining PTs, however, can be reliably used for both website access and file downloads.

Moreover, such unreliable behavior of the PTs may falsely lead the user to believe that the PT is blocked, but in practice, it is just not able to perform well. This can be detrimental to the reputation of the PT and beneficial for the censor as the PT might not be accessed by the clients without the censor having to block it.

4.7 Effect of transmission medium

All our previous experiments were performed with client machines connected via Ethernet. Thus, we conducted experiments to study the impact of change in connection medium on PT performance. We configured the Tor client and PT client utility on lab machines. The machines were connected to the Internet with a more error-prone wireless medium (WiFi). While conducting the experiments, we ensured that our lab WiFi routers were not congested. We accessed the Tranco top-500 and CBL-500 websites (five times each), using all aforementioned PTs, and recorded the download times. Overall, we did not see any observable change in the trends when we switched the medium compared to wired connections (see Section 4.2). For example, on average, meek incurred 16.4s, whereas dnstt, cloak, and obfs4 took 5.1s, 3.9s, and 3.7s time to access the websites.

Note that in all our experiments, we simply changed the medium (from wired to wireless) and did not introduce any congestion at the router (*e.g.*, by introducing more clients or artificially deteriorating the signal strength). Thus, a detailed study may be performed to analyze the PT ecosystem in the wireless medium under different

⁹We contacted the developers of the meek bridge, and they confirmed the same.

settings. We consider such a study out of scope for the current project and keep it as a part of our future work.

5 DISCUSSION

5.1 Ethical Considerations

In this research, we conducted a large-scale measurement campaign involving the live Tor network and Tor-supported pluggable transport infrastructure. Tor network is used by millions of users, and thus, we ensured that our measurements should not impede regular Tor users. We followed the principles prescribed in the Belmont report [7]. The three important principles are:

- **Respect for persons:** We did not involve human subjects in our studies and thus did not require obtaining consent.
- **Beneficence:** In our study, we evaluate the performance of PTs over Tor, which can ultimately result in enhanced user experience, offering benefits to the users of the system.
- Justice: No user apart from the authors was involved in the experiments; thus, this study does not pose risks to any third-party users. On the contrary, the outcomes of our research can benefit users for whom censorship is a daily reality.

Since our experiments involved sending traffic over Tor, we carefully planned our measurements (spread out across multiple weeks) to not overload the Tor infrastructure. We conducted our experiments from VPSes hosted on cloud infrastructure at different locations and did not involve any residential networks. We use standard Tor client utility similar to any regular Tor user. Throughout our experiments, we only accessed Tranco top-1k websites and CBL-1k, and file sizes of no more than 100 MB (hosted on our servers only). We took extra caution while performing our experiments involving pluggable transports that are used *en masse e.g.*, Instant Messaging apps (camoufler), DNS resolvers (dnstt) *etc.* We ensured that at any point in time, we do not burden these systems (by running experiments in small batches).

For some experiments, we hosted our own Tor guard nodes on cloud-hosting machines. We used them only for accessing websites and downloading file sizes necessary for experiments. We never recorded any personally identifiable information of users (*e.g.*, IP address) connecting our guard nodes. Moreover, we hosted them only for the duration of the experiment. Across all our experiments, we hosted a guard node maximum for a duration of four weeks after it received the guard status.

5.2 Evaluation of PTs without Tor

Our PT measurements in earlier sections were conducted over the Tor network and are thus representative of how the PTs perform when they are used in conjunction with Tor. However, it is useful to measure the performance overhead solely due to the PTs (*i.e.*, without the involvement of Tor). PTs that result in low-performance overhead can be important to other overlay networks (*e.g.*, Nym [16]) that desire censorship resistance [66] without relying on third-party anti-censorship solutions (*e.g.*, VPN, Tor). These networks can integrate good-performing PTs directly with their network infrastructures.

Thus, we analyzed if it's possible to *isolate* the effect of PTs on the observed performance (*i.e.*, the download time). It would be

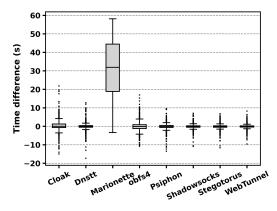


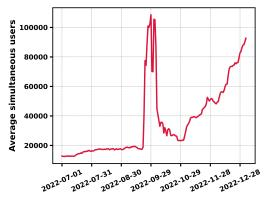
Figure 9: Time difference between pluggable transports and vanilla Tor: A positive value implies PT incurred more time than vanilla Tor, and a negative value implies vice-versa.

very convenient to perform such an evaluation if all the PTs had the capability to run independently (without Tor). In such a case, we would download websites (1) via the PTs alone and (2) download the same websites directly over the Internet. The difference between the two would estimate the performance overhead by the PT (if any). But this is not the case; a good fraction of these PTs (5 out of 12) by default are built to work only in conjunction with the Tor network and not independently. These include obfs4, webtunnel, meek, snowflake, and conjure.

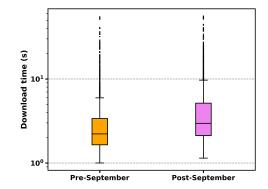
Thus, we used an alternate strategy to measure the performance of all 12 PTs (irrespective of whether PTs can work with/without Tor). The key idea is to access websites first via PT+Tor and then only via vanilla Tor. The difference between the two would estimate the PT overhead (if any). We now explain how we designed the experiments for PTs that cannot be isolated from Tor and the ones that can be isolated.

PTs inseparable from Tor: As previously mentioned, for such PTs, the PT server and the first hop in the Tor circuit are the same. But for measuring the PT overhead, we require the client to access a website through a fixed circuit (guard, middle, and exit)—via (1) the PT+Tor and (2) vanilla Tor. Thus, we needed to ensure that each node in the circuit was the same for vanilla Tor and PT. To make the first hop in the circuit identical, we deployed the PT server and ran our own guard node on the same cloud host. Subsequently, we configured the Tor client utility to use the same middle and last hop for the remaining part of the Tor circuit.

We then recorded the time it took to access the website via vanilla Tor and the PTs. The difference in the time provided us with the overhead (if any) caused by the PT for that particular website. We performed this evaluation for Tranco top-1k websites. Each website was accessed using a different circuit, but as described earlier, for a particular website, the circuit remained the same for Tor as well as the PTs. Even with this approach, we could not evaluate all those PTs that are inseparable from Tor. For some PTs, controlling the PT server is relatively difficult due to deployment hurdles such as hosting proxy on the CDN in meek, ISP collaboration in conjure *etc.* Hence, we analyzed three (obfs4, dnstt, and webtunnel) out of the six PTs with this capability.



(a) Number of Snowflake users [29].



(b) Snowflake performance before and after Iran protests. (Y-axis in log scale.)

Figure 10: The impact of increasing load on snowflake's performance.

PTs separable from Tor: We similarly designed experiments for PTs that allow the PT server to run independently of the Tor network. In this case, selecting the same Tor circuit for the PT and vanilla Tor was relatively easier than in the previous case. This is because the PT server and guard node were separate, and we can specify the complete circuit from the Tor client utility itself. Notably, we wanted to capture the overhead of these PTs *only* due to their underlying technology. This required us to minimize the impact of external factors, such as the delay due to the packets traveling from the PT client to the PT server. To that end, we deployed the PT client and server in the same cloud location.

We plot the difference in download times for the PTs for which we could perform this evaluation in Figure 9. It can be seen that most of the PTs did not introduce any significant overhead due to their functioning. This can be attributed to the fact that most of these PTs introduce an extra layer of a proxy, and we minimize the impact of the added latency due to one hop by keeping the PT client and server in the same location. The only exception is marionette, for which we could quantify its overhead with our approach (average website access time is more than 30s). Marionette's main aim is to obfuscate the user's traffic with some cover traffic, such that the two seem indistinguishable from each other. To do so, it uses probabilistic automata at its core, and each transition between the states has an associated action (*e.g.*, encrypting a message).

5.3 Increased user load on snowflake

In September 2022, massive protests and civil unrest erupted inside Iran [39, 60]. As a consequence, the government of Iran imposed severe restrictions on Internet access (including blocking the Tor network [67]). Thus, Iranian citizens resorted to using snowflake pluggable transport to access the Tor network [90], and the number of users grew abruptly in the last week of September. Figure 10a shows that after September 2022, a large number of users were actively using snowflake. In October 2022, users decreased drastically [26] due to the blocking of snowflake using TLS fingerprint [30]. In November 2022, the issue was resolved by the snowflake maintainers [30]. Since then, we have seen an overall increasing trend in users connecting to the snowflake servers. Interestingly, our results correlate with these observations. Our pre-September 2022 snowflake PT experiments yield comparatively better performance than post-September 2022 experiments. Using curl, we accessed the Tranco top-1k websites pre-September 2022 and post-September 2022. In Figure 10b, we see that post-September 2022^{10} , the average web access time has increased. The paired t-test also shows a significant difference between pre-September (M=3.42, SD=4.30) and post-September (M=4.77, SD=5.42); [t=-10.76, *P*<.001]. The 95% CI is [-1.59, -1.10].

Moreover, we attempted to download a small file of size 5 MB, but post-September 2022, in 8 out of 10 attempts, we failed. We repeated this experiment five times once every week. In all attempts, in the majority of the cases, we were unable to download the complete file. This further supports our observation that the PT server (or guard node) largely impacts the download performance (see Section 4.2.1).

It also explains the anomalous behavior of snowflake with selenium (see Figure 2b); the website load time is much higher compared to the snowflake with curl experiments *i.e.*, more than five times (see Figure 2a). The increase is not only due to the use of selenium but also due to the fact that we performed the selenium-based experiments starting in November 2022 with a high user load.¹¹

However, since we observed that the user load on snowflake servers increased (in September end), we performed our post-September measurements with extra caution. We did not want to add undue load on the already overloaded server. Thus, we performed only 100–200 measurements in a day. This led us to complete the post-September measurements in months. We further continued performing the experiments for the subsequent months to monitor the change in performance with fluctuations in the number of users. However, the number of snowflake users did not decrease after the substantial increase in September 2022, and thus, the observed average download time remained consistently greater than what was seen pre-September (see Appendix A.2 for details).

 $^{^{10}\}mathrm{We}$ performed this experiment in November as the snowflake server was not stable in October.

¹¹Very recently, Fifiled and Nordberg [32] also report the problem of high traffic load on snowflake bridges and even proposed solutions to manage the increasing load.

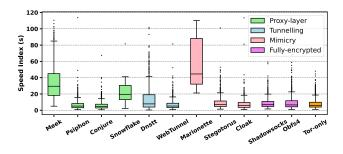


Figure 11: Speed index for all pluggable transports using browsertime.

5.4 Performance evaluation using speed index

Our evaluation of PTs involves calculating the website access time, TTFB *etc.*, using curl and selenium-based automation. However, recently other performance metrics such as speed index [12] have also been proposed. The speed index captures the time it takes to load all the visual elements of a webpage and provides a nuanced perspective on usability. Thus, we performed additional experiments to calculate the speed index for the PTs (using browsertime framework [9]). Figure 11 depicts the results. We observe that the trend among individual PT categories and across the categories remains consistent with our results from the selenium-based evaluation. For instance, in proxy-layer based PTs, meek incurs the maximum time, and in mimicry-based PTs, marionette takes the highest time. The results of the paired t-test between all combinations of PT pairs are summarized in Appendix Tables 8 and 9.

Additionally, one can see that the speed index is lower for all PTs, signifying that the users will be able to visualize the webpage much before all the elements of the webpage are loaded. However, note that this lowering of the time is exclusively the property of the webpage itself, and the PTs themselves do not optimize for identifying and loading the visual elements.

5.5 Limitations

Our research provides valuable insights into the PT ecosystem. However, it is important to consider certain limitations when interpreting our results.

First, our measurements are time-gapped, and this might impact the trends and statistical significance of the results. Since Tor is a volunteer-operated network (often with limited bandwidth relays), we intentionally time-gapped the measurements so as not to overload this network (following the best ethical practices).

Second, there are confounding factors that can also impact the download time. For instance, the traffic load on relay nodes, background Internet traffic, *etc.* are some of the external factors [89, 91] that can further impact our measurements. Thus, in some of our experiments, we even used our own hosted Tor relays to reduce the impact of external traffic on the relays (see section 4.2.1). Moreover, as a general rule, we conducted multiple measurements at different times on the actual Tor network to minimize the impact of such factors.

Third, the PT performance in censored countries might deviate from what we report in the paper. Although we consider multiple vantage points to study the impact of location, we could not get access to vantage points hosted within censored countries (*e.g.*, Iran, Russia, and China). The sophisticated censorship infrastructure deployed within these countries might further affect the performance of the PTs [70].

Overall, while our study provides useful insights, real-world complexities introduce some limitations. We took reasonable steps to minimize variability, but some factors remain beyond our control.

6 CONCLUSION

Pluggable Transports (PTs) for Tor are becoming increasingly important to stay ahead in the censorship arms race. Thus, it is essential to evaluate different aspects of PTs (*e.g.*, unobservability, performance, usability) for their continual improvement. In this paper, we conduct a first performance evaluation of all Pluggable Transports (PTs) presently used in Tor and those that can be integrated with Tor in the future. Out of the 28 PTs that we analyzed, we were able to run and test 12 PTs. Amongst the remaining 16 PTs, 13 are non-functional; two are for specific use cases (*e.g.*, messaging), and one has restricted access (requires a passcode from developers).

For the 12 functional PTs, we recorded the website access time, file download time, time to first-byte *etc.*, from different locations around the globe. Our results show that the PT performance is largely impacted by the underlying technology (*e.g.*, content tunneled inside DNS packets) and load at the PT server. Moreover, not all PTs can be used to access different types of content. For instance, meek and dnstt cannot completely download a file most (80%) of the time. These frequent failed download attempts could be inimical to PT's reputation as clients may falsely believe that PTs are subjected to blocking.

Overall, our study highlights that crucial aspects like PTs' performance warrant attention from the research community. Users need to be made aware of the right choice of PT, depending upon the application they would use. Otherwise, it may result in the inaccessibility of the content, which may cause user fatigue.

Acknowledgments: We thank our shepherd, Nguyen Phong Hoang, and the anonymous reviewers for their thoughtful and encouraging inputs in the entire reviewing process. We also thank Tarun Kumar Yadav for having insightful discussions about how to apply statistical tests and deduce meaningful inferences correctly. We express our gratitude towards David Fifield and Cecylia Bocovich for providing us with their detailed constructive feedback on the initial draft of this paper. We also thank Sambuddho for graciously providing us with unhindered infrastructural support (i.e., cloud hosting machines) to conduct these measurements. Moreover, this research is partially supported by the Research Council KU Leuven under the grant C24/18/049, by CyberSecurity Research Flanders with reference number VR20192203, and by DARPA FA8750-19-C-0502. Any opinions, findings, conclusions, or recommendations expressed in this material are those of the authors and do not necessarily reflect the views of any of the funding agencies.

REFERENCES

 Syed Suleman Ahmad, Muhammad Daniyal Dar, Muhammad Fareed Zaffar, Narseo Vallina-Rodriguez, and Rishab Nithyanand. 2020. Apophanies or epiphanies? How crawlers impact our understanding of the web. In Proceedings of The

Zeya Umayya, Dhruv Malik, Devashish Gosain, and Piyush Kumar Sharma

Web Conference 2020. 271-280.

- [2] Yawning Angel. 2022. Obfs4. https://github.com/Yawning/obfs4. (2022).
- [3] Nima Fatemi Arlo Breault, Chang Lan. 2014. Meek. https://github.com/arlolra/ meek. (2014).
- [4] The Nation Articles. 2022. The Tightening Grip of Censorship in Russia. https: //www.thenation.com/article/world/russia-censorship-war-ukraine/. (2022).
- [5] Diogo Barradas, Nuno Santos, Luís Rodrigues, and Vítor Nunes. 2020. Poking a Hole in the Wall: Efficient Censorship-Resistant Internet Communications by Parasitizing on WebRTC. In Proceedings of the ACM SIGSAC Conference on Computer and Communications Security. Virtual Event, USA.
- [6] Diogo Barradas, Nuno Santos, and Luís ET Rodrigues. 2017. DeltaShaper: Enabling Unobservable Censorship-resistant TCP Tunneling over Videoconferencing Streams. Proc. Priv. Enhancing Technol. 2017, 4 (2017), 5–22.
- [7] Tom L Beauchamp. 2008. The belmont report. The Oxford textbook of clinical research ethics (2008), 149–155.
- [8] Berkman Klein Center for Internet & Society. 2019. Berkman Website Inaccessibility Test Lists. https://github.com/berkmancenter/url-lists. (2019).
- [9] Browsertime. 2022. Browsertime. https://github.com/sitespeedio/browsertime. (2022).
- [10] Chad Brubaker, Amir Houmansadr, and Vitaly Shmatikov. 2014. Cloudtransport: Using cloud storage for censorship-resistant networking. In International Symposium on Privacy Enhancing Technologies Symposium. Springer, 1–20.
- [11] Frank Cangialosi, Dave Levin, and Neil Spring. 2015. Ting: Measuring and exploiting latencies between all tor nodes. In *Proceedings of the 2015 Internet Measurement Conference*. 289–302.
- [12] Chrome. 2022. Speed Index. https://developer.chrome.com/en/docs/lighthouse/ performance/speed-index/. (2022).
- [13] CircleID. 2019. A Look Into Tor Nodes' Locations and ISPs. https://circleid.com/posts/20201129-a-look-into-tor-nodes-locations-andisps-with-ip-intelligence. (2019).
- [14] Cloak. 2022. Cloak. "https://github.com/cbeuw/Cloak". (2022).
- [15] Curl. 2023. Linux Curl Utility. https://man7.org/linux/man-pages/man1/ curl.1.html. (2023).
- [16] Claudia Diaz, Harry Halpin, and Aggelos Kiayias. 2021. The Nym Network: The Next Generation of Privacy Infrastructure. (2021). White Paper, version 1.0.
- [17] Roger Dingledine and Jacob Appelbaum. 2012. How governments have tried to block Tor. In 28th Chaos Communication Congress.
- [18] Roger Dingledine, Nick Mathewson, and Paul Syverson. 2004. Tor: The secondgeneration onion router. Technical Report. Naval Research Lab Washington DC.
- [19] Arun Dunna, Ciarán O'Brien, and Phillipa Gill. 2018. Analyzing China's blocking of unpublished tor bridges. In 8th USENIX Workshop on Free and Open Communications on the Internet (FOCI 18).
- [20] Kevin P Dyer, Scott E Coull, Thomas Ristenpart, and Thomas Shrimpton. 2013. Protocol misidentification made easy with format-transforming encryption. In Proceedings of the 2013 ACM SIGSAC conference on Computer & communications security. 61–72.
- [21] Kevin P Dyer, Scott E Coull, and Thomas Shrimpton. 2015. Marionette: A programmable network traffic obfuscation system. In 24th USENIX Security Symposium (USENIX Security 15). 367–382.
- [22] Roya Ensafi, David Fifield, Philipp Winter, Nick Feamster, Nicholas Weaver, and Vern Paxson. 2015. Examining how the Great Firewall discovers hidden circumvention servers. In Proceedings of the 2015 Internet Measurement Conference. 445–458.
- [23] Facet. 2014. Facet. https://github.com/magicle/Facet. (2014).
- [24] David Fifield. 2022. Dnstt. https://www.bamsoftware.com/software/dnstt/. (2022).
- [25] David Fifield. 2022. Snowflake. https://github.com/keroserene/snowflake. (2022).
- [26] David Fifield. 2022. Snowflake servers not reachable. https: //gitlab.torproject.org/tpo/anti-censorship/pluggable-transports/snowflake/-/issues/40207. (2022).
- [27] David Fifield. 2023. Calibrating Tor Metrics user estimates. URL: https://www.bamsoftware.com/talks/pets-2023-metrics/ (2023).
- [28] David Fifield. 2023. Meek. https://www.bamsoftware.com/papers/thesis/#sec: meek-history. (2023).
- [29] David Fifield. 2023. Snowflake graphs. https://gitlab.torproject.org/dcf/ snowflake-graphs. (2023).
- [30] David Fifield. 2023. Snowflake performance over time. https://github.com/ turfed/snowflake-paper/blob/c8fc80b5fdb47d1970fec10b3a83e8a0dc3b46c8/ figures/users/users-global.pdf. (2023).
- [31] David Fifield, Chang Lan, Rod Hynes, Percy Wegmann, and Vern Paxson. 2015. Blocking-resistant communication through domain fronting. *Proc. Priv. Enhanc-ing Technol.* 2015, 2 (2015), 46–64.
- [32] David Fifield and Linus Nordberg. 2023. Running a high-performance pluggable transports Tor bridge. (2023).
- [33] Gabriel Figueira, Diogo Barradas, and Nuno Santos. 2022. Stegozoa: Enhancing WebRTC Covert Channels with Video Steganography for Internet Censorship

Circumvention. In Proceedings of the 2022 ACM on AsiaCCS. 1154-1167.

- [34] Forbes. 2022. Iran Blocks Nearly All Internet Access As Anti-Government Protests Intensify. https://www.forbes.com/sites/siladityaray/2022/09/22/iranblocks-nearly-all-internet-access-as-anti-government-protests-intensify/. (2022).
- [35] Nuno Santos Francisco Silva, Diogo Barradas. 2022. TorCloak Infrastructure Draft. https://lists.torproject.org/pipermail/anti-censorship-team/attachments/ 20220826/2c55f0ca/attachment-0001.pdf. (2022).
- [36] Sergey Frolov, Jack Wampler, Sze Chuen Tan, J Alex Halderman, Nikita Borisov, and Eric Wustrow. 2019. Conjure: Summoning proxies from unused address space. In Proceedings of the 2019 ACM SIGSAC Conference on CCS. 2215–2229.
- [37] Sergey Frolov and Eric Wustrow. 2020. HTTPT: A Probe Resistant Proxy. In 10th USENIX Workshop on Free and Open Communications on the Internet (FOCI 20).
- [38] Raymond Hill (gorhill). 2022. uBlock Origin. https://chrome.google.com/ webstore/detail/ublock-origin/cjpalhdlnbpafiamejdnhcphjbkeiagm?hl=en. (2022).
- [39] Government of Netherlands. 2022. Iran: UN condemns violent crackdown against hijab protests. https://www.government.nl/latest/news/2022/12/16/iranquestions-and-answers-about-the-situation-and-sanctions. (2022).
- [40] Guardian. 2022. Iran blocks capital's internet access as Amini protests grow. https://www.theguardian.com/world/2022/sep/22/iran-blocks-capitalsinternet-access-as-amini-protests-grow. (2022).
- [41] Yongzhong He, Liping Hu, and Rui Gao. 2019. Detection of Tor traffic hiding under obfs4 protocol based on two-level filtering. In 2019 2nd International Conference on Data Intelligence and Security (ICDIS). IEEE, 195-200.
- [42] Amir Houmansadr, Thomas J Riedl, Nikita Borisov, and Andrew C Singer. 2013. I want my voice to be heard: IP over Voice-over-IP for unobservable censorship circumvention.. In NDSS.
- [43] Henry Hsu and Peter A Lachenbruch. 2014. Paired t test. Wiley StatsRef: statistics reference online (2014).
- [44] Damian Johnson. 2022. Stem Library . https://stem.torproject.org/. (2022).
- [45] Sheharbano Khattak, Tariq Elahi, Laurent Simon, Colleen M Swanson, Steven J Murdoch, and Ian Goldberg. 2016. SOK: Making sense of censorship resistance systems. Proceedings on Privacy Enhancing Technologies 2016, 4 (2016), 37–61.
- [46] Sheharbano Khattak, Laurent Simon, and Steven J Murdoch. 2014. Systemization of pluggable transports for censorship resistance. arXiv preprint arXiv:1412.7448 (2014).
- [47] Carmen Kwan, Paul Janiszewski, Shela Qiu, Cathy Wang, and Cecylia Bocovich. 2021. Exploring simple detection techniques for DNS-over-HTTPS tunnels. In Proceedings of the ACM SIGCOMM 2021 Workshop on Free and Open Communications on the Internet. 37–42.
- [48] Citizen Lab. 2022. URL testing lists intended for discovering website censorship. https://github.com/citizenlab/test-lists. (2022).
- [49] Lampshade. 2019. Lantern Lampshade. https://github.com/getlantern/ lampshade. (2019).
- [50] A Lewman. 2012. Tor partially blocked in China. (2012).
- [51] Di Liang and Yongzhong He. 2020. Obfs4 Traffic Identification Based on Multiplefeature Fusion. In 2020 IEEE International Conference on Power, Intelligent Computing and Systems (ICPICS). IEEE, 323–327.
- [52] Mailet. 2016. Mailet. https://github.com/magicle/Mailet. (2016).
- [53] Richard McPherson, Amir Houmansadr, and Vitaly Shmatikov. 2016. Covertcast: Using live streaming to evade internet censorship. Proceedings on Privacy Enhancing Technologies 2016, 3 (2016), 212–225.
- [54] Meejah. 2022. Carml-Command-line utility to control Tor. https://github.com/ meejah/carml. (2022).
- [55] Tor Metrics. 2022. Tor Metrics Users. https://metrics.torproject.org/userstatsbridge-combined.html?start=2022-10-01&end=2022-12-30&country=ir. (2022)
- [56] MinecruftPT. 2023. Minecruft-PT Issues. https://github.com/doudoulong/ Minecruft-PT/issues. (2023).
- [57] MinecruftPT. 2023. MinecruftPT. https://github.com/doudoulong/Minecruft-PT. (2023).
- [58] Namecheap. 2023. Namecheap Hosting service. https://www.namecheap.com/ hosting/. (2023).
- [59] Milad Nasr, Hadi Zolfaghari, Amir Houmansadr, and Amirhossein Ghafari. 2020. MassBrowser: Unblocking the Censored Web for the Masses, by the Masses. In NDSS.
- [60] United Nations. 2022. Iran: UN condemns violent crackdown against hijab protests. https://news.un.org/en/story/2022/09/1128111. (2022).
- [61] BBC News. 2022. Russia-Ukraine: Is internet on verge of break-up? https: //www.bbc.com/news/technology-60661987. (2022).
- [62] CNBC News. 2022. Russia tightens censorship during Ukraine war. https://www.cnbc.com/2022/03/17/russia-ukraine-war-internet-censorshipchina-great-firewall.html. (2022).
- [63] Arian Akhavan Niaki, Shinyoung Cho, Zachary Weinberg, Nguyen Phong Hoang, Abbas Razaghpanah, Nicolas Christin, and Phillipa Gill. 2020. IClab: a

IMC '23, October 24-26, 2023, Montreal, QC, Canada

global, longitudinal internet censorship measurement platform. In IEEE Symposium on Security and Privacy (SP). 135–151.

- [64] Nica Osorio. 2022. Anonymous Offers To Help Get Iranians Back Online After Internet Shutdown. https://www.ibtimes.com/anonymous-offers-help-getiranians-back-online-after-governments-\internet-shutdown-3617489. (2022).
- [65] Nica Osorio. 2022. Iran's Internet Shutdown Hides a Deadly Crackdown. https://www.wired.com/story/iran-protests-2022-internet-shutdownwhatsapp/. (2022).
- [66] Nym. 2022. Nym roadmap. https://blog.nymtech.net/nym-roadmap-update-67a8da65b8b2. (2022).
- [67] OONI. 2022. Iran is blocking Tor. https://ooni.org/post/2022-iran-blocks-socialmedia-mahsa-amini-protests/#circumvention. (2022).
- [68] OpenDNS. 2023. Using DNS over HTTPS (DoH) with OpenDNS. https://support.opendns.com/hc/en-us/articles/360038086532-Using-DNSover-HTTPS-DoH-with-OpenDNS. (2023).
- [69] DNS over HTTPS. 2022. DoH Resolvers. https://github.com/curl/curl/wiki/DNSover-HTTPS#publicly-available-servers. (2022).
- [70] John Palfrey, Harold Roberts, and Ethan Zuckerman. 2007. 2007 circumvention landscape report: Methods, uses, and tools. https://cyber.harvard.edu/sites/ cyber.law.harvard.edu/files/2007_Circumvention_Landscape.pdf. (2007).
- [71] Victor Le Pochat, Tom Van Goethem, Samaneh Tajalizadehkhoob, Maciej Korczyński, and Wouter Joosen. 2018. Tranco: A research-oriented top sites ranking hardened against manipulation. arXiv preprint arXiv:1806.01156 (2018).
- [72] DNS Privacy Project. 2022. DoT Resolvers. https://dnsprivacy.org/ public_resolvers/. (2022).
- [73] Tor Project. 2021. Tor Guard Specification. https://github.com/torproject/ torspec/blob/main/guard-spec.txt. (2021).
- [74] Psiphon. 2022. Psiphon. https://www.psiphon.ca/. (2022).
- [75] Psiphon. 2022. Psiphon Tunnel Core Github. https://github.com/Psiphon-Labs/psiphon-tunnel-core. (2022).
- [76] PTPerf. 2023. Code Repository. https://github.com/zeya2u9/PTPerf/. (2023).
- [77] PTPerf. 2023. DOI of PTPerf. https://zenodo.org/record/8352813. (2023).
- [78] Reethika Ramesh, Ram Sundara Raman, Matthew Bernhard, Victor Ongkowijaya, Leonid Evdokimov, Anne Edmundson, Steven Sprecher, Muhammad Ikram, and Roya Ensafi. 2020. Decentralized control: A case study of russia. In NDSS.
- [79] Marc B Rosen, James Parker, and Alex J Malozemoff. 2021. Balboa: Bobbing and Weaving around Network Censorship. In 30th USENIX Security Symposium (USENIX Security 21). 3399–3413.
- [80] Selenium. 2022. Selenium WebDriver. https://www.selenium.dev/. (2022).[81] Shadowsocks. 2023. Shadowsocks A fast tunnel proxy that helps you bypass
- firewalls. https://shadowsocks.org/. (2023).
 [82] Khalid Shahbar and A Nur Zincir-Heywood. 2017. An analysis of Tor pluggable transports under adversarial conditions. In 2017 IEEE Symposium Series on Computational Intelligence (SSCI). IEEE, 1–7.
- [83] Piyush Kumar Sharma, Devashish Gosain, and Sambuddho Chakravarty. 2021. Camoufler: Accessing The Censored Web By Utilizing Instant Messaging Channels. In Proceedings of the 2021 ACM Asia Conference on Computer and Communications Security. 147–161.
- [84] Piyush Kumar Sharma, Devashish Gosain, Himanshu Sagar, Chaitanya Kumar, Aneesh Dogra, Vinayak Naik, HB Acharya, and Sambuddho Chakravarty. 2020. SiegeBreaker: An SDN Based Practical Decoy Routing System. Proc. Priv. Enhancing Technol. 2020, 3 (2020), 243–263.
- [85] Francisco Silva. 2022. TorCloak Pluggable Transport Draft. https: //lists.torproject.org/pipermail/anti-censorship-team/2022-August/ 000239.html. (2022).
- [86] Mohammad Hassan Mojtahed Soleimani, Muharram Mansoorizadeh, and Mohammad Nassiri. 2018. Real-time identification of three Tor pluggable transports using machine learning techniques. *The Journal of Supercomputing* 74, 10 (2018).
- [87] Ram Sundara Raman, Prerana Shenoy, Katharina Kohls, and Roya Ensañ. 2020. Censored Planet: An Internet-wide, Longitudinal Censorship Observatory. In Proceedings of the 2020 ACM SIGSAC CCS. 49–66.
- [88] Tor. 2023. Pluggable Transports. https://gitlab.torproject.org/tpo/anticensorship/pluggable-transports. (2023).
- [89] Tor Blog. 2022. The ongoing DDoS attack on Tor. https://status.torproject.org/ issues/2022-06-09-network-ddos/. (2022).
- [90] Tor-metrics. 2022. Snowflake users in Iran. https://metrics.torproject.org/ userstats-bridge-transport.html?start=2022-08-01&end=2023-01-10&transport=snowflake. (2022).
- [91] Tor project. 2023. Tor is slow right now. Here is what is happening. https: //blog.torproject.org/tor-network-ddos-attack/. (2023).
- [92] Tor Pluggable Transports. 2022. Conjure. https://gitlab.torproject.org/tpo/anticensorship/pluggable-transports/conjure. (2022).
- [93] Tor Pluggable Transports. 2022. WebTunnel. https://gitlab.torproject.org/tpo/ anti-censorship/pluggable-transports/webtunnel. (2022).
- [94] Benjamin VanderSloot, Sergey Frolov, Jack Wampler, Sze Chuen Tan, Irv Simpson, Michalis Kallitsis, J Alex Halderman, Nikita Borisov, and Eric Wustrow. 2020. Running refraction networking for real. Proceedings on Privacy Enhancing

Technologies 2020, 4 (2020).

- [95] Paul Vines and Tadayoshi Kohno. 2015. Rook: Using video games as a lowbandwidth censorship resistant communication platform. In Proceedings of the 14th ACM Workshop on Privacy in the Electronic Society. 75–84.
- [96] Zhongjie Wang, Yue Cao, Zhiyun Qian, Chengyu Song, and Srikanth V Krishnamurthy. 2017. Your state is not mine: A closer look at evading stateful internet censorship. In Proceedings of the 2017 Internet Measurement Conference. 114–127.
- [97] Mingkui Wei. 2021. Domain Shadowing: Leveraging Content Delivery Networks for Robust Blocking – Resistant Communications. In 30th USENIX Security Symposium (USENIX Security 21). 3327–3343.
- [98] Zachary Weinberg, Jeffrey Wang, Vinod Yegneswaran, Linda Briesemeister, Steven Cheung, Frank Wang, and Dan Boneh. 2012. Stegotorus: a camouflage proxy for the tor anonymity system. In Proceedings of the 2012 ACM conference on Computer and communications security. 109–120.
- [99] Philip Winter. 2016. ScrambleSuit A Polymorphic Network Protocol to Circumvent Censorship . https://www.cs.kau.se/philwint/scramblesuit/. (2016).
- [100] Philipp Winter and Stefan Lindskog. 2012. How the great firewall of china is blocking tor. USENIX-The Advanced Computing Systems Association.
- [101] Philipp Winter, Tobias Pulls, and Juergen Fuss. 2013. ScrambleSuit: A polymorphic network protocol to circumvent censorship. In Proceedings of the 12th ACM workshop on Workshop on privacy in the electronic society. 213–224.
- [102] Wenliang Xu and Futai Zou. 2021. Obfuscated Tor Traffic Identification Based on Sliding Window. Security and Communication Networks 2021 (2021).
- [103] Tarun Kumar Yadav, Akshat Sinha, Devashish Gosain, Piyush Kumar Sharma, and Sambuddho Chakravarty. 2018. Where the light gets in: Analyzing web censorship mechanisms in India. In Proceedings of the Internet Measurement Conference 2018. 252–264.
- [104] Wenxuan Zhou, Amir Houmansadr, Matthew Caesar, and Nikita Borisov. 2012. Sweet: Serving the web by exploiting email tunnels. arXiv preprint arXiv:1211.3191 13 (2012).

A APPENDIX

A.1 Pluggable Transports at a glance (a comparative analysis)

In Section 2, we provided a brief description of different PTs that were evaluated in our study. However, the regular attempts to block Tor by China [19], coupled with the recent events of excessive banning of Tor and PTs by different regimes [4, 67], highlights the pressing need for more feasible options for PTs. Thus, in this work, we studied a total of 28 systems that could become PTs. But, many were not part of our experiments for various reasons. With the help of Table 2, we provide an overview of all 28 PTs and the challenges involved in their adoption.

The parameters in the table are suitably chosen for comparison. For instance, in the first row, for obfs4, we mention that its code was available, it is functional and integrated into Tor, and thus we measured its performance. But for torCloak the code is not publicly available, and thus we can not test it to ascertain whether it can be integrated with Tor. Thus, we mark not applicable (N/A) in the respective fields. Additionally, we could only partially test the working of the massbrowser. This is because it requires an access code to function for each unique device. We obtained only one access code from the authors, and thus, we could test it from a single vantage point. For a fair comparison, we do not include it in our analysis, as we tested other PTs from several geographic locations. Similarly, we contacted the developers of all those PTs whose source codes were available, but we encountered errors while installing and running them. We succeeded in running and testing some PTs (e.g., webtunnel) based on the response from their developers. However, for some PTs, it was not possible to fix the bugs with the suggested changes.

Next, depending upon their adoption status by the Tor project, we categorize these PTs broadly into four categories—(1) PTs bundled with the Tor browser, (2) PTs listed by the Tor project and are under

Name	Code	Functional		in the Tor Bro Performance	Implementation chal-	Underlying technol
1 wille	available	1 unctional	Incertatable	evaluated	lenges	ogy
Obfs4 [2]	avanabie √	1	✓		None	Random obfuscation
Meek [3]	✓ ✓	1	<i>v</i>	✓ ✓	Requires CDN with do- main fronting support	Domain fronting
Snowflake [25]	1	1	1	✓	Dependency on domain fronting	WebRTC
	PTs	isted by the	Tor project an	d currently un	der deployment/testing	
Dnstt [24]	1	✓ ✓	\checkmark	✓ ✓	None	DoH/DoT tunneling
Conjure [92]	1	1	1	✓	Needs ISP support	Decoy routing
WebTunnel [93]	1	1	1	1	None	Tunneling over HTTP
TorCloak [35, 85]	X	N/A	N/A	N/A	N/A	Tunneling over WebRTC
	I		isted by the T	or project but	undeployed	
Marionette [21]	1	1	1	✓ ✓	Dependency issues (supports only Python 2.7)	Network traffic obfusca tion
Shadowsocks [81]	1	 ✓ 	1	✓	None	Network traffic obfusca
Stegotorus [98]	1	1	1	1	None	Steganographic obfusca
Psiphon [74]	1	1	1	1	None	Proxy-based
Lantern Lampshade	· •	X	X	N/A	Unavailability of ready to	Obfuscated encryption
[49]	-				deploy code	jr in the second s
		PTs nei	ther listed noi	deployed by t	the Tor Project	
Cloak [14]	1	1	1	✓ ✓	None	Network traffic obfusca
Camoufler [83]	1	1	1	√	Dependency on IM ac- counts	Tunneling over IM appli cation
Massbrowser [59]	1	1	1	✓(partial)	Requires invite-code from authors	Domain fronting and browser based proxy
Protozoa [5]	1	X	X	X	Code compilation issues	Tunneling over WebRTC
Stegozoa [33]	1	X	×	×	Provides basic functional- ity, sends only text data over sockets	Tunneling over WebRTC
Sweet [104]	1	X	X	N/A	Dependency issues	Tunneling over emails
DeltaShaper [6]	1	×	×	N/A	Requires Skype version that is no longer supported	Tunneling over video
Rook [95]	1	1	×	N/A	Can only be used for mes- saging; no proxy support	Hiding data using online gaming
Facet [23]	1	×	×	N/A	Requires Skype version no that is longer supported	Tunneling over video
Mailet [52]	1	1	×	N/A	Can only be used to access Twitter; no proxy support	Tunneling over email
MinecruftPT [57]	1	×	×	N/A	Issues in the source code [56]	Hiding data using online gaming
CloudTransport [10]	×	N/A	N/A	N/A	N/A	Tunneling over cloud
CovertCast [53]	X	N/A	N/A	N/A	N/A	Tunneling over video
FreeWave [42]	X	N/A	N/A	N/A	N/A	Tunneling over VoIP
Balboa [79]	×	N/A	N/A	N/A	N/A	Obfuscation based or user-traffic model
Domain Shadowing [97]	×	N/A	N/A	N/A	N/A	Domain shadowing

Table 2: Comparison of Pluggable Transports

deployment and testing, (3) PTs listed by the Tor project and are not under deployment (4) PTs not listed by Tor. Currently, only three PTs (obfs4, meek, and snowflake) are integrated with the Tor browser and can be easily used by the clients. Four are under deployment testing (i.e., dnstt, conjure, webtunnel, and torcloak). The remaining 21 PTs are not under consideration for adoption. As previously stated, we aimed to deploy and run all these systems for performance comparisons. However, we found that 13 of the considered PTs were non-functional. We found multiple issues with them e.g., source code not available, compilation errors, and deprecated versions of the underlying technology (mentioned in the table). Our analysis reveals that more focus should be given to the reproducibility of the proposed systems. Thus, we make our code and analysis scripts public at [76] to foster future research on PTs.

Download time (s) 10

A.2 Snowflake post-September monitoring

Figure 12: Snowflake performance before and after Iran protests. Note that the y-axis is in the log scale.

We measured the performance of snowflake for March 2023 after the unrest in Iran (refer Section 5.3). We randomly selected 100 websites from Tranco top-1k websites and downloaded each website five times using curl. Figure 12 first shows the box plot of measurements conducted before the unrest (in orange color). Second, all subsequent box plots (in blue color) correspond to measurements conducted in March 2023 (after the unrest). We can observe that after the unrest, the average download time is always high compared to pre-September download values.

A.3 Implementation Details

We deployed all PT clients and server machines on the Digital Ocean cloud hosting service. We used Ubuntu 20.04 (kernel v5.15 generic) on all machines.

PT specific implementation details: For snowflake, meek, obfs4, and conjure, we do not host our own PT server instances. Instead, we directly use the ones provided by the Tor Project page [88] due to deployment hurdles in hosting them. For instance, meek requires the server to be hosted on a CDN with domain fronting

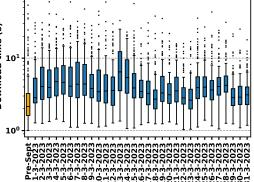
support involving monthly subscription fees; conjure requires placement of a server within an ISP (see Table 2 for more details). This can act as a deterrent for the end users to host their own servers. Thus, wherever possible, we use the PT servers provided by the Tor project, as our goal is to study PT performance perceived by the users. For the rest of the PTs, we hosted our own PT server instances in different geographical locations.

Furthermore, dnstt requires a domain name to be registered (see Section 2). Thus, we registered a domain name on Namecheap hosting service [58] and added multiple sub-domains to it. All these sub-domains further pointed towards custom authoritative nameservers, which are actually PT server machines corresponding to each sub-domain.

Selenium setup: For chrome browser automation, we selected Selenium-v4.4.3 along with Chromedriver-v105.0.5195.52 (as a webdriver). Chrome web driver provides flexible and custom capabilities to add a wide range of proxy protocols over different ports. To block advertisements on websites fetched by selenium, we added uBlock origin [38] as an extension to Chrome. We added appropriate options such as -no-sandbox, -headless in the selenium browser instance and set a page load timeout of 120 seconds with each instance for website download. In the case of file downloads, we set the default minimum timeout to 1200s so that selenium can take enough time to download files of size 100MB (maximum file size in our experiments).¹² We used the same timeout for our curl based file download experiments.

Browsertime setup: To measure the speed index, we used browsertime [9]-a framework to perform web-related measurements and record values of various performance metrics. It takes multiple arguments as input parameters such as chrome options, URLs to observe, number of iterations, and type of metrics (e.g., visual metrics like speed index). For the experiments, we specify the same chrome options as in the previous Selenium setup (e.g., chrome driver version 105.0.5195.52, page load timeout of 120s etc.). Upon completion of the specified iterations, browsertime generates a JSON file specifying the value of the speed index (in ms) that we use for plotting results.

Tor circuit selection: Some of our experiments in Section 4.2 required fixing the complete circuit or just the guard (middle or exit) nodes in a circuit. To fix the nodes, the underlying PT code communicates with Tor over the control port specified in the torrc file. In our scripts, we used stem library [44] to instruct Tor not to make new circuits on their own. Thus, we set MaxClientCircuitsPending configuration parameter to 1. Also, we ensured that for the duration of our experiment, the created circuit should persist. Hence, we also set parameters NewCircuitPeriod and MaxCircuitDirtiness to sufficiently high integer values. The higher the value, the more the retention time of the circuit. Once these parameters are set, Tor does not create new circuits on its own. Further, in Section 5.2, we set the value of LeaveStreamsUnattached to 1 and use carml [54] to instruct Tor to attach incoming streams to our created specific circuits.



¹²For PTs that resulted in incomplete file downloads with a 1200s timeout value (see Figure 8a), we increased their timeout to 7200s to provide them additional time to download the content. However, the results did not change.

A.4 Future Directions

In our study, we considered the most common use cases for accessing a website or downloading files. Thus, in the future, other use cases, *e.g.*, audio streaming, could be explored for evaluating PTs' performance. We note that our analysis can be extended to more websites, client locations (in censored countries) *etc.* We envision that periodic performance measurements of deployed PTs could also be integrated with the Tor project for long-term analysis.

Additionally, apart from performance, there were other usability concerns that we encountered while evaluating the PTs. For instance, camoufler requires creating an account on the IM app, which in turn involves a mobile number for registration. This may lead to usability challenges. Similarly, massbrowser's performance can also be evaluated, but it requires (per device) access code from the authors. Thus, in the future, a detailed usability study of PTs can also be conducted such that a wider audience can use them.

A.5 On using Ting to identify the bottleneck in Tor circuit

In Section 4.2.1, we report that obfs4 and webtunnel performed better than vanilla Tor. We subsequently conducted a series of experiments to understand why that is the case. All such experiments involved creating Tor circuits with different combinations of fixed and variable relays to identify the bottlenecks in performance. However, it could be argued that one could use Ting [11] (an approach for measuring latency between arbitrary Tor relays) to identify the bottlenecks. Ting can be used to quantify the delay introduced between the PT server/guard node and the middle node and compare it with the delay between the middle and the exit node.

However, it is not possible to use Ting to measure the latency when PTs are involved. This is because Ting requires setting up a circuit in which the first hop in the circuit should be controlled by the Ting operators while the second hop should be the Tor node that one wants to measure the latency about. ¹³ For circuits involving PTs, the PT server can *only* act as the first hop, and *cannot* be used as a second hop in the circuit. Thus, PT-based circuits do not satisfy the necessary conditions required by Ting. Hence, Ting cannot be used to measure the latency for PT-based circuits.

Note that we also considered modifying Ting for measuring circuit delays involving PTs. However, any modifications in Ting (specific to PTs) violated its assumptions. For instance, with one of our modifications, we could have approximated the latency between the PT server and the middle node. However, this involves an assumption that the regular TCP packets and Tor packets are *not* treated differently by the ISPs. This assumption was shown in Ting to yield potentially inaccurate results; thus, we did not consider using it.

¹³Note that there are a total of three different configurations of circuits in Ting. In all the configurations, the first and the last hop Tor nodes should be controlled by Ting operators, while the nodes in between them are the ones for which the latency is to be measured. These nodes can be any of the guard, middle, or exit nodes.

PT Pair	CI Lower	CI Upper	t-value	P-value	Mean diff.
Tor-Dnstt	-5.222	-4.359	-21.751	<.001	-4.791
Cloak-Dnstt	-5.541	-4.736	-25.028	<.001	-5.138
Stegotorus-Dnstt	-4.948	-4.140	-22.040	<.001	-4.544
Marionette-Camoufler	2.229	4.035	6.798	<.001	3.132
Dnstt-Psiphon	3.824	4.684	19.401	<.001	4.254
Obfs4-Conjure	-1.328	-0.828	-8.450	<.001	-1.078
Stegotorus-WebTunnel	-0.935	-0.348	-4.281	<.001	-0.641
Snowflake-Camoufler	-12.793	-12.040	-64.553	<.001	-12.416
Stegotorus-Snowflake	0.425	0.850	5.876	<.001	0.638
Shadowsocks-Snowflake	-0.566	-0.069	-2.506	0.01	-0.318
Shadowsocks-WebTunnel	-1.929	-1.263	-9.393	<.001	-1.596
Tor-Cloak	0.129	0.659	2.918	0.004	0.394
Tor-Psiphon	-0.721	-0.164	-3.117	0.002	-0.443
Tor-Obfs4	0.824	1.441	7.196	<.001	1.133
Snowflake-WebTunnel	-1.528	-0.933	-8.094	<.001	-1.230
Shadowsocks-Meek	-4.972	-4.426	-33.750	<.001	-4.699
Tor-Conjure	-0.184	0.244	0.273	0.78	0.030
Cloak-Camoufler	-12.895	-12.173	-68.022	<.001	-12.534
Cloak-Conjure	-0.506	-0.104	-2.974	0.003	-0.305
Dnstt-WebTunnel	3.549	4.421	17.908	<.001	3.985
Tor-Stegotorus	-0.428	0.074	-1.383	0.17	-0.177
Meek-Psiphon	3.328	3.854	26.761	<.001	3.591
Stegotorus-Cloak	0.380	0.740	6.097	<.001	0.560
Tor-Meek	-4.305	-3.882	-37.896	<.001	-4.094
Obfs4-Snowflake	-1.012	-0.492	-5.672	<.001	-0.752
Tor-WebTunnel	-1.110	-0.491	-5.067	<.001	-0.800
Obfs4-Shadowsocks	-0.597	-0.329	-6.774	<.001	-0.463
Obfs4-Camoufler	-13.561	-12.854	-73.149	<.001	-13.208
Obfs4-Meek	-5.407	-4.826	-34.479	<.001	-5.117
Psiphon-Conjure	0.291	0.740	4.501	<.001	0.516
Cloak-Meek	-4.633	-4.118	-33.277	<.001	-4.375
Camoufler-Conjure	11.789	12.479	68.891	<.001	12.134
Marionette-Shadowsocks	15.038	16.393	45.453	<.001	15.715
Marionette-Conjure	14.424	15.730	45.255	<.001	15.077
Tor-Snowflake	0.086	0.608	2.606	0.009	0.347
Obfs4-Stegotorus	-1.496	-1.085	-12.328	<.001	-1.291
Meek-Camoufler	-8.216	-7.490	-42.424	<.001	-7.853
Snowflake-Conjure	-0.526	-0.142	-3.408	<.001	-0.334
Obfs4-Cloak	-0.968	-0.605	-8.495	<.001	-0.786
Marionette-Stegotorus	14.210	15.522	44.413	<.001	14.866
Shadowsocks-Camoufler	-13.165	-12.441	-69.359	<.001	-12.803

Table 3: Paired t-test results for PTs in Figure 2a-website access using curl [Part I].

PT Pair	CI Lower	CI Upper	t-value	<i>P</i> -value	Mean diff.
Snowflake-Dnstt	-5.594	-4.763	-24.439	<.001	-5.178
Obfs4-Dnstt	-6.370	-5.530	-27.779	<.001	-5.950
Tor-Camoufler	-12.417	-11.648	-61.336	<.001	-12.032
Cloak-Psiphon	-1.121	-0.564	-5.933	<.001	-0.843
Marionette-Snowflake	14.764	16.047	47.071	<.001	15.406
Camoufler-Dnstt	6.961	7.953	29.467	<.001	7.457
Obfs4-Psiphon	-1.907	-1.332	-11.039	<.001	-1.620
Psiphon-WebTunnel	-0.662	-0.052	-2.293	0.02	-0.357
Shadowsocks-Dnstt	-5.966	-5.118	-25.625	<.001	-5.542
Marionette-Dnstt	9.426	11.038	24.879	<.001	10.232
Tor-Shadowsocks	0.455	1.023	5.105	<.001	0.739
Meek-Dnstt	-1.183	-0.354	-3.634	<.001	-0.768
Camoufler-WebTunnel	10.974	11.708	60.555	<.001	11.341
Meek-Conjure	3.878	4.327	35.859	<.001	4.102
Tor-Marionette	-15.717	-14.442	-46.393	<.001	-15.079
Camoufler-Psiphon	11.145	11.978	54.428	<.001	11.561
Marionette-Meek	10.313	11.628	32.717	<.001	10.970
Stegotorus-Camoufler	-12.238	-11.590	-72.067	<.001	-11.914
Cloak-Snowflake	-0.208	0.275	0.272	0.79	0.033
Dnstt-Conjure	4.425	5.241	23.208	<.001	4.833
Marionette-Cloak	14.708	16.043	45.159	<.001	15.376
Shadowsocks-Cloak	-0.524	-0.174	-3.906	<.001	-0.349
Marionette-WebTunnel	13.482	14.824	41.342	<.001	14.153
Shadowsocks-Psiphon	-1.419	-0.880	-8.358	<.001	-1.150
Cloak-WebTunnel	-1.487	-0.894	-7.873	<.001	-1.190
Stegotorus-Psiphon	-0.566	-0.109	-2.896	0.004	-0.338
Meek-WebTunnel	2.959	3.565	21.080	<.001	3.262
Stegotorus-Meek	-4.112	-3.612	-30.310	<.001	-3.862
Marionette-Psiphon	13.888	15.200	43.461	<.001	14.544
Shadowsocks-Stegotorus	-1.051	-0.674	-8.955	<.001	-0.863
Snowflake-Psiphon	-1.060	-0.623	-7.545	<.001	-0.842
Conjure-WebTunnel	-1.185	-0.614	-6.179	<.001	-0.899
Obfs4-Marionette	-16.843	-15.478	-46.418	<.001	-16.161
Stegotorus-Conjure	0.100	0.472	3.019	0.003	0.286
Obfs4-WebTunnel	-2.408	-1.712	-11.607	<.001	-2.060
Snowflake-Meek	-4.685	-4.196	-35.599	<.001	-4.440
Shadowsocks-Conjure	-0.873	-0.426	-5.706	<.001	-0.649

Table 4: Paired t-test results for PTs in Figure 2a-website access using curl [Part II].

PT Pair	CI Lower	CUllmaa	t-value	<i>P</i> -value	Mean Diff.
		CI Upper			
Tor-Dnstt	-21.627	-18.545	-25.540	<.001	-20.086
Cloak-Dnstt	-21.733	-18.716	-26.271	<.001	-20.224
Stegotorus-Dnstt	-14.508	-8.500	-7.505	<.001	-11.504
Dnstt-Psiphon	20.319	24.575	20.679	<.001	22.447
Obfs4-Conjure	-3.417	-1.967	-7.279	<.001	-2.692
Stegotorus-WebTunnel	10.456	16.249	9.036	<.001	13.352
Stegotorus-Snowflake	-11.294	-4.189	-4.271	<.001	-7.742
Shadowsocks-Snowflake	-10.525	-8.253	-16.200	<.001	-9.389
Shadowsocks-WebTunnel	9.108	11.454	17.175	<.001	10.281
Tor-Cloak	-0.621	0.872	0.329	0.74	0.125
Tor-Psiphon	-0.612	1.613	0.881	0.38	0.500
Tor-Obfs4	5.237	6.630	16.688	<.001	5.934
Snowflake-WebTunnel	17.980	20.887	26.206	<.001	19.433
Shadowsocks-Meek	-37.525	-32.485	-27.221	<.001	-35.005
Tor-Conjure	2.286	3.794	7.902	<.001	3.040
Cloak-Conjure	2.161	3.638	7.699	<.001	2.899
Dnstt-WebTunnel	22.298	25.979	25.699	<.001	24.138
Tor-Stegotorus	-14.467	-8.907	-8.239	<.001	-11.687
Meek-Psiphon	38.246	44.357	26.493	<.001	41.301
Stegotorus-Cloak	9.155	14.581	8.574	<.001	11.868
Tor-Meek	-42.429	-37.552	-32.145	<.001	-39.991
Obfs4-Snowflake	-22.072	-19.389	-30.290	<.001	-20.731
Tor-WebTunnel	3.250	5.145	8.681	<.001	4.198
Obfs4-Shadowsocks	-12.766	-10.818	-23.728	<.001	-11.792
Obfs4-Meek	-47.169	-41.918	-33.247	<.001	-44.544
Psiphon-Conjure	-0.169	1.971	1.651	0.1	0.901
Cloak-Meek	-42.907	-38.108	-33.090	<.001	-40.507
Marionette-Shadowsocks	36.119	48.980	12.969	<.001	42.549
Marionette-Conjure	42.612	54.722	15.753	<.001	48.667
Tor-Snowflake	-16.483	-14.178	-26.065	<.001	-15.331
Obfs4-Stegotorus	-21.663	-15.173	-11.123	<.001	-18.418
Snowflake-Conjure	17.052	19.523	29.001	<.001	18.288
Obfs4-Cloak	-6.467	-4.940	-14.643	<.001	-5.703
Marionette-Stegotorus	23.130	41.024	7.027	<.001	32.077
Snowflake-Dnstt	-6.264	-3.623	-7.339	<.001	-4.944
Obfs4-Dnstt	-27.093	-23.618	-28.604	<.001	-25.356
Cloak-Psiphon	-0.658	1.444	0.733	0.46	0.393
Marionette-Snowflake	19.868	35.129	7.063	<.001	27.498
Obfs4-Psiphon	-6.733	-4.217	-8.530	<.001	-5.475

Table 5: Paired t-test results for PT pairs in Figure 2b-website access using selenium [Part I].

PT Pair	CI Lower	CI Upper	t-value	<i>P</i> -value	Mean Diff.
Psiphon-WebTunnel	1.723	4.364	4.517	<.001	3.044
Shadowsocks-Dnstt	-16.284	-13.434	-20.437	<.001	-14.859
Marionette-Dnstt	23.225	38.892	7.771	<.001	31.059
Tor-Shadowsocks	-6.860	-5.168	-13.936	<.001	-6.014
Meek-Dnstt	25.148	30.497	20.389	<.001	27.822
Meek-Conjure	39.628	44.520	33.711	<.001	42.074
Tor-Marionette	-52.550	-41.498	-16.678	<.001	-47.024
Marionette-Meek	-26.509	23.634	-0.112	0.91	-1.438
Cloak-Snowflake	-16.281	-13.880	-24.617	<.001	-15.081
Dnstt-Conjure	21.346	24.597	27.699	<.001	22.971
Marionette-Cloak	42.501	54.202	16.198	<.001	48.352
Shadowsocks-Cloak	5.187	6.961	13.415	<.001	6.074
Marionette-WebTunnel	44.080	56.749	15.599	<.001	50.414
Shadowsocks-Psiphon	6.409	8.867	12.184	<.001	7.638
Cloak-WebTunnel	3.209	5.130	8.509	<.001	4.170
Stegotorus-Psiphon	9.723	15.514	8.540	<.001	12.619
Meek-WebTunnel	40.695	46.267	30.589	<.001	43.481
Stegotorus-Meek	-65.078	-36.334	-6.915	<.001	-50.706
Marionette-Psiphon	39.314	52.652	13.514	<.001	45.983
Shadowsocks-Stegotorus	-7.521	-2.640	-4.080	<.001	-5.080
Snowflake-Psiphon	16.650	19.977	21.576	<.001	18.313
Conjure-WebTunnel	0.541	2.276	3.181	0.002	1.408
Obfs4-Marionette	-57.120	-46.416	-18.958	<.001	-51.768
Stegotorus-Conjure	10.338	16.033	9.075	<.001	13.185
Obfs4-WebTunnel	-2.385	-0.565	-3.175	0.002	-1.475
Snowflake-Meek	-31.124	-26.015	-21.921	<.001	-28.570
Shadowsocks-Conjure	8.020	9.930	18.426	<.001	8.975

Table 6: Paired t-test results for PT pairs in Figure 2b-website access using selenium [Part II].

PT Pair	CI Lower	CI Upper	t-value	P-value	Mean Dif
obfs4-Stegotaurus	-141.854	-54.056	-4.605	<.001	-97.955
obfs4-Shadowsocks	-201.300	-26.632	-2.693	0.01	-113.966
obfs4-Psiphon	-37.557	22.618	-0.512	0.61	-7.470
obfs4-Tor	7.736	82.363	2.492	0.02	45.049
obfs4-Cloak	-21.047	77.185	1.179	0.25	28.069
obfs4-Webtunnel	-17.103	77.308	1.316	0.2	30.103
obfs4-Conjure	-147.839	2.570	-1.993	0.06	-72.635
obfs4-Camoufler	-136.373	-39.103	-3.723	0.001	-87.738
obfs4-Marionette	-2171.253	-217.858	-2.524	0.02	-1194.55
Stegotaurus-Shadowsocks	-96.331	64.310	-0.411	0.68	-16.011
Stegotaurus-Psiphon	43.461	137.510	3.971	<.001	90.486
Stegotaurus-Tor	76.059	209.950	4.409	<.001	143.005
Stegotaurus-Cloak	52.648	199.401	3.545	0.002	126.024
Stegotaurus-Webtunnel	55.412	200.703	3.638	0.001	128.058
Stegotaurus-Conjure	-65.413	116.054	0.576	0.57	25.321
Stegotaurus-Camoufler	-38.435	58.870	0.433	0.67	10.217
Stegotaurus-Marionette	-2075.884	-117.317	-2.311	0.03	-1096.60
Shadowsocks-Psiphon	28.114	184.879	2.804	0.01	106.496
Shadowsocks-Tor	78.692	239.339	4.086	<.001	159.015
Shadowsocks-Cloak	58.470	225.600	3.508	0.002	142.035
Shadowsocks-Webtunnel	67.595	220.543	3.888	<.001	144.069
Shadowsocks-Conjure	-89.598	172.261	0.652	0.52	41.331
Shadowsocks-Camoufler	-32.371	84.828	0.924	0.36	26.228
Shadowsocks-Marionette	-2107.966	-53.213	-2.171	0.04	-1080.58
Psiphon-Tor	13.818	91.220	2.801	0.01	52.519
Psiphon-Cloak	-18.538	89.615	1.356	0.19	35.539
Psiphon-Webtunnel	-5.903	81.048	1.784	0.09	37.572
Psiphon-Conjure	-154.954	24.623	-1.498	0.15	-65.165
Psiphon-Camoufler	-124.412	-36.125	-3.753	<.001	-80.268
Psiphon-Marionette	-2174.942	-199.229	-2.480	0.02	-1187.08
Tor-Cloak	-52.687	18.726	-0.982	0.34	-16.980
Tor-Webtunnel	-39.904	10.011	-1.236	0.23	-14.947
Tor-Conjure	-209.323	-26.045	-2.650	0.01	-117.684
Tor-Camoufler	-176.706	-88.869	-6.240	<.001	-132.787
Tor-Marionette	-2233.277	-245.933	-2.575	0.02	-1239.60
Cloak-Webtunnel	-27.976	32.044	0.140	0.89	2.034
Cloak-Conjure	-189.178	-12.229	-2.349	0.03	-100.704
Cloak-Camoufler	-158.276	-73.338	-5.628	<.001	-115.807
Cloak-Marionette	-2230.841	-214.408	-2.503	0.02	-1222.62
Webtunnel-Conjure	-196.256	-9.219	-2.267	0.03	-102.737
Webtunnel-Camoufler	-158.284	-77.397	-6.014	<.001	-117.840
Webtunnel-Marionette	-2230.391	-218.925	-2.513	0.02	-1224.65
Conjure-Camoufler	-111.709	81.503	-0.323	0.75	-15.103
Conjure-Marionette	-2103.733	-140.109	-2.358	0.03	-1121.92
Camoufler-Marionette	-2113.559	-100.076	-2.269	0.03	-1106.81

Table 7: Paired t-test results for PT pairs in Figure 5-file download.

PT Pair	CI Lower	CI Upper	t-value	P-value	Mean Dif
Cloak-Snowflake	-16.062	-5.941	-4.261	<.001	-11.001
Psiphon-WebTunnel	-0.412	0.048	-1.550	0.12	-0.182
Shadowsocks-Snowflake	-15.137	-4.830	-3.797	<.001	-9.984
Cloak-Meek	-27.588	-25.223	-43.763	<.001	-26.405
Obfs4-Marionette	-60.212	-31.773	-6.339	<.001	-45.992
Marionette-WebTunnel	34.789	64.290	6.582	<.001	49.539
Obfs4-Shadowsocks	-0.103	0.879	1.548	0.12	0.388
Shadowsocks-Psiphon	1.752	2.497	11.170	<.001	2.125
Meek-Psiphon	26.289	28.637	45.844	<.001	27.463
Tor-Psiphon	0.646	1.292	5.875	<.001	0.969
Obfs4-Snowflake	-16.091	-7.781	-5.630	<.001	-11.936
Obfs4-Stegotorus	-0.840	0.119	-1.472	0.14	-0.360
Obfs4-Psiphon	2.026	2.898	11.063	<.001	2.462
Tor-Meek	-27.529	-25.282	-46.071	<.001	-26.405
Obfs4-Meek	-25.847	-23.645	-44.043	<.001	-24.746
Snowflake-Psiphon	5.083	15.395	3.892	<.001	10.239
Tor-Snowflake	-17.487	-6.724	-4.409	<.001	-12.106
Dnstt-WebTunnel	6.351	8.092	16.264	<.001	7.222
Stegotorus-Meek	-24.864	-22.425	-38.003	<.001	-23.645
Tor-Shadowsocks	-1.612	-0.745	-5.328	<.001	-1.178
Shadowsocks-Conjure	2.513	3.349	13.758	<.001	2.931
Tor-Stegotorus	-2.483	-1.604	-9.105	<.001	-2.043
Tor-Obfs4	-2.006	-1.254	-8.489	<.001	-1.630
Marionette-Snowflake	17.386	49.685	4.070	0.001	33.536
Stegotorus-Snowflake	-17.443	-4.310	-3.246	0.004	-10.877
Marionette-Conjure	35.787	65.260	6.720	<.001	50.524
Marionette-Cloak	34.489	64.707	6.434	<.001	49.598
Snowflake-WebTunnel	8.806	16.293	6.570	<.001	12.549
Cloak-Conjure	1.133	1.897	7.764	<.001	1.515
Shadowsocks-Cloak	1.195	1.967	8.022	<.001	1.581
Stegotorus-Cloak	1.776	2.867	8.347	<.001	2.321
Stegotorus-Conjure	3.312	4.177	16.972	<.001	3.745
Meek-Conjure	27.038	29.396	46.901	<.001	28.217
Snowflake-Dnstt	5.787	17.650	3.872	<.001	11.719
Marionette-Dnstt	27.386	60.823	5.170	<.001	44.105
Meek-WebTunnel	25.903	28.243	45.353	<.001	27.073
Dnstt-Conjure	7.463	9.173	19.073	<.001	8.318
Tor-WebTunnel	0.416	0.989	4.812	<.001	0.702
Obfs4-Conjure	2.894	3.694	16.137	<.001	3.294

Table 8: Paired t-test results for PT pairs in Figure 11-speed index [Part I].

PT Pair	CI Lower	CI Upper	t-value	P-value	Mean Diff.
Dnstt-Psiphon	6.447	8.193	16.433	<.001	7.320
Shadowsocks-Stegotorus	-1.075	-0.198	-2.845	0.005	-0.636
Tor-Dnstt	-7.188	-5.545	-15.193	<.001	-6.366
Obfs4-Cloak	1.372	2.262	8.001	<.001	1.817
Marionette-Psiphon	33.461	63.266	6.361	<.001	48.363
Obfs4-Dnstt	-5.542	-3.986	-12.004	<.001	-4.764
Tor-Cloak	-0.319	0.408	0.239	0.81	0.044
Stegotorus-Dnstt	-4.908	-3.100	-8.682	<.001	-4.004
Cloak-Psiphon	0.671	1.211	6.824	<.001	0.941
Stegotorus-WebTunnel	2.257	3.240	10.968	<.001	2.749
Shadowsocks-Meek	-26.274	-24.006	-43.451	<.001	-25.140
Tor-Conjure	1.394	1.925	12.235	<.001	1.659
Cloak-Dnstt	-8.345	-6.532	-16.083	<.001	-7.439
Snowflake-Meek	-18.355	-8.839	-5.601	<.001	-13.597
Shadowsocks-Dnstt	-5.921	-4.236	-11.816	<.001	-5.078
Psiphon-Conjure	0.449	1.136	4.517	<.001	0.793
Marionette-Shadowsocks	34.535	62.909	6.731	<.001	48.722
Marionette-Stegotorus	31.222	62.641	5.855	<.001	46.931
Cloak-WebTunnel	0.324	0.892	4.192	<.001	0.608
Conjure-WebTunnel	-1.216	-0.568	-5.397	<.001	-0.892
Meek-Dnstt	19.315	21.379	38.653	<.001	20.347
Tor-Marionette	-60.658	-30.748	-5.990	<.001	-45.703
Obfs4-WebTunnel	1.965	2.774	11.477	<.001	2.370
Shadowsocks-WebTunnel	1.647	2.395	10.589	<.001	2.021
Marionette-Meek	2.987	35.628	2.319	0.03	19.307
Snowflake-Conjure	10.653	22.271	5.555	<.001	16.462
Stegotorus-Psiphon	2.285	3.362	10.281	<.001	2.824

Table 9: Paired t-test results for PT pairs in Figure 11-speed index [Part II].

PT Category Pair	CI Upper	CI Lower	t-value	P-value	Mean Diff.
fully encrypted-mimicry	-5.481	-4.946	-38.256	<.001	-5.214
mimicry-Tor	3.974	4.557	28.692	<.001	4.265
proxy layer-Tor	0.809	1.229	9.507	<.001	1.019
Tor-tunneling	-4.211	-3.581	-24.232	<.001	-3.896
mimicry-tunneling	0.019	0.692	2.069	0.04	0.355
fully encrypted-proxy-layer	-2.191	-1.730	-16.643	<.001	-1.960
fully encrypted-tunneling	-5.234	-4.597	-30.266	<.001	-4.915
mimicry-proxy layer	2.974	3.490	24.554	<.001	3.232
fully encrypted-Tor	-1.239	-0.650	-6.279	<.001	-0.944
proxy layer-tunneling	-3.167	-2.607	-20.235	<.001	-2.887

Table 10: Paired t-test results for PT category pairs in Figure 2a-website access using curl.