# A nonparametric learning framework for nonlinear robust output regulation

Shimin Wang, Martin Guay, and Zhiyong Chen

Abstract—This paper proposes a nonparametric learning solution framework for a generic internal model design of nonlinear robust output regulation. The global robust output regulation problem for a class of nonlinear systems with output feedback subject to a nonlinear exosystem can be tackled by constructing a linear generic internal model, provided that a continuous nonlinear mapping exists. An explicit continuous nonlinear mapping was constructed recently in [1] under the assumption that the steady-state generator is linear in the exogenous signal. We further relax such an assumption to a relaxed assumption that the steady-state generator is polynomial in the exogenous signal. A nonparametric learning framework is proposed to solve a linear time-varying equation to make the nonlinear continuous mapping always exist. With the help of the proposed framework, the nonlinear robust output regulation problem can be converted into a robust non-adaptive stabilization problem for the augmented system with integral Input-to-State Stable (iISS) inverse dynamics. Moreover, a dynamic gain approach can adaptively raise the gain to a sufficiently large constant to achieve stabilization without requiring any a priori knowledge of the uncertainties appearing in the dynamics of the exosystem and the system. We further apply the nonparametric learning framework to globally reconstruct and estimate multiple sinusoidal signals with unknown frequencies without using adaptive techniques. An explicit nonlinear mapping can directly provide the estimated parameters, which will exponentially converge to the unknown frequencies. As a result, a feedforward control design is proposed to solve the output regulation using our nonparametric learning framework. Two simulation examples consisting of a controlled Lorenz system and a practical application in a quarter-car active automotive suspension system subject to unknown road profiles are provided to illustrate the effectiveness of the theoretical results.

*Index Terms*—Nonlinear control; iISS stability; output regulation; parameter estimation; Non-adaptive control

#### I. INTRODUCTION

The internal model principle is essential for the design of control systems that achieve asymptotically tracking and disturbance rejection [2] to solve the classically named output regulation problem [3, 4]. In particular, the linear internal model principle successfully turns the linear output regulation problem into a pole placement problem [5]. In the nonlinear case, the nonlinear superposition of the parameter uncertainties and nonlinear dynamics behaviour arising from the system plant, reference inputs, and disturbances generate a nonlinear steady-state behaviour of the closed-loop system. The presence

The work is supported by NSERC. Shimin Wang and Martin Guay are with the Department of Chemical Engineering, Queen's University, Kingston, Ontario, K7L 3N6, Canada. (E-mail: shimin.wang@queensu.ca, guaym@queensu.ca). Zhiyong Chen is with the School of Engineering, The University of Newcastle, Callaghan, NSW 2308, Australia (E-mail: zhiyong.chen@newcastle.edu.au).

of nonlinearities prevents the direct application of the linear internal model and feedforward controller design approach [6]. Specifically, [7] identified a link between a polynomial and a partial differential equation conditions on an input feedforward function resulting in a sufficient condition called trigonometric polynomial for the solvability of the nonlinear robust output regulation problem. Therefore constructing a proper internal model to solve the output regulation for various system dynamics over diversity conditions is still an active research area and one class of defining problems in the automatic control literature [8, 9].

The existing research addressing output regulation problem can be classified into the following typical internal models [9]: nonlinear internal models [5, 8], the canonical linear internal model [10–12] and a generic internal model [1, 13]. To illustrate, two different nonlinear internal models were given in [8] and [5] to handle the nonlinear output regulation problem with linear output mapping immersed in a known nonlinear steadystate generator. As a matter of fact, an important class of linear and nonlinear output regulation problems is for systems with an uncertain exosystem with unknown parameters or dynamics [11, 12, 14, 15]. In order to handle the unknown parameters arising from the uncertain exosystem, a canonical linear internal model [10-12, 16] and a generic internal model [1, 13] are the two main approaches considered in the literature. The canonical linear internal model was first proposed in [10] to alleviate the shortcoming of the classical internal model that relies on exact models of both the controlled system plant and disturbance generator using the parameterized method and adaptive control technique. It has been applied in solving linear and nonlinear output regulation with a linear uncertain exosystem in [17] and [11, 12], respectively. Interestingly, [12] shows that the estimated parameter vector will converge to the actual parameter vector if the canonical internal model has a dimension that is no more than twice the number of sinusoids in the steady-state input of the system. Additionally, the construction of parameterized nonlinear internal models using a canonical linear internal model approach has been proposed in [18] to help address nonlinear output regulation problems based on Kreisselmeier's adaptive observers [19].

A generic internal model design was initially introduced in [13], removing various assumptions on internal model candidates mentioned above [5, 8, 10]. The generic internal model has been employed to solve a practical semi-global nonlinear output regulation problem in [13], promoting the research interest in non-adaptive techniques for solving nonlinear output regulation problems [1, 15, 20]. Unlike the adaptive iterative learning of the learning to minimize error signals,

such as in the MIT-rule (see [21]), the non-adaptive control approach naturally avoids the burst phenomenon [22, 23]. In addition, the non-adaptive method in [1, 15, 20] also avoids the need for the construction of a Lyapunov function or an inputto-state stability (ISS) Lyapunov function for the closed-loop system with positive semidefinite definite derivatives. In fact, [24] has used a counter-example to show that the boundedness property cannot be guaranteed when the derivative of an ISS Lyapunov function is negative semidefinite even with a small input term. Remarkably, the generic internal model in [1, 13, 20] could directly estimate the unknown parameters in the exosystem without using the parameterized method and adaptive control technique, significantly improving the canonical linear internal model [9]. Accordingly, designing a generic internal model for solving output regulation problems has received considerable attention in the literature [1, 13, 20]. The generic internal model relies on the explicit construction of a nonlinear continuous mapping function, which is only known to exist [25]. Methods for constructing a local Lipschitz approximation of such a function were discussed in [13]. In particular, [15] explicitly constructed a nonlinear high-gain observer approach removing "explicit" adaptive techniques in [14] by assuming that the steady-state generator is linear in the exogenous signal and that the Hankel real matrix is invertible. Moreover, [26, 27] approximated the nonlinear output mapping function by introducing an adaptive online tuning of the regulator by employing system identification algorithms selecting the optimized parameters according to a specific least-squares policy. Subsequently, [1] explicitly constructed nonlinear output mapping functions assuming that the steady-state generator is linear in the exogenous signal. Nevertheless, the steady-state generator of nonlinear output regulation is kth-order in the exogenous signal [6, 28].

The internal model can be viewed as an observer of the steady-state generator providing an online estimated steadystate/input. The observability condition of the steady-state generator has been discussed in [29]. Apparently, the differences between feedback and feedforward control frameworks lie in whether they can measure the output of the steadystate generator directly or indirectly, yielding the internal model-based and the observer-based designs of the steadystate generator, respectively. As a result, finding an explicit nonlinear output mapping for general internal models also promotes studying the parameter/frequency and state estimation problems. Some efforts have been made to construct an explicit nonlinear output mapping to estimate the frequency of a pure sinusoid non-adaptively locally, called a nonlinear Luenberger observer approach in [30]. As highlighted in [31], the nonlinear Luenberger observer design provides significant advantages when compared to traditional adaptive observer designs since it generally has low dimensions and admits a strict Lyapunov function. Online parameter/frequency estimation of multiple sinusoidal signals has long been a defining topic in automatic control, communication, image processing and power engineering. Large amounts of these existing observer designs related to online parameter/frequency estimation are based on traditional adaptive control methods as in [32–35].

Motivated by the above-mentioned pioneering research,

we propose a nonparametric learning solution framework for a generic internal model design of nonlinear robust output regulation. We show that the global nonlinear robust output regulation problem for a class of nonlinear systems with output feedback subject to a nonlinear exosystem can be tackled by constructing a generic linear internal model as in [13, 15], provided that a sufficiently continuous nonlinear mapping exists. An explicit continuous nonlinear mapping was constructed recently in [1] under the assumption that the steady-state generator is linear in the exogenous signal. We further relax such assumption to address a polynomial steadystate generator in the exogenous signal, demonstrating that the persistency of excitation remains necessary for the generic internal model design following results in [12]. A nonparametric learning framework is proposed to solve a linear time-varying equation to make the nonlinear continuous mapping always exists. With the help of the proposed nonparametric learning framework, the nonlinear robust output regulation problem can be converted into a robust non-adaptive stabilization problem for the augmented system with integral Input-to-State Stable (iISS) inverse dynamics. Moreover, a dynamic gain approach can adaptively raise the gain to a sufficiently large constant to achieve stabilization without requiring knowledge regarding the uncertainties coupled with the exosystem and system plant. Different from traditional adaptive control methods as in [32– 35], we also apply the nonparametric learning framework to globally estimate the unknown frequencies, amplitudes and phases of the n sinusoidal components with bias independent of using adaptive techniques. In contrast, [30] only considers the frequency estimation of a single sinusoid and requires that the actual frequency lies within a known (possibly large) compact set. We also show that explicit nonlinear continuous mapping can directly provide the estimated parameters after a specific time, which will exponentially converge to the unknown frequencies. As a result, a feedforward control design is proposed to solve the output regulation using the proposed nonparametric learning framework.

The rest of this paper is organized as follows: Section II formulates the problem and objectives. In Section III, we establish a learning-based framework for solving nonlinear robust output regulation over a polynomial steady-state generator. The nonparametric learning framework to globally estimate the unknown frequencies, amplitudes and phases of the n sinusoidal components with bias independent of using adaptive techniques is introduced in Section IV. This is followed by the application of the proposed nonparametric learning framework in feedforward control design to solve the linear output regulation. A numerical example in controlled Lorenz systems and a practical application to a quarter-car active automotive suspension system subject to unknown road profiles are given in Section V, and Section VI concludes the paper.

**Notation:**  $\|\cdot\|$  is the Euclidean norm.  $Id: \mathbb{R} \to \mathbb{R}$  is an identity function. For  $X_1,\ldots,X_N\in\mathbb{R}^n$ , let  $\operatorname{col}(X_1,\ldots,X_N)=[X_1^T,\ldots,X_N^T]^T$ . For any matrix  $P\in\mathbb{R}^{n\times m}$  and  $P=[p_1,\ldots p_m]$  where  $p_i\in\mathbb{R}^m$ ,  $\operatorname{vec}(P)=\operatorname{col}(p_1,\ldots,p_m)$ . For any column vector  $X\in\mathbb{R}^{nq}$  for positive integers n and  $q,\ M_n^q(X)=[X_1,X_2,\cdots,X_q]$ . The Kronecker product is

denoted by  $\otimes$ . A function  $\alpha: \mathbb{R}_{\geq 0} \to \mathbb{R}_{\geq 0}$  is of class  $\mathcal{K}$  if it is continuous, positive definite, and strictly increasing.  $\mathcal{K}_o$  and  $\mathcal{K}_\infty$  are the subclasses of bounded and unbounded  $\mathcal{K}$  functions, respectively. For functions  $f_1(\cdot)$  and  $f_2(\cdot)$  with compatible dimensions, their composition  $f_1(f_2(\cdot))$  is denoted by  $f_1 \circ f_2(\cdot)$ . For two continuous and positive definite functions  $\kappa_1(\varsigma)$  and  $\kappa_2(\varsigma)$ ,  $\kappa_1 \in \mathcal{O}(\kappa_2)$  means  $\limsup_{\varsigma \to 0^+} \frac{\kappa_1(\varsigma)}{\kappa_2(\varsigma)} < \infty$ .

#### II. PROBLEM AND OBJECTIVE FORMULATIONS

#### A. System models and problem formulation

We consider a nonlinear system taking a strict-feedback normal form with a unity relative degree

$$\begin{split} \dot{z} &= f(z, y, \mu), \\ \dot{y} &= g(z, y, \mu) + b(z, y, \mu)u, \\ e &= y - h(v, w), \end{split} \tag{1}$$

where  $\operatorname{col}(z,y) \in \mathbb{R}^{n_z+1}$  are the state variables of the system,  $y \in \mathbb{R}$  is the output to be regulated,  $e \in \mathbb{R}$  is tracking error,  $u \in \mathbb{R}$  is the control input variable, and  $\mu = \operatorname{col}(v,w,\sigma)$  contains the uncertainties  $w \in \mathbb{R}^{n_w}$ , the state of the exosystem  $v \in \mathbb{R}^{n_v}$ , and the unknown parameters  $\sigma \in \mathbb{R}^{n_\sigma}$  arising from the exosystem. The smooth exosystem dynamics are given by

$$\dot{v} = s(v, \sigma),\tag{2}$$

which generates the disturbance and reference signals. The uncertainties w are assumed to belong to a known compact invariant set  $\mathbb{W}$ . Similarly, the exosystem state variables v also are assumed to stay in some known compact invariant set  $\mathbb{V}^{-1}$  for the exosystem (2) where  $\sigma$  is in some known compact set  $\mathbb{S}$ . Suppose that all the functions in (1) are globally defined and sufficiently smooth satisfying  $f(0,0,\mu)=0, g(0,0,\mu)$  and h(0,w)=0 for all  $\mu\in\mathbb{V}\times\mathbb{W}\times\mathbb{S}$ . The function  $b(z,y,\mu)$  is lower bounded by some positive constant  $b^*$  for any  $\mu\in\mathbb{V}\times\mathbb{W}\times\mathbb{S}$  and  $\mathrm{col}(z,y)\in\mathbb{R}^{n_z+1}$ .

The nonlinear robust output regulation problem of this paper is formulated as follows:

**Problem 1** (Nonlinear Robust Output Regulation). Given systems (1) and (2), any compact subsets  $\mathbb{S} \in \mathbb{R}^{n_{\sigma}}$ ,  $\mathbb{W} \in \mathbb{R}^{n_{w}}$  and  $\mathbb{V} \in \mathbb{R}^{n_{v}}$  with  $\mathbb{W}$  and  $\mathbb{V}$  containing the origin, design a control law such that for all initial conditions  $v(0) \in \mathbb{V}$ ,  $\sigma \in \mathbb{S}$  and  $w \in \mathbb{W}$ , and any initial states  $\operatorname{col}(z(0), y(0)) \in \mathbb{R}^{n_{z}+1}$ , the solution of the closed-loop system exists and is bounded for all  $t \geq 0$ , and  $\lim_{t \to \infty} e(t) = 0$ .

### B. Standard assumptions

The following assumptions are standard to handle the Problem 1 for the systems (1) and (2).

**Assumption 1.** (Solvability of the regulator equations) There is a smooth function  $z^* := z^*(v, \sigma, w)$  for  $\operatorname{col}(v, w, \sigma) \in V \times W \times S$  satisfying

$$\frac{\partial \boldsymbol{z}^{\star}(\boldsymbol{v}, \boldsymbol{\sigma}, \boldsymbol{w})}{\partial \boldsymbol{v}} s(\boldsymbol{v}, \boldsymbol{\sigma}) = f(\boldsymbol{z}^{\star}(\boldsymbol{v}, \boldsymbol{\sigma}, \boldsymbol{w}), \boldsymbol{0}, \boldsymbol{\mu}), \tag{3}$$

 $^1$ The set  $\mathbb V$  is called compact and invariant for  $\dot v=s(v,\sigma)$  if it is compact and for each  $v(0)\in\mathbb V$  and  $\sigma\in\mathbb S$ , the solution  $v(t)\in\mathbb V$  for all  $t\geq 0$ .

It determines the so-called output zeroing manifold  $u := u(v, \sigma, w)$  given by

$$\boldsymbol{u}(v,\sigma,w) = b^{-1}(\boldsymbol{z}^{\star}(v,\sigma,w), h(v,w), v, \sigma, w) \left(\frac{\partial h(v,w)}{\partial v} s(v,\sigma) - g(\boldsymbol{z}^{\star}(v,\sigma,w), 0, v, \sigma, w)\right), \tag{4}$$

which can be regarded as an output of the exosystem (2).

**Assumption 2.** (Minimum-phase condition) The translated inverse system

$$\dot{\bar{z}} = f(\bar{z} + \boldsymbol{z}^{\star}, y, \mu) - f(\boldsymbol{z}^{\star}, 0, \mu) \tag{5}$$

is input-to-state stable with state  $\bar{z}=z-z^*$  and input y in the sense of [36]. In particular, there exists a continuous function  $V_{\bar{z}}(\bar{z})$  satisfying

$$\underline{\alpha}_{\bar{z}}\left(\left\|\bar{z}\right\|\right) \leq V_{\bar{z}}\left(\bar{z}\right) \leq \overline{\alpha}_{\bar{z}}\left(\left\|\bar{z}\right\|\right)$$

for some class  $\mathcal{K}_{\infty}$  functions  $\underline{\alpha}_{\bar{z}}(\cdot)$  and  $\overline{\alpha}_{\bar{z}}(\cdot)$  such that, for any  $v \in \mathbb{V}$ , along the trajectories of the  $\bar{z}$  subsystem,

$$\dot{V}_{\bar{z}} < -\alpha_{\bar{z}} (\|\bar{z}\|) + \gamma (y)$$

where  $\alpha_{\bar{z}}(\cdot)$  is some known class  $\mathcal{K}_{\infty}$  function satisfying  $\limsup_{\varsigma \to 0^+} (\alpha_{\bar{z}}^{-1}(\varsigma^2)/\varsigma) < +\infty$ , and  $\gamma(\cdot)$  is some known smooth positive definite function.

C. Linear generic internal model design and error system dynamics

Based on Assumption 1, following the pioneering work in [1, 13, 20, 26], we can construct a linear generic internal model in the form

$$\dot{\eta} = M\eta + Nu, \quad \eta \in \mathbb{R}^{n_0}, \tag{6}$$

where (M, N) is controllable and M is Hurwitz. As shown in [1, 13, 20], this can be done by using the result of [25]. In fact, let

$$\boldsymbol{\eta}^{\star}(v(t), \sigma, w)) = \int_{-\infty}^{t} e^{M(t-\tau)} N \boldsymbol{u}(v(\tau), \sigma, w) d\tau,$$
$$\boldsymbol{u}(v(t), \sigma, w)) = \chi(\boldsymbol{\eta}^{\star}(v(t), \sigma, w)), \quad \boldsymbol{\eta}^{\star} \in \mathbb{R}^{n_0}$$

that satisfies the following differential equations

$$\frac{d\boldsymbol{\eta}^{\star}(v(t), \sigma, w)}{dt} = M\boldsymbol{\eta}^{\star}(v(t), \sigma, w) + N\boldsymbol{u}(v(t), \sigma, w), 
\boldsymbol{u}(v(t), \sigma, w)) = \chi(\boldsymbol{\eta}^{\star}(v(t), \sigma, w)), \tag{7}$$

namely the steady-state generator of control input u with sufficiently large enough dimension  $n_0$  and some continuous mapping  $\chi(\cdot)$ . For convenience, let  $\eta^* := \eta^*(v, \sigma, w)$ . For this purpose, we perform the following coordinate/input transformations

$$\bar{z} = z - z^{\star}$$
 and  $\bar{\eta} = \eta - \eta^{\star} - b^{-1}(\bar{z} + z^{\star}, e + h(v, w), \mu)Ne$ 

leading to the following augmented system

$$\dot{\bar{z}} = \bar{f}(\bar{z}, e, \mu),\tag{8a}$$

$$\dot{\bar{\eta}} = M\bar{\eta} + \bar{p}(\bar{z}, e, \mu), \tag{8b}$$

$$\dot{e} = \bar{g}(\bar{z}, \bar{\eta}, e, \mu) + \bar{b}(\bar{z}, e, \mu)(u - \chi(\boldsymbol{\eta}^{\star})), \tag{8c}$$

where 
$$\bar{b}(\bar{z}, e, \mu) = b(\bar{z} + z^*, e + h(v, w), \mu),$$

$$\begin{split} \bar{f}(\bar{z},e,\mu) = & f(\bar{z}+\boldsymbol{z}^{\star},e+h(v,w),v) - f(\boldsymbol{z}^{\star},0,\mu), \\ \bar{p}(\bar{z},e,\mu) = & \bar{b}^{-1}(\bar{z},e,\mu) \left(MNe-N\bar{g}(\bar{z},e,\mu)\right) \\ & - \frac{d\bar{b}^{-1}(\bar{z},e,\mu)}{dt}Ne, \\ \bar{g}(\bar{z},\bar{\eta},e,\mu) = & g(\bar{z}+\boldsymbol{z}^{\star},e+h(v,w),\mu) - g(\boldsymbol{z}^{\star},0,\mu). \end{split}$$

For the system (8), under Assumptions 1 and 2, we have the following properties:

Property 1. There exists a smooth input-to-state Lyapunov function  $V_0 := V_0(\bar{Z})$  satisfying

$$\underline{\alpha}_{0}(\|\bar{Z}\|^{2}) \leq V_{0}(\bar{Z}) \leq \bar{\alpha}_{0}(\|\bar{Z}\|^{2}),$$

$$\dot{V}_{0}|_{(8a)+(8b)} \leq -\|\bar{Z}\|^{2} + \bar{\gamma}(e),$$
(9)

for some comparison functions  $\underline{\alpha}_0(\cdot) \in K_{\infty}$ ,  $\bar{\alpha}_0(\cdot) \in K_{\infty}$  and  $\bar{\gamma}(\cdot) \in \mathcal{K}_{\infty}$  with  $\bar{Z} = \operatorname{col}(\bar{\eta}, \bar{z})$ .

*Property* 2. There are positive smooth functions  $\gamma_0(\cdot)$  and  $\gamma_1(\cdot)$  such that

$$\|\bar{g}(\bar{Z}, e, \mu)\|^2 \le 2\gamma_0(\bar{Z})\|\bar{Z}\|^2 + 2e^2\gamma_1(e).$$

The Proof of Properties 1 and 2 can be found in Appendix VII-A.

**Theorem 1.** For the composite system (1) and (2) under Assumptions 1 and 2, there is a positive smooth function  $\rho(\cdot)$ , positive number  $k^*$  and the following controller,

$$\dot{\eta} = M\eta + Nu,\tag{10a}$$

$$u = -k\rho(e)e + \chi(\eta), \tag{10b}$$

such that the closed-loop system composed of (8) and (10) has the property that there exists a continuous positive definite function  $V := V(\bar{Z}, e)$  such that, for all  $\mu \in \mathbb{S} \times \mathbb{V} \times \mathbb{W}$ ,

$$\dot{V} \le -\left\|\bar{Z}\right\|^2 - e^2$$

for any  $k \geq k^*$ .

The Proof of Theorem 1 can be found in Appendix VII-B.

**Corollary 1.** For the composite system (1) and (2) under Assumptions 1 and 2, there is a positive smooth function  $\rho(\cdot)$  such that the following controller

$$\dot{\eta} = M\eta + Nu,\tag{11a}$$

$$\dot{\hat{k}} = \rho(e)e^2,\tag{11b}$$

$$u = -\hat{k}\rho(e)e + \chi(\eta), \tag{11c}$$

can solve Problem 1.

**Remark 1.** The proof of Corollary 1 can easily proceed with the following Lyapunov function

$$U_0(\bar{Z}, e, \hat{k} - k^*) = V + (\hat{k} - k^*)^2.$$

It is thus omitted for the sake of brevity.

#### D. Objectives

Based on the discussion above, it follows that the Nonlinear Robust Output Regulation Problem 1 can be solved by (10) if we can find an explicit continuous mapping  $\chi(\cdot)$ . However, the result in [25] is limited to a proof of the existence of the nonlinear mapping  $\chi(\cdot)$ . Methods for the construction of a locally Lipschitz approximation of such a function were discussed in [13]. The nonlinear output mapping function was approximated in [26, 27] by introducing an adaptive online tuning of the regulator that employs system identification algorithms to the optimized parameters according to a specific least-squares policy. The explicit construction of a nonlinear continuous output mapping function was proposed in [1] under the assumption that the steady-state generator is linear in the exogenous signal. The steady-state generator of the nonlinear output regulation system of order k in the exogenous signal was proposed and analyzed in [6, 28]. The first objective of this study is as follows.

**Objective 1.** For the system in (1) and (2) with the nonlinear mapping  $\chi(\cdot)$  in (7), we explicitly construct a nonlinear continuous output mapping function  $\chi(\cdot)$  under the assumption that the steady-state generator is polynomial in the exogenous signal.

Moreover, it is known from the result of [1, 25] that there exists a continuous mapping  $\check{a}(\cdot)$  such that  $a(\sigma)=\check{a}(\eta^\star)$ , where  $a(\sigma)$  is some unknown parameter vector determined by  $\sigma$ . The nonlinear mapping  $\chi(\cdot)$  and  $\check{a}(\cdot)$  should be well-defined, continuous and guarantees that the control law (10) can provide the control signal online and in real-time. It is noted that  $\chi(\cdot)$  and  $\check{a}(\cdot)$  are not always well-defined and continuous for  $\eta(t)$  over  $t \geq 0$  due to some conditions not being satisfied by  $\eta(t)$  over  $t \geq 0$ . Hence, the second objective of this paper is the following:

**Objective 2.** For the system (1) and (2) with controller (10) and nonlinear mapping  $\chi(\cdot)$  in (7), we seek a nonparametric learning framework to learn the unknown parameter  $a(\sigma)$  that provides a well defined, continuous mapping  $\chi(\cdot)$  for  $\eta(t)$  over  $t \geq 0$  solving Problem 1.

# III. A NONPARAMETRIC LEARNING FRAMEWORK FOR NONLINEAR ROBUST OUTPUT REGULATION

To decrease the complexity of the problem and achieve our two objectives, for convenience, we reduce the nonlinear exosystem case into a linear exosystem and introduce the following standard assumptions commonly seen in nonlinear robust output regulation as in [12].

A. An explicit nonlinear mapping for the polynomial steadystate generator

**Assumption 3.** The dynamics of exosystem system (2) is  $s(v, \sigma) = S(\sigma)v$ . All the eigenvalues of  $S(\sigma)$  are distinct with zero real part for all  $\sigma \in \mathbb{S}$ .

**Assumption 4.** The functions  $u(v, \sigma, w)$  are polynomials in v with coefficients depending on  $\sigma$  for all  $\sigma \in \mathbb{S}$ .

**Remark 2.** Moreover, from [7, 12], under Assumption 4, for the function  $\mathbf{u}(v, \sigma, w)$ , there is an integer  $n_i^* > 0$  such that  $\mathbf{u}(v, \sigma, w)$  can be expressed by

$$\boldsymbol{u}(\boldsymbol{v}(t), \sigma, \boldsymbol{w}) = \sum_{j=1}^{n^*} C_j(\boldsymbol{v}(0), \boldsymbol{w}, \sigma) e^{\imath \hat{\omega}_j t},$$

for some functions  $C_j(v(0), w, \sigma)$ , where i is the imaginary unit and  $\hat{\omega}_i$  are distinct real numbers for  $0 \le j \le n^*$ .

**Assumption 5.** For any  $v(0) \in \mathbb{V}$ ,  $w \in \mathbb{W}$  and  $\sigma \in \mathbb{S}$ ,  $C_j(v(0), w, \sigma) \neq 0$ .

As shown in [37], under Assumptions 3 and 4, there exists a positive integer n, such that  $u(v, \sigma, w)$  satisfies for all  $col(v, w, \sigma) \in \mathbb{V} \times \mathbb{W} \times \mathbb{S}$ ,

$$\frac{d^{n}\boldsymbol{u}(v,\sigma,w)}{dt^{n}} + a_{1}(\sigma)\boldsymbol{u}(v,\sigma,w) + a_{2}(\sigma)\frac{d\boldsymbol{u}(v,\sigma,w)}{dt} + \dots + a_{n}(\sigma)\frac{d^{n-1}\boldsymbol{u}(v,\sigma,w)}{dt^{n-1}} = 0, \quad (12)$$

where  $a_1(\sigma), \ldots, a_{n-1}(\sigma)$  and  $a_n(\sigma)$  are all belong to  $\mathbb{R}$ . Under Assumptions 3 and 4, equation (12) satisfies that the following polynomial

$$P(\varsigma) = \varsigma^n + a_1(\sigma) + a_2(\sigma)\varsigma + \dots + a_n(\sigma)\varsigma^{n-1}$$

contains distinct roots with zeros real parts for all  $\sigma \in \mathbb{S}$ . Let  $a(\sigma) = \operatorname{col}(a_1(\sigma), \ldots, a_n(\sigma)),$   $\boldsymbol{\xi}(v, \sigma, w) = \operatorname{col}\left(\boldsymbol{u}(v, \sigma, w), \frac{d\boldsymbol{u}(v, \sigma, w)}{dt}, \ldots, \frac{d^{n-1}\boldsymbol{u}(v, \sigma, w)}{dt^{n-1}}\right)$  and  $\boldsymbol{\xi} := \boldsymbol{\xi}(v, \sigma, w)$ , and we define

$$\Phi(a(\sigma)) = \begin{bmatrix} \frac{0_{(n-1)\times 1}}{-a_1(\sigma)} & I_{n-1} \\ -a_2(\sigma), \dots, -a_n(\sigma) \end{bmatrix},$$

$$\Gamma = \begin{bmatrix} 1 & 0 & \dots & 0 \end{bmatrix}_{1\times n}.$$

Then  $\xi(v, \sigma, w)$ ,  $\Phi$  and  $\Gamma$  satisfy the following equations:

$$\dot{\boldsymbol{\xi}} = \Phi(a)\boldsymbol{\xi},\tag{13a}$$

$$\boldsymbol{u} = \Gamma \boldsymbol{\xi}.$$
 (13b)

System (13) is called a steady-state generator with output u as it can be used to produce the steady-state input signal  $\mathbf{u}$ . A major source of inspiration in deriving our result comes from the work in [1]. Define the matrix pair (M,N) in (7) as follows:

$$M = \begin{bmatrix} 0_{(2n-1)\times 1} & I_{2n-1} \\ -m_1 & -m_2, \dots, -m_{2n} \end{bmatrix}, \tag{14a}$$

$$N = \begin{bmatrix} 0 & 0 & \dots & 1 \end{bmatrix}_{1 \times 2n}^{T}, \tag{14b}$$

where  $m_1, m_2, \dots, m_{2n}$  are chosen such that M is Hurwitz matrix.

To synthesize nonlinearly operator  $\chi(\cdot)$  in (7), we now recall and reformulate some lemmas in [1] listed as follows:

**Lemma 1.** [1] Under Assumptions 1, 3 and 4, the following matrix-valued function

$$\Xi(a) =: \Phi^{2n}(a) + \sum_{j=1}^{2n} m_j \Phi^{j-1}(a) \in \mathbb{R}^{n \times n},$$

is non-singular and

$$\Xi^{-1} = \operatorname{col}(Q_1, \cdots, Q_n) \in \mathbb{R}^{n \times n}, \tag{15}$$

with 
$$Q_j(a) = \Gamma \Xi^{-1}(a) \Phi^{j-1}(a) \in \mathbb{R}^{1 \times n}, \ j = 1, \dots, n.$$

Define the following Hankel real matrix (see [31]):

$$\Theta(\theta) =: \begin{bmatrix} \theta_1 & \theta_2 & \cdots & \theta_n \\ \theta_2 & \theta_3 & \cdots & \theta_{n+1} \\ \vdots & \vdots & \ddots & \vdots \\ \theta_n & \theta_{n+1} & \cdots & \theta_{2n-1} \end{bmatrix} \in \mathbb{R}^{n \times n},$$

where  $\theta=Q\xi$ ,  $Q_j(a)=\Gamma\Xi^{-1}(a)\Phi^{j-1}(a)\in\mathbb{R}^{1\times n},\ 1\leq j\leq 2n$  with

$$Q =: \operatorname{col}(Q_1, \cdots, Q_{2n}) \in \mathbb{R}^{2n \times n}. \tag{16}$$

Theorem 3.1 in [1] has shown that the matrix Q, M and  $\Gamma$  satisfies following matrix equation:

$$MQ = Q\Phi(a) - N\Gamma. \tag{17}$$

To remove the assumption that the steady-state generator is linear in the exogenous signal in [1, 15], we now introduce a Lemma that establishes a connection between the persistent excitation condition and the generic internal model.

**Lemma 2.** Under Assumptions 1, 3, 4 and 5, the matrix-valued functions  $\begin{bmatrix} \boldsymbol{\xi} & \Phi(a)\boldsymbol{\xi} & \cdots & \Phi^{n-1}(a)\boldsymbol{\xi} \end{bmatrix}$  and  $\Theta(\theta)$  are non-singular for all  $t \geq 0$ .

*Proof.* From (16) and  $\theta = Q\xi$ ,  $Q_j(a) = \Gamma \Xi^{-1} \Phi^{j-1}(a) \in \mathbb{R}^{1 \times n}$ ,  $1 \leq j \leq 2n$ , we have

$$\Theta(\theta) = \begin{bmatrix}
Q_{1}\xi & Q_{2}\xi & \cdots & Q_{n}\xi \\
Q_{2}\xi & Q_{3}\xi & \cdots & Q_{n+1}\xi \\
\vdots & \vdots & \ddots & \vdots \\
Q_{n}\xi & Q_{n+1}\xi & \cdots & Q_{2n-1}\xi
\end{bmatrix} \\
= \begin{bmatrix}
Q_{1}\xi & Q_{1}\Phi\xi & \cdots & Q_{1}\Phi^{n-1}\xi \\
Q_{2}\xi & Q_{2}\Phi\xi & \cdots & Q_{2}\Phi^{n-1}\xi \\
\vdots & \vdots & \ddots & \vdots \\
Q_{n}\xi & Q_{n}\Phi\xi & \cdots & Q_{n}\Phi^{n-1}\xi
\end{bmatrix} \\
= \Xi^{-1} \begin{bmatrix} \xi & \Phi\xi & \cdots & \Phi^{n-1}\xi \end{bmatrix}. \tag{18}$$

Under Assumptions 1, 3, 4 and 5, the vector  $\boldsymbol{\xi}$  is in persistently exciting form following Theorem 4.1 in [12]. Then, from Theorem 1 in [38] or Lemma 2 in [39], the steady-state generator (13) satisfies the excitation rank condition at every  $\boldsymbol{\xi}$ , which further implies that rank  $\begin{bmatrix} \boldsymbol{\xi} & \Phi \boldsymbol{\xi} & \cdots & \Phi^{n-1} \boldsymbol{\xi} \end{bmatrix} = n$  and that the matrix  $\begin{bmatrix} \boldsymbol{\xi} & \Phi \boldsymbol{\xi} & \cdots & \Phi^{n-1} \boldsymbol{\xi} \end{bmatrix}$  is invertible. Therefore,  $\Theta(\theta)$  is nonsingular from (18) and Lemma 1.

Remark 3. Lemma 3.2 in [1] achieved similar results assuming that the steady-state generator is linear in the exogenous signal. In contrast, Lemma 2 only requires the steady-state generator to be polynomial in the exogenous signal, which is an improvement over [1]. In particular, [15] also defined a Hankel real matrix by assuming that the steady-state generator is linear in the exogenous signal and the Hankel real matrix is invertible. Lemma 2 links the results in Theorem 4.1 in [12] with the generic internal approach, demonstrating that the persistency of excitation remains a necessary condition for the generic internal model approach. It is well known that the steady-state generator of nonlinear output regulation is

kth-order in the exogenous signal [6, 28]. Detailed relations of the steady-state generator to be linear and polynomial in the exogenous signal can be found in [7, 40].

Using Lemma 2, we can remove the assumption that the steady-state generator is linear in the exogenous signal in Theorem 3.1 in [1] and directly show that the explicit continuous nonlinear mapping in [1] is also applicable under the assumption that the steady-state generator is polynomial in the exogenous signal. The following proof is modified from Theorem 3.1 in [1].

**Lemma 3.** Under Assumptions 1, 3, 4 and 5, there exists an explicit continuous nonlinear mapping to achieve Objective 1 with

$$\chi(\boldsymbol{\eta}^{\star}, \check{a}(\boldsymbol{\eta}^{\star})) = \Gamma \Xi(\check{a}(\boldsymbol{\eta}^{\star})) \operatorname{col}(\boldsymbol{\eta}_{1}^{\star}, \cdots, \boldsymbol{\eta}_{n}^{\star})$$

that fulfills (7), where  $\check{a}(\eta^*)$  is solved from the following time-varying equation

$$\Theta(\boldsymbol{\eta}^{\star})\check{a}(\boldsymbol{\eta}^{\star}) + \operatorname{col}(\boldsymbol{\eta}_{n+1}^{\star}, \cdots, \boldsymbol{\eta}_{2n}^{\star}) = 0.$$
 (19)

*Proof.* It is noted from Cayley-Hamilton Theorem and equation (12) that

$$\Phi^{n}(a) + a_{1}(\sigma)I_{n} + \dots + a_{n}(\sigma)\Phi^{n-1}(a) = 0.$$
 (20)

Then, from (16) and  $\theta = Q\xi$ , we have

$$\theta_{n+1} = -a_1\theta_1 - \dots - a_n\theta_n,$$
  

$$\theta_{n+2} = -a_1\theta_2 - \dots - a_n\theta_{n+1},$$
  

$$\vdots \qquad \vdots \qquad \vdots$$
  

$$\theta_{2n} = -a_1\theta_n - \dots - a_n\theta_{2n-1},$$

which can be put into a compact form

$$-\Theta(\theta)a = \operatorname{col}(\theta_{n+1}, \cdots, \theta_{2n}). \tag{21}$$

Under Assumptions 1, 3, 4 and 5, from Lemma 2, we have

$$a = -\Theta^{-1}(\theta)\operatorname{col}(\theta_{n+1}, \cdots, \theta_{2n}) := \check{a}(\theta). \tag{22}$$

From (16), we have

$$col(\theta_1, \dots, \theta_n) = col(Q_1, \dots, Q_n) \boldsymbol{\xi}$$
$$= \Xi^{-1}(a) \boldsymbol{\xi}.$$

Then, together with equation (15), we will have

$$\boldsymbol{\xi} = \Xi(a)\operatorname{col}(\theta_1, \cdots, \theta_n). \tag{23}$$

Hence, from (22), we will have

$$\mathbf{u}(\mu) = \Gamma \boldsymbol{\xi}(v, \sigma, w)$$
  
=  $\Gamma \Xi(\check{a}(\theta)) \operatorname{col}(\theta_1, \dots, \theta_n) := \chi(\theta, \check{a}(\theta)), \quad (24)$ 

which is globally defined and smooth. From (17), we will have  $\eta^* = Q\xi$  implying  $\theta = \eta^*$ .

**Theorem 2.** For the composite system (1) and (2) under Assumptions 1, 2, 3, 4 and 5, there are a positive smooth function  $\rho(\cdot)$  and positive number k such that the following regulator

$$\dot{\eta} = M\eta + Nu \tag{25a}$$

$$u = -k\rho(e)e + \chi(\eta, \check{a}(\eta)) \tag{25b}$$

solves the Problem 1 with

$$\chi(\eta, \check{a}(\eta)) = \Gamma \Xi(\check{a}(\eta)) \operatorname{col}(\eta_1, \dots, \eta_n),$$
$$\check{a}(\eta) = -\Theta^{-1}(\eta) \operatorname{col}(\eta_{n+1}, \dots, \eta_{2n}),$$

provided that  $\Theta^{-1}(\eta(t))$  always exists and is well-defined for any  $t \geq 0$ 

The results of Theorem 2 can be obtained directly from Theorem 1.

The existence of nonlinear mapping  $\chi(\eta, \check{a}(\eta))$  strictly relies on the solution of a time-varying equation  $\Theta(\eta)\check{a}(\eta) + \operatorname{col}(\eta_{n+1}, \cdots, \eta_{2n}) = 0$ . It is noted that  $\Theta(\eta(t))$  is not always invertible over  $t \geq 0$  as the inverse of  $\Theta(\eta)$  may not exist even be not well-defined. Hence, in order to achieve Objective 2, we now introduce a nonparametric learning framework to solve the time-varying linear equation arising from the signal of the steady-state generator. The proposed framework differs from the classical parametric adaptive control approaches investigated in [11, 12, 41, 42].

# B. A nonparametric learning framework for the nonlinear robust output regulation problem

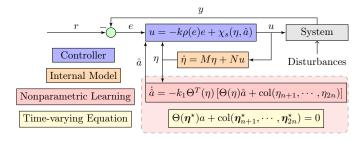


Fig. 1. A nonparametric learning solution to the time-varying linear equation.

From Assumption 3, it follows that  $\eta^*$  and a belong to some compact set  $\mathbb{D}$ . For the composite system (1), we propose the following regulator

$$\dot{\eta} = M\eta + Nu \tag{26a}$$

$$\dot{\hat{a}} = -k_1 \Theta^T(\eta) \left[ \Theta(\eta) \hat{a} + \operatorname{col}(\eta_{n+1}, \dots, \eta_{2n}) \right]$$
 (26b)

$$u = -k\rho(e)e + \chi_s(\eta, \hat{a}) \tag{26c}$$

where  $\hat{a}$  is the estimation of unknown parameter vector a,  $\rho(\cdot) \geq 1$  is a positive smooth function, and the smooth function  $\chi_s(\eta, \hat{a})$  is given by:

$$\chi_s(\eta, \hat{a}) = \begin{cases} \chi(\eta, \hat{a}), & \text{if } (\eta, \hat{a}) \in \mathbb{D}; \\ 0, & \text{if } (\eta, \hat{a}) \notin \mathbb{B}; \end{cases}$$
(27)

with

$$\chi(\eta, \hat{a}) := \Gamma \Xi(\hat{a}) \operatorname{col}(\eta_1, \cdots, \eta_n).$$

A specific design can be obtained by choosing the following:

$$\chi_s(\eta, \hat{a}) = \chi(\eta, \hat{a}) \Psi(\delta + 1 - \|\operatorname{col}(\eta, \hat{a})\|^2),$$

where  $\mathbb{B}=\{(\eta,\hat{a})|\|\mathrm{col}(\eta,\hat{a})\|^2\leq \delta+1\},\ \delta=\max_{(\eta,\hat{a})\in\mathbb{D}}\|\mathrm{col}(\eta,\hat{a})\|^2$  and  $\Psi(\varsigma)=\frac{\psi(\varsigma)}{\psi(\varsigma)+\psi(1-\varsigma)}$  is a smooth function.

We now perform the following coordinate/input transformations

$$\begin{split} &\bar{\eta} = \eta - \boldsymbol{\eta}^{\star} - \bar{b}^{-1}(\bar{z}, e, \mu) N e, \\ &\bar{u}_s = u - \chi_s(\eta, \hat{a}) \quad \text{and} \quad \bar{a} = \hat{a} - a, \end{split}$$

leading to the following augmented system:

$$\dot{\bar{z}} = \bar{f}(\bar{z}, e, \mu),\tag{28a}$$

$$\dot{\bar{\eta}} = M\bar{\eta} + \bar{p}(\bar{z}, e, \mu), \tag{28b}$$

$$\dot{e} = \bar{g}(\bar{z}, \bar{\eta}, e, \mu) + \bar{b}(\bar{z}, e, \mu)\bar{\chi}_s(\bar{\eta}_e, \bar{a}) + b(\bar{z}, e, \mu)\bar{u}_s, \quad (28c)$$

$$\dot{\bar{a}} = -k_1 \Theta^T(\boldsymbol{\eta}^*) \Theta(\boldsymbol{\eta}^*) \bar{a} - k_1 \bar{O}(\bar{\eta}_e, \bar{a}), \tag{28d}$$

where  $\bar{f}(\bar{z}, e, \mu)$ ,  $\bar{p}(\bar{z}, e, \mu)$  and  $\bar{g}(\bar{Z}, e, \mu)$  are defined in (8),

$$\begin{split} \bar{\chi}_s(\bar{\eta}_e, \bar{a}) &= \chi_s \left( \boldsymbol{\eta}^* + \bar{\eta}_e, \bar{a} + a \right) - \chi(\boldsymbol{\eta}^*, a) \\ \bar{\eta}_e &= \bar{\eta} + \bar{b}^{-1}(\bar{z}, e, \mu) N e \\ \bar{O}(\bar{\eta}_e, \bar{a}) &= \Theta^T(\boldsymbol{\eta}^*) \Theta(\bar{\eta}_e) \bar{a} + \Theta^T(\bar{\eta}_e) \Theta(\boldsymbol{\eta}^*) \bar{a} \\ &+ \Theta^T(\bar{\eta}_e) \Theta(\bar{\eta}_e) a + \Theta^T(\bar{\eta}_e) \Theta(\bar{\eta}_e) \bar{a} \\ &+ \Theta^T(\boldsymbol{\eta}^*) \Theta(\bar{\eta}_e) a + \Theta^T(\boldsymbol{\eta}^*) \operatorname{col}(\bar{\eta}_{e,n+1}, \cdots, \bar{\eta}_{e,2n}) \\ &+ \Theta^T(\bar{\eta}_e) \operatorname{col}(\bar{\eta}_{e,n+1}, \cdots, \bar{\eta}_{e,2n}). \end{split}$$

Then, we can introduce the following properties of the control law (26a) under Assumptions 1, 3, 4 and 5.

**Lemma 4.** For the system (28) under Assumptions 1, 2, 3, 4 and 5, we have the following properties:

Property 3. There are smooth integral Input-to-State Stable Lyapunov functions  $V_{\bar{a}} := V_{\bar{a}}(\bar{a})$  satisfying

$$\underline{\alpha}_{\bar{a}}(\|\bar{a}\|^2) \le V_{\bar{a}}(\bar{a}) \le \bar{\alpha}_{\bar{a}}(\|\bar{a}\|^2), \dot{V}_{\bar{a}}|_{(26a)} \le -\alpha_{\bar{a}}(V_{\bar{a}}) + c_{ae}\|\bar{Z}\|^2 + c_{ae}e^2,$$
(29)

for positive constant  $c_{ae}$ , and comparison functions  $\underline{\alpha}_{\bar{a}}(\cdot) \in$  $K_{\infty}$ ,  $\bar{\alpha}_{\bar{a}}(\cdot) \in K_{\infty}$ ,  $\alpha_{\bar{a}}(\cdot) \in \mathcal{K}_{o}$ .

*Property* 4. There are positive constants  $\phi_0$ ,  $\phi_1$  and  $\phi_2$  such that

$$2b^{2}(\mu)|\bar{\chi}_{s}(\bar{\eta}_{e},\bar{a})| \leq \phi_{0}e^{2} + \phi_{1}\|\bar{Z}\|^{2} + \phi_{2}\alpha_{\bar{a}}(V_{\bar{a}}).$$

*Proof.* From Lemma 2, we have  $\Theta(\eta^*)$  is non-singular and  $\eta^{\star}(t)$  is uniform bounded signal for all  $t \geq 0$ . Therefore, there exists positive constants  $\Theta_m$  and  $\Theta_M$  such that

$$\Theta_m I_n \le \Theta^T(\boldsymbol{\eta}^*(t))\Theta(\boldsymbol{\eta}^*(t)) \le \Theta_M I_n, \ \forall t \ge 0.$$

It is noted that  $\|\boldsymbol{\eta}^{\star}(t)\| \leq \eta_M$  over Assumption 3 for some positive constant  $\eta_M$  and for all  $t \geq 0$ . Together with  $\|\Theta(\bar{\eta}_e)\| \leq n^{1/2} \|\bar{\eta}_e\|$  and  $\bar{a}^T \Theta^T(\bar{\eta}_e) \Theta(\bar{\eta}_e) \bar{a} \geq 0$ , we will

$$\begin{split} -\bar{a}^T \bar{O}(\bar{\eta}_e, \bar{a}) &\leq -2\bar{a}^T \Theta^T(\boldsymbol{\eta}^*) \Theta(\bar{\eta}_e) \bar{a} - \bar{a}^T \Theta^T(\bar{\eta}_e) \Theta(\bar{\eta}_e) a \\ &- \bar{a}^T \Theta^T(\boldsymbol{\eta}^*) \left[ \Theta(\bar{\eta}_e) a + \operatorname{col}(\bar{\eta}_{e,n+1}, \cdots, \bar{\eta}_{e,2n}) \right] \\ &- \bar{a}^T \Theta^T(\bar{\eta}_e) \operatorname{col}(\bar{\eta}_{e,n+1}, \cdots, \bar{\eta}_{e,2n}) \\ &\leq & 2n \|\bar{a}\| \|\bar{\eta}_e\| \left( \eta_M \|\bar{a}\| + \|a\| \eta_M + \|a\| \|\bar{\eta}_e\| \right) \\ &\leq & \|a\|^2 (\eta_M^2 + 1) \frac{4n^2}{\Theta_m} \|\bar{\eta}_e\|^2 \\ &+ \eta_M^2 \|\bar{a}\|^2 \frac{4n^2}{\Theta} \|\bar{\eta}_e\|^2 + \frac{3\Theta_m}{4} \|\bar{a}\|^2 \end{split}$$

$$\leq c_{\bar{a}} \|\bar{\eta}_e\|^2 \|\bar{a}\|^2 + 2c_{\bar{a}} \|\bar{\eta}_e\|^2 + 0.75\Theta_m \|\bar{a}\|^2$$

where  $c_{\bar{a}} = \max\{4n^2\eta_M^2, 4n^2\|a\|^2\eta_M^2, 4n^2\|a\|^2\}/\Theta_m$ . Pose the following Lyapunov function candidate  $V_{ar{a}}(ar{a})$  $\ln\left(1+\|\bar{a}\|^2\right)$ , which satisfies  $\|\bar{a}\|^2=e^{V_{\bar{a}}}-1$ . Then, we have  $\underline{\alpha}_{\bar{a}}(\varsigma) = \ln(\underline{c}_1\varsigma^2 + 1)$  and  $\bar{\alpha}_{\bar{a}}(\varsigma) = \bar{c}_1\varsigma^2$  for all  $\varsigma > 0$  and some positive constants  $\underline{c}_1$  and  $\bar{c}_1$ . It is noted that  $\bar{b}(\bar{z}, e, \mu) = b(z, y, \mu)$  is lower bounded by some positive constant  $b^*$  for any  $\mu \in \mathbb{V} \times \mathbb{W} \times \mathbb{S}$  and  $\operatorname{col}(z,y) \in \mathbb{R}^{n_z+1}$ . The time derivative of  $V_{\bar{a}}$  along (28) can be evaluated as

$$\dot{V}_{\bar{a}} = \frac{-2k_1 \bar{a}^T \Theta^T(\boldsymbol{\eta}^*) \Theta(\boldsymbol{\eta}^*) \bar{a} - 2k_1 \bar{a}^T \bar{O}(\bar{\eta}_e, \bar{a})}{1 + \|\bar{a}\|^2} \\
\leq \frac{-0.5k_1 \Theta_m \|\bar{a}\|^2 + k_1 c_{\bar{a}} \|\bar{\eta}_e\|^2 \|\bar{a}\|^2 + 2c_{\bar{a}} \|\bar{\eta}_e\|^2}{1 + \|\bar{a}\|^2} \\
\leq \frac{-0.5k_1 \Theta_m \|\bar{a}\|^2}{1 + \|\bar{a}\|^2} + 3k_1 c_{\bar{a}} \|\bar{\eta}_e\|^2 \\
\leq -\alpha_{\bar{a}}(V_{\bar{a}}) + c_{ae}(\|\bar{Z}\|^2 + e^2) \tag{30}$$

where  $\alpha_{\bar{a}}(\varsigma)=\frac{\Theta_m k_1(e^{\varsigma}-1)}{2e^{\varsigma}}$  and  $c_{ae}=\max\{6k_1c_{\bar{a}},2/b^*\}$ . We now verify Property 4. It can be verified that the function  $\bar{\chi}_s(\bar{\eta}_e,\bar{a}) = \bar{\chi}_s\left(\bar{\eta}+\bar{b}^{-1}Ne,\bar{a}\right)$  is continuous and vanishes at  $col(\bar{z}, e, \bar{\eta}) = col(0, 0, 0)$ . From equation (27), the function  $\chi_s(\eta, \hat{a})$  is bounded for all  $\operatorname{col}(\eta, \hat{a}) \in \mathbb{R}^{3n}$ , by the [43, Lemma A.1] and [43, Remark A.1], there exist  $\gamma_1, \gamma_2 \in \mathcal{K}^0 \cap \mathcal{O}(Id)$  such that

$$\bar{b}^2(\bar{z}, e, \mu) |\bar{\chi}_s(\bar{\eta}_e, \bar{a})|^2 \le \gamma_1(\|\bar{\eta}_e\|^2) + \gamma_2(\|\bar{a}\|^2),$$

for  $\forall \zeta \in \mathbb{R}^{3n}$  and  $\mu \in \mathbb{V} \times \mathbb{W} \times \mathbb{S}$ . From equation (30), it can also be verified that  $\limsup_{\varsigma \to 0^+} \frac{\gamma_1(\varsigma)}{\varsigma} < +\infty$  and

$$\begin{split} \limsup_{\varsigma \to 0^+} \frac{\gamma_2 \circ [(e^\varsigma - 1)\underline{c}_1^{-1}]}{\alpha_{\bar{a}}(\varsigma)} &= \limsup_{\varsigma \to 0^+} \frac{\gamma_2 \circ [(e^\varsigma - 1)\underline{c}_1^{-1}]}{(e^\varsigma - 1)\underline{c}_1^{-1}} \\ &\times \limsup_{\varsigma \to 0^+} \frac{(e^\varsigma - 1)\underline{c}_1^{-1}}{\alpha_{\bar{a}}(\varsigma)} < +\infty. \end{split}$$

Hence, there exist positive constants  $\phi_1$  and  $\phi_2$  such that

$$\bar{b}^2(\bar{z}, e, \mu) |\bar{\chi}_s(\bar{\eta}_e, \bar{a})|^2 \le \phi_0 e^2 + \phi_1 ||\bar{Z}||^2 + \phi_2 \alpha_{\bar{a}}(V_{\bar{a}}),$$

for  $\mu \in \mathbb{V} \times \mathbb{W} \times \mathbb{S}$ . Therefore, we have Property 4 for system (28).

**Theorem 3.** For the composite system (1) and (2) under Assumptions 1, 2, 3, 4 and 5, there exists sufficiently large enough positive constant  $k^*$  and positive smooth function  $\rho(\cdot)$ , such that the controller (26) solves the Problem 1 and achieves Objective 2 for any positive constant  $k_1$ .

*Proof.* The error dynamics (8) with control (26) are given by

$$\dot{\bar{z}} = \bar{f}(\bar{z}, e, \mu), \tag{31a}$$

$$\dot{\bar{\eta}} = M\bar{\eta} + \bar{p}(\bar{z}, e, \mu), \tag{31b}$$

$$\dot{\bar{a}} = -k_1 \Theta^T(\boldsymbol{\eta}^*) \Theta(\boldsymbol{\eta}^*) \bar{a} - k_1 \bar{O}(\bar{\eta}, \bar{a}), \tag{31c}$$

$$\dot{e} = \bar{g}(\bar{z}, \bar{\eta}, e, \mu) + \bar{b}(\bar{z}, e, \mu) \left(\bar{\chi}_s(\bar{\eta}_e, \bar{a}) - k\rho(e)e\right). \tag{31d}$$

From Property 1, with the same development and by using the changing supply rate technique [44] again, given any smooth function  $\Theta_z(\bar{Z}) > 0$ , there exists a  $C^1$  function  $V_2(\bar{Z})$  satisfying

$$\underline{\alpha}_{2}(\|\bar{Z}\|^{2}) \leq V_{2}(\bar{Z}) \leq \overline{\alpha}_{2}(\|\bar{Z}\|^{2})$$

for some class  $\mathcal{K}_{\infty}$  functions  $\underline{\alpha}_2(\cdot)$  and  $\overline{\alpha}_2(\cdot)$ , such that, for all  $\mu \in \mathbb{V} \times \mathbb{W} \times \mathbb{S}$ , along the trajectory of the Z subsystem,

$$\dot{V}_2 \le -\Theta_z(\bar{Z}) \|\bar{Z}\|^2 + \hat{\gamma}(e) e^2,$$

where  $\hat{\gamma}\left(\cdot\right)\geq 1$  is some known smooth positive definite function. We now define a Lyapunov function  $U:=U(\bar{Z},\bar{a},e)$  by

$$U(\bar{Z}, \bar{a}, e) = V_2(\bar{Z}) + \epsilon_{\bar{a}} V_{\bar{a}}(\bar{a}) + \frac{1}{2} e^2$$

where the positive constant  $\epsilon_{\bar{a}}$  is to be specified. From Property 1 and Lemma 4, the time derivative of U(t) along (31) can be evaluated as

$$\begin{split} \dot{U} = & \dot{V}_2 + \epsilon_{\bar{a}} \dot{V}_{\bar{a}} + e\dot{e} \\ \leq & -\Theta_z(\bar{Z}) \|\bar{Z}\|^2 + 3\epsilon_{\bar{a}} c_{\bar{a}} \|\bar{Z}\|^2 - \epsilon_{\bar{a}} \alpha_{\bar{a}} (V_{\bar{a}}) \\ & + b^2(\bar{z}, e, \mu) \|\bar{\chi}_s(\bar{\eta}_e, \bar{a}_s)\| + \|\bar{g}(\bar{z}, \bar{\eta}, e, \mu)\|^2 \\ & - k\bar{b}(\bar{z}, e, \mu) \rho(e) e^2 + e^2 + \hat{\gamma}(e) e^2 \\ \leq & - \left(k\bar{b}(\bar{z}, e, \mu) \rho(e) - 2\gamma_1(e) - c_{ae} - \phi_0 - \hat{\gamma}(e)\right) e^2 \\ & - \left(\Theta_z(\bar{Z}) - \epsilon_{\bar{a}} c_{ae} - 2\gamma_0(\bar{Z}) - \phi_1\right) \|\bar{Z}\|^2 \\ & - (\epsilon_{\bar{a}} - \phi_2 \alpha_{\bar{a}}) \alpha_{\bar{a}} (V_{\bar{a}}). \end{split}$$

It is noted that  $\bar{b}(\bar{z},e,\mu)=b(z,y,\mu)$  is lower bounded by some positive constant  $b^*$  for any  $\mu\in\mathbb{V}\times\mathbb{W}\times\mathbb{S}$  and  $\operatorname{col}(z,y)\in\mathbb{R}^{n_z+1}$ . Hence, let the smooth functions  $\Theta_z(\cdot)$ ,  $\rho(\cdot)$ , and the positive numbers  $\epsilon_{\bar{a}}$  and k be such that  $\Theta_z(\bar{Z})\geq \epsilon_{\bar{a}}c_{ae}+2\gamma_0(\bar{Z})+\phi_1+1$  and  $\rho(e)\geq \max\{\hat{\gamma}\left(e\right),\gamma_1(e),1\}$ ,  $\epsilon_{\bar{a}}\geq \phi_2\alpha_{\bar{a}}+1$ , and  $k^*\geq \frac{4}{b^*}\max\{2,\phi_0,c_{ae}\}=k^*$ , gives

$$\dot{U} \le -\|\bar{Z}\|^2 - e^2 - \alpha_{\bar{a}}(V_{\bar{a}}). \tag{32}$$

Finally, because  $U(\tilde{Z}, \bar{a}, e)$  is positive definite and radially unbounded and satisfies a strict Lyapunov function satisfying inequality (32), it follows that system (31) is uniformly asymptotically stable for all  $\operatorname{col}(v, w, \sigma) \in \mathbb{V} \times \mathbb{W} \times \mathbb{S}$ . This completes the proof.

Based on the Corollary 1 and Theorem 3, we also have the following result.

**Corollary 2.** For the composite system (1) and (2) under Assumptions 1 and 2, there is a positive smooth function  $\rho(\cdot)$ , and for any positive constant  $k_1$  such that the following controller

$$\dot{\eta} = M\eta + Nu \tag{33a}$$

$$\dot{\hat{a}} = -k_1 \Theta^T(\eta) \left[ \Theta(\eta) \hat{a} + \operatorname{col}(\eta_{n+1}, \cdots, \eta_{2n}) \right]$$
(33b)

$$\hat{k} = \rho(e)e^2 \tag{33c}$$

$$u = -\hat{k}\rho(e)e + \chi_s(\eta, \hat{a}) \tag{33d}$$

IV. A NONPARAMETRIC LEARNING FRAMEWORK FOR PARAMETER ESTIMATION AND FEEDFORWARD CONTROL

A. A single-input single-output (SISO) linear system

We now apply our nonparametric learning framework in feedforward control design to solve the linear output regulation for the SISO system (see [45]):

$$\dot{x} = Ax + Bu + Pv, \ x \in \mathbb{R}^{n_x} \tag{34a}$$

$$e = Cx + Du + Fv, \ e \in \mathbb{R}, \ u \in \mathbb{R},$$
 (34b)

where A, B, P, C, D, and F are matrices of proper dimensions, the control goal of this part aims to design a feedforward control to drive the tracking error e tend to zero and reject the disturbance, and  $v \in \mathbb{R}^n$  is generated by (2) with

$$s(v,\sigma) = \Phi(a)v, y_0 = \Gamma v$$

satisfying Assumption 3 and  $y_0$  being the output. Under Assumption 3,  $y_0$  is the multi-tone sinusoidal signal with m distinct frequencies described as follows

$$y_0 = d_0 + \sum_{k=1}^{m} d_k (\sin(\sigma_k t + \phi_k))$$

where  $d_k \neq 0$ ,  $\psi_k \in \mathbb{R}$  and  $\sigma_k \in \mathbb{R}$  are arbitrarily unknown constant biases, amplitudes, initial phases and frequencies. Moreover,  $y_0$  has the following characteristic polynomial

$$\varsigma^n + a_n \varsigma^{n-1} + \dots + a_2 \varsigma + a_1$$

with  $a = \operatorname{col}(a_1, \dots, a_n)$  to be an invertible reparametrization of the m unknown parameters  $\sigma = \operatorname{col}(\sigma_1^2, \dots, \sigma_m^2)$  with n = 2m  $(d_0 = 0)$  or n = 2m + 1  $(d_0 \neq 0)$  (See [32]).

B. Parameter estimation problem of the multi-tone sinusoidal signals with unknown frequencies

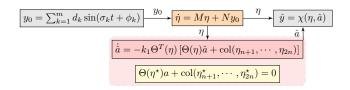


Fig. 2. Nonparametric learning framework to parameter/frequency estimation.

Following the results introduced above, we can design the following observer to reconstruct  $y_0$  and estimate frequencies  $\sigma$ :

$$\dot{\eta} = M\eta + Ny_0 \tag{35a}$$

$$\dot{\hat{a}} = -k_1 \Theta^T(\eta) \left[ \Theta(\eta) \hat{a} + \operatorname{col}(\eta_{n+1}, \cdots, \eta_{2n}) \right]$$
 (35b)

where  $\eta \in \mathbb{R}^{2n}$ , M and N are chosen based on (14).

**Theorem 4.** For any positive constant  $k_1$ , system (35) can globally and exponentially reconstruct and estimate the signals  $y_0$  and  $\hat{a}$ , provided that  $y_0$  have m distinct frequencies with

$$\hat{y} = \Gamma \Xi(\hat{a}) \operatorname{col}(\eta_1, \dots, \eta_n) := \chi(\eta, \hat{a}).$$

*Proof.* Define the coordinate transformation as follows:

$$\tilde{\eta} = \eta - Qv$$

solves the Problem 1.

where Q is given in (16). Then, from (35), the time derivative of  $\tilde{\eta}$  along (35a) is given by the following:

$$\begin{split} \dot{\tilde{\eta}} = & M\eta + Ny_0 - Q\Phi(a)v \\ = & M\tilde{\eta} + MQv + N\Gamma v - Q\Phi(a)v \\ = & M\tilde{\eta} + (MQ + N\Gamma - Q\Phi(a))v \end{split}$$

Then, from equation (17), we have

$$\dot{\tilde{\eta}} = M\tilde{\eta}$$

which further implies that  $\tilde{\eta}$  converge to zero exponentially and  $\|\eta\|$  is bounded by some positive constant  $\eta_M$ . We first show that  $\hat{a}$  is bounded by some polynomial. For convenience, we let  $V_{\hat{a}} = \hat{a}^T \hat{a}$  and  $k_1 = 1$ . The time derivative along the trajectory (35b) can be evaluated as

$$\begin{split} \dot{V}_{\hat{a}} = & 2\hat{a}^T \dot{\hat{a}} \\ = & -2\hat{a}^T \Theta^T(\eta) \left[ \Theta(\eta) \hat{a} + \operatorname{col}(\eta_{n+1}, \cdots, \eta_{2n}) \right] \\ \leq & 2\hat{a}^T \Theta^T(\eta) \operatorname{col}(\eta_{n+1}, \cdots, \eta_{2n}) \\ \leq & 2n^{0.5} \eta_M \sqrt{V_{\hat{a}}}, \end{split}$$

which further implies  $\hat{a}$  is bounded by some polynomial  $q_{\hat{a}}(t)$ . Now, let  $\bar{a} = \hat{a} - a$  and  $\eta^* = Qv$ , from (35), we have

$$\dot{\bar{a}} = -\Theta^{T}(\eta^{\star})\Theta(\eta^{\star})\bar{a} 
-\Theta^{T}(\eta^{\star})\left[\Theta(\tilde{\eta})\hat{a} + \operatorname{col}(\tilde{\eta}_{n+1}, \cdots, \tilde{\eta}_{2n})\right] 
-\Theta^{T}(\tilde{\eta})\left[\Theta(\eta)\hat{a} + \operatorname{col}(\eta_{n+1}, \cdots, \eta_{2n})\right],$$

Let  $V_{\bar{a}} = \bar{a}^T \bar{a}$ . The time derivative of  $V_{\bar{a}}$  can be evaluated as

$$\dot{V}_{\bar{a}} = -2\bar{a}^T \Theta^T(\eta^*) \Theta(\eta^*) \bar{a} 
-2\bar{a}^T \Theta^T(\eta^*) \left[ \Theta(\tilde{\eta}) \hat{a} + \operatorname{col}(\tilde{\eta}_{n+1}, \cdots, \tilde{\eta}_{2n}) \right] 
-2\bar{a}^T \Theta^T(\tilde{\eta}) \left[ \Theta(\eta) \hat{a} + \operatorname{col}(\eta_{n+1}, \cdots, \eta_{2n}) \right].$$
(36)

Since the signal  $y_0$  is sufficiently rich of order 2m, therefore the vector v is persistently exciting. From Lemma 2, we have  $\Theta(\eta^*(t))$  is non-singular and  $\eta^*(t)$  is uniform bounded signal by some positive constant  $\eta_M$  for all  $t \geq 0$ . Therefore, there exists positive constants  $\Theta_m$  and  $\Theta_M$  such that

$$\Theta_m I_n < \Theta^T(\eta^*(t))\Theta(\eta^*(t)) < \Theta_M I_n, \quad \forall t > 0.$$

Then, there exists some constant  $v_m$  such that equation (36) satisfies

$$\dot{V}_{\bar{a}} \le -2V_{\bar{a}} + v_m(1 + ||\hat{a}||) ||\tilde{\eta}||.$$

We have proved that  $\tilde{\eta}(t)$  converge to zero exponentially as  $t\to\infty$  and  $\|\hat{a}(t)\|$  is bounded by some polynomial  $q_{\hat{a}}(t)$  for all  $t\geq 0$ . Hence,  $v_m(1+\|\hat{a}(t)\|)\|\tilde{\eta}(t)\|$  will converge to zero exponentially as  $t\to\infty$ , which further implies  $V_{\bar{a}}(t)$  converge to zero exponentially as  $t\to\infty$ . It is noted from equation (23) that

$$\begin{split} |\hat{y} - y_0| &= |\chi(\eta, \hat{a}) - \Gamma v| \\ &= |\chi(\eta, \hat{a}) - \Gamma \Xi(a) \mathrm{col}(\eta_1^*, \cdots, \eta_n^*)| \\ &\leq ||\Gamma|| \, ||(\Xi(\bar{a} + a) - \Xi(a)) \, \mathrm{col}(\eta_1, \cdots, \eta_n)| \\ &- \Xi(a) \mathrm{col}(\tilde{\eta}_1, \cdots, \tilde{\eta}_n)|| \\ &\leq ||\Gamma|| \, (||\eta||| ||\Xi(\bar{a} + a) - \Xi(a)|| + ||\Xi(a)|||\tilde{\eta}||) \,. \end{split}$$

which further implies  $\lim_{t\to\infty} (\hat{y}(t) - y_0(t)) = 0$  exponentially.

Then, we have the following result.

**Corollary 3.** There exists a time  $t_0$ , such that

$$\lim_{t \to \infty} \left[ a - \Theta^{-1}(\eta(t)) \operatorname{col}(\eta_{n+1}(t), \dots, \eta_{2n}(t)) \right] = 0, \ t \ge t_0.$$

exponentially.

*Proof.* From Lemma 2, we have  $\Theta(\eta^*(t))$  is non-singular for any  $t \geq 0$  with  $\eta^*(t) = Qv(t)$ . Besides  $\eta^*(t)$  is uniform bounded for all  $t \geq 0$ , there exists a constant  $\epsilon_{\Theta}$  such that  $\Theta^T(\eta^*(t))\Theta(\eta^*(t)) \geq \epsilon_{\Theta}I_n$  for any  $t \geq 0$ . From Theorem 4,  $\eta(t)$  and  $\eta^*(t)$  are uniformly bounded for all  $t \geq 0$ ,  $\lim_{t \to \infty} (\eta(t) - \eta^*(t)) = 0$  exponentially, which implies

$$\lim_{t \to \infty} \left[ \Theta^T(\eta^*(t)) \Theta(\eta^*(t)) - \Theta^T(\eta(t)) \Theta(\eta(t)) \right] = 0,$$

exponentially. Hence there exists a time  $t_0$  such that, for  $t \ge t_0$ ,

$$-\frac{\epsilon_{\Theta}}{2}I_n \leq \left[\Theta^T(\eta(t))\Theta(\eta(t)) - \Theta^T(\eta^{\star}(t))\Theta(\eta^{\star}(t))\right] \leq \frac{\epsilon_{\Theta}}{2}I_n.$$

Then, for  $t \geq t_0$ , we have

$$\frac{\epsilon_{\Theta}}{2}I_n \leq \Theta^T(\eta(t))\Theta(\eta(t)) \leq \frac{3\epsilon_{\Theta}}{2}I_n.$$

which further implies that  $\Theta(\eta(t))$  is an invertible matrix valued smooth function for  $t \geq t_0$ . Let  $a_{\eta}(t) = -\Theta^{-1}(\eta(t)) \operatorname{col}(\eta_{n+1}(t), \cdots, \eta_{2n}(t))$  for  $t \geq t_0$ . From Theorem 4,  $\eta(t)$  and  $\eta^{\star}(t)$  are uniformly bounded for  $t \geq 0$ . Then, for some constant  $c_{\Theta}$ , from (19), we will have

$$\begin{aligned} \|a - a_{\eta}\| &= \left\| \Theta^{-1}(\eta^{*}) \operatorname{col}(\eta_{n+1}^{*}, \cdots, \eta_{2n}^{*}) \right. \\ &\left. - \Theta^{-1}(\eta) \operatorname{col}(\eta_{n+1}, \cdots, \eta_{2n}) \right\| \\ &= \left\| \left[ \Theta^{-1}(\eta^{*}) - \Theta^{-1}(\eta) \right] \operatorname{col}(\eta_{n+1}^{*}, \cdots, \eta_{2n}^{*}) \right. \\ &\left. - \Theta^{-1}(\eta) \operatorname{col}(\tilde{\eta}_{n+1}, \cdots, \tilde{\eta}_{2n}) \right\| \\ &\leq c_{\Theta} \left( \left\| \Theta^{-1}(\eta^{*}) - \Theta^{-1}(\tilde{\eta} + \eta^{*}) \right\| + \|\tilde{\eta}\| \right), \end{aligned}$$

together with  $\lim_{t\to\infty} (\eta(t) - \eta^{\star}(t)) = 0$  exponentially implies that  $\lim_{t\to\infty} (a - a_{\eta}(t)) = 0$  exponentially.

**Remark 4.** Many observer design techniques exist for online parameter/frequency estimation using on traditional adaptive control methods as in [32-35]. Unlike the adaptive iterative learning of the learning to minimize error signals, such as in the MIT-rule, the non-adaptive control approach naturally avoids the burst phenomenon [22]. In addition, the nonadaptive method in [1, 15, 20] avoids the need for the construction of a Lyapunov function or an input-to-state stability (ISS) Lyapunov function for the closed-loop system with positive semi-definite derivatives. In fact, a counter-example was used in [24] to show that the boundedness property cannot be guaranteed when the derivative of an ISS Lyapunov function is negative semi-definite, even with a small input term. Moreover, Corollary 3 also demonstrates that after a certain time, the observer (35) can directly provide the estimated parameters.

60

## C. Feedforward control design for output regulation

To solve the output regulation problem by using feedforward control design, we assume that (A,B) is stabilizable and the following linear matrix equations:

$$X\Phi(a) = AX + BU + P \text{ and } 0 = CX + DU + F$$
 (37)

have a solution pair (X, U). As shown in [37], the matrix equations (37) can be put into the following form

$$\mathcal{A}\zeta_a = \mathcal{B}$$

where  $\zeta_a = \text{vec}(\text{col}(X, U)), \mathcal{B} = \text{vec}(\text{col}(P, F)), \text{ and}$ 

$$\mathcal{A} = \Phi^{T}(a) \otimes \begin{bmatrix} I_{n_{x}} & 0 \\ 0 & 0 \end{bmatrix} - I_{n} \otimes \begin{bmatrix} A & B \\ C & D \end{bmatrix}.$$

Since  $\Phi(a)$  contains unknown parameters a, motivated by [46], we introduce the following equation to solve the algebraic equation adaptively:

$$\dot{\hat{\zeta}}_a = -k_2 \mathcal{A}^T(t) \left( \mathcal{A}(t) \hat{\zeta}_a - \mathcal{B} \right) \tag{38}$$

where

$$\mathcal{A}(t) = \Phi^{T}(\hat{a}(t)) \otimes \begin{bmatrix} I_{n_{x}} & 0 \\ 0 & 0 \end{bmatrix} - I_{n} \otimes \begin{bmatrix} A & B \\ C & D \end{bmatrix},$$

with  $\hat{a}$  is generated by (35b). From Lemma 4.1 in [46], for any initial condition  $\hat{\zeta}_a(t_0)$  and any positive constant  $k_2$ , the equation (38) adaptively solves the matrix equations (37) in the sense that

$$\lim_{t \to \infty} \left( \operatorname{col}(\hat{X}(t), \hat{U}(t)) - \operatorname{col}(X, U) \right) = 0, \tag{39}$$

exponentially, where  $\operatorname{col}(\hat{X}(t), \hat{U}(t)) = M_{n_x+1}^n(\hat{\zeta}_a(t)).$ 

We now introduce the following feedforward control law for system (34)

$$u = K_x x + (\hat{U}(t) - K_x \hat{X}(t)) \Xi(\hat{a}) \operatorname{col}(\eta_1, \dots, \eta_n)$$
 (40)

where  $K_x$  is such that  $A + BK_x$  is Hurwitz.

**Theorem 5.** Consider systems (2) and (34), under Assumption 3, for any positive  $k_1$  and  $k_2$ , the output regulation can be solved by the feedforward control law composed of (35), (38) and (40).

*Proof.* Let  $\bar{x}=x-Xv, \ \bar{u}=u-Uv, \ \bar{X}(t)=\hat{X}(t)-X$  and  $\bar{U}(t)=\hat{U}(t)-U.$  Then, from (23), we have the following equations,

$$\dot{\bar{x}} = (A + BK_x)\bar{x} + Bd_x(t),$$

$$e = (C + DK_x)\bar{x} + Dd_x(t),$$
(41)

where

$$\begin{aligned} d_x(t) &= -\left(\hat{U}(t) - K_x \hat{X}(t)\right) \Xi(a) \operatorname{col}(\tilde{\eta}_1(t), \cdots, \tilde{\eta}_n(t)) \\ &+ \bar{U}(t) v(t) - K_x \bar{X} v(t) + \left(\hat{U}(t) - K_x \hat{X}(t)\right) \left(-\Xi(a) + \Xi(\bar{a}(t) + a)\right) \operatorname{col}(\eta_1(t), \cdots, \eta_n(t)). \end{aligned}$$

By Theorem 4,  $\lim_{t\to\infty} \bar{a}(t)=0$  and  $\lim_{t\to\infty} \tilde{\eta}(t)=0$  exponentially. It is noted from (39) that  $\lim_{t\to\infty} \operatorname{col}(\bar{X}(t),\bar{U}(t))=0$  exponentially. Clearly,  $d_x(t)$  converges to the origin exponentially. together with  $A+BK_x$  is Hurwitz, further implying  $\lim_{t\to\infty} \bar{x}(t)=0$  from (41). Therefore,  $\lim_{t\to\infty} e(t)=0$ .

### V. NUMERICAL AND PRACTICAL EXAMPLES

#### A. Example 1: Controlled Lorenz systems

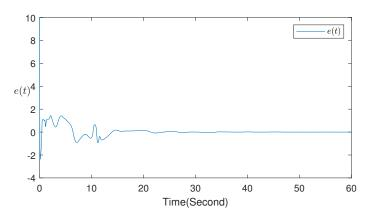


Fig. 3. Tracking error subject to the controller (33)  $\begin{bmatrix} & & & & & \\ & & & \\ &$ 

Fig. 4. Parameter estimation error  $\bar{a}$  subject to the controller (33)

20

0

10

In this paper, we consider controlled Lorenz systems described by the

30

Time(Second)

$$\dot{z} = \begin{bmatrix} -L_1 & 0 \\ y & -L_2 \end{bmatrix} z + \begin{bmatrix} L_1 y \\ 0 \end{bmatrix}, 
\dot{y} = [1, 0] z (L_3 - [0, 1] z) - y + b(v, w)u, 
e = z - q(v),$$
(42)

where  $z=\operatorname{col}(z_1,z_2)$  and y are the state,  $L=\operatorname{col}(L_1,L_2,L_3)$  is a constant parameter vector that satisfies  $L_1>0$ ,  $L_3<0$  and b(v,w) is nonzero and lower bounded by some positive constant  $b^*$  for any  $\mu\in\mathbb{V}\times\mathbb{W}\times\mathbb{S}$ . For convenience, let  $L=\bar{L}+w_i$ , where  $\bar{L}=\operatorname{col}(\bar{L}_1,\bar{L}_2,\bar{L}_3)$  is the true value of L and  $w=\operatorname{col}(w_1,w_2,w_3)$  is the uncertain parameter of L. We assume that the uncertainty  $w_i\in\mathbb{W}_i\subseteq\mathbb{R}^3$ . The exosystem is described by system (2) with

$$s(v,\sigma) = \begin{bmatrix} 0 & \sigma \\ -\sigma & 0 \end{bmatrix} v, \; q(v) = \begin{bmatrix} 1 & 0 \end{bmatrix} v,$$

where  $\sigma$  is some unknown parameter. Under Assumptions 1, 3 and 4, it has been shown in [47] that there exists an explicit solution of  $\mathbf{u}(v,\sigma,w)$ , polynomial in v, satisfying

$$\frac{d^4\mathbf{u}}{dt^4} + a_1\mathbf{u} + a_2\frac{d\mathbf{u}}{dt} + a_3\frac{d^2\mathbf{u}}{dt^2} + a_4\frac{d^3\mathbf{u}}{dt^3} = 0,$$

with unknown true value vector  $a = \text{col}(9\sigma^4, 0, 10\sigma^2, 0)$  in (13). For the control law (33), we can choose  $\rho(e) = e^2 +$ 

70

80

60

1,  $\mu=1$   $m_1=1$ ,  $m_2=5.1503$ ,  $m_3=13.301$ ,  $m_4=22.2016$ ,  $m_5=25.7518$ ,  $m_6=21.6013$ ,  $m_7=12.8005$  and  $m_8=5.2001$ . The simulation starts with the following initial conditions:  $x(0)=\operatorname{col}(3,-1)$ , z(0)=0,  $v(0)=\operatorname{col}(10,2)$  and  $\hat{k}(0)=1$ .

Fig. 3 shows the trajectory of tracking error e = y - h(v, w) over the controller (33). Fig. 4 shows the trajectories of parameter estimation error  $\bar{a} = \hat{a} - a$  for the controller (33).

# B. Example 2: Applications to quarter-car active automotive suspension systems subject to unknown road profiles

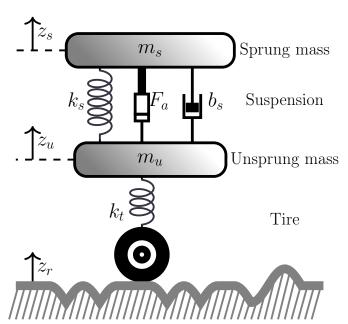


Fig. 5. Quarter-car active automotive suspension system

We borrow a modified example from [48] and [49] to illustrate our parameter estimation and active feedforward control design. Consider the quarter-car active automotive suspension system described in Fig. 5, which represents the automotive system at each wheel and is monitored by two separate sensors. The system has a spring  $k_s$ , a damper  $b_s$  and an active force actuator  $F_a$  as the input u. The sprung mass  $m_s$  represents the quarter-car equivalent of the vehicle body mass. The unsprung mass  $m_u$  represents the equivalent mass due to the axle and tire. The spring  $k_t$  represents the vertical stiffness of the tire. The variables  $z_s$ ,  $z_u$  and  $z_r$  are the vertical displacements from the static equilibrium of the sprung mass, unsprung mass and the road, respectively.

The following system governs the dynamics of this system

$$\dot{x} = Ax + Bu + B_d \dot{z}_r, 
y_c = x_1,$$
(43)

where u is the active force of the actuator,  $\dot{z}_r$  is an input describing how the road profile enters into the system, the state vector  $x = \operatorname{col}(x_1, x_2, x_3, x_4)$  include the suspension deflection  $x_1 = z_s - z_u$ , the absolute velocity  $x_2 = \dot{z}_s$  of the sprung mass  $m_s$ , the tire deflection  $x_3 = z_u - z_r$  and

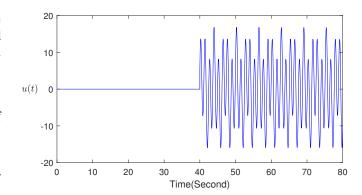


Fig. 6. Control input of active automotive suspension system.  $\begin{array}{c} 1.5 \\ 1.5 \\ 0.5 \\ -0.5 \end{array}$ 

Fig. 7. Trajectory of suspension deflection without and with active suspension.

Time(Second)

50

0

10

the absolute velocity  $x_4 = \dot{z}_u$  of the unsprung mass  $m_u$ . The matrices A, B and  $B_d$  are given as

$$A = \begin{bmatrix} 0 & 1 & 0 & -1 \\ \frac{-k_s}{m_s} & \frac{-b_s}{m_s} & 0 & \frac{b_s}{m_s} \\ 0 & 0 & 0 & 1 \\ \frac{k_s}{m_u} & \frac{b_s}{m_u} & \frac{-k_t}{m_u} & \frac{b_s+b_t}{m_u} \end{bmatrix}, \quad B = \text{col}(0, \frac{1}{m_s}, 0, \frac{-1}{m_s}), \\ B_d = \text{col}(0, 0, -1, \frac{b_t}{m_u}).$$

where  $m_s = 2.40$ ,  $m_u = 0.36$ ,  $b_s = 9.8$ ,  $k_s = 160$ ,  $k_t = 1600$  and  $b_t = 0$ . We assume that the road profile can be measured by the car and viewed as a disturbance described by (2) with

$$s(v,\sigma) = \Phi(a)v, \qquad \dot{z}_r = \Gamma v := y_0,$$

where  $v \in \mathbb{R}^4$  is the state of the exosystem and has the characteristic polynomial  $\varsigma^4 + a_4\varsigma^2 + a_3\varsigma^2 + a_2\varsigma + a_1$  with unknown true value vector  $a = \operatorname{col}(100, 0, 29, 0)$  in (13). Clearly,  $y_0 = \sin(5t) + \sin(2t)$  which is similar to the sinusoidal signal used in [32]. We choose  $K_x = 0$  in (40),  $\mu = 10^7$ ,  $k_2 = 8000$ ,  $m_1 = 1$ ,  $m_2 = 8$ ,  $m_3 = 28$ ,  $m_4 = 56$ ,  $m_5 = 70$ ,  $m_6 = 56$ ,  $m_7 = 28$  and  $m_8 = 8$ . The simulation starts with the following initial conditions:  $\eta(0) = 0$ ,  $v(0) = \operatorname{col}(0;7;0;-133)$ ,  $\hat{\zeta}_a = 0$ ,  $\hat{a} = 0$  and  $x = \operatorname{col}(0.5962, 6.8197, 0.4243, 0.7145)$ .

Fig. 8 shows the trajectory of estimation error  $\tilde{\eta} = \eta - \eta^*$ . Fig. 9 contains the output estimation error trajectories,  $\bar{y} = \hat{y} - y_0$ . The parameter estimates  $\hat{a}$  are shown in Fig. 10, with the corresponding parameter estimation error,  $\bar{a} = \hat{a} - a$ , given in Fig. 11. Finally, Fig. 7 shows the trajectory of suspension deflection without or with active suspension. The control signal, u(t), is active for  $t \geq 40$ .

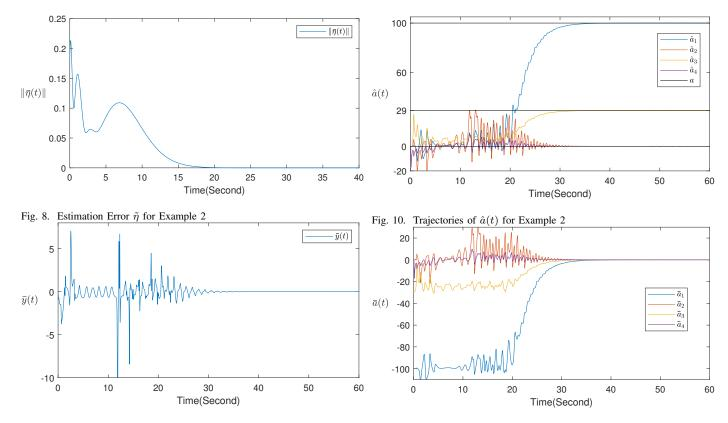


Fig. 9. Output Estimation Error for Example 2

### VI. CONCLUSION

The global robust output regulation problem for a class of nonlinear systems with output feedback has been solved by the proposed nonparametric learning solution framework for a linear generic internal model design. We further relax the assumption from [1] to handle a steady-state generator that is polynomial in the exogenous signal. In doing so, we demonstrate that the persistency of excitation remains a necessary condition in the generic internal design by using the results in [12]. The nonparametric learning framework can solve the linear time-varying equation online, ensuring that a suitable nonlinear continuous mapping always exists. With the help of the proposed framework, the robust nonlinear output regulation problem has been converted into a robust non-adaptive stabilization problem for the augmented system with integral Input-to-State Stable (iISS) inverse dynamics. We also applied the nonparametric learning framework to globally estimate the unknown frequencies, amplitudes and phases of the n sinusoidal components with bias independent of using adaptive techniques that differ from traditional adaptive control methods used in available appraoches [32–35]. The proposed results also overcome the global frequency estimation requirements [30]. This further extends the frequency estimation to the sum of a bias and n sinusoidal and removes the assumption that the actual frequency lies within a known compact set. We have also shown that the explicit nonlinear continuous mapping can directly provide the estimated parameters after a specific time and will exponentially converge to the unknown frequencies. The nonparametric learning framework naturally

Fig. 11. Parameter estimation error  $\bar{a}(t)$  for Example 2

avoids the need for the construction of a Lyapunov function or an input-to-state stability (ISS) Lyapunov function for the closed-loop system with positive semi-definite derivatives. Finally, based on this non-adaptive observer, we synthesized a feedforward control design to solve the output regulation using the proposed nonparametric learning framework using a certainty equivalence principle.

## VII. APPENDIX

## A. The Proof of Properties 1 and 2

*Proof.* We first show that the first Property 1 satisfies. Under Assumption 2, there exists a continuous function  $V_{\bar{z}}(\bar{z})$  satisfying

$$\underline{\alpha}_{\bar{z}}\left(\|\bar{z}\|\right) \leq V_{\bar{z}}\left(\bar{z}\right) \leq \overline{\alpha}_{\bar{z}}\left(\|\bar{z}\|\right)$$

for some class  $\mathcal{K}_{\infty}$  functions  $\underline{\alpha}_{\bar{z}}\left(\cdot\right)$  and  $\overline{\alpha}_{\bar{z}}\left(\cdot\right)$  such that, for any  $v\in\mathbb{V}$ , along the trajectories of the  $\bar{z}$  subsystem,

$$\dot{V}_{\bar{z}} \leq -\alpha_{\bar{z}} (\|\bar{z}\|) + \gamma (e)$$

where  $\alpha_{\overline{z}}\left(\cdot\right)$  is some known class  $\mathcal{K}_{\infty}$  function satisfying  $\limsup_{\varsigma \to 0^+} \left(\alpha_{\overline{z}}^{-1}\left(\varsigma^2\right)/\varsigma\right) < +\infty$ , and  $\gamma\left(\cdot\right)$  is some known smooth positive definite function.

Define the following Lyapunov function candidate  $V_{\bar{\eta}}(\bar{\eta})=\bar{\eta}^TP\bar{\eta}$ , where P satisfies  $PM+M^TP=-2I$ . Let  $\lambda_p$  and  $\lambda_P$  be the minimum and maximum eigenvalues of P. The time derivative of  $V_{\bar{\eta}}(\bar{\eta})$  along the trajectories of (8b) are as follows:

$$\dot{V}_{\bar{\eta}} \le - \|\bar{\eta}\|^2 + \|P\bar{p}(\bar{z}, e, \mu)\|^2.$$

Since  $\bar{p}(0,0,v) = 0$ , for all  $v \in \mathbb{V}$ , by Lemma 7.8 in [37],

$$||P\bar{p}(\bar{z}, e, v)||^2 \le \pi_1(\bar{z})||\bar{z}||^2 + \phi_1(e)e^2$$

for some known smooth functions  $\pi_1(\cdot) \geq 1$  and  $\phi_1(\cdot) \geq 1$ . Then, we have

$$\dot{V}_{\bar{\eta}} \le -\|\bar{\eta}\|^2 + \pi_1(\bar{z})\|\bar{z}\|^2 + \phi_1(e)e^2.$$

Define the following Lyapunov function  $U_{\bar{z}}(\bar{z}) = \int_0^{V_{\bar{z}}(\bar{z})} \kappa(s) ds$ , where the positive function  $\kappa(\cdot)$  will be specified later. The time derivative of  $U_{\bar{z}}(\bar{z})$  along (8b) can be evaluated as

$$\dot{U}_{\bar{z}} \leq -\kappa \circ V_{\bar{z}}(\bar{z}) \left[ \alpha_{\bar{z}} \left( \|\bar{z}\| \right) + \gamma \left( e \right) \right].$$

By the changing supply rate technique [44], we will have

$$\dot{U}_{\bar{z}} \leq -\frac{1}{2}\kappa \circ \underline{\alpha}_{\bar{z}} \left( \|\bar{z}\| \right) \alpha_{\bar{z}} \left( \|\bar{z}\| \right) + \kappa \circ \theta(e) \gamma\left(e\right), \tag{44}$$

where  $\theta \in \mathcal{K}_{\infty}$  is defined as  $\theta := \bar{\alpha}_{\bar{z}} \circ [\operatorname{Inv}(\alpha_{\bar{z}})] \circ (2\gamma)$  with  $\operatorname{Inv}(\alpha_{\bar{z}})$  denotes the inverse function of  $\alpha_{\bar{z}} \in \mathcal{K}_{\infty}$ . It is noted that  $\alpha_{\bar{z}} (\cdot)$  is some known class  $\mathcal{K}_{\infty}$  function satisfying  $\limsup_{\varsigma \to 0^+} (\alpha_{\bar{z}}^{-1} (\varsigma^2)/\varsigma) < +\infty$ . Then, there exists a smooth function  $\alpha_0(\|\bar{z}\|)$  such that

$$\alpha_0(\|\bar{z}\|)\alpha_{\bar{z}}(\|\bar{z}\|) \ge \|\bar{z}\|^2.$$

As  $\limsup_{\varsigma \to 0^+} \left(\alpha_{\bar{z}}^{-1}\left(\varsigma^2\right)/\varsigma\right) < +\infty$ , there exists constant  $l_1 \geq 1$  such that  $\alpha_{\bar{z}}(\|\bar{z}\|) \geq \|\bar{z}\|^2/l_1^2$  for all  $\|\bar{z}\| \leq 1$ . Besides,  $\alpha_{\bar{z}}(\|\bar{z}\|)$  is of class  $\mathcal{K}_{\infty}$ , there exists a constant  $l_2 > 0$  such that  $\alpha_{\bar{z}}(\|\bar{z}\|) \geq l_2$  for all  $\varsigma \geq 1$ . Hence, we will have

$$\alpha_0(\|\bar{z}\|)\alpha_{\bar{z}}(\|\bar{z}\|) \ge \|\bar{z}\|^2$$

for any  $\alpha_0(\|\bar{z}\|) \geq l_1^2 + l_2\|\bar{z}\|^2$ . We can choose a positive smooth non-decreasing function  $\kappa(\cdot)$ , such that

$$\frac{1}{2}\kappa \circ \underline{\alpha}_{\bar{z}}(\|\bar{z}\|) \ge \alpha_0(\|\bar{z}\|) \times (\pi_1(\bar{z}) + 1).$$

Let us consider  $\bar{Z}$ -sub system of (8a) and (8b). Define the following Lyapunov function candidate  $V_0(\bar{Z})=U_{\bar{z}}(\bar{z})+V_{\bar{\eta}}(\bar{\eta})$ . The time derivative of  $V_0(\bar{Z})$  along the trajectories of (8a) and (8b) are given by:

$$\dot{V}_{0} \leq -\frac{1}{2}\kappa \circ \underline{\alpha}_{1}(\|\bar{z}\|) \alpha_{1}(\|\bar{z}\|) + \kappa \circ \theta(e)\gamma(e) 
- \|\bar{\eta}\|^{2} + \pi_{1}(\bar{z})\|\bar{z}\|^{2} + \phi_{1}(e)e^{2} 
\leq - \|\bar{Z}\|^{2} + \bar{\gamma}(e),$$
(45)

where  $\bar{\gamma}(e) = \kappa \circ \theta(e) \gamma(e) + \phi_1(e) e^2$ . Using Lemma 11.3 in [50], we can choose class  $\mathcal{K}_{\infty}$  functions  $\underline{\alpha}_0(\cdot)$  and  $\overline{\alpha}_0(\cdot)$  such that

$$\underline{\alpha}_{0}\left(\|\bar{Z}\|\right) \leq \int_{0}^{\underline{\alpha}_{\bar{z}}(\|\bar{z}\|)} \kappa(\tau)d\tau + \lambda_{p}\|\bar{\eta}\|^{2},$$

$$\overline{\alpha}_{0}\left(\|\bar{Z}\|\right) \geq \int_{0}^{\overline{\alpha}_{\bar{z}}(\|\bar{z}\|)} \kappa(\tau)d\tau + \lambda_{P}\|\bar{\eta}\|^{2}.$$

We now verify Property 2. It can be verified that the function  $\bar{g}(\bar{z},e,\bar{\eta},\mu)$  is smooth and vanishes at  $\mathrm{col}(\bar{z},e,\bar{\eta})=\mathrm{col}(0,0,0)$ . By the [50, Lemma 11.1], there exist positive smooth functions  $\gamma_0(\cdot)$  and  $\gamma_1(\cdot)$  such that

$$\|\bar{g}(\bar{Z}, e, \mu)\|^2 \le 2\gamma_0(\bar{Z})\|\bar{Z}\|^2 + 2e^2\gamma_1(e)$$

for  $\mu \in \mathbb{V} \times \mathbb{W} \times \mathbb{S}$ . This completes the proof.

B. Proof of Theorem 1

*Proof.* The error dynamics (8) with control (10) are given by

$$\dot{\bar{z}} = \bar{f}(\bar{z}, e, \mu), \tag{46a}$$

$$\dot{\bar{\eta}} = M\bar{\eta} + \bar{p}(\bar{z}, e, \mu), \tag{46b}$$

$$\dot{e} = \bar{g} \left( \bar{z}, \bar{\eta}, e, \mu \right) + \bar{b}(\bar{z}, e, \mu) \left( \bar{\chi}(\bar{\eta}, e, \mu) - ke\rho(e) \right), \quad (46c)$$

where  $\bar{\chi}(\bar{\eta},e,\mu)=\chi\left(\pmb{\eta}^\star+\bar{\eta}+\bar{b}^{-1}(\bar{z},e,\mu)Ne\right)-\chi(\pmb{\eta}^\star).$  From [25] or [13], we have  $\chi(\cdot)$  is a continuous function. It can be verified that the function  $\bar{\chi}(\bar{\eta},e,\mu)$  is continuous and vanishes at  $\operatorname{col}(\bar{z},e,\bar{\eta})=\operatorname{col}(0,0,0).$  By the [50, Lemma 11.1], there exist positive smooth functions  $\gamma_{1\chi}(\cdot)$  and  $\gamma_{2\chi}(\cdot)$  such that

$$\|\bar{\chi}(\bar{\eta}, e, \mu)\|^2 \le \gamma_{1\gamma}(\bar{Z})\|\bar{Z}\|^2 + e^2\gamma_{2\gamma}(e)$$

for  $\mu \in \mathbb{V} \times \mathbb{W} \times \mathbb{S}$ . From Property 1, with the same development and by using the changing supply rate technique [44] again, given any smooth function  $\Theta_z(\bar{Z}) > 0$ , there exists a continuous function  $V_2(\bar{Z})$  satisfying

$$\underline{\alpha}_{2}(\|\bar{Z}\|^{2}) \leq V_{2}(\bar{Z}) \leq \overline{\alpha}_{2}(\|\bar{Z}\|^{2})$$

for some class  $\mathcal{K}_{\infty}$  functions  $\underline{\alpha}_{2}(\cdot)$  and  $\overline{\alpha}_{2}(\cdot)$ , such that, for all  $\mu \in \Sigma$ , along the trajectories of the Z subsystem,

$$\dot{V}_{2} \leq -\Theta_{z}(\bar{Z}) \left\| \bar{Z} \right\|^{2} + \hat{\gamma}\left(e\right) e^{2},$$

where  $\hat{\gamma}(\cdot) \geq 1$  is some known smooth positive definite function. Next, consider the augmented system (46). We consider the Lyapunov function candidate:

$$V(\bar{Z}, e) = V_2(\bar{Z}) + \frac{1}{2}e^2.$$

It follows that V(t) is globally positive definite and radially unbounded for all  $t \ge 0$ . From Property 2, we have that the derivative of V along the trajectories of the system (46) subject to the controller (10) satisfies:

$$\dot{V} = \dot{V}_{2} + e^{T} \dot{e} 
\leq \dot{V}_{2} + e^{2} + \gamma_{0}(\bar{Z}) \|\bar{Z}\|^{2} + e^{2} \gamma_{1}(e) - k \bar{b}(\bar{z}, e, \mu) e^{2} \rho(e) 
\leq - (\Theta_{z}(\bar{Z}) - \gamma_{0}(\bar{Z}) - \gamma_{1\chi}(\bar{Z})) \|\bar{Z}\|^{2} 
- (b(\mu)k\rho(e) - \hat{\gamma}(e) - 1 - \gamma_{1}(e) - \gamma_{2\chi}(e)) e^{2}.$$
(47)

It is noted that  $b(\bar{z},e,\mu)$  is lower bounded by some positive constant  $b^*$ . Let the smooth functions  $\Theta_z(\cdot)$ ,  $\rho(\cdot)$ , and the positive number k be such that  $\Theta_z(\bar{Z}) \geq \gamma_0(\bar{Z}) + \gamma_{1\chi}(\bar{Z}) + 1$  and  $\rho(e) \geq \{\hat{\gamma}(e), \gamma_{2\chi}(e), \gamma_1(e), 1\}$ , and  $k \geq \frac{4}{b^*} = k^*$ , gives

$$\dot{V} \le -\left\|\bar{Z}\right\|^2 - e^2.$$

Therefore, system (46) is globally uniformly asymptotically stable for all  $\mu \in \mathbb{V} \times \mathbb{W} \times \mathbb{S}$ . This completes the proof.

### REFERENCES

- [1] D. Xu and J. Huang, "A generic internal model for robust output regulation problem for plants subject to an uncertain exosystem," in 2019 IEEE 15th International Conference on Control and Automation (ICCA), pp. 1179–1184, IEEE, 2019.
- [2] B. A. Francis, "The linear multivariable regulator problem," *SIAM Journal on Control and Optimization*, vol. 15, no. 3, pp. 486–505, 1977.
- [3] A. Isidori and C. I. Byrnes, "Output regulation of nonlinear systems," *IEEE Transactions on Automatic Control*, vol. 35, no. 2, pp. 131–140, 1990.
- [4] J. Huang and W. J. Rugh, "On a nonlinear multivariable servomechanism problem," *Automatica*, vol. 26, no. 6, pp. 963–972, 1990.
- [5] J. Huang and Z. Chen, "A general framework for tackling the output regulation problem," *IEEE Transactions on Automatic Control*, vol. 49, no. 12, pp. 2203–2218, 2004.
- [6] J. Huang and C.-F. Lin, "On a robust nonlinear servomechanism problem," *IEEE Transactions on Automatic Control*, vol. 39, no. 7, pp. 1510–1513, 1994.
- [7] J. Huang, "Remarks on the robust output regulation problem for nonlinear systems," *IEEE Transactions on Automatic Control*, vol. 46, no. 12, pp. 2028–2031, 2001.
- [8] C. I. Byrnes and A. Isidori, "Limit sets, zero dynamics, and internal models in the problem of nonlinear output regulation," *IEEE Transactions on Automatic Control*, vol. 48, no. 10, pp. 1712–1723, 2003.
- [9] M. Bin, J. Huang, A. Isidori, L. Marconi, M. Mischiati, and E. Sontag, "Internal models in control, bioengineering, and neuroscience," *Annual Review of Control*, *Robotics, and Autonomous Systems*, vol. 5, pp. 55–79, 2022.
- [10] V. O. Nikiforov, "Adaptive non-linear tracking with complete compensation of unknown disturbances," *European Journal of Control*, vol. 4, no. 2, pp. 132–139, 1998.
- [11] A. Serrani, A. Isidori, and L. Marconi, "Semi-global non-linear output regulation with adaptive internal model," *IEEE Transactions on Automatic Control*, vol. 46, no. 8, pp. 1178–1194, 2001.
- [12] L. Liu, Z. Chen, and J. Huang, "Parameter convergence and minimal internal model with an adaptive output regulation problem," *Automatica*, vol. 45, no. 5, pp. 1306– 1311, 2009.
- [13] L. Marconi and L. Praly, "Uniform practical nonlinear output regulation," *IEEE Transactions on Automatic Control*, vol. 53, no. 5, pp. 1184–1202, 2008.
- [14] R. Marino and P. Tomei, "An adaptive learning regulator for uncertain minimum phase systems with undermodeled unknown exosystems," *Automatica*, vol. 47, no. 4, pp. 739–747, 2011.
- [15] A. Isidori, L. Marconi, and L. Praly, "Robust design of nonlinear internal models without adaptation," *Automatica*, vol. 48, no. 10, pp. 2409–2419, 2012.
- [16] Z. Chen and J. Huang, "Global tracking of uncertain nonlinear cascaded systems with adaptive internal model," in *Proceedings of the 41st IEEE Conference on Decision*

- and Control, 2002., vol. 4, pp. 3855-3862, IEEE, 2002.
- [17] R. Marino and P. Tomei, "Output regulation for linear systems via adaptive internal model," *IEEE Transactions on Automatic Control*, vol. 48, no. 12, pp. 2199–2202, 2003.
- [18] D. Xu, "Constructive nonlinear internal models for global robust output regulation and application," *IEEE Transactions on Automatic Control*, vol. 63, no. 5, pp. 1523– 1530, 2017.
- [19] G. Kreisselmeier, "Adaptive observers with exponential rate of convergence," *IEEE Transactions on Automatic Control*, vol. 22, no. 1, pp. 2–8, 1977.
- [20] L. Marconi, L. Praly, and A. Isidori, "Output stabilization via nonlinear luenberger observers," SIAM Journal on Control and Optimization, vol. 45, no. 6, pp. 2277–2298, 2007.
- [21] I. M. Mareels, B. D. Anderson, R. R. Bitmead, M. Bodson, and S. S. Sastry, "Revisiting the MIT rule for adaptive control," in *Adaptive Systems in Control and Signal Processing 1986*, pp. 161–166, Elsevier, 1987.
- [22] B. D. Anderson, "Adaptive systems, lack of persistency of excitation and bursting phenomena," *Automatica*, vol. 21, no. 3, pp. 247–258, 1985.
- [23] L. Hsu and R. Costa, "Bursting phenomena in continuous-time adaptive systems with a  $\sigma$ -modification," *IEEE Transactions on Automatic Control*, vol. 32, no. 1, pp. 84–86, 1987.
- [24] Z. Chen, "Lasalle–Yoshizawa Theorem for nonlinear systems with external inputs: A counter-example," *Automatica*, vol. 147, p. 110636, 2023.
- [25] G. Kreisselmeier and R. Engel, "Nonlinear observers for autonomous Lipschitz continuous systems," *IEEE Transactions on Automatic Control*, vol. 48, no. 3, pp. 451–464, 2003.
- [26] M. Bin, P. Bernard, and L. Marconi, "Approximate nonlinear regulation via identification-based adaptive internal models," *IEEE Transactions on Automatic Control*, vol. 66, no. 8, pp. 3534–3549, 2020.
- [27] P. Bernard, M. Bin, and L. Marconi, "Adaptive output regulation via nonlinear luenberger observer-based internal models and continuous-time identifiers," *Automatica*, vol. 122, p. 109261, 2020.
- [28] J. Huang and W. J. Rugh, "An approximation method for the nonlinear servomechanism problem," *IEEE Transactions on Automatic Control*, vol. 37, no. 9, pp. 1395– 1398, 1992.
- [29] Z. Chen, "On observability of nonlinear steady-state generators," *Automatica*, vol. 46, no. 10, pp. 1712–1718, 2010.
- [30] L. Praly, A. Isidori, and L. Marconi, "A new observer for an unknown harmonic oscillator," in 17th International Symposium on Mathematical Theory of Networks and Systems, pp. 24–28, 2006.
- [31] C. Afri, V. Andrieu, L. Bako, and P. Dufour, "State and parameter estimation: A nonlinear luenberger observer approach," *IEEE Transactions on Automatic Control*, vol. 62, no. 2, pp. 973–980, 2016.
- [32] R. Marino and P. Tomei, "Global estimation of n un-

- known frequencies," *IEEE Transactions on Automatic Control*, vol. 47, no. 8, pp. 1324–1328, 2002.
- [33] X. Xia, "Global frequency estimation using adaptive identifiers," *IEEE Transactions on Automatic Control*, vol. 47, no. 7, pp. 1188–1193, 2002.
- [34] M. Hou, "Parameter identification of sinusoids," *IEEE Transactions on Automatic Control*, vol. 57, no. 2, pp. 467–472, 2011.
- [35] G. Pin, Y. Wang, B. Chen, and T. Parisini, "Identification of multi-sinusoidal signals with direct frequency estimation: An adaptive observer approach," *Automatica*, vol. 99, pp. 338–345, 2019.
- [36] E. D. Sontag, *Input-to-State Stability*, pp. 1–9. London: Springer London, 2019.
- [37] J. Huang, *Nonlinear output regulation: theory and applications*. Philadelpia: SIAM, 2004.
- [38] A. Padoan, G. Scarciotti, and A. Astolfi, "A geometric characterisation of persistently exciting signals generated by continuous-time autonomous systems," *IFAC-PapersOnLine*, vol. 49, no. 18, pp. 826–831, 2016.
- [39] A. Padoan, G. Scarciotti, and A. Astolfi, "A geometric characterization of the persistence of excitation condition for the solutions of autonomous systems," *IEEE Transactions on Automatic Control*, vol. 62, no. 11, pp. 5666–5677, 2017.
- [40] J. Huang, "Asymptotic tracking and disturbance rejection in uncertain nonlinear systems," *IEEE Transactions on Automatic Control*, vol. 40, no. 6, pp. 1118–1122, 1995.
- [41] V. Adetola, M. Guay, and D. Lehrer, "Adaptive estimation for a class of nonlinearly parameterized dynamical systems," *IEEE Transactions on Automatic Control*, vol. 59, no. 10, pp. 2818–2824, 2014.
- [42] P. Tomei and R. Marino, "Adaptive regulation for minimum phase systems with unknown relative degree and uncertain exosystems," *Automatica*, vol. 147, p. 110678, 2023.
- [43] D. Xu, X. Wang, and Z. Chen, "Output regulation of non-linear output feedback systems with exponential parameter convergence," *Systems & Control Letters*, vol. 88, pp. 81–90, 2016.
- [44] E. Sontag and A. Teel, "Changing supply functions in input/state stable systems," *IEEE Transactions on Automatic Control*, vol. 40, no. 8, pp. 1476–1478, 1995.
- [45] R. Marino and P. Tomei, "Output regulation for linear minimum phase systems with unknown order exosystem," *IEEE Transactions on Automatic Control*, vol. 52, no. 10, pp. 2000–2005, 2007.
- [46] S. Wang and J. Huang, "Cooperative output regulation of linear multi-agent systems subject to an uncertain leader system," *International Journal of Control*, vol. 94, no. 4, pp. 952–960, 2021.
- [47] D. Xu and J. Huang, "Robust adaptive control of a class of nonlinear systems and its applications," *IEEE Transactions on Circuits and Systems I: Regular Papers*, vol. 57, no. 3, pp. 691–702, 2010.
- [48] C. Yue, T. Butsuen, and J. Hedrick, "Alternative control laws for automotive active suspensions," in *American Control Conference*, no. 25, pp. 2373–2378, 1988.

- [49] A. Sferlazza, S. Tarbouriech, and L. Zaccarian, "State observer with round-robin aperiodic sampled measurements with jitter," *Automatica*, vol. 129, p. 109573, 2021.
- [50] Z. Chen and J. Huang, *Stabilization and regulation of nonlinear systems*. Springer, 2015.



Shimin Wang received the B.Sci. degree in Mathematics and Applied Mathematics and M.Eng. degree in Control Science and Control Engineering from Harbin Engineering University, Harbin, China, in 2011 and 2014, respectively. He then received the Ph.D. degree in Mechanical and Automation Engineering from The Chinese University of Hong Kong, Hong Kong, in 2019.

From 2014 to 2015, he was an assistant engineer at the Jiangsu Automation Research Institute, China State Shipbuilding Corporation Limited. From 2019

to 2022, he worked as a Postdoctoral Fellow in the Department of Electrical and Computer Engineering at the University of Alberta, Canada. He was a recipient of the NSERC Postdoctoral Fellowship award in 2022 and is currently a postdoctoral fellow at the Department of Chemical Engineering at Queen's University, Canada.



Martin Guay received the Ph.D. degree from Queen's University, Kingston, ON, Canada, in 1996. He is currently a Professor in the Department of Chemical Engineering at Queen's University. His current research interests include nonlinear control systems, especially extremum-seeking control, non-linear model predictive control, adaptive estimation and control, and geometric control.

He was a recipient of the Syncrude Innovation Award, the D. G. Fisher from the Canadian Society of Chemical Engineers, and the Premier Research

Excellence Award. He is a Senior Editor of IEEE Transactions on Automatic Control and IEEE Control Systems Letters. He is the Editor-in-Chief of the Journal of Process Control. He is/was also an Associate Editor for Automatica, the Canadian Journal of Chemical Engineering, and Nonlinear Analysis: Hybrid Systems.



Zhiyong Chen received the B.E. degree in Automation from the University of Science and Technology of China, Hefei, China, in 2000, and the M.Phil. and Ph.D. degrees in Mechanical and Automation Engineering from the Chinese University of Hong Kong, in 2002 and 2005, respectively. He worked as a Research Associate at the University of Virginia, Charlottesville, VA, USA, from 2005 to 2006. In 2006, he joined the University of Newcastle, Callaghan, NSW, Australia, where he is currently a Professor.

He was also a Changjiang Chair Professor at Central South University, Changsha, China. His research interests include nonlinear systems and control, biological systems, and reinforcement learning. He is/was an Associate Editor of Automatica, IEEE Transactions on Automatic Control, IEEE Transactions on Neural Networks and Learning Systems, and IEEE Transactions on Cybernetics.