Controller Synthesis of Collaborative Signal Temporal Logic Tasks for Multi-Agent Systems via Assume-Guarantee Contracts

Siyuan Liu, Adnane Saoud, and Dimos V. Dimarogonas

Abstract—This paper considers the problem of controller synthesis of signal temporal logic (STL) specifications for largescale multi-agent systems, where the agents are dynamically coupled and subject to collaborative tasks. A compositional framework based on continuous-time assume-guarantee contracts is developed to break the complex and large synthesis problem into subproblems of manageable sizes. We first show how to formulate the collaborative STL tasks as assume-guarantee contracts by leveraging the idea of funnel-based control. The concept of contracts is used to establish our compositionality result, which allows us to guarantee the satisfaction of a global contract by the multi-agent system when all agents satisfy their local contracts. Then, a closed-form continuous-time feedback controller is designed to enforce local contracts over the agents in a distributed manner, which further guarantees the global task satisfaction based on the compositionality result. Finally, the effectiveness of our results is demonstrated by two numerical

Index Terms—Multi-agent systems, signal temporal logics, formal methods, assume-guarantee contracts, distributed control, prescribed performance control.

I. INTRODUCTION

Over the last few decades, multi-agent systems have received increasing attention with a wide range of applications in various areas, including multi-robot systems, social networks, autonomous driving, and smart grids. Revolving around the control of multi-agent systems, extensive research works have been established in the past two decades that deal with tasks such as formation control [1], consensus [2], [3], and coverage [4]; see [5] for an overview.

In recent years, there has been a growing trend in the planning and control of single- and multi-agent systems under more complex high-level specifications expressed as temporal logics. Temporal logics, such as linear temporal logics (LTL) and signal temporal logics (STL), can be used to express complex high-level specifications due to its resemblance to natural language. One potential solution that appeared more recently is the *correct-by-construction synthesis scheme* [6], [7], which is built upon formal methods-based approaches

The work is supported in part by the ERC LEAFHOUND Project, the Swedish Research Council (VR), the Horizon Europe EIC project SymAware (101070802), the funding from Digital Futures, and the Wallenberg AI, Autonomous Systems and Software Program (WASP) funded by the Knut and Alice Wallenberg (KAW) Foundation.

S. Liu and D. Dimarogonas are with the Division of Decision and Control Systems, KTH Royal Institute of Technology, Stockholm, Sweden. Email: {siyliu,dimos}@kth.se

A. Saoud is with the College of Computing, University Mohammed VI Polytechnic, Benguerir, Morocco. Email: adnane.saoud@um6p.ma

to formally verify or synthesize certifiable controllers against rich specifications given by temporal logic formulae. Planning and control of temporal logic formulae are addressed in [8], [9] for single agent and in [10]–[13] for multi-agent systems. However, when encountering large-scale systems, most of the above-mentioned approaches suffer severely from the curse of dimensionality due to their high computational complexity, which limits their applications to systems of moderate size. To tackle this complexity issue, different compositional approaches were developed for the analysis and control of largescale and interconnected systems. The most common types of compositional approaches are based on input-output properties (e.g., small-gain or dissipativity properties) [14]-[19] and assume-guarantee contracts [16], [17], [20]–[26], respectively. Specifically, the notion of assume-guarantee contracts (AGCs) prescribes properties that a component must guarantee under assumptions on the behavior of its environment (or its neighboring agents) [27].

The main goal of this paper is to develop a compositional framework for the controller synthesis of signal temporal logic (STL) formulae on large-scale multi-agent systems. The synthesis of STL properties for control systems has attracted a lot of attention in the last few years. Despite the strong expressivity of STL formulae, the synthesis of control systems under STL specifications is known to be challenging due to its nonlinear, nonconvex, noncausal, and nonsmooth semantics. In [28], the problem of synthesizing STL tasks on discretetime systems is handled using model predictive control (MPC) where space robustness is encoded as mixed-integer linear programs. The results in [29] established a connection between funnel-based control and the robust semantics of STL specifications, based on which continuous-time feedback control laws are derived for multi-agent systems [30], [31]. Barrier function-based approaches are proposed for the collaborative control of STL tasks for multi-agent systems [32].

In this paper, we consider continuous-time and interconnected multi-agent systems under a fragment of STL specifications. In this setting, each agent is subject to a local STL task that may depend on the behavior of other agents, whereas the interconnection of agents is induced by the dynamical couplings between each other. In order to provide a compositional framework to synthesize distributed controllers for a multi-agent system, we first formulate the desired STL formulae as funnel-based control problems, and then introduce assume-guarantee contracts for the agents by leveraging the derived funnels for the STL tasks. Two concepts of contract

satisfaction, i.e., weak satisfaction and uniform strong satisfaction (cf. Definition 3.4) are introduced to establish our compositionality results using assume-guarantee reasoning, i.e., if all agents satisfy their local contracts, then the global contract is satisfied by the multi-agent system. In particular, we show that weak satisfaction of the local contracts is sufficient to deal with multi-agent systems with acyclic interconnection topologies, while uniform strong satisfaction is needed to reason about general interconnection topologies containing cycles. Based on the compositional reasoning, we then present a controller synthesis approach in a distributed manner. In particular, continuous-time closed-form feedback controllers are derived for the agents that ensure the satisfaction of local contracts, thus leading to the satisfaction of global contract by the multi-agent system. To the best of our knowledge, this paper is the first to handle STL specifications on multiagent systems using assume-guarantee contracts. Thanks to the derived closed-form control strategy and the distributed framework, our approach requires very low computational complexity compared to existing results in the literature, which mostly rely on discretizations in state space or time [6], [7].

A preliminary investigation of our results appeared in [33]. Our results here improve and extend those in [33] in the following directions. First, the compositional approach developed in [33] is tailored to interconnected systems without communication or collaboration among the components. Here, we deal with general multi-agent systems with both interconnection and communication topologies to facilitate collaborative tasks. Second, different from the result in [33], we present two compositionally results in the present paper by exploiting the interconnection graph of the multi-agent systems. Finally, a distributed controller design approach is developed here that can handle collaborative STL tasks, while [33] can only deal with non-collaborative ones.

Related work: While AGCs have been extensively used in the computer science community [27], [34], new frameworks of AGCs for dynamical systems with continuous state-variables have been proposed recently in [20], [22] for continuous-time systems, and [17], [35, Chapter 2] for discrete-time systems. In this paper, we follow the same behavioural framework of AGCs for continuous-time systems proposed in [20]. In the following, we provide a comparison with the approach proposed in [20], [22]. A detailed comparison between the framework in [20], the one in [17] and existing approaches from the computer science community [27], [34] can be found in [20, Section 1].

The contribution of the paper is twofold:

• At the level of compositionality rules: The authors in [20] rely on a notion of strong contract satisfaction to provide a compositionality result (i.e., how to go from the satisfaction of local contracts at the component's level to the satisfaction of the global specification for the interconnected system) under the condition of the set of guarantees (of the contracts) being closed. In this paper, we are dealing with STL specifications, which are encoded as AGCs made of open sets of assumptions and guarantees. The non-closedness of the set of guarantees makes the concept of contract satisfaction proposed in [20] not sufficient to establish a compositionality result. For this reason,

in this paper, we introduce the concept of uniform strong contract satisfaction and show how the proposed concept makes it possible to go from the local satisfaction of the contracts at the component's level to the satisfaction of the global STL specification at the interconnected system's level. • At the level of controller synthesis: When the objective is

to synthesize controllers to enforce the satisfaction of AGCs for continuous-time systems, to the best of our knowledge, existing approaches in the literature can only deal with the particular class of invariance AGCs¹ in [22], where the authors used symbolic control techniques to synthesize controllers. In this paper, we present a new approach to synthesize controllers for a more general class of AGCs, where the set of assumptions and guarantees are described by STL formulae, by leveraging tools in the spirit of funnel-based control. Moreover, compared to the results in [30] which use similar funnel-based strategies for the control of STL tasks for multi-agent systems, our proposed control law allows for distinct collaborative STL tasks over the agents, whereas [30] is restricted to identical STL tasks shared by all neighboring agents.

II. PRELIMINARIES AND PROBLEM FORMULATION

Notation: We denote by \mathbb{R} and \mathbb{N} the set of real and nonnegative integers, respectively. These symbols are annotated with subscripts to restrict them in the usual way, e.g., $\mathbb{R}_{>0}$ denotes the positive real numbers. We denote by \mathbb{R}^n an ndimensional Euclidean space and by $\mathbb{R}^{n\times m}$ a space of real matrices with n rows and m columns. We denote by I_n the identity matrix of size n, and by $\mathbf{1}_n = [1, \dots, 1]^\mathsf{T}$ the vector of all ones of size n. We denote by $diag(a_1, \ldots, a_n)$ the diagonal matrix with diagonal elements being a_1, \ldots, a_n . Consider sets S_1, S_2, \ldots, S_n . We denote by $\prod_{i=1}^n S_i$ the Cartesian product of S_1, S_2, \ldots, S_n . For a set K, the cardinality of Kis denoted |K|. For each $j \in \{1, 2, \dots, n\}$, the jth projection on $S = \prod_{i=1}^n S_i$ is the mapping $\operatorname{proj}^j : S \to S_j$ defined by: $\text{proj}^{j}(s_{1}, s_{2}, \dots, s_{j}, \dots, s_{n}) = s_{j} \text{ for all } (s_{1}, s_{2}, \dots, s_{n}) \in$ S. Moreover, we further define $\overline{\mathbf{Proj}}^{j}(S) = S_{j}$ for all $j \in \{1, 2, \dots, n\}.$

A. Signal Temporal Logic (STL)

Signal temporal logic (STL) is a predicate logic based on continuous-time signals, which consists of predicates μ that are obtained by evaluating a continuously differentiable predicate

function
$$\mathcal{P}: \mathbb{R}^n \to \mathbb{R}$$
 as $\mu := \begin{cases} \top & \text{if } \mathcal{P}(x) \geq 0 \\ \bot & \text{if } \mathcal{P}(x) < 0, \end{cases}$ for $x \in \mathbb{R}^n$.

The STL syntax is given by

$$\phi ::= \top \mid \mu \mid \neg \phi \mid \phi_1 \wedge \phi_2 \mid \phi_1 \mathcal{U}_{[a,b]} \phi_2,$$

where ϕ_1 , ϕ_2 are STL formulae, and $\mathcal{U}_{[a,b]}$ denotes the temporal until-operator with time interval [a, b], where $a \leq a$ $b < \infty$. We use $(\mathbf{x}, t) \models \phi$ to denote that the state trajectory $\mathbf{x}: \mathbb{R}_{\geq 0} \to X \subseteq \mathbb{R}^n$ satisfies ϕ at time t. The trajectory $\mathbf{x}: \mathbb{R}_{\geq 0} \to X \subseteq \mathbb{R}^n$ satisfying formula ϕ is denoted by $(\mathbf{x},0) \models \phi$. The semantics of STL [36, Definition 1] can be

¹where the set of assumptions and guarantees of the contract are described by invariants.

recursively given by: $(\mathbf{x},t) \models \mu$ if and only if $\mathcal{P}(\mathbf{x}(t)) \geq 0$, $(\mathbf{x},t) \models \neg \phi$ if and only if $\neg((\mathbf{x},t) \models \phi)$, $(\mathbf{x},t) \models \phi_1 \land \phi_2$ if and only if $(\mathbf{x},t) \models \phi_1 \land (\mathbf{x},t) \models \phi_2$, and $(\mathbf{x},t) \models \phi_1 \mathcal{U}_{[a,b]}\phi_2$ if and only if $\exists t_1 \in [t+a,t+b]$ s.t. $(\mathbf{x},t_1) \models \phi_2 \land \forall t_2 \in [t,t_1]$, $(\mathbf{x},t_2) \models \phi_1$. Note that the disjunction-, eventually-, and always-operator can be derived as $\phi_1 \lor \phi_2 = \neg(\neg \phi_1 \land \neg \phi_2)$, $F_{[a,b]}\phi = \neg \mathcal{U}_{[a,b]}\phi$, and $G_{[a,b]}\phi = \neg F_{[a,b]}\neg \phi$, respectively.

Next, we introduce the robust semantics for STL (referred to as space robustness), which was originally presented in [37, Definition 3]:

$$\begin{split} \rho^{\mu}(\mathbf{x},t) &:= \mathcal{P}(\mathbf{x}(t)) \\ \rho^{-\phi}(\mathbf{x},t) &:= -\rho^{\phi}(\mathbf{x},t) \\ \rho^{\phi_1 \wedge \phi_2}(\mathbf{x},t) &:= \min(\rho^{\phi_1}(\mathbf{x},t), \rho^{\phi_2}(\mathbf{x},t)) \\ \rho^{F_{[a,b]}\phi}(\mathbf{x},t) &:= \max_{t_1 \in [t+a,t+b]} \rho^{\phi}(\mathbf{x},t_1) \\ \rho^{G_{[a,b]}\phi}(\mathbf{x},t) &:= \min_{t_1 \in [t+a,t+b]} \rho^{\phi}(\mathbf{x},t_1) \\ \rho^{F_{[\underline{a},\underline{b}]}G_{[\bar{a},\bar{b}]}\phi}(\mathbf{x},t) &:= \max_{t_1 \in [t+\underline{a},t+\underline{b}]} \min_{t_2 \in [t_1+\bar{a},t_1+\bar{b}]} \rho^{\phi}(\mathbf{x},t_2) \end{split}$$

Note that $(\mathbf{x},t) \models \phi$ if $\rho^{\phi}(\mathbf{x},t) > 0$ holds [38, Proposition 16]. Space robustness determines how robustly a signal \mathbf{x} satisfies the STL formula ϕ . In particular, for two signals $\mathbf{x}_1, \mathbf{x}_2 : \mathbb{R}_{\geq 0} \to X$ satisfying a STL formula ϕ with $\rho^{\phi}(\mathbf{x}_2,t) > \rho^{\phi}(\mathbf{x}_2,t) > 0$, signal \mathbf{x}_2 is said to satisfy ϕ more robustly at time t than \mathbf{x}_1 does. We abuse the notation as $\rho^{\phi}(\mathbf{x}(t)) := \rho^{\phi}(\mathbf{x},t)$ if t is not explicitly contained in $\rho^{\phi}(\mathbf{x},t)$. For instance, $\rho^{\mu}(\mathbf{x}(t)) := \rho^{\mu}(\mathbf{x},t) := \mathcal{P}(\mathbf{x}(t))$ since $\mathcal{P}(x(t))$ does not contain t as an explicit argument. However, t is explicitly contained in $\rho^{\phi}(\mathbf{x},t)$ if temporal operators (eventually, always, or until) are used. Similarly as in [39], throughout the paper, the non-smooth conjunction is approximated by smooth functions as $\rho^{\phi_1 \land \phi_2}(\mathbf{x},t) \approx -\ln(\exp(-\rho^{\phi_1}(\mathbf{x},t)) + \exp(-\rho^{\phi_2}(\mathbf{x},t)))$.

In the remainder of the paper, we will focus on a fragment of STL introduced above. Consider

$$\psi ::= \top \mid \mu \mid \neg \mu \mid \psi_1 \wedge \psi_2, \tag{1}$$

$$\phi ::= G_{[a,b]}\psi \mid F_{[a,b]}\psi \mid F_{[a,b]}G_{[\bar{a},\bar{b}]}\psi, \tag{2}$$

where μ is the predicate, ψ in (2) and ψ_1, ψ_2 in (1) are formulae of class ψ given in (1). We refer to ψ given in (1) as non-temporal formulae, i.e., boolean formulae, while ϕ is referred to as (atomic) temporal formulae due to the use of always- and eventually-operators.

Note that this STL fragment allows us to encode concave temporal tasks, which is a necessary assumption used later for the design of closed-form, continuous feedback controllers (cf. Assumption 4.1). It should be mentioned that by leveraging the results in e.g., [40], it is possible to expand our results to full STL semantics.

B. Multi-agent systems and interconnection typologies

Consider a team of $N \in \mathbb{N}$ agents Σ_i , $i \in I = \{1, ..., N\}$. Each agent Σ_i is a tuple $\Sigma_i = (X_i, U_i, W_i, f_i, g_i, h_i)$, where

• $X_i = \mathbb{R}^{n_i}$, $U_i = \mathbb{R}^{m_i}$ and $W_i = \mathbb{R}^{p_i}$ are the state, external input, and internal input spaces, respectively;

• $f_i: \mathbb{R}^{n_i} \to \mathbb{R}^{n_i}$ is the flow drift, $g_i: \mathbb{R}^{n_i} \to \mathbb{R}^{n_i \times m_i}$ is the external input matrix, and $h_i: \mathbb{R}^{p_i} \to \mathbb{R}^{n_i}$ is the internal input map.

A trajectory of Σ_i is an absolutely continuous map $(\mathbf{x}_i, \mathbf{w}_i)$: $\mathbb{R}_{\geq 0} \to X_i \times W_i$ such that for all $t \geq 0$

$$\dot{\mathbf{x}}_i(t) = f_i(\mathbf{x}_i(t)) + g_i(\mathbf{x}_i(t))\mathbf{u}_i(t) + h_i(\mathbf{w}_i(t)), \quad (3)$$

where $\mathbf{u}_i: \mathbb{R}_{\geq 0} \to U_i$ is the external input trajectory, and $\mathbf{w}_i: \mathbb{R}_{\geq 0} \to W_i$ is the internal input trajectory. Note that $u_i \in U_i$ are "external" inputs served as interfaces for controllers, and $w_i \in W_i$ are termed as "internal" inputs describing the physical interaction between agents which may be unknown to agent Σ_i .

A multi-agent system consisting of $N \in \mathbb{N}$ agents Σ_i is formally defined as follows.

Definition 2.1: (Multi-agent system) Given $N \in \mathbb{N}$ agents Σ_i , $i \in \{1, \ldots, N\}$, as described in (3). A multi-agent system denoted by $\Sigma = \mathcal{I}(\Sigma_1, \ldots, \Sigma_N)$ is a tuple $\Sigma = (X, U, f, g)$ where

- $X = \prod_{i \in I} X_i$ and $U = \prod_{i \in I} U_i$ are the state and external input spaces, respectively;
- $f: \mathbb{R}^n \to \mathbb{R}^n$ is the flow drift and $g: \mathbb{R}^n \to \mathbb{R}^{n \times m}$ is the external input matrix defined as $: f(\mathbf{x}(t)) = [f_1(\mathbf{x}_1(t)) + h_1(\mathbf{w}_1(t)); \dots; f_N(\mathbf{x}_N(t)) + h_N(\mathbf{w}_N(t))],$ $g(\mathbf{x}(t)) = \operatorname{diag}(g_1(\mathbf{x}_1(t)), \dots, g_N(\mathbf{x}_N(t))),$ where $n = \sum_{i \in I} n_i, \ m = \sum_{i \in I} m_i, \ \mathbf{x} = [\mathbf{x}_1; \dots; \mathbf{x}_N], \ \mathbf{w}_i(t) = [\mathbf{x}_{j_1}(t); \dots; \mathbf{x}_{j_{|\mathcal{N}_i^a|}}(t)],$ for all $i \in I$, where \mathcal{N}_i^a denotes the set of agents providing internal inputs to Σ_i .

A trajectory of Σ is an absolutely continuous map $\mathbf{x}: \mathbb{R}_{\geq 0} \to X$ such that for all $t \geq 0$

$$\dot{\mathbf{x}}(t) = f(\mathbf{x}(t)) + g(\mathbf{x}(t))\mathbf{u}(t), \tag{4}$$

where $\mathbf{u} = [\mathbf{u}_1; \dots; \mathbf{u}_N]$ is the external input trajectory.

In this paper, we consider the existence of physical connections in terms of unknown dynamical couplings between agents, captured by $h_i(\mathbf{w}_i)$ as in (3). Therefore, for each agent $i \in I$, the neighboring agents inducing dynamical couplings with agent $i \in I$ are regarded as its adversarial neighbors, denoted by \mathcal{N}_i^a . We denote by a directed graph $\mathcal{G}^a = (I, E^a)$ as the interconnection graph capturing the dynamical couplings among the N agents, where $I = \{1, \dots, N\}$, and $(i,i) \in E^a$, indicate that agent j is an adversarial neighbor which provides internal inputs to agent i. Thus, we formally have $\mathcal{N}_i^a = \{j \in I | (j,i) \in E^a \}$. Given an interconnection graph \mathcal{G}^a , we define $I^{Init} = \{i \in I | \mathcal{N}_i^a = \emptyset\}$ as the set of agents who do not have any adversarial neighbors that impose unknown dynamical couplings on them. Note that in Definition 2.1, the interconnection structure indicates that the internal input \mathbf{w}_i of an agent Σ_i is the stacked state $[\mathbf{x}_{j_1}; \dots; \mathbf{x}_{j_{|\mathcal{N}^a|}}]$ of its adversarial neighbors Σ_j , $j \in \mathcal{N}_i^a$.

In this work, we are interested in the *cycles* in the interconnection graph $\mathcal{G}^a=(I,E^a)$ of multi-agent systems. Note that cycles in a graph are paths that run along the edges in a graph which end where they started without any other vertices being repeated. Formally, a path is a sequence $v_1v_2\ldots v_m$ of nodes in the graph, such that $(v_i,v_{i+1})\in E^a$, $\forall i\in\{1,\ldots,m-1\}$, i.e., every consecutive pair of nodes

is an edge in the graph. A cycle is a path $v_1v_2\ldots v_m$ where $v_m=v_1$ and the vertices v_1,\ldots,v_{m-1} are distinct. A directed acyclic graph (DAG) is a directed graph with no directed cycles [41]. Moreover, we denote by an undirected graph $\mathcal{G}^c=(I,E^c)$ the communication graph among the N agents, where $I=\{1,\ldots,N\},\ (i,j)\in E^c,\ \forall i,j\in I$ are unordered pairs indicating communication links between agents i and j. The existence of a communication link between agents i and j represents that these two agents can actively sense and communicate with each other.

C. Problem statement

Consider a multi-agent system that is subject to a global STL specification $\bar{\phi}$, which is decomposed into local ones. Each agent Σ_i is subject to a STL formula ϕ_i of class ϕ given as in (2). Satisfaction of ϕ_i depends on the behavior of Σ_i and may also depend on the behavior of other agents $I \setminus \{i\}$. We say that ϕ_i depends on Σ_j if the satisfaction of ϕ_i depends on the behavior of Σ_j , $j \in I \setminus \{i\}$, and ϕ_i is called a collaborative STL task in this setting. If ϕ_i only depends on the behavior of Σ_i , ϕ_i is called a non-collaborative STL task.

Example 2.2: Consider a multi-agent system consisting of three agents Σ_i , $i \in \{1, 2, 3\}$. Agent Σ_1 is subject to a collaborative STL task $\phi_1 := G_{[0,10]}(\|\mathbf{x}_1 - \mathbf{x}_2\| \le 3)$, agent Σ_2 is subject to a non-collaborative STL task $\phi_2 := F_{[5,10]}(\|\mathbf{x}_2 - [50,20]^\mathsf{T}\| \le 5)$, and agent Σ_3 is subject to a non-collaborative STL task $\phi_3 := G_{[0,10]}(\|\mathbf{x}_3 - [20,80]^\mathsf{T}\| \le 10)$. Intuitively, ϕ_1 requires agents 1 and 2 to always stay close to each other within time interval [0,10]; ϕ_2 requires agent 2 to eventually move to a region around the goal point [50,20] within time interval [5,10]; ϕ_3 requires agent 3 to always stay around the goal point [20,80] within time interval [0,10].

We now have all the ingredients to provide a formal statement of the problem considered in the paper:

Problem 2.3: Consider a multi-agent system $\Sigma = (X, U, f, g)$ as in Definition 2.1, consisting of N agents Σ_i , $i \in \{1, \dots, N\}$, and given an STL specification $\bar{\phi}$, where $\bar{\phi} = \wedge_{i=1}^N \phi_i$ and ϕ_i are STL tasks of the form in (2). Synthesize local controllers \mathbf{u}_i for agents Σ_i such that Σ satisfies the specification $\bar{\phi}$.

In the remainder of the paper, we first model the task dependencies among the agents as a task dependency graph, and then split the agents into clusters according to the task dependency graph in Section III-A. The concepts of assume-guarantee contracts and contract satisfaction are introduced in Section III-B. Based on these notions of contracts, our main compositionality results are presented in Sections III-C and III-D, which are used to tackle acyclic and cyclic interconnection graphs, respectively. Then, we show that STL tasks can be casted as funnel functions in Section III-F, and then formulated as assume-guarantee contracts in Section III-G. A closed-form continuous-time control law is derived in Section IV to enforce local contracts over agents in a distributed manner.

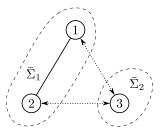


Fig. 1: A multi-agent system with two clusters $I_1 = \{1, 2\}$ and $I_2 = \{3\}$.

III. ASSUME-GUARANTEE CONTRACTS AND COMPOSITIONAL REASONING

In this section, we present a compositional approach based on assume-guarantee contracts, which enables us to reason about the properties of a multi-agent system based on the properties of its components. We will first introduce the new notions of assume-guarantee contracts and contract satisfations for multi-agent systems. Then, two different compositionality results will be presented which are tailored to multi-agent systems with acyclic and cyclic interconnection topologies, respectively.

In the next subsection, we model the dependencies among the agents as a dependency graph. The agents are first split into clusters. The dependency graph will be leveraged in the compositional result using assume-guarantee contracts.

A. Modeling the task dependencies

As mentioned in Subsection II-C, for each agent Σ_i , the STL formula ϕ_i only depends on the behavior of Σ_i but may also depend on the behavior of other agents. To characterize the task dependencies in the multi-agent system, we denote by a directed graph $\mathcal{G}^t = (I, E^t)$ as the task dependency graph, where $I = \{1, \ldots, N\}$, and $(i, j) \in E^t$ if and only if the formula ϕ_i depends on Σ_j . We say that $I' \subseteq I$ is a maximal dependency cluster [42] if for all $i, j \in I'$, i and j are connected², and for all $k \in I \setminus I'$, $i \in I'$, i and k are not connected. Thus, a multi-agent system under $\{\phi_1, \ldots, \phi_N\}$ induces $K \leq N$ maximal dependency clusters $I_k, k \in \bar{I} = \{1, \ldots, K\}$. Note that these clusters are maximal, i.e., there are no task dependencies between different clusters.

Example 3.1: Consider a multi-agent system of three agents as described in Example 2.2 and shown in Fig. 1, with STL tasks $\phi_1 := G_{[0,10]}(\|\mathbf{x}_1 - \mathbf{x}_2\| \leq 3), \ \phi_2 := F_{[5,10]}(\|\mathbf{x}_2 - [50,20]^\mathsf{T}\| \leq 5), \ \text{and} \ \phi_3 := G_{[0,10]}(\|\mathbf{x}_3 - [20,80]^\mathsf{T}\| \leq 10).$ Here, ϕ_1 is a collaborative task depending on agents 1 and 2, ϕ_2 and ϕ_3 are non-collaborative tasks depending on agent 2 and 3, respectively. The task dependency graph of the multiagent system thus induces two maximal dependency clusters $I_1 = \{1,2\}$ and $I_2 = \{3\}$.

In the sequel, we construct a product system that captures the collaborative behavior of all the agents within a cluster.

 2 Here, i and j are said to be connected if there is an *undirected path* i,k_1,\ldots,k_m,j such that: $(i,k_1)\in E^t$ and/or $(k_1,i)\in E^t$ hold; $(k_1,k_2)\in E^t$ and/or $(k_1,k_2)\in E^t$ and/or $(k_m,j)\in E^t$ hold.

The product system for a cluster of agents is formally defined as follows.

Definition 3.2: Consider a cluster of agents Σ_i , $i \in I_k = \{k_1, \ldots, k_{|I_k|}\}$, $k \in \{1, \ldots, K\}$, with each agent as described in (3). The product system for the cluster of agents denoted by $\bar{\Sigma}_k = \mathcal{I}(\Sigma_{k_1}, \ldots, \Sigma_{k_{|I_k|}})$ is a tuple $\bar{\Sigma}_k = (\bar{X}_k, \bar{U}_k, \bar{W}_k, \bar{f}_k, \bar{g}_k, \bar{h}_k)$ where

- $\bar{X}_k = \prod_{i \in I_k} X_i$, $\bar{U}_k = \prod_{i \in I_k} U_i$, and $\bar{W}_k = \prod_{i \in I_k} W_i$ are the state, external input spaces, and internal input spaces, respectively;
- \bar{f}_k is the flow drift, \bar{g}_k is the external input matrix, and \bar{h}_k is the internal input matrix defined as: $\bar{f}_k(\bar{\mathbf{x}}_k(t)) = [f_{k_1}(\mathbf{x}_{k_1}(t)); \dots; f_{k_{|I_k|}}(\mathbf{x}_{k_{|I_k|}}(t))], \\ \bar{g}_k(\bar{\mathbf{x}}_k(t)) = \mathrm{diag}(g_{k_1}(\mathbf{x}_{k_1}(t)), \dots, g_{k_{|I_k|}}(\mathbf{x}_{k_{|I_k|}}(t)), \\ \bar{h}_k(\bar{\mathbf{w}}_k(t)) = [h_{k_1}(\mathbf{w}_{k_1}(t)); \dots; h_{k_{|I_k|}}(\mathbf{w}_{k_{|I_k|}}(t))], \\ \mathrm{where} \ \ \bar{\mathbf{x}}_k = [\mathbf{x}_{k_1}; \dots; \mathbf{x}_{k_{|I_k|}}] \in \mathbb{R}^{\bar{n}_k} \ \ \mathrm{with} \\ \bar{n}_k = n_{k_1} + \dots + n_{k_{|I_k|}}, \ \ \bar{\mathbf{w}}_k = [\mathbf{w}_{k_1}; \dots; \mathbf{w}_{k_{|I_k|}}] \in \mathbb{R}^{\bar{p}_k} \\ \mathrm{with} \ \ \bar{p}_k = p_{k_1} + \dots + p_{k_{|I_k|}}.$

A trajectory of $\bar{\Sigma}_k$ is an absolutely continuous map $(\bar{\mathbf{x}}_k, \bar{\mathbf{w}}_k)$: $\mathbb{R}_{\geq 0} \to \bar{X}_k \times \bar{W}_k$ such that for all $t \geq 0$

$$\dot{\bar{\mathbf{x}}}_k(t) = \bar{f}_k(\bar{\mathbf{x}}_k(t)) + \bar{g}_k(\bar{\mathbf{x}}_k(t))\bar{\mathbf{u}}_k(t) + \bar{h}_k(\bar{\mathbf{w}}_k(t)), \quad (5)$$

where $\bar{\mathbf{u}}_k = [\mathbf{u}_{k_1}; \dots; \mathbf{u}_{k_{|I_k|}}]$. We denote by $\mathcal{N}_i^c = I_k \setminus \{i\}$ the set of *cooperative neighbors* of each agent Σ_i , $i \in I_k$, and the *cooperative internal input* by the stacked state $\mathbf{z}_i(t) = [\mathbf{x}_{j_1}(t); \dots; \mathbf{x}_{j_{|I_k-1|}}(t)]$, with $Z_i = \prod_{j \in \mathcal{N}_i^c} X_j$. We assume for the sake of simplicity that $\mathcal{N}_i^a \cap \mathcal{N}_i^c = \emptyset$.

Note that, since an agent can only belong to one cluster, it can be shown easily that the interconnection of all the clusters forms the same multi-agent system as the interconnection of all the single agents as in Definition 2.1, i.e., $\mathcal{I}(\Sigma_1,\ldots,\Sigma_N)=\mathcal{I}(\bar{\Sigma}_1,\ldots,\bar{\Sigma}_K)$ where $\bar{\Sigma}_k=\mathcal{I}(\Sigma_{k_1},\ldots,\Sigma_{k_{|I_k|}})$ are the clusters in the multi-agent system.

We further define for each cluster $\bar{\Sigma}_k$ the STL formula as $\bar{\phi}_k = \wedge_{i=1}^{I_k} \phi_i$. If the satisfaction of $\bar{\phi}_k$ for each cluster I_k is guaranteed, it holds by definition that the satisfaction of all the individual formulae $\phi_i, i \in I_k$ is guaranteed as well. As defined earlier, the satisfaction of $\bar{\phi}_k$, $k \in \{1, \dots, K\}$, depends on the set of agents $I_k \subseteq I$. Note that we have by the definition of maximal dependency cluster that $I_1 \cup \cdots \cup I_K = I$ and $I_k \cap I_{k'} = \emptyset$ for all $k, k' \in \{1, \dots, K\}$ with $k \neq k'$. Induced by the task dependency graph, the global STL specification can be written as $\bar{\phi} = \bigwedge_{k=1}^{K} \bar{\phi}_k$. Although there are no task dependencies between agents in different clusters I_k and $I_{k'}$, these agents might be dynamically coupled as shown in each agent's dynamics (3) based on the interconnection graph \mathcal{G}^a . Moreover, we assume that the task dependencies are compatible with the communication graph topology of \mathcal{G} as formally stated in the following.

Assumption 3.3: For each ϕ_i depending on agent Σ_j , $j \in I$, agent Σ_i can communicate with Σ_j , i.e., we have $\mathcal{G}^t \subseteq \mathcal{G}^c$ with $(i,j) \in E^t \Longrightarrow (i,j) \in E^c$.

As mentioned in Subsection II-B, we defined the *inter-connection graph* $\mathcal{G}^a=(I,E^a)$ for the multi-agent system with each agent Σ_i being a vertex in the graph. Fur future use, we further denote by a directed graph $\bar{\mathcal{G}}^a=(\bar{I},\bar{E}^a)$ as the *cluster interconnection graph* capturing the dynamical



Fig. 2: An illustration of weak and strong satisfaction of a contract. Top: trajectories of the internal inputs w_i . Bottom: trajectories of the state x_i .

couplings among the K clusters in the multi-agent system, where $\bar{I} = \{1, \ldots, K\}$, and $(j, i) \in \bar{E}^a$ indicate that cluster I_j provides internal inputs to cluster I_i , i.e., $\exists j_l \in I_j, i_{l'} \in I_i$ such that $(j_l, i_{l'}) \in E^a$.

B. Assume-guarantee contracts for multi-agent systems

In this subsection, we introduce a notion of continuous-time assume-guarantee contracts to establish our compositional framework. A new concept of contract satisfaction is defined which is tailored to the funnel-based formulation of STL specifications as discussed in Subsection III-F.

Definition 3.4: (Assume-guarantee contracts) Consider an agent $\Sigma_i = (X_i, U_i, W_i, f_i, g_i, h_i)$, and the cluster $\bar{\Sigma}_k$ that Σ_i belongs to as in Definition 3.2. An assume-guarantee contract for Σ_i is a tuple $C_i = (A_i^a, G_i)$ where

- $A_i^a: \mathbb{R}_{\geq 0} \to W_i = \prod_{j \in \mathcal{N}_i^a} X_j$ is a set of assumptions on the adversarial internal input trajectories, i.e., the state trajectories of its adversarial neighboring agents;
- $G_i: \mathbb{R}_{\geq 0} \to \bar{X}_k = X_{k_1} \times \ldots \times X_i \times \ldots \times X_{I_k}$ is a set of guarantees on the state trajectories and cooperative internal input trajectories.

We say that Σ_i (weakly) satisfies C_i , denoted by $\Sigma_i \models C_i$, if for any trajectory $(\mathbf{x}_i, \mathbf{w}_i) : \mathbb{R}_{\geq 0} \to X_i \times W_i$ of Σ_i , the following holds: for all $t \in \mathbb{R}_{\geq 0}$, if $\mathbf{w}_i(s) \in A_i^a(s)$ for all $s \in [0, t]$, then we have $(\mathbf{x}_i(s), \mathbf{z}_i(s)) \in G_i(s)^3$ for all $s \in [0, t]$.

We say that Σ_i uniformly strongly satisfies C_i , denoted by $\Sigma_i \models_{us} C_i$, if for any trajectory $(\mathbf{x}_i, \mathbf{w}_i) : \mathbb{R}_{\geq 0} \to X_i \times W_i$ of Σ_i , the following holds: there exists $\delta_i > 0$ such that for all $t \in \mathbb{R}_{\geq 0}$, if $\mathbf{w}_i(s) \in A_i^a(s)$ for all $s \in [0, t]$, then we have $(\mathbf{x}_i(s), \mathbf{z}_i(s)) \in G_i(s)$ for all $s \in [0, t + \delta_i]$.

Note that $\Sigma_i \models_{us} C_i$ implies $\Sigma_i \models C_i$. An illustration of weak and strong satisfaction of a contract is depicted in Fig. 2.

As it can be seen in the above definition, the set of guarantees G_i for each agent Σ_i is on both the state trajectories

³From here on, we slightly abuse the notation by denoting $(\mathbf{x}_i(s), \mathbf{z}_i(s))$ as the stacked vector $[\mathbf{x}_{j_1}(s); \ldots; \mathbf{x}_{j_{|I_{k_i}|}}(s)] \in \bar{X}_k$ for the sake of brevity.

of Σ_i and the cooperative internal input trajectories, i.e., the state trajectories of its cooperative neighbors $\Sigma_j, j \in \mathcal{N}_i^c$. For later use, let us define $\overline{\mathbf{Proj}}^i(G_i(t)) := \{x_i \in X_i | \exists x_{k_j} \in X_{k_j}, \forall k_j \in I_k, \text{s.t. } [x_{k_1}; \ldots; x_i; \ldots; x_{k_|I_k}] \in G_i(t)\}.$

It should be mentioned that multi-agent systems have no assumptions on internal inputs since they have trivial null internal input sets as in Definition 2.1. Hence, an AGC for a multi-agent system $\Sigma = \mathcal{I}(\Sigma_1, \dots, \Sigma_N)$ will be denoted by $\mathcal{C} = (\emptyset, G)$ with $G \subseteq X$. The concept of contract satisfaction by a multi-agent system Σ is similar to those for the single agents by removing the conditions on internal inputs:

We say that Σ (*weakly*) satisfies \mathcal{C} , denoted by $\Sigma \models \mathcal{C}$, if for any trajectory $\mathbf{x}: \mathbb{R}_{\geq 0} \to X$ of Σ , and for all $s \in \mathbb{R}_{\geq 0}$, we have $\mathbf{x}(s) \in G(s)$.

Similarly, we can define assume-guarantee contracts for clusters of agents in the multi-agent system.

Definition 3.5: Consider a cluster of agents $\bar{\Sigma}_k = (\bar{X}_k, \bar{U}_k, \bar{W}_k, \bar{f}_k, \bar{g}_k, \bar{h}_k)$ as in Definition 3.2. An assume-guarantee contract for the cluster can be defined as $\bar{\mathcal{C}}_k = (\bar{A}_k^a, \bar{G}_k)$, where $\bar{A}_k^a : \mathbb{R}_{\geq 0} \to W_i = \prod_{i \in I_k} W_i$ and $\bar{G}_k : \mathbb{R}_{>0} \to \bar{X}_k$.

The concept of contract satisfaction by the clusters can be defined similarly as in Definition 3.4 and is provided in the Appendix in Definition A.1.

The following proposition will be used to show the main compositionality result of this section.

Proposition 3.6: Consider a cluster of agents $\bar{\Sigma}_k = \mathcal{I}(\Sigma_{k_1}, \dots, \Sigma_{k_{|I_k|}})$, where each agent is associated with a local assume-guarantee contract $C_i = (A_i^a, G_i)$, $i \in I_k$. Consider the assume-guarantee contract $\bar{\mathcal{C}}_k = (\bar{A}_k^a, \bar{G}_k)$ for the cluster $\bar{\Sigma}_k$, as in Definition 3.5 constructed from the local assume-guarantee contracts \mathcal{C}_i , $i \in I_k$ as follows: $\bar{A}_k^a = \prod_{i \in I_k} A_i^a$ and $\bar{G}_k = \bigcap_{i \in I_k} G_i$. Then, we have $\bar{\Sigma}_k \models \bar{\mathcal{C}}_k$ if $\Sigma_i \models \mathcal{C}_i$ for all $i \in I_k$; $\bar{\Sigma}_k \models_{us} \bar{\mathcal{C}}_k$ if $\Sigma_i \models_{us} \mathcal{C}_i$ for all $i \in I_k$.

Proof: The proof can be found in the appendix.

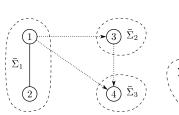
In the following subsections, we present our main compositionality results by providing conditions under which one can go from the satisfaction of local contracts at the agent's level to the satisfaction of a global contract for the multi-agent system.

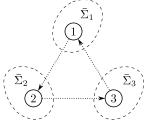
C. Compositional reasoning for acyclic interconnections

In this subsection, we first present the compositionality result for multi-agent systems with *acyclic interconnections* among the clusters, i.e., the cluster interconnection graph is a directed acyclic graph (DAG).

Theorem 3.7: Consider a multi-agent system $\Sigma = \mathcal{I}(\Sigma_1,\ldots,\Sigma_N)$ as in Definition 2.1 consisting of K clusters induced by the task dependency graph. Assume that the cluster interconnection graph $\bar{\mathcal{G}}^a = (\bar{I},\bar{E}^a)$ is a directed acyclic graph. Suppose each agent Σ_i is associated with a contract $\mathcal{C}_i = (A_i^a,G_i)$. Let $\mathcal{C} = (\emptyset,G) = (\emptyset,\prod_{k\in\bar{I}}\bar{G}_k)$ be the corresponding contract for Σ , with $\bar{G}_k = \cap_{i\in I_k}G_i$, $k\in\bar{I}$. Assume the following conditions hold:

- (i) for all $i \in I$, $\Sigma_i \models C_i$;
- (ii) for all $i \in I$, $\prod_{j \in \mathcal{N}_i^a} \overline{\mathbf{Proj}}^j(G_j(t)) \subseteq A_i^a(t)$ for all $t \in \mathbb{R}_{\geq 0}$.





- (a) Acyclic cluster interconnection graph.
- (b) Cyclic cluster interconnection graph.

Fig. 3: An illustration of a multi-agent system with acyclic or cyclic cluster interconnection graphs. The solid lines indicate the communication links between agents, and the dotted lines with arrows indicate the dynamical couplings between clusters.

Then, $\Sigma \models \mathcal{C}$.

Proof: The proof can be found in the appendix.

The above theorem provides us a compositionality result for multi-agent systems with acyclic cluster interconnection graphs via assume-guarantee contracts. However, we should mention that weak satisfaction is generally insufficient to reason about general networks with an interconnection graph containing cycles. Interested readers are referred to [20, Example 6] for a counter-example. A more general result is presented in the next subsection which allows us to deal with cyclic interconnections. An illustration of multi-agent systems with acyclic and cyclic cluster interconnection graphs is depicted in Fig. 3.

D. Compositional reasoning for cyclic interconnections

Next, we present a compositionality result on multi-agent systems with possibly *cyclic interconnections* between the clusters.

Theorem 3.8: Consider a multi-agent system $\Sigma = \mathcal{I}(\Sigma_1, \dots, \Sigma_N)$ as in Definition 2.1 consisting of K clusters induced by the task dependency graph. Suppose each agent Σ_i is associated with a contract $C_i = (A_i^a, G_i)$. Let $C = (\emptyset, G) = (\emptyset, \prod_{k \in \bar{I}} \bar{G}_k)$ be the corresponding contract for Σ , with $\bar{G}_k = \bigcap_{i \in I_k} G_i$, $k \in \bar{I}$. Assume the following conditions hold:

- (i) for all $i \in I$, for any trajectory $(\mathbf{x}_i, \mathbf{w}_i) : \mathbb{R}_{\geq 0} \to X_i \times W_i$ of Σ_i , $\mathbf{x}_i(0) \in \overline{\mathbf{Proj}}^i(G_i(0))$;
- (ii) for all $i \in I$, $\Sigma_i \models_{us} C_i$;
- (iii) for all $i \in I$, $\prod_{j \in \mathcal{N}_i^a} \overline{\mathbf{Proj}}^j(G_j(t)) \subseteq A_i^a(t)$ for all $t \in \mathbb{R}_{\geq 0}$.

Then, $\Sigma \models \mathcal{C}$.

Proof: The proof can be found in the appendix.

The above theorem presents a compositionality result that works for multi-agent systems with both acyclic and cyclic cluster interconnection graphs due to the fact that $\Sigma_i \models_{us} C_i$ implies $\Sigma_i \models C_i$.

Remark 3.9: It is important to note that while in the definition of the strong contract satisfaction in [20] the parameter δ may depend on time, our definition of assume-guarantee contracts requires a uniform δ for all time. The reason for this choice is that the uniformity of δ is critical in our

compositional reasoning, since we do not require the set of guarantees to be closed as in [20]. See [20, Example 9] for an example, showing that the compositionality result does not hold using the concept of strong satisfaction when the set of guarantees of the contract is open. Indeed, as it will be shown in the next section, the set of guarantees of the considered contracts are open and one will fail to provide a compositionality result based on the classical (non-uniform) notion of strong satisfaction in [20].

E. From weak to strong satisfaction of contacts

Now, we provide an important result in Proposition 3.11 to be used to prove the main theorem in next section, which shows how to go from *weak* to *uniform strong satisfaction* of AGCs by relaxing the assumptions. The following notion of ε -closeness of trajectories is needed to measure the distance between continuous-time trajectories.

Definition 3.10: ([43], ε -closeness of trajectories) Let $Z \subseteq \mathbb{R}^n$. Consider $\varepsilon > 0$ and two continuous-time trajectories $z_1 : \mathbb{R}_{\geq 0} \to Z$ and $z_2 : \mathbb{R}_{\geq 0} \to Z$. Trajectory z_2 is said to be ε -close to z_1 , if for all $t_1 \in \mathbb{R}_{\geq 0}$, there exists $t_2 \in \mathbb{R}_{\geq 0}$ such that $|t_1 - t_2| \leq \varepsilon$ and $||z_1(t_1) - z_2(t_2)|| \leq \varepsilon$. We define the ε -expansion of z_1 by : $\mathcal{B}_{\varepsilon}(z_1) = \{z' : \mathbb{R}_{\geq 0} \to Z\}$, $\mathcal{B}_{\varepsilon}(A) = \bigcup_{z \in A} \mathcal{B}_{\varepsilon}(z)$.

Now, we introduce the following proposition which will be used later to prove our main theorem.

Proposition 3.11: (From weak to uniformly strong satisfaction of AGCs) Consider an agent $\Sigma_i = (X_i, U_i, W_i, f_i, g_i, h_i)$ associated with a local AGC $\mathcal{C}_i = (A_i^a, G_i)$. If trajectories of Σ_i are uniformly continuous and if there exists an $\varepsilon > 0$ such that $\Sigma_i \models \mathcal{C}_i^\varepsilon$ with $\mathcal{C}_i^\varepsilon = (\mathcal{B}_\varepsilon(A_i^a), G_i)$, then $\Sigma_i \models_{us} \mathcal{C}_i$.

Proof: The proof can be found in the appendix.

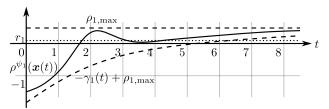
In the next subsection, we show how to cast STL formulae into time-varying funnel functions which will be leveraged later to design continuous-time assume-guarantee contracts.

F. Casting STL as funnel functions

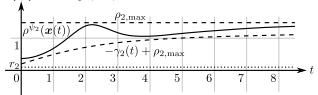
In this work, each agent in the multi-agent system is subject to an STL task ϕ_i which does not only depend on the behavior of agent Σ_i , but also on other agents Σ_j , $j \in I$. Let us denote by $I_{\phi_i} = \{i_1, \ldots, i_{|P_i|}\}$ the set of agents that are involved in ϕ_i , where P_i indicates the total number of agents that are involved in ϕ_i . We further define $\mathbf{x}_{\phi_i}(t) = [\mathbf{x}_{i_1}(t); \ldots; \mathbf{x}_{i_{|P_i|}}(t)] \in \mathbb{R}^{n_{P_i}}$, where $n_{P_i} := n_{i_1} + \ldots + n_{i_{|P_i|}}$.

In order to formulate the STL tasks as assume-guarantee contracts, we first show in this subsection how to cast STL formulae into funnel functions. Note that the idea of casting STL as funnel functions was originally proposed in [29].

First, let us define a funnel function $\gamma_i(t) = (\gamma_i^0 - \gamma_i^\infty) \exp(-l_i t) + \gamma_i^\infty$, where $l_i, t \in \mathbb{R}_{\geq 0}$, $\gamma_i^0, \gamma_i^\infty \in \mathbb{R}_{> 0}$ with $\gamma_i^0 \geq \gamma_i^\infty$. Consider the robust semantics of STL introduced in Subsection II-A. For each agent with STL specification ϕ_i in (2) with the corresponding non-temporal formula ψ_i inside the F, G, FG operators as in (2), we can achieve $0 < r_i \leq \rho_i^{\phi_i}(\mathbf{x}_{\phi_i}, 0) \leq \rho_i^{max}$ by prescribing a temporal



(a) Funnel $(-\gamma_1(t) + \rho_1^{max}, \rho_1^{max})$ (dashed lines) for $\phi_1 := F_{[0,8]}\psi_1$, s.t. $\rho_1^{\phi_1}(\mathbf{x}, 0) \ge r_1$ with $r_1 = 0.1$ (dotted line).



(b) Funnel $(-\gamma_2(t) + \rho_2^{max}, \rho_2^{max})$ (dashed lines) for $\phi_2 := G_{[0.8]}\psi_2$, s.t. $\rho_2^{\phi_2}(\mathbf{x}, 0) \ge r_2$ with $r_2 = 0.1$ (dotted line).

Fig. 4: Funnels for STL formulae.

behavior to $\rho_i^{\psi_i}(\mathbf{x}_{\phi_i}(t))$ through a properly designed function γ_i and parameter ρ_i^{max} , and the funnel

$$-\gamma_{i}(t) + \rho_{i}^{max} < \rho_{i}^{\psi_{i}}(\mathbf{x}_{\phi_{i}}(t)) < \rho_{i}^{max}$$

$$\iff -\gamma_{i}(t) < \rho_{i}^{\psi_{i}}(\mathbf{x}_{\phi_{i}}(t)) - \rho_{i}^{max} < 0.$$
(6)

Note that functions $\gamma_i: \mathbb{R}_{\geq 0} \to \mathbb{R}_{>0}$, $i \in \{1,\ldots,N\}$, are positive, continuously differentiable, bounded, and non-increasing [44]. The design of γ_i and ρ_i^{max} that leads to the satisfaction of $0 < r_i \le \rho_i^{\phi_i}(\mathbf{x}_{\phi_i},0) \le \rho_i^{max}$ through (6) will be discussed in Remark 4.6 in Section IV-A.

To better illustrate the satisfaction of STL tasks using funnel-based strategy, we provide the next example with more intuitions.

Example 3.12: Consider STL formulae $\phi_1:=F_{[0,8]}\psi_1$ and $\phi_2:=G_{[0,8]}\psi_2$ with $\psi_1=\mu_1$ and $\psi_2=\mu_2$, where μ_1 and μ_2 are associated with predicate functions $\mathcal{P}_1(\mathbf{x})=\mathcal{P}_2(\mathbf{x})=\mathbf{x}$. Figs. 4a and 4b show the funnel in (6) prescribing a desired temporal behavior to satisfy ϕ_1 and ϕ_2 , respectively. Specifically, it can be seen that $\rho_1^{\psi_1}(\mathbf{x}(t))\in (-\gamma_1(t)+\rho_1^{max},\rho_1^{max})$ and $\rho_2^{\psi_1}(\mathbf{x}(t))\in (-\gamma_2(t)+\rho_2^{max},\rho_2^{max})$ for all $t\in\mathbb{R}_{\geq 0}$ as in Fig. 4. This shows that (6) is satisfied for all $t\in\mathbb{R}_{\geq 0}$. Then, the connection between atomic formulae $\rho_i^{\psi_i}(\mathbf{x}(t))$ and temporal formulae $\rho_i^{\phi_i}(\mathbf{x},0)$, is made by the choice of $\gamma_1,\gamma_2,\rho_1^{max}$, and ρ_2^{max} . For example, the lower funnel $-\gamma_1(t)+\rho_1^{max}$ in Fig. 4a ensures that $\rho_1^{\psi_1}(\mathbf{x}(t))\geq r_1=0.1$ for all $t\geq 6$, which guarantees that the STL task ϕ_1 is robustly satisfied by $\rho_1^{\phi_1}(\mathbf{x},0)\geq r_1$.

In the sequel, STL tasks will be formulated as contracts by leveraging the above-presented funnel-based framework. We will then design local controllers enforcing the local contracts over the agents (cf. Section IV, Theorem 4.5).

G. From STL tasks to assume-guarantee contracts

The objective of the paper is to synthesize local controllers \mathbf{u}_i , for agents Σ_i to achieve the global STL specification ϕ , where $\phi = \wedge_{i=1}^N \phi_i$ and ϕ_i is the STL task of Σ_i . Hence, in view of the interconnection between the agents and the distributed nature of the local controllers, one has to make some

assumptions on the behaviour of the neighbouring components while synthesizing the local controllers. This property can be formalized in terms of contracts, where the contract should reflect the fact that the objective is to ensure that agent Σ_i satisfies "the guarantee" ϕ_i under "the assumption" that: each of the adversarial neighboring agents Σ_i , satisfies its local task $\phi_i, j \in \mathcal{N}_i^a$. In this context, and using the concept of funnel function to cast the STL tasks as presented in Section III-F, a natural assignment of the local assume-guarantee contract $C_i = (A_i^a, G_i)$ for the agents Σ_i , can be defined formally as

- $A_i^a = \prod_{j \in \mathcal{N}^a} \{ \mathbf{x}_j : \mathbb{R}_{\geq 0} \rightarrow X_j \mid -\gamma_j(t) + \rho_j^{max} < 0 \}$
- $\rho_{j}^{\psi_{j}}(\mathbf{x}_{\phi_{j}}(t)) < \rho_{j}^{max}, \forall t \in \mathbb{R}_{\geq 0}\};$ $\bullet \ G_{i} = \{(\mathbf{x}_{i}, \mathbf{z}_{i}) : \mathbb{R}_{\geq 0} \rightarrow X_{i} \times Z_{i} \mid -\gamma_{i}(t) + \rho_{i}^{max} < \rho_{i}^{\psi_{i}}(\mathbf{x}_{\phi_{i}}(t)) < \rho_{i}^{max}, \forall t \in \mathbb{R}_{\geq 0}\};$

where $-\gamma$, ρ^{ψ} , ρ^{max} are the functions discussed in Subsection III-F corresponding to their STL tasks.

Once the specification ϕ is decomposed into local contracts⁴ and in view of Theorems 3.7 and 3.8, Problem 2.3 can be solved by considering local control problems for each agent Σ_i . These control problems can be solved in a distributed manner and are formally defined as follows:

Problem 3.13: Given an agent $\Sigma_i = (X_i, U_i, W_i, f_i, g_i, h_i)$ associated with an assume-guarantee contract $C_i = (A_i^a, G_i)$, where A_i^a , and G_i are given by STL formulae by means of funnel functions, synthesize a local controller $\mathbf{u}_i: X_k \times$ $\mathbb{R}_{\geq 0} \to U_i$ such that $\Sigma_i \models_{us} \mathcal{C}_i$.

IV. DISTRIBUTED CONTROLLER DESIGN

In this section, we first provide a solution to Problem 3.13 by designing controllers ensuring that local contracts for agents are uniformly strongly satisfied. Then, we show that based on our compositionality result proposed in the last section, the global STL task for the network is satisfied by applying the derived local controllers to agents individually.

First, we utilize the idea of funnel-based control (a.k.a prescribed performance control) [44] in order to enforce the satisfaction of local contracts by prescribing certain transient behavior of the funnels that constrain the closed-loop trajectories of the agents.

A. Local controller design

As discussed in Subsection III-F, one can enforce STL tasks via funnel-based strategy by prescribing the transient behavior of $\rho_i^{\psi_i}(\mathbf{x}_{\phi_i}(t))$ within the predefined region in

$$-\gamma_i(t) < \rho_i^{\psi_i}(\mathbf{x}_{\phi_i}(t)) - \rho_i^{max} < 0, \tag{7}$$

where ψ_i is the corresponding non-temporal formula inside the F, G, FG operators as in (2). In order to leverage the idea of funnel-based control to achieve this, an error term is first defined for each $\rho_i^{\psi_i}(\mathbf{x}_{\phi_i}(t))$ as $e_i(\mathbf{x}_{\phi_i}(t)) =$

⁴Note that the decomposition of a global STL formula is out of the scope of this paper. In this paper, we use a natural decomposition of the specification, where the assumptions of a component coincide with the guarantees of its neighbours. However, given a global STL for an interconnected system, one can utilize existing methods provided in recent literature, e.g., [45], to decompose the global STL task into local ones.

 $\rho_i^{\psi_i}(\mathbf{x}_{\phi_i}(t)) - \rho_i^{max}$. We can then obtain the modulated error as $\hat{e}_i(\mathbf{x}_{\phi_i},t) = \frac{e_i(\mathbf{x}_{\phi_i}(t))}{\gamma_i(t)}$ and the prescribed performance region $\hat{\mathcal{D}}_i := (-1,0)$. The transformed error is then defined as

$$\epsilon_i(\mathbf{x}_{\phi_i}, t) := T_i(\hat{e}_i(\mathbf{x}_{\phi_i}, t)) = \ln(-\frac{\hat{e}_i(\mathbf{x}_{\phi_i}, t) + 1}{\hat{e}_i(\mathbf{x}_{\phi_i}, t)}). \tag{8}$$

The basic idea of funnel-based control is to derive a control policy such that $\epsilon_i(\mathbf{x}_{\phi_i}, t)$ is rendered bounded, which implies the satisfaction of (7). A more detailed description of the funnel-based strategy is provided in the Appendix A.

We make the following two assumptions on functions $ho_i^{\psi_i}$ for formulae ψ_i , which are required for the local controller design in the main result of this section.

Assumption 4.1: Each formula within class ψ as in (1) has the following properties: (i) $\rho_i^{\psi_i}: \mathbb{R}^{n_i} \to \mathbb{R}$ is concave and (ii) the formula is well-posed in the sense that for all $C \in \mathbb{R}$ there exists $\bar{C} \geq 0$ such that for all $\mathbf{x}_{\phi_i} \in \mathbb{R}^{n_{P_i}}$ with $\rho_i^{\psi_i}(\mathbf{x}_{\phi_i}) \geq C$, one has $\|\mathbf{x}_{\phi_i}\| \leq \bar{C} < \infty$.

Define the global maximum of $ho_i^{\psi_i}(\mathbf{x}_{\phi_i})$ as ho_i^{opt} $\sup_{\mathbf{x}_{\phi_i} \in \mathbb{R}^{n_{P_i}}} \rho_i^{\psi_i}(\mathbf{x}_{\phi_i}).$

Assumption 4.2: The global maximum of $\rho_i^{\psi_i}(\mathbf{x}_{\phi_i})$ is positive, and $\frac{\partial \rho_i^{\psi_i}(\mathbf{x}_{\phi_i})}{\partial \mathbf{x}_i}$ is a non-zero vector. Note that the above assumption implies that ψ_i and hence ϕ_i

is locally feasible. The assumption on $\frac{\partial \rho_i^{\psi_i}(\mathbf{x}_{\phi_i})}{\partial \mathbf{x}_i}$ being a nonzero vector is used to avoid local optima which can cause infeasibility issues. One can design proper funnel parameters such that the local optima are avoided.

The following assumptions are required on agents and the task dependency graphs of multi-agent systems in order to design controllers enforcing local contracts.

Assumption 4.3: Consider agent Σ_i as in (3). The functions $f_i: \mathbb{R}^{n_i} \to \mathbb{R}^{n_i}, g_i: \mathbb{R}^{n_i} \to \mathbb{R}^{n_i \times m_i}, \text{ and } h_i: \mathbb{R}^{p_i} \to \mathbb{R}^{n_i}$ are locally Lipschitz continuous, and $q_i(\mathbf{x}_i)q_i(\mathbf{x}_i)^{\top}$ is positive definite for all $\mathbf{x}_i \in \mathbb{R}^{n_i}$.

Assumption 4.4: The task dependency graph $\mathcal{G}^t = (I, E^t)$ of the multi-agent system is a directed acyclic graph.

Now, we are ready to present the main result of this section solving Problem 3.13 for the local controller design.

Theorem 4.5: Consider an agent Σ_i as in (3) belonging to cluster $\bar{\Sigma}_k$ and satisfying Assumption 4.3. Given that Σ_i is subject to STL task ϕ_i , and is associated with its local assumeguarantee contract $C_i = (A_i^a, G_i)$, where

- $A_i^a = \prod_{j \in \mathcal{N}_i^a} \{ \mathbf{x}_j : \mathbb{R}_{\geq 0} \rightarrow X_j \mid -\gamma_j(t) + \rho_j^{max} < 0 \}$
- $\rho_{j}^{\psi_{j}}(\mathbf{x}_{\phi_{j}}(t)) < \rho_{j}^{max}, \forall t \in \mathbb{R}_{\geq 0}\};$ $\bullet G_{i} = \{(\mathbf{x}_{i}, \mathbf{z}_{i}) : \mathbb{R}_{\geq 0} \to X_{i} \times Z_{i} \mid -\gamma_{i}(t) + \rho_{i}^{max} < \rho_{i}^{\psi_{i}}(\mathbf{x}_{\phi_{i}}(t)) < \rho_{i}^{max}, \forall t \in \mathbb{R}_{\geq 0}\};$

where ψ_i is an atomic formula as in (1) satisfying Assumptions 4.1-4.2. Assume $-\gamma_i(0) + \rho_i^{max} < \rho_i^{\psi_i}(\mathbf{x}_{\phi_i}(0)) < \rho_i^{max} < \rho_i^{opt}$, for all $i \in I_k$. If Assumption 4.4 holds, and all agents Σ_i in the cluster apply the controller

$$\mathbf{u}_{i}(\bar{\mathbf{x}}_{k}, t) = -g_{i}^{\top}(\mathbf{x}_{i}) \sum_{j \in I_{k}} \left(\frac{\partial \rho_{j}^{\psi_{j}}(\mathbf{x}_{\phi_{j}})}{\partial \mathbf{x}_{i}} \mathcal{J}_{j}(\hat{e}_{j}, t) \epsilon_{j}(\mathbf{x}_{\phi_{j}}, t) \right), (9)$$

then we have $\Sigma_i \models_{us} C_i$ for all $i \in I_k$.

Proof: The proof can be found in the appendix.

Remark 4.6: (Funnel design) Remark that the connection between atomic formulae $\rho_i^{\psi_i}(\mathbf{x}_{\phi_i}(t))$ and temporal formulae $\rho_i^{\phi_i}(\mathbf{x}_{\phi_i},0)$ is made by γ_i and ρ_i^{max} as in (6), which need to be designed as instructed in [29]. Specifically, if Assumption 4.2 holds, select

$$t_{i}^{*} \in \begin{cases} a_{i} & \text{if } \phi_{i} = G_{[a_{i},b_{i}]}\psi_{i} \\ [a_{i},b_{i}] & \text{if } \phi_{i} = F_{[a_{i},b_{i}]}\psi_{i} \\ [\underline{a}_{i} + \bar{a}_{i},\underline{b}_{i} + \bar{a}_{i}] & \text{if } \phi_{i} = F_{[\underline{a}_{i},\underline{b}_{i}]}G_{[\bar{a}_{i},\bar{b}_{i}]}\psi_{i} \end{cases}$$

$$\rho_{i}^{\max} \in \left(\max(0,\rho_{i}^{\psi_{i}}(\mathbf{x}_{\phi_{i}}(0))),\rho_{i}^{\text{opt}}\right)$$

$$(11)$$

$$\rho_i^{\max} \in \left(\max(0, \rho_i^{\psi_i}(\mathbf{x}_{\phi_i}(0))), \rho_i^{\text{opt}}\right) \tag{11}$$

$$r_i \in (0, \rho_i^{\max}) \tag{12}$$

$$\gamma_i^0 \in \begin{cases} (\rho_i^{\max} - \rho_i^{\psi_i}(\mathbf{x}_{\phi_i}(0)), \infty) & \text{if } t_i^* > 0\\ (\rho_i^{\max} - \rho_i^{\psi_i}(\mathbf{x}_{\phi_i}(0)), \rho_i^{\max} - r_i] & \text{else} \end{cases}$$
(13)

$$\gamma_i^{\infty} \in \left(0, \min(\gamma_i^0, \rho_i^{\max} - r_i)\right] \tag{14}$$

$$\gamma_{i}^{\infty} \in \left(0, \min(\gamma_{i}^{0}, \rho_{i}^{\max} - r_{i})\right]$$

$$l_{i} \in \begin{cases} \mathbb{R}_{\geq 0} & \text{if } -\gamma_{i}^{0} + \rho_{i}^{\max} \geq r_{i} \\ \frac{-\ln\left(\frac{r_{i} + \gamma_{i}^{\infty} - \rho_{i}^{\max}}{-\gamma_{i}^{0} + \gamma_{i}^{\infty}}\right)}{t_{i}^{*}} & \text{else.} \end{cases}$$

$$(14)$$

With γ_i and ρ_i^{max} chosen properly (as shown above), one can achieve $0 < r_i \le \rho_i^{\phi_i}(\mathbf{x}_{\phi_i}, 0) \le \rho_i^{max}$ by prescribing a temporal behavior to $\rho_i^{\psi_i}(\mathbf{x}_{\phi_i}(t))$ as in the set of guarantees G_i in Theorem 4.5, i.e., $-\gamma_i(t) + \rho_i^{max} < \rho_i^{\psi_i}(\mathbf{x}_{\phi_i}(t)) < \rho_i^{max}$ for all t > 0.

B. Global task satisfaction

Here, we show that by applying the local controllers to the agents, the global STL task for the multi-agent system is also satisfied based on our compositionality result.

Corollary 4.7: Consider a multi-agent system Σ = $\mathcal{I}(\Sigma_1,\ldots,\Sigma_N)$ as in Definition 2.1 consisting of K clusters induced by the task dependency graph. Suppose each agent Σ_i is associated with a contract $C_i = (A_i^a, G_i)$, and each cluster of agents is associated with a contract $\bar{\mathcal{C}}_k = (\bar{A}_k^a, \bar{G}_k)$ as in Definition 3.5. If we apply the controllers as in (9) to agents Σ_i , then we get $\Sigma \models \mathcal{C} = (\emptyset, \prod_{k \in \bar{I}} \bar{G}_k)$. This means that the control objective in Problem 2.3 is achieved, i.e., system Σ satisfies signal temporal logic task ϕ .

Proof: The proof can be found in the appendix.

V. CASE STUDY

We demonstrate the effectiveness of the proposed results on two case studies: a room temperature regulation and a mobile multi-robot control problem.

A. Room Temperature Regulation

Here, we apply our results to the temperature regulation of a circular building with N = 1000 rooms each equipped with a heater, as depicted in Fig. 5. The evolution of the temperature of the interconnected model is described by the differential equation:

$$\Sigma : \dot{\mathbf{T}}(t) = A\mathbf{T}(t) + \alpha_h T_h \nu(t) + \alpha_e T_e, \tag{16}$$

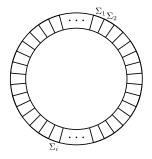


Fig. 5: A circular building with N rooms.

adapted from [46], where $A \in \mathbb{R}^{N \times N}$ is a matrix with elements $\{A\}_{ii}=(-2\alpha-\alpha_e-\alpha_h\nu_i),\ \{A\}_{i,i+1}=\{A\}_{i+1,i}=$ $\{A\}_{1,N} = \{A\}_{N,1} = \alpha, \ \forall i \in \{1,\ldots,N-1\}, \ \text{and all other}$ elements are identically zero, $\mathbf{T}(k) = [\mathbf{T}_1(k); \dots; \mathbf{T}_N(k)],$ $T_e = [T_{e1}; \dots; T_{eN}], \ \nu(k) = [\nu_1(k); \dots; \nu_N(k)], \text{ where } \nu_i(k) \in$ $[0,1], \forall i \in \{1,\ldots,N\}$, represents the ratio of the heater valve being open in room i. Parameters $\alpha = 0.05$, $\alpha_e = 0.008$, and $\alpha_h = 0.0036$ are heat exchange coefficients, $T_{ei} = -1$ °C is the external environment temperature, and $T_h = 50 \, ^{\circ}C$ is the heater temperature.

Now, by introducing Σ_i described by

$$\Sigma_i : \dot{\mathbf{T}}_i(t) = a\mathbf{T}_i(t) + d\mathbf{w}_i(t) + \alpha_h T_h \nu_i(t) + \alpha_e T_{ei},$$

where $a = -2\alpha - \alpha_e - \alpha_h \nu_i$, $d = \alpha$, and $\mathbf{w}_i(t) =$ $[\mathbf{T}_{i-1}(t);\mathbf{T}_{i+1}(t)]$ (with $\mathbf{T}_0=\mathbf{T}_N$ and $\mathbf{T}_{N+1}=\mathbf{T}_1$), one can readily verify that $\Sigma = \mathcal{I}(\Sigma_1, \dots, \Sigma_N)$ as in Definition 2.1. The initial temperatures of these rooms are, respectively, $T_1(0) = 19 \,^{\circ}C, T_2(0) = 25 \,^{\circ}C, T_i(0) = 25 \,^{\circ}C \text{ if}$ $i \in \{i \text{ is odd } | i \in \{3,\ldots,N\}\}, \text{ and } \mathbf{T}_i(0) = 31^{\circ}C \text{ if }$ $i \in \{i \text{ is even } | i \in \{4, \dots, N\}\}.$

The room temperatures are subject to the following STL tasks ϕ_1 : $F_{[0,5]}G_{[10,20]}(\|\mathbf{T}_1 - \mathbf{T}_{999}\| \le 2) \wedge (\|\mathbf{T}_1 - \mathbf{T}_3\| \le 2)$ 2) $\wedge (\|\mathbf{T}_1 - 23\| \le 0.5), \ \phi_2 : F_{[0,5]}G_{[10,20]}(\|\mathbf{T}_2 - \mathbf{T}_{1000}\| \le 0.5)$ $(\|\mathbf{T}_{2} - \mathbf{T}_{4}\| \le 2) \land (\|\mathbf{T}_{2} - 29\| \le 0.5), \ \phi_{i}$: $F_{[0.5]}G_{[10.20]}(\|\mathbf{T}_i - \mathbf{T}_{i+2}\| \le 2), \text{ for } i \in \{3,\ldots,N-2\},$ and ϕ_{N-1} : $F_{[0,5]}G_{[10,20]}(\|\mathbf{T}_{N-1}-23\|\leq 0.5)$, and ϕ_N : $F_{[0,5]}G_{[10,20]}(\|\mathbf{T}_N-29\|\leq 0.5)$. Intuitively, the STL tasks require the controllers (heaters) to be synthesized such that the temperature of every other rooms should eventually get close to each other, and the temperature of the rooms reach the specified region ([22.5, 23.5] for rooms Σ_1 and Σ_{N-1} , or [28.5, 29.5] for rooms Σ_2 and Σ_N) and remains there in the desired time slots. In this setting, the circular building consists of two clusters: $I_1 = \{i \text{ is odd } | i \in \{1, ..., N\} \}$ and $I_2 = \{i \text{ is even } | i \in \{1, \dots, N\} \}$. The cluster interconnection graph is cyclic due to the dynamical couplings between the neighboring rooms.

To enforce the STL tasks on this large-scale multi-agent system, we apply the proposed compositional framework by leveraging the results in Theorem 3.8 and applying the proposed funnel-based feedback controllers as in (9). Note that Assumptions 4.1-4.3 on the STL formulae and the system dynamics are satisfied, and the task dependency graph also satisfies Assumption 4.4. We can thus apply the feedback controller as in (9) on the agents to enforce STL tasks in a distributed manner. Numerical implementations were performed

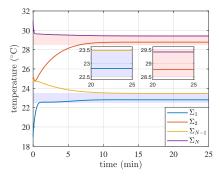


Fig. 6: Trajectories of the temperature of the closed-loop agents Σ_1 , Σ_2 , Σ_{N-1} and Σ_N , where N=1000, under control policy in (9).

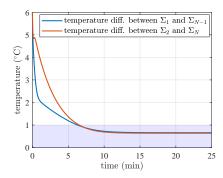


Fig. 7: Trajectories of the temperature difference between the closed-loop agents Σ_1 and Σ_{N-1} , and between Σ_2 and Σ_N , where N=1000, under control policy in (9).

using MATLAB on a computer with a processor Intel Core i7 3.6 GHz CPU. Note that the computation of local controllers took on average less than 0.1 ms, which is negligible. The computation cost is very cheap since the local controller u_i is given by a closed-form expression and computed in a distributed manner. The simulation results for agents Σ_1 , Σ_2 , Σ_{N-1} and Σ_N are shown in Figs. 6-8. The state trajectories of the closed-loop agents are depicted in Fig. 6. The shaded areas represent the desired temperature regions to be reached by the systems. Fig. 7 showcases the temperature difference between rooms Σ_1 and Σ_{N-1} , and between rooms Σ_2 and Σ_N . As can be seen from Figs. 6 and 7, all these agents satisfy their desired STL tasks. In Fig. 8, we present the temporal behaviors of $\rho_i^{\psi_i}(\mathbf{T}_1(t))$ for the four rooms $\Sigma_1, \Sigma_2, \Sigma_{N-1}$ and Σ_N . It can be readily seen that the prescribed performances of $\rho_i^{\psi_i}(\mathbf{T}_i(t))$ are satisfied with respect to the error funnels, which shows that the time bounds are also respected. Remark that the design parameters of the funnels are chosen according to the instructions listed in (10)-(15), which guarantees the satisfaction of temporal formulae $\rho_i^{\phi_i}(\mathbf{T}_i,0)$ by prescribing temporal behaviors of atomic formulae $\rho_i^{\psi_i}(\mathbf{T}_i(t))$ as in Fig. 8. We can conclude that all STL tasks are satisfied within the desired time interval.

Note that the proposed compositional framework allows us to deal with multi-agent systems in a distributed manner, thus rendering the controller synthesis problem of large-scale multi-agent systems tractable. Moreover, the proposed local controller allows us to deal with STL tasks that not only

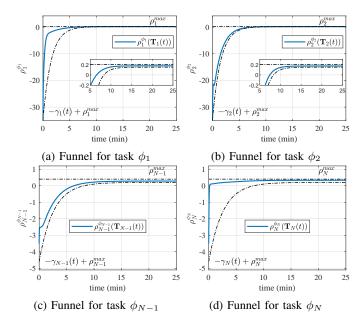


Fig. 8: Funnels for the STL tasks for agents Σ_1 , Σ_2 , Σ_{N-1} and Σ_N , where N=1000. Performance bounds are indicated by dashed lines. Evolution of the prescribed performance of $\rho_i^{\phi_i}(\mathbf{T}_i(t))$ are depicted using solid lines.

depends on single agents but may also depend on multiple agents. Unlike the methods in [30] which require all agents in a cluster to be subject to the same STL task, our designed local controllers can handle different STL tasks in the same cluster. Therefore, the methods in [30], cannot be applied to deal with the considered problem in this paper.

B. Mobile Robot Control

In this subsection, we demonstrate the effectiveness of the proposed results on a network of N=5 mobile robots, where the dynamic of each robot is adapted from [47] with induced dynamical couplings. Each mobile robot has three omni-directional wheels. The dynamics of each robot Σ_i , $i \in \{1,2,\ldots,5\}$ can be described by

$$\Sigma_i : \dot{\boldsymbol{x}}_i = A_i \left(B_i^{\top} \right)^{-1} R_i \boldsymbol{u}_i - f_i(\boldsymbol{x}),$$

where the state variable of each robot is defined as $x_i := [x_{i,1}; x_{i,2}; x_{i,3}]$ with $p_i := [x_{i,1}; x_{i,2}]$ indicating the robot position and state $x_{i,3}$ indicating the robot orientation with respect to the $x_{i,1}$ -axis; $R_i := 0.02$ m is the wheel ra-

respect to the
$$x_{i,1}$$
-axis; $R_i := 0.02$ m is the wheel radius of each robot; $A_i := \begin{bmatrix} \cos(x_{i,3}) & -\sin(x_{i,3}) & 0 \\ \sin(x_{i,3}) & \cos(x_{i,3}) & 0 \\ 0 & 0 & 1 \end{bmatrix}$, and $B_i := \begin{bmatrix} 0 & \cos(\pi/6) & -\cos(\pi/6) \\ -1 & \sin(\pi/6) & -\sin(\pi/6) \\ L_i & L_i & L_i \end{bmatrix}$ describes geometrical constraints with $L_i := 0.2$ m being the radius of the robot body; the term $f_i(x) = \sum_{j \in \mathcal{N}_i} k_i \frac{[p_i - p_j; 0]}{\|p_i - p_j\| + 0.00001}$ is the induced dynamical coupling between agents that is used for

constraints with $L_i := 0.2$ m being the radius of the robot body; the term $f_i(\boldsymbol{x}) = \sum_{j \in \mathcal{N}_i} k_i \frac{[\boldsymbol{p}_i - \boldsymbol{p}_j;0]}{\|\boldsymbol{p}_i - \boldsymbol{p}_j\| + 0.00001}$ is the induced dynamical coupling between agents that is used for the sake of collision avoidance, where $\boldsymbol{x} = [\boldsymbol{x}_1; \dots; \boldsymbol{x}_N]$, $k_i = 0.1$, and \boldsymbol{p}_j , $j \in \mathcal{N}_i^a$, are the positions of Σ_i 's adversarial neighboring agents with $\mathcal{N}_2^a = \{4\}$, $\mathcal{N}_3^a = \{4,5\}$, $\mathcal{N}_4^a = \{2,3\}$, $\mathcal{N}_5^a = \{3\}$. Each element of the input vector

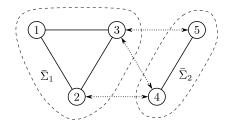


Fig. 9: The multi-robot system with two clusters $\bar{\Sigma}_1 = \{\Sigma_1, \Sigma_2, \Sigma_3\}$ and $\bar{\Sigma}_2 = \{\Sigma_4, \Sigma_5\}$. The solid lines indicate the communication links between agents and the dotted lines indicate the dynamical couplings between clusters.

 \boldsymbol{u}_i corresponds to the angular rate of one wheel. The initial states of the robots are, respectively, $\boldsymbol{x}_1(0) = [2;2;-\pi/4]$, $\boldsymbol{x}_2(0) = [4;0;0]$, $\boldsymbol{x}_3(0) = [6;2;\pi/4]$, $\boldsymbol{x}_4(0) = [8;0;0]$, $\boldsymbol{x}_5(0) = [10;2;-\pi/4]$.

The robots are subject to the following STL tasks:

$$\begin{split} \phi_1 &:= F_{[0,40]} G_{[0,20]}((\|\boldsymbol{p}_1 - \boldsymbol{p}_2\| \le 1) \wedge (\|\boldsymbol{p}_1 - \boldsymbol{p}_3\| \le 1) \\ \phi_2 &:= F_{[0,40]} G_{[0,20]}((\|\boldsymbol{p}_2 - \boldsymbol{p}_3\| \le 1) \\ & \wedge (|\deg(x_{2,3}) - \deg(x_{3,3})| \le 7.5) \\ \phi_3 &:= F_{[0,40]} G_{[0,20]}((\|\boldsymbol{p}_3 - [14;7]\| \le 0.1) \wedge (|\deg(x_{3,3})| \le 7.5) \\ \phi_4 &:= F_{[0,40]} G_{[0,20]}((\|\boldsymbol{p}_4 - [14;7.5]\| \le 0.1) \wedge (|\deg(x_{4,3})| \le 7.5) \\ \phi_5 &:= F_{[0,40]} G_{[0,20]}((\|\boldsymbol{p}_5 - \boldsymbol{p}_4\| \le 1) \end{split}$$

where $deg(\cdot)$ converts angle units from radians to degrees. Intuitively, robots 3 and 4 are assigned to move to their predefined goal points [14; 7] and [14; 7.5], respectively, and stay there within the desired time interval, in the meanwhile satisfying the additional requirements on the robots' orientation; robot 2 is required to chase and follow robot 3 within the desired time interval, in the meanwhile keeping a similar orientation as robot 3; robot 2 is required to chase and follow robots 2 and 3 within the desired time interval; and robot 5 is required to chase and follow robot 4. Induced by the task dependency graph, we obtain two clusters from the multiagent system: $\Sigma_1 = \{\Sigma_1, \Sigma_2, \Sigma_3\}$ and $\Sigma_2 = \{\Sigma_4, \Sigma_5\}$, as depicted in Fig. 9. Note that in Fig. 9, the solid lines indicate the communication links between agents, and the dotted lines indicate the dynamical couplings between clusters induced by the interconnection graph. Thus, the cluster interconnection graph is cyclic due to the dynamical couplings between the agents in different clusters.

To enforce the STL tasks on this 5-robot system, we apply the proposed compositional framework by leveraging the results in Theorem 3.8 and applying the proposed feedback controllers as in (9). Note that Assumptions 4.1-4.3 on the STL formulae and the system dynamics are satisfied, and the task dependency graph also satisfies Assumption 4.4. We can thus apply the feedback controller as in (9) on the agents to enforce the STL tasks in a distributed manner. Numerical implementations were performed using MATLAB on a computer with a processor Intel Core i7 3.6 GHz CPU. Note that the computation of local controllers took on average 0.1 ms, which is negligible since u_i is given by a closed-form expression and computed in a distributed manner. Simulation results are shown in Figs. 10-12. The state trajectories of each robot are

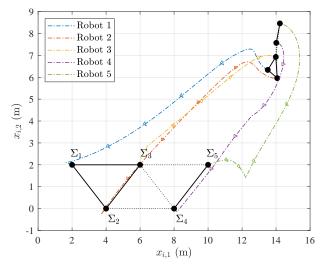


Fig. 10: State trajectories of the closed-loop robot systems on the position plane. The triangles indicate the orientation of each robot. The initial states of the robots are, respectively, $\boldsymbol{x}_1(0) = [2;2;-\pi/4], \ \boldsymbol{x}_2(0) = [4;0;0], \ \boldsymbol{x}_3(0) = [6;2;\pi/4], \ \boldsymbol{x}_4(0) = [8;0;0], \ \boldsymbol{x}_5(0) = [10;2;-\pi/4].$ The goal positions of Σ_3 and Σ_4 are, respectively, [14;7] and [14;7.5].

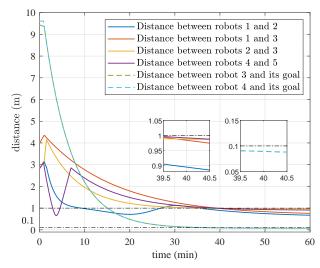


Fig. 11: The evolution of the relative distances between the agents (or between an agent and its goal position) as time progresses.

depicted as in Fig. 10 on the position plane. The triangles are used to indicate the dynamical evolution of the orientation of each robot. The initial positions and final positions of the agents are represented by solid circles, the solid lines between the circles indicate communication links, and the dotted lines between the circles indicate dynamical couplings between the agents. In Fig. 11, we show the evolution of the relative distances between the agents (or between an agent and its goal position) as time progresses. As it can be seen from Figs. 10 and 11, all the agents satisfy their desired STL tasks. In particular, agents 3 and 4 finally achieved their tasks to reach and stay around their goal point within a certain distance (0.1 meter) after 40 minutes; agents 1, 2, and 5 achieved their tasks to chase and stay close to their desired agents within a

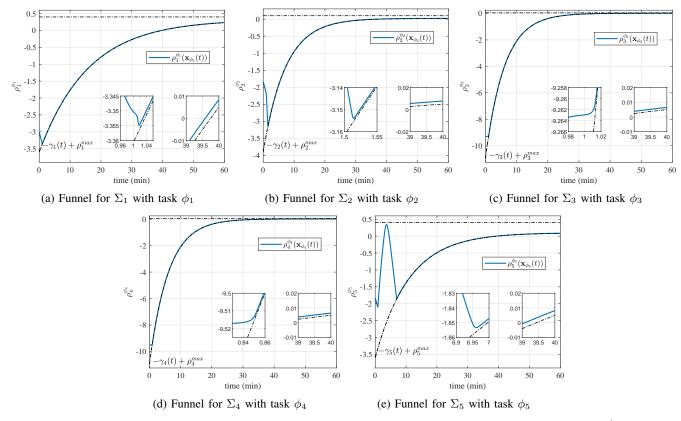


Fig. 12: The funnels for the STL tasks. Performance bounds are indicated by dashed lines. Evolution of $\rho_i^{\phi_i}(\boldsymbol{x}_{\phi_i}(t))$ are depicted using solid lines.

certain distance (1 meter). In Fig. 12, we further present the temporal behaviors of $\rho_i^{\phi_i}(\mathbf{x}_{\phi_i}(t))$ for the 5 robots. It can be readily seen that the prescribed performances of $\rho_i^{\phi_i}(\mathbf{x}_{\phi_i}(t))$ are satisfied with respect to the error funnels, which verifies that the time bounds are also respected. We can conclude that all STL tasks are satisfied within the desired time interval.

VI. CONCLUSIONS

We proposed a compositional approach for the synthesis of signal temporal logic tasks for large-scale multi-agent systems using assume-guarantee contracts. Each agent in the multi-agent system is subject to collaborative tasks in the sense that it does not only depend on the agent itself but may also depend on other agents. The STL tasks are first translated to assume-guarantee contracts so that the satisfaction of a contract guarantees the satisfaction of the signal temporal logic task. Two concepts of contract satisfaction were introduced to establish our compositionality results, where weak satisfaction was shown to be sufficient to deal with acyclic interconnections, and strong satisfaction was needed for cyclic interconnections. We then derived a continuoustime closed-form feedback controller to enforce the uniform strong satisfaction of local contracts in a distributed manner, thus guaranteeing the satisfaction of global STL task for the multi-agent system based on the proposed compositionality result. Finally, the theoretical results were validated via two numerical case studies.

APPENDIX

Definition A.1: (Satisfaction of assume-guarantee contracts by the clusters) Consider a cluster of agents $\bar{\Sigma}_k$ an assume-guarantee contract $\bar{\mathcal{C}}_k = (\bar{A}_k^a, \bar{G}_k)$ as in Definition 3.5.

We say that $\bar{\Sigma}_k$ (weakly) satisfies \bar{C}_k , denoted by $\bar{\Sigma}_k \models \bar{C}_k$, if for any trajectory $(\bar{\mathbf{x}}_k, \bar{\mathbf{w}}_k) : \mathbb{R}_{\geq 0} \to \bar{X}_k \times \bar{W}_k$ of $\bar{\Sigma}_k$, the following holds: for all $t \in \mathbb{R}_{\geq 0}$ such that $\bar{\mathbf{w}}_k(s) \in \bar{A}_k^a(s)$ for all $s \in [0, t]$, we have $\bar{\mathbf{x}}_k(s) \in \bar{G}_k(s)$ for all $s \in [0, t]$.

We say that $\bar{\Sigma}_k$ uniformly strongly satisfies \bar{C}_k , denoted by $\bar{\Sigma}_k \models_{us} \bar{C}_k$, if for any trajectory $(\bar{\mathbf{x}}_k, \bar{\mathbf{w}}_k) : \mathbb{R}_{\geq 0} \to \bar{X}_k \times \bar{W}_k$ of $\bar{\Sigma}_k$, the following holds: there exists $\bar{\delta}_k > 0$ such that for all $t \in \mathbb{R}_{\geq 0}$, $\bar{\mathbf{w}}_k(s) \in \bar{A}_k^a(s)$ for all $s \in [0, t]$, we have $\bar{\mathbf{x}}_k(s) \in \bar{G}_k(s)$ for all $s \in [0, t + \bar{\delta}_k]$.

A. Supplementaries on funnel-based control

In order to design feedback controllers to prescribe the transient behavior of $\rho_i^{\psi_i}(\mathbf{x}_{\phi_i}(t))$ within the predefined region:

$$-\gamma_i(t) < \rho_i^{\psi_i}(\mathbf{x}_{\phi_i}(t)) - \rho_i^{max} < 0, \tag{17}$$

one can translate the funnel functions into notions of errors as follows. First, define a one-dimensional error as $e_i(\mathbf{x}_{\phi_i}(t)) = \rho_i^{\psi_i}(\mathbf{x}_{\phi_i}(t)) - \rho_i^{max}$. Now, by normalizing the error $e_i(\mathbf{x}_{\phi_i}(t))$ with respect to the funnel function γ_i , we define the modulated error as

$$\hat{e}_i(\mathbf{x}_{\phi_i}, t) = \frac{e_i(\mathbf{x}_{\phi_i}(t))}{\gamma_i(t)}.$$

Then, (17) can be rewritten as $-1 < \hat{e}_i(t) < 0$. We use $\hat{\mathcal{D}}_i := (-1,0)$ to denote the performance region for $\hat{e}_i(t)$.

Next, the modulated error is transformed through a transformation function $T_i:(-1,0)\to\mathbb{R}$ defined as

$$T_i(\hat{e}_i(\mathbf{x}_{\phi_i}, t)) = \ln(-\frac{\hat{e}_i(\mathbf{x}_{\phi_i}, t) + 1}{\hat{e}_i(\mathbf{x}_{\phi_i}, t)}).$$

Note that the transformation function $T_i:(-1,0)\to\mathbb{R}$ is a strictly increasing function, bijective and hence admitting an inverse. By differentiating the transformed error $\epsilon_i:=T_i(\hat{e}_i(\mathbf{x}_{\phi_i},t))$ w.r.t time, we obtain

$$\dot{\epsilon}_i = \mathcal{J}_i(\hat{e}_i, t)[\dot{e}_i + \alpha_i(t)e_i], \tag{18}$$

where $\mathcal{J}_i(\hat{e}_i,t) = \frac{\partial T_i(\hat{e}_i)}{\partial \hat{e}_i} \frac{1}{\gamma_i(t)} = -\frac{1}{\gamma_i(t)\hat{e}_i(1+\hat{e}_i)} > 0$, for all $\hat{e}_i \in (-1,0)$, is the normalized Jacobian of the transformation function, and $\alpha_i(t) = -\frac{\dot{\gamma}_i(t)}{\gamma_i(t)} > 0$ for all $t \in \mathbb{R}_{\geq 0}$ is the normalized derivative of the performance function γ_i .

It can be seen that, if the transformed error ϵ_i is bounded for all t, then the modulated error \hat{e}_i is constrained within the performance region $\hat{\mathcal{D}}_i$, which further implies that the error e_i evolves within the prescribed funnel bounds as in (17).

B. Proofs not contained in the main body

Proof of Proposition 3.6. We only provide the proof for the case of strong satisfaction of contracts. The case of weak satisfaction can be derived similarly.

Suppose that $\Sigma_i \models_{us} C_i$ holds for all $i \in I_k$. Consider an arbitrary trajectory $(\bar{\mathbf{x}}_k, \bar{\mathbf{w}}_k) : \mathbb{R}_{\geq 0} \to \bar{X}_k \times \bar{W}_k$ of the cluster $\bar{\Sigma}_k$. Let us show the existence of $\bar{\delta}_k > 0$ such that for all $t \in \mathbb{R}_{\geq 0}$ with $\bar{\mathbf{w}}_k(s) \in \bar{A}_k^a(s)$ for all $s \in [0, t]$, we have $\bar{\mathbf{x}}_k(s) \in \bar{G}_k(s)$ for all $s \in [0, t + \bar{\delta}_k]$.

First, given the trajectory $(\bar{\mathbf{x}}_k, \bar{\mathbf{w}}_k) : \mathbb{R}_{\geq 0} \to \bar{X}_k \times \bar{W}_k$, we have by Definition 3.2 that $\bar{\mathbf{x}}_k = [\mathbf{x}_{k_1}; \dots; \mathbf{x}_{k_{|I_k|}}]$ and $\bar{\mathbf{w}}_k = [\mathbf{w}_{k_1}; \dots; \mathbf{w}_{k_{|I_k|}}], \text{ and thus, } (\mathbf{x}_i, \mathbf{w}_i) : \mathbb{R}_{\geq 0}$ $X_i \times W_i$ is a trajectory of Σ_i for all $i \in I_k$, where $\mathbf{w}_i(t) = [\mathbf{x}_{j_1}(t); \dots; \mathbf{x}_{j_{|\mathcal{N}^a|}}(t)]$. Now, consider any arbitrary $t \in \mathbb{R}_{\geq 0}$, such that $\bar{\mathbf{w}}_k(s) \in \bar{A}_k^a(s)$ for all $s \in [0,t]$, it follows that $\mathbf{w}_i(s) \in A_i^a$ for all $s \in [0,t]$ for all $i \in I_k$ since $\bar{A}_k^a = \prod_{i \in I_k} A_i^a$. Using the fact that $\Sigma_i \models_{us} \mathcal{C}_i$ for all $i \in I_k$, we have by Definition 3.4 that for each $i \in I_k$ there exists δ_i such that $(\mathbf{x}_i(s), \mathbf{z}_i(s)) \in G_i(s)$ for all $s \in [0, t + \delta_i]$, where $\mathbf{z}_i(t) = [\mathbf{x}_{j_1}(t); \dots; \mathbf{x}_{j_{|I_k-1|}}(t)]$ is the cooperative internal input (the stacked state of its cooperative agents that are involved in the same cluster). Let us define $\bar{\delta}_k = \min_{i \in I_k} \delta_i$. Then, using the fact that $\bar{G}_k = \bigcap_{i \in I_k} G_i$ we get that $\bar{\mathbf{x}}_k(s)=[\mathbf{x}_{k_1}(s);\ldots;\mathbf{x}_{k_{|I_k|}}(s)]\in \bar{G}_k(s)$ for all $s \in [0, t + \bar{\delta}_k]$, where $G_i(s) \subseteq \bar{X}_k = X_{k_1} \times \ldots \times X_i \times \ldots \times X_{I_k}$. Therefore, we obtain that $\bar{\Sigma}_k \models_{us} \bar{C}_k$.

Proof of Theorem 3.7. Let $\mathbf{x}: \mathbb{R}_{\geq 0} \to X$ be a trajectory of the multi-agent system Σ . Then, from the definition of multi-agent systems, we have for all $i \in I$, $(\mathbf{x}_i, \mathbf{w}_i) : \mathbb{R}_{\geq 0} \to X_i \times W_i$ is a trajectory of Σ_i , where $\mathbf{x} = [\mathbf{x}_1; \dots; \mathbf{x}_N]$, and $\mathbf{w}_i(t) = [\mathbf{x}_{j_1}(t); \dots; \mathbf{x}_{j_{|\mathcal{N}_i^0|}}(t)]$.

Since the cluster interconnection graph $\bar{\mathcal{G}}^a=(\bar{I},\bar{E}^a)$ is a directed acyclic graph, there exists at least one initial cluster that does not have adversarial internal inputs. Now, consider the initial clusters $\{\bar{\Sigma}_k\}_{k\in\bar{I}^{Init}}$. First, we have by condition (i) that $\Sigma_i\models\mathcal{C}_i$ holds for all $i\in I$, and thus we obtain that

 $\bar{\Sigma}_k \models \bar{\mathcal{C}}_k$ by Proposition 3.6. This implies that for all $t \in \mathbb{R}_{\geq 0}$ with $\bar{\mathbf{w}}_k(s) \in \bar{A}_k^a(s)$ for all $s \in [0,t]$, we have $\bar{\mathbf{x}}_k(s) \in \bar{G}_k(s)$ for all $s \in [0,t]$. Now consider a $t \in \mathbb{R}_{\geq 0}$ and assume that $\bar{\mathbf{w}}_k(s) \in \bar{A}_k^a(s)$ for all $s \in [0,t]$. Since the initial clusters do not have adversarial internal inputs, this implies that:

$$\bar{\mathbf{x}}_k(s) \in \bar{G}_k(s), \forall s \in [0, t], \forall k \in \bar{I}^{Init}.$$
 (19)

Next, let us prove by contradiction that for all $k \in \overline{I}$, $\overline{\mathbf{x}}_k(s) \in$ $G_k(s)$, for all $s \in [0,t]$. Let us assume that there exists $k \in$ $\bar{I} \setminus \bar{I}^{Init}$, such that $\bar{\mathbf{x}}_k(s) \notin \bar{G}_k(s)$, for some $s \in [0, t]$. Since by condition (i) we have $\Sigma_i \models \mathcal{C}_i$ for all $i \in I$, which implies that $\Sigma_k \models \mathcal{C}_k$ by Proposition 3.6, we have that $\bar{\mathbf{w}}_k(s) \notin A_k^a(s)$ for some $s \in [0,t].$ Since $\bar{\mathbf{w}}_k = [\mathbf{w}_{k_1}; \dots; \mathbf{w}_{k_{|I_k|}}]$, this means that for some $i \in I_k$, $\mathbf{w}_i(s) \notin A_i^a(s)$. Then using the fact that: $\mathbf{w}_i(s) = [\mathbf{x}_{j_1}(s); \dots; \mathbf{x}_{j_{|\mathcal{N}_i^a|}}(s)]$ and $\prod_{j \in \mathcal{N}_i^a} \overline{\mathbf{Proj}}^j(G_j(s) \subseteq$ $A_i^a(s)$, we deduce the existence of $j \in \mathcal{N}_i^a$ such that $\mathbf{x}_j(s) \notin$ $\overline{\mathbf{Proj}}^{J}(G_{j}(s))$, which further implies that $\bar{\mathbf{x}}_{k'}(s) \notin \bar{G}_{k'}(s)$, for some $s \in [0,t]$ where $j \in I_{k'}$. By using the structure of a DAG, and by iterating this argument, there exists $l \in \bar{I}^{Init}$ such that $\bar{\mathbf{x}}_l(s) \notin \bar{G}_l(s)$, which contradicts (19). Hence, we have for all $k \in \bar{I}$, $\bar{\mathbf{x}}_k(s) \in \bar{G}_k(s)$, for all $s \in [0,t]$, and thus, $\mathbf{x}(s) = [\bar{\mathbf{x}}_1(s); \dots; \bar{\mathbf{x}}_K(s)] \in \prod_{k \in \bar{I}} \bar{G}_k(s) = G(s)$ for all $s \in [0, t]$. Therefore, $\Sigma \models \mathcal{C}$.

Proof of Theorem 3.8. Let $\mathbf{x}: \mathbb{R}_{\geq 0} \to X$ be a trajectory of the multi-agent system Σ . Then, from the definition of multi-agent systems, we have for all $i \in I$, $(\mathbf{x}_i, \mathbf{w}_i) : \mathbb{R}_{\geq 0} \to X_i \times W_i$ is a trajectory of Σ_i , where $\mathbf{x} = [\mathbf{x}_1; \ldots; \mathbf{x}_N]$, and $\mathbf{w}_i(t) = [\mathbf{x}_{j_1}(t); \ldots; \mathbf{x}_{j_{|\mathcal{N}^2|}}(t)]$.

We prove $\Sigma \models \mathcal{C}$ by showing the existence of $\delta > 0$ such that $\mathbf{x}(s) \in G(s)$ for all $s \in [n\delta, (n+1)\delta)]$ for all $n \in \mathbb{N}$. First, we have from (i) that for all $i \in I$, $\mathbf{w}_i(0) = [\mathbf{x}_{j_1}(0); \dots; \mathbf{x}_{j_{|\mathcal{N}_i^a|}}[0)] \in \prod_{j \in \mathcal{N}_i^a} \overline{\mathbf{Proj}}^j(G_j(0)) \subseteq A_i^a(0)$, where the set inclusion follows from (iii). Now, consider the clusters $\bar{\Sigma}_k$, $k \in \bar{I}$, in the multi-agent system. We have from (ii) that $\Sigma_i \models_{us} \mathcal{C}_i$ holds for all $i \in I$, and thus $\bar{\Sigma}_k \models_{us} \bar{\mathcal{C}}_k$ for all $k \in \bar{I}$ by Proposition 3.6. Note that by the definition of clusters, we have $\bar{\mathbf{w}}_k(0) = [\mathbf{w}_{k_1}(0); \dots; \mathbf{w}_{k_{|I_k|}}(0)] \in \bar{A}_k^a(0) = \prod_{i \in I_k} A_i^a(0)$, since $\mathbf{w}_i(0) \in A_i^a(0)$ holds for all $i \in I$. Given that $\bar{\Sigma}_k \models_{us} \bar{\mathcal{C}}_k$, we thus have the existence of $\bar{\delta}_k > 0$ such that for $\bar{\mathbf{w}}_k(0) \in \bar{A}_k^a(0)$, we have $\bar{\mathbf{x}}_k(s) = [\mathbf{x}_{k_1}(s); \dots; \mathbf{x}_{k_{|I_k|}}(s)] \in \bar{G}_k(s)$ for all $s \in [0, \bar{\delta}_k]$. Let us define $\delta > 0$ as $\delta := \min_{k \in \bar{I}} \bar{\delta}_k$. Then, it follows that $\mathbf{x}(s) = [\bar{\mathbf{x}}_1(s); \dots; \bar{\mathbf{x}}_K(s)] \in \prod_{k \in \bar{I}} \bar{G}_k(s) = G(s)$ for all $s \in [0, \delta]$.

Next, let us show by induction that $\mathbf{x}(s) \in G(s)$ for all $s \in [n\delta, (n+1)\delta)]$. First, let us assume that $\mathbf{x}(s) \in G(s)$ for all $s \in [n\delta, (n+1)\delta)]$ and show that $\mathbf{x}(s) \in G(s)$ for all $s \in [n\delta, (n+1)\delta)]$, we obtain that $\bar{\mathbf{x}}_k(s) \in \bar{G}_k(s)$ for all $s \in [n\delta, (n+1)\delta)]$, we obtain that $\bar{\mathbf{x}}_k(s) \in \bar{G}_k(s)$ for all $s \in [n\delta, (n+1)\delta)]$ for all $k \in \bar{I}$, since $\mathbf{x}(s) = [\bar{\mathbf{x}}_1(s); \dots; \bar{\mathbf{x}}_K(s)] \in G(s) = \prod_{k \in \bar{I}} \bar{G}_k(s)$. This further implies that $(\mathbf{x}_i(s), \mathbf{z}_i(s)) \in G_i(s)$ for all $s \in [n\delta, (n+1)\delta)]$ for all $i \in I$, since $\bar{\mathbf{x}}_k(s) = [\mathbf{x}_{k_1}(s); \dots; \mathbf{x}_{k_{|I_k|}}(s)] \in \bar{G}_k(s) = \bigcap_{i \in I_k} G_i(s)$, where $G_i(s) \subseteq \bar{X}_k = X_{k_1} \times \dots \times X_i \times \dots \times X_{I_k}$. Then, we obtain that for all $i \in I_k$, and for all $s \in [n\delta, (n+1)\delta]$, $\mathbf{w}_i(s) = [\mathbf{x}_{j_1}(s); \dots; \mathbf{x}_{j_{|\mathcal{N}_i|}}(s)] \in \prod_{j \in \mathcal{N}_i^a} \overline{\mathbf{Proj}}^j(G_j(s)) \subseteq A_i^a(s)$, where the set inclusion follows from (iii). This implies that

$$\begin{split} &\bar{\mathbf{w}}_k(s) = [\mathbf{w}_{k_1}(s); \dots; \mathbf{w}_{k_{|I_k|}}(s)] \in \prod_{i \in I_k} A_i^a(s) = \bar{A}_k^a(s) \text{ for all } s \in [n\delta, (n+1)\delta]. \text{ Again, since } \bar{\Sigma}_k \models_{us} \bar{\mathcal{C}}_k, \text{ one gets for all } k \in \bar{I}, \bar{\mathbf{x}}_k(s) = [\mathbf{x}_{k_1}(s); \dots; \mathbf{x}_{k_{|I_k|}}(s)] \in \bar{G}_k(s) \text{ for all } s \in [(n+1)\delta, (n+1)\delta + \bar{\delta}_k], \text{ which further implies that } \bar{\mathbf{x}}_k(s) \in \bar{G}_k(s) \text{ for all } s \in [(n+1)\delta, (n+2)\delta] \text{ since } \delta \coloneqq \min_{k \in \bar{I}} \bar{\delta}_k. \text{ Hence, } \mathbf{x}(s) = [\bar{\mathbf{x}}_1(s); \dots; \bar{\mathbf{x}}_K(s)] \in \prod_{k \in \bar{I}} \bar{G}_k(s) = G(s) \text{ for all } s \in [(n+1)\delta, (n+2)\delta)]. \text{ Therefore, by induction, one has that } \mathbf{x}(s) \in G(s) \text{ for all } s \in [n\delta, (n+1)\delta)] \text{ for all } n \in \mathbb{N}, \text{ and thus for all } s \geq 0, \text{ which concludes that } \Sigma \models \mathcal{C}. \end{split}$$

Proof of Proposition 3.11. Consider $\varepsilon > 0$ such that $\Sigma_i \models \mathcal{C}_i^{\varepsilon}$. From uniform continuity of $\mathbf{w}_i : \mathbb{R}_{\geq 0} \to W_i$, and for $\varepsilon > 0$, we have the existence of $\delta_i > 0$ such that for all $t \geq 0$, if $\mathbf{w}_i(s) \in A_i^a(s)$, for all $s \in [0, t]$, then $\mathbf{w}_i(s) \in \mathcal{B}_{\varepsilon}(A_i^a)(s)$, for all $s \in [0, t + \delta_i]$.

Let us now show the uniform strong satisfaction of contracts. Consider the $\delta_i > 0$ defined above, and consider any $t \geq 0$ such that $\mathbf{w}_i(s) \in A_i^a(s)$ for all $s \in [0,t]$. First we have by the uniform continuity of \mathbf{w}_i , $\mathbf{w}_i(s) \in \mathcal{B}_{\varepsilon}(A_i^a)(s)$, for all $s \in [0,t+\delta_i]$. Hence, from the weak satisfaction of $\mathcal{C}_i^{\varepsilon}$, one has that $(\mathbf{x}_i(s),\mathbf{z}_i(s)) \in G_i(s)$ for all $s \in [0,t+\delta_i]$, which in turn implies the uniform strong satisfaction of the contract \mathcal{C}_i . Hence, $\Sigma_i \models_{us} \mathcal{C}_i$.

Proof of Theorem 4.5. We prove the uniform strong satisfaction of the contract using Proposition 3.11. Let $(\mathbf{x}_i, \mathbf{w}_i)$: $\mathbb{R}_{\geq 0} \to X_i \times W_i$ be a trajectory of Σ_i . Since $-\gamma_i(0) + \rho_i^{max} < \rho_i^{\psi_i}(\mathbf{x}_i(0)) < \rho_i^{max}$ holds, we have $\mathbf{x}_i(0) \in G_i$. Now, consider $\varepsilon > 0$. Let us prove $\Sigma_i \models \mathcal{C}_i^{\varepsilon}$, where $\mathcal{C}_i^{\varepsilon} = (\mathcal{B}_{\varepsilon}(A_i^a), G_i)$. Let $s \in \mathbb{R}_{\geq 0}$, such that for all $t \in [0, s]$, $\mathbf{w}_i(t) \in \mathcal{B}_{\varepsilon}(A_i^a)$, i.e., for all $j \in \mathcal{N}_i$, $-\gamma_j(t) + \rho_j^{max} - \varepsilon < \rho_j^{\psi_j}(\mathbf{x}_j(t)) < \rho_j^{max} + \varepsilon$ holds for all $t \in [0, s]$. Next, we show that $\mathbf{x}_{i|[0,s]} \in G_i$.

Consider the cluster of agents $\bar{\Sigma}_k$ with $i \in I_k$ where each agent is subject to STL task ϕ_i . Let us define $\epsilon = [\epsilon_1; \ldots; \epsilon_{|I_k|}]$. Consider a Lyapunov-like function $V : \mathbb{R}^{|I_k|} \to \mathbb{R}_{\geq 0}$ defined as $V(\epsilon) = \frac{1}{2} \epsilon^{\mathsf{T}} \epsilon$.

By differentiating V with respect to time, we obtain $\dot{V} = \epsilon^{\top} \dot{\epsilon}$, where each $\dot{\epsilon}_i$ can be obtained by

$$\dot{\epsilon}_{i} \stackrel{\text{(18)}}{=} \mathcal{J}_{i}(\hat{e}_{i}, t) [\dot{e}_{i} + \alpha_{i}(t)e_{i}]
= \mathcal{J}_{i}(\hat{e}_{i}, t) [\frac{\partial \rho_{i}^{\psi_{i}}(\mathbf{x}_{i})}{\partial \mathbf{x}_{i}}^{\mathsf{T}} \dot{\mathbf{x}}_{i}(t) - \dot{\gamma}_{i}(t)\hat{e}_{i}].$$

Thus, \dot{V} can be obtained as

$$\dot{V} = \epsilon^{\top} \dot{\epsilon} = \epsilon^{\top} \mathcal{J}(\Gamma \dot{\bar{\mathbf{x}}}_k - \mathbf{p}), \tag{20}$$

where $\mathcal{J} \in \mathbb{R}^{|I_k| \times |I_k|}$ is a diagonal matrix with diagonal entries $\mathcal{J}_i(\hat{e}_i) = -\frac{1}{\gamma_i(t)\hat{e}_i(1+\hat{e}_i)}, \ i \in I_k, \ \Gamma \in \mathbb{R}^{|I_k| \times \bar{n}_k}$ is a matrix with row vectors $\frac{\partial \rho_i^{\psi_i}(\mathbf{x}_{\phi_i})}{\partial \bar{\mathbf{x}}_k}^{\top}$, and $\mathbf{p} \in \mathbb{R}^{|I_k|}$ is a column vector with entries $\dot{\gamma}_i(t)\hat{e}_i$. By inserting the dynamics of $\dot{\bar{\mathbf{x}}}_k$ (5) into (20), we obtain that

$$\dot{V} = \epsilon^{\top} \mathcal{J}(\Gamma(\bar{f}_k(\bar{\mathbf{x}}_k) + \bar{g}_k(\bar{\mathbf{x}}_k)\bar{\mathbf{u}}_k + \bar{h}_k(\bar{\mathbf{w}}_k)) - \mathbf{p})
= \epsilon^{\top} \mathcal{J}(\Gamma(\bar{f}_k(\bar{\mathbf{x}}_k) + \bar{h}_k(\bar{\mathbf{w}}_k)) - \mathbf{p}) + \epsilon^{\top} \mathcal{J}\Gamma\bar{g}_k(\bar{\mathbf{x}}_k)\bar{\mathbf{u}}_k,$$
(21)

where $\bar{\mathbf{u}}_k = [\mathbf{u}_{k_1}; \dots; \mathbf{u}_{k_{|I_k|}}]$, with the local control law $\mathbf{u}_i = -g_i^{\top}(\mathbf{x}_i) \sum_{j \in I_k} (\frac{\partial \rho_j^{\psi_j}(\mathbf{x}_{\phi_j})}{\partial \mathbf{x}_i} \mathcal{J}_j(\hat{e}_j, t) \epsilon_j(\mathbf{x}_{\phi_j}, t))$ as in (9), $i \in$

$$I_{k} = \{k_{1}, \dots, k_{|I_{k}|}\}. \text{ Then, we get}$$

$$\dot{V} = \epsilon^{\top} \mathcal{J}(\Gamma(\bar{f}_{k}(\bar{\mathbf{x}}_{k}) + \bar{h}_{k}(\bar{\mathbf{w}}_{k}) - \Theta \mathbf{d}) - \mathbf{p}) \qquad (22)$$

$$- \epsilon^{\top} \mathcal{J}\Gamma\Theta\Lambda\mathcal{J}\epsilon,$$

where $\Theta:=\operatorname{diag}(g_{k_i}(\mathbf{x}_{k_i})g_{k_i}^{\top}(\mathbf{x}_{k_i}))\in\mathbb{R}^{\bar{n}_k\times\bar{n}_k},\ \mathbf{d}\in\mathbb{R}^{\bar{n}_k}$ is a column vector with entries $h_i(d_i),$ and $\Lambda\in\mathbb{R}^{\bar{n}_k\times|I_k|}$ is a matrix with column vectors $\frac{\partial \rho_i^{\psi_i}(\mathbf{x}_{\phi_i})}{\partial \bar{\mathbf{x}}_k}=[\frac{\partial \rho_i^{\psi_i}(\mathbf{x}_{\phi_i})}{\partial \mathbf{x}_{i_1}};\ldots;\frac{\partial \rho_i^{\psi_i}(\mathbf{x}_{\phi_i})}{\partial \mathbf{x}_{i_{|P_i|}}}].$ Recall that $\Gamma\in\mathbb{R}^{|I_k|\times\bar{n}_k}$ is a

matrix with row vectors $\frac{\partial \rho_i^{\psi_i}(\mathbf{x}_{\phi_i})}{\partial \mathbf{x}_k}^{\top}$, we get that $\Gamma = \Lambda^{\top}$. Then by (22), and thus $-\epsilon^{\top} \mathcal{J} \Gamma \Theta \Lambda \mathcal{J} \epsilon = -\epsilon^{\top} \mathcal{J} \Lambda^{\top} \Theta \Lambda \mathcal{J} \epsilon$. Note that by Assumption 4.4, we get that Λ is a block matrix that can be converted to an upper triangular form. Moreover, the diagonal entries of the block matrix Λ are non-zero since $\frac{\partial \rho_i^{\psi_i}(\mathbf{x}_{\phi_i})}{\partial \mathbf{x}_i}$ are non-zero. Therefore, we can obtain that the rank of matrix Λ is $\mathrm{rank}(\Lambda) = |I_k|$. Note that according to Assumption 4.3, $g_i(\mathbf{x}_i)g_i(\mathbf{x}_i)^{\top}$ is positive definite. Therefore, the matrix $\Lambda^{\top}\Theta\Lambda \geq \alpha_L I_{|I_k|}$ for some $\alpha_L > 0$. Recall that $\mathcal{J} \in \mathbb{R}^{|I_k| \times |I_k|}$ is a diagonal matrix with positive diagonal entries $\mathcal{J}_i(\hat{e}_i) = -\frac{1}{\gamma_i(t)\hat{e}_i(1+\hat{e}_i)}$, thus, $\mathcal{J}^2 \geq \alpha_J I_{|I_k|}$, where $\alpha_J = \min_{i \in I_k} \{\frac{1}{\sup_{t \in \mathbb{R} \geq 0} \gamma_i(t)^2} \min_{\hat{e}_i \in \hat{\mathcal{D}}_i} (\frac{1}{\hat{e}_i(1+\hat{e}_i)})^2 \} > 0$. Hence, we obtain that $-\epsilon^{\top} \mathcal{J} \Lambda^{\top} \Theta \Lambda \mathcal{J} \epsilon \leq -\alpha_L \alpha_J \epsilon^{\top} \epsilon \leq -2\alpha_L \alpha_J V$. Hence, we get the chain of inequality

$$\dot{V} = \epsilon^{\top} \mathcal{J}(\Gamma(\bar{f}_{k}(\bar{\mathbf{x}}_{k}) + \bar{h}_{k}(\bar{\mathbf{w}}_{k}) - \Theta \mathbf{d}) - \mathbf{p})
- \epsilon^{\top} \mathcal{J}\Lambda^{\top} \Theta \Lambda \mathcal{J} \epsilon,
\leq \epsilon^{\top} \mathcal{J}(\Gamma(\bar{f}_{k}(\bar{\mathbf{x}}_{k}) + \bar{h}_{k}(\bar{\mathbf{w}}_{k}) - \Theta \mathbf{d}) - \mathbf{p})
- \epsilon^{\top} \mathcal{J}(\alpha_{L} - \xi) \mathcal{J} \epsilon - \xi \| \epsilon^{\top} \mathcal{J} \|^{2}
< - \kappa V + \eta(t)$$
(23)

for some ξ satisfying $0 < \xi < \alpha_L$, where $\kappa = 2(\alpha_L - \xi)\alpha_J$, $\eta(t) = \frac{1}{4\xi} (\|\Gamma\|(\|\bar{f}_k(\bar{\mathbf{x}}_k)\| + \|\bar{h}_k(\bar{\mathbf{w}}_k)\| + \|\Theta\mathbf{d}\|) + \|\mathbf{p}\|)^2$.

Now, we proceed with finding an upper bound of $\eta(t)$. Since $-\gamma_i(0) + \rho_i^{max} < \rho_i^{\psi_i}(\mathbf{x}_{\phi_i}(0)) < \rho_i^{max}, \mathbf{x}_{\phi_i}(0)$ is such that $\hat{e}_i(\mathbf{x}_{\phi_i}(0), 0) \in \hat{\mathcal{D}}_i = (-1, 0)$. Now, define the set
$$\begin{split} \mathcal{X}_i(t) := \{\mathbf{x}_{\phi_i} \in \mathbb{R}^{n_{P_i}} | -1 < \hat{e}_i(\mathbf{x}_{\phi_i}, t) = \frac{\rho_i^{\psi_i}(\mathbf{x}_{\phi_i}) - \rho_i^{max}}{\gamma_i(t)} < 0\}. \text{ Note that } \mathcal{X}_i(t) \text{ has the property that for } t_1 < t_2, \end{split}$$
 $\mathcal{X}_i(t_2) \subset \mathcal{X}_i(t_1)$ holds since $\gamma_i(t)$ is non-increasing in t. Also note that $\mathcal{X}_i(t)$ is bounded due to condition (ii) of Assumption 4.1 and γ_i is bounded by definition, for all $i \in I_k$. According to [48, Proposition 1.4.4], the inverse image of an open set under a continuous function is open. By defining $\hat{e}_{i,0}(\mathbf{x}_{\phi_i}) := \hat{e}_i(\mathbf{x}_{\phi_i}, 0)$, we obtain that the inverse image $\hat{e}_{i,0}^{-1}(\hat{\mathcal{D}}_i) = \mathcal{X}_i(0)$ is open. Since $\mathbf{x}_{\phi_i} \in \mathcal{X}_i(0)$ is bounded, we obtain that \mathbf{x}_i for all $i \in I_{\phi_i}$ are evolving in a bounded region. Thus, by the continuity of functions f_i , g_i and h_i , it holds that $||f_i(\mathbf{x}_i)||$ and $||g_i(\mathbf{x}_i)g_i(\mathbf{x}_i)^{\top}h_i(d_i(t))||$ are upper bounded, where $d_i(t) = [\gamma_{j_1}(t)\mathbf{1}_{n_{j_1}}; \dots; \gamma_{j_{|\mathcal{N}_i|}}(t)\mathbf{1}_{n_{|\mathcal{N}_i|}}].$ Thus, $||f_k(\bar{\mathbf{x}}_k)||$ and $||\Theta \mathbf{d}||$ are bounded. Note that \mathbf{p} is a column vector with entries $\dot{\gamma}_i(t)\hat{e}_i$. Since $|\dot{\gamma}_i(t)\hat{e}_i| \leq |\dot{\gamma}_i(0)|$ and $|\dot{\gamma}_i(0)|$ is bounded by definition, $\|\mathbf{p}\|$ is bounded as well. Moreover, by combining condition (ii) of Assumption 4.1 and the assumption in the assume-guarante contract that $\mathbf{w}_i(t) \in$ $\mathcal{B}_{\varepsilon}(A_{W_i})$, for all $t \in [0, s]$, where $\mathbf{w}_i = [\mathbf{x}_{j_1}; \dots; \mathbf{x}_{j_{|\mathcal{N}_i|}}]$, it

holds that $\|h_i(\mathbf{w}_i)\|$ is also upper bounded, and thus $\|\bar{h}_k(\bar{\mathbf{w}}_k)\|$ is bounded as well. Additionally, note that $\frac{\partial \rho_i^{\psi_i}(\mathbf{x}_{\phi_i})}{\partial \mathbf{x}_{\phi_i}} = 0$ if and only if $\rho_i^{\psi_i}(\mathbf{x}_{\phi_i}) = \rho_i^{opt}$ since $\rho_i^{\psi}(\mathbf{x}_{\phi_i})$ is concave under Assumption 4.1. However, since $\rho_i^{\psi_i}(\mathbf{x}_{\phi_i}(0)) < \rho_i^{max} < \rho_i^{opt}$, and for all states $\mathbf{x}_{\phi_i} \in \mathcal{X}_i(0)$, $\rho_i^{\psi_i}(\mathbf{x}_{\phi_i}) < \rho_i^{max}$ holds, then, we have for all states $\mathbf{x}_{\phi_i} \in \mathcal{X}_i(0)$, $\frac{\partial \rho_i^{\psi_i}(\mathbf{x}_{\phi_i})}{\partial \mathbf{x}_{\phi_i}} \neq 0_{n_i}$, and $\|\frac{\partial \rho_i^{\psi_i}(\mathbf{x}_{\phi_i})}{\partial \mathbf{x}_{\phi_i}}\|^2 \ge k_\rho > 0$ holds for a positive constant k_ρ . Since

 Γ is a matrix with row vectors $\frac{\partial \rho_i^{\psi_i}(\mathbf{x}_{\phi_i})}{\partial \bar{\mathbf{x}}_k}^{\top}$, we get that $\|\Gamma\|$ is bounded. Consequently, we can define an upper bound $\bar{\eta}$ of $\eta(t)$, for all $\mathbf{x}_{\phi_i} \in \mathcal{X}_i(0)$ for all $i \in I_k$.

Next, define $\hat{\mathcal{D}} := \hat{\mathcal{D}}_1 \times \ldots \times \hat{\mathcal{D}}_{|I_k|}, \ i \in I_k$, and $\hat{e} = [\hat{e}_1; \ldots; \hat{e}_{|I_k|}]$. we show that $\hat{\mathcal{D}}$ is an attraction set. To do this, we first introduce a function $\mathcal{S}(\hat{e}) = 1 - e^{-V(\hat{e})}$ for which $0 < \mathcal{S}(\hat{e}) < 1, \ \forall \hat{e}_i \in \hat{\mathcal{D}}_i, \ \forall i \in I_k, \ \text{and} \ \mathcal{S}(\hat{e}) \to 1 \ \text{as} \ \hat{e} \to \partial \hat{\mathcal{D}}.$ By differentiating $\mathcal{S}(\hat{e})$ we get

$$\dot{\mathcal{S}}(t) = \dot{V}(\hat{e})(1 - \mathcal{S}(\hat{e})). \tag{24}$$

By substituting (23) and inserting $V(\hat{e}) = -\ln(1 - S(\hat{e}))$ in (24), we get

$$\dot{\mathcal{S}}(t) \le -\kappa \left(1 - \mathcal{S}(\hat{e})\right) \left(\ln\left(e^{-\frac{\eta(t)}{\kappa}}\right) - \ln\left(1 - \mathcal{S}(\hat{e})\right)\right). \tag{25}$$

Note that by definition, we have $\kappa > 0$ and $1 - \mathcal{S}(\hat{e}) > 0$. Now define the region $\Omega_{\hat{e}} = \{\hat{e} \in \hat{\mathcal{D}} | \mathcal{S}(\hat{e}) \leq 1 - e^{-\frac{\eta}{\kappa}} \}.$ Since $-\gamma_i(0) + \rho_i^{max} < \rho_i^{\psi_i}(\mathbf{x}_{\phi_i}(0)) < \rho_i^{max}$ holds $\forall i \in I_k$, then we obtain that $\hat{e}_i(\mathbf{x}_{\phi_i}(0)) \in \hat{\mathcal{D}}_i = (-1,0) \ \forall i \in I_k$, and consequently, $S(\hat{e}(0)) < 1$ holds. Let us define $c = S(\hat{e}(0))$ and the set $\Omega_c = \{\hat{e} \in \hat{\mathcal{D}} | \mathcal{S}(\hat{e}) \leq c\}$. Now, consider the case when $c < 1 - e^{-\frac{\bar{\eta}}{\kappa}}$. In this case, $\Omega_c \subset \Omega_{\hat{e}}$, and by (25), $\dot{S}(t) \leq 0$ for all $\hat{e} \in \partial \Omega_{\hat{e}}$, therefore, $\hat{e}(t) \in \Omega_{\hat{e}}$, $\forall t \in \mathbb{R}_{>0}$. Next, consider the other case when $c \ge 1 - e^{-\frac{\eta}{\kappa}}$. In this case $\Omega_{\hat{e}} \subseteq \Omega_c$, and by (25), $\dot{S}(t) < 0$ for all $\hat{e} \in \Omega_c \setminus \Omega_{\hat{e}}$, hence, $\mathcal{S}(\hat{e}) \to \Omega_{\hat{e}}$. Thus, starting from any point within the set Ω_c , $\mathcal{S}(\hat{e}(t))$ remains less than 1. Consequently, the modulated error \hat{e} always evolves within a closed strict subset of $\hat{\mathcal{D}}$ (that is, set $\Omega_{\hat{e}}$ in the case that $c < 1 - e^{-\frac{\bar{\eta}}{\kappa}}$, or set Ω_c in the case that $c \geq 1 - e^{-\frac{\bar{\eta}}{\kappa}}$), which implies that \hat{e} is not approaching the boundary $\partial \hat{\mathcal{D}}$. It follows that the transformed error ϵ is bounded, and thus, ϵ_i is bounded for all $i \in I_k$. Thus, we can conclude that $ho_i^{\psi_i}(\mathbf{x}_{\phi_i}(t))$ evolves within the predefined region (6), i.e., $\mathbf{x}_{\phi_i}(t)$) $\in G_i$ for all $t \in \mathbb{R}_{>0}$. Therefore, we have $\Sigma_i \models \mathcal{C}_i^{\varepsilon}$. By Proposition 3.11, it implies that $\Sigma_i \models_{us} \mathcal{C}_i$.

Part of the proof above was inspired by [49, Thm. 1], where similar Lyapunov arguments were used in the context of funnel-based control of multi-agent systems. However, the results there deal with consensus control of multi-agent systems only and cannot handle temporal logic properties.

Proof of Corollary 4.7. From Theorem 4.5, one can verify that the closed-loop agents under controller (9) satisfy: for all $i \in I$, $\Sigma_i \models_{us} C_i$, and for all $i \in I$, $\prod_{j \in \mathcal{N}_i^a} \overline{\mathbf{Proj}}^j(G_j) \subseteq A_i^a$. Moreover, for all $i \in I$ and for any trajectory $(\mathbf{x}_i, \mathbf{w}_i)$: $\mathbb{R}_{\geq 0} \to X_i \times W_i$ of Σ_i , the choice of parameters of the funnel as in (10)–(15) ensures that $\mathbf{x}_i(0) \in \overline{\mathbf{Proj}}^i(G_i)(0)$. Hence, all conditions required in Theorem 3.8 are satisfied, and thus,

we conclude that $\Sigma \models \mathcal{C} = (\emptyset, \prod_{k \in \overline{I}} \overline{G}_k)$ as a consequence of Theorem 3.8. Therefore, the multi-agent system Σ satisfies the STL task $\overline{\phi} = \wedge_{i=1}^N \phi_i$.

REFERENCES

- [1] H. G. Tanner, A. Jadbabaie, and G. J. Pappas, "Stable flocking of mobile agents, part i: Fixed topology," in 42nd IEEE International Conference on Decision and Control (IEEE Cat. No. 03CH37475), vol. 2. IEEE, 2003, pp. 2010–2015.
- [2] W. Ren and R. W. Beard, "Consensus seeking in multiagent systems under dynamically changing interaction topologies," *IEEE Transactions* on automatic control, vol. 50, no. 5, pp. 655–661, 2005.
- [3] R. Olfati-Saber, J. A. Fax, and R. M. Murray, "Consensus and cooperation in networked multi-agent systems," *Proceedings of the IEEE*, vol. 95, no. 1, pp. 215–233, 2007.
- [4] J. Cortes, S. Martinez, T. Karatas, and F. Bullo, "Coverage control for mobile sensing networks," *IEEE Transactions on robotics and Automation*, vol. 20, no. 2, pp. 243–255, 2004.
- [5] M. Mesbahi and M. Egerstedt, Graph theoretic methods in multiagent networks. Princeton University Press, 2010.
- [6] P. Tabuada, Verification and control of hybrid systems: a symbolic approach. Springer Science & Business Media, 2009.
- [7] C. Belta, B. Yordanov, and E. A. Gol, Formal methods for discrete-time dynamical systems. Springer, 2017, vol. 15.
- [8] M. Kloetzer and C. Belta, "A fully automated framework for control of linear systems from temporal logic specifications," *IEEE Transactions* on Automatic Control, vol. 53, no. 1, pp. 287–297, 2008.
- [9] G. E. Fainekos, A. Girard, H. Kress-Gazit, and G. J. Pappas, "Temporal logic motion planning for dynamic robots," *Automatica*, vol. 45, no. 2, pp. 343–352, 2009.
- [10] M. Egerstedt and X. Hu, "Formation constrained multi-agent control," IEEE transactions on robotics and automation, vol. 17, no. 6, pp. 947– 951, 2001.
- [11] S. G. Loizou and K. J. Kyriakopoulos, "Automatic synthesis of multiagent motion tasks based on ltl specifications," in 2004 43rd IEEE conference on decision and control (CDC)(IEEE Cat. No. 04CH37601), vol. 1. IEEE, 2004, pp. 153–158.
- [12] M. Guo and D. V. Dimarogonas, "Multi-agent plan reconfiguration under local ltl specifications," *The International Journal of Robotics Research*, vol. 34, no. 2, pp. 218–235, 2015.
- [13] Z. Liu, B. Wu, J. Dai, and H. Lin, "Distributed communicationaware motion planning for multi-agent systems from stl and spatel specifications," in 2017 IEEE 56th Annual Conference on Decision and Control (CDC). IEEE, 2017, pp. 4452–4457.
- [14] Z. P. Jiang, A. R. Teel, and L. Praly, "Small-gain theorem for iss systems and applications," *Mathematics of Control, Signals and Systems*, vol. 7, pp. 95–120, 1994.
- [15] S. N. Dashkovskiy, B. S. Rüffer, and F. R. Wirth, "Small gain theorems for large scale systems and construction of iss lyapunov functions," *SIAM Journal on Control and Optimization*, vol. 48, no. 6, pp. 4089– 4118, 2010.
- [16] M. Zamani and M. Arcak, "Compositional abstraction for networks of control systems: A dissipativity approach," *IEEE Trans. Control Netw.* Syst., vol. 5, no. 3, pp. 1003–1015, 2018.
- [17] E. S. Kim, M. Arcak, and S. A. Seshia, "A small gain theorem for parametric assume-guarantee contracts," in 20th Int. Conf. Hybrid Syst., Comput. Control, 2017, pp. 207–216.
- [18] P. Jagtap, A. Swikir, and M. Zamani, "Compositional construction of control barrier functions for interconnected control systems," in Proceedings of the 23rd International Conference on Hybrid Systems: Computation and Control, 2020, pp. 1–11.
- [19] S. Liu, N. Noroozi, and M. Zamani, "Symbolic models for infinite networks of control systems: A compositional approach," *Nonlinear Analysis: Hybrid Systems*, vol. 43, p. 101097, 2021.
- [20] A. Saoud, A. Girard, and L. Fribourg, "Assume-guarantee contracts for continuous-time systems," *Automatica*, vol. 134, p. 109910, 2021.
- [21] M. Sharf, B. Besselink, A. Molin, Q. Zhao, and K. H. Johansson, "Assume/guarantee contracts for dynamical systems: Theory and computational tools," *IFAC-PapersOnLine*, vol. 54, no. 5, pp. 25–30, 2021.
- [22] A. Saoud, A. Girard, and L. Fribourg, "Contract-based design of symbolic controllers for safety in distributed multiperiodic sampled-data systems," *IEEE Trans. Autom. Control*, vol. 66, no. 3, pp. 1055–1070, 2020.

- [23] M. Al Khatib and M. Zamani, "Controller synthesis for interconnected systems using parametric assume-guarantee contracts," in *Amer. Control Conf.*, 2020, pp. 5419–5424.
- [24] Y. Chen, J. Anderson, K. Kalsi, A. D. Ames, and S. Low, "Safety-critical control synthesis for network systems with control barrier functions and assume-guarantee contracts," *IEEE Trans. Control Netw. Syst.*, 2020.
- [25] K. Ghasemi, S. Sadraddini, and C. Belta, "Compositional synthesis via a convex parameterization of assume-guarantee contracts," in 23rd Int. Conf. Hybrid Syst., Comput. Control, 2020, pp. 1–10.
- [26] B. M. Shali, A. van der Schaft, and B. Besselink, "Composition of behavioural assume-guarantee contracts," *IEEE Transactions on Automatic Control*, pp. 1–16, 2022.
- [27] A. Benveniste, B. Caillaud, D. Nickovic, R. Passerone, J.-B. Raclet, P. Reinkemeier, A. Sangiovanni-Vincentelli, W. Damm, T. A. Henzinger, K. G. Larsen *et al.*, "Contracts for system design," 2018.
- [28] V. Raman, A. Donzé, M. Maasoumy, R. M. Murray, A. Sangiovanni-Vincentelli, and S. A. Seshia, "Model predictive control with signal temporal logic specifications," in 53rd Conf. Decis. Control. IEEE, 2014, pp. 81–87.
- [29] L. Lindemann, C. K. Verginis, and D. V. Dimarogonas, "Prescribed performance control for signal temporal logic specifications," in 56th Conf. Decis. Control, 2017, pp. 2997–3002.
- [30] L. Lindemann and D. V. Dimarogonas, "Feedback control strategies for multi-agent systems under a fragment of signal temporal logic tasks," *Automatica*, vol. 106, pp. 284–293, 2019.
- [31] F. Chen and D. V. Dimarogonas, "Leader-follower formation control with prescribed performance guarantees," *IEEE Transactions on Control* of Network Systems, vol. 8, no. 1, pp. 450–461, 2020.
- [32] L. Lindemann and D. V. Dimarogonas, "Barrier function based collaborative control of multiple robots under signal temporal logic tasks," *IEEE Transactions on Control of Network Systems*, vol. 7, no. 4, pp. 1916–1928, 2020.
- [33] S. Liu, A. Saoud, P. Jagtap, D. V. Dimarogonas, and M. Zamani, "Compositional synthesis of signal temporal logic tasks via assumeguarantee contracts," in 2022 IEEE 61st Conference on Decision and Control (CDC). IEEE, 2022, pp. 2184–2189.
- [34] P. Nuzzo, "Compositional design of cyber-physical systems using contracts," Ph.D. dissertation, UC Berkeley, 2015.
- [35] A. Saoud, "Compositional and efficient controller synthesis for cyberphysical systems," Ph.D. dissertation, Université Paris-Saclay (ComUE), 2019.
- [36] O. Maler and D. Nickovic, "Monitoring temporal properties of continuous signals," in FORMATS - FTRTFT, 2004, pp. 152–166.
- [37] A. Donzé and O. Maler, "Robust satisfaction of temporal logic over real-valued signals," in *Int. Conf. FORMATS Syst.*, 2010, pp. 92–106.
- [38] G. E. Fainekos and G. J. Pappas, "Robustness of temporal logic specifications for continuous-time signals," *Theor. Comput. Sci.*, vol. 410, no. 42, pp. 4262–4291, 2009.
- [39] D. Aksaray, A. Jones, Z. Kong, M. Schwager, and C. Belta, "Q-learning for robust satisfaction of signal temporal logic specifications," in 55th Conf. Decis. Control. IEEE, 2016, pp. 6565–6570.
- [40] L. Lindemann and D. V. Dimarogonas, "Efficient automata-based planning and control under spatio-temporal logic specifications," in *Amer. Control Conf.* IEEE, 2020, pp. 4707–4714.
- [41] J. L. Gross and J. Yellen, Graph theory and its applications. CRC press, 2005.
- [42] M. Guo and D. V. Dimarogonas, "Reconfiguration in motion planning of single-and multi-agent systems under infeasible local ltl specifications," in 52nd IEEE Conference on Decision and Control. IEEE, 2013, pp. 2758–2763.
- [43] R. Goedel, R. G. Sanfelice, and A. R. Teel, "Hybrid dynamical systems: modeling stability, and robustness," 2012.
- [44] C. P. Bechlioulis and G. A. Rovithakis, "Robust adaptive control of feedback linearizable mimo nonlinear systems with prescribed performance," *IEEE Transactions on Automatic Control*, vol. 53, no. 9, pp. 2090–2099, 2008.
- [45] M. Charitidou and D. V. Dimarogonas, "Signal temporal logic task decomposition via convex optimization," *IEEE Control Syst. Lett.*, 2021.
- [46] A. Girard, G. Gössler, and S. Mouelhi, "Safety controller synthesis for incrementally stable switched systems using multiscale symbolic models," *IEEE Trans. Autom. Control*, vol. 61, no. 6, pp. 1537–1549, 2015.
- [47] Y. Liu, J. J. Zhu, R. L. Williams II, and J. Wu, "Omni-directional mobile robot controller based on trajectory linearization," *Robot. Auton. Syst.*, vol. 56, no. 5, pp. 461–479, 2008.
- [48] J.-P. Aubin and H. Frankowska, Set-valued analysis. Springer Science & Business Media, 2009.

[49] Y. Karayiannidis, D. V. Dimarogonas, and D. Kragic, "Multi-agent average consensus control with prescribed performance guarantees," in 51st Conf. Decis. Control. IEEE, 2012, pp. 2219–2225.