# Model-based causal feature selection for general response types

Lucas Kook<sup>1</sup><sup>\*</sup>, Sorawit Saengkyongam<sup>2</sup>, Anton Rask Lundborg<sup>1</sup>, Torsten Hothorn<sup>3</sup>, Jonas Peters<sup>2</sup>

<sup>1</sup>Department of Mathematical Sciences, University of Copenhagen <sup>2</sup>Seminar for Statistics, ETH Zurich <sup>3</sup>Epidemiology, Biostatistics & Prevention Institute, University of Zurich

#### Abstract

Discovering causal relationships from observational data is a fundamental yet challenging task. Invariant causal prediction (ICP, Peters et al., 2016) is a method for causal feature selection which requires data from heterogeneous settings and exploits that causal models are invariant. ICP has been extended to general additive noise models and to nonparametric settings using conditional independence tests. However, the latter often suffer from low power (or poor type I error control) and additive noise models are not suitable for applications in which the response is not measured on a continuous scale, but reflects categories or counts. Here, we develop transformation-model (TRAM) based ICP, allowing for continuous, categorical, count-type, and uninformatively censored responses (these model classes, generally, do not allow for identifiability when there is no exogenous heterogeneity). As an invariance test, we propose TRAM-GCM based on the expected conditional covariance between environments and score residuals with uniform asymptotic level guarantees. For the special case of linear shift TRAMs, we also consider TRAM-Wald, which tests invariance based on the Wald statistic. We provide an open-source R package **tramicp** and evaluate our approach on simulated data and in a case study investigating causal features of survival in critically ill patients.

### 1 Introduction

#### 1.1 Motivation

Establishing causal relationships from observational data is a common goal in several scientific disciplines. However, systems are often too complex to allow for recovery of the full causal structure underlying the data-generating process. In this work, we consider the easier task of uncovering the causal drivers of a particular response variable of interest. We present methods, theoretical results and user-friendly software for model-based causal feature selection, where the response may represent a binary, ordered, count, or continuous outcome and may additionally be uninformatively censored. We propose TRAMICP for causal feature selection, which is based on invariant causal

<sup>\*</sup>Email: lucasheinrich.kook@gmail.com · Preprint · Version March 13, 2024 · Licensed under CC-BY.

LK is now at the Vienna University of Economics and Business and carried out part of this work at the University of Zurich and at the Vienna University of Economics and Business.

prediction (ICP, Peters et al., 2016) and a flexible class of regression models, called transformation models (TRAMS, Hothorn et al., 2018). TRAMICP relies on data from heterogeneous environments and the assumption, that the causal mechanism of the response given its direct causes (direct w.r.t. the considered sets of covariates) is correctly specified by a TRAM and does not change across those environments (Haavelmo, 1943; Frisch et al., 1948; Aldrich, 1989; Pearl, 2009; Schölkopf et al., 2012). The causal TRAM will then produce score residuals (residuals defined specifically for TRAMs and potentially censored observations) that are invariant across the environments. We propose an invariance test based on the expected conditional covariance between the score residuals and the environments given a subset S of the covariates, called TRAM-GCM. With this invariance test, TRAMICP recovers a subset of the direct causes with high probability, by fitting a TRAM for all subsets of covariates, computing score residuals, testing whether those score residuals are uncorrelated with the residualized environments and lastly, intersecting all subsets for which the null hypothesis of invariance test, TRAM-Wald, based on the Wald statistic for testing whether main and interaction effects involving the environments are zero.

We illustrate the core ideas of TRAMICP in the following example with a binary response and the logistic regression model (McCullagh and Nelder, 2019), which is a TRAM. We defer all details on how TRAMs and score residuals are defined to Section 2 and describe the TRAM-GCM and TRAM-Wald invariance tests in Section 3 and Appendix A1, respectively.

**Example 1** (Invariance in binary generalized linear models). Consider the following structural causal model (Pearl, 2009) over  $(Y, X^1, X^2, E)$ :



where  $N_E \sim \text{Bernoulli}(0.5)$ ,  $N_1 \sim N(0,1)$ ,  $N_2 \sim N(0,1)$ ,  $N_Y$  are jointly independent noise variables and  $N_Y$  follows a standard logistic distribution. Here, E encodes two environments in which the distribution of  $X^1$  and  $X^2$  differ, but the causal mechanism of Y given its direct causes  $X^1$  does not change.

Let us assume that both the above structural causal model and its implied structure is unknown and that we observe an i.i.d. sample  $\{(e_i, x_i^1, x_i^2, y_i)\}_{i=1}^n$  from the joint distribution of  $(E, X^1, X^2, Y)$ . We further know that Y given its direct causes is correctly specified by a logistic regression. All remaining conditionals do not need to satisfy any model assumptions. Our task is now to infer (a subset of) the direct causes of Y.

To do so, for each subset of the covariates  $\mathbf{X}^S$ ,  $S \subseteq \{1, 2\}$  (i.e., for  $\emptyset$ ,  $\{1\}$ ,  $\{2\}$  and  $\{1, 2\}$ ), we now (i) fit a binary logistic regression model, (ii) compute the score residuals  $y_i - \widehat{\mathbb{P}}(Y = 1 \mid \mathbf{X}^S = \mathbf{x}_i^S)$  (from the logistic regression) and residualized environments  $e_i - \widehat{\mathbb{P}}(E = 1 \mid \mathbf{X}^S = \mathbf{x}_i^S)$  (via a random forest), and (iii) test whether the two residuals are correlated. Figure 1 shows the residuals obtained in step (iii) for each non-empty subset of the covariates.

In this example, even though the model using  $\{X^1, X^2\}$  achieves higher predictive accuracy than the model using the causal parent  $\{X^1\}$ , only the model  $Y \mid X^1$  is stable across the environments. If more than one set is invariant, one can take the intersection of the invariant sets to obtain a

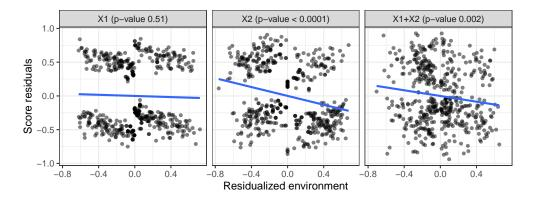


Figure 1: Invariance in binary generalized linear models. By the data generating mechanism in Example 1, we know that the conditional distribution of Y given its direct cause  $X^1$  does not change across the two environments E = 0 and E = 1. When predicting both Y and E from the three sets of covariates  $\{1\}$ ,  $\{2\}$  and  $\{1, 2\}$ , the resulting residuals are uncorrelated only when conditioning on the invariant set  $\{1\}$ . The *p*-values of the invariance test we introduce in Section 3.1.1 are shown in the panel strips for the corresponding subset of covariates (we have also added linear model fits, see blue lines). The empty set is omitted, since the score residuals and residualized environments only take two values.

subset of the direct causes of Y (Peters et al., 2016).

With our openly available R package tramicp (https://CRAN.R-project.org/package=tramicp) the analysis in this example can be reproduced with the following code, where df is a data frame with 500 independent observations from the structural causal model above.

#### 1.2 Related work

Several algorithms exist to tackle the problem of causal discovery, i.e., learning the causal graph from data, including constraint-based and score-based methods (Spirtes et al., 2000; Chickering, 2002; Pearl, 2009; Glymour et al., 2019). Assuming faithfulness, one can hope to recover the causal graph up to the Markov equivalence class (Verma and Pearl, 1990; Andersson et al., 1997; Tian and Pearl, 2001), for which several algorithms have been proposed based on observational data, interventional data, or a combination of both (Spirtes et al., 2000; Chickering, 2002; Castelo and Kocka, 2003; He and Geng, 2008; Hauser and Bühlmann, 2015). However, in many real-world applications learning the full causal graph may be too ambitious or unnecessary for tackling the problem at hand. As opposed to causal discovery, causal feature selection aims to identify the direct causes of a given variable of interest (the response) from potentially many measured covariates, instead of the full graph (Guyon et al., 2007).

Invariant causal prediction (ICP) is an approach to causal feature selection which exploits invariance of the conditional distribution of a response given its direct causes under perturbations of the covariates (ICP, Peters et al., 2016). ICP can be formulated from a structural causal modeling, as well as potential outcome perspective (Hernán and Robins, 2010). In contrast to constraintand score-based algorithms, ICP requires a specific response variable and data from heterogeneous environments.

ICP builds on the concept of invariance and can generally be formulated as conditional independence between the response and the environments given a candidate set (Heinze-Deml et al., 2018). Thus, nonparametric conditional independence tests (Fukumizu et al., 2007; Zhang et al., 2011; Candès et al., 2018; Strobl et al., 2019; Berrett et al., 2019) can, in principle, always be applied. However, if one of the conditioning variables is continuous, conditional independence testing is not feasible without further assumptions in the sense that there is no test that simultaneously is level and has non-trivial power (Shah and Peters, 2020). This holds also if the environments are discrete (Shah and Peters, 2020, Remark 4).

As an alternative to conditional independence testing, model-based formulations of ICP have been formulated for linear (Peters et al., 2016) and non-linear additive noise models ("invariant residual distribution test" proposed in Heinze-Deml et al., 2018). Diaz et al. (2022) use an "invariant target prediction" test from Heinze-Deml et al. (2018) for testing invariance with a binary response by nonparametrically comparing out-of-sample area under the receiver operating characteristic (ROC) curve (AUC). Under correct model specification, model-based ICP can have considerably higher power than its nonparametric alternative. Model-based ICP has been extended to generalized linear models (GLMs, see dicussion in Peters et al., 2016) and sequential data (Pfister et al., 2019). ICP for GLMs and additive and multiplicative hazard models has been investigated in Laksafoss (2020).

Many applications feature complex response types, such as ordinal scales, survival times, or counts and the data-generating mechanism can seldomly be assumed to be additive in the noise. This is reflected in the most common model choices for these responses, namely proportional odds logistic (McCullagh, 1980; Tutz, 2011), Cox proportional hazards (Cox, 1972), and generalized linear models (McCullagh and Nelder, 2019), which do not assume additive noise in general. Together, non-continuous responses and non-additive noise render many causal feature selection algorithms inapplicable. Moreover, proposed extensions to GLMs and hazard-based models rely on case-specific definitions of invariance and thus a unified view on linear, generalized linear, hazards, and general distributional regression is yet to be established.

In practice, a model-based approach can be desirable, because it leads to interpretable effect estimates, such as odds or hazard ratios. However, there is a trade-off between model intelligibility and misspecification. Many commonly applied regression models are not closed under marginalization or the inclusion or exclusion of covariates that are associated with the response (collapsibility, Greenland, 1996; Greenland et al., 1999; Didelez and Stensrud, 2022, see also Appendix A2).

#### 1.3 Summary

Formally, we are interested in discovering the direct causes of a response  $Y \in \mathcal{Y} \subseteq \mathbb{R}$  among a potentially large number of covariates  $\mathbf{X} \in \mathcal{X}_1 \times \cdots \times \mathcal{X}_d \subseteq \mathbb{R}^d$ . Consider a set  $S_* \subseteq \{1, \ldots, d\}$  (the reader may think about the "direct causes" of Y) and assume that  $Y \mid \mathbf{X}^{S_*}$  is correctly specified by a TRAM while all other conditionals remain unspecified. In Section 2.2, we define structural causal TRAMs and there,  $S_*$  will be the set of causal parents of Y. Thus, from now on, we refer to  $S_*$  as the causal parents of Y. TRAMs characterize the relationship between features and response via the conditional cumulative distribution function (CDF)  $F_{Y|\mathbf{X}^{S_*}=\mathbf{x}^{S_*}}(y) \coloneqq \mathbb{P}(Y \leq y \mid \mathbf{X}^{S_*}=\mathbf{x}^{S_*})$  on the quantile-scale of a user-specified CDF  $F_Z$ . More specifically, when using TRAMs, one models

the increasing function  $h(\cdot | \mathbf{x}^{S_*}) \coloneqq F_Z^{-1} \circ F_{Y|\mathbf{X}^{S_*}=\mathbf{x}^{S_*}}(\cdot)$ , called a transformation function. The name stems from the fact that for all  $\mathbf{x}^{S_*}$  its (generalized) inverse transforms samples of  $Z \sim F_Z$ to samples from the conditional distribution  $Y | \mathbf{X}^{S_*} = \mathbf{x}^{S_*}$ . Specific choices of  $F_Z$  and further modeling assumptions on the functional form of h give rise to many well-known models (examples below). Throughout the paper we illustrate TRAMICP with a binary response (Ex. 2) and give additional examples with a count and survival response in Appendix A3. None of the examples can be phrased as additive noise models of the form  $Y = f(X) + \varepsilon$  with  $X \perp \varepsilon$ . Together with the hardness of conditional independence testing (Shah and Peters, 2020, see also above), this motivates the need for causal feature selection algorithms in more flexible non-additive noise models.

**Example 2** (Binary logistic regression). The binary logistic regression model (binomial GLM) with  $\mathcal{Y} \coloneqq \{0, 1\}$  can be phrased in terms of the conditional distribution  $F_{Y|X^{S_*}=x^{S_*}}(0) = \operatorname{expit}(\vartheta - (x^{S_*})^\top \beta)$ , where  $\operatorname{expit}(\cdot) = \operatorname{logit}^{-1}(\cdot) = (1 + \exp(-\cdot))^{-1}$  denotes the standard logistic CDF, and  $\vartheta$  denotes the baseline  $(x^{S_*} = 0)$  log-odds for belonging to class 0 rather than 1. Here,  $\beta$  is interpretable as a vector of log odds-ratios. The model can informally be written as  $F_{Y|X^{S_*}=x^{S_*}}(y) = \exp((h_Y(y) + (x^{S_*})^\top \beta))$ , where  $h_Y(0) \coloneqq \vartheta$  and  $h_Y(1) \coloneqq +\infty$ . The latter way of writing the model extends to ordered responses with more than two levels  $\mathcal{Y} \coloneqq \{y_1, y_2, \ldots, y_K\}$  with  $y_1 < y_2 < \cdots < y_K$ ,  $h_Y(y_k) \coloneqq \vartheta_k$ , for all k and for  $k = 2, \ldots, K$ ,  $\vartheta_k > \vartheta_{k-1}$ , using the convention  $\vartheta_K = +\infty$  (see McCullagh, 1980, proportional odds logistic regression).

In Example 2, we have assumed that the response given its causal parents is correctly specified by an linear shift TRAM (see Definition 5 for more details). If conditioning on a set that is not  $S^*$  always yielded a model misspecification, one could attempt to identify the set of causal parents by testing, for different sets  $X^S$  of covariates, whether the model for Y given  $X^S$  is correctly specified. However, in Proposition 10 below, we prove that, in general, such a procedure does not work. More precisely, there exists a pair of structural causal models such that both induce the same observational distribution, and in both, the response given its causal parents is correctly specified by an (linear shift) TRAM but the parental sets differ.

In this work, following a line of work in causal discovery (Peters et al., 2016; Meinshausen et al., 2016; Heinze-Deml et al., 2018; Christiansen and Peters, 2020), we instead assume to have access to data from heterogeneous environments. Given such data, we define invariance in TRAMs and propose invariance tests based on the expected conditional covariance between the environments and score residuals (TRAM-GCM) and an invariance test based on the Wald statistic for linear shift TRAMs in particular (TRAM-Wald). We prove that the TRAM-GCM test is uniformly asymptotically level  $\alpha$  for any  $\alpha \in (0, 1)$  (Theorem 15) and demonstrate empirically that it has power comparable to or higher than nonparametric conditional independence testing assumptions for continuous distributions (Shah and Peters, 2020), our theoretical results show that, under mild assumptions on the relationship between E and X, the model class of TRAMs can be sufficiently restrictive to allow for useful conditional independence tests.

The rest of this paper is structured as follows. Section 2.1 gives a technical introduction to transformation models which can be skipped at first reading. We introduce structural causal TRAMS in Section 2.2 and show that in this class, the set of causal parents is, in general, not identified (Section 2.3). In Section 3, we present the proposed TRAM-GCM invariance test and its theoretical guarantees. We apply TRAMICP to discover causal features of survival in critically ill hospitalized patients in Section 4.

### 2 Using transformation models for causal inference

Transformation models, as introduced by Box and Cox (1964) in their earliest form, are models for the conditional cumulative distribution function of a response given covariates (Doksum, 1974; Bickel and Doksum, 1981; Cheng et al., 1995; Hothorn et al., 2014). TRAMS transform the response conditional on covariates such that the transformed response can be modelled on a fixed, continuous latent scale. Given data and a finite parameterization, the transformation can be estimated via maximum likelihood (Hothorn et al., 2018). We formally define TRAMS as a class of non-linear nonadditive noise models depending on the sample space of both response and covariates. Our treatment of TRAMS may appear overly mathematical; however, the formalism is needed to formulate and prove the identification result (see Proposition 10 in Section 2.3) and the uniform asymptotic level guarantee for the TRAM-GCM invariance test (Theorem 15). A more intuitive introduction to TRAMS can be found in Hothorn et al. (2018), for example. We then embed TRAMS into a causal modeling framework, using structural causal models (SCMs, Pearl, 2009; Bongers et al., 2021). We also adapt standard results from parametric (Hothorn et al., 2018) and semi-parametric (McLain and Ghosh, 2013) maximum likelihood estimation enabling us to obtain results on consistency and asymptotic normality, which are exploited by the proposed invariance tests.

#### 2.1 Transformation models

Let  $\mathbb{R} := \mathbb{R} \cup \{-\infty, +\infty\}$  denote the extended real line. Throughout the paper, let  $\mathcal{Z}$  denote the set of functions  $F_Z : \mathbb{R} \to [0,1]$  that are (i) strictly increasing with  $\lim_{x\to-\infty} F_Z(x) = 0$ ,  $\lim_{x\to\infty} F_Z(x) = 1$ , (ii) three-times differentiable and have a log-concave derivative  $f_Z = F'_Z$  when restricted to  $\mathbb{R}$ , and (iii) satisfy  $F_Z(-\infty) = 0$  and  $F_Z(+\infty) = 1$ . We call  $\mathcal{Z}$  the set of extended differentiable cumulative distribution functions. Given that a CDF  $F : \mathbb{R} \to \mathbb{R}$  satisfies (i) and (ii), we may add (iii) and refer to the resulting function as an extended CDF. For instance, the extended standard logistic CDF is given by  $F_{SL}(z) = (1 + \exp(-z))^{-1}$  for all  $z \in \mathbb{R}$  and  $F_{SL}(-\infty) = 0$  and  $F_{SL}(+\infty) = 1$ . Besides  $F_{SL}$ , in our applications, we consider the extended versions of the standard normal CDF  $\Phi$ , and the standard minimum extreme value CDF  $F_{\min EV} : z \mapsto 1 - \exp(-\exp(z))$ . By slight abuse of notation, we use the same letters  $\Phi, F_{SL}, F_{\min EV}$ , for the extended CDFs. In general, specification of a transformation model requires choosing a particular  $F_Z \in \mathcal{Z}$ . Further, for a symmetric positive semi-definite matrix A, let  $\lambda_{\min}(A)$  denote its smallest eigenvalue and  $||A||_{op}$ denote its operator norm. For all  $n \in \mathbb{N}$ , we write [n] as shorthand for  $\{1, \ldots, n\}$ .

We call a function  $h : \mathbb{R} \to \overline{\mathbb{R}}$  extended right-continuous and increasing (ERCI) on  $\mathcal{Y} \subseteq \mathbb{R}$ if (i) it is right-continuous and strictly increasing on  $\mathcal{Y}$  and fulfills  $h(\min \mathcal{Y}) > -\infty$  (if  $\min \mathcal{Y}$ exists), (ii) for all  $y < \inf \mathcal{Y}$ , we have  $h(y) = -\infty$ , (iii) for all  $y > \sup \mathcal{Y}$ , we have  $h(y) = +\infty$ , (iv) for all  $t \in (\inf \mathcal{Y}, \sup \mathcal{Y}) \setminus \mathcal{Y}$ , we have  $h(t) = h(\underline{t})$ , where  $\underline{t} := \sup\{v \in \mathcal{Y} : v < t\}$  and (v)  $\lim_{v \to -\infty} h(v) = -\infty$  and  $\lim_{v \to \infty} h(v) = \infty$ . Condition (iv) is needed to ensure that h is piecewise constant outside of  $\mathcal{Y}$ . Finally, for a function  $f : \mathbb{R} \to \mathbb{R}$ , we denote the derivative  $f' : \mathbb{R} \to \mathbb{R}$ s.t. for all  $x \in \mathbb{R}$ ,  $f'(x) = \frac{\mathrm{d}}{\mathrm{d}u} f(u)|_{u=x}$ . We are now ready to define the class of transformation models.

**Definition 3** (Transformation model). Let  $\mathcal{Y} \subseteq \mathbb{R}$  and  $\mathcal{X} \coloneqq \mathcal{X}_1 \times \ldots \times \mathcal{X}_d \subseteq \mathbb{R}^d$ , where for all i,  $\mathcal{X}_i \subseteq \mathbb{R}$ . The set of all *transformation functions* on  $\mathcal{Y} \times \mathcal{X}$  is defined as

$$\mathcal{H}^*_{\mathcal{Y},\mathcal{X}} \coloneqq \left\{ h: \mathbb{R} \times \mathcal{X} \to \overline{\mathbb{R}} \, \big| \, \forall \boldsymbol{x} \in \mathcal{X}, \, \, h(\boldsymbol{\cdot} \mid \boldsymbol{x}) \text{ is ERCI on } \mathcal{Y} \right\}$$

Then, for a fixed error distribution  $F_Z \in \mathcal{Z}$  and a set of transformation functions  $\mathcal{H}_{\mathcal{Y},\mathcal{X}} \subseteq \mathcal{H}^*_{\mathcal{Y},\mathcal{X}}$ , the family of TRAMS  $\mathcal{M}(F_Z, \mathcal{Y}, \mathcal{X}, \mathcal{H}_{\mathcal{Y},\mathcal{X}})$  is defined as the following set of conditional cumulative distribution functions<sup>1</sup> (see also Definition 2 in Hothorn et al., 2018):

$$\mathcal{M}(F_Z, \mathcal{Y}, \mathcal{X}, \mathcal{H}_{\mathcal{Y}, \mathcal{X}}) \coloneqq \left\{ F_{Y \mid \boldsymbol{X} = \cdot} : \mathbb{R} \times \mathcal{X} \to [0, 1] \right| \\ \exists h \in \mathcal{H}_{\mathcal{Y}, \mathcal{X}} : \forall \boldsymbol{x} \in \mathcal{X} \ \forall y \in \mathbb{R}, \ F_{Y \mid \boldsymbol{X} = \boldsymbol{x}}(y) = F_Z(h(y \mid \boldsymbol{x})) \right\}.$$

As such, a single TRAM is fully specified by  $(F_Z, h)$ ,  $F_Z \in \mathcal{Z}, h \in \mathcal{H}_{\mathcal{Y}, \mathcal{X}}$ . The condition that for all  $\boldsymbol{x} \in \mathcal{X}, h(\cdot | \boldsymbol{x})$  is ERCI on  $\mathcal{Y}$  ensures that the support of the induced conditional distribution specified by  $F_{Y|\boldsymbol{X}=\boldsymbol{x}}$  is  $\mathcal{Y}$ . Further, for all  $\boldsymbol{x} \in \mathcal{X}$  and  $z \in \mathbb{R}$ , we write  $h^{-1}(z | \boldsymbol{x}) \coloneqq \inf\{y \in \mathcal{Y} : z \leq h(y | \boldsymbol{x})\}$  for the inverse transformation function.

The inverse transformation function  $h^{-1}(\cdot | \boldsymbol{x})$  at a given  $\boldsymbol{x}$  can be interpreted analogously to a quantile function: Given some  $\boldsymbol{X} = \boldsymbol{x}$ , we can obtain an observation from  $F_{Y|\boldsymbol{X}=\boldsymbol{x}}$  by sampling an observation from  $F_Z$  and passing it through  $h^{-1}(\cdot | \boldsymbol{x})$ .

In statistical modelling, it is common to additionally assume additivity of the effects of X on a specific scale. For instance, in linear regression the covariates enter as a linear predictor on the scale of the conditional mean. In this work, we restrict ourselves to the class of shift TRAMS in which additivity is assumed on the scale of the transformation function.

**Definition 4** (Shift TRAMS). Let  $\mathcal{Y}$ ,  $\mathcal{X}$  and  $F_Z \in \mathcal{Z}$  be as in Definition 3. Further, let  $\mathcal{F} := \{f : \mathcal{X} \to \mathbb{R} \mid f \text{ measurable}\}$  and  $\mathcal{H}_{\mathcal{Y}} := \{h_Y : \mathbb{R} \to \overline{\mathbb{R}} \mid h_Y \text{ is ERCI on } \mathcal{Y}\}$ . Let the set of *shift transformation functions* be defined as

$$\mathcal{H}_{\mathcal{Y},\mathcal{X}}^{\text{shift}} \coloneqq \left\{ h \in \mathcal{H}_{\mathcal{Y},\mathcal{X}}^* \mid \exists h_Y \in \mathcal{H}_{\mathcal{Y}}, \ f \in \mathcal{F} : \forall \boldsymbol{x} \in \mathcal{X}, \ h(\boldsymbol{\cdot} \mid \boldsymbol{x}) = h_Y(\boldsymbol{\cdot}) - f(\boldsymbol{x}) \right\}$$

Then,  $\mathcal{M}(F_Z, \mathcal{Y}, \mathcal{X}, \mathcal{H}_{\mathcal{Y}, \mathcal{X}}^{\text{shift}})$  denotes the family of *shift* TRAMs and a TRAM  $F_Z \circ h$  is called *shift* TRAM iff  $h \in \mathcal{H}_{\mathcal{Y}, \mathcal{X}}^{\text{shift}}$ . Further, any  $h_Y \in \mathcal{H}_{\mathcal{Y}}$  is referred to as a *baseline transformation*.

We next introduce the subset of linear shift TRAMS in which the covariates enter as a linear predictor.

**Definition 5** (Linear shift TRAMS). Consider shift TRAMS specified by  $F_Z, \mathcal{Y}, \mathcal{X}, \mathcal{F}, \mathcal{H}_{\mathcal{Y}, \mathcal{X}}^{\text{shift}}$ , as in Definition 4. Let  $\boldsymbol{b} : \mathcal{X} \to \mathbb{R}^b$  be a finite collection of basis transformations and define  $\mathcal{F}_{\boldsymbol{b}} \coloneqq \{f \in \mathcal{F} \mid \exists \boldsymbol{\beta} \in \mathbb{R}^b \text{ s.t. } f(\boldsymbol{\cdot}) = \boldsymbol{b}(\boldsymbol{\cdot})^\top \boldsymbol{\beta} \}$ . The set of *linear shift transformation functions w.r.t.*  $\boldsymbol{b}$  is defined as

$$\mathcal{H}_{\mathcal{Y},\mathcal{X}}^{\text{linear}}(\boldsymbol{b}) \coloneqq \left\{ h \in \mathcal{H}_{\mathcal{Y},\mathcal{X}}^{\text{shift}} \, \big| \, \exists h_Y \in \mathcal{H}_{\mathcal{Y}}, \, f \in \mathcal{F}_{\boldsymbol{b}} : \forall \boldsymbol{x} \in \mathcal{X} : h(\boldsymbol{\cdot} \mid \boldsymbol{x}) = h_Y(\boldsymbol{\cdot}) - f(\boldsymbol{x}) \right\}.$$

Then,  $\mathcal{M}(F_Z, \mathcal{Y}, \mathcal{X}, \mathcal{H}_{\mathcal{Y}, \mathcal{X}}^{\text{linear}}(\boldsymbol{b}))$  denotes the family of *linear shift* TRAMs w.r.t. **b**. Further, a TRAM  $F_Z \circ h$  is called *linear shift* TRAM w.r.t. **b** iff  $h \in \mathcal{H}_{\mathcal{Y}, \mathcal{X}}^{\text{linear}}(\boldsymbol{b})$ . For the special case of  $\boldsymbol{b} : \boldsymbol{x} \mapsto \boldsymbol{x}$ , we write  $\mathcal{H}_{\mathcal{Y}, \mathcal{X}}^{\text{linear}}$  and refer to the class and its members as *linear shift* TRAMs.

Estimation and inference in TRAMS can be based on the log-likelihood function – if it exists. The following assumption ensures that this is the case.

<sup>&</sup>lt;sup>1</sup>In Proposition 27 in Appendix E2, we show that  $\mathcal{M}$  indeed only contains CDFs.

**Assumption 1.** We have  $\mathcal{H}_{\mathcal{Y},\mathcal{X}} \subseteq \mathcal{H}_{\mathcal{Y},\mathcal{X}}^{\text{shift}}$ . Furthermore, if  $\mathcal{Y}$  is uncountable,  $F_Z, \mathcal{X}, \mathcal{H}_{\mathcal{Y},\mathcal{X}}$  are such that for all  $x \in \mathcal{X}$  and  $h \in \mathcal{H}_{\mathcal{Y},\mathcal{X}}$ ,

$$f_{Y|\boldsymbol{X}=\boldsymbol{x}}(\cdot;h) \coloneqq F_Z'(h(\cdot \mid \boldsymbol{x}))h'(\cdot \mid \boldsymbol{x}),\tag{1}$$

where  $h'(y \mid \boldsymbol{x}) \coloneqq \frac{\mathrm{d}}{\mathrm{d}v}h(v \mid \boldsymbol{x})|_{v=y}$ , is well-defined and a density (w.r.t. Lebesgue measure) of the conditional CDF induced by the TRAM.

Assumption 1 allows us to define (strictly positive) canonical conditional densities with respect to a fixed measure that we denote by  $\mu$ : If  $\mathcal{Y}$  is countable, we let  $\mu$  denote the counting measure on  $\mathcal{Y}$  and for all  $y \in \mathcal{Y}$ , define the canonical conditional density by  $f_{Y|\mathbf{X}=\mathbf{x}}(y;h) \coloneqq F_Z(h(y \mid \mathbf{x})) - F_Z(h(y \mid \mathbf{x})))$ , where  $y \coloneqq \sup\{v \in \mathcal{Y} : v < y\}^2$ . If  $\mathcal{Y}$  is uncountable, we let  $\mu$  denote the Lebesgue measure restricted to  $\mathcal{Y}$  and the canonical conditional density is then defined by (1). In either case,  $\mathcal{H}_{\mathcal{Y},\mathcal{X}} \subseteq \mathcal{H}_{\mathcal{Y},\mathcal{X}}^{\text{shift}}$  ensures that for all  $\mathbf{x}$  and  $y \in \mathcal{Y}$ ,  $f_{Y|\mathbf{X}=\mathbf{x}}(y;h) > 0$ . Thus, for  $(F_Z, \mathcal{Y}, \mathcal{X}, \mathcal{H}_{\mathcal{Y},\mathcal{X}})$ satisfying Assumption 1, we can define the TRAM log-likelihood as  $\ell : \mathcal{H}_{\mathcal{Y},\mathcal{X}} \times \mathcal{Y} \times \mathcal{X} \to \mathbb{R}$  with  $\ell(h; y, \mathbf{x}) \coloneqq \log f_{Y|\mathbf{X}=\mathbf{x}}(y;h)$ .

When applying ICP to linear additive noise models, invariance can be formulated as uncorrelatedness between residuals and environments. In TRAMS, however, the response can be categorical, reducing the usefulness of classical residuals. Instead, score residuals (Lagakos, 1981; Korepanova et al., 2020; Kook et al., 2022) are a natural choice for testing invariance of TRAMS. Score residuals were first introduced by Lagakos (1981) for multiplicative hazard models (see also Korepanova et al., 2020, for non-multiplicative hazard models) and extended to linear shift TRAMS by Kook et al. (2022, Definition 2). Score residuals coincide with scaled least-squares residuals in linear regression with normal errors and martingale residuals in the Cox proportional hazards model (Barlow and Prentice, 1988) and directly extend to censored responses (Lagakos, 1981; Farrington, 2000). In this work, score residuals play a major role in formulating invariance tests (Section 3) and have been used for causal regularization in a distributional version of anchor regression (Rothenhäusler et al., 2021; Kook et al., 2022). For defining score residuals, we require the following assumption (which, by definition, is satisfied for  $\mathcal{H}_{\mathcal{Y},\mathcal{X}}^{\text{shift}}$  and  $\mathcal{H}_{\mathcal{Y},\mathcal{X}}^{\text{linear}}$ ).

Assumption 2.  $\mathcal{H}_{\mathcal{Y},\mathcal{X}}$  is closed under scalar addition, that is, for all  $h \in \mathcal{H}_{\mathcal{Y},\mathcal{X}}$  and  $\alpha \in \mathbb{R}$ , we have<sup>3</sup>  $h + \alpha \in \mathcal{H}_{\mathcal{Y},\mathcal{X}}$ .

**Definition 6** (Score residuals, Lagakos, 1981; Kook et al., 2022). Let  $\mathcal{Y}, \mathcal{X}, F_Z \in \mathcal{Z}$  and  $\mathcal{H}_{\mathcal{Y},\mathcal{X}} \subseteq \mathcal{H}^*_{\mathcal{Y},\mathcal{X}}$  be as in Definition 3. Impose Assumptions 1 and 2. Then, considering  $\alpha \in \mathbb{R}$ , the *score* residual  $R : \mathcal{H}_{\mathcal{Y},\mathcal{X}} \times \mathcal{Y} \times \mathcal{X} \to \mathbb{R}$  is defined as

$$R: (h; y, \boldsymbol{x}) \mapsto \frac{\partial}{\partial \alpha} \ell(h + \alpha; y, \boldsymbol{x}) \Big|_{\alpha = 0}.$$

**Example 7** (Binary logistic regression, cont'd). The family of binary linear shift logistic regression models is given by  $\mathcal{M}(F_{\mathrm{SL}}, \{0, 1\}, \mathcal{X}, \mathcal{H}_{\mathcal{Y}, \mathcal{X}}^{\mathrm{linear}})$ . We can thus write for all  $\boldsymbol{x} \in \mathcal{X}$ ,  $h(\cdot | \boldsymbol{x}) := h_Y(\cdot) - \boldsymbol{x}^\top \boldsymbol{\beta}$  with  $h_Y(0) := \vartheta$  and, by convention,  $h_Y(1) := +\infty$ . The likelihood contribution for a given observation  $(\boldsymbol{y}, \boldsymbol{x})$  is  $F_{\mathrm{SL}}(h(0 | \boldsymbol{x}))^{1-\boldsymbol{y}}(1 - F_{\mathrm{SL}}(h(0 | \boldsymbol{x}))^{\boldsymbol{y}})$ . The score residual is given by  $R(h; \boldsymbol{y}, \boldsymbol{x}) = 1 - \boldsymbol{y} - F_{\mathrm{SL}}(h(0 | \boldsymbol{x}))$ . Further, the inverse transformation function is given by  $h^{-1}: (\boldsymbol{z}, \boldsymbol{x}) \mapsto \mathbb{1}(\boldsymbol{z} \geq \vartheta - \boldsymbol{x}^\top \boldsymbol{\beta})$ .

<sup>&</sup>lt;sup>2</sup>We adopt the convention that the supremum of the empty set is  $-\infty$ .

<sup>&</sup>lt;sup>3</sup>We adopt the convention that for all  $\alpha \in \mathbb{R}$ ,  $-\infty + \alpha = -\infty$  and  $\infty + \alpha = \infty$ .

#### 2.2 Structural causal transformation models

Next, we cast TRAMS into a structural causal modelling framework (Pearl, 2009) and return to our examples from Section 1. For all subsets  $S \subseteq [d]$ , define  $\mathcal{X}^S$  to be the projection of  $\mathcal{X}$  onto the ordered coordinates in S. For the rest of this paper, we restrict ourselves to shift TRAMS. In this case, any "global" model class  $\mathcal{H}_{\mathcal{Y},\mathcal{X}}$  naturally induces submodel classes  $\mathcal{H}_{\mathcal{Y},\mathcal{X}^S} \subseteq \mathcal{H}^*_{\mathcal{Y},\mathcal{X}^S}$ for all  $S \subseteq [d]$  by the following construction:  $\mathcal{H}_{\mathcal{Y},\mathcal{X}^S} \coloneqq \{h \in \mathcal{H}^*_{\mathcal{Y},\mathcal{X}^S} \mid \exists h^{\text{global}} \in \mathcal{H}_{\mathcal{Y},\mathcal{X}} \text{ s.t. } \forall x \in$  $\mathcal{X}, h^{\text{global}}(\cdot \mid x) = h(\cdot \mid x^S)\}$ . If  $(F_Z, \mathcal{Y}, \mathcal{X}, \mathcal{H}_{\mathcal{Y},\mathcal{X}})$  satisfies Assumption 1, then  $(F_Z, \mathcal{Y}, \mathcal{X}^S, \mathcal{H}_{\mathcal{Y},\mathcal{X}^S})$ does too. We are now ready to define structural causal TRAMS.

**Definition 8** (Structural causal TRAM). Let  $\mathcal{Y}, \mathcal{X}, F_Z \in \mathcal{Z}$  be as in Definition 3. Let  $\mathcal{H}_{\mathcal{Y},\mathcal{X}} \subseteq \mathcal{H}^*_{\mathcal{Y},\mathcal{X}}$  be a class of transformation functions such that Assumption 1 holds. Let  $(Z, N_X)$  be jointly independent with  $Z \sim F_Z$ . Then, a structural causal TRAM C over (Y, X) is defined as

$$C \coloneqq \begin{cases} X^j \coloneqq g_j(\boldsymbol{X}, Y, N_{X^j}), & \forall j \in [d] \\ Y \coloneqq h^{-1}(Z \mid \boldsymbol{X}^{S_*}), \end{cases}$$
(2)

where  $S_* \subseteq [d]$ ,  $h \in \mathcal{H}_{\mathcal{Y},\mathcal{X}^{S_*}}$  is the causal transformation function and  $\operatorname{pa}_C(Y) \coloneqq S_*$  denotes the set of causal parents of Y in C and  $g_j$ ,  $j \in [d]$ , are arbitrary measurable functions. By  $\mathbb{P}^C_{(Y,\mathbf{X})}$  we denote the observational distribution induced by C. We assume that the induced graph (obtained by drawing directed edges from the observed variables on the right-hand side to variables on the left-hand side) is acyclic. (This, in particular, implies that the function  $g_j$  does not depend on  $X^j$ .) We denote by  $\mathcal{C}(F_Z, \mathcal{Y}, \mathcal{X}, \mathcal{H}_{\mathcal{Y}, \mathcal{X}})$  the collection of all structural causal TRAMS with error distribution  $F_Z$  and causal transformation function  $h \in \mathcal{H}_{\mathcal{Y}, \mathcal{X}}$ .

#### 2.3 Non-identifiability of the causal parents in transformation models

We now show that performing causal feature selection in structural causal transformation models requires further assumptions. We consider a response variable Y and a set of covariates X and assume that  $(Y, \mathbf{X})$  are generated from an (unknown) structural causal TRAM (defined in (2)) with (known)  $\mathcal{H}_{\mathcal{Y},\mathcal{X}} \subseteq \mathcal{H}^*_{\mathcal{Y},\mathcal{X}}$ . In our work, the problem of causal feature selection concerns learning the causal parents pa(Y) given a sample of  $(Y, \mathbf{X})$  and knowledge of  $F_Z$ ,  $\mathcal{Y}, \mathcal{X}, \mathcal{H}_{\mathcal{Y},\mathcal{X}}$  (which specifies the model class  $\mathcal{M}(F_Z, \mathcal{Y}, \mathcal{X}, \mathcal{H}_{\mathcal{Y},\mathcal{X}})$ ).

In this work, we specify the model class for the conditional of the response, given its causal parents,  $Y \mid \mathbf{X}^{\mathrm{pa}(Y)}$  by a TRAM; the remaining conditionals are unconstrained. Identifiability of causal structure has been studied for several model classes that constrain the joint distribution  $(Y, \mathbf{X})$ . When considering the class of linear Gaussian SCMs, for example, the causal parents are in general not identifiable from the observational distribution (as there are linear Gaussian SCMs with a different structure inducing the same distribution). This is different for other model classes: When considering linear Gaussian SCMs with equal noise variances (Peters and Bühlmann, 2013), linear non-Gaussian SCMs (Shimizu, 2014) or nonlinear Gaussian SCMs (Hoyer et al., 2008; Peters et al., 2014), for example, the graph structure (and thus the set of causal parents of Y) is identifiable under weak assumptions (identification then becomes possible by using goodness-of-fit procedures). To the best of our knowledge, identifiability in such model classes (i.e., recovering the causal parents of Y, not the entire graph or equivalence classes) has not been studied when constraining only the conditional distribution of Y given  $\mathbf{X}^{\mathrm{pa}(Y)}$ .

TRAMS are generally not closed under marginalization (see Appendix A2 for a detailed discussion on non-collapsability) and one may hypothesize that this model class allows for identifiability of the parents (e.g., by considering different subsets of covariates and testing for goodness of fit). We now prove that this is not the case: In general, for TRAMS (and even for linear shift TRAMS), the causal parents are not identifiable from the observed distribution. Instead, additional assumptions are needed to facilitate causal feature selection in TRAMS.

Definition 9 formally introduces the notion of identifiability of the causal parents and Proposition 10 provides the non-identifiability result.

**Definition 9** (Subset-identifiability of the causal parents). Let C denote a collection of structural causal models. The set of causal parents is said to be C-subset-identifiable if for all pairs  $C_1, C_2 \in C$  it holds that

$$\mathbb{P}^{C_1}_{(Y,\boldsymbol{X})} = \mathbb{P}^{C_2}_{(Y,\boldsymbol{X})} \implies \mathrm{pa}_{C_1}(Y) \subseteq \mathrm{pa}_{C_2}(Y) \lor \mathrm{pa}_{C_2}(Y) \subseteq \mathrm{pa}_{C_1}(Y).$$

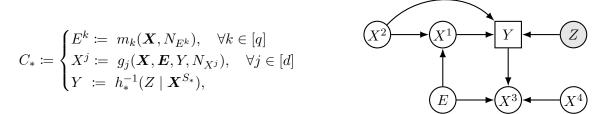
**Proposition 10** (Non-subset-identifiability). For all  $A \subseteq \mathbb{R}$  that are either an interval or countable,  $F_Z \in \mathcal{Z}, \mathcal{Y} \subseteq \mathbb{R}$ , there exists a class of transformation functions  $\mathcal{H}_{\mathcal{Y},A\times A} \subseteq \mathcal{H}_{\mathcal{Y},A\times A}^{\text{shift}} \subsetneq \mathcal{H}_{\mathcal{Y},A\times A}^*$ , such that the set of causal parents is not  $\mathcal{C}(F_Z, \mathcal{Y}, A \times A, \mathcal{H}_{\mathcal{Y},A\times A})$ -subset identifiable.

A proof is given in Appendix E1.1, where we construct a joint distribution over three random variables  $(Y, X^1, X^2)$ , in which the two conditionals  $Y | X^1$  and  $Y | X^2$  are TRAMS. This implies that there are two structural causal TRAMS that have identical observational distributions, while Y has two different (non-empty) sets of causal parents that do not overlap. The proof in E1.1 characterizes how to construct such a joint distribution for shift TRAMS. For illustrative purposes, we present a concrete example in Appendix E1.1 in which  $\mathcal{Y} = \mathcal{X}^1 = \mathcal{X}^2 = \{1, 2, 3\}$  and  $Y | X^1$  and  $Y | X^2$  are proportional odds logistic regression models. We then sample from the induced distribution We sample from the induced distributions of the two structural causal TRAMS constructed in the proof and apply the naive method described above of performing goodness-of-fit tests to identify the parents. We see that this method indeed fails to identify a non-empty subset of the parents in this example.

Instead of subset-identifiability, one can also consider a stronger notion of *full identifiability*, which states that the set of causal parents can be uniquely determined by the observed distribution (formally defined in Appendix A4). Proposition 10 immediately implies that the set of causal parents is not fully identifiable either.

### 3 Transformation model invariant causal prediction

Even if the observational distribution is insufficient to identify causal parents, identifiability can become possible if we have access to data from multiple, heterogeneous environments. Invariant causal prediction (ICP Peters et al., 2016) exploits the invariance of causal mechanisms (Haavelmo, 1943; Frisch et al., 1948; Aldrich, 1989; Pearl, 2009; Schölkopf et al., 2012) under interventions on variables other than the response. Depending on the response variable, multi-center clinical trials, data collected from different countries or different points in time may fall into this category. We then show that under Setting 1, the set of causal parents is subset-identifiable (Proposition 12) and fully identifiable if the environments are sufficiently heterogeneous (Proposition 13). Setting 1 (Data from multiple environments). Let  $\mathcal{Y}, \mathcal{X}, F_Z \in \mathcal{Z}$  be as in Definition 3 and let  $\mathcal{H}_{\mathcal{Y},\mathcal{X}} \subseteq \mathcal{H}^*_{\mathcal{Y},\mathcal{X}}$  be a class of transformation functions such that Assumptions 1 and 2 hold. Let  $C_*$  be a structural causal TRAM (Definition 8) over  $(Y, \mathbf{X}, \mathbf{E})$  such that



where  $h_* \in \mathcal{H}_{\mathcal{Y},\mathcal{X}^{S_*}}$  with  $S_* \subseteq [d]$  denoting the parents of Y and  $(Z, N_X, N_E)$  denoting the jointly independent noise variables. By definition, the induced graph  $\mathcal{G}_*$  (containing the variables  $E^1, \ldots, E^q, X^1, \ldots, X^d, Y$ ) is acyclic. In this setup, the random vector E encodes the environments and takes values in  $\mathcal{E} \subseteq \mathbb{R}^q$ . We further assume that the parents of E can only be non-descendants<sup>4</sup> of Y in  $\mathcal{G}_*$ , which is satisfied, for example, if E is exogeneous (that is, each  $E^k$  is a function of  $N_{E^k}$  only); E may be discrete or continuous. An example of a DAG contained in this setup is depicted on the right. By  $\mathcal{D}_n \coloneqq \{(y_i, x_i, e_i)\}_{i=1}^n$ , we denote an i.i.d. sample from  $\mathbb{P}^{C_*}_{(Y \times E)}$ .

As for ICP, invariance plays a key role for TRAMICP. We say a subset of covariates is invariant if the corresponding transformation model correctly describes the conditional distribution across the environments E. More formally, we have the following definition.

**Definition 11** ( $(F_Z, \mathcal{H}_{\mathcal{Y}, \mathcal{X}})$ -invariance). Assume Setting 1. A subset of covariates  $S \subseteq [d]$  is  $(F_Z, \mathcal{H}_{\mathcal{Y}, \mathcal{X}})$ -invariant if there exists  $h^S \in \mathcal{H}_{\mathcal{Y}, \mathcal{X}^S}$ , such that for  $\mathbb{P}_{(\mathbf{X}^S, \mathbf{E})}$ -almost all  $(\mathbf{x}^S, \mathbf{e})$ ,

 $(Y \mid \mathbf{X}^S = \mathbf{x}^S, \mathbf{E} = \mathbf{e})$  and  $(Y \mid \mathbf{X}^S = \mathbf{x}^S)$  are identical with conditional CDF  $F_Z(h^S(\cdot \mid \mathbf{x}^S))$ .

If an *invariant transformation function*  $h^S$  according to Definition 11 exists, it is  $\mathbb{P}_{\mathbf{X}^S}$ -almost surely unique (see Lemma 31 in Appendix E2). Proposition 12 shows that the parental set fulfills  $(F_Z, \mathcal{H}_{\mathcal{Y}, \mathcal{X}})$ -invariance, which is sufficient to establish coverage guarantees for invariant causal prediction in TRAMS. A proof is given in Appendix E1.2.

**Proposition 12.** Assume Setting 1. Then the set of causal parents  $S_*$  is  $(F_Z, \mathcal{H}_{\mathcal{Y},\mathcal{X}})$ -invariant.

The set of causal parents  $S_*$  together with the causal transformation function  $h_*$  in Setting 1 may not be the only set satisfying  $(F_Z, \mathcal{H}_{\mathcal{Y}, \mathcal{X}})$ -invariance. In this vein, we define the set of *identifiable* causal predictors as

$$S_I \coloneqq \bigcap_{S \subseteq [d]:S \text{ is } (F_Z, \mathcal{H}_{\mathcal{Y}, \mathcal{X}}) \text{-invariant}} S.$$

Since  $(F_Z, \mathcal{H}_{\mathcal{Y}, \mathcal{X}})$ -invariance is a property of the observed distribution,  $S_I$  is identifiable from the observed distribution, too. By Proposition 12,  $S_I \subseteq S_*$ . Thus, the causal parents  $S_*$  are subset-identifiable.

<sup>&</sup>lt;sup>4</sup>A node is called a non-descendant of Y in  $\mathcal{G}_*$  if there is no directed path from Y to that node in  $\mathcal{G}_*$ .

Furthermore, if the environments induce a sufficient amount of heterogeneity in the data, in the sense that  $S_* \subseteq ch(\mathbf{E})$ , then  $S_I = S^*$ , so the causal parents are fully identified (this result assumes faithfulness,<sup>5</sup> see Spirtes et al. 2000, p. 31).

**Proposition 13.** Assume Setting 1. Let  $\mathcal{G}$  be the DAG induced by  $C_*$  and assume that  $\mathbb{P}_{(Y, \mathbf{X}, \mathbf{E})}^{C_*}$  is faithful w.r.t. to  $\mathcal{G}$ . If  $S_* \subseteq ch(\mathbf{E})$ , where  $ch(\mathbf{E})$  denotes the children of  $\mathbf{E}$ , we have  $S_I = S_*$ .

A proof is given in Appendix E1.3. For simple model classes such as linear Gaussian SCMs, sufficient conditions for faithfulness are known (Spirtes et al., 2000). In our setting, analyzing the faithfulness assumption is particularly challenging due to non-collapsibility and non-closure under marginalization of TRAMs (see Appendix A2). Nonetheless, we empirically show in our simulations (see Appendix B3) that faithfulness is not violated, for example, if the coefficients in linear shift TRAMs are sampled from a continuous distribution.

#### 3.1 Testing for invariance

We now translate  $(F_Z, \mathcal{H}_{\mathcal{Y}, \mathcal{X}})$ -invariance into testable conditions which are applicable to general TRAMS and thus general response types. Here, we propose an invariance condition based on score residuals (Definition 6). The following proposition shows that the score residuals are uncorrelated with the environments (in Setting 1) when conditioning on an invariant set.

**Proposition 14** (Score-residual-invariance). Assume Setting 1 and that (8) in Appendix E2 holds. Then, we have the following implication:

$$S \text{ is } (F_Z, \mathcal{H}_{\mathcal{Y}, \mathcal{X}}) \text{-invariant} \implies \mathbb{E}[R(h^S; Y, \mathbf{X}^S) \mid \mathbf{X}^S] = 0, \text{ and} \\ \mathbb{E}[\operatorname{Cov}[\mathbf{E}, R(h^S; Y, \mathbf{X}^S) \mid \mathbf{X}^S]] = 0,$$

$$(3)$$

where  $\mathbb{E}[\operatorname{Cov}[\boldsymbol{E}, R(h^S; Y, \boldsymbol{X}^s) \mid \boldsymbol{X}^S]] \coloneqq \mathbb{E}[\boldsymbol{E}R(h^S; Y, \boldsymbol{X}^s) \mid \boldsymbol{X}^S] - \mathbb{E}[\boldsymbol{E} \mid \boldsymbol{X}^S]\mathbb{E}[R(h^S; Y, \boldsymbol{X}^S) \mid \boldsymbol{X}^S]$  denotes the expected conditional covariance between the residuals and environments.

A proof is given in Appendix E1.4. In Appendix A5, we extend TRAMICP (in particular, Proposition 14) to uninformatively censored observations, where Y itself is unobserved.

We now turn to the problem of testing invariance from finite data. Section 3.1.1 develops a test, based on similar ideas as the Generalised Covariance Measure (GCM, Shah and Peters, 2020), on how to test the implication in (3). As a second, alternative, invariance test, we also propose a Wald test for the existence of main and interaction terms involving the environments in Appendix A1; we show in Proposition 16 that for linear shift TRAMS, such a test is closely related to the implication in Proposition 14.

For all  $S \subseteq [d]$ , and sample sizes n, let  $p_{S,n} : (\mathbb{R} \times \mathcal{X}^S \times \mathcal{E})^n \to [0,1]$  be the *p*-value for the null hypothesis that S is  $(F_Z, \mathcal{H}_{\mathcal{Y}, \mathcal{X}})$ -invariant. All proposed invariance tests are embedded in a subset-search over the set of covariates, in which we return the intersection of all non-rejected sets at a given level  $\alpha \in (0, 1)$  (ICP; Algorithm 1).

It directly follows from Proposition 12 that if the tests are level  $\alpha$ , then the output of Algorithm 1 is contained in the causal parents with large probability (see Peters et al., 2016, Theorem 1), that

<sup>&</sup>lt;sup>5</sup>Strictly speaking, assuming faithfulness for the whole graph when proving Proposition 13 is too strong. As can be seen from the proof, it suffices to assume that for all  $S \subseteq [d]$ , we have E is not d-separated from Y given  $X^S$  implies E is not independent from Y given  $X^S$ .

Algorithm 1 Invariant causal prediction (Peters et al., 2016)

| <b>Require:</b> Data $\mathcal{D}_n$ from Setting 1, significance leve            |                                                             |
|-----------------------------------------------------------------------------------|-------------------------------------------------------------|
| $(p_{S,n})_{S \subseteq \{1,\dots,d\}}$ (outputting a <i>p</i> -value; see Algori | thms 2, and A1 and the comparators in Sec-                  |
| tion B1.1)                                                                        |                                                             |
| 1: For all $S \subseteq [d]$ , compute $p_{S,n}(\mathcal{D}_n)$                   | $\triangleright$ Compute <i>p</i> -value of invariance test |
| 2: return $S_n \coloneqq \bigcap_{S: p_{S,n}(\mathcal{D}_n) > \alpha} S$          | $\triangleright$ Intersection over all non-rejected sets    |

is,  $\mathbb{P}(S_n^{\phi} \subseteq \operatorname{pa}_{C_*}(Y)) \ge 1 - \alpha.^6$  This coverage guarantee does not require faithfulness or sufficiently heterogeneous environments as assumed in Proposition  $13.^7$  It only requires that the environment is a measurable function of non-descendants of Y.

We refer to the combination of ICP (Algorithm 1) with the proposed TRAM-GCM invariance test (Algorithm 2) as TRAMICP-GCM, with the proposed TRAM-Wald invariance test (Algorithm A1) as TRAMICP-Wald and using a nonparametric conditional independence test (see Appendix B1.1) as nonparametric ICP.

#### 3.1.1Invariance tests based on score residuals

We can test the null hypothesis of  $(F_Z, \mathcal{H}_{\mathcal{Y},\mathcal{X}})$ -invariance by testing the implication in (3), i.e., uncorrelatedness between score residuals and residualized environments in a GCM-type invariance test (Algorithm 2). This requires that the maximum likelihood estimator exists and is unique.

**Assumption 3.** Under Setting 1 and for all  $S \subseteq [d]$ , the maximum likelihood estimator, given by  $\arg \max_{h \in \mathcal{H}_{\mathcal{V},\mathcal{X}^S}} \ell(h; \mathcal{D}_n)$ , exists and is unique.

See also the regularity conditions in McLain and Ghosh (2013, Assumptions I–V). Theorem 15 shows that the proposed test is uniformly asymptotically level  $\alpha$  for any  $\alpha \in (0, 1)$ .

Algorithm 2 TRAM-GCM invariance test

**Require:** Data  $\mathcal{D}_n$  from Setting 1,  $S \subseteq [d]$ , estimator  $\widehat{\mu}$  for  $\mu(\mathbf{X}^S) \coloneqq \mathbb{E}[\mathbf{E} \mid \mathbf{X}^S]$ .

- 1: Fit the TRAM:  $\hat{h} \leftarrow \arg \max_{h \in \mathcal{H}_{n}} \sum_{v \in \mathcal{S}} \ell(h; \mathcal{D}_n)$
- 2: Obtain  $\widehat{\boldsymbol{\mu}}$  using data  $\mathcal{D}_n$
- 3: Compute residual product terms:  $L_i \leftarrow R(\hat{h}; y_i, \boldsymbol{x}_i^S) \{ \boldsymbol{e}_i \hat{\boldsymbol{\mu}}(\boldsymbol{x}_i^S) \}, i = 1, \dots, n$
- 4: Compute residual covariance:  $\widehat{\Sigma} \leftarrow n^{-1} \sum_{i=1}^{n} \boldsymbol{L}_{i} \boldsymbol{L}_{i}^{\top} (n^{-1} \sum_{i=1}^{n} \boldsymbol{L}_{i}) (n^{-1} \sum_{i=1}^{n} \boldsymbol{L}_{i})^{\top}$
- 5: Compute test statistic:  $\boldsymbol{T}_n \leftarrow \widehat{\Sigma}^{-1/2} \left( n^{-1/2} \sum_{i=1}^n \boldsymbol{L}_i \right)$ 6: Compute *p*-value:  $p_{S,n}(\mathcal{D}_n) \leftarrow 1 F_{\chi_q^2}(\|\boldsymbol{T}_n\|_2^2)$
- 7: return  $p_{S,n}(\mathcal{D}_n)$

**Theorem 15** (Uniform asymptotic level of the invariance test in Algorithm 2). Assume Setting 1 and Assumption 3 and for a fixed  $S \subseteq [d]$  let  $\mathcal{P} \coloneqq \{\mathbb{P}_{(Y, \mathbf{X}^S, \mathbf{E})} \mid S \text{ is } \mathcal{H}_{\mathcal{Y}, \mathcal{X}}\text{-invariant}\}$  denote

<sup>&</sup>lt;sup>6</sup>The coverage guarantee holds by  $\mathbb{P}(S_n^{\phi} \subseteq \operatorname{pa}_{C_*}(Y)) \geq \mathbb{P}(p_{S^*,n}(\mathcal{D}_n) > \alpha) = 1 - \alpha.$ 

<sup>&</sup>lt;sup>7</sup>If the test had perfect power, then under the conditions assumed in Proposition 13, the procedure would output  $S^*$ . In practice, even under the conditions assumed in Proposition 13, we may not correctly reject all non-invariant sets, but the coverage guarantee still holds. In this sense, the method adapts automatically to settings, in which the heterogeneity is sufficiently strong.

the set of null distributions for the hypothesis  $H_0(S) : S$  is  $(F_Z, \mathcal{H}_{\mathcal{Y}, \mathcal{X}})$ -invariant (Definition 11). For all P in  $\mathcal{P}$ , we denote by  $h_P$  the  $h^S \in \mathcal{H}_{\mathcal{Y}, \mathcal{X}^S}$  in the definition of  $(F_Z, \mathcal{H}_{\mathcal{Y}, \mathcal{X}})$ -invariance and  $\mu(\mathbf{X}^S) := \mathbb{E}_P[\mathbf{E} \mid \mathbf{X}^S]$ . Let  $\boldsymbol{\xi} := \mathbf{E} - \mu(\mathbf{X}^S)$ . Assume that

- (a)  $\inf_{P \in \mathcal{P}} \lambda_{\min}(\mathbb{E}_P[R(h_P; Y, \boldsymbol{X}^S)^2 \boldsymbol{\xi} \boldsymbol{\xi}^\top]) > 0,$
- (b) There exists  $\delta > 0$ , s.t.  $\sup_{P \in \mathcal{P}} \mathbb{E}_P[\|R(h_P; Y, \mathbf{X}^S) \boldsymbol{\xi}\|_2^{2+\delta}] < \infty$ ,
- (c)  $\sup_{P \in \mathcal{P}} \max \left\{ \mathbb{E}_P[\|\boldsymbol{\xi}\|_2^2 \mid \boldsymbol{X}^S], \mathbb{E}_P[R(h_P; Y, \boldsymbol{X}^S)^2 \mid \boldsymbol{X}^S] \right\} < \infty.$

Further, we require the following rate conditions on  $M \coloneqq n^{-1} \sum_{i=1}^{n} \|\widehat{\boldsymbol{\mu}}(\boldsymbol{X}_{i}^{S}) - \boldsymbol{\mu}(\boldsymbol{X}_{i}^{S})\|_{2}^{2}$  and  $W \coloneqq n^{-1} \sum_{i=1}^{n} \{R(\widehat{h}; Y_{i}, \boldsymbol{X}_{i}^{S}) - R(h_{P}; Y_{i}, \boldsymbol{X}_{i}^{S})\}^{2}$ :

- (i)  $M = o_{\mathcal{P}}(1),$
- (ii)  $W = o_{\mathcal{P}}(1),$
- (iii)  $MW = o_{\mathcal{P}}(n^{-1}).$

Then  $T_n$  converges to a standard q-variate normal distribution uniformly over  $\mathcal{P}$ . As a consequence, for all  $\alpha \in (0, 1)$ ,

$$\lim_{n \to \infty} \sup_{P \in \mathcal{P}} \mathbb{P}_P(p_{S,n}(\mathcal{D}_n) \le \alpha) = \alpha,$$

where  $p_{S,n}(\mathcal{D}_n)$  is the *p*-value computed by Algorithm 2.

A proof is given in Appendix E1.5. Conditions (a)–(c) are mild regularity conditions on the distributions of  $(Y, \mathbf{X}^S, \mathbf{E})$ . Of the remaining conditions it is usually (iii) that is the strictest. In the case of a parametric linear shift TRAM, we would expect  $W = O_{\mathcal{P}}(n^{-1})$  and therefore would only need the regression of  $\mathbf{E}$  on  $\mathbf{X}^S$  to be consistent. However, the TRAM-GCM invariance test can still be correctly calibrated even if the score residuals are learned at a slower-than-parametric rate. Slower rates occur, for instance, in mixed-effects (Tamási and Hothorn, 2021), penalized linear shift (Kook and Hothorn, 2021), or conditional TRAMS (Hothorn et al., 2014).

In Appendix B3, we demonstrate in a simulation study that TRAMICP-GCM and TRAMICP-Wald are level at the nominal  $\alpha$  and have non-trivial power (at least as high as nonparametric ICP) against the considered alternatives in several model classes including binary logistic, Weibull and Cox regression. However, the TRAM-Wald invariance test hinges critically on correct model specification. Despite its high power in the simulation study (Appendix B3), the TRAM-Wald invariance test has size greater than its nominal level under slight model misspecification (for instance, presence of a non-linear effect, see Appendix B6). The TRAM-GCM test, however, directly extends to more flexible shift TRAMs which can incorporate the non-linearity, comes with theoretical guarantees, and does not lead to anti-conservative behaviour under the null when testing invariance. The robustness property of the TRAM-GCM invariance test does not necessarily hold without residualization of the environments (Chernozhukov et al., 2017; Shah and Peters, 2020). We illustrate empirically how also the naive correlation test may not be level, in case of shift and penalized linear shift TRAMs, in Appendix B6.

#### **3.2** Practical aspects

**Plausible causal predictors** The procedure in Algorithm 1 can be used to compute *p*-values for all  $S \in \{1, \ldots, d\}$ . Based on Peters et al. (2016) and as implemented in **InvariantCausal-Prediction** (Meinshausen, 2019), we can transform the set-specific *p*-values into predictor-specific *p*-values: For all  $j \in [d]$ ,  $\hat{p}_j \coloneqq 1$  if  $\max_{S \subseteq [d]} p_{S,n}(\mathcal{D}_n) < \alpha$  and  $\hat{p}_j \coloneqq \max_{S \subseteq [d]: j \notin S} p_{S,n}(\mathcal{D}_n)$  otherwise. Now, for  $j \in [d]$ ,  $\hat{p}_j$  is a valid *p*-value for the null hypothesis  $H_0(j) : X^j \notin pa(Y)$  (assuming that the true parents satisfy  $(F_Z, \mathcal{H}_{\mathcal{Y}, \mathcal{X}})$ -invariance). We then refer to  $X^j$  with  $\hat{p}_j \leq \alpha, j \in [d]$  as *plausible causal predictors*.

**Unmeasured confounding** In Setting 1, we assume that all confounding variables between covariates and response and all parents of the response have been measured. This assumption can be weakened by instead assuming that there exists a subset of observed ancestors  $A \subseteq \operatorname{an}(Y)$ , such that  $E \perp_{\mathcal{G}^*} Y \mid X^A$  (where  $\perp_{\mathcal{G}^*}$  denotes *d*-separation in  $\mathcal{G}^*$ ) and the model for Y given  $X^A$  is correctly specified by a TRAM. Such transformation models can be constructed in special cases (Barbanti and Hothorn, 2019; Wienke, 2010), but a characterization of this assumption is, to the best of our knowledge, an open problem. As in ICP in the presence of hidden confounders (Peters et al., 2016, Proposition 5), TRAMICP, under this assumption, returns a subset of the ancestors of Y with large probability.

**Nonparametric extensions** If the assumption that the response given its parents is correctly specified by a TRAM is violated, we can still apply nonparametric approaches to estimate the conditional CDF of Y given  $X^S$  for any  $S \in [d]$ . In Appendix B7 we show empirically that the TRAM-GCM test based on score residuals obtained via survival random forests (Ishwaran et al., 2008) is level in a data-generating process with right-censored responses where nonparametric ICP, ignoring the censoring, is not. We leave a theoretical extension of our results for shift TRAMs to the nonparametric case for future work.

### 4 Causal drivers of survival in critically ill adults

We apply TRAMICP to the SUPPORT2 dataset (Knaus et al., 1995) with time-to-death in a population of critically ill hospitalized adults being the response variable. SUPPORT2 contains data from 9105 patients of whom 68.1% died after a maximum follow-up of 5.55 years and the remaining 31.9% of observations were right-censored due to loss of follow-up. We consider the following predictors measured at baseline (determined at most three days after hospital admission): Sex (male/female), race (white, black, asian, hispanic, other), number of comorbidities (0–9; num.co), coma score (0–100, scoma), cancer (no cancer, cancer, metastatic cancer; ca), age (years), diabetes (yes/no), dementia (yes/no), disease group (nine groups, including colon and lung cancer; dzgroup).<sup>8</sup> For our analysis, we treat num.co (0, 1, ..., 5, 6 or more) and scoma (11 levels) as a factor, square-root transform age and omit 43 patients with missing values in any of the predictors listed above. We apply TRAMICP using both TRAM-GCM and TRAM-Wald. For TRAM-Wald, we only test the presence of main effects of the environments (without additional first-order interaction effects) due to non-convergence when fitting the models with interaction effects.

<sup>&</sup>lt;sup>8</sup>ca is not a deterministic function of dzgroup.

#### 4.1 Choice of Environments

When applying oracle tests, TRAMICP maintains the coverage guarantee as long as the environment variables are non-descendant of the response (Peters et al., 2016, Section 3.3). In our study, all measured predictors precede the response chronologically, so, if all model assumptions are satisfied, all choices of environments come with the correct coverage but may differ in power. We choose num.co as the environment as, we believe, it is associated with several other predictors and subsequently creates enough heterogeneity. In addition, because num.co is constructed from the presence/absence of other (recorded and unrecorded) comorbidities, it is a sink node in the corresponding graph. If an unrecorded comorbidity were to directly cause (time to) death, the population output of TRAMICP (assuming faithfulness) would be empty since the path from num.co to (time to) death cannot be blocked without conditioning on the presence/absence of this comorbidity itself. In Appendix C2, we apply TRAMICP when additionally using race as an environment. (For a single choice of a valid environment, no multiple testing correction is needed; however, when applying TRAMICP to several choices of environments, in order to obtain a family-wise coverage guarantee, one would need to apply a multiple testing correction, such as Bonferroni with the number of choices of environments.)

#### 4.2 Results

The set of all predictors is not invariant In the model including all predictors the standard Wald test rejects the null hypothesis of no effect for all predictors except race. A Wald test for the main effect of num.co yields a *p*-value < 0.0001. This provides strong evidence that the purely predictive model using all predictors is not invariant across num.co and thus uses a set of features that is different from the set of causal parents.

**Evidence of age and cancer being direct causes of time-to-death** We now apply TRAMICP-GCM and TRAMICP-Wald to the SUPPORT2 dataset specifying the survival time as the response in a Cox proportional hazard model, using num.co as the environment and including all other predictors. Both algorithms output ca and age as plausible causal predictors (i.e., the intersection of all sets for which the invariance test was not rejected equals {ca, age}). This can be seen in Figure C1 in Appendix C1, where all non-rejected sets include both ca and age. The predictor-specific *p*-values (see Section 3.2) are given in Table 1 ('Evidence of age and cancer being direct causes of time-to-death'). In their original analysis of the SUPPORT2 dataset, Knaus et al. (1995) have assumed that the censoring is uninformative. In a sensitivity analysis in Appendix C3, we show that while TRAMICP is somewhat robust when inducing (potentially) additional informative censoring, it eventually returns the empty set.

Incorporating prior knowledge about direct causes If a set of predictors is known to cause the outcome, this set can always be included in the conditioning set (which reduces computational complexity, because fewer invariance tests have to be performed). We illustrate this by including age, dementia, and diabetes as 'mandatory' covariates when running TRAMICP (see Appendix D). In this case, both TRAMICP-GCM and TRAMICP-Wald still output ca as a causal predictor of survival. The predictor *p*-values are given in Table 1 ('Incorporating prior knowledge about direct causes').

**Table 1:** TRAMICP applied to the SUPPORT2 dataset in the different settings described in Section 4. Predictor-specific *p*-values (see Section 3.2) are reported for the TRAM-GCM and TRAM-Wald invariant test, together with the environment variable used. *p*-values in bold are significant at the 5% level; in each row, the set of predictors with bold numbers corresponds to the output of TRAMICP.

| Invariance test                                                 | Predictor-specific <i>p</i> -values |         |       |       |          |          |       |       | Environment |
|-----------------------------------------------------------------|-------------------------------------|---------|-------|-------|----------|----------|-------|-------|-------------|
|                                                                 | scoma                               | dzgroup | ca    | age   | diabetes | dementia | sex   | race  |             |
| Evidence of age and cancer being direct causes of time-to-death |                                     |         |       |       |          |          |       |       |             |
| TRAM-GCM                                                        | 0.239                               | 0.239   | 0.000 | 0.003 | 0.157    | 0.176    | 0.162 | 0.220 |             |
| TRAM-Wald                                                       | 0.127                               | 0.127   | 0.000 | 0.001 | 0.080    | 0.077    | 0.089 | 0.127 | num.co      |
| Incorporating prior knowledge about direct causes               |                                     |         |       |       |          |          |       |       |             |
| TRAM-GCM                                                        | 0.273                               | 0.273   | 0.000 | -     | -        | -        | 0.163 | 0.216 |             |
| TRAM-Wald                                                       | 0.127                               | 0.127   | 0.000 | -     | -        | -        | 0.089 | 0.127 | num.co      |

### 5 Discussion

In this paper, we generalize invariant causal prediction to transformation models, which encompass many classical regression models and different types of responses including categorical and discrete variables. We show that, despite most of these models being neither closed under marginalization nor collapsible, TRAMICP retains the same theoretical guarantees in terms of identifying a subset the causal parents of a response with high probability. We generalize the notion of invariance to discrete and categorical responses by considering score residuals which are uncorrelated with the environment under the null hypothesis. Since score residuals remain well-defined for categorical responses, our proposal is one way to phrase invariance in classification settings.

We have applied TRAMICP to roughly ten real world data sets (which technically would require a multiple testing correction), and have often observed that, depending on the choice of environment, either no subset of covariates is invariant (i.e., all invariance tests are rejected) or all subsets of covariates are invariant. In both cases, TRAMICP outputs the empty set – an output that is not incorrect but uninformative.

### Acknowledgments

We thank Niklas Pfister and Alexander Mangulad Christgau for insightful discussions. We would also like to thank Juraj Bodik for helpful comments. The research of LK was supported by the Swiss National Science Foundation (SNF; grant no. 214457). LK carried out part of this work during a research visit at the University of Copenhagen, funded by SNF grant no. S-86013-01-01 and S-42344-04-01. During parts of this research project, SS and JP were supported by a research grant (18968) from the VILLUM Foundation. ARL is supported by a research grant (0069071) from Novo Nordisk Fonden.

## Appendix

The appendix is structured as follows:

#### • Appendix A: Additional information and results

- A1 : Invariance tests based on the Wald statistic
- A2 : Collapsibility and closure under marginalization
- A3 : Additional examples
- A4 : Full identifiability of the causal parents
- A5 : Uninformatively censored responses

#### • Appendix B: Simulation results and computational details

- **B1** : Existing methods
- **B2** : Simulation setup
- **B3** : Simulation results
- **B4** : Additional simulation results
- **B5** : Faithfulness in linear shift transformation models
- B6 : Wider applicability of the TRAM-GCM invariance test
- **B7** : Nonparametric extensions of TRAMICP

#### • Appendix C: Causal drivers of survival in criticially ill adults

- C1 : Evidence of age and cancer being direct causes of survival
- C2 : Multiple environments
- C3 : Sensitivity analysis: Informative censoring

#### • Appendix D: R package tramicp

#### • Appendix E: Proofs and auxiliary results

E1 : Proofs

**E2** : Auxiliary results

### A Additional information and results

#### A1 Invariance tests based on the Wald statistic

For linear shift TRAMS,  $(F_Z, \mathcal{H}_{\mathcal{Y},\mathcal{X}}^{\text{linear}})$ -invariance implies the absence of main and interaction effects involving the environments if we include the environment variable as a covariate into the model (see Proposition 16 below); this can be tested for using a Wald test for both continuous and discrete responses (Algorithm A1).

We now introduce notation for including main and interaction effects involving the environments. Let  $\otimes$  denote the Kronecker product and define, for all  $S \subseteq [d]$ ,  $m^S : \mathcal{X}^S \times \mathcal{E} \to \mathbb{R}^{q(1+|S|)}$ ,

 $(\boldsymbol{x}^{S}, \boldsymbol{e}) \mapsto (1, (\boldsymbol{x}^{S})^{\top})^{\top} \otimes \boldsymbol{e}$ , which sets up first order interaction between environments  $\boldsymbol{e}$  and covariates  $\boldsymbol{x}^{S}$  together with environment main effects. Let  $\mathcal{H}_{\mathcal{Y},\mathcal{X}\times\mathcal{E}}^{*}$  denote the class of all transformation functions on  $\mathcal{Y} \times (\mathcal{X} \times \mathcal{E}) \subseteq \mathbb{R} \times \mathbb{R}^{d} \times \mathbb{R}^{q}$  (see Definition 3). For a fixed vector of basis functions  $\boldsymbol{a} : \mathcal{Y} \to \mathbb{R}^{b}$  (see Section B2 for typical choices of bases and their correspondence to commonly used regression models), we define  $\mathcal{H}_{\mathcal{Y},\mathcal{X}\times\mathcal{E}}^{\mathrm{Wald}}(\boldsymbol{a}) \coloneqq \{h \in \mathcal{H}_{\mathcal{Y},\mathcal{X}\times\mathcal{E}}^{*} \mid \exists (\boldsymbol{\theta},\boldsymbol{\beta},\boldsymbol{\gamma}) \in \Theta \times \mathbb{R}^{d} \times \mathbb{R}^{q(1+d)} : \forall \boldsymbol{x} \in \mathcal{X}, \boldsymbol{e} \in \mathcal{E} : h(\cdot \mid \boldsymbol{x}, \boldsymbol{e}) = \boldsymbol{a}(\cdot)^{\top}\boldsymbol{\theta} + \boldsymbol{x}^{\top}\boldsymbol{\beta} + m(\boldsymbol{x}, \boldsymbol{e})^{\top}\boldsymbol{\gamma}\}$  where  $\Theta \subseteq \mathbb{R}^{b}$ . Thus, the transformation functions are parameterized by  $\boldsymbol{\vartheta} \coloneqq (\boldsymbol{\theta}, \boldsymbol{\beta}, \boldsymbol{\gamma}) \in \Theta \times \mathbb{R}^{d} \times \mathbb{R}^{q(1+d)}$ . For all  $S \subseteq [d]$ , this global model class induces subclasses  $\mathcal{H}_{\mathcal{Y},\mathcal{X}\times\mathcal{E}}^{\mathrm{Wald}}(\boldsymbol{a})$  and  $\mathcal{H}_{\mathcal{Y},\mathcal{X}}^{\mathrm{Wald}}(\boldsymbol{a})$  as described in Section 2.2. For  $(F_{Z}, \mathcal{Y}, \mathcal{X} \times \mathcal{E}, \mathcal{H}_{\mathcal{Y},\mathcal{X}\times\mathcal{E}}^{\mathrm{Wald}}(\boldsymbol{a}))$  satisfying Assumption 1, we define the log-likelihood function  $\ell^{\mathrm{Wald}} : \mathcal{H}_{\mathcal{Y},\mathcal{X}\times\mathcal{E}}^{\mathrm{Wald}}(\boldsymbol{a}) \times \mathcal{Y} \times \mathcal{X} \times \mathcal{E} \to \mathbb{R}$  with  $\ell : (h, y, \boldsymbol{x}, \boldsymbol{e}) \mapsto \log f_{Y|\boldsymbol{X}=\boldsymbol{x},\boldsymbol{E}=\boldsymbol{e}}(y;h)$ . For all subsets of covariates  $S \subseteq [d]$ , we then estimate the TRAM  $F_Z \circ h_{\vartheta}s, h_{\vartheta}s \in \mathcal{H}_{\mathcal{Y},\mathcal{X}^S\times\mathcal{E}}^{\mathrm{Wald}}(\boldsymbol{a})$  and consider the hypothesis test  $H_0(S) : \boldsymbol{\gamma}^S = 0$ .

**Proposition 16.** Assume Setting 1 with  $\mathcal{H}_{\mathcal{Y},\mathcal{X}} = \mathcal{H}_{\mathcal{Y},\mathcal{X}}^{\text{Wald}}(\boldsymbol{a})$ . Let  $S \subseteq [d]$  be given and suppose that the canonical conditional CDF of Y given  $\boldsymbol{X}^S$  and  $\boldsymbol{E}$  is an element of  $\mathcal{M}(F_Z, \mathcal{Y}, \mathcal{X}^S \times \mathcal{E}, \mathcal{H}_{\mathcal{Y},\mathcal{X}^S \times \mathcal{E}}^{\text{Wald}})$ ; that is, there exist  $(\boldsymbol{\theta}, \boldsymbol{\beta}^S, \boldsymbol{\gamma}^S) \in \Theta \times \mathbb{R}^{|S|} \times \mathbb{R}^{q(1+|S|)}$  s.t. the canonical conditional CDF equals  $F_Z(\boldsymbol{a}(\cdot)^\top \boldsymbol{\theta} + (\boldsymbol{x}^S)^\top \boldsymbol{\beta}^S + m^S(\boldsymbol{x}^S, \boldsymbol{e})^\top \boldsymbol{\gamma}^S)$ . Then S is  $(F_Z, \mathcal{H}_{\mathcal{Y},\mathcal{X}}^{\text{Wald}})$ -invariant if and only if  $\boldsymbol{\gamma}^S = 0$ .

A proof is given in Appendix E1.6.

The Wald test uses the quadratic test statistic  $(\widehat{\gamma}^S)^{\top} \widehat{\Sigma}_{\widehat{\gamma}^S} / n \widehat{\gamma}^S$  which converges in distribution to a  $\chi^2$ -distribution with rank  $\widehat{\Sigma}_{\widehat{\gamma}^S}$  degrees of freedom (under further regularity conditions, see Hothorn et al., 2018, Theorems 1–3). Here,  $(\widehat{\Sigma}_{\widehat{\gamma}^S})_{ij} \coloneqq [\mathbf{I}(h_{\widehat{\vartheta}^S}; \mathbf{X}^S, \mathbf{E})]_{ij}^{-1}$ ,  $i, j \in \{|S| + 1, \dots, |S| + q(1 + |S|)\}$ , denotes the estimated variance-covariance matrix of the model restricted to the main and interaction effects involving the environments, where  $\mathbf{I}(h_{\widehat{\vartheta}^S}; \mathbf{X}^S, \mathbf{E})$  denotes an estimate of the Fisher information, which for all  $S \subseteq [d]$  and  $\vartheta^S \in \Theta \times \mathbb{R}^{|S|} \times \mathbb{R}^{q(1+|S|)}$ , is defined as  $\mathbf{I}(h_{\vartheta^S}; \mathbf{X}^S, \mathbf{E}) \coloneqq \mathbb{E} \left[ -\frac{\partial}{\partial \vartheta^S \partial (\vartheta^S)^{\top}} \ell^{\text{Wald}}(h_{\vartheta^S}; Y, \mathbf{X}^S, \mathbf{E}) \mid \mathbf{X}^S, \mathbf{E} \right]$ .

Algorithm A1 TRAM-Wald invariance test

**Require:** Data 
$$\mathcal{D}_n$$
 from Setting 1,  $S \subseteq [d]$ ,  $\mathcal{H}_{\mathcal{Y},\mathcal{X}^S \times \mathcal{E}} \subseteq \mathcal{H}_{\mathcal{Y},\mathcal{X}^S \times \mathcal{E}}^{Wald}(a)$ 

- 1: Fit the TRAM:  $h_{\widehat{\boldsymbol{\vartheta}}_n^S} \leftarrow \arg \max_{h_{\boldsymbol{\vartheta}^S} \in \mathcal{H}_{\mathcal{Y}, \mathcal{X}^S \times \mathcal{E}}} \ell(h_{\boldsymbol{\vartheta}^S}; \mathcal{D}_n)$
- 2: Compute the variance-covariance matrix:  $\widehat{\Sigma}_{\widehat{\gamma}_n^S} \leftarrow [I(h_{\widehat{\vartheta}_n^S}; \mathcal{D}_n)]_{\widehat{\gamma}^S}^{-1}, \quad K_S \leftarrow \operatorname{rank} \widehat{\Sigma}_{\widehat{\gamma}^S}$
- 3: Compute Wald *p*-value:  $p_{S,n}(\mathcal{D}_n) \leftarrow 1 F_{\chi^2(K_S)}\{(\widehat{\gamma}_n^S)^\top \widehat{\Sigma}_{\widehat{\gamma}_n^S} \widehat{\gamma}_n^S\}$
- 4: return  $p_{S,n}(\mathcal{D}_n)$

#### A2 Collapsibility and closure under marginalization

Linear shift TRAMS, like the general additive noise model, are in general not closed under marginalization. That is, when omitting variables from a correctly specified TRAM, the reduced model is generally no longer a TRAM of the same family and linear shift structure. This is closely related to non-collapsibility. Non-collapsibility has been studied for contingency tables (Whittemore, 1978), logistic-linear models (Guo and Geng, 1995) and rate/hazard ratio models (Greenland, 1996; Martinussen and Vansteelandt, 2013). In non-collapsible models, the marginal effect measure (obtained from regressing Y on X) is not the same as in the conditional effect measure (the regression additionally adjusting for V) even if X and V are independent. For instance, in binary logistic regression, the conditional odds ratio given a binary exposure across a conditioning variable with two strata is in general not the same as the marginal odds ratio and may even flip sign (which is related to Simpson's paradox, Hernán et al., 2011). Even if the marginal model is correctly specified, the conditional model may not be correctly specified, and vice versa, which has been illustrated in binary GLMs (Robinson and Jewell, 1991) and the Cox proportional hazards model (Ford et al., 1995). Collapsibility depends on the chosen link function. In GLMs, the identity- and log-link give rise to collapsible effect measures (difference in expectation, and log rate-ratios, respectively). In transformation models, the most commonly used link functions (logit, cloglog, loglog, probit) generally yield non-collapsible effect measures (Gail et al., 1984; Gail, 1986; Greenland et al., 1999).

It is possible to connect collapsibility with conditional independence statements. For instance, the conditional odds ratio of a covariate X for a binary outcome Y is collapsible over another (discrete) covariate V if either  $X \perp V \mid Y$  or  $Y \perp V \mid X$  (Greenland et al., 1999). Recently, collapsibility has also been discussed in the context of causal parameters (Didelez and Stensrud, 2022).

#### A3 Additional examples

**Example 17** (Count regression). Count random variables take values in  $\mathcal{Y} \coloneqq \{0, 1, 2, ...\}$ . Without restricting the distribution for  $F_{Y|X^{S_*}=x^{S_*}}$  to a parametric family, we can formulate models for the count response via  $F_{Y|X^{S_*}=x^{S_*}}(\cdot) = F_Z(h_Y(\cdot) - (x^{S_*})^\top \beta)$ , where  $h_Y$  is an increasing step function (with jumps at points in  $\mathcal{Y}$ ) and  $F_Z$  a user-specified continuous cumulative distribution function with log-concave density (log-concavity ensures uniqueness of the maximum likelihood estimator, Siegfried and Hothorn, 2020).

**Example 18** (Parametric survival regression). Understanding the causal relationship between features and patient survival is sought after in many biomedical applications. Let Y be a (strictly) positive real-valued random variable, i.e.,  $\mathcal{Y} \coloneqq \mathbb{R}_+$ . The Weibull proportional hazards model is defined via  $F_{Y|X^{S_*}=x^{S_*}}(\cdot) = 1 - \exp(-\exp(\vartheta_1 + \vartheta_2\log(\cdot) - (x^{S_*})^\top \beta))$ , with  $\vartheta_1 \in \mathbb{R}, \vartheta_2 > 0$ . Here,  $\beta$  is interpretable as a vector of log hazard ratios (Kleinbaum and Klein, 2012). The model can be written as  $F_{Y|X^{S_*}=x^{S_*}}(\cdot) = F(h_Y(\cdot) - (x^{S_*})^\top \beta)$ , where  $F(\cdot) \coloneqq 1 - \exp(-\exp(\cdot))$  denotes the standard minimum extreme value distribution and  $h_Y(\cdot) \coloneqq \vartheta_1 + \vartheta_2\log(\cdot)$ . The Cox proportional hazard model (Cox, 1972) is obtained as an extension of the Weibull model by allowing  $h_Y$  to be a step function (with jumps at the observed event times) instead of a log-linear function.

**Example 19** (Count regression, cont'd). For count responses, we can define a family of linear shift TRAMS with support  $\mathcal{Y} \coloneqq \{0, 1, 2, ...\}$ , given by  $\mathcal{M}(F_Z, \mathcal{Y}, \mathcal{X}, \mathcal{H}_{\mathcal{Y}, \mathcal{X}}^{\text{linear}})$ . For all  $\boldsymbol{x} \in \mathcal{X}$ , the transformation function  $h(\cdot \mid \boldsymbol{x}) \coloneqq h_Y(\cdot) - \boldsymbol{x}^\top \boldsymbol{\beta}$  is a right-continuous step function with steps at the integers and linear shift effects. The log-likelihood contribution for a single observation  $(y, \boldsymbol{x})$  is given by  $\log F_Z(h(0 \mid \boldsymbol{x}))$  if y = 0 and  $\log(F_Z(h(y \mid \boldsymbol{x})) - F_Z(h(y-1 \mid \boldsymbol{x})))$  for  $y \ge 1$ . The exact form of score residual depends on the choice of  $F_Z$ . The (generalized) inverse transformation function is given by  $h^{-1}: (z, \boldsymbol{x}) \mapsto \lfloor h_Y^{-1}(z + \boldsymbol{x}^\top \boldsymbol{\beta}) \rfloor$ .

**Example 20** (Parametric survival regression, cont'd). For the Weibull proportional hazards model, we fix  $F_Z(z) = 1 - \exp(-\exp(z))$  and define a family of log-linear transformation functions  $\mathcal{H}_{\mathcal{Y},\mathcal{X}}^{\text{log-lin}} \coloneqq$ 

 $\{h \in \mathcal{H}_{\mathcal{Y},\mathcal{X}}^{\text{linear}} \mid \exists (\vartheta_1, \vartheta_2) \in \mathbb{R} \times \mathbb{R}_+ : \forall y \in \mathcal{Y}, x \in \mathcal{X} \ h(y \mid x) = \vartheta_1 + \vartheta_2 \log(y) - x^\top \beta \}.$  The loglikelihood contribution for an exact response is given by the log-density and an uninformatively right-censored observation at time t with covariates  $x \in \mathcal{X}$  contributes the log-survivor function evaluated at t, i.e.,  $\log(1 - F_Z(h(t \mid x)))$ , to the log-likelihood. The inverse transformation function is given by  $(z, x) \mapsto h_Y^{-1}(z + x^\top \beta) \coloneqq \exp(\vartheta_2^{-1}(z - \vartheta_1 + x^\top \beta)).$ 

#### A4 Full identifiability of the causal parents

**Definition 21** (Full identifiability of the causal parents). Let C denote a class of structural causal models. Then, the set of causal parents is said to be *C*-fully identifiable if for all pairs  $C_1, C_2 \in C$  it holds that

$$\mathbb{P}_{(Y,\boldsymbol{X})}^{C_1} = \mathbb{P}_{(Y,\boldsymbol{X})}^{C_2} \implies \mathrm{pa}_{C_1}(Y) = \mathrm{pa}_{C_2}(Y).$$

#### A5 Uninformatively censored responses

Censoring often occurs in studies with time-to-event outcomes (Kleinbaum and Klein, 2012; Kalbfleisch and Prentice, 2011). Here, we extend TRAMICP to uninformatively censored responses.

Setting 2 (Censoring). Assume Setting 1 in which Y is unobserved. Instead, we have access to additional variables  $L, U \in \mathcal{Y}$  with joint density  $p_{(L,U)}$  w.r.t.  $\mu \otimes \mu$  (see below Assumption 1 for the definition of  $\mu$ ) and which fulfill L < U with probability 1. Further, we assume that for all  $S \subseteq [d]$ ,  $(L,U) \perp Y \mid \mathbf{X}^S$ , i.e., uninformative censoring (Kalbfleisch and Prentice, 2011). In addition to L and U, we observe the indicator random variables  $\delta_L$  and  $\delta_I$  which carry the information about whether an observation is left-censored  $Y \in (-\infty, L]$  ( $\delta_L \coloneqq \mathbb{1}(Y \leq L)$ ), interval-censored  $Y \in (L,U]$  ( $\delta_I \coloneqq \mathbb{1}(L < Y \leq U)$ ), or right-censored  $Y \in (U,\infty]$  ( $1 - \delta_I - \delta_L = \mathbb{1}(Y > U)$ ). Let  $\mu_{\{0,1\}}$  denote the counting measure on  $\{0,1\}$ . For  $\mathbb{P}_{\mathbf{X}^{S_*}}$ -almost all  $\mathbf{x}^{S_*}$  and all  $l, u \in \mathcal{Y}$  s.t. l < u and  $d_L, d_I \in \{0,1\}$ , the joint density of ( $\delta_L, \delta_I, L, U$ ) (w.r.t. to the product measure  $\mu_{\{0,1\}} \otimes \mu_{\{0,1\}} \otimes \mu \otimes \mu$ ) conditional on  $\mathbf{X}^{S_*} = \mathbf{x}^{S_*}$ , exists, and is denoted by p.

Under Setting 2, we have

$$\begin{split} p(\delta_{L}, \delta_{I}, l, u \mid \mathbf{X}^{S_{*}} = \mathbf{x}^{S_{*}}) \\ &= p_{(L,U)\mid\mathbf{X}^{S_{*}}}(l, u \mid \mathbf{x}^{S_{*}})p_{(\delta_{L}, \delta_{I})\mid L, U, \mathbf{X}^{S_{*}}}(\delta_{L}, \delta_{I} \mid l, u, \mathbf{x}^{S_{*}}) \\ &= \begin{cases} p_{(L,U)\mid\mathbf{X}^{S_{*}}}(l, u \mid \mathbf{x}^{S_{*}})(F_{Z}(h_{*}(l \mid \mathbf{x}^{S_{*}}))) & \text{if } \delta_{L} = 1, \delta_{I} = 0, \\ p_{(L,U)\mid\mathbf{X}^{S_{*}}}(l, u \mid \mathbf{x}^{S_{*}})(F_{Z}(h_{*}(u \mid \mathbf{x}^{S_{*}})) - F_{Z}(h_{*}(l \mid \mathbf{x}^{Z_{*}}))) & \text{if } \delta_{L} = 0, \delta_{I} = 1, \\ p_{(L,U)\mid\mathbf{X}^{S_{*}}}(l, u \mid \mathbf{x}^{S_{*}})(1 - F_{Z}(h_{*}(u \mid \mathbf{x}^{S_{*}}))) & \text{if } \delta_{L} = 0, \delta_{I} = 0, \\ 0 & \text{if } \delta_{L} = 1, \delta_{I} = 1, \end{cases} \end{split}$$

which follows from considering the four cases of the values for  $(\delta_L, \delta_I)$ , e.g.,  $\mathbb{P}(\delta_L = 1, \delta_I = 0 \mid L = l, U = u, \mathbf{X}^{S_*} = \mathbf{x}^{S_*}) = \mathbb{P}(\delta_L = 1 \mid L = l, \mathbf{X}^{S_*} = \mathbf{x}^{S_*}) = \mathbb{P}(Y \leq l \mid \mathbf{X}^{S_*} = \mathbf{x}^{S_*}) = F_Z(h_*(l \mid \mathbf{x}^{S_*})).$ The log-likelihood is given by the log conditional density (and is undefined for the case  $\delta_L = \delta_I = 1$ )

$$\begin{split} \tilde{\ell} &: \mathcal{H}_{\mathcal{Y},\mathcal{X}} \times \{(0,1), (1,0), (0,0)\} \times \mathcal{Y}^2 \times \mathcal{X} \to \mathbb{R}, \\ \tilde{\ell} &: (h; \delta_L, \delta_R, l, u, \boldsymbol{x}) \mapsto \delta_L \log F_Z(h(l \mid \boldsymbol{x})) + \delta_I \log(F_Z(h(u \mid \boldsymbol{x})) - F_Z(h(l \mid \boldsymbol{x}))) \\ &+ (1 - \delta_L - \delta_I) \log(1 - F_Z(h(u \mid \boldsymbol{x}))) + \log p_{(L,U)|\boldsymbol{X}^{S_*}}(l, u \mid \boldsymbol{x}^{S_*}). \end{split}$$

The definition of  $(F_Z, \mathcal{H}_{\mathcal{Y}, \mathcal{X}})$ -invariance and Proposition 12 still hold when considering the unobserved Y in Setting 2. However, when using TRAMICP, since Y is unobserved, we cannot test statements about Y directly – the censoring needs to be taken into account. For  $(F_Z, \mathcal{Y}, \mathcal{X}, \mathcal{H}_{\mathcal{Y}, \mathcal{X}})$ satsifying Assumptions 1 and 2, uninformatively censored score residuals can be defined via  $\tilde{R}$ :  $\mathcal{H}_{\mathcal{Y}, \mathcal{X}} \times \{(0, 1), (1, 0), (0, 0)\} \times \mathcal{Y}^2 \times \mathcal{X} \to \mathbb{R}$ , with  $\tilde{R} : (h; \delta_L, \delta_I, l, u, \mathbf{x}) \mapsto \frac{\partial}{\partial \alpha} \tilde{\ell}(h + \alpha; \delta_L, \delta_I, l, u, \mathbf{x})$ . The following proposition extends invariance based on score residuals (Proposition 14) to uninformatively censored responses.

**Proposition 22** (Score-residual-invariance for uninformatively censored responses). Assume Setting 2. Then, we have the following implication:

$$S \text{ is } (F_Z, \mathcal{H}_{\mathcal{Y}, \mathcal{X}}) \text{-invariant} \implies \mathbb{E}[\tilde{R}(h^S; \delta_L, \delta_I, L, U, \mathbf{X}^S) \mid \mathbf{X}^S] = 0, \text{ and} \\ \mathbb{E}[\operatorname{Cov}[\mathbf{E}, \tilde{R}(h^S; \delta_L, \delta_I, L, U, \mathbf{X}^S) \mid \mathbf{X}^S]] = 0.$$

A proof is given in Appendix E1.7. Establishing theoretical results on invariance in case of informative censoring is left for future work.

### **B** Simulation results and computational details

We now evaluate the proposed algorithms on simulated data based on randomly chosen graphs with restrictions on the number of possible descendants and children of the response, as well as how the binary environment indicator affects non-response nodes. In the simulations, the conditional distribution of  $Y \mid pa(Y)$  is correctly specified by a TRAM, all other structural equations are linear additive with Gaussian noise.

#### B1 Existing methods

#### B1.1 Nonparametric ICP via conditional independence testing

Throughout, we report the oracle version on nonparametric ICP. Under Setting 1, let  $\mathcal{G}$  denote the DAG implied by  $C_*$ . Assuming the Markov property (see Spirtes et al., 2000, p. 29)) and faithfulness of  $\mathbb{P}^{C_*}_{(Y,\boldsymbol{X},\boldsymbol{E})}$  w.r.t.  $\mathcal{G}$ , the oracle is defined as the intersection of sets S for which Y is conditionally independent of  $\boldsymbol{E}$  given  $\boldsymbol{X}^S$  (Mogensen et al., 2022, Proposition 4.1),

$$S^{\text{ICP}} = \text{pa}(Y) \cap (\text{ch}(\boldsymbol{E}) \cup \text{pa}(\text{an}(Y) \cap \text{ch}(\boldsymbol{E}))), \tag{4}$$

where  $pa(\cdot)$ ,  $ch(\cdot)$ ,  $an(\cdot)$  denote parents, children and ancestors of a node in  $\mathcal{G}$ , respectively.

A general-purpose algorithm for causal feature selection when having access to data from heterogeneous environments is nonparametric conditional independence testing (Zhang et al., 2011; Strobl et al., 2019, Algorithm 1 with  $p_{S,n}$  being a conditional independence test for the hypothesis  $\boldsymbol{E} \perp \boldsymbol{Y} \mid \boldsymbol{X}^{S}$ ).

#### B1.2 ROC-based test for binary responses

Diaz et al. (2022) use a nonparametric invariance test based on comparing the area under the ROC curves obtained from regressing a binary response Y on  $\mathbf{X}^S$  and  $(\mathbf{X}^S, \mathbf{E})$ . In case S is invariant,  $\mathbf{E}$  contains no further information on Y, hence the AUC should be the same. Following their

approach, we fit two logistic regression models: (i) for Y given  $X^S$  and (ii) for Y given  $X^S$  and E with the interaction term between  $X^S$  and E. Then, we apply the DeLong test (DeLong et al., 1988) to test for the equality of the resulting ROCs. We apply the ROC invariance test only to the settings with binary logistic regression.

#### B2 Simulation setup

We outline the simulation setup for our experiments, which includes the explicit parameterizations of the transformation function for all models, details on the data generating process and simulation scenarios. We compare TRAMICP with TRAM-GCM and TRAM-Wald invariance tests against nonparametric ICP and oracle ICP.

Models and parameterization We consider the the binary GLM ("Binary"), a discrete-odds count transformation model ("Cotram"), and a parametric survival model ("Weibull"). We also show results for the normal linear model and other transformation models for ordered and continuous outcomes (see Tables B1 and B2) in Appendix B4.1. For our numerical experiments, we parameterize the transformation function h in terms of basis expansions depending on the type of response  $h_Y(\cdot) := \mathbf{a}(\cdot)^\top \boldsymbol{\theta}$ , with  $\mathbf{a} : \mathcal{Y} \to \mathbb{R}^b$ , and appropriate constraints on  $\boldsymbol{\theta} \in \Theta \subseteq \mathbb{R}^b$ . Table B1 contains a summary of the bases used for continuous, bounded continuous, count, and binary/ordered responses.

**Table B1:** Bases expansions used for the baseline transformation in our experiments, together with the sample space on which they are defined and the constraints needed to ensure monotonicity. Here,  $\boldsymbol{a}_{\mathrm{Bs},M}(\cdot) = (a_{1,M},\ldots,a_{M+1,M})(\cdot)$  denotes a Bernstein basis of order M, i.e., for  $\mathcal{Y} \coloneqq [L,U] \subsetneq \mathbb{R}$  and  $j \in \{0,\ldots,M\}$ , the *j*th basis function is given by  $a_{j,M} : y \mapsto {M \choose j} s(y)^j (1-s(y))^{M-j}$ , where  $s : \mathcal{Y} \to [0,1]$ ,  $s(y) \coloneqq (y-L)/(U-L)$  maps the bounded continuous response to the unit interval. Further, for countable  $\mathcal{Y}$  with  $|\mathcal{Y}| = K$ ,  $\boldsymbol{a}_{\mathrm{dc},K}(y) \coloneqq (\mathbb{1}(y = y_1),\ldots,\mathbb{1}(y = y_K))^{\top}$  denotes the discrete basis.

| Basis                  | Sample space                         | Basis functions                                               | Constraints on $\theta$                                                   |
|------------------------|--------------------------------------|---------------------------------------------------------------|---------------------------------------------------------------------------|
| Linear                 | $\mathcal{Y}\subseteq\mathbb{R}$     | $\boldsymbol{a}: y\mapsto (1,y)^\top$                         | $\theta_2 > 0$                                                            |
| Log-linear             | $\mathcal{Y}\subseteq\mathbb{R}_+$   | $\boldsymbol{a}: y \mapsto (1, \log y)^{\top}$                | $\theta_2 > 0$                                                            |
| Bernstein of order $M$ | $\mathcal{Y}\subseteq\mathbb{R}$     | $\boldsymbol{a}: y \mapsto \boldsymbol{a}_{\mathrm{Bs},M}(y)$ | $\theta_1 \le \theta_2 \le \dots \le \theta_{M+1}$                        |
| Discrete               | $\mathcal{Y} = \{y_1, \ldots, y_K\}$ | $\boldsymbol{a}: y \mapsto \boldsymbol{a}_{\mathrm{dc},K}(y)$ | $\theta_1 < \theta_2 < \dots < \theta_{K-1} < \theta_K \coloneqq +\infty$ |

**Data-generating process** In each iteration, the data are drawn from a random DAG with a pre-specified number of potential ancestors and descendants of the response. In the DAG, the response given its causal parents is correctly specified by one of the linear shift TRAMs in Table B2. All other structural equations are linear with additive noise. The environments are encoded by a single Bernoulli-distributed random variable. Algorithm B1 details the DGP. We generated data for 100 random DAGs and 20 repetitions per DAG. Sample sizes 100, 300, 1000, and 3000 are considered. The DAGs were generated with at most 3 ancestors and 2 descendants of the response (excluding the environment).

**Summary measures** We summarize simulation results in terms of power, measured by Jaccard similarity of the TRAMICP output to the true parents,  $Jaccard(S_n, S_*)$ , and the family-wise error

**Table B2:** Linear shift TRAMS used in the experiments. The error distributions are extended cumulative distribution functions, namely, standard normal ( $\Phi$ ), standard logistic ( $F_{\rm SL}$ ), and standard minimum extreme value ( $F_{\rm minEV}$ ). The choices of basis for  $h_Y$  with parameters  $\theta$  and constraints, are listed in Table B1. We denote the discrete basis for an outcome with K classes by  $\mathbf{a}_{{\rm dc},K}$ .

| TRAM    | Basis                     | Error distribution $F_Z$ | ${\bf Transformation} \ {\bf function} \ h$                                                                                             |
|---------|---------------------------|--------------------------|-----------------------------------------------------------------------------------------------------------------------------------------|
| Lm      | Linear                    | $\Phi$                   | $(y \mid \boldsymbol{x}) \mapsto 	heta_1 + 	heta_2 y - \boldsymbol{x}^\top \boldsymbol{\beta}$                                          |
| Binary  | Discrete                  | $F_{ m SL}$              | $(y \mid oldsymbol{x}) \mapsto 	heta - oldsymbol{x}^	op oldsymbol{eta}$                                                                 |
| BoxCox  | Bernstein of order $M$    | $\Phi$                   | $(y \mid \boldsymbol{x}) \mapsto \boldsymbol{a}_{\mathrm{Bs},M}(y)^{	op} \boldsymbol{\theta} - \boldsymbol{x}^{	op} \boldsymbol{eta}$   |
| Polr    | Discrete with $K$ classes | $F_{ m SL}$              | $(y \mid \boldsymbol{x}) \mapsto \boldsymbol{a}_{\mathrm{dc},K}(y)^{	op} \boldsymbol{\theta} - \boldsymbol{x}^{	op} \boldsymbol{\beta}$ |
| Colr    | Bernstein of order $M$    | $F_{ m SL}$              | $(y \mid \boldsymbol{x}) \mapsto \boldsymbol{a}_{\mathrm{Bs},M}(y)^{\top} \boldsymbol{\theta} - \boldsymbol{x}^{\top} \boldsymbol{eta}$ |
| Cotram  | Bernstein of order $M$    | $F_{ m SL}$              | $(y \mid \boldsymbol{x}) \mapsto \boldsymbol{a}_{\mathrm{Bs},M}(y)^{\top} \boldsymbol{\theta} - \boldsymbol{x}^{\top} \boldsymbol{eta}$ |
| Coxph   | Bernstein of order $M$    | $F_{ m minEV}$           | $(y \mid \boldsymbol{x}) \mapsto \boldsymbol{a}_{\mathrm{Bs},M}(y)^{\top} \boldsymbol{\theta} - \boldsymbol{x}^{\top} \boldsymbol{eta}$ |
| Weibull | Log-linear                | $F_{ m minEV}$           | $(y \mid \boldsymbol{x}) \mapsto \theta_1 + \theta_2 \log y - \boldsymbol{x}^\top \boldsymbol{\beta}$                                   |

rate (the proportion in which TRAMICP outputs a non-parent),  $\widehat{\mathbb{P}}(S_n \not\subseteq S_*)$ . Jaccard similarity between two sets A and B is defined as  $\operatorname{Jaccard}(A, B) := |A \cap B|/|A \cup B|$  and is 1 iff A = B and 0 if A and B do not overlap.

**Software** Code for reproducing the results in this manuscript is openly available on GitHub at https://github.com/LucasKook/tramicp.git. For setting up, fitting, and sampling from TRAMS, we rely on packages tram (Hothorn et al., 2022) and cotram (Siegfried et al., 2021). We generate and sample from random DAGs using package pcalg (Kalisch et al., 2022). The ROC-based test described in Section B1.2 relies on the pROC package (Robin et al., 2021) using roc.test with method = "delong". To apply TRAMICP, we use the tramicp package described in Appendix D. Conditional independence testing is done via the GCM test implemented in GeneralisedCovarianceMeasure (Peters and Shah, 2022) using a random forest as implemented in ranger (Wright et al., 2022) for both regressions.

#### **B2.1** Data generating process

Algorithm B1 summarizes the data generating process. First, a sample of a random DAG of  $d_1$  potential ancestors of the response is generated and perturbed with environment effects  $\mathbf{B}_E^1$ . Afterwards, the response is sampled from the given TRAM with baseline and shift coefficients  $\boldsymbol{\theta}$  and  $\boldsymbol{\beta}$ , respectively (cf. Table B2). Lastly, the DAG of  $d_2$  potential descendants is generated and likewise perturbed with environment effects  $\mathbf{B}_E^2$ . Based on the adjacency matrix of the resulting full DAG, we can compute the oracle ICP output (cf. Section B1.1). We generate random DAGs using pcalg::randomDAG() and sample from them with pcalg::rmvDAG(). We simulate from TRAMs using tram::simulate().

#### **B2.2** Simulation scenario

We generate data from all models listed in Table B2, even the ones that were not discussed in Section B3; we run TRAMICP-({Wald, GCM}) and nonparametric ICP for 100 random DAGs and 20 samples per DAG. We considered sample sizes 100, 300, 1000, 3000, and 10000. The random DAGs contain at most 3 ancestors and 2 descendants of the response. The probability of two vertices being

#### Algorithm B1 Data generation from random DAGs

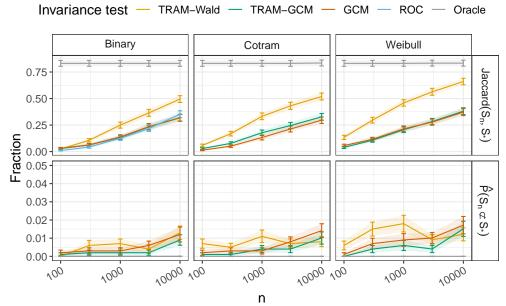
**Require:** Number of ancestors  $d_1$  and descendants  $d_2$ , a tram with parameters  $\boldsymbol{\theta} \in \mathbb{R}^K$ ,  $\boldsymbol{\beta} \in \mathbb{R}^{d_1}$  with pa(Y) = supp  $\boldsymbol{\beta}$ , sample size n, edge probabilities  $p_A$  (ancestral graph),  $p_D$  (descendental graph), coefficient matrices  $\mathbf{B}_E^1$  (environment on ancestors),  $\mathbf{B}_E^2$  (environments on descendants),  $\mathbf{B}_Y$  (response on its children),  $\mathbf{B}_1$  and ancestors on descendants, routine randomDAG(d, p) which outputs a random DAG with d nodes with connection probability p, routine rmvDAG(DAG, n) which draws an i.i.d. sample from the distribution implied by DAG, a routine simulate(tram, newdata) which draws i.i.d. observations from the conditional distribution implied by tram given newdata.

| 1: $E \sim \text{Bernoulli}(0.5), e \leftarrow n \text{ i.i.d. observations of } E$                                                                                 | $\triangleright$ Simulate environment  |
|---------------------------------------------------------------------------------------------------------------------------------------------------------------------|----------------------------------------|
| 2: $\mathbf{D}_1 \leftarrow \texttt{rmvDAG}(\texttt{randomDAG}(d_1, p_1), n) + \mathbf{B}_E^1 oldsymbol{e}$                                                         | $\triangleright$ Simulate ancestors    |
| 3: $m{y} \leftarrow \texttt{simulate(tram}(m{	heta},m{eta})$ , newdata = $\mathbf{D}_1$ )                                                                           | $\triangleright$ Simulate response     |
| 4: $\mathbf{D}_2 \leftarrow \texttt{rmvDAG}(\texttt{randomDAG}(d_2, p_2), n) + \mathbf{B}_E^2 oldsymbol{e} + \mathbf{B}_1 \mathbf{D}_1 + \mathbf{B}_Y oldsymbol{y}$ | $\triangleright$ Simulate descendants  |
| 5: return $(\mathbf{D}_1 \mid \mathbf{D}_2 \mid \boldsymbol{y} \mid \boldsymbol{e})$                                                                                | $\triangleright$ Output simulated data |

connected is fixed at 0.8, which includes also edges between environment and covariates. Bernstein polynomial bases are fixed to be of order 6. Likewise, for the Polr model, which features an ordinal response, the number of classes is fixed at 6. Coefficients for the baseline transformation are fixed at  $F_Z^{-1}(p_0), F_Z^{-1}(p_1), \ldots, F_Z^{-1}(p_M)$ , where  $p = (p_0, p_1, \ldots, p_M)^{\top}$ , with  $p_0 < p_1 < \cdots < p_M$ , is a vector of equally spaced probabilities with  $p_0 = 2.5 \times 10^{-4}$  and  $p_M = 1 - p_1$  fixed. The coefficients for the log-linear basis are fixed at  $(-22, 8)^{\top}$  to ensure well-behaved Weibull conditional CDFs reflecting rare events. All covariates are standardized to mean zero and unit variance. Nodes other than the response and environment are generated with normal errors and linear structural equations with additive noise. The coefficients for the parents and children of the response are drawn from a standard uniform distribution. The non-zero coefficients for the parents and children of the response are drawn from a normal distribution with mean zero and variance 0.9. The environments induce only mean shifts in the covariates by entering the structural equation linearly (Algorithm B1). The coefficients are drawn from a normal distribution with mean zero and variance 10.

#### **B3** Simulation results

Figure B1 summarizes the simulation results for the scenario described in Section B2. All ICP procedures are level at the nominal 5% for all considered models. Like ICP in linear additive noise models, TRAMICP is conservative in terms of FWER. For all models and invariance tests, the power (measured in terms of Jaccard similarity to the parents) increases with sample size. For all models, TRAMICP-Wald has more power than TRAMICP-GCM, which in turn slightly outperforms nonparametric ICP for the Cotram model. The ROC invariance test is only applied to binary responses and has comparable power to TRAM-GCM and GCM, but lower power than the Wald test.



**Figure B1:** Comparison of TRAMICP-GCM and TRAMICP-Wald with existing methods in a binomial GLM ("Binary"), a discrete odds count transformation model ("Cotram") and a Weibull model ("Weibull") for different sample sizes. The two proposed methods are compared against the GCM test (a nonparametric conditional independence test), the ROC test (for binary logistic regression only) and the oracle version of ICP, see (4), in terms of Jaccard similarity to the set of parents and fraction of outputs containing non-parents (FWER). ICP is level at the nominal 5% with all proposed invariance tests, while TRAMICP-Wald is most powerful in this setup (TRAM-Wald is not level at the nominal 5% under model misspecification, see Appendix B6). The ROC invariance test is on par with TRAM-GCM and GCM in terms of power. The expression  $S_n \not\subset S_*$  in the figure should be understood as  $S_n \cap S_*^* \neq \emptyset$ .

#### B4 Additional simulation results

#### **B4.1** Other models and response types

Figure B2 contains simulation results for the simulation scenario described in Appendix B2.2 for all models from Table B2 not included in the main text, i.e., BoxCox, Colr, Coxph, Lm, and Polr. The conclusions drawn in the main text remain the same: ICP is level at the nominal 5% for all considered invariance tests. The TRAM-Wald invariance test exerts the highest power (measured in terms of Jaccard-similarity to the true parents), followed by the TRAM-GCM invariance test and the nonparametric conditional independence test (GCM), which perform on par.

#### B4.2 Hidden parents

In the presence of hidden variables, TRAMICP can still output a subset of the ancestors, for example, if there is a set of ancestors that is invariant (see Section 3.2). Suppose, we generate Y as a TRAM and omit one of its observed parents. If this parent is directly influenced by E, then we do not expect any set of ancestors to be invariant. More precisely, there is no set of observed covariates, such that E is *d*-separated from Y given this set, which, assuming faithfulness, implies that there is no invariant set. When a test has power equal to one to reject non-invariant sets, the output of ICP is the empty set (and thus still a subset of the ancestors of Y, in fact, even of the parents of

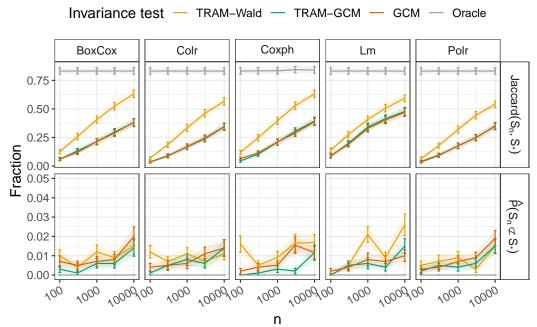


Figure B2: Results for the experiment described in Appendix B4.1. We use the simulation scenario described in Appendix B2.2 and show the models that were not included in Figure B1.

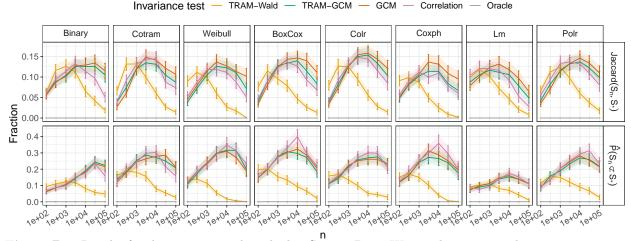
Y).

Figure B3 shows the results of the simulation described in Appendix B2.2 with two modifications. First, the edge probabilities for  $E \to X$  and  $X \to Y$  are fixed to one, thus  $X^1, X^2, X^3$  are fixed as a parents of Y in all graphs; second,  $X^1$  is omitted (treated as unobserved) when running all ICP algorithms. As stated in Section B3, this situation is adversarial in that there is no invariant ancestral set as described in Section 3.2 (the path  $E \to X^1 \to Y$  is always unblocked because  $X^1$ is unobserved). There is evidence that, for the considered sample sizes, TRAMICP-GCM and GCM are not level at the nominal 5%. For smaller sample sizes, TRAMICP-Wald is also anti-conservative.

However, for large sample sizes the empirical probability of obtaining a set that is not a subset of the parents of Y decreases for all models. In addition, Figure B4 shows increased power for all invariance test when the coefficient for  $X^1 \to Y$  is multiplied by 2.5 (for the same DAGs used in Figure B3).

#### B4.3 Misspecified error distribution

Choosing an error distribution  $F_Z$  different from the one generating the data is another way to misspecify the model. Figure B5 contains results for the simulation scenario in Appendix B2.2 when the error distribution when fitting the TRAM is different from the one generating the data. For the Cox and Colr model, there is mild evidence that TRAMICP-Wald is not level at the nominal 5%. All TRAMICP algorithms show slightly reduced power under a misspecified error distribution. However, TRAMICP-GCM empirically shows some robustness and still performs at least on par with nonparametric ICP (with the Colr model being an exception).



**Figure B3:** Results for the experiment described in Section B4.2. We use the same simulation scenario as in Appendix B2.2 with  $X^1$  as a fixed, but treated-as-hidden parent. Since  $E \to X^1 \to Y$ , there is no invariant set. There is evidence that ICP (with all invariance tests considered here) is not level at the nominal 5% for small sample sizes and all models.

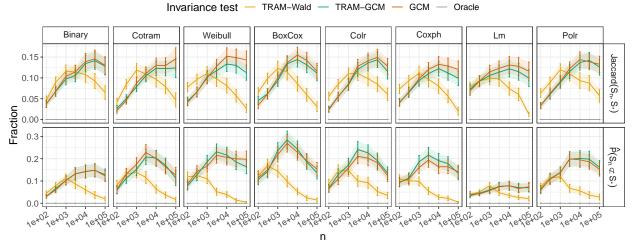
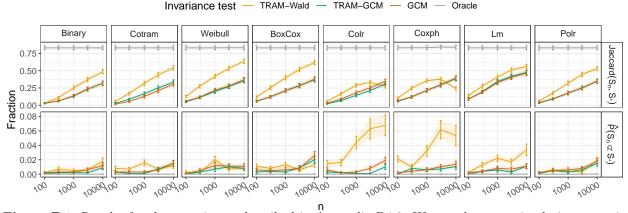


Figure B4: Results for the experiment described in Section B4.2. We use the same simulation scenario as in Appendix B2.2 with  $X^1$  as a fixed, but treated-as-hidden parent and with coefficients for  $X^1 \to Y$  multiplied by 2.5. The invariance tests show larger power to reject non-invariant sets. In order for the TRAMS to be well-behaved, the data  $\mathbf{D}_1$  in Algorithm B1 are standardized, so that each component has empirical variance 1/25.

#### **B5** Faithfulness in linear shift transformation models

Studying faithfulness violations theoretically in TRAMS is again hindered by the lack of collapsibility and marginalizability (discussed in Appendix A2). We now give an example illustrating that there are structural causal TRAMS that induce distributions that are non-faithful w.r.t. the induced graph.



**Figure B5:** Results for the experiment described in Appendix B4.3. We use the same simulation scenario as in Appendix B2.2 but with misspecified  $F_Z$ . The data is generated according to the models in Table B2, but the error distribution used when running ICP is different from the one generating the data, as follows: Binary: Standard normal instead of standard logistic. BoxCox: Standard logistic instead of standard normal. Colr: Standard minimum extreme value instead of standard logistic. Cotram: Standard normal instead of standard logistic instead of standard normal. Polr: Standard normal instead of standard logistic. Weibull: Standard log-logistic instead of standard minimum extreme value.

Consider the following structural causal TRAM,

$$E \coloneqq N_E$$
  

$$X^1 \coloneqq E + N_1$$
  

$$X^2 \coloneqq E + N_2$$
  

$$Y \coloneqq g(Z - 0.5X^1 + \beta X^2),$$

where  $g \coloneqq F_{\chi^2(3)}^{-1} \circ \Phi$  denotes the inverse baseline transformation and  $N_E \sim \text{Bernoulli}(0.5)$ ,  $N_1 \sim N(0,1)$ ,  $N_2 \sim N(0,1)$ , and  $Z \sim N(0,1)$  are jointly independent noise terms. The population version of TRAMICP returns  $\{1,2\}$  as an invariant set since  $E \perp Y \mid X^1, X^2$ . We let  $\beta$  vary from 0.2 to 0.8; for  $\beta = 0.5$ , we have the following cancellation

$$Y = g(Z - 0.5(X^{1} - X^{2})) = g(Z - 0.5(N_{1} - N_{2})).$$

For  $\beta = 0.5$ , due to the cancellation,  $E \perp Y$ , i.e., the empty set is invariant, too, and the output of a population version of TRAMICP equals the empty set. For each of the above values of  $\beta$ , we simulate a single sample from the implied joint distribution with sample size  $n = 10^4$  and apply BoxCoxICP with the TRAM-GCM invariance test. Table B3 shows set *p*-values and the output of TRAMICP. As expected, for  $\beta = 0.5$  (which implies  $E \perp Y$ ), TRAMICP indeed outputs the empty set.

This example illustrates how faithfulness violations can lead to uninformative results when using TRAMICP. However, such cancellations seem to be avoided when sampling the coefficients from a continuous distribution, as done in our experiments in Section B3.

| $\beta$ | Ø     | $X^1$ | $X^2$ | $X^1 + X^2$ | Output     |
|---------|-------|-------|-------|-------------|------------|
| 0.2     | 0.000 | 0     | 0     | 0.280       | $\{1, 2\}$ |
| 0.3     | 0.000 | 0     | 0     | 0.271       | $\{1, 2\}$ |
| 0.4     | 0.000 | 0     | 0     | 0.266       | $\{1, 2\}$ |
| 0.5     | 0.949 | 0     | 0     | 0.273       | Ø          |
| 0.6     | 0.000 | 0     | 0     | 0.281       | $\{1, 2\}$ |
| 0.7     | 0.000 | 0     | 0     | 0.291       | $\{1, 2\}$ |
| 0.8     | 0.000 | 0     | 0     | 0.302       | $\{1,2\}$  |

**Table B3:** Results for the experiment described in Appendix B5. Set-specific *p*-values and output of TRAMICP are shown for different choices for the coefficient  $\beta$  of  $X^2$  to illustrate faithfulness violations in linear shift TRAMS. The *p*-values stem from a single run of TRAMICP on data generated according to the structural causal TRAM in the main text with a sample size of  $n = 10^4$ . The setting  $\beta = 0.5$  implies  $E \perp Y$  and thus corresponds to a faithfulness violation. The test indeed does not reject this hypothesis and consequently, TRAMICP outputs the empty set. The seed for data generation is fixed to the same value for each  $\beta$ , such that the results are directly comparable across rows.

#### B6 Wider applicability of the TRAM-GCM invariance test

We have theoretical guarantees for TRAMICP-Wald only under the class of linear shift TRAMS and, indeed, the presence of a nonlinear covariate effect can lead to TRAMICP-Wald being anti-conservative. The TRAM-GCM invariance test can still be used for the more general shift TRAMS (or when linear shift TRAMS are estimated via penalized maximum likelihood.

The TRAM-Wald invariance test requires regularity conditions and is restricted to linear shift TRAMS (see Proposition 16), whereas the TRAM-GCM invariance test is not limited to linear shift TRAMS, for example (Theorem 15). Here, we show empirically that if the relationship between the response and covariates is governed by a nonlinear function or penalized maximum likelihood estimation is used, the TRAM-Wald invariance test and a naive Pearson correlation test between score residuals and environments are not level  $\alpha$ , whereas TRAM-GCM remains level  $\alpha$ . For this, we consider two examples, shift TRAMS (Example 23) and linear shift TRAMS estimated via penalized maximum likelihood (Example 24).

**Example 23** (TRAM-Wald may be anti-conservative). Consider a structural causal shift TRAM with the following assignments:

$$E \sim \text{Bernoulli}(0.5)$$
$$X^{1} \coloneqq E + N_{1}$$
$$X^{2} \coloneqq N_{2}$$
$$Y \coloneqq Z + f_{1}(X^{1}) + 0.5X^{2}$$
$$X^{3} \coloneqq Y - E + N_{3},$$

where  $N_1, N_2, Z, N_3$  are i.i.d. standard normally distributed and  $f_1 : x \mapsto 0.5x + \sin(\pi x) \exp(-x^2/2)$ . A scatter plot for Y and  $X^1$  is depicted in Figure B6A. In Figure B6B, we depict the empirical cumulative distribution functions (ECDFs) of the *p*-values obtained from the TRAM-GCM invariance test, TRAM-Wald invariance test, and a naive correlation test between the score residuals and environments for  $S = \{1\}$ . The *p*-values of the TRAM-GCM invariance test are close to uniform (a

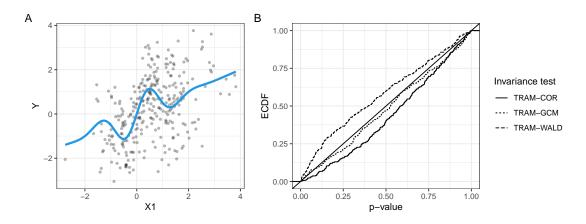


Figure B6: Results for the experiment described Example 23 in in Appendix B6 on the wider applicability of the TRAM-GCM invariance test in shift TRAMS. A: Relationship between Y and  $X^1$  with a sample size of n = 300. B: ECDFs of p-values of the TRAM-GCM invariance test, a Pearson correlation test (TRAM-COR), and the TRAM-Wald invariance test for n = 300 and 300 repetitions.

binomial test for the null hypothesis  $H_0$ : rej. probability at level  $0.05 \leq 0.05$  yields a *p*-value of 0.25). There is, however, strong evidence that the TRAM-Wald invariance is not level at the nominal 5% (the binomial test described above yields a *p*-value less than 0.0001). and the correlation test seems overly conservative (the binomial test described above yields a *p*-value of 0.99).

**Example 24** (The Pearson correlation invariance test may be anti-conservative). Consider a structural causal linear shift TRAM over  $(Y, X^1, X^2, \ldots, X^{12}, E)$  with the same assignments as in Example 23 using  $f_1 : x \mapsto 0.5x$  and additional covariates  $X^4, \ldots, X^{12}$  drawn i.i.d. from a standard normal distribution. We fit penalized linear shift TRAMs with linear transformation function and an  $\ell_2$ -penalty using  $\lambda = 10$ . In Figure B7, we again display the ECDF of *p*-values obtained from the TRAM-GCM invariance test, the TRAM-Wald invariance test and a naive correlation test between score residuals and environments for the set  $\{1, 2, 4, 5, \ldots, 12\}$ . There is no evidence that the TRAM-GCM invariance test is not level (the binomial test described above yields a *p*-value equal to 0.78). However, there is strong evidence that the TRAM-Wald invariance test and correlation test are not level at the nominal 5% (in both cases the binomial test described above yields a *p*-value less than 0.0001).

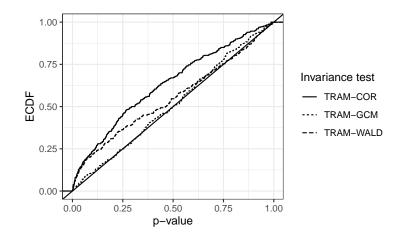


Figure B7: Results for the experiment described in Example 24 in Appendix B6 on the wider applicability of the TRAM-GCM invariance test in penalized TRAMs. We show the ECDF of *p*-values of TRAM-GCM invariance test versus the TRAM-Wald invariance test and the Pearson correlation test (TRAM-COR) for n = 300 and 300 repetitions in penalized TRAMS.

#### **B7** Nonparametric extensions of TRAMICP

Although our theoretical results (Theorem 15) rely on the class of shift TRAMS, the TRAM-GCM test can be applied even when using score residuals obtained via a nonparametric estimator  $\hat{F}_{Y|X^S=x^S}$ for  $F_{Y|X^S=x^S}$ ,  $S \subseteq [d]$ ,  $x^S \in \mathcal{X}^S$ , such as quantile (Meinshausen, 2006) or survival (Ishwaran et al., 2008) random forests. For a given  $F_Z \in \mathcal{Z}$  and  $S \subseteq [d]$ , we compute the TRAM-GCM invariance test with the score residuals using, for all  $x^S \in \mathcal{X}^S$ ,  $\hat{h}(\cdot \mid x^S) \coloneqq F_Z^{-1}(\hat{F}_{Y|X^S=x^S}(\cdot))$ . This nonparametric extension can help to circumvent the issue of misspecification and non-closure under marginalization of TRAMS. We demonstrate TRAMICP based on survival forests in a simulation with the following setup.

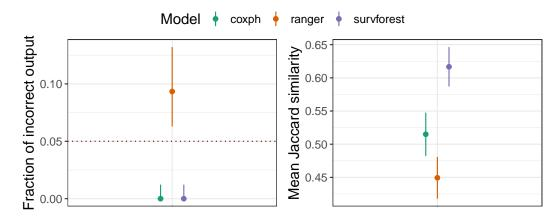
Consider a structural causal model with the following assignments:

$$\begin{split} X^{1} &\coloneqq N_{X^{1}} \\ E &\coloneqq 2X^{1} + N_{E} \\ X^{2} &\coloneqq 2E + N_{X^{2}} \\ Y^{*} &\coloneqq (1 + \operatorname{expit}(1.5 + 3X^{1} + 3X^{2}\mathbb{1}(X^{2} < 0.2) + 2\mathbb{1}(X^{2} > 0.2)\mathbb{1}(X^{1} > 0) + N_{Y}))^{3} \\ Y &\coloneqq \min(Y^{*}, 4) \\ X^{3} &\coloneqq -6E + 2Y^{*} + N_{Y^{3}} \end{split}$$

where  $N_{X^1}, N_{X^2}, N_{X^3}$  are jointly independent and logistically distributed with scale 0.1

We fix the sample size to be n = 80 and repeat the simulation 300 times. We apply the misspecified coxphICP, and nonparametric ICP using random forests (while ignoring the censoring indicator), and the proposed nonparametric extension of TRAMICP using survival forests and computing score residuals with  $F_Z :=$  expit.

**Results** The fraction of incorrect output and power (in terms of Jaccard similarity between the output and the true set of parents) is shown in Figure B8. While there is evidence that



**Figure B8:** Fraction of incorrect output (left) and mean Jaccard similarity (between the output and the true set of causal parents; right) for different variants of ICP for the setup described in Appendix B7. Results are shown for the (misspecified) Cox model, nonparametric ICP based on ranger (which ignores the censoring present in the data) and the proposed nonparametric extension of TRAMICP using survival forests.

nonparametric ICP via GCM is not level, both TRAMICP using the Cox model and survival forests seem to be level. In terms of power, the proposed nonparametric extension of TRAMICP based on survival random forests outperforms both nonparametric ICP and TRAMICP based on the Cox model. Despite misspecification, the Cox model is surprisingly robust, but has, at least in this scenario, less power than the proposed extension.

If the risk of misspecification is deemed high, the proposed nonparametric extension can be used to mitigate this risk and has been empirically shown to be level even in situations where nonparametric ICP is not (potentially due to the presence of censoring). We leave theoretical investigations of the proposed extension for future work. The R package **tramicp** implements the extension in qrfICP() and survforestICP() for quantile and survival random forests, respectively; we have added a note to indicate that it does not come with theoretical guarantees yet.

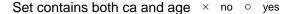
### C Causal drivers of survival in criticially ill adults

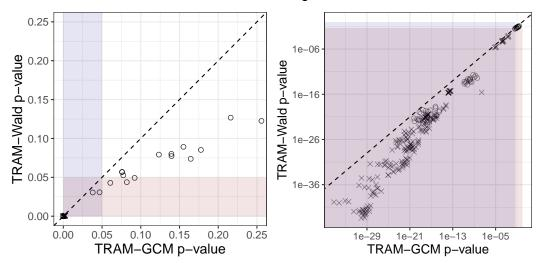
### C1 Evidence of age and cancer being direct causes of survival

Figure C1 shows the set specific *p*-values of TRAM-GCM and TRAM-Wald. All non-rejected sets contain ca and age. Since all *p*-values fall below the identity, TRAM-GCM is more conservative.

#### C2 Multiple environments

TRAMICP allows several environments to be specified. When using both race and num.co as environments in the SUPPORT2 dataset, TRAMICP-GCM outputs ca, age, diabetes as plausible causal predictors. TRAMICP-Wald additionally outputs dementia and sex. Choosing more variables as environments may yield more heterogeneity but may at the same time decrease the power of statistical tests. The predictor *p*-values are given in the Table C1.





**Figure C1:** Set-specific *p*-values of the TRAM-GCM and TRAM-Wald invariance test in the SUPPORT2 case study described in Section 4. Sets containing both **ca** and **age** are depicted as circles, whereas sets containing neither are depicted as crosses. The blue and red shaded regions mark the rejection region for TRAM-GCM and TRAM-Wald, respectively, and the dashed line is the identity function. Left: *p*-values on a linear scale. All invariant sets contain cancer and age, which is therefore the output of both TRAMICP-GCM and TRAMICP-Wald (see Table 1). Right: *p*-values on the log<sub>10</sub>-scale. TRAM-GCM is more conservative than TRAM-Wald, as all *p*-values fall below the identity (dashed line).

**Table C1:** TRAMICP applied to the SUPPORT2 dataset with num.co and race as the environments. Predictor-specific *p*-values (see Section 3.2) are reported for the TRAM-GCM and TRAM-Wald invariant test. *p*-values in bold are significant at the 5% level; in each row, the set of predictors with bold numbers corresponds to the output of TRAMICP.

| Invariance test  |       | Predictor-specific <i>p</i> -values |       |       |          |          |       |      | Environment   |
|------------------|-------|-------------------------------------|-------|-------|----------|----------|-------|------|---------------|
|                  | scoma | dzgroup                             | ca    | age   | diabetes | dementia | sex   | race |               |
| Multiple environ | ments |                                     |       |       |          |          |       |      |               |
| TRAM-GCM         | 0.089 | 0.089                               | 0.000 | 0.003 | 0.040    | 0.056    | 0.085 | -    |               |
| TRAM-Wald        | 0.050 | 0.050                               | 0.000 | 0.002 | 0.031    | 0.029    | 0.040 | -    | num.co + race |

#### C3 Sensitivity analysis: Informative censoring

When applying TRAMICP in a survival context, the assumption of uninformative censoring plays an important role. In their original analysis of the SUPPORT dataset, Knaus et al. (1995) have assumed that the censoring is uninformative. As a sensitivity analysis, we can introduce (possibly additional) informative censoring by treating the observed event times of a fraction of all patients who experienced the event as right-censored. For 10% (20%, ..., 90%) of randomly chosen patients with exact event times, we repeat the analysis ten times. For low fractions of additionally informatively censored observations (10-20%), the output of TRAMICP-Wald remains stable (ca, age). For larger fractions (30-80%), age is contained in the output less often. For the largest considered fraction (90%), TRAMICP-Wald outputs mostly the empty set (see Table C2). The sampling is repeated 10 times per fraction. Table C2 shows and how often TRAMICP-Wald outputs the empty set, ca or ca+age over the ten repetitions. TRAMICP-Wald is relatively robust for fractions up to 40%. For larger amounts of informative censoring, age is contained in the output less often. At fraction 0.9, the output is empty for most of the repetitions.

**Table C2:** TRAMICP applied to the SUPPORT2 dataset with different fractions of additionally informatively censored survival times, as described in Appendix C. The additionally censored patients are sampled from all patients who experienced the event. The experiment is repeated ten times and the table shows how often the output of TRAMICP-Wald is the empty set, ca, or ca+age out of the ten repetitions.

| Fraction | Outpu<br>Empty | t (ou<br>ca | ut of 10)<br>ca+age |
|----------|----------------|-------------|---------------------|
| 0.1      | 0              | 0           | 10                  |
| 0.2      | 0              | 0           | 9                   |
| 0.3      | 1              | 2           | 4                   |
| 0.4      | 2              | 2           | 6                   |
| 0.5      | 1              | 4           | 4                   |
| 0.6      | 3              | 5           | 2                   |
| 0.7      | 0              | 9           | 1                   |
| 0.8      | 3              | 3           | 3                   |
| 0.9      | 7              | 2           | 1                   |

### D R package tramicp

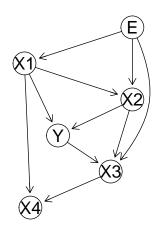
With **tramicp**, we provide a user-friendly implementation for applying TRAMICP, which we briefly outline in this section. For every model implementation listed in Table B2 in Section B2, there is a corresponding alias in **tramicp** which appends ICP to the model name (e.g., glmICP in Example 1).

As an example, in the below code snippet, we apply TRAMICP-GCM to data generated from a structural causal TRAM with DAG  $\mathcal{G}$  (shown below) and a "Cotram" (cf. count TRAM, Siegfried and Hothorn, 2020) model for the count-valued response with  $F_Z = F_{SL}$  (see Table B2 and Example 17).

```
R> cotramICP(Y ~ X1 + X2 + X3 + X4, data = dat, env = ~ E, type = "residual",
+ test = "gcm.test", verbose = FALSE)
```

The argument type specifies the type of invariance considered, i.e., "wald" for the Wald test or "residual" for any residual-based test (the default is test = "gcm.test").

The corresponding output is shown below. TRAMICP correctly returns  $\{1, 2\}$  as the causal parent of the response. The reported *p*-value for a predictor of interest is computed as the maximum *p*-value over all tested sets not containing the predictor of interest (in case all sets are rejected, the *p*-value is set to 1, see Section 3.2). An illustration of the TRAM-GCM invariance test can be found in Figure 1. Model-based Invariant Causal Prediction Discrete Odds Count Transformation Model



Set of plausible causal predictors: X1 X2

If prior knowledge of the form  $S_m \subsetneq S_*$  is available, only super-sets of  $S_m$  need to be tested. Thus,  $S_m$  can be interpreted as a mandatory part of the conditioning set. In **tramicp**, such mandatory predictors can be supplied to the **mandatory** argument as a formula. In our example above, we could, for instance, specify **mandatory** =  $\sim X1$  in the call to **cotramICP()**. In Section 4, we illustrate how such prior knowledge can be used to reduce computation time by testing fewer sets. If non-parents are falsely included as mandatory, the output of TRAMICP may be misleading. Also, the robustness guarantees discussed in Section 3.2 'Unmeasured confounding' can break down.

The **tramicp** package implements ICP for the models and invariance tests listed in Tables D1 and D2, respectively. In its general form, TRAMICP is implemented in the dicp() function. The function takes the arguments formula, data, env (a formula for the environment variables) and modFUN (the function for fitting the model). modFUN can be one of the implementations listed in Table D1, or any other model which possesses an S3 method corresponding to stats::residuals() (for type = "residual" invariance) or multcomp::glht() (for type = "wald" invariance) (below we give an example of how to use shift TRAMS implemented in **tramME**). Package **tramicp** implements aliases for  $dicp(\ldots, modFUN = <implementation>)$ , which are listed in Table D1 and use some convenient defaults for arguments supplied to modFUN. For instance, MASS::polr() has no corresponding residuals() implementation, which has been added with tramicp. Implemented tests can be supplied as character strings (Table D2). For type = "residual", custom tests can be supplied as function(r, e, controls) {...}). Importantly, these tests should output a list containing an entry "p.value". Additional arguments can be supplied via the controls argument, which can be obtained and altered via dicp\_controls(). Some tests (for instance, coin::independence\_test()) can handle multivariable environments, i.e., formulae like env =  $\sim$ E1 + E2.

**Kernel-based independence test** For continuous responses,  $(F_Z, \mathcal{H}_{\mathcal{Y}, \mathcal{X}})$ -invariance can be tested via independence tests, i.e., by testing the null hypothesis  $H_0(S) : \mathbf{E} \perp \mathbb{R}(h; Y, \mathbf{X}^S)$  for a given  $S \subseteq [d]$  and  $h \in \mathcal{H}_{\mathcal{Y}, \mathcal{X}^S}$ . In **tramicp**, we implement a test based on the Hilbert-Schmidt Independence Criterion (HSIC, Gretton et al., 2007). Gretton et al. (2007) introduce HSIC as a kernel-based independence measure, which is zero if and only if the two arguments are independent (when using characteristic kernels). Here, we use dHSIC (Pfister et al., 2018). By default, a Gaussian kernel for R and a discrete (for discrete environments) or Gaussian (for continuous environments) kernel for E is used (for details see Pfister et al., 2018).

Table D1: Model classes directly available in tramicp. Cusom model functions can be supplied in dicp() and have to take arguments formula and data. For details, the reader is referred to the package documentation.

| Model                                  | Function                | Implementation                 |
|----------------------------------------|-------------------------|--------------------------------|
| Box–Cox-type                           | BoxcoxICP()             | <pre>tram::Boxcox()</pre>      |
| Continuous-outcome logistic regression | ColrICP()               | <pre>tram::Colr()</pre>        |
| Count transformation model             | cotramICP()             | <pre>cotram::cotram()</pre>    |
| Cox proportional hazards               | CoxphICP()              | <pre>tram::Coxph()</pre>       |
| Generalized linear regression          | glmICP()                | <pre>stats::glm()</pre>        |
| Lehmann-type regression                | LehmannICP()            | <pre>tram::Lehmann()</pre>     |
| Normal linear regression               | LmICP()                 | tram::Lm()                     |
| Normal linear regression               | lmICP()                 | <pre>stats::lm()</pre>         |
| Proportional odds logistic regression  | PolrICP()               | <pre>tram::Polr()</pre>        |
| Proportional odds logistic regression  | <pre>polrICP()</pre>    | MASS::polr()                   |
| Weibull regression                     | SurvregICP()            | <pre>tram::Survreg()</pre>     |
| Weibull regression                     | <pre>survregICP()</pre> | <pre>survival::survreg()</pre> |

Table D2: Invariance tests implemented in tramicp. Except for the TRAM-Wald test (which requires type = "wald"), all tests have to be used with type = "residual" (the default). Custom residual-based tests can be supplied as functions of the form function(r, e, controls) {...}. Custom functions for computing the residuals can be used by passing the function name to dicp\_controls().

| Test           | Name           | Implementation                           |
|----------------|----------------|------------------------------------------|
| TRAM-GCM       | "gcm.test"     | GeneralisedCovarianceMeasure::gcm.test() |
| TRAM-Wald      | "wald"         | <pre>multcomp::Chisqtest()</pre>         |
| TRAM-COR       | "cor.test"     | <pre>stats::cor.test()</pre>             |
| F-test         | "var.test"     | <pre>stats::var.test()</pre>             |
| <i>t</i> -test | "t.test"       | <pre>stats::t.test()</pre>               |
| Combined       | "combined"     | <pre>stats::{t,var}.test()</pre>         |
| HSIC           | "HSIC"         | dHSIC::dhsic.test()                      |
| Independence   | "independence" | <pre>coin::independence_test()</pre>     |
| Spearman       | "spearman"     | <pre>coin::spearman_test()</pre>         |

**ICP with shift transformation models** Shift TRAMS are implemented in **tramME** (Tamási and Hothorn, 2021) but not directly imported into **tramicp** and thus do not have an alias. Nonetheless, models implemented in **tramME** (such as BoxCoxME()) can still be used in **tramicp** via dicp(..., modFUN = "BoxCoxME") after loading **tramME**.

**Reducing computational complexity** The computational complexity of ICP scales exponentially in the number of predictors due to the need of testing all possible subsets. Peters et al. (2016) proposed to reduce the high computational burden by pre-screening the predictors using a variable selection algorithm. Pre-screening of covariates in TRAMS can in principle be done via  $L_1$ -penalized likelihood estimation (Kook and Hothorn, 2021) or nonparametric feature selection methods that can handle discrete and censored responses. Given a variable selection procedure with output  $S_n^{\text{VS}}$  which guarantees  $\lim_{n\to\infty} \mathbb{P}(S_n^{\text{VS}} \supseteq \operatorname{pa}_{C_*}(Y)) \ge 1 - \alpha$  at level  $\alpha \in (0, 1)$ , we can run TRAMICP with the potentially reduced set of covariates  $S_n^{\text{VS}}$  at level  $\alpha$  and maintain the coverage guarantee of ICP at level  $2\alpha$  (Peters et al., 2016, Section 3.4).

While pre-screening simplifies the application of TRAMICP in practice, it is difficult to ensure that the screening property holds. Although  $L_1$ -penalized maximum likelihood is fast and asymptotically guaranteed to return the Markov boundary for linear additive Gaussian noise models (Meinshausen and Bühlmann, 2006), this no longer holds true for general linear additive noise models (Nandy et al., 2017, Example 1 in the supplement) or (linear shift) TRAMS, since the parametric regression model of the response on all covariates can be misspecified if a child is included in the conditioning set.

# **E** Proofs and auxiliary results

### E1 Proofs

#### E1.1 Proof of Proposition 10

Proof. Let  $\mathcal{H}_{\mathcal{Y},A\times A}$  be a class of shift transformation functions such that Assumption 1 is satisfied. For such a class, there exists a function  $\check{h}: \mathcal{Y} \times A \to \mathbb{R}$  and  $h_1, h_2 \in \mathcal{H}_{\mathcal{Y},A\times A}$  such that for all  $(x^1, x^2) \in A \times A, h_1(\cdot \mid (x^1, x^2)) = \check{h}(\cdot \mid x^1)$  and  $h_2(\cdot \mid (x^1, x^2)) = \check{h}(\cdot \mid x^2)$ . Thus,  $\check{h} \in \mathcal{H}_{\mathcal{Y},A}$ . We first show that there exists a joint distribution  $\mathbb{P}_{(Y,X^1,X^2)}$  for the random variables  $(Y, X^1, X^2) \in \mathcal{Y} \times A \times A$ , s.t. the conditional distributions  $\mathbb{P}_{Y|X^1}$  and  $\mathbb{P}_{Y|X^2}$  are TRAMS with transformation function  $\check{h}$ . To that end, let  $\nu$  denote the Lebesgue measure restricted to A in the case that A is an interval or counting measure on A in the case that A is countable. Let further  $f_X$  denote an arbitrary density with respect to  $\nu$  that satisfies for all  $x \in A$  that  $f_X(x) > 0$ . Let  $f_{Y|X}$  denote the strictly positive conditional density with respect to  $\mu$  (see Assumption 1 and the sentences thereafter) corresponding to the TRAM  $F_Z \circ \check{h}$ . By integrating over A, we obtain a strictly positive density with respect to  $\mu$ ;

$$f_Y(\cdot) \coloneqq \int_A f_{Y|X}(\cdot \mid x) f_X(x) \,\mathrm{d}\nu(x).$$

By Bayes' theorem, the function  $f_{X|Y} : \mathcal{X} \times \mathcal{Y} \to \mathbb{R}_+$ , which for all  $x \in A$  and  $y \in \mathcal{Y}$  is given by

$$f_{X|Y}(x \mid y) \coloneqq \frac{f_{Y|X}(y \mid x)f_X(x)}{f_Y(y)}$$

is another strictly positive conditional density with respect to  $\nu$ .

Now, let the joint density of  $(Y, X^1, X^2)$  with respect to  $\mu \otimes \nu \otimes \nu$  for all  $y \in \mathcal{Y}, x^1, x^2 \in A$  be given by

$$f(y, x^1, x^2) \coloneqq f_X(x^1) f_{Y|X}(y \mid x^1) f_{X|Y}(x^2 \mid y) = \frac{f_X(x^1) f_{Y|X}(y \mid x^1) f_{Y|X}(y \mid x^2) f_X(x^2)}{f_Y(y)}$$

<sup>9</sup>We use notations  $f_{Y|X}(y \mid x)$  and  $f_{Y|X=x}(y)$  interchangeably.

The marginal density  $f_{(Y,X^2)}$  of  $(Y,X^2)$  is obtained by integrating out  $X^1$ ;

$$f_{(Y,X^2)}(y,x^2) = \frac{f_X(x^2)f_{Y|X}(y \mid x^2)}{f_Y(y)} \int_A f_{Y|X}(y \mid x^1)f_X(x^1) \,\mathrm{d}\nu(x^1) = f_X(x^2)f_{Y|X}(y \mid x^2)$$

and we see from the factorization that the conditional density of Y given  $X^2$  is  $f_{Y|X}$  which is a TRAM with transformation function  $\check{h}$  by construction. An analogous argument (with the roles of  $X^1$  and  $X^2$  exchanged) shows that the same is true for the distribution of Y given  $X^1$ .

We now construct two structural causal TRAMS  $C_1$  and  $C_2$  in  $\mathcal{C}(F_Z, \mathcal{Y}, \mathcal{X}, \mathcal{H}_{\mathcal{Y}, A \times A})$  where the observational distributions satisfy  $\mathbb{P}^{C_1}_{(Y,X^1,X^2)} = \mathbb{P}^{C_2}_{(Y,X^1,X^2)} = \mathbb{P}_{(Y,X^1,X^2)}$ . The causal models are given by

$$C_{1}:\begin{cases} X^{1} \coloneqq N_{X^{1}}^{1} \\ Y \coloneqq \check{h}^{-1}(Z^{1} \mid X^{1}) \\ X^{2} \coloneqq g(Y, N_{X^{2}}^{1}), \end{cases} \qquad C_{2}:\begin{cases} X^{2} \coloneqq N_{X^{2}}^{2} \\ Y \coloneqq \check{h}^{-1}(Z^{2} \mid X^{2}) \\ X^{1} \coloneqq g(Y, N_{X^{1}}^{2}), \end{cases}$$

where for all  $j \in \{1,2\}$ ,  $(N_{X^1}^j, N_{X^2}^j, Z^j)$  are independent,  $N_{X^1}^1$  and  $N_{X^2}^2$  have density  $f_X$  with respect to  $\nu$ ,  $Z^1$  and  $Z^2$  have distribution function  $F_Z$ ,  $N_{X^2}^1$  and  $N_{X^1}^2$  are uniformly distributed on (0,1) and g is the generalized inverse of the conditional CDF corresponding to  $f_{X|Y}$ .

It is immediate from this construction that  $\mathbb{P}_{(Y,X^1,X^2)}^{C_1} = \mathbb{P}_{(Y,X^1,X^2)}^{C_2} = \mathbb{P}_{(Y,X^1,X^2)}$  but also that  $\mathrm{pa}_{C_1}(Y) = \{1\}$  and  $\mathrm{pa}_{C_2}(Y) = \{2\}$ . This proves the desired result.  $\Box$ 

Explicit example for the construction in the proof of Proposition 10 For illustrative purposes, we now give an example with  $\mathcal{Y} = A = \{1, 2, 3\}$  in which we construct a structural causal TRAM over three (ordered) categorical random variables  $(Y, X^1, X^2)$ , in which the two pairwise marginal conditionals  $Y \mid X^1$  and  $Y \mid X^2$  are proportional odds logistic regression models; we sample from this model and illustrate the non-identifiability empirically.

**Example 25.** Let  $\mathcal{Y} = A = \{1, 2, 3\}$ , and  $\boldsymbol{a} = \boldsymbol{a}_{dc,3}$  (see Table B1) and  $\mathcal{X} \coloneqq A \times A$ . Let  $\mathcal{H}_{\mathcal{Y},\mathcal{X}} = \mathcal{H}_{\mathcal{Y},\mathcal{X}}^{\text{linear}}(\boldsymbol{b})$  and fix  $\check{h} \in \mathcal{H}_{\mathcal{Y},A} = \mathcal{H}_{\mathcal{Y},A}^{\text{linear}}(\boldsymbol{b})$ , s.t. for all  $x \in A$ ,

$$\begin{split} \check{h}(\cdot \mid x) &= \boldsymbol{a}(\cdot)^{\top} \boldsymbol{\vartheta} - \boldsymbol{a}(x)^{\top} \boldsymbol{\beta}, \\ \boldsymbol{\vartheta} &= (\log 0.5, \log 1.5, +\infty)^{\top}, \\ \boldsymbol{\beta} &= (0, \log 1.4, \log 1.8)^{\top}. \end{split}$$

Now, let  $f_{Y|X^1}$  and  $f_{Y|X^2}$  be conditional densities corresponding to the proportional odds model  $F_Z \circ \check{h}$ . We then construct the joint distribution by fixing  $X^1$  (and  $X^2$ ) to have a uniform distribution, that is,  $f_{X^1}: j \mapsto 1/3$  and follow the argument in the proof above.

We now sample from the joint distribution above and perform goodness-of-fit tests to illustrate that feature selection based on goodness-of-fit tests yields the empty set in case of non-subset identifiability. In Figure E1, we show the relative bias of a parameter estimate  $\hat{\vartheta}$  with ground truth  $\vartheta$ , i.e.,  $\hat{\vartheta}/\vartheta - 1$ , when estimating the parameters of the two proportional odds logistic regressions of  $Y \mid X^1$  and  $Y \mid X^2$  for sample size  $n = 10^4$  and over  $10^3$  repetitions. For all  $j \in \{1, 2\}$ , we refer to the parameters for  $Y \mid X^j$  as  $\vartheta_{j1}, \vartheta_{j2}, \beta_{j2}$ , and  $\beta_{j3}$ . In addition, we perform a Pulkstenis–Robinson goodness-of-fit  $\chi^2$ -test (Pulkstenis and Robinson, 2004) implemented in R package **generalhoslem** (Jay, 2019) for both models at a sample size of  $10^4$  and 100 repetitions. For  $Y \mid X^1$  and  $Y \mid X^2$  the test rejects 4 times and 5 times at the 5% level, respectively. Thus, the intersection over accepted sets is empty in most cases.

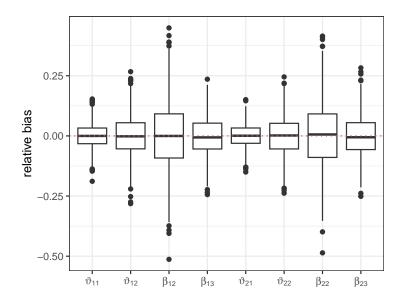


Figure E1: Relative bias over  $10^3$  repetitions when estimating  $\vartheta_{ij}$ ,  $\beta_{ij}$  when sampled according to Example 25 with  $n = 10^4$ .

# E1.2 Proof of Proposition 12

Proof. We have  $Y \perp \mathbf{E} \mid \mathbf{X}^{S_*}$  by the local Markov property because  $E_1, \ldots, E_q$  are non-descendants of Y by Setting 1 and  $\mathbf{X}^{S_*}$  are the parents of Y, since  $Y \coloneqq h_*(Z \mid X^{S_*})$ . The desired result now follows, because for all  $\mathbf{x}^{S_*} \in \mathcal{X}^{S_*}$ , the conditional CDF of Y given  $\mathbf{X}^{S_*} = \mathbf{x}^{S_*}$  is given by  $F_Z(h_*(\cdot \mid \mathbf{x}^{S_*}))$ .

#### E1.3 Proof of Proposition 13

Proof. Let  $S := \{S \subseteq [d] \mid S \not\supseteq S_*\}$ . We now show that, for all  $S \in S$ , we have  $Y \not\perp_{\mathcal{G}} E \mid S$ , where  $\perp_{\mathcal{G}}$  denotes d-separation in  $\mathcal{G}$ . Let  $S \in S$ . By definition of S, there exists  $j \in [d]$  such that  $j \in S_*$  and  $j \notin S$ . Because  $S_* \subseteq \operatorname{ch}(E)$  and  $S_* = \operatorname{pa}(Y)$ , by definition, there exists a directed path  $E \to X^j \to Y$  in  $\mathcal{G}$ . Since  $j \notin S$ , we therefore have that  $Y \not\perp_{\mathcal{G}} E \mid S$ . We conclude, by the faithfulness assumption, that  $Y \not\perp_{\mathcal{L}} E \mid S$  and thus S is not  $(F_Z, \mathcal{H}_{\mathcal{Y}, \mathcal{X}})$ -invariant.

Thus, for all  $(F_Z, \mathcal{H}_{\mathcal{Y}, \mathcal{X}})$ -invariant sets S we have  $S \supseteq S_*$  and therefore

$$S_I := \bigcap_{S \subseteq [d]:S \text{ is } (F_Z, \mathcal{H}_{\mathcal{Y}, \mathcal{X}}) \text{-invariant}} S \supseteq S_*$$

Proposition 12 yields that  $S_I \subseteq S_*$  and hence the result follows.

#### E1.4 Proof of Proposition 14

*Proof.* By Lemma 26, we have  $\mathbb{E}[R(h_0; Y, X) | X] = 0$ ,  $\mathbb{E}[R(h^S; Y, X^S)] = 0$  and  $\mathbb{E}[X^S R(h^S; Y, X^S)] = 0$ . By the same argument as in the proof of Proposition 12, we have that

 $Y \perp\!\!\!\perp \boldsymbol{E} \mid \boldsymbol{X}^S$ , thus

$$\mathbb{E}[\boldsymbol{E}R(h^{S};Y,\boldsymbol{X}^{S})] = \mathbb{E}[\mathbb{E}[\boldsymbol{E}R(h^{S};Y,\boldsymbol{X}^{S}) \mid \boldsymbol{X}^{S},\boldsymbol{E}]] \\ = \mathbb{E}[\boldsymbol{E}\mathbb{E}[R(h^{S};Y,\boldsymbol{X}^{S}) \mid \boldsymbol{X}^{S},\boldsymbol{E}]] = \mathbb{E}[\boldsymbol{E}\mathbb{E}[R(h^{S};Y,\boldsymbol{X}^{S}) \mid \boldsymbol{X}^{S}]] = 0.$$

Lastly,  $\mathbb{E}[\operatorname{Cov}[\boldsymbol{E}, R(h^S; Y, \boldsymbol{X}^S) \mid \boldsymbol{X}^S]] = \mathbb{E}[\boldsymbol{E}R(h^S; Y, \boldsymbol{X}^S) \mid \boldsymbol{X}^S] - \mathbb{E}[\boldsymbol{E} \mid \boldsymbol{X}^S]\mathbb{E}[R(h^S; Y, \boldsymbol{X}^S) \mid \boldsymbol{X}^S] = 0$  follows directly from the above.

## E1.5 Proof of Theorem 15

Proof. For  $i \in [n]$ , we let  $\boldsymbol{\xi}_i \coloneqq \boldsymbol{E}_i - \boldsymbol{\mu}(\boldsymbol{X}_i^S)$ ,  $R_{P,i} \coloneqq R(h_P; Y_i, \boldsymbol{X}_i^S)$ ,  $\hat{R}_i \coloneqq R(\hat{h}; Y_i, \boldsymbol{X}_i^S)$ ,  $\boldsymbol{\mu}_i = (\boldsymbol{\mu}_i^1, \dots, \boldsymbol{\mu}_i^d) \coloneqq \boldsymbol{\mu}(\boldsymbol{X}_i^S)$ ,  $\hat{\boldsymbol{\mu}}_i = (\hat{\boldsymbol{\mu}}_i^1, \dots, \hat{\boldsymbol{\mu}}_i^d) \coloneqq \hat{\boldsymbol{\mu}}(\boldsymbol{X}_i^S)$ , and define  $\Sigma_P \coloneqq \mathbb{E}_P[R(h_P; Y, \boldsymbol{X}^S)^2 \boldsymbol{\xi} \boldsymbol{\xi}^\top]$ . We first argue that

$$n^{-1/2} \sum_{i=1}^{n} (\boldsymbol{L}_i - R_{P,i} \boldsymbol{\xi}_i) = o_{\mathcal{P}}(1).$$
(5)

To that end, we write

$$n^{-1/2} \sum_{i=1}^{n} (\boldsymbol{L}_{i} - R_{P,i} \boldsymbol{\xi}_{i}) = \underbrace{n^{-1/2} \sum_{i=1}^{n} (\widehat{R}_{i} - R_{P,i})(\boldsymbol{\mu}_{i} - \widehat{\boldsymbol{\mu}}_{i})}_{Q1} + \underbrace{n^{-1/2} \sum_{i=1}^{n} (\widehat{R}_{i} - R_{P,i}) \boldsymbol{\xi}_{i}}_{Q2} + \underbrace{n^{-1/2} \sum_{i=1}^{n} R_{P,i}(\boldsymbol{\mu}_{i} - \widehat{\boldsymbol{\mu}}_{i})}_{Q3}$$

By the Cauchy–Schwarz inequality, we have that

$$\|\mathbf{Q}1\|_{\infty} \leq \left(\frac{1}{n}\sum_{i=1}^{n} (\widehat{R}_{i} - R_{P,i})^{2} \max_{j \in [d]} \sum_{i=1}^{n} \|\boldsymbol{\mu}_{i}^{j} - \widehat{\boldsymbol{\mu}}_{i}^{j}\|_{2}^{2}\right)^{1/2} \leq (nMW)^{1/2}.$$

By Assumption (iii), we conclude that Q1 is  $o_{\mathcal{P}}(1)$ .

For the Q2 term, we note first that, for all  $P \in \mathcal{P}$ ,  $Y \perp E \mid \mathbf{X}^S$  and, for all  $P \in \mathcal{P}$  and  $i \in [n]$ ,  $R(\hat{h}; Y_i, \mathbf{X}_i^S)$  is a measurable function of  $(Y_i, \mathbf{X}_i^S)_{i \in [n]}$ . Therefore, for  $i \in [n]$ , we have

$$\mathbb{E}_P[(\widehat{R}_i - R_{P,i})\boldsymbol{\xi}_i \mid (Y_i, \boldsymbol{X}_i^S)_{i \in [n]}] = (\widehat{R}_i - R_{P,i})\mathbb{E}_P[\boldsymbol{\xi}_i \mid \boldsymbol{X}_i^S] = 0.$$

By the fact that for  $i \neq j$ ,  $\boldsymbol{\xi}_i$  and  $\boldsymbol{\xi}_j$  are independent given  $(Y_i, \boldsymbol{X}_i^S)_{i \in [n]}$  and Assumptions (ii) and (c), we have

$$\mathbb{E}_{P}[\|\mathbf{Q}2\|_{2}^{2} \mid (Y_{i}, \boldsymbol{X}_{i}^{S})_{i \in [n]}] = \frac{1}{n} \mathbb{E}_{P}\left[\left(\sum_{i=1}^{n} (\widehat{R}_{i} - R_{P,i})\boldsymbol{\xi}_{i}^{\top}\right) \left(\sum_{i=1}^{n} (\widehat{R}_{i} - R_{P,i})\boldsymbol{\xi}_{i}\right) \mid (Y_{i}, \boldsymbol{X}_{i}^{S})_{i \in [n]}\right] \\ = \frac{1}{n} \sum_{i=1}^{n} (\widehat{R}_{i} - R_{P,i})^{2} \mathbb{E}_{P}\left[\|\boldsymbol{\xi}_{i}\|_{2}^{2} \mid \boldsymbol{X}_{i}^{S}\right] = o_{\mathcal{P}}(1).$$

By Lemma 30 we conclude that  $Q2 = o_{\mathcal{P}}(1)$ .

Finally, for the Q3 term, by a similar argument as for the Q2 term above, we have, for all  $i \in [n]$ ,

$$\mathbb{E}_{P}[R_{P,i}(\boldsymbol{\mu}_{i}-\widehat{\boldsymbol{\mu}}_{i}) \mid (\boldsymbol{E}_{i},\boldsymbol{X}_{i}^{S})_{i\in[n]}] = \mathbb{E}_{P}[R_{P,i} \mid \boldsymbol{X}_{i}^{S}](\boldsymbol{\mu}_{i}-\widehat{\boldsymbol{\mu}}_{i}) = 0$$

by Proposition 26. By this fact and Assumptions (ii) and (c), we obtain that

$$\mathbb{E}_{P}[\|\mathbf{Q3}\|_{2}^{2} \mid (\boldsymbol{E}_{i}, \boldsymbol{X}_{i}^{S})_{i \in [n]}] = \frac{1}{n} \sum_{i=1}^{n} \|\boldsymbol{\mu}_{i} - \widehat{\boldsymbol{\mu}}_{i}\|_{2}^{2} \mathbb{E}_{P}[R_{P,i}^{2} \mid \boldsymbol{X}_{i}^{S}] = o_{\mathcal{P}}(1).$$

By Lemma 30 we conclude as above that  $Q3 = o_{\mathcal{P}}(1)$ . Thus, (5) holds.

We now argue that

$$\|\widehat{\Sigma} - \Sigma_P\|_{\text{op}} = o_{\mathcal{P}}(1).$$
(6)

We begin by decomposing  $\widehat{\Sigma}$  into

$$\begin{split} \widehat{\Sigma} &= n^{-1} \sum_{i=1}^{n} R_{P,i}^{2} \boldsymbol{\xi}_{i} \boldsymbol{\xi}_{i}^{\top} + \underbrace{2n^{-1} \sum_{i=1}^{n} R_{P,i} (\widehat{R}_{i} - R_{P,i}) \boldsymbol{\xi}_{i} (\widehat{\mu}_{i} - \widehat{R}_{P,i}) \boldsymbol{\xi}_{i} (\widehat{\mu}_{i} - \widehat{R}_{P,i}) \boldsymbol{\xi}_{i} (\widehat{\mu}_{i} - \widehat{\mu}_{i})^{\top} \\ &+ \underbrace{2n^{-1} \sum_{i=1}^{n} R_{P,i} (\widehat{R}_{i} - R_{P,i}) \boldsymbol{\xi}_{i} (\mu_{i} - \widehat{\mu}_{i})^{\top} + \underbrace{2n^{-1} \sum_{i=1}^{n} R_{P,i} (\widehat{R}_{i} - R_{P,i}) (\mu_{i} - \widehat{\mu}_{i}) \boldsymbol{\xi}_{i}^{\top} \\ &+ \underbrace{n^{-1} \sum_{i=1}^{n} R_{P,i}^{2} \boldsymbol{\xi}_{i} (\mu_{i} - \widehat{\mu}_{i})^{\top} + \underbrace{n^{-1} \sum_{i=1}^{n} R_{P,i}^{2} (\mu_{i} - \widehat{\mu}_{i}) \boldsymbol{\xi}_{i}^{\top} \\ &+ \underbrace{n^{-1} \sum_{i=1}^{n} (\widehat{R}_{i} - R_{P,i})^{2} (\mu_{i} - \widehat{\mu}_{i}) \boldsymbol{\xi}_{i}^{\top} + \underbrace{n^{-1} \sum_{i=1}^{n} (\widehat{R}_{i} - R_{P,i})^{2} \boldsymbol{\xi}_{i} (\mu_{i} - \widehat{\mu}_{i})^{\top} \\ &+ \underbrace{n^{-1} \sum_{i=1}^{n} (\widehat{R}_{i} - R_{P,i})^{2} (\mu_{i} - \widehat{\mu}_{i}) (\mu_{i} - \widehat{\mu}_{i})^{\top} \\ &+ \underbrace{n^{-1} \sum_{i=1}^{n} (\widehat{R}_{i} - R_{P,i})^{2} (\mu_{i} - \widehat{\mu}_{i}) (\mu_{i} - \widehat{\mu}_{i})^{\top} \\ &+ \underbrace{n^{-1} \sum_{i=1}^{n} (\widehat{R}_{i} - R_{P,i})^{2} (\mu_{i} - \widehat{\mu}_{i}) (\mu_{i} - \widehat{\mu}_{i})^{\top} \\ &+ \underbrace{n^{-1} \sum_{i=1}^{n} R_{P,i}^{2} (\mu_{i} - \widehat{\mu}_{i}) (\mu_{i} - \widehat{\mu}_{i})^{\top} \\ &+ \underbrace{n^{-1} \sum_{i=1}^{n} R_{P,i}^{2} (\mu_{i} - \widehat{\mu}_{i}) (\mu_{i} - \widehat{\mu}_{i})^{\top} \\ &+ \underbrace{n^{-1} \sum_{i=1}^{n} R_{P,i}^{2} (\mu_{i} - \widehat{\mu}_{i}) (\mu_{i} - \widehat{\mu}_{i})^{\top} \\ &+ \underbrace{n^{-1} \sum_{i=1}^{n} R_{P,i}^{2} (\mu_{i} - \widehat{\mu}_{i}) (\mu_{i} - \widehat{\mu}_{i})^{\top} \\ &+ \underbrace{n^{-1} \sum_{i=1}^{n} R_{P,i}^{2} (\mu_{i} - \widehat{\mu}_{i}) (\mu_{i} - \widehat{\mu}_{i})^{\top} \\ &+ \underbrace{n^{-1} \sum_{i=1}^{n} R_{P,i}^{2} (\mu_{i} - \widehat{\mu}_{i}) (\mu_{i} - \widehat{\mu}_{i})^{\top} \\ &+ \underbrace{n^{-1} \sum_{i=1}^{n} R_{P,i}^{2} (\mu_{i} - \widehat{\mu}_{i}) (\mu_{i} - \widehat{\mu}_{i})^{\top} \\ &+ \underbrace{n^{-1} \sum_{i=1}^{n} R_{P,i}^{2} (\mu_{i} - \widehat{\mu}_{i}) (\mu_{i} - \widehat{\mu}_{i})^{\top} \\ &+ \underbrace{n^{-1} \sum_{i=1}^{n} R_{P,i}^{2} (\mu_{i} - \widehat{\mu}_{i}) (n^{-1} \sum_{i=1}^{n} R_{P,i} \hat{\xi}_{i})^{\top} \\ &+ \underbrace{n^{-1} \sum_{i=1}^{n} R_{P,i}^{2} (\mu_{i} - \widehat{\mu}_{i}) (n^{-1} \sum_{i=1}^{n} R_{P,i} \hat{\xi}_{i})^{\top} \\ &+ \underbrace{n^{-1} \sum_{i=1}^{n} R_{P,i}^{2} (\mu_{i} - \widehat{\mu}_{i}) (n^{-1} \sum_{i=1}^{n} R_{P,i} \hat{\xi}_{i})^{\top} \\ &+ \underbrace{n^{-1} \sum_{i=1}^{n} R_{P,i}^{2} (\mu_{i} - \widehat{\mu}_{i}) (n^{-1} \sum_{i=1}^{n} R_{P,i} \hat{\xi}_{i})^{\top} \\ &+ \underbrace{n^{-1} \sum_{i=1}^{n} R_{P,i}^{2} ($$

and handle each term in the following.

We intend to argue that

$$(\mathbf{I}) = \Sigma_P + o_{\mathcal{P}}(1).$$

By equivalence of finite-dimensional norms, it suffices to show that for all  $j, k \in [q]$ 

$$(\mathbf{I})_{jk} - (\Sigma_P)_{jk} = o_{\mathcal{P}}(1).$$

This holds by Lemma 19 in Shah and Peters (2020) since

$$\sup_{P\in\mathcal{P}} \mathbb{E}[\left(|R_{P,i}|^2\right)^{1+\delta/2} |(\boldsymbol{\xi}_i\boldsymbol{\xi}_i^{\top})_{jk}|^{1+\delta/2}] \leq \sup_{P\in\mathcal{P}} \mathbb{E}[|R_{P,i}|^{2+\delta} \|\boldsymbol{\xi}_i\|_{\infty}^{2+\delta}] \leq \sup_{P\in\mathcal{P}} \mathbb{E}[|R_{P,i}|^{2+\delta} \|\boldsymbol{\xi}_i\|_2^{2+\delta}] < \infty,$$

by Assumption (b).

For the (II) term, by sub-multiplicativity of the operator norm and the Cauchy–Schwarz inequality, we have

$$\left\|\frac{1}{2} \cdot (\mathrm{II})\right\|_{\mathrm{op}} \le n^{-1} \sum_{i=1}^{n} |R_{P,i}| |(\widehat{R}_{i} - R_{P,i})| \, \|\boldsymbol{\xi}_{i}\|_{2}^{2} \le (n^{-1} \sum_{i=1}^{n} R_{P,i}^{2} \, \|\boldsymbol{\xi}_{i}\|_{2}^{2})^{1/2} (n^{-1} \sum_{i=1}^{n} (\widehat{R}_{i} - R_{P,i})^{2} \, \|\boldsymbol{\xi}_{i}\|_{2}^{2})^{1/2} ||\mathbf{\xi}_{i}||_{2}^{2} \le (n^{-1} \sum_{i=1}^{n} R_{P,i}^{2} \, \|\boldsymbol{\xi}_{i}\|_{2}^{2})^{1/2} (n^{-1} \sum_{i=1}^{n} (\widehat{R}_{i} - R_{P,i})^{2} \, \|\boldsymbol{\xi}_{i}\|_{2}^{2})^{1/2} ||\mathbf{\xi}_{i}||_{2}^{2} \le (n^{-1} \sum_{i=1}^{n} R_{P,i}^{2} \, \|\boldsymbol{\xi}_{i}\|_{2}^{2})^{1/2} (n^{-1} \sum_{i=1}^{n} (\widehat{R}_{i} - R_{P,i})^{2} \, \|\boldsymbol{\xi}_{i}\|_{2}^{2})^{1/2} ||\mathbf{\xi}_{i}||_{2}^{2} \le (n^{-1} \sum_{i=1}^{n} (\widehat{R}_{i} - R_{P,i})^{2} \, \|\boldsymbol{\xi}_{i}\|_{2}^{2} \, \|\boldsymbol{\xi}_{i$$

Further,

$$n^{-1} \sum_{i=1}^{n} R_{P,i}^{2} \|\boldsymbol{\xi}_{i}\|_{2}^{2} = \mathbb{E}_{P}[R_{P,i}^{2} \|\boldsymbol{\xi}_{i}\|_{2}^{2}] + o_{\mathcal{P}}(1)$$

again by Lemma 19 in Shah and Peters (2020) and Assumption (b). By Lemma 30 and our argument for the Q2 term, we conclude that

$$n^{-1} \sum_{i=1}^{n} (\widehat{R}_i - R_{P,i})^2 \|\boldsymbol{\xi}_i\|_2^2 = o_{\mathcal{P}}(1),$$

thus (II) =  $o_{\mathcal{P}}(1)$ .

For the (III) term, we have

$$\begin{aligned} \left\| \frac{1}{2} \cdot (\text{III}) \right\|_{\text{op}} &\leq n^{-1} \sum_{i=1}^{n} |R_{P,i}| |\widehat{R}_{i} - R_{P,i}| \, \|\boldsymbol{\xi}_{i}\|_{2} \, \|\boldsymbol{\mu}_{i} - \widehat{\boldsymbol{\mu}}_{i}\|_{2} \\ &\leq (n^{-1} \sum_{i=1}^{n} R_{P,i}^{2} \, \|\boldsymbol{\xi}_{i}\|_{2}^{2})^{1/2} (n^{-1} \sum_{i=1}^{n} (\widehat{R}_{i} - R_{P,i})^{2} \, \|\boldsymbol{\mu}_{i} - \widehat{\boldsymbol{\mu}}_{i}\|_{2}^{2})^{1/2}. \end{aligned}$$

The first factor has already been handled in (II), whereas for the second we have

$$n^{-1}\sum_{i=1}^{n} (\widehat{R}_{i} - R_{P,i})^{2} \|\boldsymbol{\mu}_{i} - \widehat{\boldsymbol{\mu}}_{i}\|_{2}^{2} \leq n^{-1} (\sum_{i=1}^{n} (\widehat{R}_{i} - R_{P,i})^{2}) (\sum_{i=1}^{n} \|\boldsymbol{\mu}_{i} - \widehat{\boldsymbol{\mu}}_{i}\|_{2}^{2}) = o_{\mathcal{P}}(1),$$

by Assumption (iii). The same line of argument holds for  $(III)^{\top}$ .

For the (IV) term, we have

$$(\mathrm{IV}) \le n^{-1} \sum_{i=1}^{n} R_{P,i}^{2} \|\boldsymbol{\xi}_{i}\|_{2} \|\boldsymbol{\mu}_{i} - \widehat{\boldsymbol{\mu}}_{i}\|_{2} \le (n^{-1} \sum_{i=1}^{n} R_{P,i}^{2} \|\boldsymbol{\xi}_{i}\|_{2}^{2})^{1/2} (n^{-1} \sum_{i=1}^{n} R_{P,i}^{2} \|\boldsymbol{\mu}_{i} - \widehat{\boldsymbol{\mu}}_{i}\|_{2}^{2})^{1/2} (n^{-1} \sum_{i=1}^{n} R_{P,i}$$

The first factor was shown to be  $\mathbb{E}_{P}[R_{P,i}^{2} || \boldsymbol{\xi}_{i} ||_{2}^{2}]^{1/2} + o_{\mathcal{P}}(1)$  in the argument for (II), while Lemma 30 and our argument for the Q3 term let us conclude that

$$n^{-1} \sum_{i=1}^{n} R_{P,i}^{2} \|\boldsymbol{\mu}_{i} - \widehat{\boldsymbol{\mu}}_{i}\|_{2}^{2} = o_{\mathcal{P}}(1),$$

hence (IV) =  $o_{\mathcal{P}}(1)$ .

For the (V) term, we have

$$\|(\mathbf{V})\|_{\text{op}} \le n^{-1} \sum_{i=1}^{n} (\widehat{R}_{i} - R_{P,i})^{2} \|\boldsymbol{\mu}_{i} - \widehat{\boldsymbol{\mu}}_{i}\|_{2} \|\boldsymbol{\xi}_{i}\|_{2} \le (n^{-1} \sum_{i=1}^{n} (\widehat{R}_{i} - R_{P,i})^{2} \|\boldsymbol{\xi}_{i}\|_{2}^{2})^{1/2} (n^{-1} \sum_{i=1}^{n} (\widehat{R}_{i} - R_{P,i})^{2} \|\boldsymbol{\mu}_{i} - \widehat{\boldsymbol{\mu}}_{i}\|_{2}^{2})^{1/2}.$$

The first factor has been handled in the argument for the (II) term and the second in the argument for (III).

For the (VI) term, we have

$$\|(\mathrm{VI})\|_{\mathrm{op}} \le n^{-1} \sum_{i=1}^{n} (\widehat{R}_{i} - R_{P,i})^{2} \|\boldsymbol{\mu}_{i} - \widehat{\boldsymbol{\mu}}_{i}\|_{2}^{2},$$

which has been dealt with in the argument for (III).

For the (VII) term, we have

$$\begin{aligned} \left\| \frac{1}{2} \cdot (\text{VII}) \right\|_{\text{op}} &\leq n^{-1} \sum_{i=1}^{n} |\widehat{R}_{i} - R_{P,i}| |R_{P,i}| \, \|\boldsymbol{\mu}_{i} - \widehat{\boldsymbol{\mu}}_{i}\|_{2}^{2} \\ &\leq (n^{-1} \sum_{i=1}^{n} (\widehat{R}_{i} - R_{P,i})^{2} \, \|\boldsymbol{\mu}_{i} - \widehat{\boldsymbol{\mu}}_{i}\|_{2}^{2})^{1/2} (n^{-1} \sum_{i=1}^{n} R_{P,i}^{2} \, \|\boldsymbol{\mu}_{i} - \widehat{\boldsymbol{\mu}}_{i}\|_{2}^{2})^{1/2}. \end{aligned}$$

The first factor is shown to be  $o_{\mathcal{P}}(1)$  as part of the argument for (III) while the second factor is shown to be  $o_{\mathcal{P}}(1)$  in our argument for (IV), thus we conclude that (VII) =  $o_{\mathcal{P}}(1)$ .

For the (VIII) term, we have

$$\|(\text{VIII})\|_{\text{op}} \le n^{-1} \sum_{i=1}^{n} R_{P,i}^2 \|\boldsymbol{\mu}_i - \widehat{\boldsymbol{\mu}}_i\|_2^2,$$

which was shown to be  $o_{\mathcal{P}}(1)$  in the argument for (IV); thus (VIII) =  $o_{\mathcal{P}}(1)$ .

For the (IX) term, we have

$$\|(\mathrm{IX})\|_{\mathrm{op}} \le n^{-1} \sum_{i=1}^{n} (\widehat{R}_{i} - R_{P,i})^{2} \|\boldsymbol{\xi}\|_{2}^{2},$$

which was part of the argument for the (II) term.

For the (X) term, we have

$$\|(\mathbf{X})\|_{\mathrm{op}} = \left\| n^{-1} \sum_{i=1}^{n} (\boldsymbol{L}_{i} - R_{P,i} \boldsymbol{\xi}_{i}) \right\|_{2}^{2} = n^{-1} \left\| n^{-1/2} \sum_{i=1}^{n} (\boldsymbol{L}_{i} - R_{P,i} \boldsymbol{\xi}_{i}) \right\|_{2}^{2},$$

which is  $o_{\mathcal{P}}(1)$  by (5).

For the (XI) term, we have

$$\|(\mathrm{XI})\|_{\mathrm{op}} = \left\| n^{-1} \sum_{i=1}^{n} R_{P,i} \boldsymbol{\xi}_{i} \right\|_{2}^{2}.$$

By Markov's inequality, for all  $\epsilon > 0$ ,

$$\sup_{P\in\mathcal{P}} \mathbb{P}_P\left(\left\|n^{-1}\sum_{i=1}^n R_{P,i}\boldsymbol{\xi}_i\right\|_2^2 \ge \epsilon\right) \le \sup_{P\in\mathcal{P}} \frac{\mathbb{E}_P[\|R_{P,i}\boldsymbol{\xi}_i\|_2^2]}{n\epsilon} \to 0,$$

by Assumption (b).

For the (XII) term (and similarly for the  $(XII)^{\top}$  term), we have

$$\|(\text{XII})\|_{\text{op}} = \left\| n^{-1} \sum_{i=1}^{n} (\boldsymbol{L}_{i} - R_{P,i} \boldsymbol{\xi}_{i}) \right\|_{2} \left\| n^{-1} \sum_{i=1}^{n} R_{P,i} \boldsymbol{\xi}_{i} \right\|_{2}.$$

The first factor has been dealt with in (X) and the second in (XI). We have thus shown (6).

We now argue that

$$\|\widehat{\Sigma}^{-1/2} - \Sigma_P^{-1/2}\|_{\text{op}} = o_{\mathcal{P}}(1).$$
(7)

To that end, let  $\epsilon > 0$  be given and define  $C \coloneqq \sup_{P \in \mathcal{P}} \|\Sigma_P\|_{op}$  which is finite by Assumption (b). Further, define  $c \coloneqq \inf_{P \in \mathcal{P}} \lambda_{\min}(\Sigma_P)$  which is strictly positive by Assumption (a). Now, by Lemma 28(i) (first inequality) and (ii)(last inequality), we have

$$\begin{split} \sup_{P\in\mathcal{P}} \mathbb{P}_{P}(\|\widehat{\Sigma}^{-1/2} - \Sigma_{P}^{-1/2}\|_{\mathrm{op}} \geq \epsilon) &\leq \sup_{P\in\mathcal{P}} \mathbb{P}_{P}(\|\widehat{\Sigma}^{-1} - \Sigma_{P}^{-1}\|_{\mathrm{op}} \geq C^{-1/2}\epsilon) \\ &\leq \sup_{P\in\mathcal{P}} \mathbb{P}_{P}(\|\widehat{\Sigma}^{-1} - \Sigma_{P}^{-1}\|_{\mathrm{op}} \geq C^{-1/2}\epsilon, \|\widehat{\Sigma} - \Sigma_{P}\|_{\mathrm{op}} < c/2) + \sup_{P\in\mathcal{P}} \mathbb{P}_{P}(\|\widehat{\Sigma} - \Sigma_{P}\|_{\mathrm{op}} \geq c/2) \\ &\leq \sup_{P\in\mathcal{P}} \mathbb{P}_{P}(\|\widehat{\Sigma} - \Sigma_{P}\|_{\mathrm{op}} \geq \frac{1}{2}C^{-1/2}c^{2}\epsilon) + \sup_{P\in\mathcal{P}} \mathbb{P}_{P}(\|\widehat{\Sigma} - \Sigma_{P}\|_{\mathrm{op}} \geq c/2). \end{split}$$

The results now follows from (6).

We are now ready to prove the result. We write

$$\boldsymbol{T}_{n} = \underbrace{\sum_{P}^{-1/2} \left( n^{-1/2} \sum_{i=1}^{n} R_{P,i} \boldsymbol{\xi}_{i} \right)}_{\boldsymbol{T}_{n}^{(1)}} + \underbrace{\left( \widehat{\Sigma}^{-1/2} - \Sigma_{P}^{-1/2} \right) \left( n^{-1/2} \sum_{i=1}^{n} (\boldsymbol{L}_{i} - R_{P,i} \boldsymbol{\xi}_{i}) \right)}_{\boldsymbol{T}_{n}^{(2)}} \\ + \underbrace{\left( \widehat{\Sigma}^{-1/2} - \Sigma_{P}^{-1/2} \right) \left( n^{-1/2} \sum_{i=1}^{n} R_{P,i} \boldsymbol{\xi}_{i} \right)}_{\boldsymbol{T}_{n}^{(3)}} + \underbrace{\sum_{i=1}^{-1/2} \left( n^{-1/2} \sum_{i=1}^{n} (\boldsymbol{L}_{i} - R_{P,i} \boldsymbol{\xi}_{i}) \right)}_{\boldsymbol{T}_{n}^{(4)}}.$$

 $T_n^{(1)}$  converges uniformly over  $\mathcal{P}$  to a standard *d*-variate Gaussian distribution by Lemma 29 and Assumption (b). We have

$$\left\| \boldsymbol{T}_{n}^{(2)} \right\|_{2} \leq \left\| \widehat{\Sigma}^{-1/2} - \Sigma_{P}^{-1/2} \right\|_{\text{op}} \left\| n^{-1/2} \sum_{i=1}^{n} (\boldsymbol{L}_{i} - R_{P,i} \boldsymbol{\xi}_{i}) \right\|_{2} = o_{\mathcal{P}}(1)$$

by (5) and (7). For any M > 0, by Markov's inequality

$$\sup_{P \in \mathcal{P}} \mathbb{P}_P\left( \left\| n^{-1/2} \sum_{i=1}^n R_{P,i} \boldsymbol{\xi}_i \right\|_2 \ge M \right) \le M^{-1} \sup_{P \in \mathcal{P}} \mathbb{E}_P\left[ \|R_{P,i} \boldsymbol{\xi}_i\|_2^2 \right] \le M^{-1}C$$

so  $n^{-1/2} \sum_{i=1}^{n} R_{P,i} \boldsymbol{\xi}_i$  is bounded in probability uniformly over  $\mathcal{P}$ . Hence,

$$\left\|\boldsymbol{T}_{n}^{(3)}\right\|_{2} \leq \left\|\widehat{\Sigma}^{-1/2} - \Sigma_{P}^{-1/2}\right\|_{\text{op}} \left\|n^{-1/2}\sum_{i=1}^{n} R_{P,i}\boldsymbol{\xi}_{i}\right\|_{2} = o_{\mathcal{P}}(1)$$

by (7). Similarly,

$$\left\|\boldsymbol{T}_{n}^{(4)}\right\|_{2} \leq \left\|\boldsymbol{\Sigma}_{P}^{-1/2}\right\|_{\mathrm{op}} \left\|n^{-1/2} \sum_{i=1}^{n} (\boldsymbol{L}_{i} - R_{P,i}\boldsymbol{\xi}_{i})\right\|_{2} = \lambda_{\min}(\boldsymbol{\Sigma}_{P})^{-1/2} \left\|n^{-1/2} \sum_{i=1}^{n} (\boldsymbol{L}_{i} - R_{P,i}\boldsymbol{\xi}_{i})\right\|_{2} = o_{\mathcal{P}}(1)$$

by (5) and Assumption (a). Combining the above with a uniform version of Slutsky's theorem (Bengs and Holzmann, 2019, Theorem 6.3) we have the desired result. 

# E1.6 Proof of Proposition 16

*Proof.* First,  $\gamma^S = 0$  implies that S is  $(F_Z, \mathcal{H}_{\mathcal{Y}, \mathcal{X}}^{Wald}(a))$ -invariant, because the canonical conditional CDF of Y conditional on  $X^S$  and E can, for  $\mathbb{P}_{(X^S, E)}$ -almost all  $(x^S, e)$ , be written as

$$F_Z(\boldsymbol{a}(\boldsymbol{\cdot})^{\top}\boldsymbol{\theta} + (\boldsymbol{x}^S)^{\top}\boldsymbol{\beta}^S)$$

which implies that  $(Y \mid \mathbf{X}^S = \mathbf{x}^S, \mathbf{E} = \mathbf{e})$  and  $(Y \mid \mathbf{X}^S = \mathbf{x}^S)$  are identical. For the reverse direction, S is  $(F_Z, \mathcal{H}_{\mathcal{Y},\mathcal{X}}^{\text{Wald}}(\mathbf{a}))$ -invariant implies that for  $\mathbb{P}_{(\mathbf{X}^S, \mathbf{E})}$ -almost all  $(\mathbf{x}^S, \mathbf{e}), (Y \mid \mathbf{X}^S = \mathbf{x}^S, \mathbf{E} = \mathbf{e})$  is identical to  $(Y \mid \mathbf{X}^S = \mathbf{x}^S)$  and the existence of an invariant transformation function  $h^S \in \mathcal{H}_{\mathcal{Y},\mathcal{X}}^{\text{Wald}}(\mathbf{a})$  given by  $h^S : (y, \mathbf{x}^S) \mapsto \mathbf{a}(y)^\top \tilde{\boldsymbol{\theta}} - (\mathbf{x}^S)^\top \tilde{\boldsymbol{\beta}}^S$ . Then, let  $h_{\vartheta^S} \in \mathcal{H}_{\mathcal{Y},\mathcal{X}^S \times \mathcal{E}}^{\text{Wald}}(\mathbf{a})$  be such that  $\vartheta^S = (\tilde{\boldsymbol{\theta}}, \tilde{\boldsymbol{\beta}}^S, 0)$ . We then have for  $\mathbb{P}_{(\mathbf{X}^S, \mathbf{E})}$ -almost all  $(\mathbf{x}^S, \mathbf{e}), h^S(\cdot \mid \mathbf{x}^S) = h_{\vartheta^S}(\cdot \mid \mathbf{x}^S, \mathbf{e})$ , which concludes the proof.

## E1.7 Proof of Proposition 22

*Proof.* Let  $\nu \coloneqq \mu \otimes \mu$  (see Setting 2). For all  $h \in \mathcal{H}_{\mathcal{V},\mathcal{X}^S}$  and censored outcomes  $(\delta_L, \delta_I, l, u, \boldsymbol{x}^S) \in$  $\{(0,1),(1,0),(0,0)\}$  ×  $\mathcal{Y}^2$  ×  $\mathcal{X}^S$ , the score residual is given by

$$\tilde{R}(h; \delta_L, \delta_I, l, u, \boldsymbol{x}^S) = \begin{cases} \frac{f_Z(h(l|\boldsymbol{x}^S))}{F_Z(h(l|\boldsymbol{x}^S))} & \text{if } \delta_L = 1, \delta_I = 0, \\ \frac{f_Z(h(u|\boldsymbol{x}^S)) - f_Z(h(l|\boldsymbol{x}^S))}{F_Z(h(u|\boldsymbol{x}^S)) - F_Z(h(l|\boldsymbol{x}^S))} & \text{if } \delta_L = 0, \delta_I = 1, \\ \frac{-f_Z(h(u|\boldsymbol{x}^S))}{1 - F_Z(h(u|\boldsymbol{x}^S))} & \text{if } \delta_L = 0, \delta_I = 0. \end{cases}$$

Then, for  $\mathbb{P}_{X^S}$ -almost all  $x^S$ , we have for the expected score residual:

$$\begin{split} \mathbb{E}[\tilde{R}(h^{S};\delta_{L},\delta_{I},L,U,\boldsymbol{X}^{S}) \mid \boldsymbol{X}^{S} = \boldsymbol{x}^{S}] \\ &= \int_{\mathcal{Y}^{2}} p_{(L,U)|\boldsymbol{X}^{S}}(l,u \mid \boldsymbol{x}^{S}) F_{Z}(h^{S}(l \mid \boldsymbol{x}^{S})) \frac{f_{Z}(h^{S}(l \mid \boldsymbol{x}^{S}))}{F_{Z}(h^{S}(l \mid \boldsymbol{x}^{S}))} \, \mathrm{d}\nu(l,u) + \\ &\int_{\mathcal{Y}^{2}} p_{(L,U)|\boldsymbol{X}^{S}}(l,u \mid \boldsymbol{x}^{S}) (F_{Z}(h^{S}(u \mid \boldsymbol{x}^{S})) - F_{Z}(h^{S}(l \mid \boldsymbol{x}^{S}))) \times \\ & \frac{f_{Z}(h^{S}(u \mid \boldsymbol{x}^{S})) - f_{Z}(h^{S}(l \mid \boldsymbol{x}^{S}))}{F_{Z}(h^{S}(u \mid \boldsymbol{x}^{S})) - F_{Z}(h^{S}(l \mid \boldsymbol{x}^{S}))} \, \mathrm{d}\nu(l,u) + \\ &\int_{\mathcal{Y}^{2}} p_{(L,U)|\boldsymbol{X}^{S}}(l,u \mid \boldsymbol{x}^{S})(1 - F_{Z}(h^{S}(u \mid \boldsymbol{x}^{S}))) \frac{-f_{Z}(h^{S}(u \mid \boldsymbol{x}^{S}))}{1 - F_{Z}(h^{S}(u \mid \boldsymbol{x}^{S}))} \, \mathrm{d}\nu(l,u) + \\ &\int_{\mathcal{Y}^{2}} p_{(L,U)|\boldsymbol{X}^{S}}(l,u \mid \boldsymbol{x}^{S})f_{Z}(h^{S}(l \mid \boldsymbol{x}^{S})) \, \mathrm{d}\nu(l,u) + \\ &\int_{\mathcal{Y}^{2}} p_{(L,U)|\boldsymbol{X}^{S}}(l,u \mid \boldsymbol{x}^{S})(f_{Z}(h^{S}(u \mid \boldsymbol{x}^{S})) - f_{Z}(h^{S}(l \mid \boldsymbol{x}^{S}))) \, \mathrm{d}\nu(l,u) - \\ &\int_{\mathcal{Y}^{2}} p_{(L,U)|\boldsymbol{X}^{S}}(l,u \mid \boldsymbol{x}^{S})f_{Z}(h^{S}(u \mid \boldsymbol{x}^{S})) \, \mathrm{d}\nu(l,u) = 0, \end{split}$$

where in the first equality we have used the expression for the conditional density computed below Setting 2. The result now follows analogously to the proof of Proposition 14 which is given in Appendix E1.4.  $\Box$ 

### E2 Auxiliary results

Our invariance tests (Definition 11 in Section 3) are based on score residuals and use the following property.

**Lemma 26.** Let  $\mathcal{Y}, \mathcal{X}, F_Z \in \mathcal{Z}, \mathcal{H}_{\mathcal{Y},\mathcal{X}} \subseteq \mathcal{H}^*_{\mathcal{Y},\mathcal{X}}$  be as in Definition 3. Impose Assumptions 1 and 2. Let  $\mathbf{X} \in \mathcal{X}$  follow  $\mathbb{P}_{\mathbf{X}}$  and let  $(F_Z, h_0), h_0 \in \mathcal{H}_{\mathcal{Y},\mathcal{X}}$ , be a TRAM such that for  $\mathbb{P}_{\mathbf{X}}$ -almost all  $\mathbf{x}$ ,  $(Y \mid \mathbf{X} = \mathbf{x})$  has CDF  $F_Z(h_0(\cdot \mid \mathbf{x}))$ . Assume that for  $\mathbb{P}_{\mathbf{X}}$ -almost all  $\mathbf{x}$ ,

$$\int_{\mathcal{Y}} \frac{\partial}{\partial \alpha} f_{Y|\boldsymbol{X}=\boldsymbol{x}}(v;h_0+\alpha)|_{\alpha=0} \,\mathrm{d}\mu(v) = \frac{\partial}{\partial \alpha} \int_{\mathcal{Y}} f_{Y|\boldsymbol{X}=\boldsymbol{x}}(v;h_0+\alpha) \,\mathrm{d}\mu(v)|_{\alpha=0},\tag{8}$$

where  $\alpha \in \mathbb{R}$ . Then, if  $\mathbb{E}[|R(h_0; Y, X)|] < \infty$ , we have  $\mathbb{E}[R(h_0; Y, X) | X] = 0$ , and hence  $\mathbb{E}[R(h_0; Y, X)] = 0$  and  $\mathbb{E}[XR(h_0; Y, X)] = 0$ .

*Proof.* Recall the definition of  $\mu$  given beneath Assumption 1. For the expected score residual, we

have for  $\mathbb{P}_{\boldsymbol{X}}$ -almost all  $\boldsymbol{x}$ ,

$$\begin{split} & \mathbb{E}[R(h_{0};Y,\boldsymbol{X}) \mid \boldsymbol{X} = \boldsymbol{x}] \\ \stackrel{\text{def.}}{=} \mathbb{E}\left[\frac{\partial}{\partial\alpha}\ell(h_{0} + \alpha;Y,\boldsymbol{X})|_{\alpha=0} \mid \boldsymbol{X} = \boldsymbol{x}\right] \\ \stackrel{\text{def.}}{=} \int_{\mathcal{Y}} f_{Y|\boldsymbol{X}=\boldsymbol{x}}(v;h_{0})\frac{\partial}{\partial\alpha}\log f_{Y|\boldsymbol{X}=\boldsymbol{x}}(v;h_{0} + \alpha)|_{\alpha=0} \,\mathrm{d}\mu(v) \\ &= \int_{\mathcal{Y}} f_{Y|\boldsymbol{X}=\boldsymbol{x}}(v;h_{0})\frac{\frac{\partial}{\partial\alpha}f_{Y|\boldsymbol{X}=\boldsymbol{x}}(v;h_{0} + \alpha)|_{\alpha=0}}{f_{Y|\boldsymbol{X}=\boldsymbol{x}}(v;h_{0})} \,\mathrm{d}\mu(v) \\ &= \int_{\mathcal{Y}} \frac{\partial}{\partial\alpha}f_{Y|\boldsymbol{X}=\boldsymbol{x}}(v;h_{0} + \alpha)|_{\alpha=0} \,\mathrm{d}\mu(v) \\ &= \frac{\partial}{\partial\alpha}\int_{\mathcal{Y}} f_{Y|\boldsymbol{X}=\boldsymbol{x}}(v;h_{0} + \alpha) \,\mathrm{d}\mu(v)|_{\alpha=0} = 0. \end{split}$$

Thus,  $\mathbb{E}[R(h_{\vartheta_0}; Y, \mathbf{X})] = \mathbb{E}[\mathbb{E}[R(h_{\vartheta_0}; Y, \mathbf{X}) | \mathbf{X}]] = 0$  and  $\mathbb{E}[\mathbf{X}R(h_{\vartheta_0}; Y, \mathbf{X})] = \mathbb{E}[\mathbf{X}\mathbb{E}[R(h_{\vartheta_0}; Y, \mathbf{X}) | \mathbf{X}]] = 0.$ 

One can find regularity conditions on the involved distributions and functions that ensure the validity of interchangeability of differentiation and integration, see (8), similar to Hothorn et al. (2018, Theorems 1–3); see also Propositions 14 and 16.

**Proposition 27.** Let  $\mathcal{Y} \subseteq \mathbb{R}$ ,  $\mathcal{X} \subseteq \mathbb{R}^d$ . Let  $F_Z : \overline{\mathbb{R}} \to [0, 1]$  be the extended CDF of a continuous distribution and let  $h : \mathbb{R} \times \mathcal{X} \to \overline{\mathbb{R}}$  s.t. for all  $\boldsymbol{x} \in \mathcal{X}$ ,  $h(\boldsymbol{\cdot} \mid \boldsymbol{x})$  is ERCI on  $\mathcal{Y}$ . Then, for all  $\boldsymbol{x} \in \mathcal{X}$ ,  $F_Z(h(\boldsymbol{\cdot} \mid \boldsymbol{x}))$  is a CDF.

*Proof.* Fix  $\boldsymbol{x} \in \mathcal{X}$ , define  $F : \mathcal{Y} \to [0, 1]$ ,  $F : \boldsymbol{y} \mapsto F_Z(h(\boldsymbol{y} \mid \boldsymbol{x}))$ . It suffices to show that F is a CDF, that is,

- (i) for all  $y \in \mathbb{R}$ ,  $\lim_{v \to y^+} F(v) = F(y)$ ,
- (ii) for all  $y, y' \in \mathbb{R}$  s.t.  $y \leq y', F(y) \leq F(y'),$
- (iii)  $\lim_{v \to \infty} F(v) = 1$ ,
- (iv)  $\lim_{v \to -\infty} F(v) = 0.$

Property (i) follows from continuity of  $F_Z|_{\mathbb{R}}$  and because h is ERCI on  $\mathcal{Y}$ , i.e.,  $\forall y \in \mathbb{R}$ ,  $\lim_{v \to y^+} F(v) = F_Z(\lim_{v \to y^+} h(v \mid \boldsymbol{x})) = F_Z(h(y \mid \boldsymbol{x}))$ . Property (ii) follows directly because h is ERCI on  $\mathcal{Y}$  and  $F_Z$  is strictly increasing. Properties (iii) and (iv) follow from  $\lim_{v \to -\infty} h(v \mid \boldsymbol{x}) = -\infty$  and  $\lim_{v \to \infty} h(v \mid \boldsymbol{x}) = \infty$ .

**Lemma 28.** Let  $A, B \in \mathbb{R}^{d \times d}$  be symmetric and positive semidefinite. Assume further that  $\lambda_{\min}(A) \geq c > 0$ . Then

- (i)  $\|A^{1/2} B^{1/2}\|_{\text{op}} \le c^{-1/2} \|A B\|_{\text{op}}.$
- (ii) If  $||A B||_{\text{op}} \le c/2$  then B is invertible and  $||A^{-1} B^{-1}||_{\text{op}} \le 2c^{-2} ||A B||_{\text{op}}$ .

*Proof.* (i) Define  $C := A^{1/2} - B^{1/2}$  and let  $x \in \mathbb{R}^d$  denote a unit eigenvector corresponding to the largest absolute eigenvalue  $\|C\|_{\text{op}}$  of C. Then, since  $A - B = A^{1/2}C + CA^{1/2} - C(A^{1/2} - B^{1/2})$ , we have

$$\begin{split} \|A - B\|_{\mathrm{op}} &\geq |x^{\top}(A - B)x| = |x^{\top}(A^{1/2}C + CA^{1/2} - C(A^{1/2} - B^{1/2}))x| \\ &= |x^{\top}A^{1/2} \|C\|_{\mathrm{op}} x + x^{\top} \|C\|_{\mathrm{op}} A^{1/2}x - x^{\top} \|C\|_{\mathrm{op}} (A^{1/2} - B^{1/2})x| \\ &= \|C\|_{\mathrm{op}} (x^{\top}A^{1/2}x + x^{\top}B^{1/2}x) \geq \|C\|_{\mathrm{op}} \lambda_{\min}(A^{1/2}) \geq \|C\|_{\mathrm{op}} c^{1/2}. \end{split}$$

Rearranging proves the desired result.

(ii) By Weyl's inequality we have

$$\lambda_{\min}(A) - \lambda_{\min}(B) \le \|A - B\|_{\text{op}}$$

By our assumptions, this implies

$$\lambda_{\min}(B) \ge \lambda_{\min}(A) - \|A - B\|_{\text{op}} \ge c/2,$$

so B is in fact invertible. We can now write by sub-multiplicativity of the operator norm and the triangle inequality

$$\begin{split} \left\| A^{-1} - B^{-1} \right\|_{\rm op} &= \left\| A^{-1} (B - A) B^{-1} \right\|_{\rm op} \le \left\| A^{-1} \right\|_{\rm op} \left\| A - B \right\|_{\rm op} \left\| B^{-1} \right\|_{\rm op} \\ &= \left\| A^{-1} \right\|_{\rm op} \left\| A - B \right\|_{\rm op} \left\| A^{-1} - A^{-1} + B^{-1} \right\|_{\rm op} \\ &\le \left\| A^{-1} \right\|_{\rm op} \left\| A - B \right\|_{\rm op} \left( \left\| A^{-1} \right\|_{\rm op} + \left\| A^{-1} + B^{-1} \right\|_{\rm op} \right). \end{split}$$

Rearranging the inequality, we have that

$$(1 - \|A^{-1}\|_{\rm op} \|A - B\|_{\rm op}) \|A^{-1} - B^{-1}\|_{\rm op} \le \|A^{-1}\|_{\rm op}^2 \|A - B\|_{\rm op}.$$

Since  $||A^{-1}||_{\text{op}} = \lambda_{\min}(A)^{-1} \leq c^{-1}$  by assumption, we conclude that  $1 - ||A^{-1}||_{\text{op}} ||A - B||_{\text{op}} \geq 1/2$  so we can rearrange the inequality above further to get

$$\left\|A^{-1} - B^{-1}\right\|_{\rm op} \le \frac{\left\|A^{-1}\right\|_{\rm op}^2 \left\|A - B\right\|_{\rm op}}{1 - \left\|A^{-1}\right\|_{\rm op} \left\|A - B\right\|_{\rm op}} \le 2\left\|A^{-1}\right\|_{\rm op}^2 \left\|A - B\right\|_{\rm op} \le 2c^{-2}\left\|A - B\right\|_{\rm op}$$

as desired.

**Lemma 29** (Uniform multivariate Lyapunov's Theorem). Let  $X_1, \ldots, X_n$  be i.i.d. copies of  $X \in \mathbb{R}^d$  with distribution determined by  $\mathcal{P}$ , such that for all  $P \in \mathcal{P}$ ,  $\mathbb{E}_P[X] = 0$ ,  $\operatorname{Var}_P[X] = \operatorname{Id}$  and there exists a  $\delta > 0$ , s.t.  $\sup_{P \in \mathcal{P}} \mathbb{E}_P[||X||_2^{2+\delta}] < \infty$ . Let  $S_n \coloneqq n^{-1/2} \sum_{i=1}^n X_i$ . Then,

$$\lim_{n \to \infty} \sup_{P \in \mathcal{P}} \sup_{\boldsymbol{t} \in \mathbb{R}^d} |\mathbb{P}_P(\boldsymbol{S}_n \leq \boldsymbol{t}) - \Phi_d(\boldsymbol{t})| = 0,$$

where  $\Phi_d$  denotes the *d*-dimensional standard normal CDF.

*Proof.* For each n, let  $P_n \in \mathcal{P}$  be such that

$$\sup_{P\in\mathcal{P}}\sup_{\boldsymbol{t}\in\mathbb{R}^d} \sup_{\boldsymbol{t}\in\mathbb{R}^d} |\mathbb{P}_P(\boldsymbol{S}_n\leq\boldsymbol{t})-\Phi_d(\boldsymbol{t})|\leq \sup_{\boldsymbol{t}\in\mathbb{R}^d} |\mathbb{P}_{P_n}(\boldsymbol{S}_n\leq\boldsymbol{t})-\Phi_d(\boldsymbol{t})|+n^{-1}.$$

For  $n \in \mathbb{N}$ , let  $(\mathbf{X}_{n,i})_{i \in [n]}$  be independent random variables with the same distribution as  $n^{-1/2}\mathbf{X}$ under  $P_n$ . Note that  $\sum_{i=1}^{n} \mathbf{X}_{n,i}$  has the same distribution as  $S_n$  under  $P_n$  so if we can show that  $\sum_{i=1}^{n} \mathbf{X}_{n,i}$  converges in distribution to a standard *d*-variate Gaussian, we will have shown the desired result. This follows from Van der Vaart (2000, 2.27) since for any  $\epsilon > 0$ 

$$\sum_{i=1}^{n} \mathbb{E}_{P_n} \left[ \|\boldsymbol{X}_{n,i}\|_2^2 \mathbb{1}_{\{\|\boldsymbol{X}_{n,i}\|_2 > \epsilon\}} \right] = \mathbb{E}_{P_n} \left[ \|\boldsymbol{X}\|_2^2 \mathbb{1}_{\{\|\boldsymbol{X}\|_2 > n^{1/2}\epsilon\}} \right]$$
  
$$\leq \left( \mathbb{E}_{P_n} \left[ \|\boldsymbol{X}\|_2^{2+\delta} \right] \right)^{2/(2+\delta)} \mathbb{P}_{P_n} \left( \|\boldsymbol{X}\|_2 > n^{1/2}\epsilon \right)^{\delta/(2+\delta)}$$
  
$$\leq \epsilon^{-\delta} n^{-\delta/2} \mathbb{E}_{P_n} \left[ \|\boldsymbol{X}\|_2^{2+\delta} \right] \leq \epsilon^{-\delta} n^{-\delta/2} \sup_{P \in \mathcal{P}} \mathbb{E}_{P} \left[ \|\boldsymbol{X}\|_2^{2+\delta} \right] \to 0$$

as  $n \to \infty$  by Hölder's inequality, Markov's inequality and our assumption that  $\sup_{P \in \mathcal{P}} \mathbb{E}_P[\|\boldsymbol{X}\|_2^{2+\delta}] < \infty$ .

The following result is essentially Lundborg et al. (2022, Lemma 10) that we include here for completeness.

**Lemma 30.** Let  $X_1, \ldots, X_n$  be a sequence of real-valued random variables and  $W_1, \ldots, W_n$  be a sequence of random variables taking values in a measurable space  $\mathcal{W}$ , both sequences with distributions determined by  $\mathcal{P}$ . If  $\mathbb{E}_P[|X_n| \mid W_n] = o_{\mathcal{P}}(1)$  then  $X_n = o_{\mathcal{P}}(1)$ .

*Proof.* Let  $\epsilon > 0$  be given and for  $x, y \in \mathbb{R}$  we let  $x \wedge y \coloneqq \min(x, y)$ . By Markov's inequality,

$$\sup_{P \in \mathcal{P}} \mathbb{P}_P(|X_n| \ge \epsilon) = \sup_{P \in \mathcal{P}} \mathbb{P}_P(|X_n| \land \epsilon \ge \epsilon) \le \sup_{P \in \mathcal{P}} \frac{\mathbb{E}_P[|X_n| \land \epsilon]}{\epsilon}.$$

By monotonicity of conditional expectations, we have for each  $P \in \mathcal{P}$  that

$$\mathbb{E}_P[|X_n| \wedge \epsilon \mid W_n] \le \mathbb{E}_P[\epsilon \mid W_n] = \epsilon$$

and

$$\mathbb{E}_P[|X_n| \wedge \epsilon \mid W_n] \le \mathbb{E}_P[|X_n| \mid W_n].$$

Combining these inequalities, we have

$$\mathbb{E}_P[|X_n| \wedge \epsilon \mid W_n] \le \mathbb{E}_P[|X_n| \mid W_n] \wedge \epsilon,$$

thus by the tower property, we obtain that

$$\sup_{P \in \mathcal{P}} \mathbb{E}_P[|X_n| \wedge \epsilon] = \sup_{P \in \mathcal{P}} \mathbb{E}_P[\mathbb{E}_P[|X_n| \wedge \epsilon \mid W_n]] \le \sup_{P \in \mathcal{P}} \mathbb{E}_P[\mathbb{E}_P[|X_n| \mid W_n] \wedge \epsilon]$$

Define  $Y_n \coloneqq \mathbb{E}_P[|X_n| \mid W_n] \land \epsilon$  and let  $\delta > 0$  be given. We have

$$\sup_{P \in \mathcal{P}} \mathbb{E}_P[Y_n] \le \sup_{P \in \mathcal{P}} \mathbb{E}_P[\mathbb{1}_{\{Y_n < \delta/2\}} Y_n] + \sup_{P \in \mathcal{P}} \mathbb{E}_P[\mathbb{1}_{\{Y_n \ge \delta/2\}} Y_n] \le \frac{\delta}{2} + \epsilon \sup_{P \in \mathcal{P}} \mathbb{P}_P(Y_n \ge \delta/2).$$

By assumption, for any  $\eta > 0$ , we can choose  $N \in \mathbb{N}$  so that for all  $n \geq N$ , we can make  $\sup_{P \in \mathcal{P}} \mathbb{P}_P(\mathbb{E}_P[|X_n| \mid W_n] \geq \delta/2) < \eta$ . Hence, letting  $\eta \coloneqq \frac{\delta}{2\epsilon}$ , we have that

$$\sup_{P \in \mathcal{P}} \mathbb{E}_P[Y_n] < \delta$$

for n sufficiently large, which proves the desired result.

**Lemma 31.** Assume Setting 1. If  $S \subseteq [d]$  is  $(F_Z, \mathcal{H}_{\mathcal{Y}, \mathcal{X}})$ -invariant, then the invariant transformation function  $h^S \in \mathcal{H}_{\mathcal{Y}, \mathcal{X}^S}$  from Definition 11 is  $\mathbb{P}_{\mathbf{X}^S}$ -almost surely unique.

*Proof.* Assume there exists another invariant transformation function  $h \in \mathcal{H}_{\mathcal{Y},\mathcal{X}^S}$ . Then for  $\mathbb{P}_{\mathbf{X}^{S-s}}$  almost all  $\mathbf{x}^S$ , the CDF of  $Y \mid \mathbf{X}^S = \mathbf{x}^S$  can be written as  $F_Z(h^S(\cdot \mid \mathbf{x}^S))$  or  $F_Z(h(\cdot \mid \mathbf{x}^S))$  by Definition 11. Now, we have for  $\mathbb{P}_{\mathbf{X}^{S-s}}$ -almost all  $\mathbf{x}^S$ 

$$F_Z(h^S(\cdot \mid \boldsymbol{x}^S)) = F_Z(h(\cdot \mid \boldsymbol{x}^S)).$$

By strict monotonicity of  $F_Z|_{\mathbb{R}}$  and  $F_Z(-\infty) = 0$  and  $F_Z(+\infty) = 1$ , we have for  $\mathbb{P}_{\mathbf{X}^S}$ -almost all  $\mathbf{x}^S$ 

$$h^S(\boldsymbol{\cdot} \mid \boldsymbol{x}^S) = h(\boldsymbol{\cdot} \mid \boldsymbol{x}^S),$$

which concludes the proof.

# References

- J. Aldrich. Autonomy. Oxford Economic Papers, 41(1):15–34, 1989. doi:10.1093/oxfordjournals.oep.a041889.
- S. A. Andersson, D. Madigan, and M. D. Perlman. On the Markov Equivalence of Chain Graphs, Undirected Graphs, and Acyclic Digraphs. *Scandinavian Journal of Statistics*, 24(1):81–102, 1997. doi:10.1111/1467-9469.00050.
- L. Barbanti and T. Hothorn. A Transformation Perspective on Marginal and Conditional Models. arXiv preprint, 2019. doi:10.48550/arxiv.1910.09219.
- W. E. Barlow and R. L. Prentice. Residuals for Relative Risk Regression. *Biometrika*, 75(1):65–74, 1988. doi:10.1093/biomet/75.1.65.
- V. Bengs and H. Holzmann. Uniform Approximation in Classical Weak Convergence Theory. arXiv preprint, 2019. doi:10.48550/arXiv.1903.09864.
- T. B. Berrett, Y. Wang, R. F. Barber, and R. J. Samworth. The Conditional Permutation Test for Independence While Controlling for Confounders. *Journal of the Royal Statistical Society Series* B: Statistical Methodology, 82(1):175–197, 2019. doi:10.1111/rssb.12340.
- P. J. Bickel and K. A. Doksum. An Analysis of Transformations Revisited. Journal of the American Statistical Association, 76(374):296–311, 1981. doi:10.1080/01621459.1981.10477649.
- S. Bongers, P. Forré, J. Peters, and J. M. Mooij. Foundations of Structural Causal Models with Cycles and Latent Variables. *The Annals of Statistics*, 49(5):2885–2915, 2021. doi:10.1214/21-AOS2064.

- G. E. Box and D. R. Cox. An Analysis of Transformations. *Journal of the Royal Statistical Society:* Series B (Methodological), 26(2):211–243, 1964. doi:10.1111/j.2517-6161.1964.tb00553.x.
- E. Candès, Y. Fan, L. Janson, and J. Lv. Panning for Gold: 'Model-X' Knockoffs for High Dimensional Controlled Variable Selection. *Journal of the Royal Statistical Society Series B: Statistical Methodology*, 80(3):551–577, 2018. doi:10.1111/rssb.12265.
- R. Castelo and T. Kocka. On Inclusion-Driven Learning of Bayesian Networks. Journal of Machine Learning Research, 4(Sep):527-574, 2003. URL https://www.jmlr.org/papers/v4/ castelo03a.html.
- S. Cheng, L. Wei, and Z. Ying. Analysis of Transformation Models with Censored Data. *Biometrika*, 82(4):835–845, 1995. doi:10.1093/biomet/82.4.835.
- V. Chernozhukov, D. Chetverikov, M. Demirer, E. Duflo, C. Hansen, and W. Newey. Double/Debiased/Neyman Machine Learning of Treatment Effects. *American Economic Review*, 107(5):261–65, 2017. doi:10.1257/aer.p20171038.
- D. M. Chickering. Optimal Structure Identification with Greedy Search. Journal of Machine Learning Research, 3(Nov):507-554, 2002. URL https://www.jmlr.org/papers/v3/chickering02b. html.
- R. Christiansen and J. Peters. Switching Regression Models and Causal Inference in the Presence of Discrete Latent Variables. *Journal of Machine Learning Research*, 21(41):1–46, 2020. URL https://www.jmlr.org/papers/v21/19-407.html.
- D. R. Cox. Regression Models and Life-Tables. Journal of the Royal Statistical Society: Series B (Methodological), 34(2):187–202, 1972. doi:10.1111/j.2517-6161.1972.tb00899.x.
- E. R. DeLong, D. M. DeLong, and D. L. Clarke-Pearson. Comparing the Areas under Two or More Correlated Receiver Operating Characteristic Curves: A Nonparametric Approach. *Biometrics*, 44(3):837–845, 1988. doi:10.2307/2531595.
- E. Diaz, K. Tazi, A. S. Braude, D. Okoh, K. Lamb, D. Watson-Parris, P. Harder, and N. Meinert. Identifying causes of Pyrocumulonimbus (PyroCb). In *NeurIPS 2022 Workshop on Causality for Real-world Impact*, 2022. URL https://openreview.net/forum?id=rM6H04h1MI.
- V. Didelez and M. J. Stensrud. On the Logic of Collapsibility for Causal Effect Measures. *Biometrical Journal*, 64(2):235–242, 2022. doi:10.1002/binj.202000305.
- K. Doksum. Empirical Probability Plots and Statistical Inference for Nonlinear Models in the Two-Sample Case. The Annals of Statistics, 2(2):267–277, 1974. doi:10.1214/aos/1176342662.
- C. P. Farrington. Residuals for Proportional Hazards Models with Interval-Censored Survival Data. *Biometrics*, 56(2):473–482, 2000. doi:10.1111/j.0006-341x.2000.00473.x.
- I. Ford, J. Norrie, and S. Ahmadi. Model Inconsistency, Illustrated by the Cox Proportional Hazards Model. Statistics in Medicine, 14(8):735–746, 1995. doi:https://doi.org/10.1002/sim.4780140804.
- R. Frisch, T. Haavelmo, T. Koopmans, and J. Tinbergen. Autonomy of Economic Relations. Technical report, Universitets Socialøkonomiske Institutt, Oslo, Norway, 1948.

- K. Fukumizu, A. Gretton, X. Sun, and B. Schölkopf. Kernel Measures of Conditional Dependence. In Advances in Neural Information Processing Systems, volume 20. Curran Associates, Inc., 2007. URL https://proceedings.neurips.cc/paper\_files/paper/2007/file/ 3a0772443a0739141292a5429b952fe6-Paper.pdf.
- M. H. Gail. Adjusting for Covariates That Have the Same Distribution in Exposed and Unexposed Cohorts. In In Modern Statistical Methods in Chronic Disease Epidemiology, pages 3–18. John Wiley & Sons, 1986.
- M. H. Gail, S. Wieand, and S. Piantadosi. Biased Estimates of Treatment Effect in Randomized Experiments with Nonlinear Regressions and Omitted Covariates. *Biometrika*, 71(3):431–444, 1984. doi:10.1093/biomet/71.3.431.
- C. Glymour, K. Zhang, and P. Spirtes. Review of Causal Discovery Methods Based on Graphical Models. Frontiers in Genetics, 10, 2019. doi:10.3389/fgene.2019.00524.
- S. Greenland. Absence of Confounding Does Not Correspond to Collapsibility of the Rate Ratio or Rate Difference. *Epidemiology*, 7(5):498–501, 1996. doi:10.1097/00001648-199609000-00008.
- S. Greenland, J. Pearl, and J. M. Robins. Confounding and Collapsibility in Causal Inference. Statistical Science, 14(1):29–46, 1999. doi:10.1214/ss/1009211805.
- A. Gretton, K. Fukumizu, C. Teo, L. Song, B. Schölkopf, and A. Smola. A Kernel Statistical Test of Independence. In *Proceedings of Advances in Neural Information Processing Systems*, volume 20 of *NeurIPS*, 2007. URL https://proceedings.neurips.cc/paper/2007/file/ d5cfead94f5350c12c322b5b664544c1-Paper.pdf.
- J. Guo and Z. Geng. Collapsibility of Logistic Regression Coefficients. Journal of the Royal Statistical Society. Series B (Methodological), 57(1):263-267, 1995. doi:10.1111/j.2517-6161.1995.tb02029.x.
- I. Guyon, C. Aliferis, and A. Elisseeff. Causal Feature Selection. In Computational Methods of Feature Selection, pages 79–102. Chapman and Hall/CRC, 1st edition, 2007. doi:10.1201/9781584888796.
- T. Haavelmo. The Statistical Implications of a System of Simultaneous Equations. *Econometrica*, 11(1):1–12, 1943. doi:10.2307/1905714.
- A. Hauser and P. Bühlmann. Jointly Interventional and Observational Data: Estimation of Interventional Markov Equivalence Classes of Directed Acyclic Graphs. *Journal of the Royal Statistical Society: Series B (Methodological)*, 77(1):291–318, 2015. doi:10.1111/rssb.12071.
- Y.-B. He and Z. Geng. Active Learning of Causal Networks with Intervention Experiments and Optimal Designs. Journal of Machine Learning Research, 9(84):2523-2547, 2008. URL https: //www.jmlr.org/papers/v9/he08a.html.
- C. Heinze-Deml, J. Peters, and N. Meinshausen. Invariant Causal Prediction for Nonlinear Models. Journal of Causal Inference, 6(2):20170016, 2018. doi:10.1515/jci-2017-0016.
- M. A. Hernán and J. M. Robins. Causal Inference. CRC, 2010.

- M. A. Hernán, D. Clayton, and N. Keiding. The Simpson's Paradox Unraveled. International Journal of Epidemiology, 40(3):780–785, 03 2011. doi:10.1093/ije/dyr041.
- T. Hothorn, T. Kneib, and P. Bühlmann. Conditional Transformation Models. *Journal of the Royal Statistical Society. Series B (Methodological)*, 76(1):3–27, 2014. doi:10.1111/rssb.12017.
- T. Hothorn, L. Möst, and P. Bühlmann. Most Likely Transformations. Scandinavian Journal of Statistics, 45(1):110–134, 2018. doi:10.1111/sjos.12291.
- T. Hothorn, L. Barbanti, and S. Siegfried. *tram: Transformation Models*, 2022. URL https: //CRAN.R-project.org/package=tram. R package version 0.7-2.
- P. Hoyer, D. Janzing, J. M. Mooij, J. Peters, and B. Schölkopf. Nonlinear Causal Discovery With Additive Noise Models. In Advances in Neural Information Processing Systems, volume 21 of NeurIPS, pages 689-696. Curran Associates, Inc., 2008. URL https://proceedings.neurips. cc/paper\_files/paper/2008/file/f7664060cc52bc6f3d620bcedc94a4b6-Paper.pdf.
- H. Ishwaran, U. B. Kogalur, E. H. Blackstone, and M. S. Lauer. Random Survival Forests. The Annals of Applied Statistics, 2(3):841–860, 2008. doi:10.1214/08-AOAS169.
- M. Jay. generalhoslem: Goodness of Fit Tests for Logistic Regression Models, 2019. URL https: //CRAN.R-project.org/package=generalhoslem. R package version 1.3.4.
- J. D. Kalbfleisch and R. L. Prentice. *The statistical analysis of failure time data*. John Wiley & Sons, 2011.
- M. Kalisch, A. Hauser, and M. Maechler. pcalg: Methods for Graphical Models and Causal Inference, 2022. URL https://CRAN.R-project.org/package=pcalg. R package version 2.7-6.
- D. G. Kleinbaum and M. Klein. Parametric Survival Models. In *Survival Analysis*, pages 289–361. Springer-Verlag, 2012.
- W. A. Knaus, F. E. Harrell, J. Lynn, L. Goldman, R. S. Phillips, A. F. Connors, N. V. Dawson, W. J. Fulkerson, R. M. Califf, N. Desbiens, et al. The support prognostic model: Objective estimates of survival for seriously ill hospitalized adults. *Annals of internal medicine*, 122(3):191–203, 1995. doi:10.7326/0003-4819-122-3-199502010-00007. The SUPPORT2 dataset is available at https://hbiostat.org/data/.
- L. Kook and T. Hothorn. Regularized Transformation Models: The **tramnet** Package. *The R* Journal, 13(1):581–594, 2021. doi:10.32614/rj-2021-054.
- L. Kook, B. Sick, and P. Bühlmann. Distributional Anchor Regression. Statistics and Computing, 32(3):39, 2022. doi:10.1007/s11222-022-10097-z.
- N. Korepanova, H. Seibold, V. Steffen, and T. Hothorn. Survival forests under test: Impact of the proportional hazards assumption on prognostic and predictive forests for amyotrophic lateral sclerosis survival. *Statistical Methods in Medical Research*, 29(5):1403–1419, 2020. doi:10.1177/0962280219862586.
- S. W. Lagakos. The Graphical Evaluation of Explanatory Variables in Proportional Hazard Regression Models. *Biometrika*, 68(1):93–98, 1981. doi:10.1093/biomet/68.1.93.

- A. D. Laksafoss. Invariant Causal Prediction for Event and Time to Event Data. Master's thesis, University of Copenhagen, Department of Mathematical Sciences, 2020.
- A. R. Lundborg, R. D. Shah, and J. Peters. Conditional Independence Testing in Hilbert Spaces with Applications to Functional Data Analysis. *Journal of the Royal Statistical Society: Series* B (Statistical Methodology), 84(5):1821–1850, 2022. doi:10.1111/rssb.12544.
- T. Martinussen and S. Vansteelandt. On Collapsibility and Confounding Bias in Cox and Aalen Regression Models. *Lifetime Data Analysis*, 19(3):279–296, 2013. doi:10.1007/s10985-013-9242-z.
- P. McCullagh. Regression Models for Ordinal Data. Journal of the Royal Statistical Society: Series B (Methodological), 42(2):109–127, 1980. doi:10.1111/j.2517-6161.1980.tb01109.x.
- P. McCullagh and J. A. Nelder. *Generalized Linear Models*. Routledge, 2019. doi:10.1201/9780203753736.
- A. C. McLain and S. K. Ghosh. Efficient Sieve Maximum Likelihood Estimation of Timetransformation Models. *Journal of Statistical Theory and Practice*, 7:285–303, 2013. doi:10.1080/15598608.2013.772835.
- N. Meinshausen. Quantile Regression Forests. Journal of Machine Learning Research, 7(35):983-999, 2006. URL http://jmlr.org/papers/v7/meinshausen06a.html.
- N. Meinshausen. *InvariantCausalPrediction: Invariant Causal Prediction*, 2019. URL https: //CRAN.R-project.org/package=InvariantCausalPrediction. R package version 0.8.
- N. Meinshausen and P. Bühlmann. High-Dimensional Graphs and Variable Selection with the Lasso. *The Annals of Statistics*, 34(3):1436–1462, 2006. doi:10.1214/00905360600000281.
- N. Meinshausen, A. Hauser, J. M. Mooij, J. Peters, P. Versteeg, and P. Bühlmann. Methods for Causal Inference from Gene Perturbation Experiments and Validation. *Proceedings of* the National Academy of Sciences of the United States of America, 113(27):7361–7368, 2016. doi:10.1073/pnas.1510493113.
- P. B. Mogensen, N. Thams, and J. Peters. Invariant Ancestry Search. arXiv preprint, 2022. doi:10.48550/arxiv.2202.00913.
- P. Nandy, M. H. Maathuis, and T. S. Richardson. Estimating the Effect of Joint Interventions from Observational Data in Sparse High-Dimensional Settings. *The Annals of Statistics*, 45(2):647 – 674, 2017. doi:10.1214/16-aos1462.
- J. Pearl. *Causality*. Cambridge university press, 2009.
- J. Peters and P. Bühlmann. Identifiability of Gaussian Structural Equation Models with Equal Error Variances. *Biometrika*, 101(1):219–228, 2013. doi:10.1093/biomet/ast043.
- J. Peters and R. D. Shah. GeneralisedCovarianceMeasure: Test for Conditional Independence Based on the Generalized Covariance Measure (GCM), 2022. URL https://CRAN.R-project. org/package=GeneralisedCovarianceMeasure. R package version 0.2.0.

- J. Peters, J. M. Mooij, D. Janzing, and B. Schölkopf. Causal Discovery with Continuous Additive Noise Models. *Journal of Machine Learning Research*, 15(58):2009-2053, 2014. URL http: //jmlr.org/papers/v15/peters14a.html.
- J. Peters, P. Bühlmann, and N. Meinshausen. Causal Inference by Using Invariant Prediction: Identification and Confidence Intervals. *Journal of the Royal Statistical Society: Series B (Methodological*), 78(5):947–1012, 2016. doi:10.1111/rssb.12167.
- N. Pfister, P. Bühlmann, B. Schölkopf, and J. Peters. Kernel-Based Tests for Joint Independence. Journal of the Royal Statistical Society: Series B (Methodological), 80(1):5–31, 2018. doi:10.1111/rssb.12235.
- N. Pfister, P. Bühlmann, and J. Peters. Invariant Causal Prediction for Sequential Data. Journal of the American Statistical Association, 114(527):1264–1276, 2019. doi:10.1080/01621459.2018.1491403.
- E. Pulkstenis and T. J. Robinson. Goodness-of-Fit Tests for Ordinal Response Regression Models. Statistics in Medicine, 23(6):999–1014, 2004. doi:https://doi.org/10.1002/sim.1659.
- X. Robin, N. Turck, A. Hainard, N. Tiberti, F. Lisacek, J.-C. Sanchez, and M. Müller. pROC: Display and Analyze ROC Curves, 2021. URL https://CRAN.R-project.org/package=pROC. R package version 1.18.0.
- L. D. Robinson and N. P. Jewell. Some Surprising Results about Covariate Adjustment in Logistic Regression Models. International Statistical Review / Revue Internationale de Statistique, 59(2): 227–240, 1991. doi:10.2307/1403444.
- D. Rothenhäusler, N. Meinshausen, P. Bühlmann, and J. Peters. Anchor Regression: Heterogeneous Data Meet Causality. *Journal of the Royal Statistical Society: Series B (Methodological)*, 83(2): 215–246, 2021. doi:10.1111/rssb.12398.
- B. Schölkopf, D. Janzing, J. Peters, E. Sgouritsa, K. Zhang, and J. Mooij. On Causal and Anticausal Learning. In *Proceedings of the 29th International Coference on International Conference on Machine Learning*, ICML, pages 459–466. Omnipress, 2012. doi:https://doi.org/10.48550/arXiv.1206.6471.
- R. D. Shah and J. Peters. The Hardness of Conditional Independence Testing and the Generalised Covariance Measure. The Annals of Statistics, 48(3):1514–1538, 2020. doi:10.1214/19-aos1857.
- S. Shimizu. LiNGAM: Non-Gaussian Methods for Estimating Causal Structures. Behaviormetrika, 41(1):65–98, 2014. doi:10.2333/bhmk.41.65.
- S. Siegfried and T. Hothorn. Count Transformation Models. Methods in Ecology and Evolution, 11 (7):818–827, 2020. doi:10.1111/2041-210x.13383.
- S. Siegfried, L. Barbanti, and T. Hothorn. *cotram: Count Transformation Models*, 2021. URL https://CRAN.R-project.org/package=cotram. R package version 0.3-1.
- P. Spirtes, C. N. Glymour, R. Scheines, and D. Heckerman. Causation, Prediction, and Search. MIT press, 2000. doi:10.7551/mitpress/1754.001.0001.

- E. V. Strobl, K. Zhang, and S. Visweswaran. Approximate Kernel-Based Conditional Independence Tests for Fast Non-Parametric Causal Discovery. *Journal of Causal Inference*, 7(1):20180017, 2019. doi:10.1515/jci-2018-0017.
- B. Tamási and T. Hothorn. tramME: Mixed-Effects Transformation Models Using Template Model Builder. The R Journal, 13(2):398–418, 2021. doi:10.32614/RJ-2021-075.
- J. Tian and J. Pearl. Causal Discovery from Changes. In Proceedings of the 17th Conference on Uncertainty in Artificial Intelligence. Morgan Kaufmann, 2001. doi:https://doi.org/10.48550/arXiv.1301.2312.
- G. Tutz. Regression for Categorical Data, volume 34. Cambridge University Press, 2011. doi:10.1017/cbo9780511842061.
- A. W. Van der Vaart. Asymptotic Statistics, volume 3. Cambridge university press, 2000. doi:10.1017/CBO9780511802256.
- T. Verma and J. Pearl. Causal Networks: Semantics and Expressiveness. In Machine Intelligence and Pattern Recognition, volume 9, pages 69–76. Elsevier, 1990. doi:https://doi.org/10.48550/arXiv.1304.2379.
- A. S. Whittemore. Collapsibility of Multidimensional Contingency Tables. Journal of the Royal Statistical Society: Series B (Methodological), 40(3):328–340, 1978. doi:10.1111/j.2517-6161.1978.tb01046.x.
- A. Wienke. Frailty models in survival analysis. CRC press, 2010.
- M. N. Wright, S. Wager, and P. Probst. *ranger: A Fast Implementation of Random Forests*, 2022. URL https://CRAN.R-project.org/package=ranger. R package version 0.14.1.
- K. Zhang, J. Peters, D. Janzing, and B. Schölkopf. Kernel-Based Conditional Independence Test and Application in Causal Discovery. In *Proceedings of the 27th Conference on Uncertainty in Artificial Intelligence*, page 804–813. AUAI Press, 2011. doi:https://doi.org/10.48550/arXiv.1202.3775.