# Lightning-Fast Dual-Layer Lossless Coding for Radiance Format High Dynamic Range Images

Taizo Suzuki, Senior Member, IEEE, Sara Yukikata, Kai Yang, and Taichi Yoshida, Member, IEEE

Abstract—This paper proposes a fast dual-layer lossless coding for high dynamic range images (HDRIs) in the Radiance format. The coding, which consists of a base layer and a lossless enhancement layer, provides a standard dynamic range image (SDRI) without requiring an additional algorithm at the decoder and can losslessly decode the HDRI by adding the residual signals (residuals) between the HDRI and SDRI to the SDRI, if desired. To suppress the dynamic range of the residuals in the enhancement layer, the coding directly uses the mantissa and exponent information from the Radiance format. To further reduce the residual energy, each mantissa is modeled (estimated) as a linear function, i.e., a simple linear regression, of the encodeddecoded SDRI in each region with the same exponent. This is called simple linear regressive mantissa estimator. Experimental results show that, compared with existing methods, our coding reduces the average bitrate by approximately 1.57-6.68 % and significantly reduces the average encoder implementation time by approximately 87.13-98.96 %.

*Index Terms*—Dual-layer lossless coding, high dynamic range image, low computational cost, mantissa estimator, Radiance format, simple linear regression.

#### I. INTRODUCTION

ADIANCE and OpenEXR are common formats for high K dynamic range image (HDRI) coding and are expressed in terms of floating points (floats) with mantissa and exponent information [1], [2]. To make a high-precision standard dynamic range image (SDRI) from these formats, traditional displays, i.e., decoders, require a tone mapping operator (TMO). Considering the development costs and the market penetration, new codecs should not use the TMO at the decoder and should be able to use existing coders, such as JPEG [3], directly. Logarithmic methods [4], [5], [6] logarithmically convert floats to integers and then encode HDRIs in accordance with standards such as JPEG 2000 [7] and AVC [8], but do not guarantee the reversibility between the encoding and decoding. Similarly, standards such as HEVC [9] and VVC [10] and their improvements [11], [12], [13], [14], [15] support HDRIs, but again do not guarantee the reversibility.

Dual-layer coding for HDRIs [16], [17], [18], [19], [20] is another popular form of HDRI coding; for instance, it

This work was supported by JSPS Grant-in-Aid for Scientific Research (C) under Grant 22K04084.

T. Suzuki is with the Institute of Engineering, Information and Systems, University of Tsukuba, Ibaraki 305-8573, Japan (e-mail: taizo@cs.tsukuba.ac.jp).

S. Yukikata is with Sky Co., Ltd., Tokyo 108-0075, Japan (e-mail: yukikata@wmp.cs.tsukuba.ac.jp).

K. Yang is with Da-Jiang Innovations Science and Technology Japan Co., Ltd., Tokyo 108-0075, Japan (e-mail: roarkyang@gmail.com).

T. Yoshida is with the Department of Computer and Network Engineering, Graduate School of Informatics and Engineering, The University of Electro-Communications, Tokyo 182-8585, Japan (e-mail: t-yoshida@uec.ac.jp). is used in the JPEG XT HDRI coding standard [21]. The encoder consists of a base layer for encoding a tone-mapped SDRI and an enhancement layer for encoding the residual signals (residuals) between the HDRI and SDRI. It has two good properties, *image selectivity* and *backward compatibility*. Boschetti et al. achieved a scalable coding for HDRIs by splitting an HDRI into a pseudo-exponent image like a grayscale image and a pseudo-mantissa like an SDRI [16]. Banterle et al. employed a segmentation map to avoid seams or halos at the boundary of each segmented zone due to the TMO [17]. Mai et al. focused on optimizing the TMO at the cost of visual quality of the SDRIs [18]. Watanabe et al. used the histogram packing technique [22] to enhance the sparseness of the histogram values in the enhancement layer of the JPEG XT framework [19]. Wei et al. proposed a two-layer local inverse TMO (ITMO) using a fast global edge-preserving smoothing technique [20]. However, since Boschetti et al.'s and Banterle et al.'s methods [16], [17] were originally irreversible and the others [18], [19], [20] use the logarithmic method [4], they are not theoretically reversible.

Although irreversible (lossy) coding is commonly believed a desirable trade-off for HDR transmission, we believe that duallayer "reversible (lossless)" coding has the potential to become the de facto standard in the future, as it has a third good property, i.e., reversibility [23], [24]. Thought this property, it is possible to obtain various SDRIs even after encoding and to utilize many applications of HDRIs. Whilst any dual-layer coding can offer image selectivity and backward compatibility, the dual-layer lossless coding must have forward/inverse reversible integer converters and coders in the enhancement layer. Here, Iwahashi et al.'s method (basic method) [23] with a reversible integer converter is unable to produce highly compressed HDRIs due to high residual energy. Yoshida et al. reduced the residual energy by employing range compression and an adaptive ITMO while using the integer converter of JPEG XR to guarantee reversibility [24]. The drawback of Yoshida et al.'s method is its high computational cost in encoding and decoding. For practical applications, the computational cost in the coder should be as low as possible.

This study presents a "lightning-fast" dual-layer lossless coding for HDRIs in the Radiance format (Radiance HDRIs). Unlike existing methods that handle high dynamic range signals in the enhancement layer, our approach *directly* uses mantissa and exponent information, which has low dynamic range.<sup>1</sup> However, it is clear that the residual energy between

<sup>&</sup>lt;sup>1</sup>Note that Boschetti et al. used newly estimated pseudo-mantissa/exponent information (images) in [16] and could not guarantee reversibility.




Fig. 1. Radiance format (a square means a bit).

the original mantissa, not the HDRI as it is, and the encodeddecoded SDRI, which is not to be modified any more, is rather high, which leads to poor coding performance. To deal with this problem, we generate an estimated mantissa, which is modeled as a linear function, i.e., a simple linear regression, of the SDRI. Note that the original mantissa has obvious discontinuities between regions with different exponents and the nonmodified SDRI causes more discontinuities in the residuals. In order to prevent a coding performance degradation due to the discontinuities, we estimate the mantissa in each region with the same exponent. The proposed simple linear regressive mantissa estimator (SLRME) does not require any ITMO or complex estimation such as iterative optimization and learning, so it is very fast. The parameters calculated in the encoder are transmitted to the decoder and are not recalculated afterwards. The experimental results demonstrate that it outperformed existing methods in terms of bitrate, while significantly reducing the encoder implementation time.

A preliminary version of this study was presented in [25], where we described an incomplete global approach for the mantissa estimator. In this paper, we developed a lightningfast local approach that achieves higher coding performance and significantly reduces the encoder implementation time.

Notation: In what follows,  $\cdot(p)$  denotes the *p*-th value and  $\cdot_E$  denotes the values according to the exponent *E*.

#### **II. REVIEW AND DEFINITIONS**

## A. Radiance Format

The Radiance format ('.hdr') [1] is a widely used file format for representing HDRIs. Each pixel is represented by assigning an 8-bit integer to each of three mantissas  $M \in \{M_{\rm R}, M_{\rm G}, M_{\rm B}\}$ , where  $M_{\times}$  is the mantissa for each color, and an exponent E, resulting in a total of  $8 \times 4 = 32$ bits/pixel (bpp) as illustrated in Fig. 1. The format eliminates the sign bit and combines the exponent part into one value that does not depend on the mantissa, unlike the OpenEXR format [2]. The RGBE converter, which maps 16-bit floats  $f \in \{f_{\rm R}, f_{\rm G}, f_{\rm B}\}$ , where  $f_{\times}$  is the float for each color, to 8-bit integers M and E, is defined as

$$E(p) = \left\lceil \log_2(\max(f(p))) + 128 \right\rceil, \tag{1}$$

$$M(p) = \left\lfloor \frac{256 \cdot f(p)}{2^{E(p)-128}} \right\rfloor.$$
 (2)

The inverse conversion, which maps M and E to f, is defined as

$$f(p) = \frac{M(p) + 0.5}{256} \cdot 2^{E(p) - 128}.$$
(3)

The forward and inverse RGBE converters are perfectly reversible.

## B. Dual-Layer Lossless Coding

The format has two layers, a base layer and an enhancement layer, as illustrated at the top of Fig. 2. This dual-layer coding has two good properties [16], [17], [18], [19], [20]:

- 1) Image selectivity: it provides both HDRIs and SDRIs,
- Backward compatibility: existing coders can be employed without having to modify them.

In the base layer, the original HDRI is first converted into an SDRI by applying an arbitrary TMO at the encoder and the SDRI can be directly reconstructed without any TMO at the decoder. In the enhancement layer, the residuals between the original HDRI and another HDRI, generated by applying an arbitrary ITMO to the encoded-decoded SDRI, are encoded at the encoder and the HDRI is reconstructed at the decoder by applying the inverse operations. When the forward/inverse integer converters and coders in the enhancement layer are reversible, the dual-layer coding has the third good property:

3) Reversibility: It can reconstruct the HDRIs losslessly. This is called dual-layer lossless coding [23], [24], [25].

# C. Simple Linear Regression for Image Processing

Simple linear regression is a standard low-computation method for data analyses. It linearly estimates an objective variable Y from an explanatory variable X using two parameters a and b, as follows:

$$Y(p) = a \cdot X(p) + b. \tag{4}$$

Since decreasing the estimation error means increasing the estimation accuracy, one calculates

$$F(a,b) = \sum_{p=1}^{\mathcal{N}} |\underbrace{Y(p) - (a \cdot X(p) + b)}_{\text{estimation error}}|^2,$$
(5)

where  $\mathcal{N}$  is the total number of p. When each of the two equations obtained by partially differentiating F(a, b) in (5) with respect to a and b is set to 0, a and b are uniquely determined minimum solutions, as follows:

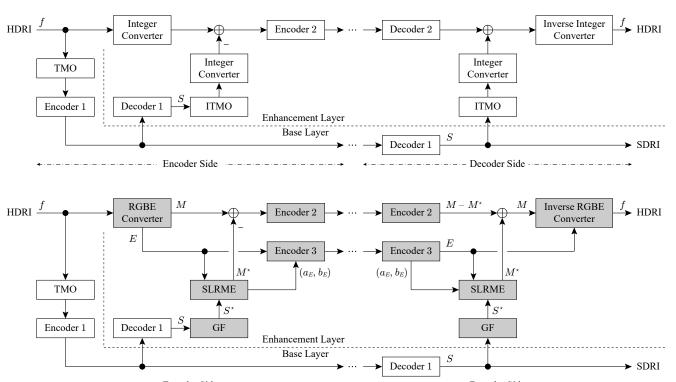
$$a = \frac{\mathcal{N} \cdot \sum_{p} \left( X(p) \cdot Y(p) \right) - \sum_{p} X(p) \cdot \sum_{p} Y(p)}{\mathcal{N} \cdot \sum_{p} \left( X(p) \right)^2 - \left( \sum_{p} X(p) \right)^2}, \quad (6)$$

$$b = \frac{\sum_{p} Y(p) - a \cdot \sum_{p} X(p)}{\mathcal{N}}.$$
(7)

Because of its simplicity, this sort of regression is often applied to images under certain conditions, such as guided filter [26] and chroma from luma (CfL) prediction in AV1 [27].

## **III. OUR CODING METHOD**

The lightning-fast dual-layer lossless coding for Radiance HDRIs is illustrated at the bottom of Fig. 2. We can see that the difference between the basic procedure at the top of Fig. 2 and the one at the bottom of Fig. 2 is only in the enhancement layer.



← ----- Encoder Side ------ Decoder Side ------

Fig. 2. Flows of dual-layer lossless coding: (top) basic procedure and (bottom) our procedure.

#### A. Incorporating RGBE Converter

Our coding incorporates the RGBE converter and the inverse in (1)-(3) into the forward/inverse integer converters at the upper line of the basic procedure. Direct use of the mantissa and exponent reduces the dynamic range of the information handled in the enhancement layer and may increase compression efficiency. However, since the residual energy between the original mantissa M and the encoded-decoded SDRI Sis rather high if S is not to be modified any more, the compression efficiency will not be as high as expected. Here, existing codecs work well when the residuals are smooth and close to the color gray.

#### B. Simple Linear Regressive Mantissa Estimator

We developed SLRME with the goal of making the residuals smooth and gray ones for good coding. Here, SLRME estimates the mantissa from the encoded-decoded SDRI at a low computational cost. Since the mantissa has discontinuities between regions with different Es and simple linear regression works well in the narrowest-possible area, SLRME uses simple linear regression to estimate M in each region with the same E. Also, since irreversible degradation of S in the base layer may adversely affect coding performance, the method slightly restores S at the expense of a small computation; specifically, it applies a Gaussian filter (GF) as a preprocessing to S.<sup>2</sup> Consequently, it makes use of the estimated mantissa  $M^*$ , which is modeled as a simple linear regression of S, as follows:

$$M^{\star}(q) = \operatorname{round}(a_E \cdot S^{\star}(q) + b_E)_{[0,255]}, \tag{8}$$

where q means the index determined for each E,  $S^*$  is the S restored with the GF, and round $(\cdot)_{[0,255]}$  denotes a rounding operation to  $[0, 255] \in \mathbb{N}$ . In accordance with (6) and (7),  $a_E$  and  $b_E$  are uniquely determined, i.e., determined without requiring iterative optimization and learning, in each region with the same E, as follows:

$$a_E = \frac{\mathcal{N}_E \cdot \sum_q \left( S^\star(q) \cdot M(q) \right) - \sum_q S^\star(q) \cdot \sum_q M(q)}{\mathcal{N}_E \cdot \sum_q \left( S^\star(q) \right)^2 - (\sum_q S^\star(q))^2},\tag{9}$$

$$b_E = \frac{\sum_q M(q) - a_E \cdot \sum_q S^*(q)}{\mathcal{N}_E},\tag{10}$$

where  $\mathcal{N}_E$  is the total number of q. As a result, it generates residuals, which are clearly smoother and closer to gray than those produced by Yang et al.'s method [25], as shown in Fig. 3. In particular, Yang et al.'s method could not estimate the mantissa in *ICICS* at all.

# C. Influence on Coding Efficiency by Parameters

To provide both HDRIs and SDRIs, our dual-layer lossless coding transmits the SDRI, the residuals between M and  $M^*$ , and the parameters  $(a_E, b_E)$  to the decoder. Each of  $(a_E, b_E)$  has only a 32-bit value and in the experiments, there were at most 23 such parameters, making them of negligible impact on coding performance. It is also computationally inexpensive, as the decoder does not have to recompute the parameters.

<sup>&</sup>lt;sup>2</sup>Any restoration technique can be employed if its cost is low.




Fig. 3. Differences between mantissas (when Q = 85): (left) part of C23 in [28], (right) part of *ICICS* in [29], (1st rows) E, S, M', and  $M^*$ , and (2nd rows) M, M - S, M - M', and  $M - M^*$ , where E has been pseudo-colored and M' is the mantissa estimated by Yang et al.'s method [25].

 TABLE I

 EXPERIMENTAL BITRATES [BPP], AVERAGE BITRATES [BPP], AND

 AVERAGE ENCODER IMPLEMENTATION TIMES [SEC] (WHEN Q = 85).

Images	Yoshida+	Yang+	Prop.	
[28], [29]	[24]	[25]	w/o SLRME	with SLRME
C05	18.56	17.41	18.47	17.36
C14	11.49	11.02	11.02	10.72
C23	15.86	15.75	16.51	15.14
C32	13.30	12.50	12.73	12.22
Avg. of 42	14.81	14.04	14.55	13.82
Avg. Time	104.28	18.93	0.90	<u>1.08</u>
WalkingGirl	12.92	13.57	13.65	12.62
WalkingOnSnow	11.06	10.90	11.11	10.60
ICICS	17.60	17.56	17.59	16.40
UBC	12.54	13.19	13.29	12.33
Avg. of 4	13.53	13.81	13.91	12.99
Avg. Time	99.49	8.55	0.91	1.10

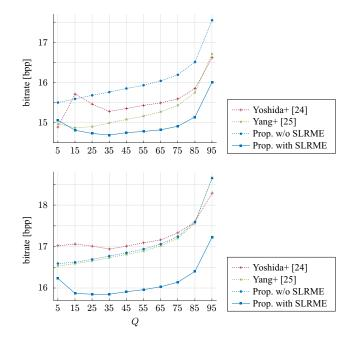


Fig. 4. Relationships between Q and bitrate: (top) C23 and (bottom) ICICS.

# IV. EXPERIMENTS ON DUAL-LAYER LOSSLESS CODING

In the experiment, we compared our coding (with/without the SLRME) with two existing dual-layer lossless codings for HDRIs: Yoshida et al.'s method [24] and Yang et al.'s method [25]. Since we were interested in lossless coding, we excluded from consideration methods that are irreversible. We used  $1920 \times 1080$  full-color Radiance HDRIs from the HDR-Eye dataset [28] and DML-HDR dataset [29] and measured the performance on MATLAB (2021b) running on an Intel Core i9-11900K CPU. We used Reinhard et al.'s method [30] for the TMO, Huo et al.'s method [31] for the ITMO,<sup>3</sup> JPEG for the base layer coder (Encoder/Decoder 1 in Fig. 2), and JPEG 2000 lossless mode for the enhancement layer coder (Encoder/Decoder 2 and 3 in Fig. 2).<sup>4</sup> While the selection of methods somewhat affects coding performance, the above methods are representative. We adjusted the residuals to be positive values, as JPEG 2000 does not allow negative input signals, and transmitted the adjusted parameter as extra information. Finally, all parameters that were transmitted as extra information were considered not to affect the bitrate calculation as the amount of extra information was negligible.

Table I shows examples of bitrates [bits per pixel (bpp)], average bitrates [bpp], and average encoder implementation times [seconds (sec)] of lossless coding for HDRIs with a JPEG quality factor of Q = 85. Figure 4 shows the relationships between Q and bitrate in C23 in [28] and *ICICS* in [29] as representative examples. Our coding with the SLRME reduced the average bitrate by approximately 5.02 % relative to the coding without the SLRME and did so at only a small increase in computational cost. Moreover, it reduced the average bitrate by approximately 1.57–6.68 %, while significantly reducing the average encoder implementation time by approximately 87.13–98.96 % compared with the existing methods. These results show that SLRME can achieved an excellent level of performance.

# V. CONCLUSIONS

We proposed a lightning-fast dual-layer lossless coding for Radiance HDRIs. To efficiently suppress the dynamic range of residuals between the HDRI and SDRI in the enhancement layer, our coding directly uses the mantissa and exponent information from the format. To further reduce the residual energy at a low computational cost, we devised the SLRME for the encoded-decoded SDRI. Experimental results demonstrated that our coding outperformed existing methods in terms of bitrate, while significantly reducing the encoder implementation time.

<sup>&</sup>lt;sup>3</sup>Only Yang et al.'s method used the ITMO.

<sup>&</sup>lt;sup>4</sup>JPEG and JPEG 2000 were implemented by 'imwrite.m' in MATLAB.

## REFERENCES

- [1] G. Ward, Graphics Gems II, Morgan Kauffman Publishers Inc., 1991.
- [2] F. Kainz, R. Bogart, and D. Hess, "The OpenEXR image file format," in ACM SIGGRAPH Technical Sketches & Applications, San Diego, CA, Jan. 2003.
- [3] G. K. Wallace, "The JPEG still picture compression standard," *IEEE Trans. Consum. Electron.*, vol. 38, no. 1, pp. xviii–xxxiv, Feb. 1992.
- [4] R. Xu, S. N. Pattanaik, and C. E. Hughes, "High-dynamic-range stillimage encoding in JPEG 2000," *IEEE Comput. Graph. Appl.*, vol. 25, no. 6, pp. 57–64, Nov. 2005.
- [5] A. Motra and H. Thoma, "An adaptive LogLuv transform for high dynamic range video compression," in *Proc. ICIP*, Hong Kong, Sep. 2010, pp. 2061–2064.
- [6] J.-U. Garbas and H. Thoma, "Temporally coherent luminance-to-luma mapping for high dynamic range video coding with H.264/AVC," in *Proc. ICASSP*, Prague, Czech Republic, May 2011, pp. 829–832.
- [7] A. Skodras, C. Christopoulos, and T. Ebrahimi, "The JPEG 2000 still image compression standard," *IEEE Signal Process. Mag.*, vol. 18, no. 5, pp. 36–58, Sep. 2001.
- [8] T. Wiegand, G. J. Sullivan, G. Bjøntegaard, and A. Luthra, "Overview of the H.264/AVC video coding standard," *IEEE Trans. Circuits Syst. Video Technol.*, vol. 13, no. 7, pp. 560–576, July 2003.
- [9] E. François, C. Fogg, Y. He, X. Li, A. Luthra, and A. Segall, "High dynamic range and wide color gamut video coding in HEVC: Status and potential future enhancements," *IEEE Trans. Circuit. Syst. Video Technol.*, vol. 26, no. 1, pp. 63–75, Jan. 2016.
- [10] B. Bross, Y.-K. Wang, Y. Ye, S. Liu, J. Chen, G. J. Sullivan, and J.-R. Ohm, "Overview of the Versatile Video Coding (VVC) standard and its applications," *IEEE Trans. Circuit. Syst. Video Technol.*, vol. 31, no. 10, pp. 3736–3764, Oct. 2021.
- [11] J.-H. Lee, Y.-W. Lee, D. Jun, and B.-G. Kim, "Efficient color artifact removal algorithm based on High-Efficiency Video Coding (HEVC) for high-dynamic range video sequences," *IEEE Access*, vol. 8, pp. 64099– 64111, Apr. 2020.
- [12] M. Zhou, X. Wei, S. Kwong, W. Jia, and B. Fang, "Just noticeable distortion-based perceptual rate control in HEVC," *IEEE Trans. Image Process.*, vol. 29, pp. 7603–7614, Jun. 2020.
- [13] M. Zhou, X. Wei, S. Wang, S. Kwong, C.-K. Fong, P. H. W. Wong, and W. Y. F. Yuen, "Global rate-distortion optimization-based rate control for HEVC HDR coding," *IEEE Trans. Circuit. Syst. Video Technol.*, vol. 30, no. 12, pp. 4648–4662, Dec. 2020.
- [14] Y. Liu, N. Sidaty, W. Hamidouche, O. Déforges, and C. Jung, "Visual attention-aware high dynamic range quantization for HEVC video coding," *IEEE Trans. Circuit. Syst. Video Technol.*, vol. 32, no. 7, pp. 4296–4311, Jul. 2022.
- [15] M. Zhou, X. Wei, W. Jia, and S. Kwong, "Joint decision tree and visual feature rate control optimization for VVC UHD coding," *IEEE Trans. Image Process.*, vol. 32, pp. 219–234, Dec. 2022.
- [16] A. Boschetti, N. Adami, R. Leonardi, and M. Okuda, "Flexible and effective high dynamic range image coding," in *Proc. ICIP*, Hong Kong, Sep. 2010, pp. 3145–3148.
- [17] F. Banterle and R. Scopigno, "BoostHDR: A novel backward-compatible method for HDR images," in *Proc. SPIE Appl. Digit. Image Process.* XXXV, San Diego, CA, Oct. 2012, vol. 8499, pp. 1–8.
- [18] Z. Mai, H. Mansour, R. Mantiuk, P. Nasiopoulos, R. Ward, and W. Heidrich, "Optimizing a tone curve for backward-compatible high dynamic range image and video compression," *IEEE Trans. Image Process.*, vol. 20, no. 6, pp. 1558–1571, Jun. 2011.
- [19] O. Watanabe, H. Kobayashi, and H. Kiya, "Two-layer lossless HDR coding using histogram packing technique with backward compatibility to JPEG," *IEICE Trans. Fundamentals*, vol. 101, no. 11, pp. 1823–1831, Nov. 2018.
- [20] Z. Wei, C. Wen, and Z. Li, "Local inverse tone mapping for scalable high dynamic range image coding," *IEEE Trans. Circuit. Syst. Video Technol. Lett.*, vol. 28, no. 2, pp. 550–555, Feb. 2018.
- [21] T. Richter, "On the standardization of the JPEG XT image compression," in *Proc. PCS*, San Jose, CA, Dec. 2013, pp. 37–40.
- [22] A. J. Pinho, "An online preprocessing technique for improving the lossless compression of images with sparse histograms," *IEEE Signal Process. Lett.*, vol. 9, no. 1, pp. 5–7, Jan. 2002.
- [23] M. Iwahashi, T. Yoshida, N. B. Mokhtar, and H. Kiya, "Bit-depth scalable lossless coding for high dynamic range images," *EURASIP* J. Adv. Signal Process., vol. 2015, no. 22, pp. 1–15, Mar. 2015.
- [24] T. Yoshida, M. Iwahashi, and H. Kiya, "Two-layer lossless coding for high dynamic range images based on range compression and adaptive

inverse tone-mapping," *IEICE Trans. Fundamentals*, vol. 101, no. 1, pp. 259–266, Jan. 2018.

- [25] K. Yang, T. Suzuki, and T. Yoshida, "Two-layer lossless coding of HDR images specialized for Radiance format," in *Proc. APSIPA ASC*, Auckland, New Zealand (Virtual), Dec. 2020, pp. 1118–1121.
- [26] K. He, J. Sun, and X. Tang, "Guided image filtering," *IEEE Trans. Pattern Anal. Mach. Intell.*, vol. 35, no. 6, pp. 1397–1409, Jun. 2013.
- [27] L. Trudeau, N. Egge, and D. Barr, "Predicting chroma from luma in AV1," in *Proc. DCC*, Snowbird, UT, Mar. 2018, pp. 374–382.
- [28] H. Nemoto, P. Korshunov, P. Hanhart, and T. Ebrahimi, "Visual attention in LDR and HDR images," in *Proc. VPQM*, Chandler, AZ, Feb. 2015, pp. 1–6.
- [29] A. Banitalebi-Dehkordi, M. A. Hashemi, M. T. Pourazad, and P. Nasiopoulos, "Compression of high dynamic range video using the HEVC and H.264/AVC standards," in *Proc. QSHINE*, Rhodes, Greece, Aug. 2014, pp. 8–12.
- [30] E. Reinhard, M. Stark, P. Shirley, and J. Ferwerda, "Photographic tone reproduction for digital images," *ACM Trans. Graph.*, vol. 21, no. 3, pp. 267–276, Jul. 2002.
- [31] Y. Huo, F. Yang, L. Dong, and V. Brost, "Physiological inverse tone mapping based on retina response," *Vis. Comput.*, vol. 30, no. 5, pp. 507–517, May 2014.