# TOTAL-EFFECT TEST MAY ERRONEOUSLY REJECT SO-CALLED "FULL" OR "COMPLETE" MEDIATION

Tingxuan Han<sup>1</sup>, Luxi Zhang<sup>2</sup>, Xinshu Zhao<sup>2</sup> and Ke Deng<sup>1</sup>

<sup>1</sup> Tsinghua University, <sup>2</sup> University of Macau

Abstract. The procedure for establishing mediation, i.e., determining that an independent variable X affects a dependent variable Y through some mediator M, has been under debate. The classic causal steps require that a "total effect" be significant, now also known as statistically acknowledged. It has been shown that the total-effect test can erroneously reject competitive mediation and is superfluous for establishing complementary mediation. Little is known about the last type, indirect-only mediation, aka "full" or "complete" mediation, in which the indirect (ab) path passes the statistical partition test while the direct-and-remainder (d) path fails. This study 1) provides proof that the total-effect test can erroneously reject indirect-only mediation, including both sub-types, assuming least square estimation (LSE) F-test or Sobel test; 2) provides a simulation to duplicate the mathematical proofs and extend the conclusion to LAD-Z test; 3) provides two real-data examples, one for each sub-type, to illustrate the mathematical conclusion; 4) in view of the mathematical findings, proposes to revisit concepts, theories, and techniques of mediation analysis and other causal dissection analyses, and showcase a more comprehensive alternative, process-and-product analysis (PAPA).

Key words and phrases: Hypothesis testing; indirect-only mediation; mediation analysis; total-effect test.

## 1. Introduction

The procedure to establish mediation, i.e., how an independent variable X affects a dependent variable Y through some mediator M, has been under

debate. The classic causal-steps procedure requires that the total effect (c), i.e., the effect of X on Y without controlling M, be significant, now known as statistically acknowledged (Baron and Kenny, 1986). It has been shown that the total-effect test can erroneously reject competitive mediation and is superfluous for establishing complementary mediation (Jiang et al., 2021; Hayes, 2009; Zhao et al., 2010). Little is known about the third and the last type, the indirect-only mediation, in which the indirect (ab) path passes the statistical test while the direct-and-remainder (d) path fails.

Roughly equivalent to "full mediation" aka "complete mediation" in the classic quasi-typology of full, partial, and no mediation, indirect-only mediation is believed to be the strongest form of mediation (Baron and Kenny, 1986; Hayes, 2022, p. 126). While a revised procedure of causal steps (Kenny et al., 1998; Kenny, 2008, 2021) allows researchers to "suspend" or "relax" the total-effect test when suppression, aka inconsistent or competitive mediation, is suspected, full (indirect-only) mediation and partial (complementary) mediation do not qualify for the relief. As of today, the total-effect test and, most importantly, the underlying conception of "mediation" and "effect" remain at the core of the criteria for establishing mediation across disciplines and languages (e.g. Kenny (2021); Mathieu and Taylor (2006); Rose et al. (2004); Wen et al. (2004); Wen et al. (2005); Wen and Ye (2014); Wen et al. (2022)). Section 2 below provides a brief review of the debate over the total-effect test.

This study is assigned several tasks. 1a) Provide a mathematical proof that the total-effect test can erroneously reject indirect-only mediation, including both sub-types, assuming least square estimation (LSE) and F-test. 1b) Provide derivation to show that the same results can be obtained assuming Sobel test. 2) Provide a simulation to duplicate the mathematical proofs and extend the conclusion to LAD-Z test. 3) Provide two real-data exam-

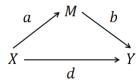


Figure 1: Mediation model proposed by Baron and Kenny (1986).

ples, one for each sub-type of the indirect-only mediation, to illustrate the mathematical proof and the simulation outcomes. 4a) In light of the mathematical findings, propose revisions to the concepts, theories, and techniques of mediation analysis and other causal dissection analyses. 4b) Introduce the principles of a more comprehensive, i.e., more encompassing and more informative, alternative, process-and-product analysis (PAPA).

## 2. Debate on Total-Effect Test for Establishing Mediation

Mediation model suggests a causal chain where an independent variable X affects a dependent variable Y through a third variable M, known as a *mediator*. In a classic work that influenced generations of researchers, Baron and Kenny (1986) defines mediation as a linear regression model:

$$M = i_M + aX + \varepsilon_M, \tag{2.1}$$

$$Y = i_Y + bM + dX + \varepsilon_Y, \tag{2.2}$$

where the errors are assumed to follow independent normal distributions:

$$\varepsilon_M \sim N(0, \sigma_M^2), \quad \varepsilon_Y \sim N(0, \sigma_Y^2).$$

As shown in Figure 1, the model involves two paths: 1) the indirect path " $X \to M \to Y$ " indicates the mediated effect of X on Y via mediator M, which equals to  $a \times b$ , and 2) the so-called direct path " $X \to Y \mid M$ " indicates

the direct-and-remainder effect of X on Y while M is controlled, represented by d. Reorganizing models (2.1) and (2.2), we have:

$$Y = i_V^* + cX + \varepsilon_V^*, \tag{2.3}$$

where  $i_Y^* = i_Y + bi_M$ ,  $\varepsilon_Y^* = \varepsilon_Y + b\varepsilon_M$ , and  $c = a \times b + d$  represents the total effect of X on Y.

A formal typology has been established that features three types of mediation (Zhao et al., 2010, 2011): (1) Complementary mediation, where mediated effect and direct effect both pass the statistical partition tests and bear the same sign, i.e.,  $a \times b \times d > 0$ ; (2) Competitive mediation, where mediated effect and direct effect both pass the tests and bear opposite signs, i.e.,  $a \times b \times d < 0$ ; and (3) Indirect-only mediation, where mediated effect passes the test while direct effect fails, i.e.,  $a \times b \neq 0$  but d = 0.

Almost all experts accept and adopt the above definition of mediation, namely a statistically acknowledged  $a \times b$ . The "causal-steps" procedure, however, adds another test, a statistically significant total effect,  $c = a \times b + d$ . This "total-effect test" is necessary because, according to this dominant doctrine, c represents the effect to be mediated; a statistically non-significant c indicates there is nothing to mediate hence no mediation is possible. Therefore, in the causal-steps procedure, if c fails to pass the statistical test, the mediation hypothesis is declared a failure and further analysis is stopped.

Although the causal-steps doctrine dominated mediation analysis across disciplines, whether and under what conditions the total-effect test should be required became a subject of discussion and debate. The opinions may be organized into three groups.

1) Complete acceptance: The seminal Baron and Kenny (1986) requires the total-effect test as the first bar to pass and allows no exception for establishing mediation of any type. The procedure and the total-effect test as the first criterion have been recommended time and again by mediation experts across disciplines (e.g., Judd and Kenny (1981b); Mathieu and Taylor (2006); Rose et al. (2004)). As we write, the total-effect test, and more importantly the underlying conception of "mediation" and "effect," remain part of the standard guidelines for establishing mediation across disciplines and languages (e.g. Kenny (2021); Mathieu and Taylor (2006); Rose et al. (2004) Wen et al. (2004, 2005); Wen and Ye (2014); Wen et al. (2022)).

2) Conditional Suspension. Even before Baron and Kenny (1986), statisticians had recognized "suppression", aka "inconsistent models", "confounding", and, more recently, "competition", where the mediated path  $a \times b$  and the direct-and-remainder path d have the opposite signs (Breslow et al., 1980; Davis, 1985; Judd and Kenny, 1981a; Lord et al., 1968; McFatter, 1979; Velicer, 1978). The subject came up more often after Baron and Kenny (1986), as shown in numerous studies discussing it (Cliff and Earleywine, 1994; Cohen et al., 2013; Conger, 1974; Collins et al., 1998; Hamilton, 1987; Hayes, 2009; Horst et al., 1941; Kenny et al., 1998; Kenny, 2021; MacKinnon et al., 2000; Rucker et al., 2011; Sharpe and Roberts, 1997; Shrout and Bolger, 2002; Tzelgov and Henik, 1991; Zhao et al., 2010).

It was Collins et al. (1998) who proposed suspending the total-effect test for inconsistent mediation. Only a special type of the "inconsistent" models – those with dichotomous variables – would qualify for the relief. Other authors, at about the same time or shortly after, suggested suspending or dropping the total-effect test when there is a priori belief of suppression (Kenny et al., 1998; Kenny, 2021; MacKinnon, 2000; MacKinnon et al., 2000, 2002; Shrout and Bolger, 2002). Shrout and Bolger (2002, p. 438) also added a type, by proposing to relax the total-effect test for distal processes and expectedly small effect sizes.

These authors often stressed the importance of retaining the total-effect test for all other types of mediation. Shrout and Bolger (2002, p. 430), for example, argued that the total-effect test has conceptual usefulness, because "clearly, (researchers) need to first establish that the effect exists".

3) Complete repeal: Hayes (2009, p. 414) pointed out that suppression is a regular occurrence and recommended "researchers not require a significant total effect". Zhao et al. (2010, p. 199) re-conceptualized "suppression" as "competitive mediation", and presented a real-data example in which the competition caused a non-significant c even though the mediated path was strong. They hence concluded "There need not be a significant zero-order effect of X on  $Y, \ldots$ , to establish mediation". Rucker et al. (2011, p. 18) agreed, concluding that "focusing on the significance of the  $X \to Y$  relationship before or after examining a mediator might be unnecessarily restrictive".

The discussions and debates, however, were conducted mostly on conceptual and philosophical levels without mathematically rigorous evidence. In fact, the subjects under discussion were not formulated as mathematical problems until recently.

Zhao et al. (2010) and Zhao et al. (2011) replaced the traditional onedimension conception of mediation with the two-dimension framework, which allowed the authors to replace the dominant full-partial-no quasi-typology with the five-type typology. Through the prism of the new typology, and armed with the new vernaculars, the authors observed that the total-effect test may 1) be superfluous for establishing complementary mediation 2) erroneously reject competitive mediation, and 3) erroneously reject indirect-only mediation.

Although not backed by rigorous proof or systematic evidence other than the one real-data example (Zhao et al., 2010), the three observations fostered three questions: Does the total-effect test help, harm, or neither for establishing each of the three types, i.e., complementary, competitive, or indirect-only mediation?

Jiang et al. (2021) turned one observation, that the total-effect test is superfluous, into a mathematical conjecture, and produced a proof for the conjecture. They did so after transforming the task into a series of mathematical problems, which is to verify the geometry of rejection regions of hypothesis tests for a, b, d and c. Employing theoretical analyses, mathematical proofs, Monte Carlo simulation, and real-data examples, Jiang et al. (2021) demonstrated that the total-effect test is indeed superfluous for establishing complementary mediation when the paths are estimated by the least square estimators and tested by F- or Sobel test.

We are to extend the advancement to the other two types. The geometric analysis developed by Jiang et al. (2021) potentially can be applied to build a mathematical framework for analyzing mediation of all types. The potential, however, has yet to be realized. This study is to fill the gap. Section 3 reviews the key elements of the geometric analysis, and extends the analysis to establishing complementary mediation under the LSE-Sobel frameworks. Sections 4 and 5 utilize the geometric approach to analyze indirect-only and competitive mediation under LSE-F and LSE-Sobel frameworks. The results are validated numerically in Section 6 via simulation. Section 7 applies the main results to two real-data examples. Section 8 summarizes and discusses the main findings.

## 3. A Geometric Perspective to Study the Total-Effect Test

## 3.1 Geometric Representation of Criteria for Establishing Mediation

In data analysis, researchers use hypothesis tests to determine whether the direct, indirect, and total effects each pass the partition threshold (Kenny et al., 1998; Zhao et al., 2010). Denoting the rejection regions of appropriate hypothesis tests with significance level  $\alpha$  as  $\mathcal{R}_{a\times b}(\alpha)$ ,  $\mathcal{R}_d(\alpha)$ , and  $\mathcal{R}_c(\alpha)$ , and using estimators  $(\hat{a}, \hat{b}, \hat{d}, \hat{c})$ , we can claim a statistically significant causal effect based on the sign of its estimator. For example, a positive direct causal effect is claimed when  $\hat{d} > 0$  and the observed data fall within  $\mathcal{R}_d(\alpha)$ . Similar definitions apply to the total and indirect effects.

The process-and-product approach (PAPA) defines three types of mediation, namely complementary  $(C_+)$ , indirect-only  $(C_0)$ , and competitive  $(C_-)$ , at a given significance level  $\alpha$  (Jiang et al., 2021; Liu et al., 2023; Zhao et al., 2010, 2011). The causal steps approach, however, requires also a statistically significant total effect (c) to claim any type of mediation (Baron and Kenny, 1986). The two sets of requirements together would imply the following:

$$C_+: \mathcal{D} \in \mathcal{R}_{a \times b}(\alpha) \cap \mathcal{R}_d(\alpha) \cap \mathcal{R}_c(\alpha) \text{ and } \hat{a} \times \hat{b} \times \hat{d} > 0;$$
 (3.4)

$$C_0: \mathcal{D} \in \mathcal{R}_{a \times b}(\alpha) \cap \bar{\mathcal{R}}_d(\alpha) \cap \mathcal{R}_c(\alpha);$$
 (3.5)

$$C_-: \mathcal{D} \in \mathcal{R}_{a \times b}(\alpha) \cap \mathcal{R}_d(\alpha) \cap \mathcal{R}_c(\alpha) \text{ and } \hat{a} \times \hat{b} \times \hat{d} < 0;$$
 (3.6)

where  $\mathcal{D}$  represents the observed data,  $\bar{\mathcal{R}}$  stands for the complementary set of a rejection region  $\mathcal{R}$ . If the total-effect test fails, the mediation fails to validate. However, the PAPA analysts propose alternative criteria without

considering the total effect c:

$$C_+^*: \mathcal{D} \in \mathcal{R}_{a \times b}(\alpha) \cap \mathcal{R}_d(\alpha) \text{ and } \hat{a} \times \hat{b} \times \hat{d} > 0;$$
 (3.7)

$$C_0^*: \mathcal{D} \in \mathcal{R}_{a \times b}(\alpha) \cap \bar{\mathcal{R}}_d(\alpha);$$
 (3.8)

$$C_{-}^{*}: \mathcal{D} \in \mathcal{R}_{a \times b}(\alpha) \cap \mathcal{R}_{d}(\alpha) \text{ and } \hat{a} \times \hat{b} \times \hat{d} < 0.$$
 (3.9)

Therefore, the need for the total-effect test in establishing mediation can be rationalized by examining the geometric relationships of the corresponding rejection regions. Specifically, if we demonstrate that

$$\mathcal{R}_{a \times b}(\alpha) \cap \mathcal{R}_d(\alpha) \cap \bar{\mathcal{R}}_c(\alpha) = 0 \text{ whenever } \hat{a} \times \hat{b} \times \hat{d} > 0,$$
 (3.10)

we establish  $C_+ \Leftrightarrow C_+^*$ , indicating that the total-effect test is unnecessary for complementary mediation. Similarly, if we show that

$$\mathcal{R}_{a \times b}(\alpha) \cap \bar{\mathcal{R}}_d(\alpha) \cap \bar{\mathcal{R}}_c(\alpha) \neq \emptyset, \tag{3.11}$$

we have  $C_0 \Leftrightarrow C_0^*$ , suggesting that the total effect test may lead to misleading results and erroneously reject indirect-only mediation when we consider criterion  $C_0^*$  to be more appropriate. Likewise, if we demonstrate that

$$\mathcal{R}_{a \times b}(\alpha) \cap \mathcal{R}_d(\alpha) \cap \bar{\mathcal{R}}_c(\alpha) \neq \emptyset$$
 whenever  $\hat{a} \times \hat{b} \times \hat{d} < 0$ , (3.12)

we have  $C_{-} \Leftrightarrow C_{-}^{*}$ , implying that the total effect test may incorrectly reject competitive mediation. In the following sections, we will provide a detailed implementation of the above geometric analysis.

## 3.2 Estimating and Testing Mediation Effects

The LSE-F framework proposed by Judd and Kenny (1981b) estimates the parameters (a, b, d, c) using least squares estimators (LSEs) and tests their

significance using F-tests. The following equations define the LSEs:

$$(\hat{i}_{M}, \hat{a}, \hat{i}_{Y}, \hat{b}, \hat{d}) = (\mathbf{M}^{T} \mathcal{D}_{1,X} (\mathcal{D}_{1,X}^{T} \mathcal{D}_{1,X})^{-1}, \mathbf{Y}^{T} \mathcal{D}_{1,M,X} (\mathcal{D}_{1,M,X}^{T} \mathcal{D}_{1,M,X})^{-1}),$$

$$\hat{c} = \hat{a} \times \hat{b} + \hat{d},$$

where  $\mathcal{D}_{1,X}=(\mathbf{1},\boldsymbol{X})$  and  $\mathcal{D}_{1,M,X}=(\mathbf{1},\boldsymbol{M},\boldsymbol{X})$  are data matrices with or without the mediator, respectively. The rejection regions for the F-tests on (a, b, d, c) with significance level  $\alpha$  are defined as follows:

$$\mathcal{R}_{a}(\alpha) = \left\{ \frac{||M_{1,X} - M_{1}||/(2-1)}{||M - M_{1,X}||/(n-2)} > \lambda_{1,n-2}(\alpha) \right\},$$
(3.13)

$$\mathcal{R}_{b}(\alpha) = \left\{ \frac{||\mathbf{Y}_{1,M,X} - \mathbf{Y}_{1,X}||/(3-2)}{||\mathbf{Y} - \mathbf{Y}_{1,M,X}||/(n-3)} > \lambda_{1,n-3}(\alpha) \right\},$$

$$\mathcal{R}_{d}(\alpha) = \left\{ \frac{||\mathbf{Y}_{1,M,X} - \mathbf{Y}_{1,M}||/(3-2)}{||\mathbf{Y} - \mathbf{Y}_{1,M,X}||/(n-3)} > \lambda_{1,n-3}(\alpha) \right\},$$
(3.14)

$$\mathcal{R}_d(\alpha) = \left\{ \frac{||\mathbf{Y}_{1,M,X} - \mathbf{Y}_{1,M}||/(3-2)}{||\mathbf{Y} - \mathbf{Y}_{1,M,X}||/(n-3)} > \lambda_{1,n-3}(\alpha) \right\},$$
(3.15)

$$\mathcal{R}_{c}(\alpha) = \left\{ \frac{||Y_{1,X} - Y_{1}||/(2-1)}{||Y - Y_{1,X}||/(n-2)} > \lambda_{1,n-2}(\alpha) \right\},$$
(3.16)

where  $\boldsymbol{Y}=(Y_1,\ldots,Y_n)^T,\;\boldsymbol{Y_X}$  represents the projection of  $\boldsymbol{Y}$  onto the linear space spanned by X, and  $\lambda_{t,s}(\alpha)$  is the  $\alpha$ -quantile of F-distribution with degrees of freedom (t,s). Additionally, to claim the significance of the indirect effect  $a \times b$ , we reject the hypothesis test when both a and b are rejected, i.e.,  $\mathcal{R}_{a\times b}(\alpha)$  is replaced with  $\mathcal{R}_a(\alpha)\cap\mathcal{R}_b(\alpha)$ .

Alternatively, Baron and Kenny (1986) suggested the LSE-Sobel framework, which is similar to the LSE-F framework but uses the Sobel test to examine the indirect effect  $a \times b$ . The test statistic S is defined as:

$$S = \frac{\hat{a}\hat{b}}{\left(\hat{a}^2 \text{Var}(\hat{b}) + \hat{b}^2 \text{Var}(\hat{a})\right)^{1/2}}.$$
(3.17)

Under the null hypothesis of  $a \times b = 0$ , S asymptotically follows a standard normal distribution. The rejection region for the Sobel test is given by:

$$\mathcal{R}_{a \times b}(\alpha) = \left\{ |S| > z_{\alpha/2} \right\},\tag{3.18}$$

where  $z_{\alpha}$  represents the  $\alpha$ -quantile of standard normal distribution. The LSE-Sobel framework provides a direct inference of the indirect effect  $a \times b$  using a single test, but is limited by not being an exact test as the exact distribution of the test statistic S depends on the values of a and b.

The LSE-based frameworks assume normal distribution for the noise terms  $\varepsilon_M$  and  $\varepsilon_Y$ . In case of non-normality, an alternative is the LAD-Z framework (Pollard, 1991). It uses the test statistic  $z = |\check{\beta}|/sd(\check{\beta})$  compared to the standard normal distribution. Here,  $\check{\beta}$  is the least absolute deviance (LAD) estimator of  $\beta$  for  $\beta \in \{a, b, d, c\}$ , and  $sd(\check{\beta})$  is the estimated standard deviation of  $\check{\beta}$ .

## 3.3 Transforming the Observed Data for Simpler Representation

The LSE estimators  $(\hat{a}, \hat{b}, \hat{d}, \hat{c})$  and the corresponding rejection regions in the LSE-F and LSE-Sobel frameworks involve complex components. However, we have discovered a simpler mathematical formulation by properly transforming the original data matrix, inspired by Jiang et al. (2021).

Lemma 1 in Jiang et al. (2021) demonstrated that the LSE estimators  $(\hat{a}, \hat{b}, \hat{d}, \hat{c})$  and the rejection regions for F-tests are invariant to scale and orthogonal transformations of the observed data. The following lemma extends the original lemma in Jiang et al. (2021) by including the invariance of the Sobel test for  $a \times b$ , and its proof can be found in Section 1 (S1) of the Supplementary Material.

**Lemma 1.** Consider the regression model in Eq. (2.1)-(2.3) with data matrix  $\mathcal{D} = (\mathbf{1}, \mathbf{M}, \mathbf{X}, \mathbf{Y})$ . Let  $\tilde{\mathcal{D}} = \gamma \Gamma \mathcal{D}$  be the transformed data matrix under scale and orthogonal transformations, where  $\gamma > 0$ ,  $\Gamma$  orthogonal matrix. In the transformed problem, the LSE  $\tilde{\beta}$  and rejection regions  $\tilde{\mathcal{R}}_{\beta}(\alpha)$  for the F and Sobel test  $(\beta \in a, b, d, c, a \times b)$  remain the same as the original problem.

The above lemma suggests that we can transform the original data matrix to obtain simpler rejection regions. As highlighted by Jiang et al. (2021), for a classic mediation model with the data matrix  $\mathcal{D}$  with rank( $\mathcal{D}$ ) = 4, there always exists an  $n \times n$  real orthogonal matrix  $\Gamma$  and a global scale parameter  $\gamma > 0$  s.t. the transformed data matrix  $\tilde{\mathcal{D}} = (\tilde{\mathbf{1}}, \tilde{\mathbf{M}}, \tilde{\mathbf{X}}, \tilde{\mathbf{Y}})$  satisfies  $\tilde{\mathbf{1}} = (1, 0, \dots, 0)^T$ ,  $\tilde{\mathbf{X}} = (x_1, x_2, 0, \dots, 0)^T$ ,  $\tilde{\mathbf{M}} = (m_1, m_2, m_3, 0, \dots, 0)^T$ ,  $\tilde{\mathbf{Y}} = (y_1, y_2, y_3, y_4, 0, \dots, 0)^T$  with  $x_2 > 0$ ,  $m_3 > 0$  and  $y_4 > 0$ .

Apparently, the transformed data  $\tilde{\mathcal{D}}$  simplifies the LSE estimators and rejection regions. The following lemma summarizes the results, including the explicit form of  $\mathcal{R}_{a\times b}$ , which was not provided in Jiang et al. (2021).

**Lemma 2.** If  $rank(\tilde{D}) = 4$ , we obtain simple expressions for the LSE estimators and rejection regions of the causal effects of interest:

$$\hat{a} = \frac{m_2}{x_2}, \quad \hat{b} = \frac{y_3}{m_3}, \quad \hat{c} = \frac{y_2}{x_2}, \quad \hat{d} = \frac{m_3 y_2 - m_2 y_3}{x_2 m_3};$$
 (3.19)

$$\mathcal{R}_a(\alpha) = \{r > r_{n,\alpha}\}, \tag{3.20}$$

$$\mathcal{R}_b(\alpha) = \{p > p_{n,\alpha}\}, \tag{3.21}$$

$$\mathcal{R}_c(\alpha) = \left\{ q > r_{n,\alpha} (p^2 + 1)^{1/2} \right\},$$
 (3.22)

$$\mathcal{R}_{d}(\alpha) = \begin{cases} \left\{ |q - rp| > p_{n,\alpha} (r^{2} + 1)^{1/2} \right\} & \text{if } \hat{a}\hat{b}\hat{c} \geq 0, \\ \left\{ |q + rp| > p_{n,\alpha} (r^{2} + 1)^{1/2} \right\} & \text{if } \hat{a}\hat{b}\hat{c} < 0, \end{cases}$$
(3.23)

$$\mathcal{R}_{a \times b}(\alpha) = \left\{ \frac{1}{(n-2)r^2} + \frac{1}{(n-3)p^2} < \frac{1}{z_{\alpha/2}^2} \right\}; \tag{3.24}$$

where  $r = |m_2|/m_3$ ,  $p = |y_3|/y_4$ ,  $q = |y_2|/y_4$ ,  $r_{n,\alpha} = [\lambda_{1,n-2}(\alpha)/(n-2)]^{1/2}$ , and  $p_{n,\alpha} = [\lambda_{1,n-3}(\alpha)/(n-3)]^{1/2}$ , with  $\lambda_{t,s}(\alpha)$  and  $z_{\alpha/2}$  defined previously.

## 3.4 Total-Effect Test is Superfluous for Complementary Mediation

Using the simplified formulas in Lemma 2, Jiang et al. (2021) showed that  $\mathcal{R}_a(\alpha) \cap \mathcal{R}_b(\alpha) \cap \mathcal{R}_d(\alpha) \subseteq \mathcal{R}_c(\alpha)$  whenever  $\hat{a} \times \hat{b} \times \hat{d} > 0$  under mild conditions.

This implies that total-effect test is superfluous for establishing complementary mediation under the LSE-F framework. Additionally, they showed that the total-effect test is also unnecessary asymptotically under the LSE-Sobel framework. However, their analysis within the LSE-Sobel framework lacks a geometric perspective, and can be enhanced by the following theorem, with the proof detailed in Section 1 (S1) of the Supplementary Material.

**Theorem 1.** Suppose that we rely on the LSE-Sobel framework to establish mediation. If  $rank(\mathcal{D}) = 4$ , as sample size  $n \to \infty$ , for all  $\alpha \in (0,1)$ ,

$$P\left(\mathcal{D} \in \mathcal{R}_{a \times b}(\alpha) \cap \mathcal{R}_{d}(\alpha) \cap \bar{\mathcal{R}}_{c}(\alpha)\right) \to 0 \text{ for } \hat{a} \times \hat{b} \times \hat{d} > 0.$$

Theorem 1 implies that as the sample size  $n \to \infty$ ,  $\mathcal{R}_{a \times b}(\alpha) \cap \mathcal{R}_d(\alpha) \subseteq \mathcal{R}_c(\alpha)$  holds asymptotically. This provides an alternative perspective supporting the argument that the total-effect test is superfluous for testing complementary mediation under the LSE-Sobel framework.

## 4. Total-Effect Test can Erroneously Reject Indirect-Only Mediation

Jiang et al. (2021) mentioned that the total-effect test can be misleading when testing indirect-only mediation under the LSE-F framework. However, no technical proof was provided to support the observation, and the observation does not cover the LSE-Sobel framework. In this section, we will fill these gaps through explicit theoretical analysis that shows the potentially misleading nature of the total-effect test for establishing indirect-only mediation.

To show that the total-effect test may erroneously reject indirect-only mediation under the LSE-F framework, we need to verify condition (3.11):

$$\mathcal{R}_a(\alpha) \cap \mathcal{R}_b(\alpha) \cap \bar{\mathcal{R}}_d(\alpha) \cap \bar{\mathcal{R}}_c(\alpha) \neq \emptyset$$
, for all  $\alpha \in (0,1)$ .

This condition can be equivalently expressed as:

$$\mathcal{R}_a(\alpha \mid r) \cap \mathcal{R}_b(\alpha \mid r) \cap \bar{\mathcal{R}}_d(\alpha \mid r) \cap \bar{\mathcal{R}}_c(\alpha \mid r) \neq \emptyset \text{ for some } r > 0,$$
 (4.25)

where  $\mathcal{R}_{\beta}(\alpha|r)$  represents the intersection of  $\mathcal{R}_{\beta}(\alpha)$  and the p-q plane  $\mathcal{P}_r$  for  $\beta \in \{a, b, d, c\}$ . Since  $\mathcal{R}_a(\alpha \mid r) = \mathcal{P}_r \cap \{r > r_{n,\alpha}\} = \emptyset$  for  $0 < r \le r_{n,\alpha}$ , we will focus on  $r > r_{n,\alpha}$ . We verify the argument by considering two sub-types of indirect-only mediation separately: the case where  $\hat{a}\hat{b}\hat{d} > 0$ , representing directionally complementary mediation, and the case where  $\hat{a}\hat{b}\hat{d} < 0$ , representing directionally competitive mediation.

In the case where  $\hat{a}\hat{b}\hat{d} > 0$ , we can observe the following relationships. Corollary 1 in Jiang et al. (2021) implies that  $\hat{a}\hat{b}\hat{c} > 0$  and q > rp. Thus, we have  $\bar{\mathcal{R}}_d(\alpha \mid r) = \{rp < q \leq rp + p_{n,\alpha}(r^2 + 1)^{1/2}\}$ . Additionally,  $\mathcal{R}_b(\alpha \mid r) = \{p > p_{n,\alpha}\}$ , and  $\bar{\mathcal{R}}_c(\alpha \mid r) = \{0 \leq q \leq r_{n,\alpha}(p^2 + 1)^{1/2}, p \geq 0\}$ . The geometry of these regions is depicted in Figure 2. According to Theorem 1 in Jiang et al. (2021), we have  $r_{n,\alpha}(p^2 + 1)^{1/2} < rp + p_{n,\alpha}(r^2 + 1)^{1/2}$  for  $r > r_{n,\alpha}$ . Therefore, the intersection  $\mathcal{R}_a(\alpha \mid r) \cap \mathcal{R}_b(\alpha \mid r) \cap \bar{\mathcal{R}}_d(\alpha \mid r) \cap \bar{\mathcal{R}}_c(\alpha \mid r)$  is

$$\left\{ rp < q \le r_{n,\alpha}(p^2+1)^{1/2}, p_{n,\alpha} < p < r_{n,\alpha}/(r^2-r_{n,\alpha}^2)^{1/2} \right\},$$

which can be verified to be not empty for  $r_{n,\alpha} < r < r_{n,\alpha} (1+1/p_{n,\alpha}^2)^{1/2}$ . Figure 2 (D) provides a graphical demonstration of this intersection.

In the case where  $\hat{a}\hat{b}\hat{d} < 0$ , the sign of  $\hat{a}\hat{b}\hat{c}$  is indeterminate. The regions  $\mathcal{R}_a(\alpha \mid r)$ ,  $\mathcal{R}_b(\alpha \mid r)$ , and  $\bar{\mathcal{R}}_c(\alpha \mid r)$  remain the same as in the case where  $\hat{a}\hat{b}\hat{d} > 0$ . The only difference lies in the region  $\bar{\mathcal{R}}_d(\alpha \mid r)$ . The following lemma helps define  $\mathcal{R}_d(\alpha \mid r)$  when  $\hat{a}\hat{b}\hat{c} \geq 0$ .

**Lemma 3.** If  $\hat{a}\hat{b}\hat{d} < 0$  and  $\hat{a}\hat{b}\hat{c} \ge 0$ , we have q < rp, and thus,  $\mathcal{R}_d(\alpha) = \{q < rp - p_{n,\alpha}(r^2 + 1)^{1/2}, p \ge 0\}$ .

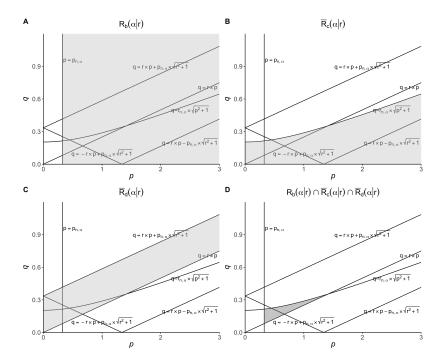


Figure 2: A graphical illustration of  $\mathcal{R}_b(\alpha \mid r)$ ,  $\bar{\mathcal{R}}_c(\alpha \mid r)$ ,  $\bar{\mathcal{R}}_d(\alpha \mid r)$  and their intersection in p-q plane for a fixed  $r_{n,\alpha} < r < r_{n,\alpha} (1 + 1/p_{n,\alpha}^2)^{1/2}$  for directionally complementary indirect-only mediation, i.e.,  $\hat{a}\hat{b}\hat{d} > 0$ .

Using Lemma 3, It can be verified that

$$\bar{\mathcal{R}}_d(\alpha \mid r) = \begin{cases} \left\{ rp - p_{n,\alpha}(r^2 + 1)^{1/2} \le q < rp, p \ge 0 \right\}, & \hat{a}\hat{b}\hat{c} \ge 0, \\ \left\{ 0 \le q \le -rp + p_{n,\alpha}(r^2 + 1)^{1/2}, p \ge 0 \right\}, & \hat{a}\hat{b}\hat{c} < 0, \end{cases}$$

and the intersection of  $\mathcal{R}_b(\alpha \mid r)$ ,  $\bar{\mathcal{R}}_c(\alpha \mid r)$  and  $\bar{\mathcal{R}}_d(\alpha \mid r)$  is not empty for any  $r > r_{n,\alpha}$ . The geometry of  $\bar{\mathcal{R}}_d(\alpha \mid r)$  and the intersection of interest under the directionally competitive mediation are shown in Figure 3.

Above all, we validate the argument (4.25). Figures 2 and 3 imply that  $\mathcal{R}_a(\alpha \mid r) \cap \mathcal{R}_b(\alpha \mid r) \cap \bar{\mathcal{R}}_d(\alpha \mid r) \cap \bar{\mathcal{R}}_c(\alpha \mid r)$  has larger support under directionally competitive mediation, indicating a higher probability of observing an insignificant total effect when  $\hat{a}\hat{b}$  and  $\hat{d}$  have opposite signs and  $\hat{d}$  is not

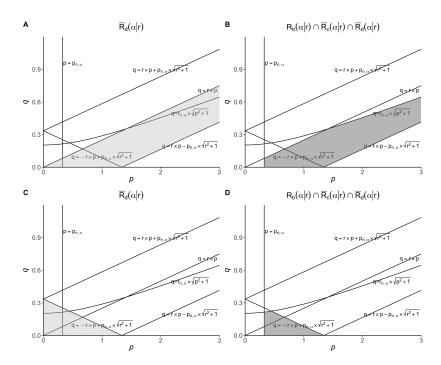


Figure 3: Geometry of  $\bar{\mathcal{R}}_d(\alpha \mid r)$  and  $\mathcal{R}_a(\alpha \mid r) \cap \mathcal{R}_b(\alpha \mid r) \cap \bar{\mathcal{R}}_d(\alpha \mid r) \cap \bar{\mathcal{R}}_c(\alpha \mid r)$  with fixed  $r > r_{n,\alpha}$  for directionally competitive indirect-only mediation, i.e.,  $\hat{a}\hat{b}\hat{d} < 0$ , when (A)(B)  $\hat{a}\hat{b}\hat{c} \geq 0$  and (C)(D)  $\hat{a}\hat{b}\hat{c} < 0$ .

statistically significant.

The following theorem summarizes the above analysis and depicts the rejection regions based on a nice geometry under a mild condition.

**Theorem 2.** Suppose that we rely on the LSE-F framework to establish mediation. If  $rank(\mathcal{D}) = 4$ , we have

$$\mathcal{R}_a(\alpha) \cap \mathcal{R}_b(\alpha) \cap \bar{\mathcal{R}}_d(\alpha) \cap \bar{\mathcal{R}}_c(\alpha) \neq \emptyset$$
, for all  $\alpha \in (0,1)$ .

Similarly, the following Theorem shows that the total-effect test can be erroneous for establishing indirect-only mediation under the LSE-Sobel framework with large sample size. The details of proof can be found in Section S1 of the Supplementary Material.

**Theorem 3.** Suppose that we rely on the LSE-Sobel framework to establish mediation. If  $rank(\mathcal{D}) = 4$ , there exists N > 0 such that when sample size n > N, we have

$$\mathcal{R}_{a\times b}(\alpha)\cap\bar{\mathcal{R}}_d(\alpha)\cap\bar{\mathcal{R}}_c(\alpha)\neq\emptyset$$
, for all  $\alpha\in(0,1)$ .

## 5. Total-Effect Test Can Erroneously Reject Competitive Mediation

Similar analyses can be applied to competitive mediation. The following theorems demonstrate that the total-effect test can lead to erroneously rejection of competitive mediation under LSE-F and LSE-Sobel frameworks, respectively, for statistical partitioning. While previous studies have shown the possibility of erroneous rejection using bootstrap tests (MacKinnon et al., 2000, 2007; Hayes, 2009; Zhao et al., 2010) through derivations and examples, the theorems below provide rigorous proofs assuming LSE-F and LSE-Sobel tests.

**Theorem 4.** Suppose that we rely on the LSE-F framework to establish mediation. If  $rank(\mathcal{D}) = 4$ , condition  $\hat{a} \times \hat{b} \times \hat{d} < 0$  implies

$$\mathcal{R}_a(\alpha) \cap \mathcal{R}_b(\alpha) \cap \mathcal{R}_d(\alpha) \cap \bar{\mathcal{R}}_c(\alpha) \neq \emptyset$$
, for all  $\alpha \in (0,1)$ .

**Theorem 5.** Suppose that we rely on the LSE-Sobel framework to establish mediation. If  $rank(\mathcal{D}) = 4$ , condition  $\hat{a} \times \hat{b} \times \hat{d} < 0$  implies

$$\mathcal{R}_{a \times b}(\alpha) \cap \mathcal{R}_d(\alpha) \cap \bar{\mathcal{R}}_c(\alpha) \neq \emptyset$$
, for all  $\alpha \in (0,1)$ .

The procedure for proving the indirect-only mediation was applied to proving the two theorems above, of which the details are documented in Section 1 (S1) of the Supplementary Material.

#### 6. Simulations

Jiang et al. (2021) conducted simulations to show that the total-effect test is unnecessary for establishing complementary mediation under LSE-F and LSE-Sobel frameworks and can be misleading with the LAD-Z test. The study focused on indirect-only and competitive mediation, presenting the results for indirect-only mediation in the main text and the results for competitive mediation in Section 2 (S2) of the Supplementary Material.

## 6.1 Numerical validation of Theorem 2

To validate Theorem 2, we generate the simulated data from model (2.1) and (2.2) as follows:

$$n \sim \text{Unif}(\{10, ..., 100\}), \quad (i_M, i_Y, a, b, d) \sim \text{Unif}[-1, 1]^5,$$
  
 $X \sim N(0, 1), \quad \sigma_M^2 \text{ and } \sigma_Y^2 \sim \text{Inv-Gamma}(1, 1).$ 

A total of 10,000 independent datasets of different sample sizes were simulated. For each dataset, we calculated the LSEs  $(\hat{a}, \hat{b}, \hat{c}, \hat{d})$  and p-values  $(p_a, p_b, p_c, p_d)$  under the LSE-F framework. We checked if, for any fixed  $\alpha \in (0, 1)$ ,  $\max(p_a, p_b) < \alpha$  and  $p_d \ge \alpha$  imply  $\{p_c \ge \alpha\} \ne \emptyset$ .

Figure 4 (A) checks the p-value condition when  $\alpha = 0.1$ . Each simulated dataset is represented by a point in a 3-dimensional space with  $\max(p_a, p_b)$ ,  $p_d$ , and  $p_c$  as the X, Y, and Z axes, respectively. The solid circles represents datasets satisfying  $\max(p_a, p_b) < \alpha$  and  $p_d \ge \alpha$ , gray crossings represent data sets with  $\max(p_a, p_b) \ge \alpha$  or  $p_d < \alpha$ , and the dark gray dashed plane represents  $p_c = \alpha$ . The solid circles above the plane  $p_c = \alpha$  indicate the empirical set  $\{p_c \ge \alpha\}$ . We observe that when  $\max(p_a, p_b) < \alpha = 0.1$  and  $p_d \ge \alpha$ , the set  $\{p_c \ge \alpha\}$  is not empty.

Figure 4 (B) presents the proportion of datasets satisfying  $p_c \ge \alpha$  for 1000

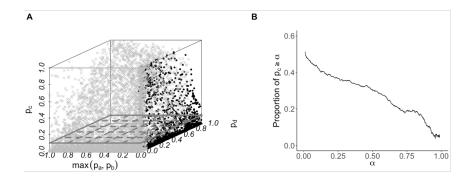


Figure 4: Numerical exploration under LSE-F framework: (A) black solid circles for  $\max(p_a, p_b) < 0.1$  and  $p_d \geq 0.1$ , grey crossings for  $\max(p_a, p_b) \geq 0.1$  or  $p_d < 0.1$ , and dark gray dashed plane for  $p_c = 0.1$ ; (B) Proportion of datasets satisfying  $p_c \geq \alpha$  when  $\max(p_a, p_b) < \alpha$  and  $p_d \geq \alpha$ .

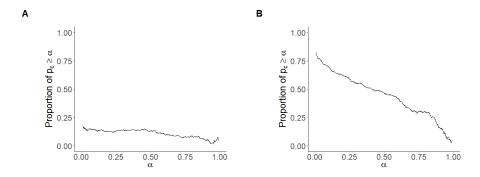


Figure 5: Proportion of datasets satisfying  $p_c \ge \alpha$  when  $\max(p_a, p_b) < \alpha$ ,  $p_d \ge \alpha$  and (A)  $\hat{a}\hat{b}\hat{d} > 0$ , (B)  $\hat{a}\hat{b}\hat{d} < 0$  under LSE-F framework.

evenly spaced values of  $\alpha$  in the range of (0.01, 0.99) when  $\max(p_a, p_b) < \alpha$  and  $p_d \ge \alpha$  under the LSE-F framework. It shows that for significance levels  $\alpha$  smaller than 0.1, which is commonly used in practice, the proportion of cases where  $p_c > \alpha$  is greater than 40%. This indicates a high probability of erroneous rejection of indirect-only mediation by the total-effect test.

The proportion of erroneous total-effect test results for both directionally complementary and directionally competitive indirect-only mediation cases is

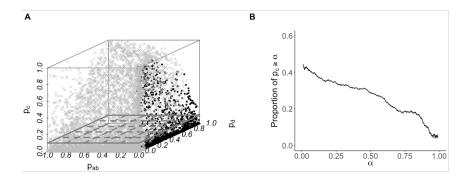


Figure 6: Numerical exploration under LSE-Sobel framework: (A) black solid circles for  $p_{ab} < 0.1$  and  $p_d \ge 0.1$ , grey crossings for  $p_{ab} \ge 0.1$  or  $p_d < 0.1$ , and dark gray dashed plane for  $p_c = 0.1$ ; (B) Proportion of datasets satisfying  $p_c \ge \alpha$  when  $p_{ab} < \alpha$  and  $p_d \ge \alpha$ .

depicted in Figure 5. The plot demonstrates that the total-effect test can lead to incorrect conclusions regarding the presence of indirect-only mediation in both cases. Interestingly, the erroneous judgments are more frequent when the signs of  $\hat{a}\hat{b}$  and  $\hat{d}$  are opposite, which is in line with expectations established in the analysis of Theorem 2.

## 6.2 Exploratory analysis for other frameworks

To investigate whether a similar result holds for other frameworks in establishing indirect-only mediation, we conducted a similar analysis using the LSE-Sobel framework and LAD-Z framework with the same set of simulated datasets. Under the LSE-Sobel framework, we additionally calculated the the p-value  $p_{ab}$  for the Sobel test of  $a \times b$ . If a similar result holds, we could expect to see  $\{p_c \geq \alpha\} \neq \emptyset$  for any fixed  $\alpha \in (0,1)$  when  $p_{ab} < \alpha$  and  $p_d \geq \alpha$ , which is supported by Figures 6 and 7. Moreover, graphical verification of results under the LAD-Z framework are shown in Figures 8 and 9, supporting similar conclusions.

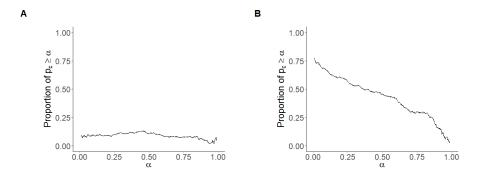


Figure 7: Proportion of datasets satisfying  $p_c \ge \alpha$  when  $p_{ab} < \alpha$ ,  $p_d \ge \alpha$  and (A)  $\hat{a}\hat{b}\hat{d} > 0$ , (B)  $\hat{a}\hat{b}\hat{d} < 0$  under the LSE-Sobel framework.

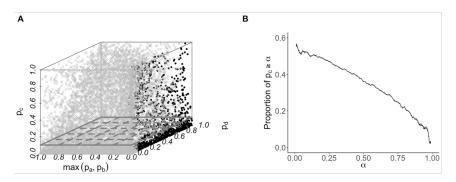


Figure 8: Numerical exploration under LAD-Z framework: (A) black solid circles for  $\max(p_a, p_b) < 0.1$  and  $p_d \geq 0.1$ , grey crossings for  $\max(p_a, p_b) \geq 0.1$  or  $p_d < 0.1$ , and dark gray dashed plane for  $p_c = 0.1$ ; (B) Proportion of datasets satisfying  $p_c \geq \alpha$  when  $\max(p_a, p_b) < \alpha$  and  $p_d \geq \alpha$ .

## 7. Real Data Illustrations

We illustrate the conclusions of the mathematical derivation and simulation presented above with two real-data examples. The example data came from the Health Information National Trends Survey (HINTS, http://hints.cancer.gov/), which is conducted regularly by the National Cancer Institute on representative samples of United States adults to track changes in

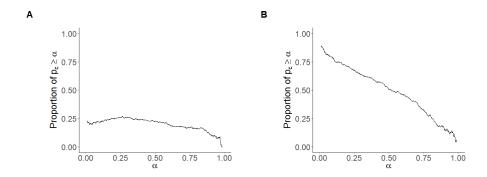


Figure 9: Proportion of datasets satisfying  $p_c \ge \alpha$  when  $\max(p_a, p_b) < \alpha$ ,  $p_d \ge \alpha$  and (A)  $\hat{a}\hat{b}\hat{d} > 0$ , (B)  $\hat{a}\hat{b}\hat{d} < 0$  under LAD-Z framework.

health behavior and communication (Jiang and Liu, 2020; Liu et al., 2023; Finney Rutten et al., 2020). This study used the 2020 version of the postal-mail survey (HINTS 5 Cycle 4) with 3,865 participants.

Two models are presented below. Model 1 is a directionally competitive indirect-only (d-petitive IO) mediation depicting an effect of caregiving (CG) on smoking (SM) through psychological distress (PD) (Figure 10). Model 2 is a directionally complementary indirect-only (d-plementary IO) mediation describing the effect of employment (EM) on physical activity (PA) through psychological distress (PD) (Figure 11). In each model, the mediated effect passed the statistical threshold (p < .05) while the total effect failed  $(p \ge .05)$ .

In both examples, the total-effect (c) test would have concluded there was no "effect to be mediated", which would be equal to "no mediated effect" in the causal-steps doctrine, thereby requiring a full-stop of all further analysis, when the mediated effect (ab) would have passed the statistical test. Thus, each model is a real-data example of the total-effect test erroneously rejecting indirect-only mediation.

The two example models fit the definition of "full mediation" aka "complete mediation" under the quasi typology of full, partial, and no mediation

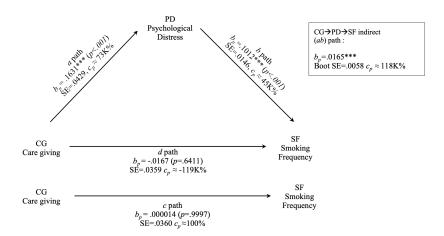


Figure 10: Directionally Competitive Indirect-only (D-petitive IO) Mediation (n = 3,267)

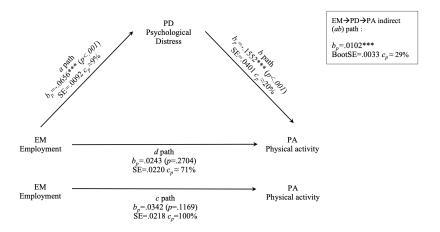


Figure 11: Directionally Complementary Indirect-only (D-plementary IO) Mediation (n = 3,594)

Baron and Kenny (1986). The terms were meant to connote the strongest form of mediation (Hayes, 2022, p. 126). Hopefully, the total-effect test erroneously rejecting the perceived strongest mediation demonstrates the pitfalls of the total-effect test and the pitfalls of the causal-steps approach.

When presenting the examples, we employ process-and-product analysis (PAPA) emerging in several disciplines (Jiang et al., 2021; Liu et al., 2023; Peng et al., 2020; Liu et al., 2023; Zhao and Zhang, 2014; Zhao et al., 1994, 2010). PAPA approach sees mediation as a process and total effect (c) as the product of the process. While the causal-steps approach is focused on one task, which is to "establish mediation", PAPA is given three tasks, 1) testing effect hypotheses, 2) classifying effect types, and 3) analyzing effect sizes, all for the ultimate mission of better understanding the relationship between parts, process, and product.

To estimate effect sizes, PAPA employs the percentage coefficient  $(b_p)$ , the regression coefficient with the dependent variable (DV) and independent variable (IV) both on a  $0 \sim 1$  percentage scale  $(p_s)$  (Jiang et al., 2021; Liu et al., 2022; Zhao et al., 2016; Liu et al., 2023). Scaled such,  $b_p$  indicates the percentage change in DV associated with a 100% whole-scale increase in IV or, in other words, the change in DV measured by the percentage of a point associated with an increase in IV by one percentage point. Thus,  $b_p$  is interpretable and comparable assuming scale equivalence (Zhao and Zhang, 2014; Jiang et al., 2021). The two features make  $b_p$  a generic indicator of effect sizes that is easy to interpret and efficient to compare. Table 1 provides scale details and univariate descriptions of variables, and Eq. 1 of Table 2 is the formula for percentizing the scales.

To help dissect the product, discern the parts and divine the process, PAPA calculates percent contribution  $(c_p)$ , the contribution of each elemental part, i.e., the a, b, ab, d, or c path, to the  $IV \to DV$  total effect, c, as detailed in Table 2. To reduce overuse and misuse of p values, we strive to practice what we consider the best practice, 1) refraining from the term "statistical significance" and "statistical non-significance"; 2) referring to p <

Table 1: Descriptive statistics of variables in the HINTS Data: the sample size N, the original scale as data were collected and the 0-1 percentage scale after the variables have been linearly transformed to the interval [0,1].

				J				[-)					
			3.7	Non-01 Natural Scale				Conceptual Range		0-1 Percentage Scale			
			N	Min	Max	Mean	SD	Min	Max	Min	Max	Mean	SD
	Y	Smoking Frequency	3821	0	3	0.37	0.58	0	3	0	1	0.12	0.19
	M	Psychological Distress	3810	0	4	0.67	0.97	0	4	0	1	0.17	0.24
M 111	X	Caregiving	3738	0	5	0.18	0.46	0	5	0	1	0.04	0.09
Model 1	Control 1	Age	3738	18	104	57.01	16.99	0	100	0.18	1.04	0.57	0.17
	Control 2	Income	3448	1	9	5.59	2.26	1	9	0	1	0.57	0.28
	Control 3	Education	3722	1	7	4.94	1.62	1	7	0	1	0.66	0.27
Model 2	Y	Physical Activity	3739	0	4620	160.09	273.43	0	500	0	9.24	0.03	0.06
	M	Psychological Distress	3810	0	4	0.67	0.97	0	4	0	1	0.17	0.24
	X	Employment	3778	0	1	0.50	0.50	0	1	0	1	0.50	0.50
	Control 1	Age	3738	18	104	57.01	16.99	0	100	0.18	1.04	0.57	0.17
	Control 2	Gender	3765	1	2	1.59	0.49	1	2	0	1	0.59	0.49
	Control 3	Education	3722	1	7	4.94	1.62	1	7	0	1	0.66	0.27

.05 as "statistical acknowledgment", (Benjamini et al., 2021; Editorial, 2019; Siegfried, 2015; Wilkinson, 1999) and 3) referring to  $p \geq .05$  as "statistical inconclusiveness". Such practices indicate that p < .05 is merely a pretest yardstick or partition threshold under the principles of functionalism, passing which would allow for classifying effect types and analyzing effect sizes (Liu et al., 2023; Zhao et al., 2022; Liu et al., 2023). It's hoped that such practices, including the application of effect-size indicators such as  $b_p$  and  $c_p$ , benefit from and contribute to the "effect size movement" (Kelley and Preacher, 2012; Preacher and Kelley, 2011; Wilkinson, 1999; Robinson et al., 2002; Jiang et al., 2021; Schmidt, 1996).

## 7.1 Model 1 for D-petitive IO Mediation

Competitive mediation, aka suppression or inconsistent mediation (MacKinnon et al., 2000, 2007), defined as a model with statistically acknowledged ab and d paths at the opposite directions, is widely known as the type of medi-

Table 2: Percentage coefficient  $(b_p)$  and percent contribution  $(c_p)$  to total effect (c).

Indicator	$Equation^1$	Range	Eq.	
Percentage score $(p_s)$	$p_s = \frac{o_s - c_{min}}{c_{max} - c_{min}}$	Observable $-\infty < p_s < \infty$ Conceptual $0 < p_s < 1$	1	
Percent contribution of total effect to total effect $(c)$	$c_p(c) = \frac{b_p(c)}{ b_p(c) }$	$c_p(c) = 1 \text{ or } -1$	2	
Percent contribution of indirect effect $(ab)$ to total effect $(c)$	$c_p(ab) = \frac{b_p(ab)}{ b_p(c) }$	$-\infty < c_p(ab) < \infty$ $ c_p(ab)  \le  c_p(c) $	3	
Percent contribution of direct & remainder effect $(d)$ to total effect $(c)$	$c_p(d) = \frac{b_p(d)}{ b_p(c) }$	$-\infty < c_p(d) < \infty$ $ c_p(d)  \le  c_p(c) $	4	
Percent contribution of $1^{st}$ -leg effect (a) to total effect (c)	$c_p(a) = \frac{\frac{ b_p(a) }{ b_p(a)  +  b_p(b) }}{c_p(ab)} \times c_p(ab)$	$-\infty < c_p(a) < \infty$ $ c_p(a)  \le  c_p(ab) $	5	
Percent contribution of $2^{nd}$ -leg effect $(b)$ to total effect $(c)$	$c_p(b) = \frac{ b_p(b) }{ b_p(a)  +  b_p(b) } \times c_p(ab)$	$-\infty < c_p(b) < \infty$ $ c_p(b)  \le  c_p(ab) $	6	
For Eq. 1	For Eqs. 2~6	For Eqs. $2{\sim}6$ (continued)		
c <sub>max</sub> : conceptual maximum	(a): first leg of the indirect path.	$b_p$ : percentage coefficient, regression		
c <sub>min</sub> : conceptual minimum	(b): second leg of the indirect path.	coefficient when DV and IV is each		
$o_s$ : original score	(c): total effect.	on a percentage scale $(p_s)$ .		
$ \varrho_s$ : percentage score	<ul><li>(d): direct &amp; remainder path.</li><li>(ab): indirect path.</li></ul>	$c_p \raisebox{-0.1ex}{:}$ per cent contribution to total effect, $c.$		

and Zhao et al. (2016).

ation that can be erroneously rejected by the total-effect test (Xiao et al., 2018; Busse et al., 2016; Gopalakrishnan and Zhang, 2019). The mathematical derivation above has provided proof that the total-effect test can also erroneously reject indirect-only (IO) mediation, which includes two subtypes, directionally competitive (d-petitive) and directionally complementary (d-plementary). The following is a real-data example for the first subtype, D-petitive IO mediation, defined as a model with a statistically acknowledged ab path and a statistically inconclusive d path in the opposite direction. The example shows that this model of mediation is erroneously rejected by the total-effect test.

## Key Variables.

**Dependent variable:** Smoking frequency (SF) was measured by four items that asked responders how often they smoke cigarettes and e-cigarettes. The composite variable ranged from 0 to 1 where 0 represents not smoking and 1 represents smoking every day.

Mediating variable: Psychological distress (PD) was the sum of four items (Cronbach's  $\alpha = .871$ ) measuring the frequency by which the respondents experienced four symptoms of psychological distress in the past two weeks, feeling little interest in doing things, being emotionally down, hopeless, and anxious. Again, it was transferred into a  $0 \sim 1$  where 0 means never feeling any symptoms and 1 means feeling four symptoms every day.

Independent variable: Caregiving (CG) was the sum of five items, measuring whether the respondents took five types of caregiving currently. The caregiving types include caring for children, partners, parents, relatives, and friends. The compound variable CG ranges  $0 \sim 1$  where 0 indicates no caregiving responsibilities and 1 indicates the respondent needs to take all types of caregiving.

Control variables: Age, income, and education were reported in Table 1 and included as control variables for the mediation analysis. To simplify the presentation, the control variables were omitted from Table 3 and Figures 10 & 11 that report the outcomes.

## Mediation analysis.

Table 3 and Figure 10 summarize Model 1 findings. They show a positive and statistically acknowledged indirect effect, and a negative but statistically inconclusive direct-and-remainder (di-remainder) effect, producing a directionally competitive indirect-only (d-petitive IO) mediation. Figure 10 reports the contribution of each path. The ab path ( $b_p = .0165\%$ ,  $c_p \approx 117,857\%$ ) and d path ( $b_p = -.0167$ ,  $c_p \approx -119,286\%$ ) contributed about equal per-

centages in opposite directions, leading to the nearly-zero total effect (c path,  $b_p = .000014$ ). Because the competition between ab and d paths was about equal (118K% v.s. -119K%), they offset each other to produce a near-zero total effect ( $b_p = .000014$ ). Consequently, the contribution of each part appeared huge percentage-wise. In such cases of small total effect due to even competition, the comparative sizes may be more important than the sizes themselves.

The indirect path (ab) passed the statistical threshold (p < .001) while the direct-and-remainder (d) path failed (p = .6411), making it a directionally competitive indirect-only (d-petitive IO) mediation by our standards (Zhao et al., 2011, 2010; Hayes, 2009; Rucker et al., 2011). Nevertheless, the total effect (c) failed (p = .9997). If passing the total-effect test remains a necessary condition for establishing mediation as some experts continued to prescribe, this model would have been disqualified as mediation (Wen et al., 2004; Wen and Ye, 2014; Rose et al., 2004).

## 7.2 Model 2 for D-plementary IO Mediation

In the above example, the competition between the indirect (ab) and the direct-and-remainder (d) paths was clearly a main contributor to the near-zero total effect (c) and the statistical inconclusiveness. The following is a real-data example that a second subtype, a directionally complementary indirect-only (d-plementary IO) mediation, is erroneously rejected by the total-effect test, thereby showing that the total-effect test can erroneously reject mediation without competition.

## Key Variables.

**Dependent variable:** Physical activity (PA) was measured by two items that asked responders how many minutes per day and how many days per week they

usually did physical activity (Xie et al., 2020; Kontos et al., 2014). The two items were multiplied to compute the weekly physical activity the respondents conducted. The composite variable was then linearly transformed to a 0-1 percentage scale where 1 represents the highest weekly physical activity and 0 represents not conducting weekly physical activity at all.

Mediating variable: Psychological distress (PD) in Model 2 was the same mediating variable in Model 1.

**Independent variable:** *Employment* (EM) measured whether the respondents were employed or not, e.g., unemployed, retired, or being students, recoded 1 for employed and 0 for not employed.

Control variable: Age, gender, and education were controlled in mediation analysis but omitted from Table 3 and Figures 10 & 11 that report the outcomes.

## Mediation analysis.

Model 2 of Table 3 show that the indirect (ab) path was positive and statistically acknowledged, while the dire-mainder (d) path was also positive but failed to pass the statistical threshold (p=.2704), making it a directionally complementary indirect-only (d-plementary IO) mediation. The total effect (c) also failed the statistical test (p=.1169), demonstrating that total-effect test can also erroneously reject this subtype of mediation. This could be among the first documented real-data examples that the total-effect test erroneously rejects mediation without competition, aka suppression.

A question arises: Given that the indirect path was statistically acknowledged, the direct-and-remainder path complemented, and the total effect was the sum of the two paths, what caused the statistical inconclusiveness of the total effect?

The mathematical derivations provided above would point fingers at the

estimated variance (SE) of the d path. That is, for this subtype, the large variance of the d path relative to the other parameters should be considered the largest factor contributing to the larger-than-threshold p-value of the total effect (c). The process-and-product analysis (PAPA) of the real-data example provides a non-mathematical illustration of the point.

As shown in Figure 11, even though the d path was statistically inconclusive (p = .2704), the estimated effect size of the d path ( $b_p = .0243$ ) more than doubled that of the statistically acknowledged ab path ( $b_p = .0102$ , p < .001). The contribution of the d path accounted for 71% of the total effect ( $c_p = 71\%$ ). The effect size of the d path is not small relative to the other main parameters. Rather, it was the relatively large variance of the d path (SE = .022) that was a main contributor to the variance of the c path (SE = .0218), which was, in turn, a main factor contributing to the statistical inconclusiveness of the total effect (p = .1169).

## 7.3 Section Summary and Discussion

The previous sections proved a mathematical theorem and provided Monte Carlo simulations showing that the total-effect test can erroneously reject indirect-only (IO) mediation. This section added two real-data examples documenting that the test did erroneously reject this type of mediation. Two models were shown, recording erroneous rejection for each of the two major subtypes of IO mediation. Model 1 is a case where the total-effect test erroneously rejected directionally competitive indirect-only (d-petitive IO) mediation. Model 2 is a case where the total-effect test erroneously rejected directionally complementary (d-plementary IO) mediation.

As the d-plementary IO model involves no competition, Model 2 shows that the erroneous rejection can occur without competition, statistical or di-

Table 3: Mediation analysis results of the HINTS Data. Columns 2-5: LSEs of the parameters.

Nr. 1.1		Estir	nates		$I(\hat{a}\hat{b}\hat{d} > 0)$ —		p-val	ues		M. P. C. TD	
Model	a	b	d	c	I(aba > 0)	$p_a$	$p_b$	$p_d$	$p_c$	Mediation Type	
Model 1	.1631	.1012	0167	.000014	No	< 001	< .001	.6411	.9997	Directionally Competitive	
Model 1	.1031	.1012	0107	.000014	NO	< .001	< .001	.0411	.9991	Indirect-only Mediation	
Madal 9	0656	1550	1552 .0243	.0342	Yes	< .001	< .001	.2704	.1169	Directionally Complementary	
Model 2	0000	1002								Indirect-only Mediation	
Note: See Table S1 in the Supplementary Material for variables in Models 1 and 2. As all variables are on 0-1 percentage scales,											
all regression coefficients, namely $\hat{a}$ , $\hat{b}$ , $\hat{d}$ , and $\hat{c}$ , become percentage coefficients $(b_p)$ .											

rectional. The finding has implications for data analysts who struggle to interpret d-plementary IO models with statistically inconclusive total effects. It also illustrates an implication of Theorem 2: The estimation variance, i.e., standard error, of direct-and-remainder (d) path tends to be large relative to other parameters of this subtype; the estimation variance of the direct-and-remainder path may be the more significant factor than effect sizes and other parameters contributing to the statistical inconclusiveness of the total effect (c).

An implication is that practicing researchers may need to focus more on effect sizes than on p-values or confidence intervals. For example, in a d-plementary IO model, the statistically inconclusive p-value for the c path is attributed more to the large variance in the d path. While the d portion of the c path can not be acknowledged, the direction of the c path still can, due mainly to the direction and strength of the ab path. The direction and strength of the effect are often theoretically and practically as important as, if not more important than, the variance of the effect.

#### 8. Conclusions and Discussions

## 8.1 Main Findings

This study provided a mathematical theorem, a Monte Carlo simulation, and two real-data examples to demonstrate that the total-effect test can and did erroneously reject indirect-only mediation. There are three and only three types of mediation, competitive, complementary, and indirect-only (Busse et al., 2016; Jiang et al., 2021; Zhao et al., 2011, 2010). While prior studies have shown that the total-effect test is superfluous for establishing complementary mediation, this study shows that the test can erroneously reject indirect-only and competitive mediation. Thus, this study completes the argument that the total-effect test should be recanted, but not just relaxed or suspended, for establishing any type of mediation, to the extent that the traditional ordinary least square (LSE-F or LSE-Sobel) procedures were applied to calculate p-values or confidence intervals for statistical tests. A similar conclusion can be reached under the LAD-Z framework, which is verified with simulation studies.

Table 4 displays the repercussions of imposing the total-effect test for establishing mediation. Altogether three types of mediation and the three types of tests make up the nine cells. The table shows two possible types of outcomes, i.e., repercussions, to be erroneous or superfluous. The total-effect test is erroneous in seven of the nine situations and is superfluous in the other two situations.

The table also lists the studies that have contributed to the knowledge and influenced this study the most directly. Of all the nine cells, "this study" is the only entry in three (C2, B3, C3), indicating it is the only contributor. "This study" also appears in two other cells (B1 and C1). If we count the

Table 4: Repercussions of Total-Effect Test and Contributors to Knowledge

Down:	Right:	A	В	С	
Type of	Type of	Complementary /	Competitive / Inconsistent /	Indirect-Only /	
Statistical Test	Mediation Models	Partial Mediation	Suppresive Mediation	Full Mediation	
	Test outcomes <sup>1</sup>	Superfluous	Erroneous	Erroneous	
1. LSE- <i>F</i>	Contributing studies <sup>2</sup>	Zhao et al. (2010) Jiang et al. (2021)	Kenny et al. (1998)  Jiang et al. (2021)  This study <sup>3</sup>	Jiang et al. $(2021)$ This study <sup>3</sup>	
2. LSE-Sobel	Test outcomes <sup>1</sup>	Superfluous	Erroneous	Erroneous	
	Contributing studies <sup>2</sup>	Zhao et al. (2010) Jiang et al. (2021)	MacKinnon et al. (2000)  Hayes (2009)  Zhao et al. (2010)	This study <sup>3</sup>	
3. LAD-Z	Test outcomes <sup>1</sup>	Erroneous	Erroneous	Erroneous	
3. LAD-Z	Contributing studies <sup>2</sup>	Jiang et al. (2021)	This study <sup>3</sup>	This study <sup>3</sup>	

- 1. The three rows show two possible outcomes of total-effect tests, i.e., erroneous or superfluous. Cell A1, for example, shows that, with complementary mediation using LSE-F test, the total effect test is superfluous, because it would always pass the statistical threshold to "establish" this type of mediation. For another example, Cell A2 shows that the total-effect test would erroneously reject competitive mediation using LSE-F test, with "mediation" defined by the near-consensus that the ab path passes the  $p < \alpha$  statistical test ( $\alpha$ =0.05 for this study).
- This table is not meant to provide a comprehensive survey of past studies or a ranking of contributors.
   We instead selected a maximum of three studies per cell that have had the most direct impact on this study.
   For Cells C2, B3, and C3, this study is the main contributor to the conclusion that the total-effect test can

be erroneous for establishing mediation.

nine cells as nine pieces of knowledge, this study emerges as the sole or main contributor to five of the nine pieces regarding the repercussions of the test.

Now, this study has provided proof that the total-effect test can produce erroneous outcomes, not only for competitive mediation but also for indirect-only mediation, both directionally competitive and complementary. Every cell of Table 4 has been filled. The total-effect test harms or fails to help, whether LSE-F, LSE-Sobel, or LAD-Z test is used. The burden of proof is now on the causal-step procedure to show that the total-effect test is harmless and helpful for establishing any type of mediation.

At the meantime, it might be appropriate to consider recanting the total-

effect test for establishing mediation of all types, rather than imposing the test and then suspending or relaxing it for one special type. This means completely removing the test from the regular procedure instead of allowing exceptions in the cases of anticipated suppression or inconsistency, aka competitive mediation (Baron and Kenny, 1986; Kenny et al., 1998; Kenny, 2008, 2021; Rose et al., 2004; Wen et al., 2004; Wen and Ye, 2014).

Admittedly, proofs assuming bootstrap tests are not yet available. But the available evidence, especially if adding this study, is overwhelmingly against the test. Given the striking imbalance between pro and con, it's time to set aside the total-effect test for establishing mediation unless and until new evidence emerges to show a benefit.

## 8.2 Implications

Why and how did the total-effect test dominate so many disciplines for so long (Baron and Kenny, 1986)? Over-dichotomization of the *effect* concept and oversimplification of the *mediation* concept may be among the root causes. In light of the revelation, it may be time to revisit and possibly revamp the objectives, concepts, theories, and techniques of mediation analysis. It may be time also to consider more broadly *causal dissection models*, which include moderation and curvilinearity in addition to mediation (Zhao, 2017). Accordingly, Section 6 above are tasked to showcase two applications of *process-and-product analysis* (PAPA), whose missions are 1) testing the presence of mediation, 2) identifying types of mediation, and 3) analyzing sizes of the mediation and non-mediation effects (Jiang et al., 2021; Liu et al., 2022, 2023). Establishing mediation is a part, and only a part, of the first mission of PAPA.

## 8.3 Future Research

While this study completes the argument about recanting total-effect test for establishing mediation using OLS tests, i.e., LSE-F, LSE-Sobel, and LAD-Z, future research may falsify or qualify the argument by testing the main theses assuming non-OLS tests such as bootstraps (Zhao et al., 2011). The more challenging task is to overcome the spiral of inertia, resist over-dichotomization and oversimplification of fundamental concepts, and foster an understanding of mediation that is more analytical and comprehensive. It will take time and luck, but above all persistence. (c.f. Zhao et al. (2022); Zhao et al. (2018))

## Supplementary Material

Supplementary Material is attached at the end of this document to provide the detailed proof for Lemma 1, 2, 3, Theorem 1, 3, 4 and 5 and results of simulation for competitive mediation under LSE-F, LSE-Sobel, and LAD-Z frameworks.

## Acknowledgments

This research was supported by the Beijing Natural Science Foundation [Z190021]; National Natural Science Foundation of China [Grant 11931001]; grants of University of Macau, including CRG2021-00002-ICI, ICI-RTO-0010-2021, CPG2021-00028-FSS and SRG2018-00143-FSS, ZXS PI; and Macau Higher Education Fund, HSS-UMAC-2020-02, ZXS PI. Xinshu Zhao and Ke Deng are co-corresponding authors.

Tingxuan Han

Center for Statistical Science & Department of Industry Engineering, Tsinghua University, Haidian,

Beijing, China.

 $\hbox{E-mail: } htx21@mails.tsinghua.edu.cn$ 

Luxi Zhang

Department of Communication, University of Macau, Macau, China.

E-mail: yc27303@um.edu.mo

Xinshu Zhao

Department of Communication, University of Macau, Macau, China.

E-mail: xszhao@um.edu.mo

Ke Deng

Center for Statistical Science & Department of Industry Engineering, Tsinghua University, Haidian,

Beijing, China.

E-mail: kdeng@tsinghua.edu.cn

# Supplementary Material

This supplementary material contains two sections. Section 1 (S1) presents the detailed proof for Lemma 1, 2, 3, Theorem 1, 3, 4 and 5. Section 2 (S2) shows the results of simulation for competitive mediation under LSE-F, LSE-Sobel and LAD-Z frameworks.

#### S1. Technical Proofs

### S1.1 Proof of Lemma 1

The invariance of F-test has been proved in Jiang et al. (2021) and we focus on the invariance of Sobel test here. To simplify the problem, consider the following general multivariate linear regression problem:

$$Y = \beta_0 X_0 + \beta_1 X_1 + \dots + \beta_n X_n + \varepsilon$$

with n observed data points  $\{(X_{i0}, X_{i1}, \ldots, X_{ip}, Y_i)\}$ . Define the vector of coefficients  $\boldsymbol{\beta} = (\beta_0, \beta_1, \ldots, \beta_p)'$ , design matrix  $\boldsymbol{X} = (\boldsymbol{X}_0, \boldsymbol{X}_1, \ldots, \boldsymbol{X}_p)$ , where  $\boldsymbol{X}_j = (X_{1j}, \ldots, X_{nj})'$ , and response vector  $\boldsymbol{Y} = (Y_1, \ldots, Y_n)'$ . Denote the 2-norm of a vector as  $||\cdot||_2^2$ . Then the least square estimator of  $\boldsymbol{\beta}$  takes the form of

$$\hat{\boldsymbol{\beta}} = (\boldsymbol{X}'\boldsymbol{X})^{-1}\boldsymbol{X}'\boldsymbol{Y},$$

and the covariance is

$$\operatorname{cov}(\hat{\boldsymbol{\beta}}) = s^2 (\boldsymbol{X}' \boldsymbol{X})^{-1},$$

where  $s^2 = ||\boldsymbol{Y} - \boldsymbol{Y_X}||_2^2/(n-p-1)$ ,  $\boldsymbol{Y_X}$  represents projection of  $\boldsymbol{Y}$  onto the space spanned by  $\boldsymbol{X}$ . As Sobel test is based on  $\hat{\boldsymbol{\beta}}$  and  $\operatorname{cov}(\hat{\boldsymbol{\beta}})$ , it suffices to show that for orthogonal matrix  $\Gamma$  and constant  $\gamma$ , the LSE and estimated covariance of coefficient of the regression problem with transformed data matrix  $(\tilde{\boldsymbol{X}}_0, \dots, \tilde{\boldsymbol{X}}_p, \tilde{\boldsymbol{Y}}) = \gamma \Gamma(\boldsymbol{X}_0, \dots, \boldsymbol{X}_p, \boldsymbol{Y})$  remain unchanged.

First, the invariance of LSE is easy to see as

$$\tilde{\boldsymbol{\beta}} = (\tilde{\boldsymbol{X}}'\tilde{\boldsymbol{X}})^{-1}\tilde{\boldsymbol{X}}'\tilde{\boldsymbol{Y}} = (\boldsymbol{X}'\Gamma'\Gamma\boldsymbol{X})^{-1}\boldsymbol{X}'\Gamma'\Gamma\boldsymbol{Y} = (\boldsymbol{X}'\boldsymbol{X})^{-1}\boldsymbol{X}'\boldsymbol{Y} = \hat{\boldsymbol{\beta}}.$$

Moreover, since

$$||\tilde{Y} - \tilde{Y}_{\tilde{X}}||_2^2 = ||\gamma\Gamma(Y - Y_X)||_2^2 = \gamma^2||Y - Y_X||_2^2,$$

and

$$(\tilde{\boldsymbol{X}}'\tilde{\boldsymbol{X}})^{-1} = (\gamma^2 \boldsymbol{X}' \Gamma' \Gamma \boldsymbol{X})^{-1} = (\gamma^2 \boldsymbol{X}' \boldsymbol{X})^{-1},$$

we have

$$\operatorname{cov}(\tilde{\boldsymbol{\beta}}) = ||\tilde{\boldsymbol{Y}} - \tilde{\boldsymbol{Y}}_{\tilde{\boldsymbol{X}}}||_2^2 / (n-2) \cdot (\tilde{\boldsymbol{X}}'\tilde{\boldsymbol{X}})^{-1} = s^2(\boldsymbol{X}'\boldsymbol{X})^{-1} = \operatorname{cov}(\hat{\boldsymbol{\beta}}).$$

Above all, the LSE and estimated covariance are invariant under orthogonal transformation. Hence, the invariance of LSE-Sobel test holds as well.

## S1.2 Proof of Lemma 2

By definition, the test statistics in Sobel test is

$$S = \frac{\hat{a}\hat{b}}{\left(\hat{a}^{2}\text{Var}(\hat{b}) + \hat{b}^{2}\text{Var}(\hat{a})\right)^{1/2}} = \frac{T_{a}T_{b}}{\sqrt{T_{a}^{2} + T_{b}^{2}}},$$

where  $T_a^2 = \hat{a}^2/\mathrm{Var}(\hat{a})$  and  $T_b^2 = \hat{b}^2/\mathrm{Var}(\hat{b})$ . Based on the transformed data matrix  $\tilde{\mathcal{D}}$ , we have

$$\hat{a} = \frac{m_2}{x_2}, \quad \hat{b} = \frac{y_3}{m_3}, \quad \text{Var}(\hat{a}) = \frac{m_3^2}{(n-2)x_2^2}, \quad \text{Var}(\hat{b}) = \frac{y_4^2}{(n-3)m_3^2}.$$

Hence,  $T_a = \sqrt{n-2} \cdot m_2/m_3$ ,  $T_b = \sqrt{n-3} \cdot y_3/y_4$ , and

$$|S| = \frac{1}{(1/T_a^2 + 1/T_b^2)^{1/2}} = \frac{1}{\{1/[(n-2)r^2] + 1/[(n-3)p^2]\}^{1/2}}.$$

As sample size  $n \to \infty$ , S follows standard normal distribution asymptotically. Hence, the rejection region of  $a \times b$  is

$$\mathcal{R}_{a \times b}(\alpha) = \left\{ |S| > z_{\alpha/2} \right\} = \left\{ \frac{1}{(n-2)r^2} + \frac{1}{(n-3)p^2} < \frac{1}{z_{\alpha/2}^2} \right\}.$$

#### S1.3 Proof of Theorem 1

As the geometric plots of rejection regions have been shown in Jiang et al. (2021), we only give the mathematical analysis here.

Let  $\mathcal{R}_{\beta}(\alpha \mid r)$  be the intersection of  $\mathcal{R}_{\beta}(\alpha)$  and the p-q plane  $\mathcal{P}_r$  for all  $\beta \in \{a, b, d, c, a \times b\}$ . It is straightforward to see that  $\mathcal{R}_{\beta}(\alpha) = \bigcup_r \mathcal{R}_{\beta}(\alpha \mid r)$ , and

$$\bar{\mathcal{R}}_c(\alpha) \cap \mathcal{R}_{a \times b}(\alpha) \cap \mathcal{R}_d(\alpha) = \bigcup_{r > 0} \left\{ \bar{\mathcal{R}}_c(\alpha \mid r) \cap \mathcal{R}_{a \times b}(\alpha \mid r) \cap \mathcal{R}_d(\alpha \mid r) \right\}.$$

As implied by Lemma 2,  $\mathcal{R}_{a\times b}(\alpha|r) = \{p > p_0(r)\}$ , where

$$\frac{1}{(n-2)r^2} + \frac{1}{(n-3)p_0^2(r)} = \frac{1}{z_{\alpha/2}^2}, \ (n-2)r^2 > z_{\alpha/2}^2.$$
 (S1.1)

By Jiang et al. (2021),  $\hat{a}\hat{b}\hat{d} > 0$  implies  $\hat{a}\hat{b}\hat{c} > 0$  and  $\mathcal{R}_d(\alpha \mid r) = \{q > rp + p_{n,\alpha}(1+r^2)^{1/2}\}$ . Then for  $r^2 > z_{\alpha/2}^2/(n-2)$ , the intersection of  $\mathcal{R}_{a\times b}(\alpha \mid r)$ ,  $\mathcal{R}_d(\alpha \mid r)$  and  $\bar{\mathcal{R}}_c(\alpha \mid r)$  is

$$\left\{ p > p_0(r), rp + p_{n,\alpha}(1+r^2)^{1/2} < q \le r_{n,\alpha}(p^2+1)^{1/2} \right\}.$$

Hence, it suffices to show that as  $n \to \infty$ ,

$$P\left(\mathcal{D} \in \bigcup_{r > r_0(n)} \left\{ p > p_0(r), rp + p_{n,\alpha} (1 + r^2)^{1/2} < q \le r_{n,\alpha} (p^2 + 1)^{1/2} \right\} \right) \to 0,$$
(S1.2)

where  $r_0(n) = z_{\alpha/2}/\sqrt{n-2}$ .

Since the probability density function of F-distribution with degrees of freedom (1, n) satisfies

$$f_{F_{1,n}}(x) = \frac{\Gamma(n/2 + 1/2)}{\sqrt{\pi}\Gamma(n/2)} \cdot \frac{1}{\sqrt{nx}} \left(1 + \frac{x}{n}\right)^{-\frac{n+1}{2}} \to \frac{1}{\sqrt{2\pi x}} e^{-x/2}$$

as  $n \to \infty$ , we have  $\lambda_{n-2}(\alpha) \to \chi_1^2(\alpha)$ , where  $\chi_1^2(\alpha)$  is the  $\alpha$ th-quantile of  $\chi_1^2$  distribution. Hence,  $\sqrt{\lambda_{n-2}(\alpha)} \to \sqrt{\chi_1^2(\alpha)} \equiv z_{\alpha/2}$ , i.e.,  $\sqrt{n-2} \cdot r_{n,\alpha} \equiv$ 

 $\sqrt{\lambda_{n-2}(\alpha)} \to z_{\alpha/2} = \sqrt{n-2} \cdot r_0(n)$ . Therefore,  $\{r : r_0(n) < r < r_{n,\alpha}\} \to \emptyset$ . According to Jiang et al. (2021),

$$\bigcup_{r \ge r_{n,\alpha}} \left\{ p > 0 : rp + p_{n,\alpha} (1 + r^2)^{1/2} < r_{n,\alpha} (p^2 + 1)^{1/2} \right\} = \emptyset.$$

Hence,

$$P\left(\mathcal{D} \in \bigcup_{r > r_0(n)} \left\{ p > p_0(r), rp + p_{n,\alpha} (1 + r^2)^{1/2} < r_{n,\alpha} (p^2 + 1)^{1/2} \right\} \right)$$

$$= P\left(\mathcal{D} \in \bigcup_{r_0(n) < r < r_{n,\alpha}} \left\{ p > p_0(r), rp + p_{n,\alpha} (1 + r^2)^{1/2} < r_{n,\alpha} (p^2 + 1)^{1/2} \right\} \right)$$

$$\to 0,$$

and the argument (S1.2) holds.

## S1.4 Proof of Lemma 3

By Lemma 2,

$$\hat{a}\hat{b}\hat{d} = \frac{m_2y_3(m_3y_2 - m_2y_3)}{x_2^2m_3^2}, \quad \hat{a}\hat{b}\hat{c} = \frac{m_2y_2y_3}{x_2^2m_3}.$$

Since  $x_2 > 0$  and  $m_3 > 0$ , conditions  $\hat{a}\hat{b}\hat{d} < 0$  and  $\hat{a}\hat{b}\hat{c} \ge 0$  imply that

$$m_2 m_3 y_2 y_3 < m_2^2 y_3^2$$
 and  $m_2 y_2 y_3 \ge 0$ .

Hence,  $m_2m_3y_2y_3 > 0$  and  $|m_3y_2| < |m_2y_3|$ , which is equivalent to q < rp as  $y_4 > 0$ .

#### S1.5 Proof of Theorem 3

We show that there exists N > 0 such that for any n > N, we can find some  $r_n > 0$  such that  $\bar{\mathcal{R}}_c(\alpha|r_n) \cap \mathcal{R}_{a \times b}(\alpha|r_n) \cap \bar{\mathcal{R}}_d(\alpha|r_n) \neq \emptyset$ . When  $\hat{a}\hat{b}\hat{c} \geq 0$ ,  $\mathcal{R}_{a \times b}(\alpha|r) \cap \bar{\mathcal{R}}_c(\alpha|r) \cap \bar{\mathcal{R}}_d(\alpha|r)$  takes the form

$$\left\{\max\left\{rp - p_{n,\alpha}(r^2+1)^{1/2}, 0\right\} \le q \le \min\left\{r_{n,\alpha}(p^2+1)^{1/2}, rp + p_{n,\alpha}(r^2+1)^{1/2}\right\}, p > p_0(r)\right\},$$

and when  $\hat{a}\hat{b}\hat{c} < 0$ , the above intersection is

$$\{0 \le q \le \min\{r_{n,\alpha}(p^2+1)^{1/2}, -rp + p_{n,\alpha}(r^2+1)^{1/2}\}, p > p_0(r)\}.$$

It is easy to see that  $\bar{\mathcal{R}}_c(\alpha|r) \cap \mathcal{R}_{a \times b}(\alpha|r) \cap \bar{\mathcal{R}}_d(\alpha|r) \neq \emptyset$  holds if  $p_0(r) < p_{n,\alpha}(r^2+1)^{1/2}/r$ . As the definition of  $p_0(r)$  implies  $r > z_{\alpha/2}/\sqrt{n-2}$ , it suffices to show that there exists N > 0 such that for any n > N, we can find some  $r_n > z_{\alpha/2}/\sqrt{n-2}$  such that

$$p_0(r_n) < p_{n,\alpha}(r_n^2 + 1)^{1/2}/r_n.$$
 (S1.3)

Let  $r_n^2 = 2z_{\alpha/2}^2/(n-2)$ , then Eq. (S1.1) implies  $p_0^2(r_n) = 2z_{\alpha/2}^2/(n-3)$ . Since  $\sqrt{n-3} \cdot p_{n,\alpha} \to z_{\alpha/2}$  and  $r_n^2 \to 0$ , there exists N > 0 s.t. for n > N, we have  $\sqrt{n-3} \cdot p_{n,\alpha} \ge z_{\alpha/2}/2$  and  $r_n < 1/3$ . Therefore, when n > N, we have

$$\sqrt{n-3} \cdot p_{n,\alpha}(r_n^2+1)^{1/2}/r_n \ge \sqrt{10} \cdot z_{\alpha/2}/2 > \sqrt{2}z_{\alpha/2} = \sqrt{n-3} \cdot p_0(r_n).$$

Above all, for n > N and  $r_n^2 = 2z_{\alpha/2}^2/(n-2)$ , we have  $\bar{\mathcal{R}}_c(\alpha|r_n) \cap \mathcal{R}_{a \times b}(\alpha|r_n) \cap \bar{\mathcal{R}}_d(\alpha|r_n) \neq \emptyset$ , and thus,  $\bar{\mathcal{R}}_c(\alpha) \cap \mathcal{R}_{a \times b}(\alpha) \cap \bar{\mathcal{R}}_d(\alpha) \neq \emptyset$ .

#### S1.6 Proof of Theorem 4

 $\mathcal{R}_a(\alpha) \cap \mathcal{R}_b(\alpha) \cap \mathcal{R}_d(\alpha) \cap \bar{\mathcal{R}}_c(\alpha) \neq \emptyset$  can be equivalently expressed as  $\mathcal{R}_a(\alpha \mid r) \cap \mathcal{R}_b(\alpha \mid r) \cap \mathcal{R}_d(\alpha \mid r) \cap \bar{\mathcal{R}}_c(\alpha \mid r) \neq \emptyset$  for some  $r > r_{n,\alpha}$  since  $\mathcal{R}_a(\alpha \mid r) = \mathcal{P}_r \cap \{r > r_{n,\alpha}\} = \emptyset$  when  $r \leq r_{n,\alpha}$ . By definition,  $\mathcal{R}_b(\alpha \mid r) = \{p > p_{n,\alpha}\}$ , and  $\bar{\mathcal{R}}_c(\alpha \mid r) = \{p \geq 0, 0 \leq q \leq r_{n,\alpha}(p^2 + 1)^{1/2}\}$ . When  $\hat{a}\hat{b}\hat{c} < 0$ ,

$$\mathcal{R}_d(\alpha \mid r) = \left\{ p \ge 0, q > -rp + p_{n,\alpha}(r^2 + 1)^{1/2} \right\},\,$$

and for  $\hat{a}\hat{b}\hat{c} \geq 0$ , Lemma 3 implies that

$$\mathcal{R}_d(\alpha \mid r) = \{ p \ge 0, 0 \le q < rp - p_{n,\alpha}(r^2 + 1)^{1/2} \}.$$

The geometry of  $\mathcal{R}_a(\alpha \mid r) \cap \mathcal{R}_b(\alpha \mid r) \cap \mathcal{R}_d(\alpha \mid r) \cap \bar{\mathcal{R}}_c(\alpha \mid r)$  is demonstrated

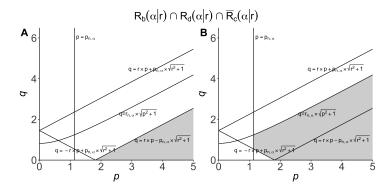


Figure S1.1: Geometry of  $\mathcal{R}_a(\alpha \mid r) \cap \mathcal{R}_b(\alpha \mid r) \cap \mathcal{R}_d(\alpha \mid r) \cap \mathcal{R}_c^c(\alpha \mid r)$  in p - q plane with  $r > r_{n,\alpha}$  for competitive mediation when (A)  $\hat{a}\hat{b}\hat{c} \geq 0$  and (B)  $\hat{a}\hat{b}\hat{c} < 0$ .

in Figure S1.1. When  $\hat{a}\hat{b}\hat{c} \geq 0$ , it suffices to show that  $r_{n,\alpha}(p^2+1)^{1/2} > \max\{0, rp - p_{n,\alpha}(r^2+1)^{1/2}\}$  for some  $p > p_{n,\alpha}$ , which always holds for  $p \in (p_{n,\alpha}, p_{n,\alpha}(r^2+1)^{1/2}/r)$ . When  $\hat{a}\hat{b}\hat{c} < 0$ , it suffices to show that  $r_{n,\alpha}(p^2+1)^{1/2} > 0$  for some  $p > p_{n,\alpha}$ , which always holds. We thereby conclude the proof of Theorem 4.

As shown in Figure S1.1, the intersection of  $\mathcal{R}_{a\times b}(\alpha)$ ,  $\mathcal{R}_d(\alpha)$  and  $\bar{\mathcal{R}}_c(\alpha)$  under  $\hat{a} \times \hat{b} \times \hat{c} \geq 0$  is a subset of that under  $\hat{a} \times \hat{b} \times \hat{c} < 0$ , which implies the total-effect test is more likely to be erroneous for establishing competitive mediation when  $\hat{a} \times \hat{b} \times \hat{c} < 0$ .

#### S1.7 Proof of Theorem 5

We show that  $\bar{\mathcal{R}}_c(\alpha|r) \cap \mathcal{R}_{a \times b}(\alpha|r) \cap \mathcal{R}_d(\alpha|r) \neq \emptyset$  for some r when  $\hat{a}\hat{b}\hat{d} < 0$ . We only consider the case where  $r > z_{\alpha/2}/\sqrt{n-2}$  since  $\mathcal{R}_{a \times b}(\alpha|r) = \emptyset$  when this condition doesn't hold. The expression of  $\mathcal{R}_d(\alpha|r)$  is the same as that under the LSE-F framework. As  $\bar{\mathcal{R}}_c(\alpha|r) = \{p \geq 0, q \leq r_{n,\alpha}(p^2+1)^{1/2}\}$  and  $\mathcal{R}_{a \times b}(\alpha|r) = \{p > p_0(r)\}$ , the observation that  $\bar{\mathcal{R}}_c(\alpha|r) \cap \mathcal{R}_{a \times b}(\alpha|r) \cap$   $\mathcal{R}_d(\alpha|r) \neq \emptyset$  is trivial.

## S2. Simulations for Competitive Mediation

This section presents the results of Monte Carlo simulation for competitive mediation under LSE-F, LSE-Sobel and LAD-Z frameworks.

To validate Theorem 4, we generate the simulated data from model (2.1) and (2.2) as follows:

$$n \sim \text{Unif}(\{10, \dots, 100\}), \quad (i_M, i_Y, a, b, d) \sim \text{Unif}[-1, 1]^5,$$
 
$$X \sim N(0, 1), \quad \sigma_M^2 \text{ and } \sigma_Y^2 \sim \text{Inv-Gamma}(1, 1).$$

A total of 10,000 independent datasets of different sample sizes were simulated. For each simulated dataset, the LSEs  $(\hat{a}, \hat{b}, \hat{c}, \hat{d})$  and their p-values  $(p_a, p_b, p_c, p_d)$  under the LSE-F framework are calculated. If Theorem 4 holds, then when for any fixed  $\alpha \in (0,1)$ , we have  $\{p_c \geq \alpha\} \cap \{\hat{a}\hat{b}\hat{d} < 0\} \neq \emptyset$  if  $\max(p_a, p_b, p_d) < \alpha$ .

Figure S2.2 (A) checks the p-value condition when  $\alpha=0.1$  by demonstrating each simulated dataset with one point in a 2-dimensional space with  $\max(p_a,p_b,p_d)$  and  $p_c$  be the X and Y-axis, respectively. The solid circles stand for datasets satisfying  $\max(p_a,p_b,p_d)<\alpha$  and  $\hat{a}\hat{b}\hat{d}<0$ , gray crossings represent data sets such that  $\max(p_a,p_b,p_d)\geq\alpha$  or  $\hat{a}\hat{b}\hat{d}\geq0$ , and the dark gray dashed line represents  $p_c=\alpha$ . Solid circles above the line  $p_c=\alpha$  form an empirical version of set  $\{p_c\geq\alpha\}$ . We can see that when  $\max(p_a,p_b,p_d)<\alpha=0.1$ ,  $\{p_c\geq\alpha\}\cap\{\hat{a}\hat{b}\hat{d}<0\}$  is not empty. To check the theoretical result for different values of  $\alpha$ , the proportion of datasets satisfying  $p_c\geq\alpha$  for 1000 evenly spaced values of  $\alpha$  in (0.01,0.99) when  $\max(p_a,p_b,p_d)<\alpha$  and  $\hat{a}\hat{b}\hat{d}<0$  under LSE-F framework is shown in Figure

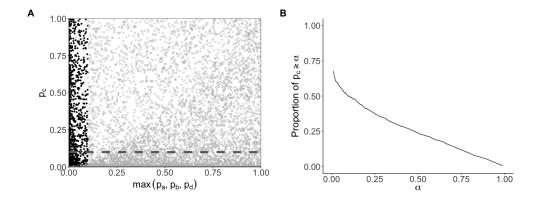


Figure S2.2: (A) Scatter plot of p-values with  $\alpha = 0.1$  under LSE-F framework: black solid circles represent datasets with  $\max(p_a, p_b, p_d) < \alpha$  and  $\hat{a}\hat{b}\hat{d} < 0$ , grey crossings represent datasets with  $\max(p_a, p_b, p_d) \geq \alpha$  or  $\hat{a}\hat{b}\hat{d} \geq 0$ , and the dark gray dashed line represents  $p_c = \alpha$ . (B) Proportion of datasets satisfying  $p_c \geq \alpha$  for different  $\alpha$  when  $\max(p_a, p_b, p_d) < \alpha$  and  $\hat{a}\hat{b}\hat{d} < 0$  under LSE-F framework.

S2.2 (B). It implies that the total-effect test will reject competitive mediation erroneously with quite large probability.

Similar analysis under LSE-Sobel framework and LAD-Z framework could be conducted to test whether a similar result holds for other frameworks for establishing competitive mediation. For LSE-Sobel framework, we calculated the LSEs  $(\hat{a}, \hat{b}, \hat{c}, \hat{d})$  for each simulated dataset using the same group of simulated datasets. p-values  $(p_c, p_d)$  of F-test as well as the p-value  $p_{ab}$  of Sobel test for  $a \times b$  are calculated. If a similar result holds for LSE-Sobel framework, we could expect to see for any fixed  $\alpha \in (0, 1)$ , when  $\max(p_{ab}, p_d) < \alpha$ , we have  $\{p_c \geq \alpha\} \cap \{\hat{a}\hat{b}\hat{d} < 0\} \neq \emptyset$ , which is supported by the results in Figure S2.3.

For LAD-Z framework, The LAD estimator  $\hat{a}, \hat{b}, \hat{d}, \hat{c}$  as well as their corresponding p-values under Z-test are calculated. Similarly, If  $\{p_c \geq \alpha\} \cap \{\hat{a}\hat{b}\hat{d} < 0\}$ 

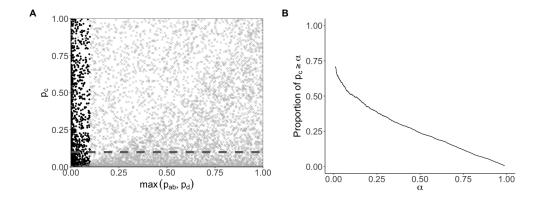


Figure S2.3: (A) Scatter plot of p-values with  $\alpha = 0.1$  under LSE-Sobel framework: black solid circles represent datasets with  $\max(p_{ab}, p_d) < \alpha$  and  $\hat{a}\hat{b}\hat{d} < 0$ , grey crossings represent datasets with  $\max(p_{ab}, p_d) \geq \alpha$  or  $\hat{a}\hat{b}\hat{d} \geq 0$ , and the dark gray dashed line represents  $p_c = \alpha$ . (B) Proportion of datasets satisfying  $p_c \geq \alpha$  for different  $\alpha$  when  $\max(p_{ab}, p_d) < \alpha$  and  $\hat{a}\hat{b}\hat{d} < 0$  under LSE-Sobel framework.

 $0\} \neq \emptyset$  for any fixed  $\alpha \in (0,1)$  when  $\max(p_a, p_b, p_d) < \alpha$ , the same conclusion can be reached under LAD-Z framework. Results are shown in Figure S2.4.

## References

Baron, R. M. and D. A. Kenny (1986). The moderator–mediator variable distinction in social psychological research: Conceptual, strategic, and statistical considerations. *Journal of personality and social psychology* 51(6), 1173.

Benjamini, Y., R. D. De Veaux, B. Efron, S. Evans, M. Glickman, B. I. Graubard, X. He, X.-L. Meng, N. M. Reid, S. M. Stigler, et al. (2021). Asa president's task force statement on statistical significance and replicability. *CHANCE 34* (4), 10–11.

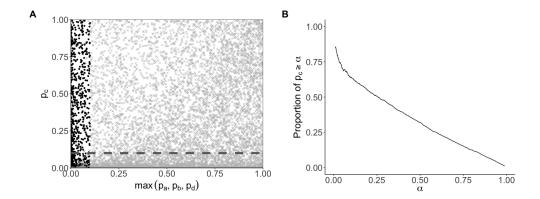


Figure S2.4: (A) Scatter plot of p-values with  $\alpha=0.1$  under LAD-Z framework: black solid circles represent datasets with  $\max(p_a,p_b,p_d)<\alpha$  and  $\hat{a}\hat{b}\hat{d}<0$ , grey crossings represent datasets with  $\max(p_a,p_b,p_d)\geq\alpha$  or  $\hat{a}\hat{b}\hat{d}\geq0$ , and the dark gray dashed line represents  $p_c=\alpha$ . (B) Proportion of datasets satisfying  $p_c\geq\alpha$  for different  $\alpha$  when  $\max(p_a,p_b,p_d)<\alpha$  and  $\hat{a}\hat{b}\hat{d}<0$  under LAD-Z framework.

Breslow, N. E., N. E. Day, and E. Heseltine (1980). Statistical methods in cancer research.

Busse, C., M. D. Mahlendorf, and C. Bode (2016). The abc for studying the too-much-of-a-good-thing effect: A competitive mediation framework linking antecedents, benefits, and costs. *Organizational Research Methods* 19(1), 131–153.

Cliff, N. and M. Earleywine (1994). All predictors are 'mediators' unless the other predictor is a 'suppressor,'. *Unpublished manuscript*.

Cohen, J., P. Cohen, S. G. West, and L. S. Aiken (2013). Applied multiple regression/correlation analysis for the behavioral sciences. Routledge.

Collins, L. M., J. J. Graham, and B. P. Flaherty (1998). An alternative framework for defining mediation. *Multivariate Behavioral Research* 33(2), 295–

- Conger, A. J. (1974). A revised definition for suppressor variables: A guide to their identification and interpretation. *Educational and psychological measurement* 34(1), 35–46.
- Davis, J. A. (1985). The logic of causal order. Number 55. Sage.
- Editorial (2019). It's time to talk about ditching statistical significance. Nature 567, 283.
- Finney Rutten, L. J., K. D. Blake, V. G. Skolnick, T. Davis, R. P. Moser, and B. W. Hesse (2020). Data resource profile: the national cancer institute's health information national trends survey (hints). *International journal of epidemiology* 49(1), 17–17j.
- Gopalakrishnan, S. and H. Zhang (2019). Client dependence: A boon or bane for vendor innovation? a competitive mediation framework in it outsourcing. *Journal of Business Research* 103, 407–416.
- Hamilton, D. (1987). Sometimes r 2; r 2 yx 1+ r 2 yx 2: Correlated variables are not always redundant. The American Statistician 41(2), 129–132.
- Hayes, A. F. (2009). Beyond baron and kenny: Statistical mediation analysis in the new millennium. *Communication monographs* 76(4), 408–420.
- Hayes, A. F. (2022). Introduction to Mediation, Moderation, and Conditional Process Analysis - A Regression-Based Approach. Guilford Press.
- Horst, P. et al. (1941). The role of predictor variables which are independent of the criterion. *Social Science Research Council* 48(4), 431–436.
- Jiang, S. and P. L. Liu (2020). Digital divide and internet health information seeking among cancer survivors: a trend analysis from 2011 to 2017. *Psycho-Oncology* 29(1), 61–67.
- Jiang, Y., X. Zhao, L. Zhu, J. S. Liu, and K. Deng (2021). Total-effect

- test is superfluous for establishing complementary mediation. *Statistica Sinica* 31(4), 1961–1983.
- Judd, C. M. and D. A. Kenny (1981a). Estimating the effects of social intervention. Cambridge University Press.
- Judd, C. M. and D. A. Kenny (1981b). Process analysis: Estimating mediation in treatment evaluations. *Evaluation review* 5(5), 602–619.
- Kelley, K. and K. J. Preacher (2012). On effect size. *Psychological Methods* 17(2), 137–152. doi: 10.1037/a0028086.
- Kenny, D., D. Kashy, and N. Bolger (1998). Data analysis in social psychology (in d. gilbert, s. fiske, & g. lindzey (eds.). the handbook of social psychology (vol. 1, pp. 233–265).
- Kenny, D. A. (2008). Reflections on mediation. Organizational research methods 11(2), 353–358.
- Kenny, D. A. (2021). Mediation. http://davidakenny.net/cm/mediate.htm. Update May 4, 2021; access Jan 23, 2023.
- Kontos, E., K. D. Blake, W. Y. S. Chou, and A. Prestin (2014). Predictors of ehealth usage: insights on the digital divide from the health information national trends survey 2012. *Journal of medical Internet research* 16(7), e172.
- Liu, P. L., A. Chang, M. T. Liu, F. Y. Jizhou, W. Jiao, H. S. Ao, W. Hu, K. Xu, and X. Zhao (2023). Effect of information encounter on concerns over healthy eating–mediated through body comparison and moderated by body mass index or body satisfaction. *BMC Public Health* 23(254), 1–13.
- Liu, P. L., J. F. Ye, H. S. Ao, S. Sun, Y. Zheng, Q. Li, G. C. Feng, H. Wang, and X. Zhao (2023). Effects of electronic personal health information technology on american women's cancer screening behaviors mediated through

- cancer worry: Differences and similarities between 2017 and 2020. *DIGI-TAL HEALTH 9*, 20552076231185271.
- Liu, P. L., L. Zhang, X. Ma, and X. Zhao (2023). Communication matters: The role of patient-centered communication in improving old adults' health competence and health outcomes. *Health Communication*, 1–13. DOI:10.1080/10410236.2023.2166209.
- Liu, P. L., X. Zhao, and B. Wan (2023). Covid-19 information exposure and vaccine hesitancy: The influence of trust in government and vaccine confidence. *Psychology, Health & Medicine* 28(1), 27–36.
- Liu, P. L., X. Zhao, and J. F. Ye (2022). The effects of the use of patient-accessible electronic health record portals on cancer survivors' health outcomes: Cross-sectional survey study. *Journal of Medical Internet Research* 24(10), e39614.
- Lord, F. M., M. R. Novick, and A. Birnbaum (1968). Statistical theories of mental test scores. 1968. *Reading: Addison-Wesley Google Scholar*.
- MacKinnon, D. P. (2000). Contrasts in multiple mediator models. *Multivariate applications in substance use research: New methods for new questions* 141, 160.
- MacKinnon, D. P., A. J. Fairchild, and M. S. Fritz (2007). Mediation analysis. Annu. Rev. Psychol. 58, 593–614.
- MacKinnon, D. P., J. L. Krull, and C. M. Lockwood (2000). Equivalence of the mediation, confounding and suppression effect. *Prevention science 1*, 173–181.
- MacKinnon, D. P., C. M. Lockwood, J. M. Hoffman, S. G. West, and V. Sheets (2002). A comparison of methods to test mediation and other intervening variable effects. *Psychological methods* 7(1), 83.
- Mathieu, J. E. and S. R. Taylor (2006). Clarifying conditions and decision

- points for mediational type inferences in organizational clarifying conditions and decision points for mediational type inferences in organizational behavior. *Journal of Organizational Behavior* 27, 1031–1056.
- McFatter, R. M. (1979). The use of structural equation models in interpreting regression equations including suppressor and enhancer variables. *Applied Psychological Measurement* 3(1), 123–135.
- Peng, X.-h., X.-d. Liu, S. Ao, Y. Chen, W. Jiao, Z.-L. Zhao, X.-c. Xian, and X.-s. Zhao (2020). Third-person perception and first-person factors: The case of media professionals from beijing and hunan, 2018. *Journalism Research* 170(6), 63–82,124.
- Pollard, D. (1991). Asymptotics for least absolute deviation regression estimators. *Econometric Theory* 7(2), 186–199.
- Preacher, K. J. and K. Kelley (2011). Effect size measures for mediation models: quantitative strategies for communicating indirect effects. *Psychological methods* 16(2), 93.
- Robinson, D. H., R. T. Fouladi, N. J. Williams, and S. J. Bera (2002). Some effects of including effect size and "what if" information. *The Journal of Experimental Education* 70(4), 365–382.
- Rose, B. M., G. N. Holmbeck, R. M. Coakley, and E. A. Franks (2004). Mediator and moderator effects in developmental and behavioral pediatric research. *Journal of Developmental & Behavioral Pediatrics* 25(1), 58–67.
- Rucker, D. D., K. J. Preacher, Z. L. Tormala, and R. E. Petty (2011). Mediation analysis in social psychology: Current practices and new recommendations. *Social and personality psychology compass* 5(6), 359–371.
- Schmidt, F. L. (1996). Statistical significance testing and cumulative knowledge in psychology: Implications for training of researchers. *Psychological*

- methods 1(2), 115.
- Sharpe, N. R. and R. Roberts (1997). The relationship among sums of squares, correlation coefficients, and suppression. *The American Statistician* 51(1), 46–48.
- Shrout, P. E. and N. Bolger (2002). Mediation in experimental and nonexperimental studies: new procedures and recommendations. *Psychological methods* 7(4), 422.
- Siegfried, T. (2015). P value ban: small step for a journal, giant leap for science. Science News.[Online: www. sciencenews. org/blog/context/p-value-ban-small-step-journalgiant-leap-science].
- Tzelgov, J. and A. Henik (1991). Suppression situations in psychological research: Definitions, implications, and applications. *Psychological bulletin* 109(3), 524.
- Velicer, W. F. (1978). Suppressor variables and the semipartial correlation coefficient. Educational and Psychological Measurement 38(4), 953–958.
- Wen, Z., L. Chang, K. T. Hau, and H. Liu (2004). Testing and application of the mediating effects. *Acta psychologica sinica* 36(05), 614.
- Wen, Z., J. Fang, J. Shen, Y. Tan, D. Li, and Y. Ma (2022). Analyses of mediating effects: the development of methods and models. *Advances in psychological Science* 29(8), 1331–1344.
- Wen, Z., K.-T. Hau, and L. Chang (2005). Testing and application of the mediating effects. *Acta psychologica sinica* 37(2), 268–274.
- Wen, Z. and B. Ye (2014). Analyses of mediating effects: the development of methods and models. *Advances in psychological Science* 22(5), 731–745.
- Wilkinson, L. (1999). Statistical methods in psychology journals: Guidelines and explanations. *American psychologist* 54(8), 594.

- Xiao, Y., H. Zhang, and D. Cervone (2018). Social functions of anger: A competitive mediation model of new product reviews. *Journal of Product Innovation Management* 35(3), 367–388.
- Xie, Z., A. Jo, and Y. R. Hong (2020). Electronic wearable device and physical activity among us adults: an analysis of 2019 hints data. *International Journal of Medical Informatics* 144, 104297.
- Zhao, X. (2017, November). Interpreting main effect with moderation a view through the prism of causal dissection. Shanghai, China, pp. 1–11. Antai College of Economics and Management, Shanghai Jiao Tong University: University of Macau.
- Zhao, X., Q. Chen, and B. Tong (2011, august). Does c'test help, anytime?—on communication fallacy of "effect to mediate". St. Louis, USA, pp. 1–60. Association for Education in Journalism and Mass Communication.
- Zhao, X., G. C. Feng, S. H. Ao, and P. L. Liu (2022). Interrater reliability estimators tested against true interrater reliabilities. BMC Medical Research Methodology 22(1), 232.
- Zhao, X., G. C. Feng, J. S. Liu, and K. Deng (2018). We agreed to measure agreement redefining reliability de-justifies krippendorff's alpha. *China Media Research* 14(2), 1–15.
- Zhao, X., H. H. Lu, S. Liao, Z. V. Liao, Y. l. Ng, Q. Shen, D. Wang, J. J. Xing, X. J. Zhang, and E. Z. S. Zhao (2016, august). Enough, just, and just enough information—inverted-u effect of title length on online read and relay. Leicester, UK, pp. 1–42. International Association for Media and Communication Research: University of Leicester.
- Zhao, X., J. G. Lynch Jr, and Q. Chen (2010). Reconsidering baron and kenny: Myths and truths about mediation analysis. *Journal of consumer research* 37(2), 197–206.

- Zhao, X. and X. J. Zhang (2014). Emerging methodological issues in quantitative communication research. *New trends in communication studies*, *II*, 953–978. Hong, J. (ed.). Beijing: Tsinghua University Press. https://repository.um.edu.mo/handle/10692/37055.
- Zhao, X., J. H. Zhu, H. Li, and G. L. Bleske (1994). Media effects under a monopoly: The case of beijing in economic reform. *International Journal of Public Opinion Research* 6(2), 95–117.