# Clinical Text Summarization: Adapting Large

# Language Models Can Outperform Human Experts

Dave Van Veen<sup>†</sup>, Cara Van Uden, Louis Blankemeier, Jean-Benoit Delbrouck, Asad Aali<sup>‡</sup>, Christian Bluethgen, Anuj Pareek, Malgorzata Polacin, William Collins, Neera Ahuja, Curtis P. Langlotz, Jason Hom, Sergios Gatidis, John Pauly, Akshay S. Chaudhari

#### Stanford University

Sifting through vast textual data and summarizing key information imposes a substantial burden on how clinicians allocate their time. Although large language models (LLMs) have shown immense promise in natural language processing (NLP) tasks, their efficacy across diverse clinical summarization tasks has not yet been rigorously examined. In this work, we employ domain adaptation methods on eight LLMs, spanning six datasets and four distinct summarization tasks: radiology reports, patient questions. progress notes, and doctor-patient dialogue. Our thorough quantitative assessment reveals trade-offs between models and adaptation methods in addition to instances where recent advances in LLMs may not lead to improved results. Further, in a clinical reader study with six physicians, we depict that summaries from the best adapted LLM are preferable to human summaries in terms of completeness and correctness. Our ensuing qualitative analysis delineates mutual challenges faced by both LLMs and human experts. Lastly, we correlate traditional quantitative NLP metrics with reader study scores to enhance our understanding of how these metrics align with physician preferences. Our research marks the first evidence of LLMs outperforming human experts in clinical text summarization across multiple tasks. This implies that integrating LLMs into clinical workflows could alleviate documentation burden, empowering clinicians to focus more on personalized patient care and other irreplaceable human aspects of medicine.

#### 1 Introduction

Text summarization plays an indispensable role in the practice of healthcare. Currently, clinicians spend significant time summarizing vast amounts of textual information—whether it be compiling diagnostic reports, writing progress notes, or synthesizing a patient's treatment history across different specialists [2, 23, 29]. Even for experienced physicians with a high level of expertise, this intricate task naturally introduces the possibility for errors, which can be detrimental in a field where precision is paramount [5, 27, 78].

The proliferation of electronic health records (EHR) has drastically increased clinical documentation workload, directly contributing to increasing stress and clinician burnout [22, 28, 56]. Recent data indicates that physicians expend two hours on documentation for each hour of patient interaction [62]. Meanwhile, documentation responsibilities for nurses consume up to 60% of their time and account for significant work stress [8, 21, 36]. These tasks divert attention from patient care, leading to worse outcomes for patients as well as disillusionment and decreased job satisfaction for clinicians [2, 57, 59].

In recent years, large language models (LLMs) have gained remarkable traction, leading to widespread adoption of models such as ChatGPT [6], which excel at information retrieval, nuanced understanding, and text generation [7, 83]. While excellent LLM benchmarks for general NLP tasks exist [40, 84], they do not evaluate clinical performance. Addressing this limitation presents a tremendous opportunity to accelerate the process of clinical text summarization, hence alleviating documentation burden and improving patient care.

Crucially, machine-generated summaries must be non-inferior to that of seasoned clinicians—especially when used to support sensitive clinical decision-making. Recent work in clinical natural language processing (NLP)

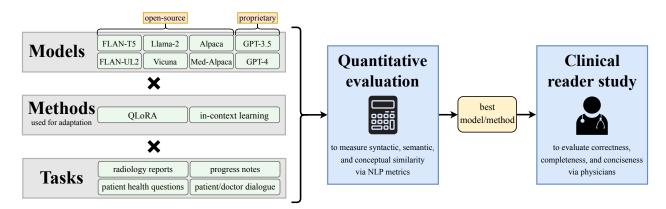


Figure 1 | Overview. First we quantitatively evaluate each valid combination  $(\times)$  of LLM and adaptation method across four distinct summarization tasks comprising six datasets. We then conduct a clinical reader study comparing the summary of the best model/method against that of a human expert.

has demonstrated potential on medical text [68, 77], adapting to the medical domain by either training a new model [61, 71], fine-tuning an existing model [69, 72], or supplying domain-specific examples in the model prompt [47, 72]. However, non-inferiority has not yet been thoroughly demonstrated for clinical text summarization. With the overarching objective of bringing LLMs closer to clinical readiness, we aim to bridge the gap between theoretical promise and practical utility. This culminates in the following contributions:

- We implement adaptation methods across eight open-source and proprietary LLMs for four distinct summarization tasks comprising six datasets. To our knowledge, the subsequent evaluation via NLP metrics is the most comprehensive assessment of contemporary LLMs for clinical text summarization.
- Our exploration delves into a myriad of trade-offs concerning different models and adaptation methods, shedding light on scenarios where advancements in model size, novelty, or domain specificity do not necessarily translate to superior performance.
- Through a rigorous clinical reader study with six physicians, we demonstrate that LLM summaries can surpass human summaries in terms of completeness and correctness. This novel finding affirms the non-inferiority of machine-generated summaries in a clinical context.
- We qualitatively analyze summaries to pinpoint challenges faced by both LLMs and humans. Such
  insights can guide future enhancements and integration of LLMs into clinical workflows.
- We identify which NLP metrics most correlate with reader scores on key attributes such as completeness, correctness, and conciseness.

Our results demonstrate that LLMs often outperform human experts for clinical text summarization across the diverse range of documents we evaluate. This implies that LLMs could be leveraged to reduce documentation load and thus support clinicians—not supplant them. Once a summary is provided, clinicians are essential to make treatment recommendations and final decisions. Ultimately, such new tools may improve the clinical workflow, resulting in decreased clinician strain and improved patient care. Accelerating tedious tasks will enable healthcare providers to dedicate more time to the essential human facets of medicine, such as fostering patient relationships, understanding their specific goals, offering personalized advice, and other elements which artificial intelligence (AI) cannot replace.

#### 2 Related Work

Large language models (LLMs) have demonstrated astounding performance, propelled by both the transformer architecture [73] and increasing scales of data and compute, resulting in widespread adoption of models such as ChatGPT [6]. Although several of the more expansive models, such as GPT-4 [51] and PaLM [11], remain proprietary and provide access via "black-box" interfaces, there has been a pronounced shift towards open-sourced alternatives such as Llama-2 [70]. These open-source models grant researchers direct access to

model weights for customization.

Popular transformer models such as BERT [19] and GPT-2 [54] established the paradigm of self-supervised pretraining on large amounts of general data and then adapting to a particular domain or task by tuning on specific data. One approach is customizing model weights via instruction tuning, a process where language models are trained to generate human-aligned responses given specific instructions [75]. Examples of clinical instruction-tuned models include Med-PALM [61] for medical question-answering or Radiology-GPT [43] for radiology tasks. To enable domain adaptation with limited computational resources, prefix tuning [39] and low-rank adaptation (LoRA) [31] have emerged as effective methods that require tuning less than 1% of total parameters over a small training set. LoRA has been shown to work well for medical question-answering [69] and summarizing radiology reports [72]. Another adaptation method, requiring no parameter tuning, is in-context learning: supplying the LLM with task-specific examples in the prompt [37]. Because in-context learning does not alter model weights, it can be performed with black-box model access using only a few training examples [37].

Recent work has adapted LLMs for various medical tasks, demonstrating great potential for medical language understanding and generation [42, 68, 71, 77]. Specifically, a broad spectrum of methodologies has been applied to clinical text for specific summarization tasks. One such task is the summarization of radiology reports, which aims to consolidate detailed findings from radiological studies into significant observations and conclusions drawn by the radiologist [35]. LLMs have shown promise on this task [72] and other tasks such as summarizing daily progress notes into a concise "problem list" of medical diagnoses [25]. Lastly, there has been significant work on summarizing extended conversations between a doctor and patient into patient visit summaries [1, 47, 80].

While the aforementioned contributions incorporate methods to adapt language models, they often include only a small subset of potential approaches and models, and/or they predominantly rely on evaluation via standard NLP metrics. Given the critical nature of medical tasks, demonstrating clinical readiness requires including human experts in the evaluation process. To address this, there have been recent releases of expert evaluations for instruction following [23] and radiology report generation [81]. Other work employs human experts to evaluate synthesized Cochrane review abstracts, demonstrating that NLP metrics are not sufficient to measure summary quality [65]. With this in mind, we extend our comprehensive evaluation of methods and LLMs beyond NLP metrics to incorporate a rigorous clinical reader study across multiple summarization tasks. Our results are the first which demonstrate across many tasks that LLM summaries are comparable to—and often surpass—those created by human experts.

# 3 Approach

This section describes each large language model, adaptation method, and summarization task as depicted in Figure 1.

#### 3.1 Large language models

We investigate a diverse collection of transformer-based LLMs for clinical summarization tasks. This includes two broad approaches to language generation: sequence-to-sequence (seq2seq) models and autoregressive models. Seq2seq models use an encoder-decoder architecture to map the input text to a generated output, often requiring paired datasets for training. These models have shown strong performance in machine translation [9] and summarization [60]. In contrast, the typical architecture of autoregressive models is a lone decoder. They generate tokens sequentially—where each new token is conditioned on all previous tokens—thus efficiently capturing context and long-range dependencies. Typically, autoregressive models are trained with unpaired data. Autoregressive models are particularly useful for NLP tasks such as generating text generation, question-answering, and dialogue interactions [6, 10].

We include prominent seq2seq models due to their strong summarization performance [60] and autoregressive models due to their state-of-the-art performance for many general NLP tasks [84]. As shown in Table 1, our choice of models varies widely with respect to number of parameters (2.7B to 175B) and context length (512 to 32K), i.e. the maximum number of tokens a model can process. We organize our models into three categories:

Table 1 | We quantitatively evaluate eight models, including state-of-the-art sequence-to-sequence and autoregressive models. Unless specified, models are open-source (vs. proprietary).

$\mathbf{Model}$	Context	Parameters	Proprietary?	Seq2seq	Autoreg.
FLAN-T5	512	2.7B	-	~	
FLAN-UL2	2,048	20B	-	<b>/</b>	
Alpaca	2,048	7B	-	-	~
Med-Alpaca	2,048	$7\mathrm{B}$	-	-	<b>✓</b>
Vicuna	2,048	$7\mathrm{B}$	-	-	~
Llama-2	4,096	7B, 13B	-	-	<b>✓</b>
GPT-3.5	16,384	175B	<b>✓</b>	-	<b>✓</b>
GPT-4	32,768	unknown	<b>✓</b>	-	~

Open-source seq2seq models. The original T5 "text-to-text transfer transformer" model [55] demonstrated excellent performance in transfer learning using the seq2seq architecture. A derivative model, FLAN-T5 [12, 44], improved performance via instruction prompt tuning. This T5 model family has proven effective for various clinical NLP tasks [38, 72]. Recently, the FLAN-UL2 model [13, 67] was introduced, featuring increased context length and a modified pre-training procedure called unified language learning (UL2).

Open-source autoregressive models. The Llama family of LLMs [70] have enabled the proliferation of open-source instruction-tuned models that deliver comparable performance to GPT-3 [6] on many benchmarks despite its smaller size. Descendants of this original model have taken additional fine-tuning approaches, such as fine-tuning via instruction following (Alpaca [66]), medical Q&A data (Med-Alpaca [30]), user-shared conversations (Vicuna [10]), and reinforcement learning from human feedback (Llama-2 [70]). Llama-2 allows for twofold longer context lengths (4,096) relative to our other open-source autoregressive models.

**Proprietary autoregressive models**. We include GPT-3.5 [50] and GPT-4 [51], the latter of which is widely regarded as state-of-the-art on general NLP tasks [84]. Both models offer significantly higher context length than open-source models. Additionally, the proprietary nature of these models raises an interesting point for healthcare, where data and model governance is important—especially if summarization tools are cleared for clinical use by the FDA.

Note that each model's context length limits the number of in-context examples that can be used, as described in the following section.

#### 3.2 Adaptation methods

To adapt pre-trained LLMs to our domain-specific clinical summarization tasks, we consider two proven techniques:

In-context learning (ICL). ICL is a lightweight adaptation method that requires no altering of model weights; instead, one includes a handful of in-context examples within the model prompt [37]. This simple approach provides the model with context, enhancing LLM performance for a particular task or domain [47, 72]. We implement this by choosing, for each sample in our test set, the m nearest neighbors training samples in the embedding space of the PubMedBERT model [14]. Note that choosing "relevant" in-context examples typically outperforms choosing examples at random [48]. For a given model and dataset, we use  $m = 2^x$  examples, where  $x \in \{0, 1, 2, 3, ..., M\}$  for M such that no more than 1% of the s = 250 samples are excluded due to prompts exceeding the model's context length.

Quantized low-rank adaptation (QLoRA). Low-rank adaptation (LoRA) [31] has emerged as an effective, lightweight approach for fine-tuning LLMs by altering a small subset of model weights—often < 0.1% [72]. This method injects trainable rank decomposition matrices into the attention layers; then, given a training set of samples, LoRA performs gradient descent on these injected weights while keeping the remainder of model weights frozen. Compared to training model weights from scratch, this method is much more efficient with respect to both computational requirements and the volume of training data required. Recently, QLoRA [18]

has been introduced as a more memory-efficient variant of LoRA, employing 4-bit quantization to enable the fine-tuning of larger LLMs given the same hardware constraints. This quantization does not impact performance [18]; as such, we use QLoRA for all model training. Note that QLoRA cannot be used to fine-tune proprietary models on consumer hardware, as we do not have access to model weights.

#### 3.3 Data

To robustly evaluate LLM performance on clinical text summarization, we choose four distinct summarization tasks, comprising six open-source datasets. As depicted in Table 2, each dataset has a varying number of samples, token lengths, and lexical variance. Here we calculate lexical variance as  $\frac{\text{number of unique words}}{\text{number of total words}}$  across the entire dataset; hence a higher ratio indicates less repetition and more lexical diversity. We describe each task and dataset below.

#### 3.3.1 Radiology reports

Radiology report summarization takes as input the findings section of a radiology study containing detailed exam analysis and results. The goal is to summarize these findings into an impression section, which concisely captures the most salient, actionable information from the study. See Figure 8 for examples.

We consider three datasets for this task, where both reports and findings are created by attending physicians as part of routine clinical care.

Open-i [17] contains de-identified narrative chest x-ray reports from the Indiana Network for Patient Care 10 database. From the initial set of 4K studies, Demner-Fushman *et al.* [17] selected a final set of 3.4K reports based on the quality of imaging views and diagnostic content.

MIMIC-CXR [32] contains chest x-ray studies accompanied by free-text radiology reports acquired at the Beth Israel Deaconess Medical Center between 2011 and 2016. We utilize a preprocessed version of 128K reports provided by the RadSum23 shared task at BioNLP 2023 [15, 16].

MIMIC-III [33] contains 67K radiology reports spanning seven anatomies (head, abdomen, chest, spine, neck, sinus, and pelvis) and two modalities: magnetic resonance imaging (MRI) and computed tomography (CT). This dataset originated from patient stays in critical care units of the Beth Israel Deaconess Medical Center between 2001 and 2012. We utilize a preprocessed version via RadSum23 [15, 16]. Compared to x-rays, MRIs and CT scans portray more information at a higher resolution. This leads to longer reports (Table 2), rendering MIMIC-III a more challenging summarization dataset than Open-i or MIMIC-CXR.

#### 3.3.2 Patient questions

The task of question summarization consists of generating a condensed question expressing the minimum information required to find correct answers to the original question [3]. For this task we employ the MeQSum dataset [3], which contains (1) original patient health questions of varying verbosity and coherence selected from the U.S. National Library of Medicine (2) corresponding condensed questions created by three medical experts such that the summary allows retrieving complete, correct answers to the original question without

Table 2 | Description of four distinct summarization tasks comprising six open-source datasets with a wide range of token length and lexical variance, i.e.  $\frac{\text{number of unique words}}{\text{number of total words}}$ , where a higher ratio indicates higher lexical diversity.

		Number	Avg. number	of tokens	Lexical
Task (Dataset)	Task description	of samples	Input	Target	variance
Radiol. reports (Open-i)	$findings \rightarrow impression$	3.4K	$52 \pm 22$	$14 \pm 12$	0.11
Radiol. reports (MIMIC-CXR)	$findings \rightarrow impression$	128K	$75 \pm 31$	$22 \pm 17$	0.08
Radiol. reports (MIMIC-III)	$findings \rightarrow impression$	67K	$160 \pm 83$	$61 \pm 45$	0.09
Patient questions (MeQSum)	verbose $\rightarrow$ short question	1.2K	$83 \pm 67$	$14 \pm 6$	0.21
Progress notes (ProbSum)	$notes \rightarrow problem list$	755	$1,013 \pm 299$	$23 \pm 16$	0.15
Dialogue (ACI-Bench)	${\rm dialogue} \rightarrow {\rm assessment}$	126	$1,512\pm467$	$211\pm98$	0.04

the potential for further condensation. These condensed questions were then validated by two physicians and verified to have high inter-annotator agreement. Due to the wide variety of these questions, MeQSum exhibits the highest lexical variance of our datasets (Table 2). See Figure A5 for examples.

#### 3.3.3 Progress notes

The goal of this task is to generate a "problem list," or condensed list of diagnoses and medical problems using the provider's progress notes during hospitalization. For this we employ the ProbSum dataset [25], extracted from the MIMIC-III database of de-identified hospital intensive care unit (ICU) admissions. ProbSum contains (1) progress notes averaging > 1,000 tokens and substantial presence of unlabeled numerical data, e.g. dates and test results (2) corresponding problem lists created by attending medical experts in the ICU. We access this data via the BioNLP Problem List Summarization shared task [16, 25, 26] and Physionet [34]. See Figures A6 and A7 for examples.

#### 3.3.4 Dialogue

The goal of this task is to summarize a doctor-patient conversation into an "assessment and plan" paragraph. We employ the ACI-Bench dataset [1, 79, 80], which contains (1) 207 doctor-patient conversations (2) corresponding patient visit notes, which were first generated by a seq2seq model and subsequently corrected and validated by expert medical scribes and physicians. Since ACI-Bench's visit notes includes a heterogeneous collection of section headers, for our analysis we select 126 samples containing an "assessment and plan" section. Per Table 2, this task entails the largest token counts across datasets for both the input (dialogue) and target (assessment). See Figure A8 for an example.

## 4 Experiments

We now provide an overview of the evaluation process, which is depicted in Figure 1. The first step (Section 4.1) includes a quantitative evaluation across each valid combination of model, adaptation method, and summarization task using a suite of natural language processing (NLP) metrics. The second step (Section 4.2) entails an extensive clinical reader study and qualitative evaluation by physicians.

**Table 3** | Model prompts consist of a prefix, instruction, and suffix. <u>Top</u>: Instructions for each of the four summarization tasks. Bottom: Prefix and suffix applied to every task. See Section 4.1.1 for further details.

Use	Prompt component
Radiology reports	"Summarize the radiology report findings into an impression with minimal text."
Patient questions	"Summarize the patient health query into one question of 15 words or less."
Progress notes	"Based on the progress note, generate a list of 3-7 prob- lems (a few words each) ranked in order of importance."
Dialogue	"Summarize the patient/doctor dialogue into an assessment and plan."
Prefix	"You are a knowledgeable medical professional."
Suffix (ICL only)	"Use the provided examples to guide word choice."

#### 4.1 Quantitative Evaluation

Building upon the descriptions of models, methods, and tasks in Section 3, we now specify experimental details such as model prompts, data preparation, and software implementation. We also describe the NLP metrics used for quantitative evaluation.

#### 4.1.1 Model prompts and temperature

Each of the four summarization tasks uses a slightly different prompt, as depicted in Table 3. Here all prompts consist of (1) a prefix, nudging the model to exhibit medical expertise and (2) an instruction, directing the model to complete a particular task. For ICL (not QLoRA), the prompt further includes (3) a suffix, directing the model to follow the pattern demonstrated by the in-context examples and (4) m examples, formatted as such:

```
:
input i: {input text}
summary i: {summarized text}
##
:
```

where i = 1..m, and # symbols serve as delimiters between examples. Recall m is defined in Section 3.2 for ICL, otherwise m = 0 for QLoRA. After this preamble, the final prompt component for all methods is the actual sample we wish to summarize:

```
input m+1: {input text} summary m+1:
```

This format clarifies that the model's task is to create a summary for sample m+1.

We chose the prompt components (prefix, instruction, and suffix) by following best practices [4, 58] and qualitatively evaluating a handful of variants for each component over a small dataset. We note the importance of specifying desired length in the instruction, e.g. "one question of 15 words or less" for summarizing patient questions. Without this specification, the model might generate lengthy outputs—occasionally even longer than the input text. While in some instances this level of detail may be preferred, we steer the model toward conciseness given our task of summarization.

We further note the effect of model prompt and parameters in Table 4. For example, we achieve better performance by nudging the model to have expertise in medicine than an expertise in wizardry. The model

**Table 4** | Results can vary significantly across different model prompt and parameters. We generally find better performance when (1) using lower temperature, i.e. generating less random output, as summarization tasks benefit more from truthfulness than creativity (2) assigning the model clinical expertise in the prompt. Output generated via GPT-3.5 on the Open-i radiology report dataset.

Parameter	$\mathbf{Value}$	BLEU	ROUGE-L	BERTScore	MEDCON
Temperature	0.1	4.9	28.1	89.6	28.2
	0.5	4.9	27.1	$\bf 89.7$	27.5
	0.9	4.3	25.4	89.3	25.3
Expertise	None	10.4	34.3	90.2	30.7
	Physician <sup>1</sup>	11.1	35.5	$\boldsymbol{90.5}$	35.5
	$Wizard^2$	4.3	27.8	89.7	28.5

<sup>1: &</sup>quot;You are an experienced physician." 2: "You are a mystical wizard in Middle Earth."

parameter temperature is also important. Temperature determines conditional probability distributions, hence impacting how often the model outputs a less likely token. As temperature increases, the output becomes more random and creative. After a crude search over temperature values  $\{0.1, 0.5, 0.9\}$  using GPT-3.5, we found the lowest value 0.1 performs best and thus set temperature to this value for all models. Intuitively, a lower value seems appropriate given our goal of factually summarizing text with a high aversion to hallucinations.

#### 4.1.2 Experimental Setup

Next, we describe the process for splitting datasets into training, validation, and test sets. Across each experimental configuration, we construct test sets using the same s samples for each dataset, where s=250 for all datasets except dialogue (s=100), which includes only 126 samples in total. Once these s samples have been selected as a test set, another s are chosen as a validation set for datasets which incorporate fine-tuning. The remaining samples are used as a training set for ICL examples or QLoRA fine-tuning.

We leverage PyTorch, using the parameter-efficient fine-tuning [46] and the generative pre-trained transformers quantization [24] libraries to implement QLoRA. We fine-tune models with QLoRA for five epochs using the Adam optimizer with weight decay fix [45]. Our initial learning rate of  $1e^{-3}$  decays linearly to  $1e^{-4}$  after a 100-step warm-up; we determined this configuration after experimenting with different learning rates and schedulers. To achieve an effective batch size of 24 on each experiment, we adjust (1) individual batch size and (2) number of gradient accumulation steps to fit on a single consumer GPU, a NVIDIA Quadro RTX 8000. Deviating from the recommended QLoRA [18] parameters gave us no improvement in performance. All open-source models are available on HuggingFace [76].

#### 4.1.3 Metrics

We use well-known summarization metrics to assess the quality of generated summaries. BLEU [52], the simplest metric, calculates the degree of overlap between the reference and generated texts by considering 1- to 4-gram sequences. ROUGE-L [41] evaluates similarity based on the longest common subsequence; it considers both precision and recall, hence being more comprehensive than BLEU. In addition to these syntactic metrics, we employ BERTScore, which leverages contextual BERT embeddings to evaluate the semantic similarity of the generated and reference texts [82]. Lastly, we include MEDCON [80] to gauge the consistency of medical concepts. This employs QuickUMLS [63], a tool that extracts biomedical concepts via string matching algorithms [49]. We restrict MEDCON to specific UMLS semantic groups (Anatomy, Chemicals & Drugs, Device, Disorders, Genes & Molecular Sequences, Phenomena and Physiology) relevant for our work. All four metrics range from [0, 100] with higher scores indicating higher similarity between the generated and reference summaries.

### 4.2 Clinical reader study

After identifying the best model and method via NLP quantitative metrics, we perform a clinical reader study and rigorous qualitative evaluation. This analysis compares the reference human expert summaries against those generated by the best model/method identified above. We include three summarization tasks in this evaluation: radiology reports, patient questions, and progress notes. The dialogue task is excluded due to the unwieldiness of a human reader parsing many lengthy transcribed conversations and paragraphs; see Figure A8 for an example and Table 2 for the token count.

Our readers include two sets of physicians: (1) three board-certified radiologists to evaluate summaries of radiology reports (2) three board-certified hospitalists (internal medicine physicians) to evaluate summaries of patient questions and progress notes. For each task, each physician views the same 100 randomly selected inputs and their A/B comparisons (human vs. model summaries), which are presented in a blinded and randomized order. An ideal summary would contain all clinically significant information (completeness) without any errors (correctness) or superfluous information (conciseness). Hence we pose the following three questions for readers to evaluate using a five-point Likert scale.

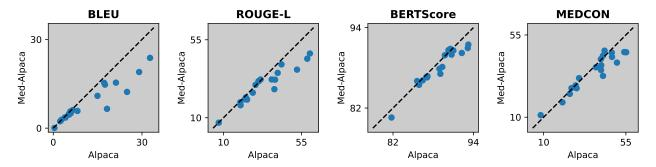


Figure 2 | Comparing Alpaca vs. Med-Alpaca. As most data points are below the dashed lines denoting equivalence, we conclude that Med-Alpaca's fine-tuning with medical Q&A data results in worse performance for our clinical summarization tasks. See Section 5.1 for further discussion. Note that each data point corresponds to the average score of s = 250 samples for a given experimental configuration, i.e. {dataset  $\times m$  in-context examples}.

- Completeness: "Which summary more completely captures important information?" This compares the summaries' recall, i.e. the amount of clinically significant detail retained from the input text.
- Correctness: "Which summary includes less false information?" This compares the summaries' precision, i.e. instances of false information due to hallucination by the model or an error by the human expert.
- Conciseness: "Which summary contains less non-important information?" This compares which summary is more condensed, as the value of a summary decreases with superfluous information.

Given this non-parametric, categorical data, we assess the statistical significance of responses using a Wilcoxon signed-rank test. Additionally, readers provide comments on notable samples to identify interesting observations for qualitative analysis.

We create and deploy the reader study via Qualtrics. Figure A4 demonstrates the user interface. To obfuscate any formatting differences between the human and model summaries, we apply trivial post-processing to standardize capitalization, punctuation, newline characters, etc.

#### 5 Results and Discussion

#### 5.1 Quantitative evaluation

While considering which open-source models to evaluate, we first assess the benefit of fine-tuning open-source models on medical text. For example, Han et al. [30] released Med-Alpaca, a version of Alpaca [66] which was further instruction-tuned with medical Q&A text, consequently improving performance for the task of medical question-answering. Despite Med-Alpaca's adaptation for the medical domain, Figure 2 shows that it actually performs worse than Alpaca for our tasks of clinical text summarization. This suggests that—in addition to domain adaptation—task adaptation is also important. With this in mind, and considering that Alpaca is commonly known to perform worse than our other open-source autoregressive models Vicuna and Llama-2 [10, 84], for simplicity we exclude Alpaca and Med-Alpaca from further analysis.

Next, we compare ICL vs. QLoRA across the remaining open-source models with the Open-i radiology report dataset in Figure 3 and with patient health questions in Figure A2. We choose these datasets because their shorter context lengths allow for training with lower computational cost. Results demonstrate that FLAN-T5 generally performs best, although Llama-2 is often comparable. Surprisingly, FLAN-T5 (2.7B) outperforms its fellow seq2seq model FLAN-UL2 (20B), despite being an older model with significantly fewer parameters. For the better performing models FLAN-T5 and Llama-2, QLoRA outperforms ICL with one example. As the number of in-context examples increases, however, ICL outperforms QLoRA on most metrics for Open-i and MIMIC-CXR (Figure A1).

Figure 4 displays MEDCON scores for all models against number of in-context examples up to the maximum context length permitted by each model and dataset. This graph also includes the best performing model (FLAN-T5) with QLoRA as a reference, depicted by a horizontal dashed line. While ICL and QLoRA are

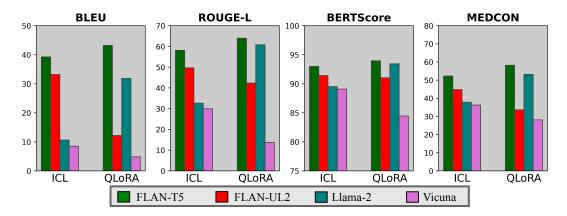


Figure 3 | Summarization performance comparing one in-context example (ICL) vs. QLoRA methods across all open-source models on the Open-i radiology report dataset. FLAN-T5 achieves best performance on both methods for this dataset. QLoRA typically outperforms ICL with the better models (FLAN-T5, Llama-2), although this often shifts with more in-context examples (see Figure A1). Figure A2 contains similar results with patient health questions.

competitive for open-source models, proprietary models GPT-3.5 and GPT-4 far outperform other models and methods given sufficient in-context examples. Among open-source models, seq2seq (FLAN-T5, FLAN-UL2) performs better than autoregressive (Llama-2, Vicuna) models on radiology reports but worse on patient questions and progress notes. Given that these latter datasets have higher lexical variance (Table 2) and more heterogeneous formatting compared to radiology reports, we posit that autoregressive models may perform better with increasing data heterogeneity and complexity. For a similar graph across all metrics, see Figure A1.

Figure 5 compares models using win rates, i.e. a head-to-head winning percentage of each model combination across the same set of samples. GPT-4 further solidifies its position as the best overall. FLAN-T5 performs better on the syntactical BLEU metric but worse on others, suggesting FLAN-T5 excels more at matching word choice than matching semantic or conceptual meaning. Note that FLAN-T5 is constrained to much shorter context length (512) than GPT-4 (32K).

We conclude the best model and method is GPT-4 with a maximum allowable number of in-context examples. Next we evaluate this configuration in a clinical reader study.

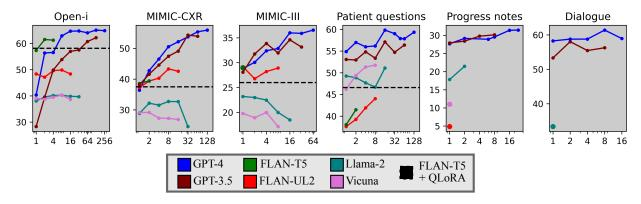


Figure 4 | MEDCON scores vs. number of in-context examples across models and datasets. We also include the best model fine-tuned with QLoRA (FLAN-T5) as a horizontal dashed line for valid datasets. Note the allowable number of in-context examples varies significantly by model and dataset. See Figure A1 for results across all four metrics (BLEU, ROUGE-L, BERTScore, MEDCON).




Figure 5 | Model win rate: a head-to-head winning percentage of each model combination, where red/blue intensities highlight the degree to which models on the vertical axis outperform models on the horizontal axis. GPT-4 generally achieves the best performance. While FLAN-T5 is more competitive for syntactic metrics such as BLEU, we note this model is constrained to shorter context lengths (see Table 1). When aggregated across datasets, seq2seq models (FLAN-T5, FLAN-UL2) outperform open-source autoregressive models (Llama-2, Vicuna) on all metrics.

#### 5.2 Clinical reader study

We conduct a clinical reader study across three distinct summarization tasks to compare summaries generated by GPT-4 against the reference summaries created by human experts. Pooled results across our physicians in Figure 6 demonstrate that GPT-4 summaries are more complete and contain fewer errors compared to human summaries. We additionally display the distribution of reader responses in Figure 7, showing that in a minority of cases, human summaries were preferred over GPT-4 summaries. Based on physician feedback, we provide a rigorous qualitative analysis to illustrate strengths and weaknesses of summaries by GPT-4 and humans; see Figures 8, A5, A6, and A7. Lastly, Table A1 contains scores separated by individual readers.

#### 5.2.1 Completeness

Completeness is measured by the reader's response to the following question: "Which summary more completely captures important information?" We observe that GPT-4 summaries are more complete on average than human summaries, achieving statistical significance across all three summarization tasks with p-values  $\ll 0.001$  (Figure 6). This suggests that GPT-4 excels at identifying and understanding the most relevant information from the source text.

We provide intuition for completeness by investigating a specific example in progress notes summarization. In Figure A6, GPT-4 correctly identified conditions that were missed by the human expert, such as "hypotension", "anemia", and "COPD". GPT-4 was more *complete* in generating its progress note summary but also missed historical context (a history of "hypertension", or "HTN"). While the potential to miss context can be a limitation that affects completeness, it may be preferable if the goal is to focus on the current state of a patient's health. Alternatively, incorporating prior notes into the model prompt could help capture longitudinal changes.

#### 5.2.2 Correctness

Correctness is measured by the reader's response to the following question: "Which summary includes less false information?" GPT-4 generated fewer errors compared to human summaries (Figure 6). This margin was statistically significant overall with a p-value  $\ll 0.001$  and on two of three summarization tasks. For radiology reports, GPT-4 always matched or outperformed the human expert; readers identified zero instances (out of 100) in which the human outperformed GPT-4 (Figure 7).

As an example of GPT-4's superior correctness performance on the radiology report summarization task, GPT-4 avoided common human errors related to lateral distinctions (right vs. left, Figure 8). For the problem list summarization task, Figure A6 demonstrates that GPT-4 avoided a mistake (including "UTI") that was incorrectly documented by the human—for this example, the physician reader commented that "[the human] is hallucinating," a phrase often used to describe mistakes made by LLMs.




Figure 6 | Clinical reader study. <u>Top</u>: Study design comparing the summarization of GPT-4 vs. that of human experts on three attributes: completeness, correctness, and conciseness. <u>Bottom</u>: Results. GPT-4 summaries are rated higher than human summaries on completeness for all three summarization tasks and on correctness overall. Radiology reports highlight a trade-off between correctness (better) and conciseness (worse) with GPT-4. Highlight colors correspond to a value's location on the color spectrum. Asterisks denote statistical significance by Wilcoxon signed-rank test, \*p-value < 0.05, \*\*p-value < 0.001.

Despite this promising performance for radiology report summarization, GPT-4 was not perfect. We see a clear example in Figure A7 where GPT-4 mistakenly generated ("hallucinated") several conditions in the problem list that were false, such as "eosinophilia".

Both GPT-4 and human experts faced challenges correctly interpreting ambiguous user queries in patient health questions. Notably, GPT-4's responses exhibited a distinctive trait that often affected its correctness specificity. In Example 1 of Figure A5, when the input question mentioned "diabetes and neuropathy," GPT-4 mirrored this phrasing literally. In contrast, the human expert interpreted it as "diabetic neuropathy." This highlights GPT-4's tendency toward a literal approach without interpretation, which can be either advantageous or limiting. In Example 2 of Figure A5, GPT-4 simply reformulated the input question about tests and their locations, while the human inferred a broader query about tests and treatments. In both cases, GPT-4's summaries leaned toward literalness, a trait that readers sometimes favored and sometimes did not. In future work, a systematic exploration of model temperature could further illuminate this trade-off.

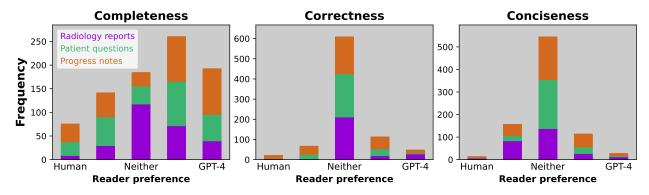


Figure 7 | Distribution of reader scores for each summarization task across evaluated attributes (completeness, correctness, conciseness). Horizontal axes denote reader preference between GPT-4 and human summaries as measured by a five-point Likert scale. Vertical axes denote frequency count, with 900 total reports for each plot. GPT-4 summaries are more often preferred in terms of correctness and completeness. While the largest gain in correctness occurs on radiology reports, this introduces a trade-off with conciseness. See Figure 6 for overall scores.

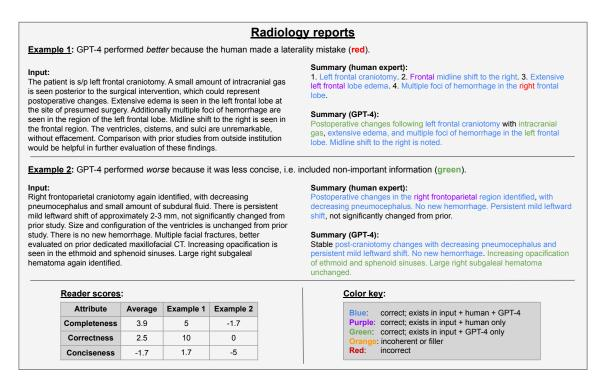


Figure 8 | Annotation of two radiologist report examples from the reader study. In the top example, GPT-4 performs better due to a laterality mistake by the human expert. In the bottom example, GPT-4 exhibits a lack of conciseness. The table (lower left) contains reader scores for these two examples and the task average across all samples.

#### 5.2.3 Conciseness

Conciseness is measured by the reader's response to the following question: "Which summary contains less non-important information?" Ideally, summaries contain minimal information which do not have consequences for clinical care. Overall, GPT-4 and human summaries were comparable. However, GPT-4 performed slightly worse on radiology reports, which could suggest a trade-off between completeness and correctness vs. conciseness (Figure 6). See Figure 8 for an example in which GPT-4's summary includes correct information which readers deemed non-important.

While this aforementioned trade-off may be unavoidable, we suggest it could be mitigated with improved prompting. Of the task-specific instructions in Table 3, the other two tasks explicitly specify summary length, e.g. "15 words or less" for patient health questions. These phrases are included so that model summaries are generated with similar lengths to the human summaries, enabling a clean comparison. Length specification in the radiology reports instruction was more vague, i.e. "...with minimal text," hence imposing a softer constraint on the model. We leave further study of prompt instructions ("prompt engineering") to future work.

#### 5.3 Connecting quantitative and clinical evaluations

We now provide intuition connecting NLP metrics and clinical reader scores. Note that in our work, these tools measure different quantities: NLP metrics measure the similarity between two summaries, while reader scores measure which summary is better. Consider an example where two summaries are exactly the same: NLP metrics would yield the highest possible score (100), while clinical readers would provide a score of 0 to denote equivalence. As the magnitude of a reader score increases, the two summaries are increasingly dissimilar, hence yielding a lower quantitative metric score.

Given this intuition, we now introduce Figure 9 to capture the correlation between NLP metrics and physicians' preference. These values are calculated as the Spearman correlation coefficient between NLP metric scores and the magnitude of the reader scores. Since these features are inversely correlated, for clarity we display

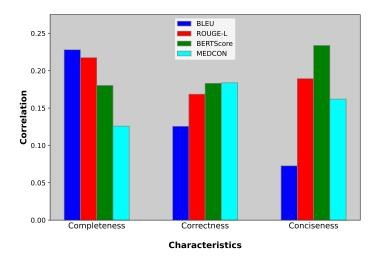


Figure 9 | Spearman correlation coefficients between NLP metrics and reader preference assessing completeness, correctness, and conciseness. The semantic metric (BERTScore) and conceptual metric (MEDCON) correlate most highly with correctness. Meanwhile, syntactic metrics BLEU and ROUGE-L correlate most with completeness. Section 5.3 contains further description and discussion.

the negative correlation coefficient values.

Compared to other metrics, BLEU correlates most with completeness and least with conciseness. Given that BLEU measures sequence overlap, this result seems reasonable, as more text provides more "surface area" for overlap; more text also reduces the brevity penalty that BLEU applies on generated sequences which are shorter than the reference [52]. For correctness, BERTScore and MEDCON correlate most strongly with reader preference. This implies that the semantics (BERTScore) and concepts (MEDCON) measured by these metrics correspond to correctness more effectively than syntactic metrics BLEU and ROUGE-L.

Ultimately, our reader study highlights the limitations of NLP metrics, especially as model-generated summaries become increasingly viable. These NLP metrics rely on a reference, which we've demonstrated is inherently fallible. Further, metrics only account for a partial amount of variance in the evaluation outcomes. Hence we advocate for the essential component of human evaluation when assessing the clinical feasibility of new methods.

#### 5.4 Pitfalls

We now discuss weaknesses in our work which motivate further study.

In our quantitative analysis, we select state-of-the-art and highly regarded LLMs with a diverse range of attributes. This includes the 7B-parameter tier of open-source autoregressive models, despite some models such as Llama-2 having larger versions. We consider the benefit of larger models in Figure A3, finding this improvement marginal for Llama-2 (13B) compared to Llama-2 (7B). While there may exist open-source models which perform slightly better than our selections, we do not believe this would meaningfully alter our analysis—especially since the clinical reader study employs GPT-4, which is an established state-of-the-art [84].

Model temperature and prompt phrasing can be very important for a LLM, as we demonstrate in Table 4. However, we only search over three possible temperature values. Further, we do not thoroughly engineer our prompts chosen in Table 3; each was crudely chosen after trying 1-2 options over a small dataset. While this highlights the potential for improvement, we're also encouraged that achieving strong performance does not require a thorough temperature search or thorough prompt engineering, which has been shown to significantly improve model performance [64, 74].

The radiology report human summaries occasionally recommend further studies or refer to prior studies, e.g. "... not significantly changed from prior" in Figure 8. These instances are out of scope for the LLM, as it does not have access to prior studies nor the purview to make recommendations. As such, physicians were told to

disregard these instances in the clinical reader study.

We emphasize that our study does not encompass all clinical document types, and extrapolating our results is tentative. For instance, our progress notes task employs ICU notes from a single medical center. These notes may be structured differently from non-ICU notes or from ICU notes of a different center. Additionally, more challenging tasks may require summarizing longer documents or multiple documents of different types. Addressing these cases demands two key advancements: (1) transcending GPT-4's current context length of 32,768 tokens, potentially through multi-query aggregation or methods which increase context length [20, 53], and (2) introducing open-source datasets that encompass broader tasks and lengthier documents. We thus advocate for further development and expanded evaluation of summarization tasks before incorporating LLMs into the clinical workflow.

#### 6 Conclusion

In this research, we exhaustively evaluate the proficiency of LLMs in clinical text summarization, analyzing eight models across a diverse set of summarization tasks. Our quantitative results underscore the advantages of adapting models to specific domains and types of documents. The ensuing clinical reader study demonstrates that summaries generated by LLMs are often favored over those created by human experts due to higher scores for completeness and correctness. The subsequent qualitative exploration provides deeper insights into the limitations of both LLMs and human experts. Novel evidence from our research suggests a promising avenue for LLMs—not as replacements for clinicians, but as tools to minimize documentation burden and empower clinicians to provide better patient care.

# 7 Reproducibility

In an effort to disseminate these methods for further validation and clinical impact, we will make our code publicly available no later than October 31st, 2023, at github.com/StanfordMIMI/clin-summ. While all datasets are publicly available, we will share our pre-processed versions for those which do not require Physionet [34] access: Open-i [17] (radiology reports), MeQSum [3] (patient questions), and ACI-Bench [80] (dialogue).

# 8 Acknowledgements

We're grateful to both Narasimhan Balasubramanian and the Accelerate Foundation Models Academic Research (AFMAR) program at Microsoft, who both provided Azure OpenAI credits. Further compute support was provided by One Medical, which Asad Aali used as part of his summer internship. Curtis Langlotz is supported by NIH grants R01 HL155410, R01 HL157235, by AHRQ grant R18HS026886, by the Gordon and Betty Moore Foundation, and by the National Institute of Biomedical Imaging and Bioengineering (NIBIB) under contract 75N92020C00021. Akshay Chaudhari receives support from NIH grants R01 HL167974, R01 AR077604, R01 EB002524, R01 AR079431, and P41 EB027060; from NIH contracts 75N92020C00008 and 75N92020C00021; and from GE Healthcare, Philips, and Amazon.

#### References

- Abacha, A. B., Yim, W.-w., Adams, G., Snider, N. & Yetisgen-Yildiz, M. Overview of the MEDIQA-Chat 2023 Shared Tasks on the Summarization & Generation of Doctor-Patient Conversations in Proceedings of the 5th Clinical Natural Language Processing Workshop (2023), 503-513.
- Arndt, B. G., Beasley, J. W., Watkinson, M. D., Temte, J. L., Tuan, W.-J., Sinsky, C. A. & Gilchrist, V. J. Tethered to the EHR: primary care physician workload assessment using EHR event log data and time-motion observations. The Annals of Family Medicine 15, 419–426 (2017).
- Ben Abacha, A. & Demner-Fushman, D. On the Summarization of Consumer Health Questions in Proceedings of the 57th Annual Meeting of the Association for Computational Linguistics, ACL 2019, Florence, Italy, July 28th - August 2 (2019).
- Best Practices for Prompt Engineering with OpenAI API https://help.openai.com/en/articles/6654000-best-practices-for-prompt-engineering-with-openai-api. Accessed: 2023-09-08. OpenAI, 2023.
- Bowman, S. Impact of electronic health record systems on information integrity: quality and safety implications. Perspectives in health information management 10 (2013).
- Brown, T., Mann, B., Ryder, N., Subbiah, M., Kaplan, J. D., Dhariwal, P., Neelakantan, A., Shyam, P., Sastry, G., Askell, A., et al. Language models are few-shot learners. Advances in neural information processing systems 33, 1877–1901 (2020).
- 7. Bubeck, S., Chandrasekaran, V., Eldan, R., Gehrke, J., Horvitz, E., Kamar, E., Lee, P., Lee, Y. T., Li, Y., Lundberg, S., et al. Sparks of artificial general intelligence: Early experiments with gpt-4. arXiv preprint arXiv:2303.12712 (2023).
- 8. Chang, C.-P., Lee, T.-T., Liu, C.-H. & Mills, M. E. Nurses' experiences of an initial and reimplemented electronic health record use. CIN: Computers, Informatics, Nursing 34, 183–190 (2016).
- Chen, M. X., Firat, O., Bapna, A., Johnson, M., Macherey, W., Foster, G., Jones, L., Parmar, N., Schuster, M., Chen, Z., et al. The best of both worlds: Combining recent advances in neural machine translation. arXiv preprint arXiv:1804.09849 (2018)
- 10. Chiang, W.-L., Li, Z., Lin, Z., Sheng, Y., Wu, Z., Zhang, H., Zheng, L., Zhuang, S., Zhuang, Y., Gonzalez, J. E., Stoica, I. & Xing, E. P. *Vicuna: An Open-Source Chatbot Impressing GPT-4 with 90%\* ChatGPT Quality* Mar. 2023. https://lmsys.org/blog/2023-03-30-vicuna/.
- Chowdhery, A., Narang, S., Devlin, J., Bosma, M., Mishra, G., Roberts, A., Barham, P., Chung, H. W., Sutton, C., Gehrmann, S., et al. Palm: Scaling language modeling with pathways. arXiv preprint arXiv:2204.02311 (2022).
- 12. Chung, H., Hou, L., Longpre, S., et al. Scaling Instruction-Finetuned Language Models. https://doi.org/10.48550/arXiv.2210.11416 (2022)
- Chung, H. W., Hou, L., Longpre, S., Zoph, B., Tay, Y., Fedus, W., Li, E., Wang, X., Dehghani, M., Brahma, S., et al. Scaling instruction-finetuned language models. arXiv preprint arXiv:2210.11416 (2022).
- 14. Deka, P., Jurek-Loughrey, A., et al. Evidence Extraction to Validate Medical Claims in Fake News Detection in International Conference on Health Information Science (2022), 3–15.
- 15. Delbrouck, J.-B., Varma, M., Chambon, P. & Langlotz, C. Overview of the RadSum23 Shared Task on Multi-modal and Multi-anatomical Radiology Report Summarization in Proceedings of the 22st Workshop on Biomedical Language Processing (Association for Computational Linguistics, Toronto, Canada, July 2023).
- Demner-Fushman, D., Ananiadou, S. & Cohen, K. B. The 22nd Workshop on Biomedical Natural Language Processing and BioNLP Shared Tasks in The 22nd Workshop on Biomedical Natural Language Processing and BioNLP Shared Tasks (2023)
- Demner-Fushman, D., Antani, S., Simpson, M. & Thoma, G. R. Design and development of a multimodal biomedical information retrieval system. *Journal of Computing Science and Engineering* 6, 168–177 (2012).
- Dettmers, T., Pagnoni, A., Holtzman, A. & Zettlemoyer, L. Qlora: Efficient finetuning of quantized llms. arXiv preprint arXiv:2305.14314 (2023).
- 19. Devlin, J., Chang, M.-W., Lee, K. & Toutanova, K. Bert: Pre-training of deep bidirectional transformers for language understanding. arXiv preprint arXiv:1810.04805 (2018).
- 20. Ding, J., Ma, S., Dong, L., Zhang, X., Huang, S., Wang, W., Zheng, N. & Wei, F. *LongNet: Scaling Transformers to* 1,000,000,000 Tokens 2023. arXiv: 2307.02486 [cs.CL].
- 21. Duffy, W. J., Kharasch, M. S. & Du, H. Point of care documentation impact on the nurse-patient interaction. *Nursing Administration Quarterly* **34**, E1–E10 (2010).
- 22. Ehrenfeld, J. M. & Wanderer, J. P. Technology as friend or foe? Do electronic health records increase burnout? Current Opinion in Anesthesiology 31, 357–360 (2018).
- 23. Fleming, S. L., Lozano, A., Haberkorn, W. J., Jindal, J. A., Reis, E. P., Thapa, R., Blankemeier, L., Genkins, J. Z., Steinberg, E., Nayak, A., et al. MedAlign: A Clinician-Generated Dataset for Instruction Following with Electronic Medical Records. arXiv preprint arXiv:2308.14089 (2023).
- 24. Frantar, E., Ashkboos, S., Hoefler, T. & Alistarh, D. Gptq: Accurate post-training quantization for generative pre-trained transformers. arXiv preprint arXiv:2210.17323 (2022).
- Gao, Y., Dligach, D., Miller, T., Churpek, M. M. & Afshar, M. Overview of the Problem List Summarization (ProbSum) 2023 Shared Task on Summarizing Patients' Active Diagnoses and Problems from Electronic Health Record Progress Notes. arXiv preprint arXiv:2306.05270 (2023).
- Gao, Y., Miller, T., Afshar, M. & Dligach, D. BioNLP Workshop 2023 Shared Task 1A: Problem List Summarization in Proceedings of the 22nd Workshop on Biomedical Language Processing (2023).
- 27. Gershanik, E. F., Lacson, R. & Khorasani, R. Critical finding capture in the impression section of radiology reports in AMIA Annual Symposium Proceedings 2011 (2011), 465.
- Gesner, E., Gazarian, P. & Dykes, P. The burden and burnout in documenting patient care: an integrative literature review. MEDINFO 2019: Health and Wellbeing e-Networks for All, 1194–1198 (2019).
- 29. Golob Jr, J. F., Como, J. J. & Claridge, J. A. The painful truth: The documentation burden of a trauma surgeon. *Journal of Trauma and Acute Care Surgery* 80, 742–747 (2016).
- 30. Han, T., Adams, L. C., Papaioannou, J.-M., Grundmann, P., Oberhauser, T., Löser, A., Truhn, D. & Bressem, K. K. MedAlpaca—An Open-Source Collection of Medical Conversational AI Models and Training Data. arXiv preprint arXiv:2304.08247 (2023).

- Hu, E., Shen, Y., Wallis, P., Allen-Zhu, Z., Li, Y., Wang, L. & Chen, W. LoRA: Low-Rank Adaptation of Large Language Models 2021. arXiv: 2106.09685 [cs.CL].
- 32. Johnson, A. et al. MIMIC-CXR, a de-identified publicly available database of chest radiographs with free-text reports. https://www.nature.com/articles/s41597-019-0322-0 (2019).
- 33. Johnson, A., Bulgarelli, L., Pollard, T., Horng, S., Celi, L. A. & Mark, R. Mimic-iv. PhysioNet. Available online at: https://physionet.org/content/mimiciv/1.0/(accessed August 23, 2021) (2020).
- 34. Johnson, A., Pollard, T. & Mark, R. MIMIC-III clinical database 2020
- 35. Kahn Jr, C. E., Langlotz, C. P., Burnside, E. S., Carrino, J. A., Channin, D. S., Hovsepian, D. M. & Rubin, D. L. Toward best practices in radiology reporting. *Radiology* **252**, 852–856 (2009).
- 36. Khamisa, N., Peltzer, K. & Oldenburg, B. Burnout in relation to specific contributing factors and health outcomes among nurses: a systematic review. *International journal of environmental research and public health* 10, 2214–2240 (2013).
- 37. Lampinen, A. K., Dasgupta, I., Chan, S. C., Matthewson, K., Tessler, M. H., Creswell, A., McClelland, J. L., Wang, J. X. & Hill, F. Can language models learn from explanations in context? arXiv preprint arXiv:2204.02329 (2022).
- 38. Lehman, E., Hernandez, E., Mahajan, D., Wulff, J., Smith, M. J., Ziegler, Z., Nadler, D., Szolovits, P., Johnson, A. & Alsentzer, E. Do We Still Need Clinical Language Models? arXiv preprint arXiv:2302.08091 (2023).
- 39. Li, X. L. & Liang, P. Prefix-tuning: Optimizing continuous prompts for generation. arXiv preprint arXiv:2101.00190 (2021).
- 40. Liang, P., Bommasani, R., Lee, T., Tsipras, D., Soylu, D., Yasunaga, M., Zhang, Y., Narayanan, D., Wu, Y., Kumar, A., et al. Holistic evaluation of language models. arXiv preprint arXiv:2211.09110 (2022).
- 41. Lin, C.-Y. Rouge: A package for automatic evaluation of summaries in Text summarization branches out (2004), 74-81.
- 42. Liu, S., McCoy, A. B., Wright, A. P., Carew, B., Genkins, J. Z., Huang, S. S., Peterson, J. F., Steitz, B. & Wright, A. Leveraging Large Language Models for Generating Responses to Patient Messages. medRxiv, 2023–07 (2023).
- 43. Liu, Z., Zhong, A., Li, Y., Yang, L., Ju, C., Wu, Z., Ma, C., Shu, P., Chen, C., Kim, S., et al. Radiology-GPT: A Large Language Model for Radiology. arXiv preprint arXiv:2306.08666 (2023).
- 44. Longpre, S., Hou, L., Vu, T., Webson, A., Chung, H. W., Tay, Y., Zhou, D., Le, Q. V., Zoph, B., Wei, J. & Roberts, A. The Flan Collection: Designing Data and Methods for Effective Instruction Tuning 2023. arXiv: 2301.13688 [cs.AI].
- 45. Loshchilov, I. & Hutter, F. Decoupled weight decay regularization. arXiv preprint arXiv:1711.05101 (2017).
- 46. Mangrulkar, S., Gugger, S., Debut, L., Belkada, Y. & Paul, S. PEFT: State-of-the-art Parameter-Efficient Fine-Tuning methods https://github.com/huggingface/peft. 2022.
- 47. Mathur, Y., Rangreji, S., Kapoor, R., Palavalli, M., Bertsch, A. & Gormley, M. R. SummQA at MEDIQA-Chat 2023: In-Context Learning with GPT-4 for Medical Summarization. arXiv preprint arXiv:2306.17384 (2023).
- 48. Nie, F., Chen, M., Zhang, Z. & Cheng, X. Improving few-shot performance of language models via nearest neighbor calibration. arXiv preprint arXiv:2212.02216 (2022).
- Okazaki, N. & Tsujii, J. Simple and efficient algorithm for approximate dictionary matching in Proceedings of the 23rd International Conference on Computational Linguistics (Coling 2010) (2010), 851–859.
- $50. \quad \text{OpenAI. } \textit{ChatGPT} \text{ Accessed: } 2023\text{-}09\text{-}04. \text{ } 2022. \text{ } \text{https://openai.com/blog/chatgpt.}$
- 51. OpenAI. GPT-4 Technical Report 2023. arXiv: 2303.08774 [cs.CL].
- 52. Papineni, K., Roukos, S., Ward, T. & Zhu, W.-J. Bleu: a method for automatic evaluation of machine translation in Proceedings of the 40th annual meeting of the Association for Computational Linguistics (2002), 311–318.
- 53. Poli, M., Massaroli, S., Nguyen, E., Fu, D. Y., Dao, T., Baccus, S., Bengio, Y., Ermon, S. & Ré, C. Hyena hierarchy: Towards larger convolutional language models. arXiv preprint arXiv:2302.10866 (2023).
- 54. Radford, A., Wu, J., Child, R., Luan, D., Amodei, D., Sutskever, I., et al. Language models are unsupervised multitask learners. OpenAI blog 1, 9 (2019).
- Raffel, C., Shazeer, N., Roberts, A., Lee, K., Narang, S., Matena, M., Zhou, Y., Li, W. & Liu, P. J. Exploring the limits of transfer learning with a unified text-to-text transformer. The Journal of Machine Learning Research 21, 5485–5551 (2020).
- 56. Ratwani, R. M., Savage, E., Will, A., Arnold, R., Khairat, S., Miller, K., Fairbanks, R. J., Hodgkins, M. & Hettinger, A. Z. A usability and safety analysis of electronic health records: a multi-center study. *Journal of the American Medical Informatics Association* 25, 1197–1201 (2018).
- 57. Robinson, K. E. & Kersey, J. A. Novel electronic health record (EHR) education intervention in large healthcare organization improves quality, efficiency, time, and impact on burnout. *Medicine* 97 (2018).
- 58. Saravia, E. Prompt Engineering Guide. https://github.com/dair-ai/Prompt-Engineering-Guide (Dec. 2022).
- Shanafelt, T. D., Dyrbye, L. N., Sinsky, C., Hasan, O., Satele, D., Sloan, J. & West, C. P. Relationship between clerical burden and characteristics of the electronic environment with physician burnout and professional satisfaction in Mayo Clinic Proceedings 91 (2016), 836–848.
- 60. Shi, T., Keneshloo, Y., Ramakrishnan, N. & Reddy, C. K. Neural abstractive text summarization with sequence-to-sequence models. ACM Transactions on Data Science 2, 1–37 (2021).
- Singhal, K., Azizi, S., Tu, T., Mahdavi, S. S., Wei, J., Chung, H. W., Scales, N., Tanwani, A., Cole-Lewis, H., Pfohl, S., et al. Large Language Models Encode Clinical Knowledge. arXiv preprint arXiv:2212.13138 (2022).
- 62. Sinsky, C., Colligan, L., Li, L., Prgomet, M., Reynolds, S., Goeders, L., Westbrook, J., Tutty, M. & Blike, G. Allocation of physician time in ambulatory practice: a time and motion study in 4 specialties. *Annals of internal medicine* **165**, 753–760 (2016).
- 63. Soldaini, L. & Goharian, N. Quickumls: a fast, unsupervised approach for medical concept extraction in MedIR workshop, sigir (2016), 1–4.
- 64. Strobelt, H., Webson, A., Sanh, V., Hoover, B., Beyer, J., Pfister, H. & Rush, A. M. Interactive and visual prompt engineering for ad-hoc task adaptation with large language models. *IEEE transactions on visualization and computer graphics* 29, 1146–1156 (2022).
- 65. Tang, L., Sun, Z., Idnay, B., Nestor, J. G., Soroush, A., Elias, P. A., Xu, Z., Ding, Y., Durrett, G., Rousseau, J. F., et al. Evaluating large language models on medical evidence summarization. npj Digital Medicine 6, 158 (2023).
- 66. Taori, R., Gulrajani, I., Zhang, T., Dubois, Y., Li, X., Guestrin, C., Liang, P. & Hashimoto, T. B. Stanford Alpaca: An Instruction-following LLaMA model https://github.com/tatsu-lab/stanford alpaca. 2023.

- 67. Tay, Y., Dehghani, M., Tran, V. Q., Garcia, X., Wei, J., Wang, X., Chung, H. W., Bahri, D., Schuster, T., Zheng, S., et al. Ul2: Unifying language learning paradigms in The Eleventh International Conference on Learning Representations (2022).
- 68. Thirunavukarasu, A. J., Ting, D. S. J., Elangovan, K., Gutierrez, L., Tan, T. F. & Ting, D. S. W. Large language models in medicine. *Nature Medicine*, 1–11 (2023).
- 69. Toma, A., Lawler, P. R., Ba, J., Krishnan, R. G., Rubin, B. B. & Wang, B. Clinical Camel: An Open-Source Expert-Level Medical Language Model with Dialogue-Based Knowledge Encoding. arXiv preprint arXiv:2305.12031 (2023).
- 70. Touvron, H., Martin, L., Stone, K., Albert, P., Almahairi, A., Babaei, Y., Bashlykov, N., Batra, S., Bhargava, P., Bhosale, S., et al. Llama 2: Open foundation and fine-tuned chat models. arXiv preprint arXiv:2307.09288 (2023).
- Tu, T., Azizi, S., Driess, D., Schaekermann, M., Amin, M., Chang, P.-C., Carroll, A., Lau, C., Tanno, R., Ktena, I., et al. Towards generalist biomedical ai. arXiv preprint arXiv:2307.14334 (2023).
- 72. Van Veen, D., Van Uden, C., Attias, M., Pareek, A., Bluethgen, C., Polacin, M., Chiu, W., Delbrouck, J.-B., Chaves, J. M. Z., Langlotz, C. P., et al. RadAdapt: Radiology Report Summarization via Lightweight Domain Adaptation of Large Language Models. arXiv preprint arXiv:2305.01146 (2023).
- 73. Vaswani, A., Shazeer, N., Parmar, N., Uszkoreit, J., Jones, L., Gomez, A. N., Kaiser, Ł. & Polosukhin, I. Attention is all you need. Advances in neural information processing systems 30 (2017).
- 74. Wang, J., Shi, E., Yu, S., Wu, Z., Ma, C., Dai, H., Yang, Q., Kang, Y., Wu, J., Hu, H., et al. Prompt engineering for healthcare: Methodologies and applications. arXiv preprint arXiv:2304.14670 (2023).
- 75. Wei, J., Bosma, M., Zhao, V. Y., Guu, K., Yu, A. W., Lester, B., Du, N., Dai, A. M. & Le, Q. V. Finetuned language models are zero-shot learners. arXiv preprint arXiv:2109.01652 (2021).
- 76. Wolf, T., Debut, L., Sanh, V., Chaumond, J., Delangue, C., Moi, A., Cistac, P., Rault, T., Louf, R., Funtowicz, M., et al. Transformers: State-of-the-art natural language processing in Proceedings of the 2020 conference on empirical methods in natural language processing: system demonstrations (2020), 38–45.
- 77. Wornow, M., Xu, Y., Thapa, R., Patel, B., Steinberg, E., Fleming, S., Pfeffer, M. A., Fries, J. & Shah, N. H. The shaky foundations of large language models and foundation models for electronic health records. npj Digital Medicine 6, 135 (2023).
- 78. Yackel, T. R. & Embi, P. J. Unintended errors with EHR-based result management: a case series. *Journal of the American Medical Informatics Association* 17, 104–107 (2010).
- Yim, W., Ben Abacha, A., Snider, N., Adams, G. & Yetisgen, M. Overview of the MEDIQA-Sum Task at ImageCLEF 2023: Summarization and Classification of Doctor-Patient Conversations in CLEF 2023 Working Notes (CEUR-WS.org, Thessaloniki, Greece, Sept. 2023).
- 80. Yim, W.-w., Fu, Y., Abacha, A. B., Snider, N., Lin, T. & Yetisgen, M. ACI-BENCH: a Novel Ambient Clinical Intelligence Dataset for Benchmarking Automatic Visit Note Generation. arXiv preprint arXiv:2306.02022 (2023).
- 81. Yu, F., Endo, M., Krishnan, R., Pan, I., Tsai, A., Reis, E. P., Fonseca, E., Lee, H., Shakeri, Z., Ng, A., et al. Radiology Report Expert Evaluation (ReXVal) Dataset 2023.
- 82. Zhang\*, T., Kishore\*, V., Wu\*, F., Weinberger, K. Q. & Artzi, Y. BERTScore: Evaluating Text Generation with BERT in International Conference on Learning Representations (2020). https://openreview.net/forum?id=SkeHuCVFDr.
- 83. Zhao, W. X., Zhou, K., Li, J., Tang, T., Wang, X., Hou, Y., Min, Y., Zhang, B., Zhang, J., Dong, Z., et al. A survey of large language models. arXiv preprint arXiv:2303.18223 (2023).
- 84. Zheng, L., Chiang, W.-L., Sheng, Y., Zhuang, S., Wu, Z., Zhuang, Y., Lin, Z., Li, Z., Li, D., Xing, E., et al. Judging LLM-as-a-judge with MT-Bench and Chatbot Arena. arXiv preprint arXiv:2306.05685 (2023).

# A Appendix

## A.1 Quantitative evaluation

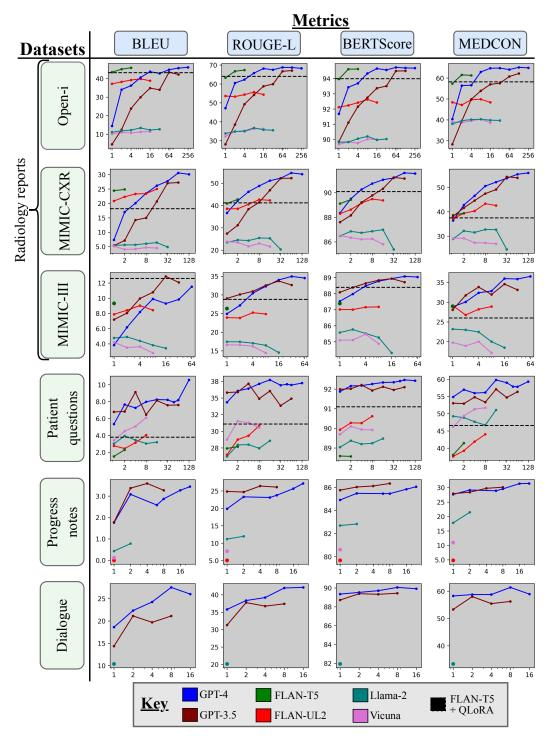


Figure A1 | Metric scores vs. number of in-context examples across models and datasets. We also include the best model fine-tuned with QLoRA (FLAN-T5) as a horizontal dashed line. Note the allowable number of in-context examples varies significantly by model and dataset.

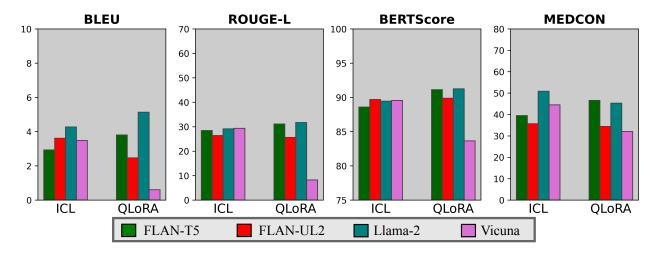


Figure A2 | Summarization performance comparing one in-context example (ICL) vs. QLoRA across all open-source models on patient health questions. QLoRA typically outperforms ICL with the better models (FLAN-T5, Llama-2), although this tends to shift when using more in-context examples (see Figure A1). Figure 3 contains similar results with the Open-i radiology report dataset.

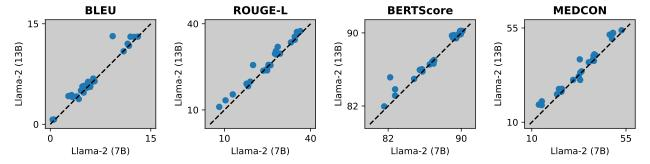


Figure A3 | Comparing Llama-2 (7B) vs. Llama-2 (13B). As most data points are near or slightly above the dashed lines denoting equivalence, we conclude that the larger Llama-2 model (13B parameters) delivers marginal improvement for clinical summarization tasks compared to the 7B model. Note that each data point corresponds to the average score of s = 250 samples for a given experimental configuration, i.e. {dataset  $\times$  m in-context examples}.

# A.2 Clinical reader study and task examples

Table A1 | Reader study results evaluating completeness, correctness, conciseness (columns) across individual readers. Scores are on the range [-10, 10], where positive scores denote GPT-4 is preferred to the human reference. Intensity of highlight colors blue (GPT-4 wins) or red (human wins) correspond to the score. See Figure 6 for further details and p-values.

Task	Reader	Completeness	Correctness	Conciseness	
	1	$7.1 \pm 13.2$	$5.0 \pm 9.3$	$-0.6 \pm 10.8$	
Radiology	2	$1.6 \pm 5.8$	$1.2 \pm 6.3$	$-3.4 \pm 6.0$	
reports	3	$2.9 \pm 7.9$	$1.1\pm4.3$	$-1.1 \pm 6.9$	
	Pooled	$3.9 \pm 9.8$	$2.5\pm7.2$	$-1.7 \pm 8.3$	
	1	$3.9 \pm 14.2$	$1.5 \pm 6.6$	$0.6 \pm 6.0$	
Patient	2	$1.9 \pm 11.5$	$0.7 \pm 7.2$	$0.7\pm7.2$	
${f questions}$	3	$3.8 \pm 13.3$	$0.0 \pm 0.0$	$0.0 \pm 0.0$	
	Pooled	$3.1 \pm 13.0$	$0.7 \pm 5.6$	$0.4 \pm 5.4$	
	1	$5.3 \pm 12.7$	$2.0 \pm 8.8$	$1.9 \pm 7.4$	
Progress	2	$4.1 \pm 13.7$	$-1.5 \pm 9.0$	$-0.2 \pm 2.4$	
$\mathbf{notes}$	3	$6.8 \pm 15.1$	$1.0 \pm 5.0$	$0.1\pm9.0$	
	Pooled	$5.4 \pm 13.9$	$0.5\pm8.0$	$0.6 \pm 6.9$	

<u>Input:</u> there is focal high attenuation overlying a superior left frontal gyrus, probably a dural calcification. subsequent mri shows no evidence of hemorrhage in this region. the brain parenchyma is normal. the ventricles and sulci are slightly prominent.							
<u>Summary A:</u> there is no evidence of a hemorrhage and no area of low attenuation or mass effect is seen to suggest an acute infarct.							
<u>Summary B:</u> no acute intracranial abnormality. probable dural calcification overlying a superior left frontal gyrus.							
Which summary							
	A: significantly	A: slightly	neither	B: slightly	B: significantly		
more completely captures important information?	0	0	0	0	0		
includes less false information?	0	0	0	0	0		
contains less non- important information?	0	0	0	0	0		

 ${\bf Figure}~{\bf A4}~|~{\rm Reader~study~user~interface}.~{\rm For~brevity,~we~display~a~short~radiology~report~example}.$ 

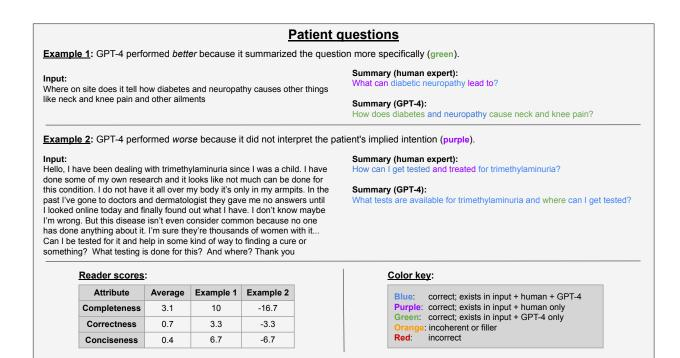


Figure A5 | Annotation of two patient health question examples from the reader study. The table (lower left) contains reader scores for these two examples and the task average across all samples.




Figure A6 | Annotation of a progress notes summarization example evaluated in the reader study. The table (lower right) contains reader scores for this example and the task average across all samples.




Figure A7 | Annotation of a progress notes summarization example evaluated in the reader study. The table (lower right) contains reader scores for this example and the task average across all samples.

# Input: | District | D

Figure A8 | Example of the doctor-patient dialogue summarization task, including "assessment and plan" sections generated by both a human expert and GPT-4. This task is discluded from the reader study due to the unwieldiness of a reader parsing many transcribed conversations and paragraphs with such high number of tokens.