BNS-Net: A Dual-channel Sarcasm Detection Method Considering Behavior-level and Sentence-level Conflicts

Liming Zhou¹, Xiaowei Xu^{*,2}, Xiaodong Wang³

Abstract

Sarcasm detection is a binary classification task that aims to determine whether a given utterance is sarcastic. Over the past decade, sarcasm detection has evolved from classical pattern recognition to deep learning approaches, where features such as user profile, punctuation and sentiment words have been commonly employed for sarcasm detection. In real-life sarcastic expressions, behaviors without explicit sentimental cues often serve as carriers of implicit sentimental meanings. Motivated by this observation, we proposed a dual-channel sarcasm detection model named BNS-Net. The model considers behavior and sentence conflicts in two channels. Channel 1: Behaviorlevel Conflict Channel reconstructs the text based on core verbs while leveraging the modified attention mechanism to highlight conflict information. Channel 2: Sentence-level Conflict Channel introduces external sentiment knowledge to segment the text into explicit and implicit sentences, capturing conflicts between them. To validate the effectiveness of BNS-Net, several comparative and ablation experiments are conducted on three public sarcasm datasets. The analysis and evaluation of experimental results demonstrate that the BNS-Net effectively identifies sarcasm in text and achieves the stateof-the-art performance.

1 Introduction

Language is far from being a simple concatenation of words adhering to grammatical rules, it is inherently intertwined with the expression of emotions. Camp (2012) contends that when people speak, they convey not only surface meanings but also implicit connotations. These implicit connotations, known as implicatures, can be revealed through reasoning. However, the presence of sarcasm hinders traditional implicature analysis methods from fully explaining the meanings in linguistic behavior. In other words, genuine sentiment in language is often obscured, making it difficult for traditional sentiment analysis methods to accurately identify the underlying sentiment.

Due to the complex and ambiguous linguistic features of sarcasm, identifying sentiment conflicts has become exceedingly challenging. Despite the fact that current deep learning models have reduced the cost of feature engineering to some extent, their interpretability and generalizability remain relatively low. Additionally, our study of real-world samples has revealed that some sarcastic texts do not have obvious sentiment conflicts. The inconsistency in context is not expressed through the opposition of sentiment words.

To address the above problems, we propose a sarcasm detection model called BNS-Net, the model contains two channels: behavior-level conflict channel and sentence-level conflict channel. The behavior-level conflict channel takes the verb and auxiliary verb in the text as the core to reconstruct the text, and focuses on the behavior conflict information in the sentence by using the Conflict Attention Mechanism(CAM). The sentence-level conflict channel introduces the external emotional knowledge, and splits the text into explicit semantic and implicit semantic sentences to capture the sentence-level conflict between the two sentences. Sentence-level conflict channel is to segment the text into explicit semantic and implicit semantic sentences to capture the sentence-level conflict between them. Experimental results on three public datasets show that BNS-Net has significantly improved performance compared to previous work, especially on the short text dataset.

The main contributions of this work are summarized as follows:

 We proposed a novel sarcasm detection model named BNS-Net. To the best of our knowledge, this study is the first attempt to utilize the behavior-level conflict to construct contextual inconsistencies.

- (2) The Conflict Attention Mechanism we proposed improves the model's ability to interact and mine conflicts in the text, leading to more accurate and robust sarcasm detection.
- (3) The experimental results on three datasets demonstrate that the proposed BNS-Net model achieves state-of-the-art performance.

2 Related Work

Sarcasm detection is commonly regarded as a binary classification problem, aiming to determine whether the target text contains sarcasm. Similar to other tasks in NLP, the development of sarcasm detection can be divided into three stages: (1) rulebased methods, (2) statistical learning-based methods, and (3) deep learning-based methods.

2.1 Rule-based Methods

Earlier sarcasm detection tasks primarily used rulebased methods, relying on the detection of specific syntactic structures or salient constituents. For instance, Veale and Hao (2010) used a specific query pattern "as * as a *" to find explicit sarcastic sentences on Google. Riloff et al. (2013) proposed an sentiment conflict-based sarcasm detection method, which identified positive and negative scenarios in sentences and explained sarcasm formation through conflict comparison, and this sentiment conflictbased method has been confirmed to be effective by several experiments. Additionally, Bharti et al. (2015) proposed a sarcasm detection method that not only identified sentiment conflicts in the text but also considered the use of mood words and intensifiers.

However, these rule-based methods are not ideal as they heavily rely on sentiment lexicons and linguistic experts.

2.2 Statistical Learning-based Methods

statistical-based methods are mainly applied during the middle stage of sarcasm detection research. These methods leverage statistical learning techniques to identify patterns and relationships within the data, enabling the model to make predictions based on learned statistical properties.

During this stage, researchers explored various statistical features and algorithms to improve the performance of sarcasm detection. González-Ibánez et al. (2011) focused on user comments, emoticons, sentiment lexicons, and other features to classify sarcasm in textual data, they employed Support Vector Machine (Cortes and Vapnik, 1995) along with Sequential Minimal Optimization (Platt, 1998) and Logistic Regression(Cox, 1958) methods. Reyes et al. (2012) utilized features like ambiguity, unexpectedness, and sentiment contexts. The semantic relevance was measured by using unexpectedness values to identify whether the target text contains sarcasm. Joshi et al. (2015) employed features related to pragmatics, vocabulary, explicit and implicit inconsistencies, and combined two types of inconsistencies to detect sarcasm using the LibSVM classifier with an RBF kernel. Reves and Rosso (2012) treated sarcasm as subjective language and proposed a model based on six feature categories and conducted experiments with three classifiers such as Decision Trees, SVM, and Naive Bayes. Additionally, Ghosh et al. (2015) analyzed and explained sarcasm formation from the perspective of word sense disambiguation (i.e., determining whether the meaning of the target word in the sentence is literal or sarcastic) and used an SVM classifier with the MVME kernel for sarcasm detection.

2.3 deep learning-based methods

Starting from a decade ago, there has been a gradual inclination towards employing deep learningbased methods for sarcasm detection. These methods leverage the power of deep learning techniques to automatically learn and extract complex features from the data.

As the field of deep learning continues to evolve, researchers are likely to explore more sophisticated architectures and advanced techniques to further enhance the effectiveness and efficiency of sarcasm detection. Amir et al. (2016) applied convolutional operations to generate user embeddings and text embeddings by learning from user's historical posting data, which were jointly used as critical information for sarcasm detection. Hazarika et al. (2018) proposed the CASCADE model, which leverages users' historical comments to encode their writing style and personality traits. Ghosh and Veale (2016) proposed a multi-network fused deep neural network model. In this model, a CNN network with sigmoid activation function is used to extract discriminative word sequences as combined features for the LSTM(Hochreiter and Schmidhuber, 1997). Ghosh et al. (2018) employed multiple types of LSTM networks to model the context and showed that attention-based LSTM outperformed

other networks on both long and short text datasets. Xu et al. (2020) proposed a model for extracting differences and semantic correlations between modalities by constructing a Decomposition and Relation network (D&R network) to model cross-modal contrasts and semantic associations. Tay et al. (2018) were the first to introduce the intra attention mechanism for sarcasm detection.

Some of features are helpful in task, such as, Polarity Contrast(Van Hee, 2017), Common Sense Knowledge(Van Hee et al., 2018b), Sentimental Features(Farías et al., 2016), Negation(Giora, 1995) and Contextual Differences(Wilson, 2006). Chen et al. (2022) combined sentiment and conflict inconsistency features to model the target text. Zhang et al. (2022) proposed a retrospective reading Chinese sarcasm detection model, which consists of two parallel modules: Sketchy Reading and Intensive Reading. In addition, masked and generative sarcasm detection methods have also emerged. Wang et al. (2022) proposed a method that involves masking important words in the original text, they utilized BERT(Devlin et al., 2018) to encode the sentences with the masked parts filled using BART(Lewis et al., 2019).Liu et al. (2022) proposed a novel approach for sarcasm detection based on the contradictory nature of sarcasm. They utilized existing sentiment lexicon and applied rules to split sentences according to the frequency of sentiment words. In recent years, pretrained models based on large unlabeled corpora have shown excellent performance in various NLP tasks. Wang et al. (2021) evaluated several representative pre-trained models in sarcasm detection task and found that these PLMs are susceptible to the influence of the corpus and may make biased judgments due to preconceived notions.

However, the above methods mainly consider single-word or sentence-level granularity, and they do not fully take into account the role of phrases in conveying conflict information. Even with largescale data and pretrained models, they still lack a deep understanding of the context of sarcasm. Considering the current trend of research and the investigation of datasets, we recognize the importance of behaviors and sentences in conveying inconsistency. Hence, we propose a dual-channel sarcasm detection approach that incorporates external emotional knowledge and simultaneously extracts conflict inconsistency information from both the "behavior-level" and "sentence-level" perspectives.

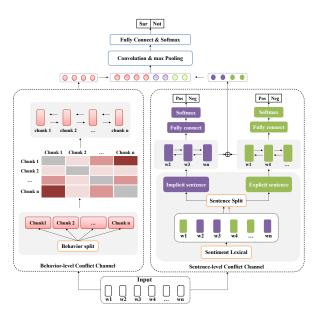


Figure 1: Overview of our proposed model (BNS-Net).

3 Method

In this chapter, we present a detailed exposition of the BNS-Net. The model consists of two channels: The Behavior-level Conflict Channel and the Sentence-level Conflict Channel. In the behaviorlevel conflict channel, we reconstruct the text with the verbs in the text as the core, and utilize the internal interaction ability of the CAM to highlight the behavior-level conflict information within texts. In the sentence-level conflict channel, we introduce external sentimental knowledge to segment the text into explicit semantic and implicit semantic sentences. The architecture of the model is illustrated in Figure 1.

The proposed model consists of several steps: Firstly, the input is mapped to the vector space. Next, the mapped input is simultaneously fed into two channels for sarcasm information extraction. The behavior-level conflict representations and sentence-level conflict representations output from these two channels respectively are then stacked together. Finally, a convolutional network with multi-scale kernels is used to further extract salient features to determine whether the target text is sarcastic. In the following sections, we will provide a detailed exposition of the two channels.

3.1 Behavior-level Conflict Channel

To effectively highlight the conflict information in text, we designed the Behavior-level Conflict Channel, which incorporates bidirectional LSTM(Bi-LSTM) and a modified attention mechanism called Conflict Attention Mechanism(CAM). This mechanism is inspired by the human brain's ability to detect and resolve conflicts in stimulus and response processing.

This channel is mainly divided into three steps. Firstly, it employs behavior sliding segmentation to reconstruct the origin text. Next, it focuses on the parts of the text containing behavior conflicts through conflict attention mechanism. Finally, it uses Bi-LSTM to generate behavior-level conflict representations. The network structure of this channel is illustrated on the left side of Figure 1. The specifics of each step are detailed below.

3.1.1 Behavior Sliding Segmentation

To specifically extract the behavior elements from the text, we utilize the Spacy¹ to perform parts-ofspeech (POS) tagging on the text word by word before mapping it to the embedding layer. Spacy categorizes words into 17 classes, including verb, noun, auxiliary verb, adverb and more. Among these, verb and auxiliary verb are often associated with behaviors. Thus, we select words belonging to these two categories as centers and divide the original text into several chunks within a certain window size, which we called "behavior chunk". The concept of sliding segmentation is illustrated in Figure 2.

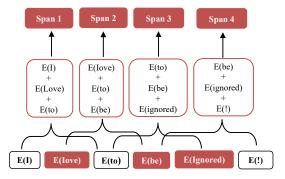


Figure 2: Schematic Diagram of Behavior Sliding Segmentation, where E(.) represents the embedding corresponding to the token in the brackets

The sentence "I love to be ignored!" is taken as an example in Figure 2. In this example, the core words are "love", "be" and "ignored". The inputs are word vectors mapped by the embedding layer, and a sliding window of size 3 is used to segment the sentence, resulting in segmented chunks i.e., {I love to}, {love to be}, {to be ignored} and {be ignored!}. Next, the embeddings of each token within each chunk are summed to obtain a vector called "behavior embedding", which contains the semantic information of each sub-vector in the current chunk.

Since we base the sliding segmentation on two POS, "auxiliary verb" and "verb", cases may arise where an auxiliary verb is followed by a verb. This situation can lead to the repetitive behavior chunks, increasing data redundancy. To address this issue, the duplicated behavior chunks are eliminated firstly, next, the top n most representative chunks corresponding to each core word are selected as its final behavior chunks.

$$n = \left\lceil \frac{window \ size}{2} \right\rceil \tag{1}$$

In the above equation, [] represents the ceiling function. For chunk selection, we first conduct sentiment analysis on each token in the sentence using the SenticNet²(Cambria et al., 2022) to obtain the sentiment intensity score of each token. Tokens without sentiment polarity are assigned 0, while tokens with negative sentiment are assigned the absolute value. Then, we select the top *n* chunks for the current core word based on the aggregate sentiment intensity scores of all tokens in each chunk, as its final behavior chunks.

3.1.2 Behavior-level Conflict Focus

After obtaining behavior embeddings, we focus on highlighting conflict between these chunks. Many previous studies have adopted attention mechanism and variant such as self-attention(Vaswani et al., 2017) and intra-ATTention(Tay et al., 2018) to emphasize text parts that are critical for sarcasm detection. As an encoding method to resolve longdistance dependencies, the core idea of attention is measuring the relevance and affinity between the Query and Key vectors via dot product (the more congruent the semantics, the higher the affinity).The formulas of self-attention mechanism are as follows.

$$Q = X_{in} \cdot W_q \tag{2}$$

$$K = X_{in} \cdot W_k \tag{3}$$

$$V = X_{in} \cdot W_v \tag{4}$$

$$Out_{att} = softmax(\frac{Q \cdot K^{\tau}}{\sqrt{d_k}}) \cdot V \tag{5}$$

¹https://spacy.io/

²http://sentic.net/

In the above equations, X_{in} represents the input to the attention layer, Q, K and V are the query, key and value vectors obtained by multiplying the input vectors with their respective weight matrices(i.e., W_q , W_k , W_v), d_k represents the dimension of the K, Out_{att} represents the output of the attention mechanism.

However, the above attention mechanism still has certain limitation for the sarcasm detection. It cannot guarantee that the observed key positions in the text precisely correspond to the ones responsible for sarcasm, which means that the idea of higher attention weights for tokens with higher similarity contradicts the principle of conflict inconsistency for sarcasm formation. We contend that the conflicting and inconsistent parts in sarcastic sentences should be semantically dissimilar, which is reflected at the word vector level as relatively lower dot product values between conflicting tokens.

In order to better highlight the significance of behavior-level conflicts in sarcasm detection, modification was made to the raw attention mechanism. This enhanced attention mechanism is referred to as the Conflict Attention Mechanism (CAM). Unlike raw attention mechanism, the softmin function is used to normalize the dot product results of vectors. The specific formula of CAM is shown below.

$$softmin(x_i) = \frac{e^{-x_i}}{\sum_{i=0}^N e^{-x_i}} \tag{6}$$

$$Out_{att} = softmin(\frac{Q \cdot K^{\tau}}{\sqrt{d_k}}) \cdot V$$
 (7)

As deduced from equation (6), the softmin function can scale n-dimensional data to the interval and assign larger values (interpreted as weights) to smaller elements, which is opposite to softmax. The feasibility of this approach is supported by the Word2vec(Mikolov et al., 2013), a word embedding technique. When overlaps exist between some behavior chunks, their vector values become more similar, in other words, the dot product of them tends to be larger than that of two behavior chunks with fewer or no overlaps.

3.1.3 Temporal Logic Encoding

By modeling the behavior embeddings through the behavior-level conflict focus step, long-range dependency interactions between behavior chunks are achieved, and more attention is directed towards conflicting chunks. However, relying solely on the CAM, which is agnostic to chunk distances, would cause its output to lack sequential logic semantics between contexts. Therefore, the bidirectional LSTM(Bi-LSTM) models is introduced to endow behavior embeddings with additional sequential semantics.

As an excellent temporal model, Bi-LSTM takes into account the influence of temporal sequence information on semantic encoding and models the text from both front and back directions simultaneously. The specific equations are shown below, and for the sake of brevity, this paper refrains from elaborating on the detailed principles and equations within Bi-LSTM.

$$\overrightarrow{h}_{i}^{t} = \overrightarrow{LSTM}(x_{i}^{t}, \overrightarrow{h}_{i-1}^{t})$$
(8)

$$\overleftarrow{h}_{i}^{t} = \overleftarrow{LSTM}(x_{i}^{t}, \overleftarrow{h}_{i-1}^{t})$$
(9)

$$h_i^t = [\overrightarrow{h}_i^t; \overleftarrow{h}_i^t] \tag{10}$$

In the above equations, x_i^t represents each token in the sentence, \vec{h}_i^t and \vec{h}_i^t represent the forward and backward hidden states in the Bi-LSTM layer, respectively. We use the hidden state vector at the last time step h as the representation of behaviorlevel conflicts formed in this channel.

3.2 Sentence-level Conflict Channel

The ambiguity of sarcasm can present a sentence with two different emotional meanings, making the intention of the sentence ambiguous. Based on this trait, we construct two sentences with different sentimental semantics based on the original text: the Implicit Semantic Sentence and the Explicit Semantic Sentence, to uncover textual incongruity at the sentence level. This channel consists of two steps: (1) Text Reconstruction and (2) Sentiment Classification. The network structure for this channel is illustrated on the right side of Figure 1.

3.2.1 Text Reconstruction

The SenticNet is employed to reconstruct the original text, thereby introducing external sentiment knowledge into the model. As the first step, we utilize SenticNet to perform sentiment analysis on each word and acquire the sentiment polarity and intensity scores of them. Subsequently, we select higher value between the positive and negative polarity as the surface-level sentiment of the original text. Furthermore, once the surface-level sentiment is determined, all parts of the sentence that align with the surface-level sentiment are extracted and form the explicit semantic sentence, while the remaining parts become the implicit semantic sentence. Figure 3 provides an illustrative representation of the sentence reconstruction process.

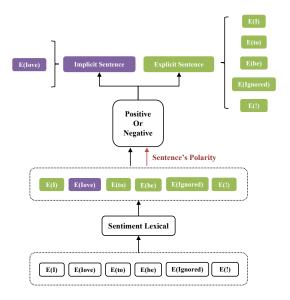


Figure 3: Schematic diagram of sentence reconstruction.

To clearly illustrate the process of sentence reconstruction, the text "I love to be ignored!" is taken as an example (shown in Figure 3). In this example, because the positive sentiment polarity of {love} is stronger than the negative polarity of {ignored}. Therefore, the surface sentiment of this sentence is positive, and all the positive words are extracted from the original text as explicit semantic sentences, while the rest form implicit semantic sentences.

3.2.2 Sentiment Classification

After obtaining the explicit sentence and implicit sentence, the Bi-LSTM layer is employed to encode these two sentences. Following the Bi-LSTM encoding, we utilize fully-connected and softmax layers to perform sentiment classification on two sentences. Here two subtasks are introduced, sentiment classification on explicit and implicit sentences, and the cross-entropy function is used for computing their loss.

$$J = -\sum_{i=1}^{N} y_i \log \hat{y}_i + (1 - y_i) \log(1 - \hat{y}_i) \quad (11)$$

In the above equation, y_i represents the true label, \hat{y}_i represents the predicted label.

3.3 Training Objective

The outputs of the behavior-level conflict channel and the sentence-level conflict channel are stacked together and fed into a convolutional network with multi-scale kernels, and the outputs of the fullyconnected and softmax layers are used to determine whether the target text is sarcastic or not, where we introduce a third training sub-task, sarcastic classification, which is also optimized using the cross-entropy loss function.

Since three subtasks are jointly trained, the final loss of this model is composed of the sentiment classification loss for explicit and implicit sentences, as well as the sarcasm classification loss. The specific formula is shown below.

$$\mathcal{L} = \lambda_1 \cdot J_{sar} + \lambda_2 \cdot J_{imp} + \lambda_3 \cdot J_{exp} \qquad (12)$$

In equation (12), λ_1 , λ_2 and λ_3 are utilized to balance the significance of different subtasks. J_{sar} , J_{imp} , J_{exp} represent the losses of the three subtasks respectively. By minimizing the loss functions of all subtasks, the model gradually enhances its semantic encoding capability for both explicit and implicit sentences, ultimately improving the sarcasm detection ability of the model.

4 Experiments

This section aims to describe the details and results of the experiments. In this chapter, we will demonstrate the advantages of the proposed model with solid experimental support, discuss its interpretability and applicability, and understand the contribution and necessity of each module.

4.1 Datasets

Experiments were conducted on three sarcasm datasets: IAC-V1, IAC-V2, and Twitter.

- The IAC-V1 dataset(Lukin and Walker, 2017) is derived from the 4Forum, primarily used for political debates and voting.
- The IAC-V2 dataset(Oraby et al., 2017) is an upgraded version of IAC-V1, containing a larger amount of data.
- The **Twitter** dataset is derived from Subtask A of the SemEval-2018 Task 3(Van Hee et al., 2018a). The data was filtered based on the presence of specific tags (#sarcasm, #irony, #not) in the tweets.

Table 1: Statistics of dataset used in our experiments, where Sarc denotes the proportion of sarcastic texts, Ratio denotes the proportion of sarcastic texts without apparent conflicts among all sarcastic texts

Dataset	Train	Valid	Test	Sar(%)	Ratio(%)
IAC-V1 ³	1596	80	320	50.36	28.32
IAC-V2 ⁴	5216	262	1042	50.01	23.91
Twitter ⁵	3526	100	784	51.18	51.89

These datasets can be categorized into two types: one is long-text data (IAC-V1, IAC-V2) with text lengths ranging from 50 to 150, and the other is short-text data (Twitter) with text lengths ranging from 5 to 40. By observing the "Ratio" values, we found that a considerable portion of sarcastic texts in the existing corpus lack obvious sentiment conflicts, even reached about half of the proportion in Twitter dataset, indirectly validating the significance of our research.

4.2 Baseline Models

- Bi-LSTM(Hochreiter and Schmidhuber, 1997) is a variant of LSTM that adds a backward LSTM layer to the traditional LSTM, allowing it to learn both forward and backward long-range dependency information simultaneously.
- Att-LSTM(Wang et al., 2016) is a network model that combines LSTM and attention mechanism.
- CNN-LSTM-DNN(Ghosh and Veale, 2016) is an approach that combines CNN, LSTM, and DNN networks.
- SIARN(Tay et al., 2018) is a dual-channel network that utilizes the intra-ATTention mechanism.
- MIARN(Tay et al., 2018) is a variant of SIARN that extends the single-dimensional intra-ATTention computation of SIARN to multiple dimensions.
- DC-Net(Liu et al., 2022) is a dual-channel sarcasm detection model that reconstructs the text into literal semantics and implied semantics separately and models them independently.

The aforementioned models are solely considering the target text without taking into account additional information. This aligns with the direction of our research.

4.3 Implementation Details

For experiments, the datasets were preprocessed and all the models were evaluated using evaluation metrics such as Precision, Recall, Macro-F1, and Accuracy. The experiments were conducted on the Linux system, utilizing four Nvidia 2080ti GPUs and the PyTorch 2.0 framework for model training. For fair comparison, the embedding layers of all models were initialized with a 300-dimensional word2vec model trained on the Google News corpus. The batch size for training was set to 32 for all models.

For BNS-Net, the AdamW(Loshchilov and Hutter, 2018) optimizer was utilized for model training. On the Twitter dataset, the model's learning rate was set to 1e-4. On the IAC dataset, the model's learning rate was set to 2e-4. The dropout ratio was set to 0.5, L2 regularization was set to 0.01, ReLU was used as the activation function, attention heads were set to 10, and the Bi-LSTM had 2 layers.

4.4 Analysis of Experimental Results

Table 2 presents the performance comparison of the models on the Twitter and IAC datasets. It is observed that BNS-Net model outperforms previous models across all evaluation metrics, particularly on the Twitter and IAC-V1 datasets, where the metrics show a significant improvement of 4 to 5 percentage points. The improvement on the IAC-V2 dataset is relatively smaller, approximately 1 to 2 percentage points.

Regarding the insignificant improvement in our model's performance on the IAC-V2 dataset, we attribute it to the dataset's large volume, potentially containing more noise and redundancy. Long texts' intricate semantic complexity may also introduce challenging patterns. Increased behavior chunk generation during sliding segmentation contributes to data redundancy, causing network learning oscillations. While limiting behavior chunks reduces data volume, it may truncate important information.

4.5 Ablation Study

In this chapter, a series of ablation experiments were conducted to assess the impact of different components in the model. A set of ablation experiments was designed on the Twitter dataset, and to ensure the effectiveness and scientific rigor of these

³https://nlds.soe.ucsc.edu/sarcasm1

⁴https://nlds.soe.ucsc.edu/sarcasm2

⁵https://github.com/Cyvhee/SemEval2018-Task3

Table 2: Performance of different sarcasm detection models on IAC-V1, IAC-V2, Twitter datasets, Where Pre denotes Precision, Rec denotes Recall, F1 denotes Macro-F1, Acc denotes Accuracy.

Model	IAC-V1				IAC-V2				Twitter			
	Pre.	Rec.	F1	Acc.	Pre.	Rec.	F1	Acc.	Pre.	Rec.	F1	Acc.
Vanilla Bi-LSTM	58.78	58.19	58.39	58.47	61.87	61.87	61.87	61.88	58.16	57.88	57.51	57.88
ATT-LSTM	63.11	61.41	60.06	61.34	63.73	63.47	63.59	63.47	62.92	62.86	62.86	62.86
CNN-LSTM-DNN	59.93	59.72	59.53	59.74	64.85	64.79	64.81	64.78	63.22	63.18	63.16	63.18
SIARN	66.24	59.01	53.92	59.11	71.37	66.75	64.84	66.73	60.35	59.49	58.62	59.49
MIARN	61.14	59.69	58.36	59.74	70.91	68.38	67.38	68.36	64.01	63.18	62.64	63.18
DC-Net	62.93	62.33	61.88	62.31	75.26	74.87	74.78	74.88	68.61	68.49	68.44	68.49
BNS-Net(ours)	66.53	66.16	65.95	66.13	75.98	75.93	75.92	75.93	73.58	73.47	73.44	73.47

Table 3: Results of the ablation experiments, where del-S indicates that the sentence-level conflict channel is deleted, del-B indicates that the behavior-level conflict channel is deleted, raw-ATT indicates that the original attention mechanism is used, and no-subloss indicates that multi-task learning is not used.

Model	Twitter-2018						
Widdel	Pre.	Rec.	F1	Acc.			
BNS(del-S)	65.28	65.27	65.27	65.27			
BNS(del-B)	69.76	69.22	69.04	69.22			
BNS(raw-ATT)	71.12	70.74	70.61	70.74			
BNS(no-subloss)	71.79	71.71	71.67	71.71			
BNS	73.58	73.47	73.44	73.47			

experiments, other variables were fixed during the experiments. The experimental configurations are presented in Table 3. The results of the ablation experiments will be analyzed separately for each of the two channels.

4.5.1 On Behavior-level Conflict Channel

In our proposed model, the behavior-level conflict channel no longer merely models the conflict between words, but rather reconstructs the original text at the granularity of "behavior chunks" through sliding segmentation. The construction of behavior chunks and the CAM are vital components of this channel, so we hypothesize that both of them contribute significantly to the model's performance. To validate our hypothesis, analysis was conducted from three aspects: (a) whether this channel is effective for sarcasm detection, (b) if effective, what window size is most suitable for sliding segmentation, (c) whether the CAM can capture conflict information.

Regarding aspect (a), the BNS (del-B) in Table 3 directly shows the results after deleting the behavior-level conflict channel: the model perfor-

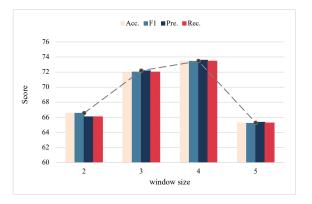


Figure 4: Comparison of evaluation metrics when the window size is 2, 3, 4 and 5 respectively.

mance decreased, with around 4 percentage points drop across metrics. This indicates that this channel does make significant contributions.

Regarding aspect (b), during the process of constructing behavioral chunks, different sliding window sizes lead to variations in the number of behavioral chunks obtained through sliding segmentation. To investigate the impact of window size on model performance, four sets of experiments were conducted with window sizes set to [2, 3, 4, 5].

As observed in Figure 5, model performance shows an increasing trend as the window size grows until the size of 5. Optimal results across metrics are achieved at window size of 4.

Regarding aspect(c), the BNS (raw-ATT) in Table 3 presents the results of replacing the CAM with the raw attention mechanism, which leads to a decrease of approximately 3% in all evaluation metrics. Accordingly, we did further research.

Due to the small performance difference between window sizes 3 and 4 and for the sake of brevity, we chose window size 3 as an example. Table 4 presents a visual comparison of the three attention mechanisms.

Table 4: Visualization of normalized attentional weights on three different attentional models, the intensity denotes the strength of the attention weight on the behavior blocks.

Model	Input Monsters like to take human brains, but trust me, you are safe.						
WIGGET							
raw-ATT	[Monsters like to[like to take][to take human][take human brains][barins but trust][but trust me][me you are][you are safe]						
intra-ATT	[Monsters like to [like to take] [to take human] [take human brains] [barins but trust] [but trust me] [me you are] [you are safe]						
CAM(ours)	[Monsters like to[like to take][to take human][take human brains][barins but trust][but trust me][me you are][you are safe]						

We observed that both the raw-ATT and the intra-ATT (from the MIARN) can focus on some important chunks in the text, but not necessarily on the conflicting chunks of speech that form the sarcasm. The attention given to conflicting chunks is relatively limited. This result is reasonable, because raw-ATT and the intra-ATT are designed to find affinities and similarities between word pairs, reallocating weights through the softmax function. However, this approach does not fully align with the context of sarcasm and conflict. In contrast, the CAM is able to identify the conflicting parts within the sentence, which exhibit minimal overlap. It utilizes the softmin function to focus on positions in the text with low semantic similarity and affinity, which coincides with the conflict and inconsistency principle of sarcasm detection and enables the network to generate attention representations which are more beneficial for sarcasm detection.

4.5.2 On Sentence-level Conflict Channel

Through analyzing the dataset, we found that the method of contrasting sentences by dividing them into explicit and implicit ones can partially explain the formation of sarcasm. Therefore, we tentatively believe that sentence-level conflict detection is also of significant part in sarcasm detection.

To validate our hypothesis, analysis was conducted from three aspects: (a) whether this channel is effective for sarcasm detection, (b) if effective, whether this multi-task learning approach can improve model performance.

Regarding aspect (a), the BNS (del-S) in Table 3 directly shows the results after deleting the sentence-level conflict channel: the metrics dropped around 8%, a large decrease. This outcome highlights the importance of sentence-level conflicts in sarcasm detection.

Regarding aspect (b), Table 3 presents the results of BNS (no-subloss), which denotes the model learning solely based on the sarcasm labels of texts. The model experienced a minor decrease of approximately 2% in all evaluation metrics. This indicates

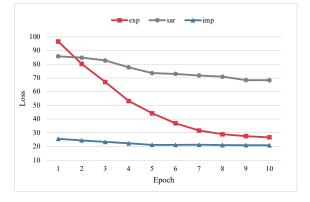


Figure 5: Loss curves for the subtasks.

that the current multi-task learning approach has a positive impact on the model, as it leverages the complementary nature between sarcasm detection and sentiment analysis tasks, integrating sentimental and sarcastic information, which mutually reinforce each other.

Regarding aspect (c), the loss curves for three subtasks are shown in Figure 5. It can be observed that all three curves exhibit a decreasing trend. Among them, the sentiment classification task for explicit sentences demonstrates the most efficient learning progress, followed by the sarcasm classification task, while the sentiment classification task for implicit sentences shows the slowest learning progress.

The reason behind these observations lies in the fact that the explicit sentences contains obvious sentimental word components, making it relatively easier for sentiment classification. While, implicit sentences may not contain obvious sentimental words and even more noise. Comparatively, the sentiment analysis of implicit sentences is inherently a more challenging classification task than the other two tasks.

5 Conclusions

In this paper, we propose sarcasm detection approach that considers behavior-level and sentencelevel conflicts. The behavior-level conflict channel utilizes CAM to capture conflict information between behavior chunks, enabling the model to focus on conflicting parts in the text. The sentencelevel conflict channel explains sarcasm formation from a more macroscopic level perspective. It leverages external knowledge to divide the sentence into explicit and implicit sentences for sentiment analysis. To validate our approach, experiments were conducted on three sarcasm datasets and comparisons were made with several baselines. Results demonstrate that our method achieves current stateof-the-art performance.

Although some progress has been achieved, there are still limitations. Future research efforts will focus on improving the methods for implicit sentiment mining and feature extraction. We expect that future studies will advance the development of deep learning in the field of sarcasm detection and provide more effective solutions to sentiment and sarcastic-related issues.

Acknowledgements

This work was supported in part by the National Key Research and Development Program of China under Grant 2020YFB1710005; in part by Natural Science Foundation of Shandong Province under Grant ZR2022MF299.

References

- Silvio Amir, Byron C Wallace, Hao Lyu, and Paula Carvalho Mário J Silva. 2016. Modelling context with user embeddings for sarcasm detection in social media. *arXiv preprint arXiv:1607.00976*.
- Santosh Kumar Bharti, Korra Sathya Babu, and Sanjay Kumar Jena. 2015. Parsing-based sarcasm sentiment recognition in twitter data. In *Proceedings* of the 2015 IEEE/ACM International Conference on Advances in Social Networks Analysis and Mining 2015, pages 1373–1380.
- Erik Cambria, Qian Liu, Sergio Decherchi, Frank Xing, and Kenneth Kwok. 2022. Senticnet 7: A commonsense-based neurosymbolic ai framework for explainable sentiment analysis. In *Proceedings of the Thirteenth Language Resources and Evaluation Conference*, pages 3829–3839.
- Elisabeth Camp. 2012. Sarcasm, pretense, and the semantics/pragmatics distinction. *Noûs*, 46(4):587–634.
- Wangqun Chen, Fuqiang Lin, Xuan Zhang, Guowei Li, and Bo Liu. 2022. Jointly learning sentimental clues and context incongruity for sarcasm detection. *IEEE Access*, 10:48292–48300.

- Corinna Cortes and Vladimir Vapnik. 1995. Supportvector networks. *Machine learning*, 20:273–297.
- David R Cox. 1958. The regression analysis of binary sequences. *Journal of the Royal Statistical Society Series B: Statistical Methodology*, 20(2):215–232.
- Jacob Devlin, Ming-Wei Chang, Kenton Lee, and Kristina Toutanova. 2018. Bert: Pre-training of deep bidirectional transformers for language understanding. arXiv preprint arXiv:1810.04805.
- Delia Irazú Hernańdez Farías, Viviana Patti, and Paolo Rosso. 2016. Irony detection in twitter: The role of affective content. *ACM Transactions on Internet Technology (TOIT)*, 16(3):1–24.
- Aniruddha Ghosh and Tony Veale. 2016. Fracking sarcasm using neural network. In *Proceedings of the 7th workshop on computational approaches to subjectivity, sentiment and social media analysis*, pages 161–169.
- Debanjan Ghosh, Alexander R Fabbri, and Smaranda Muresan. 2018. Sarcasm analysis using conversation context. *Computational Linguistics*, 44(4):755–792.
- Debanjan Ghosh, Weiwei Guo, and Smaranda Muresan. 2015. Sarcastic or not: Word embeddings to predict the literal or sarcastic meaning of words. In *proceedings of the 2015 conference on empirical methods in natural language processing*, pages 1003–1012.
- Rachel Giora. 1995. On irony and negation. *Discourse* processes, 19(2):239–264.
- Roberto González-Ibánez, Smaranda Muresan, and Nina Wacholder. 2011. Identifying sarcasm in twitter: a closer look. In *Proceedings of the 49th annual meeting of the association for computational linguistics: human language technologies*, pages 581–586.
- Devamanyu Hazarika, Soujanya Poria, Sruthi Gorantla, Erik Cambria, Roger Zimmermann, and Rada Mihalcea. 2018. Cascade: Contextual sarcasm detection in online discussion forums. *arXiv preprint arXiv:1805.06413*.
- Sepp Hochreiter and Jürgen Schmidhuber. 1997. Long short-term memory. *Neural computation*, 9(8):1735–1780.
- Aditya Joshi, Vinita Sharma, and Pushpak Bhattacharyya. 2015. Harnessing context incongruity for sarcasm detection. In Proceedings of the 53rd Annual Meeting of the Association for Computational Linguistics and the 7th International Joint Conference on Natural Language Processing (Volume 2: Short Papers), pages 757–762.
- Mike Lewis, Yinhan Liu, Naman Goyal, Marjan Ghazvininejad, Abdelrahman Mohamed, Omer Levy, Ves Stoyanov, and Luke Zettlemoyer. 2019. Bart: Denoising sequence-to-sequence pre-training for natural language generation, translation, and comprehension. *arXiv preprint arXiv:1910.13461*.

- Yiyi Liu, Yequan Wang, Aixin Sun, Xuying Meng, Jing Li, and Jiafeng Guo. 2022. A dual-channel framework for sarcasm recognition by detecting sentiment conflict. In *Findings of the Association for Computational Linguistics: NAACL 2022*, pages 1670–1680.
- Ilya Loshchilov and Frank Hutter. 2018. Fixing weight decay regularization in adam.
- Stephanie Lukin and Marilyn Walker. 2017. Really? well. apparently bootstrapping improves the performance of sarcasm and nastiness classifiers for online dialogue. *arXiv preprint arXiv:1708.08572*.
- Tomas Mikolov, Kai Chen, Greg Corrado, and Jeffrey Dean. 2013. Efficient estimation of word representations in vector space. *arXiv preprint arXiv:1301.3781*.
- Shereen Oraby, Vrindavan Harrison, Lena Reed, Ernesto Hernandez, Ellen Riloff, and Marilyn Walker. 2017. Creating and characterizing a diverse corpus of sarcasm in dialogue. *arXiv preprint arXiv:1709.05404*.
- John Platt. 1998. Sequential minimal optimization: A fast algorithm for training support vector machines.
- Antonio Reyes and Paolo Rosso. 2012. Making objective decisions from subjective data: Detecting irony in customer reviews. *Decision support systems*, 53(4):754–760.
- Antonio Reyes, Paolo Rosso, and Davide Buscaldi. 2012. From humor recognition to irony detection: The figurative language of social media. *Data & Knowledge Engineering*, 74:1–12.
- Ellen Riloff, Ashequl Qadir, Prafulla Surve, Lalindra De Silva, Nathan Gilbert, and Ruihong Huang. 2013. Sarcasm as contrast between a positive sentiment and negative situation. In *Proceedings of the 2013 conference on empirical methods in natural language processing*, pages 704–714.
- Yi Tay, Luu Anh Tuan, Siu Cheung Hui, and Jian Su. 2018. Reasoning with sarcasm by reading inbetween. arXiv preprint arXiv:1805.02856.
- Cynthia Van Hee. 2017. *Can machines sense irony?: exploring automatic irony detection on social media.* Ph.D. thesis, Ghent University.
- Cynthia Van Hee, Els Lefever, and Véronique Hoste. 2018a. Semeval-2018 task 3: Irony detection in english tweets. In *Proceedings of The 12th International Workshop on Semantic Evaluation*, pages 39–50.
- Cynthia Van Hee, Els Lefever, and Véronique Hoste. 2018b. We usually don't like going to the dentist: Using common sense to detect irony on twitter. *Computational Linguistics*, 44(4):793–832.

- Ashish Vaswani, Noam Shazeer, Niki Parmar, Jakob Uszkoreit, Llion Jones, Aidan N Gomez, Łukasz Kaiser, and Illia Polosukhin. 2017. Attention is all you need. *Advances in neural information processing systems*, 30.
- Tony Veale and Yanfen Hao. 2010. Detecting ironic intent in creative comparisons. In *ECAI 2010*, pages 765–770. IOS Press.
- Haiyang Wang, Xin Song, Bin Zhou, Ye Wang, Liqun Gao, and Yan Jia. 2021. Performance evaluation of pre-trained models in sarcasm detection task. In Web Information Systems Engineering–WISE 2021: 22nd International Conference on Web Information Systems Engineering, WISE 2021, Melbourne, VIC, Australia, October 26–29, 2021, Proceedings, Part II 22, pages 67–75. Springer.
- Rui Wang, Qianlong Wang, Bin Liang, Yi Chen, Zhiyuan Wen, Bing Qin, and Ruifeng Xu. 2022. Masking and generation: An unsupervised method for sarcasm detection. In *Proceedings of the 45th International ACM SIGIR Conference on Research and Development in Information Retrieval*, pages 2172–2177.
- Yequan Wang, Minlie Huang, Xiaoyan Zhu, and Li Zhao. 2016. Attention-based lstm for aspect-level sentiment classification. In *Proceedings of the 2016 conference on empirical methods in natural language processing*, pages 606–615.
- Deirdre Wilson. 2006. The pragmatics of verbal irony: Echo or pretence? *Lingua*, 116(10):1722–1743.
- Nan Xu, Zhixiong Zeng, and Wenji Mao. 2020. Reasoning with multimodal sarcastic tweets via modeling cross-modality contrast and semantic association. In *Proceedings of the 58th annual meeting of the association for computational linguistics*, pages 3777– 3786.
- Lei Zhang, Xiaoming Zhao, Xueqiang Song, Yuwei Fang, Dong Li, and Haizhou Wang. 2022. A novel chinese sarcasm detection model based on retrospective reader. In *International Conference on Multimedia Modeling*, pages 267–278. Springer.