# NUV-DOA: NUV PRIOR-BASED BAYESIAN SPARSE RECONSTRUCTION WITH SPATIAL FILTERING FOR SUPER-RESOLUTION DOA ESTIMATION

Mengyuan Zhao, Guy Revach, Tirza Routtenberg, and Nir Shlezinger

# ABSTRACT

Achieving high-resolution Direction of Arrival (DoA) recovery typically requires high Signal to Noise Ratio (SNR) and a sufficiently large number of snapshots. This paper presents NUV-DoA algorithm, that augments Bayesian sparse reconstruction with spatial filtering for super-resolution DoA estimation. By modeling each direction on the azimuth's grid with the sparsity-promoting normal with unknown variance (NUV) prior, the non-convex optimization problem is reduced to iteratively reweighted least-squares under Gaussian distribution, where the mean of the snapshots is a sufficient statistic. This approach not only simplifies our solution but also accurately detects the DoAs. We utilize a hierarchical approach for interference cancellation in multi-source scenarios. Empirical evaluations show the superiority of NUV-DoA, especially in low SNRs, compared to alternative DoA estimators.

Index Terms— DoA estimation, sparse recovery.

### 1. INTRODUCTION

Direction of Arrival (DoA) estimation is the task of determining the azimuth of source signals using multiple measurements from a sensor array [1]. It plays a crucial role in contemporary applications across various fields [2]. While the resolution of conventional approaches based on covariance recovery via beamforming [3] and MVDR [4], is limited by the array geometry, subspace methods (e.g., MUSIC [5]) achieve super-resolution. However, they rely on a relatively large number of snapshots and high Signal to Noise Ratios (SNRs), and their accuracy degrades when these are not met.

To address some of the limitations of previous approaches, deep learning-based methods have emerged. These methods utilize either end-to-end neural networks for direct DoA recovery [6–9] or augment classic algorithms [10, 11], with trainable architectures via model-based deep learning [12]. While these methods often function effectively under challenging conditions, they are inherently data-driven, relying on labeled data from which the estimation mapping is learned.

The unique structure of the DoA estimation problem has facilitated the adoption of sparse signal reconstruction (SSR) [13] and compressed sensing (CS) [14]. In this approach, the azimuth range is quantized into a grid, with the steering vectors serving as the dictionary. Methods such as  $\ell_1$ -SVD [15] and SPICE [16], as well as others [17, 18], have demonstrated their merit in challenging scenarios, particularly those with few snapshots or correlated sources [2]. Within the scope of sparse modeling, the Bayesian framework [19] can be interpreted as a form of regularization where sparsity is promoted through the adoption of specific prior distributions. Notably, methods such as RVM, SBL, and BCS [20–22] present an effective surrogate for addressing  $\ell_0$  minimization. This often results in more accurate recovery performance compared to many  $\ell_1$  minimization approaches. Consequently, Bayesian-based DoA estimation techniques have been proposed, including [23–28]. Although these methods all stem from a shared concept, they exhibit distinct differences in modeling, choice of sparsifying prior, estimation objective, choice of estimation algorithm, tuning parameters, the handling of multiple measurement vectors (MMV), and decision rules. These nuances impact resolution, recovery performance, stability, and complexity.

Despite their potential, SSR-based methods exhibit inherent limitations arising from the unique structure of the DoA estimation problem and the associated resolution trade-off. Achieving higher resolution necessitates refining the grid quantization. However, this refinement leads to a more complex problem and a dictionary with greater mutual coherence, which can, in turn, impair the recovery performance. A further limitation arises from the handling of MMV. While some approaches address MMV by combining multiple singlesnapshot (SMV) estimators, others tackle the full MMV problem, frequently incorporating joint sparsity. However, these methods often increase the problem's complexity proportional to the number of snapshots, rendering them less efficient.

To tackle these challenges, we present *NUV-DoA*, a superresolution SSR-based DoA estimation algorithm that utilizes the mean of the snapshots as its sufficient statistic. Despite its simplicity, it offers high accuracy and robustness, especially in scenarios with low SNR and a limited number of snapshots. In this approach, each quantized cell in the azimuth grid is modeled as a complex decision variable, adhering to a sparsity-inducing normal with unknown variance (NUV) prior [29–31]. The NUV, deeply rooted in *Bayesian* sparsity, facilitates the transformation of the SSR

M. Zhao and G. Revach contributed equally to this work. M. Zhao was doing this work while at ETH Zürich, now at the Division of ISE, KTH Royal Institute of Technology, Sweden. G. Revach is with ISI, D-ITET, ETH Zürich (email: grevach@ethz.ch), T. Routtenberg and N. Shlezinger are with the School of ECE, Ben-Gurion University of the Negev, Be'er Sheva, Israel. We thank Hans-Andrea Loeliger for the helpful discussions.

problem into an iteratively reweighted least-squares Gaussian estimation problem, where the mean of the snapshots serves as a sufficient statistic. To further improve the DoA recovery performance, we harness the inherent spatial correlation of the DoA estimation problem. We employ a spatial filtering-based super-resolution algorithm that segments a single, global SSR problem spanning the entire grid into a series of localized problems. Finally, we propose a hierarchical algorithm designed to reduce computational complexity for super-resolution. This approach is especially vital in scenarios with multiple sources. By incorporating an interference cancellation step, we simplify the multi-source DoA recovery into K single-source problems without incurring additional complexity.

The remainder of this paper is structured as follows: Section 2 formulates the problem of DoA estimation and outlines its sparse representation; Sections 3-4 describe and evaluate NUV-DoA, respectively, while Section 5 concludes the paper.

### 2. PROBLEM FORMULATION AND MODEL

### 2.1. DoA Estimation Problem Formulation

We study the estimation of the DoAs of K far-field radio signals originating from directions  $\boldsymbol{\theta} \in \Theta^K$ , where  $\Theta = \left[-\frac{\pi}{2}, \frac{\pi}{2}\right]$ . The DoAs are recovered from L noisy snapshots measured using a uniform linear antenna array (ULA) consisting of N elements spaced at half-wavelength intervals. A single snapshot  $\mathbf{y}(t)$  can be expressed as

$$\mathbf{y}(t) = \mathbf{A}\left(\boldsymbol{\theta}\right) \cdot \mathbf{s}\left(t\right) + \mathbf{v}\left(t\right) \in \mathbb{C}^{N}, \quad t \in \{1, ..., L\}.$$
(1)

Here,  $\mathbf{A}(\boldsymbol{\theta}) \in \mathbb{C}^{N \times K}$  represents the steering matrix, which projects the *K* narrow-band impinging source signals, denoted by vector  $\mathbf{s}(t) \in \mathbb{C}^{K}$ , onto the ULA. The steering matrix is comprised of the *K* steering vectors, defined as

$$\mathbf{a}(\theta_k) = \left(1, e^{-i\pi\sin(\theta_k)}, \dots, e^{-i\pi(N-1)\sin(\theta_k)}\right)^\top.$$
 (2)

The term  $\mathbf{v}(t)$  in (1) is an additive noise following a complex Gaussian distribution,  $\mathcal{CN}(0, \mathbf{R})$ . Aggregating the *L* snapshots as the matrix  $\mathbf{Y}$ , our objective is to estimate  $\boldsymbol{\theta}$  from  $\mathbf{Y}$ .

# 2.2. Sparse Modeling

To frame the DoA estimation problem as an instance of SSR, we quantize the interval  $\Theta$  into M equidistant grid cells

$$\boldsymbol{\vartheta} \triangleq (\vartheta_0, \dots, \vartheta_{M-1}), \ \vartheta_m = m \cdot \Delta \vartheta - \frac{\pi}{2}, \ \Delta \vartheta = \frac{\pi}{M}.$$

Using these quantized directions, we can approximate a snapshot as a *sparse* linear combination of steering vectors. Specifically, let us denote

$$\hat{\mathbf{y}}(t) = \mathbf{A}(\boldsymbol{\vartheta}) \cdot \mathbf{x}(t), \ \mathbf{A}(\boldsymbol{\vartheta}) \in \mathbb{C}^{N \times M}, \ \mathbf{x}(t) \in \mathbb{C}^{M}, \ (3)$$

where  $\mathbf{A}(\boldsymbol{\vartheta})$  is an over-complete dictionary matrix with the *m*-th column being a steering vector represented by  $\mathbf{a}(\vartheta_m)$  as in (2). Furthermore,  $\mathbf{x}(t)$  is a sparse vector in which each

non-zero entry corresponds to an active direction. The SMV SSR optimization problem with a single realization y (omitting t for brevity), is represented as:

$$\mathbf{x}^{*} = \arg\min_{\mathbf{x}} \left\{ \|\mathbf{y} - \mathbf{A}\left(\boldsymbol{\vartheta}\right) \cdot \mathbf{x}\|_{2}^{2} + \gamma \|\mathbf{x}\|_{0} \right\}.$$
(4)

Problem (4) is challenging to address due to the non-convexity introduced by the  $\ell_0$  norm. Several approaches have been proposed in the literature for solving this problem , including greedy OMP methods [32], optimization-based methods using  $\ell_1$  and  $\ell_2$  relaxations [13], and *Bayesian* methods [21]. For MMV [33], the conventional method employs a block of measurements coupled with a block of sparse vectors, assuming joint sparsity. Yet, this method sees its complexity increase with the number of snapshots. In the following, we demonstrate that by adopting a *Bayesian* approach with the NUV prior, the MMV problem can be distilled down to an SMV. In this context,  $\bar{\mathbf{y}}_L$ , representing the mean of multiple snapshots, emerges as a sufficient statistic.

# 3. NUV-DOA HIGH-RESOLUTION ESTIMATION

Our NUV-DoA algorithm spans three key ingredients: 1) the NUV-SSR, a general Bayesian-based SSR algorithm leveraging the NUV prior to promote sparsity that is versatile enough to be applied beyond DoA estimation to any dictionary matrix; 2) a *super-resolution* algorithm that capitalizes on the inherent spatial correlation of the DoA setting through spatial filtering over overlapping sub-bands; and 3) a hierarchical strategy for multi-source *interference cancellation*.

#### 3.1. NUV-SSR

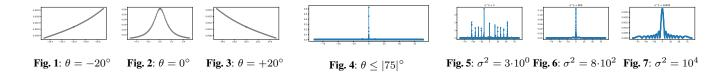
In our model (3), it holds that the vectors  $\{\mathbf{x}(t)\}_{t=1}^{L}$  are jointly sparse; that is, they all share the same support. Moreover, every snapshot is considered independent and of equal importance. Consequently, we represent  $\mathbf{x} \in \mathbb{C}^{M}$  as a vector of complex decision variables, where each component  $\mathbf{x}_m \in \mathbb{C}$  corresponds to a potential hypothesis, such as a direction  $\vartheta_m$ , and follows a complex NUV prior, specifically:

$$\mathbf{x}_{m} \sim \mathcal{CN}\left(0, \mathbf{q}_{m}^{2}\right), \quad \mathbf{p}\left(\mathbf{q}_{m}^{2}\right) \propto 1, \quad \mathbf{q}_{m}^{2} \in \mathbb{R}_{+}.$$
 (5)

The joint likelihood of the snapshots, given the decision vector, can be decomposed into conditionally independent and identical Gaussian distributions. Given that our prior adheres to a Gaussian distribution, the posterior is Gaussian as well. Thus, the temporal mean  $\bar{\mathbf{y}}_L = \frac{1}{L} \sum_{t=1}^{L} \mathbf{y}(t)$ , emerges as a sufficient statistic, significantly simplifying inference.

The conventional approach for recovery involves a Type I method: specifically, a maximum *a posteriori* (MAP) estimation of **x** given the sufficient statistic  $\bar{\mathbf{y}}_L$ . However, studies have shown that Type II offers superior recovery performance [34]. In Type I, the vector of unknown variances  $\mathbf{q}^2 = (\mathbf{q}_1^2, \ldots, \mathbf{q}_M^2)^{\top}$  is integrated out, while here, in Type II, it is estimated through evident maximization:

$$\hat{\mathbf{q}}^2 = \arg \max_{\mathbf{q}^2 \in \mathbb{R}^M_+} \left\{ \mathbf{p} \left( \mathbf{q}^2 \, | \bar{\mathbf{y}}_L \right) \right\}. \tag{6}$$



To solve this optimization problem, we employ a two-step expectation maximization (EM) algorithm [35]. By considering x as a latent vector dependent on  $q^2$  and maximizing the log-posterior lower bound difference, the algorithm reduces to an iteratively reweighted least-squares estimation of the unknown variance, based on the following update rule:

$$\hat{q}_{m,[i+1]}^2 = \mathbb{E}_{[i]} \left( |\mathbf{x}_m|^2 \right) = \left| \mathbb{E}_{[i]} \left( \mathbf{x}_m \right) \right|^2 + \mathbb{V}_{[i]} \left( \mathbf{x}_m \right).$$
 (7)

Here,  $\mathbb{E}_{[i]}$ , and  $\mathbb{V}_{[i]}$  are the expectation and variance, respectively, computed under the posterior distribution  $\mathbf{p}\left(\mathbf{x} \mid \bar{\mathbf{y}}_{L}; \hat{\mathbf{q}}_{[i]}^{2}\right)$ , with the NUVs set to their values from the preceding iteration. These values arise from minimizing a least-squares cost function, for which the closed-form solution is

$$\hat{\mathbf{x}}_{[i]} = \mathbb{E}_{[i]}\left(\mathbf{x}\right) = \Gamma\left(\hat{\mathbf{q}}_{[i]}^{2}\right) \cdot \mathbf{A}^{\mathsf{H}} \cdot \mathbf{W}_{[i]} \cdot \bar{\mathbf{y}}_{L}, \tag{8a}$$

$$\mathbb{V}_{[i]}\left(\mathbf{x}\right) = \hat{\mathbf{q}}_{[i]}^{2} - \Gamma\left(\hat{\mathbf{q}}_{[i]}^{4}\right) \cdot \operatorname{diag}\left(\mathbf{A}^{\mathsf{H}} \cdot \mathbf{W}_{[i]} \cdot \mathbf{A}\right), \quad (8b)$$

where  $\mathbf{W}_{[i]}$  is a precision matrix of size  $n \times n$  given by:

$$\mathbf{W}_{[i]} = \left(\mathbf{A} \cdot \Gamma\left(\hat{\mathbf{q}}_{[i]}^{2}\right) \cdot \mathbf{A}^{\mathsf{H}} + \frac{\sigma^{2}}{L} \cdot \mathbf{I}\right)^{-1}.$$
 (9)

In the above,  $(\vartheta)$  was omitted to indicate that **A** can serve as a general dictionary.  $\Gamma(\mathbf{u})$  is a diagonal matrix with  $\mathbf{u}$  being its main diagonal, and diag (**B**) denotes an operator of extracting the diagonal of matrix **B** and formatting it as a vector. The NUV-SSR is initialized with  $\hat{\mathbf{q}}_{[0]}^2$  as a non-zero random value, and continues until a predefined convergence criterion is met. A notable benefit of this method lies in its single-sparsity tuning parameter  $\sigma^2$ , further elaborated upon in Section 4.

A key feature of the NUV representation is that when  $q_m^2 = 0$ , it implies that  $|x_m| = 0$  as well. To select the K active hypotheses, we introduce  $\Omega \in \mathbb{R}^M$  as the NUV-*spectrum* with  $\Omega_m = |x_m|, m = 1, ..., M$ , from which we choose the K most dominant peaks. If K is not pre-defined, we select the most dominant peaks that exceed a threshold  $\eta$ .

# 3.2. Super-Resolution by Spatial Filtering

The outlined NUV-SSR is powerful and robust, and we successfully employed it to address an SSR problem encompassing M = 3000 atoms. Despite the computational complexity of the problem, the performance is commendable. In DoA recovery, M = 3000 translates to a resolution of  $\Delta \vartheta = 0.06^{\circ}$ . However, aiming for finer resolutions like  $\Delta \vartheta = 0.01^{\circ}$  dramatically inflates the problem size to M = 18,000 atoms, presenting substantial challenges to all SSR algorithms. The unique structure of the DoA recovery problem further complicates matters: the steering vectors exhibit spatial correlation, thus increasing the dictionary's mutual coherence which can potentially reduce performance.

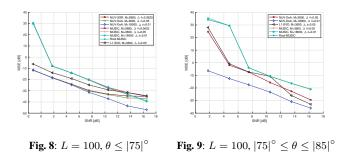
To further enhance DoA recovery performance, we augment NUV-SSR with super-resolution by leveraging the inherent spatial correlation, leading to the implementation of NUV-DoA by spatial filtering. Here, we segment the single, global SSR problem spanning the entire azimuth grid into a series of smaller localized overlapping tasks. Each task targets a sub-band of the azimuth around  $\vartheta_m$  of size  $2\alpha$ , represented as  $\vartheta_m^{\Box} = [\vartheta_m - \alpha, \vartheta_m + \alpha]$ . For every sub-band  $\vartheta_m^{\Box}$ , an SSR problem is solved based on the steering submatrix  $\mathbf{A}_m^{\Box}(\vartheta)$  using NUV-SSR. Within each of these subbands, only the center element from the sub-spectrum  $\Omega_m^{\Box}$  is extracted. Following this, these elements are combined to produce the full spectrum that spans the entire azimuth, after which peak detection is executed.

This strategy excels in delivering high resolution, precision, and a universal tuning principle. When targeting a resolution of  $\Delta \vartheta = 0.01^{\circ}$  with  $\alpha = 0.5^{\circ}$ , each sub-band spans 1°. This results in  $M^{\Box} = 101$  decision variables for each subtask. This method proves more effective and efficient than other alternatives. Yet, its efficiency can be further enhanced by adopting a hierarchical approach, as we show next.

#### 3.3. Hierarchical Approach and Multi-Source Estimation

While the spatial filtering strategy significantly enhances resolution, it can also introduce an off-grid effect. Energy from sources located outside the band might leak into the sub-band of interest, causing interference. To address this, we employ a hierarchical approach for adjacent channel interference cancellation, transforming multi-source DoA recovery into K single-source problems, without adding extra complexity.

We start with a low-resolution preprocessing phase to coarsely estimate the K directions using NUV-SSR in low SNRs, and Root-MUSIC in high SNRs (e.g., SNR threshold 7dB). For each single estimated source, interference from its K - 1 neighboring sources is canceled by subtracting a linear combination of their steering vectors from the observations. This leaves a single source DoA estimation, to which our high-resolution algorithm can be applied. Given our reliable direction estimates, high-resolution processing is confined to a narrow azimuth sub-band of size  $6 \cdot \epsilon$  around the low-resolution estimate, where  $\epsilon$  represents the empirical standard deviation of the low-resolution algorithm's error at the given SNR. This hierarchical method is also adaptable



for single-source estimation, offering a significant reduction in complexity.

#### 3.4. Discussion

While the sparsifying NUV prior is deeply rooted in SBL, its potential in the Gaussian setting has not been fully harnessed for general SSR and DoA estimation tasks. The fact that the mean of the snapshots is a sufficient statistic not only simplifies the problem but also enhances the robustness of our NUV-DoA, particularly in low SNRs and with a limited number of snapshots. Additionally, since our method does not rely on the covariance of the snapshots, it can effectively manage scenarios with coherent sources. Having only a single tuning parameter  $\sigma^2$ , makes NUV-DoA easy to implement.

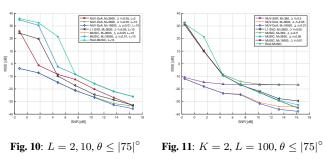
Here, estimating a positive variance directly correlates with the recovery of an atom from the support and with detecting a source signal in a particular direction. From a statistical perspective, our parameter estimation algorithm translates into a simultaneous statistical test spanning a family of M latent hypotheses, of which only K are active. Owing to the sparsity-enforcing nature of the NUV, we attain high detection rates while maintaining low false alarms.

# 4. EMPIRICAL EVALUATION

Here, we empirically evaluate the properties and performance of our proposed NUV-DoA.<sup>1</sup>

Next, we examine the impact of the tuning parameter  $\sigma^2$ . A low  $\sigma^2$  means the NUV does not promote sparsity, leading to an imprecise spectrum with numerous false alarms (Fig. 5). Conversely, a high  $\sigma^2$  aggressively enforces sparsity, yielding a spectrum that is accurate but wide and of low magnitude (Fig. 7). An optimal  $\sigma^2$  produces a spectrum that is precise, narrow, and of high magnitude, as seen in Fig. 6.

We conclude by comparing the performance of NUV-DoA, across multiple SNR conditions, with benchmark algorithms. Fig. 8 reveals that our method, with a resolution of  $\Delta \theta = 0.01^{\circ}$ , significantly surpasses its counterparts in both high and low SNRs, especially when focusing on the mid-interval of the azimuth ( $\theta \le |75|^{\circ}$ ). This performance



differential is even more pronounced at the azimuth boundaries  $(|75|^{\circ} \le \theta \le |85|^{\circ})$  as seen in Fig. 9. Notably, while competing algorithms falter even in medium SNR or with limited snapshots (e.g., L = 10), NUV-DoA retains efficacy even at an extreme low of L = 2, as depicted in Fig. 10. Lastly, Fig. 11 highlights the efficacy of our interferencecancellation mechanism, particularly when contending with two non-coherent sources spaced as closely as  $15^{\circ}$  apart.

### 5. CONCLUSIONS

We proposed NUV-DoA, a high precision DoA estimation algorithm. NUV-DoA combines Bayesian sparse recovery using NUV priors, alongside spatial filtering for superresolution and hierarchical multi-source estimation. Our numerical results show the superiority of NUV-DoA in robustness and accuracy, particularly in low SNRs.

# 6. REFERENCES

- J. Benesty, I. Cohen, and J. Chen, Fundamentals of Signal Enhancement and Array Signal Processing. John Wiley & Sons, Ltd, 2017.
- [2] M. Pesavento, M. Trinh-Hoang, and M. Viberg, "Three More Decades in Array Signal Processing Research: An Optimization and Structure Exploitation Perspective," *IEEE Signal Process. Mag.*, vol. 40, 2023.
- [3] M. S. Bartlett, "Smoothing Periodograms from Time-Series with Continuous Spectra," *Nature*, vol. 161, 1948.
- [4] J. Capon, "High-resolution Frequency-wavenumber Spectrum Analysis," *Proc. IEEE*, vol. 57, 1969.
- [5] R. Schmidt, "Multiple Emitter Location and Signal Parameter Estimation," *IEEE Trans. Antennas Propag.*, vol. 34, 1986.
- [6] Z.-M. Liu, C. Zhang, and P. S. Yu, "Direction-of-Arrival Estimation Based on Deep Neural Networks with Robustness to Array Imperfections," *IEEE Trans. Antennas Propag.*, vol. 66, 2018.

<sup>&</sup>lt;sup>1</sup>The source code can be found at https://github.com/MengyuanZha0/ICASSP24-NUV-DoA

- [7] S. Chakrabarty and E. A. P. Habets, "Multi-speaker DoA Estimation Using Deep Convolutional Networks Trained with Noise Signals," *IEEE J. Sel. Topics Signal Process.*, vol. 13, 2019.
- [8] A. M. Elbir, "DeepMUSIC: Multiple Signal Classification via Deep Learning," *IEEE Sensors Letters*, vol. 4, 2020.
- [9] G. K. Papageorgiou, M. Sellathurai, and Y. C. Eldar, "Deep Networks for Direction-of-Arrival Estimation in Low SNR," *IEEE Trans. Signal Process.*, vol. 69, 2021.
- [10] J. P. Merkofer, G. Revach, N. Shlezinger, and R. van Sloun, "Deep Augmented MUSIC Algorithm for Datadriven DoA Estimation," in *Proc. IEEE ICASSP*, 2022.
- [11] D. H. Shmuel, J. P. Merkofer, G. Revach, R. van Sloun, and N. Shlezinger, "SubspaceNet: Deep Learning-aided Subspace Methods for DoA Estimation," *arXiv preprint arXiv:2306.02271*, 2023.
- [12] N. Shlezinger and Y. C. Eldar, "Model-based Deep Learning," *Foundations and Trends*® *in Signal Processing*, vol. 17, 2023.
- [13] S. S. Chen, D. L. Donoho, and M. A. Saunders, "Atomic Decomposition by Basis Pursuit," *SIAM Review*, vol. 43, 2001.
- [14] D. Donoho, "Compressed Sensing," IEEE Trans. Inf. Theory, vol. 52, 2006.
- [15] D. Malioutov, M. Cetin, and A. Willsky, "A Sparse Signal Reconstruction Perspective for Source Localization with Sensor Arrays," *IEEE Trans. Signal Process.*, vol. 53, 2005.
- [16] P. Stoica, P. Babu, and J. Li, "SPICE: A Sparse Covariance-based Estimation Method for Array Processing," *IEEE Trans. Signal Process.*, vol. 59, 2010.
- [17] J. M. Kim, O. K. Lee, and J. C. Ye, "Compressive MU-SIC: Revisiting the Link between Compressive Sensing and Array Signal Processing," *IEEE Trans. Inf. Theory*, vol. 58, 2012.
- [18] Q. Shen, W. Liu, W. Cui, and S. Wu, "Underdetermined DOA Estimation under the Compressive Sensing Framework: A Review," *IEEE Access*, vol. 4, 2016.
- [19] D. J. MacKay, "Bayesian Interpolation," *Neural computation*, vol. 4, 1992.
- [20] M. E. Tipping, "Sparse Bayesian Learning and the Relevance Vector Machine," *JMLR*, Jun, 2001.
- [21] D. Wipf and B. Rao, "Sparse Bayesian Learning for Basis Selection," *IEEE Trans. Signal Process.*, vol. 52, 2004.

- [22] S. Ji, Y. Xue, and L. Carin, "Bayesian Compressive Sensing," *IEEE Trans. Signal Process.*, vol. 56, 2008.
- [23] D. Wipf and S. Nagarajan, "Beamforming Using the Relevance Vector Machine," in *ICML*, 2007.
- [24] Z.-M. Liu, Z.-T. Huang, and Y.-Y. Zhou, "An Efficient Maximum Likelihood Method for Direction-of-Arrival Estimation via Sparse Bayesian Learning," *IEEE Trans. Wireless Commun.*, vol. 11, 2012.
- [25] Z. Yang, L. Xie, and C. Zhang, "Off-grid Direction of Arrival Estimation Using Sparse Bayesian Inference," *IEEE Trans. Signal Process.*, vol. 61, 2013.
- [26] M. Carlin, P. Rocca, G. Oliveri, F. Viani, and A. Massa, "DoA Estimation through Bayesian Compressive Sensing Strategies," *IEEE Trans. Antennas Propag.*, vol. 61, 2013.
- [27] P. Gerstoft, C. F. Mecklenbräuker, A. Xenaki, and S. Nannuru, "Multisnapshot Sparse Bayesian Learning for DOA," *IEEE Signal Process. Lett.*, vol. 23, 2016.
- [28] J. A. Zhang, Z. Chen, P. Cheng, and X. Huang, "Multiple-measurement Vector Based Implementation for Single-measurement Vector Sparse Bayesian Learning with Reduced Complexity," *Signal Processing*, vol. 118, 2016.
- [29] H.-A. Loeliger, L. Bruderer, H. Malmberg, F. Wadehn, and N. Zalmai, "On Sparsity by NUV-EM, Gaussian Message Passing, and Kalman Smoothing," in *Information Theory and Applications Workshop (ITA)*, 2016.
- [30] H.-A. Loeliger, B. Ma, H. Malmberg, and F. Wadehn, "Factor Graphs with NUV Priors and Iteratively Reweighted Descent for Sparse Least Squares and More," in *Proc. IEEE ISTC*, 2018.
- [31] H.-A. Loeliger, "On NUP Priors and Gaussian Message Passing," Proc. IEEE MLSP, 2023.
- [32] J. A. Tropp and A. C. Gilbert, "Signal Recovery from Random Measurements via Orthogonal Matching Pursuit," *IEEE Trans. Inf. Theory*, vol. 53, 2007.
- [33] S. F. Cotter, B. D. Rao, K. Engan, and K. Kreutz-Delgado, "Sparse Solutions to Linear Inverse Problems with Multiple Measurement Vectors," *IEEE Trans. Signal Process.*, vol. 53, 2005.
- [34] R. Giri and B. Rao, "Type I and Type II Bayesian Methods for Sparse Signal Recovery Using Scale Mixtures," *IEEE Trans. Signal Process.*, vol. 64, 2016.
- [35] R. H. Shumway and D. S. Stoffer, "An Approach to Time Series Smoothing and Forecasting Using the EM Algorithm," *Journal of Time Series Analysis*, vol. 3, 1982.