# Character Queries: A Transformer-based Approach to On-Line Handwritten Character Segmentation

Michael Jungo<sup>1,2</sup>, Beat Wolf<sup>1</sup>, Andrii Maksai<sup>3</sup>, Claudiu Musat<sup>3</sup>, and Andreas Fischer<sup>1,2</sup>

<sup>1</sup> iCoSys Institute, University of Applied Sciences and Arts Western Switzerland {michael.jungo,beat.wolf,andreas.fischer}@hefr.ch <sup>2</sup> DIVA Group, University of Fribourg, Switzerland <sup>3</sup> Google Research {amaksai,cmusat}@google.com

**Abstract** On-line handwritten character segmentation is often associated with handwriting recognition and even though recognition models include mechanisms to locate relevant positions during the recognition process, it is typically insufficient to produce a precise segmentation. Decoupling the segmentation from the recognition unlocks the potential to further utilize the result of the recognition. We specifically focus on the scenario where the transcription is known beforehand, in which case the character segmentation becomes an assignment problem between sampling points of the stylus trajectory and characters in the text. Inspired by the k-means clustering algorithm, we view it from the perspective of cluster assignment and present a Transformer-based architecture where each cluster is formed based on a learned character query in the Transformer decoder block. In order to assess the quality of our approach, we create character segmentation ground truths for two popular on-line handwriting datasets, IAM-OnDB and HANDS-VNOnDB, and evaluate multiple methods on them, demonstrating that our approach achieves the overall best results.

Keywords: On-Line Handwriting  $\cdot$  Digital Ink  $\cdot$  Character Segmentation  $\cdot$  Transformer

# 1 Introduction

**Relevance.** A significant advantage of using a stylus over a keyboard is its flexibility. As with pen and paper, users can draw, write, link objects and make gestures like circling or underlining with ease – all with a handful of strokes. For digital ink to have a compelling value proposition however, many features associated with all the use cases, that users have become accustomed to in an online environment, become relevant. They **go beyond the initial act of writing** and cover layout and ink generative models like autocompletion and spelling correction.

Proceedings of the 17<sup>th</sup> International Conference on Document Analysis and Recognition 2023 (ICDAR 2023)

**Usefulness.** On-line handwriting character segmentation has as a goal the understanding of which parts of the handwriting belong to which character. It complements handwriting recognition and enables functionalities like generative modeling, particularly **spellchecking and correction** [1], as well as ink-to-text conversion and layout handling[2, 3]. What all these seemingly different tasks have in common is a need for character-level information.

Character-level knowledge opens up the possibility for layout-preserving processing. For instance, when converting the handwritten text into printed text, knowing the positions of the individual characters allow to generate printed text that is precisely superimposed on top of the printed text, retaining the feeling of agency over the document (e.g. in devices like Jamboard [2] and note-taking apps like FreeForm [3]). Moreover, for education and entertainment applications, knowing the positions of characters can unlock the capabilities such as animating individual characters (e.g. in the Living Jiagu project the symbols of the Oracle Bone Script were animated as the animals they represent [4]).

Individual character information is also important in handwriting generation models [1, 5, 6]. Examples include spellchecking and spelling correction. For spellchecking, knowledge of word-level segmentation helps to inform the user about the word that was misspelled, e.g. marking the word with a red underline, and the word-level segmentation is a natural byproduct of character-level segmentation. For spelling correction, users could strike out a particular character or add a new one, and the remaining characters could be edited such that the change is incorporated seamlessly, for example via handwriting generation models [1].

**Difficulty.** While the problem of character segmentation is fairly simple in case of printed text OCR, it is far from being solved for handwriting – both on-line and off-line. The problem is more difficult in settings like **highly cursive scripts** (e.g. Indic) or simply cursive writing in scripts like Latin. Difficult cases further include characters in Arabic script with ligatures, which vary in appearance depending on the surrounding of the character and position in which they appear, and characters differing only by diacritics [7].

In the academic on-line handwriting community, the progress on character segmentation is **limited by the absence of the datasets with character segmentation**. Two notable exceptions are Deepwriting [5] and BRUSH[8]. The authors of Deepwriting used a private tool to obtain a monotonic segmentation for the dataset. This is limited, as it cannot accommodate cursive writing. In the BRUSH dataset an image segmentation model was used to obtain the character segmentation.

For this reason, most of the works in the on-line handwriting community **rely on synthetic datasets**. These are created with either (1) segment-and-decode HMM-based approaches where character segmentation is a byproduct of recognition [9], or (2) hand-engineered script-specific features used in deep learning solutions, e.g. for Indic and Arabic script [10, 11], as well as mathematical expressions [12].

For off-line handwriting, character segmentation is usually based on the position of skip-token class spikes in the Connectionist Temporal Classification (CTC) [13] logits – which works well for images as the segmentation is typically monotonic and separation of image by the spikes results in a reasonable segmentation (unlike on-line handwriting, where due to cursive writing the segmentation is not monotonic).

Another difficulty that is associated with character segmentation is the **an-notation**. Individually annotating characters is hard and also time consuming. The most widely used handwriting datasets do not contain ground truth information on individual characters. We can, however, infer a high quality synthetic ground truth using a time consuming method that iteratively singles out the first character from the ink, based on temporal, spatial and stroke boundary information.

Methods. We compare multiple methods for character boundary prediction, with both a Long Short-Term Memory (LSTM) [14] and Transformer [15] backbone and further comparing them with a simple k-means baseline. A first classifier architecture, that accepts both an LSTM and a Transformer encoder, combines the individual point offsets with the CTC spikes to determine which points represent character boundaries. This initial approach has a clear limitation in that it is monotonic and cannot handle delayed strokes. We thus extend the Transformer classifier by including the character information, where each character in the text becomes a query in the Transformer decoder block. To show its efficacy we focus on the following approaches in an experimental evaluation on the publicly available IAM-OnDB and HANDS-VNOnDB datasets: k-means, LSTM, Transformer for character boundary prediction and Transformer with character queries.

The main **contributions** of this work can be summarized as follows:

- We obtain character segmentation ground truths for the publicly available datasets IAM-OnDB and HANDS-VNOnDB from a high-quality approximation.
- We present a Transformer-based approach to the on-line handwritten character segmentation, where each expected output character is represented as a learned query in the Transformer decoder block, which is responsible for forming a cluster of points that belong to said character.
- We compare our approach to other methods on the IAM-OnDB and HANDS-VNOnDB datasets thanks to the newly obtained ground truth and demonstrate that it achieves the overall best results.

The newly created ground truths and the source code of our methods are publicly available at https://github.com/jungomi/character-queries.

# 2 Datasets

# 2.1 IAM On-Line Handwriting Database

IAM-OnDB [16] is a database of on-line handwritten English text, which has been acquired on a whiteboard. It contains unconstrained handwriting, meaning

that it includes examples written in block letters as well as cursive writing, and any mixture of the two, because it is not uncommon that they are combined in a way that is most natural to the writer. With 221 different writers having contributed samples of their handwriting, the dataset contains a variety of different writing styles.

#### $\mathbf{2.2}$ HANDS-VNOnDB

The HANDS-VNOnDB [17], or VNOnDB in short, is a database of Vietnamese handwritten words. A characteristic of Vietnamese writing, that is not found in English, is the use of diacritical marks, which can be placed above or below various characters and even stacked. This poses an additional challenge, as the diacritics are often written with delayed strokes, i.e. written after one or more characters have been written before finishing the initial character containing the diacritics. Most notably in cursive and hasty writing, it is very common that the diacritics are spatially displaced, for example hanging over the next character, which makes them disconnected in time as well as space and therefore much more difficult to assign to the correct character.

#### $\mathbf{2.3}$ Ground Truth

Since both of the publicly available datasets we are using do not have the ground truth character segmentation, we resorted to obtaining a high-quality approximation of it (similar approach was applied, for example, by [18] where an imagebased approach was used for obtaining the ground truth approximation). To obtain it, we repeatedly separated the first character from the rest of the ink, by performing an exhaustive search for the character boundary with potential cuts based on temporal information, spatial information, and stroke boundaries, and with the best candidate selected based on the likelihood that the first character indeed represents the first character of the label, and the rest matches the rest of the label, with likelihood provided by a state-of-the-art recognizer model [19]. Such an approach is clearly not feasible in a practical setting due to the high computational cost, but allowed us to produce a high quality ground truth approximation, from which any of the models described below could be trained. Figure 1 illustrates some ground truth examples from the IAM-OnDB and the HANDS-VNOnDB. Despite the high quality of the ground truth it remains an approximation and therefore some small imperfections are present, as evidenced by some of the examples.

#### Methods 3

#### K-Means 3.1

For the initial baseline system, we chose to use a k-means [20] based approach. To segment the handwriting, the points are clustered into k different clusters,

4

h x al ar sta rabbit looks at a stoat. industry will not be (a) IAM-OnDB Examples kiểm chính chuyển diễn buồn nói (b) HANDS-VNOnDB Examples

Figure 1: Examples of the ground truth character segmentations that were obtained by iteratively separating the first character through an exhaustive search in regards to the character boundary. Each color represents a different character. Some imperfections are to be expected as it remains an approximation.

where k is equal to the number of characters present in the already known text. Two methods have been implemented for the initialization of the centroids, the standard random implementation, and a second implementation which uses the points where the CTC spikes occurred as the initial centroids. Clustering is mainly based on the geometric locations of the points but the stroke information was also included, as it still adds value for points that are not clearly separable purely based on their position. Since the horizontal position is much more indicative of the character it might belong to, the x coordinate was weighted much stronger than the y coordinate. This heavily relies on the horizontal alignment of the writing and causes an inherent limitation for cases where the alignment deviates from the ideal representation, e.g. for strongly slanted handwriting.

# 3.2 Character Boundary Prediction with LSTM / Transformer

The input of the model for the character boundary prediction is a sequence of sampling points and the output is a classification of whether a point is a character boundary or not. Intuitively, an LSTM [14] can be employed for this, as it is particularly well suited to work with a sequence based representation. Given that the output remains a sequence but is not required to recognize which character it is, it is sufficient to have the tokens <start>, <char> and <none>, which signify the start of the character (boundary), being part of the current character and not belonging to a character at all, respectively. An important note about the <none> token is, that there is no point in the available ground truth that does not belong to any character, simply because of the exhaustive nature of the ground truth creation, as a consequence it is repurposed to indicate that the point does not belong to the current character, which primarily refers to delayed strokes. Due to the lack of back references in this approach, it will just be considered as not part of any character.

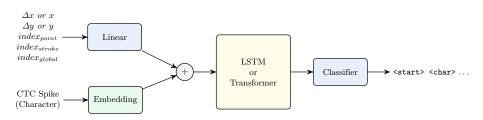


Figure 2: Architecture of the boundary prediction model. A feature vector is created from the x, y-coordinates ( $\Delta x, \Delta y$  for the LSTM and absolute coordinates for the Transformer) and the stroke information, where the pair of *index*<sub>stroke</sub> and *index*<sub>point</sub> indicate which stroke the point belongs to and which point it is within the stroke, as well as the global position with *index*<sub>global</sub>. For points where a CTC spike occurred, an embedding vector of the identified character is added to the existing feature vector. The resulting feature vector is processed either by bidirectional LSTMs or a Transformer and followed by a linear classifier to produce the boundary prediction.

Figure 2 outlines the architecture of the boundary prediction model. A sequence of points is given as the input, where each point contains the x and ycoordinates, as well as information at which part of the sequence it occurred. Handwriting is almost always performed in multiple strokes, which can be a helpful indicator of where a character might begin, therefore it is conveyed to the model with the pair of  $index_{stroke}$  and  $index_{point}$  to identify the stroke it belongs to and which point it is within the stroke, while  $index_{global}$  is also provided in order facilitate locating the point globally. All this information is transformed by a linear layer to create a higher dimensionality feature vector that is more appropriate for the LSTM. Additionally, for each point where a CTC spike occurs, an embedding vector is created from the character it corresponds to, and added to the existing feature vector. Afterwards, the feature vector is processed by multiple bidirectional LSTMs followed by a linear classifier to produce the boundary predictions.

Transformers [15] are also widely used in sequence based task and are generally highly successful in many situations where LSTMs perform well, hence the same architecture can be used with a Transformer instead of an LSTM. Some minor changes to the input are required compared to the LSTM. The x, ycoordinates were given as deltas  $(\Delta x, \Delta y)$  in regards to the previous point due to the recurrent nature of the LSTM, which turned out to work slightly better than the absolute coordinates. Since Transformers do not have any recurrence, there is no reference point for the deltas, therefore the absolute coordinates are the only viable option. Even though  $index_{global}$  might be considered to be more important for Transformers, it is not used because the same effect is achieved by the positional encoding that is added to the Transformer to explicitly handle the positional information.

**Post-Processing** In order to assign the points to the respective characters, the sequence of tokens needs to be processed such that the point with the <start> token and all points marked as <char> up to the next <start> token are assigned to the expected output characters from left to right. Technically, the model is not limited to produce exactly number of expected characters, but is supposed to learn it. Unfortunately, it does occur that too many characters are predicted, hence we additionally restrict the output to the desired number of characters by removing the segments with the smallest number of points, as we are specifically interested in assigning the points to the expected characters. This is a limitation of this particular design for the character boundary.

# 3.3 Transformer with Character Queries

Given that the design of the character boundary prediction in Section 3.2 revolves around sequences of points, it is impossible to handle delayed strokes appropriately. Furthermore, the expected output characters are not integrated into the model, even though they are at least represented in the input features by the CTC spikes. This not only necessitates some post-processing, due to possible oversegmentation, but also eliminates any potential for the model to adapt to a specific character. To address these shortcomings, we design a Transformer-based architecture that integrates the expected output characters into the Transformer decoder block by using them as queries.

**Related Work** In recent years, Transformers have been applied to many different tasks in various domains. With the necessity to adapt to domains not initially suited for Transformers, due to the inherently different structures compared to the familiar sequence based tasks, new Transformer-based approaches have been developed. In particular, in the domain of Computer Vision (CV), a

lot of creative designs have emerged [21, 22]. One of these novel approaches was pioneered by the DEtection TRansformer (DETR) [23], called object queries, where each learned query of the Transformer decoder block represents one object that has to be detected. Later on the query based approach has found its way to image segmentation tasks [24, 25, 26].

Only recently, the k-means Mask Transformer [27] introduced a Transformerbased approach that was inspired by the k-means clustering algorithm, where the authors discovered that updating the object queries in the cross-attention of the Transformer decoder block was strikingly similar to the k-means clustering procedure. While their approach was made for image based segmentation, it can easily be adapted to our task of on-line handwritten segmentation, which happens to remove a lot of the complexity that is only needed for images, mostly due to downsampling of the image and upsampling of the segmentation masks. Inspired by their findings and the fact that our baseline algorithm has been kmeans, we design a Transformer-based architecture where the queries represent the characters that should be segmented.

**Overview** For each character that needs to be segmented, a query in the Transformer decoder block is initialized with the embedding of that particular character and a positional encoding, which is necessary to distinguish two or more instances of the same character. In that regard, the character embedding provides the information to the model as to which particular patterns to pay attention to, while the positional encoding is primarily used to ensure that the order of the characters is respected. Having the available characters tightly integrated into the model, eliminates the post-processing completely, which is due to the fact that the characters were created from a sequence in the boundary prediction models, whereas now the points are simply assigned to the respective characters, reminiscent of clustering algorithms such as k-means. Additionally, it opens up the possibility to handle delayed strokes correctly without any modification as long as they are represented adequately in the training data.

Architecture This model will subsequently be referred to as the Character Query Transformer and its architecture is outlined in Figure 3. The input features remain the same as for the boundary prediction model, where the feature vector is created from the x, y-coordinates, the stroke information through the pair of  $index_{stroke}$  and  $index_{point}$ , and the CTC spikes with an embedding of the identified character. A Transformer encoder is applied to the feature vector to create a new encoded vector,  $E \in \mathbb{R}^{p \times d_h}$ , that captures more pertinent information by virtue of the self-attention which incorporates the relation between the points. Afterwards, a Transformer decoder block takes the encoded vector in combination with the character queries, which are created from the expected output characters by applying a learned character embedding and positional embedding based on their position within the text.

The output of the decoder,  $D \in \mathbb{R}^{c \times d_h}$ , cannot be used directly to create a classification for each point, as it is merely a latent representation of the clusters,

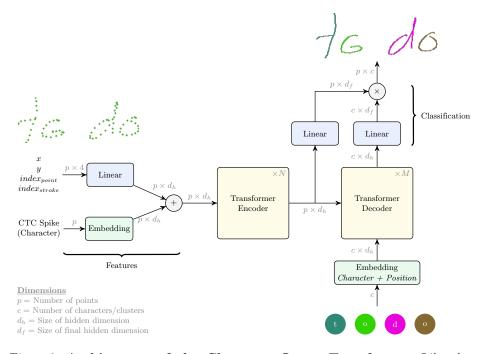


Figure 3: Architecture of the Character Query Transformer. Like the boundary prediction models, the feature vector is created from the x, y-coordinates, the stroke information and the CTC spikes. A Transformer encoder takes the feature vector and creates an encoded vector, which is given to the Transformer decoder block in combination with an embedding of the desired characters to be segmented (including their position within the text). The classification is achieved by a matrix multiplication between the output of the encoder and the decoder, after a linear transformation of each of the respective outputs, in order to assign each point to one character.

hence it has the dimensions  $c \times d_h$ , where c is the number of characters and  $d_h$ the size of the hidden dimension. While the points have been assimilated into Dthrough the cross-attention in the decoder, the exact association between points and characters must be done with an additional step. This can be achieved with  $ED^T \in \mathbb{R}^{p \times c}$ , a matrix multiplication between E and D, the outputs of the encoder and decoder respectively. Normally, a classifier would be applied afterwards, but because the dimensions of  $p \times c$  are dynamic, since both p (number of points) and c (number of characters) vary depending on the input, that is not possible. As an alternative, a linear transformation is applied separately to Eand D before the matrix multiplication.

Positional Encoding of the Character Queries Transformers do not inherently have any sense of position of the inputs, as they do not contain any

recurrence or convolutions, which implicitly take the order into account. To alleviate this issue, a separate positional encoding is added to the input to explicitly encode the positional information into the input. It is most commonly achieved with a sinusoidal positional encoding, where the sine and cosine functions are used with different frequencies:

$$PE_{(pos,2i)} = \sin(\frac{pos}{10000^{2i/d}})$$

$$PE_{(pos,2i+1)} = \cos(\frac{pos}{10000^{2i/d}})$$
(1)

Due to the characteristics of the sinusoidal functions the transition between the positions remains predictable and smooth, therefore the input features are not disrupted but rather slightly enhanced. Generally, this is a desirable property, but in the case of the character queries, a more recognizable distinction between the position is needed, because multiple instances of the same character need to be treated as completely separate. For this purpose, a learned positional encoding is used instead. Figure 4 depicts the normalized mean values of the vector at each position in the positional encoding for the sinusoidal (blue) and learned encodings (red) respectively. In the learned encoding it is clearly visible that there are a lot more large differences between two positions, indicating that a clear distinction between them does benefit the model and its capabilities to distinguish between multiple instances of the same character. On the other hand, the sinusoidal encoding keeps a smooth transition between the positions and therefore lacks the clear distinguishing aspect, and in our experience it was simply not enough to separate multiple instances of the same character.

# 4 Experiments

In this section we evaluate the four methods, namely the k-means, LSTM, Transformer (character boundary prediction) and Character Query Transformer on the IAM-OnDB and the HANDS-VNOnDB, as well as combining the two dataset to see whether more data with slightly different characteristics are beneficial to the overall results. And finally, an ablation study on the usefulness of the CTC spikes is conducted. All results are evaluated based on the mean Intersection over Union (mIoU) between the points in the segmented characters.

### 4.1 Setup

The experiments for the k-means are performed with Scikit-Learn [28] whereas all other methods are implemented in PyTorch [29]. For the k-means the weights of the input features are set to 1 for the x-coordinate, 0.04 for the y-coordinate and 224 for the stroke information. All PyTorch models use a dimension of 256 for all layers, i.e. embedding dimension, hidden dimension of LSTM/Transformer and the final hidden dimension, as well as a dropout probability of 0.2. The

11

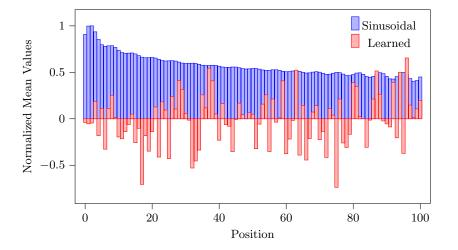


Figure 4: **Positional Encoding for Character Queries.** For each position the normalized mean values of the vector in the positional encoding are displayed. The sinusoidal encoding (blue) follows a smooth trend with small variations between the positions, whereas the learned encoding (red) exhibits much larger differences between positions, which makes the distinction between multiple instances of the same character much more apparent to the model.

LSTM consist of 3 bidirectional layers with the Rectified Linear Unit (ReLU) [30] as an activation function, whereas the Transformer uses 3 layers per encoder and decoder with 8 attention heads and Gaussian Error Linear Unit (GELU) [31] instead of ReLU. Label smoothing with  $\epsilon = 0.1$  [32] is employed in the crossentropy loss function. AdamW [33] is used as an optimizer with a weight decay of  $10^{-4}$ ,  $\beta_1 = 0.9$  and  $\beta_2 = 0.98$ . The learning rate is warmed up over 4 000 steps by increasing it linearly to reach a peak learning rate of  $3 \cdot 10^{-3}$  for the LSTM and  $10^{-3}$  for the Transformer. Thereafter, it is decayed by the inverse square root of the number of steps, following the learning rate schedule proposed in [15]. Additionally, Exponential Moving Average (EMA) [34] is applied during the training to obtain the final weights of the model.

# 4.2 Results

**IAM-OnDB** On the IAM-OnDB the k-means baseline already achieves very respectable results of up to 91.05% mIoU (Table 1). Considering that it is the simplest of the methods and does not need any training beforehand. The high mIoUs can be attributed to the fact that in the English language most characters do not have the potential of creating much overlap with the next one, unless the cursive writing is slanted excessively. As k-means relies heavily on the spatial position, it is capable of separating a majority of the cases, particularly on block letters. The LSTM is the strongest on this dataset with an mIoU of **93.72%** on

the Test Set F, suggesting that the model is expressive enough to handle more difficult cases. A known limitation is that it cannot handle the delayed strokes but as only a small number of points are actually part of the delayed strokes, in addition to delayed strokes being fairly rare in the first place, the overall impact on the mean Intersection over Union (mIoU) is rather small. On the other hand, the Transformer does not reach the same level of accuracy, and is even slightly below the k-means. This is presumably due to limited amount of data, which does not satisfy the need of the generally data intensive Transformer models. Similarly, the Transformer with the character queries cannot establish the quality of results that is demonstrated in other experiments. Having an mIoU that is roughly 3% lower than the Transformer for the character boundary detection, is most likely because of the character queries being learned, and the same data limitation applies to it, hence it cannot reach its full potential.

Table 1: **IAM-OnDB results.** All models were trained using only the IAM-OnDB training set and the best model was determined by the mIoU on the validation set.

Model	Test Set T	$Test \ Set \ F$
K-Means	88.94	91.05
LSTM	89.55	93.72
Transformer	86.18	90.34
Character Query Transformer	83.53	87.48

mean Intersection over Union (mIoU)

**HANDS-VNOnDB** The results for the HANDS-VNOnDB in Table 2 paint a very different picture from the IAM-OnDB results. The k-means does not reach quite the same level of accuracy on the Vietnamese characters as on English characters, which is mainly related to the additional complexity of Vietnamese characters, such as the use of diacritics, which can very easily shift in such a way that it might be considered as part of another character when focusing only on the spatial as well as temporal location of the points. This is a prime example, where additional language information is needed to accurately segment such characters. A much bigger difference to the previous results is observed in the LSTM, which is significantly worse than any other method with an mIoU of just under 50%. One expected reason for the degradation is the much more prominent use of delayed strokes. In this situation, the LSTM exhibits significant problems to accurately predict the character boundaries. The Transformer model performs better but only achieves a similar performance as the k-means baseline. By far the best results are achieved by the Character Query Transformer with a staggering 92.53% mIoU on the *Test Set*, which is over 13% better than the

next best method. This demonstrates that the approach is in fact working as the delayed strokes are no longer an inherent limitation.

Table 2: **HANDS-VNOnDB results.** All models were trained using only the HANDS-VNOnDB training set and the best model was determined by the mIoU on the validation set.

Model	Test Set
K-Means	79.78
LSTM	49.45
Transformer	78.22
Character Query Transformer	92.53

mean Intersection over Union (mIoU)

**Combined** Finally, the models have been trained using the combined training sets, in order to see whether they are capable of scaling to multiple languages and improve the overall results by attaining additional information that can be found in the other dataset. It has to be noted that because these models use embeddings of the characters, the mutually exclusive characters are not directly benefiting from the combination of the dataset, in the sense of having more data points of the same character, but can still improve as the model's general segmentation capability improves. Even though k-means is not affected by changing the training data, it is still listed in Table 3 alongside the others for reference. The deterioration of the LSTM on the IAM-OnDB was foreseeable as it was not able to properly learn from the HANDS-VNOnDB. The drop of 6.48%(from 93.72% to 87.24%) on the Test Set F is significant but not to the point where the model fails completely. At the same time, its results on the HANDS-VNOnDB improved a little, from 49.45% to 53.66% on the Test Set, but less than the IAM-OnDB degraded. When it comes to the Transformer with the character boundary prediction, it is almost identical on the HANDS-VNOnDB as it was without using both datasets to train, but similarly to the LSTM the result on the IAM-OnDB Test Set F deteriorated from 90.34% to 86.18% (-4.16%), indicating that combining the two datasets has a negative effect on the models predicting character boundaries. The Character Query Transformer is the only model that benefited from training on both datasets. Even though the results on the HANDS-VNOnDB barely changed (-0.47%), the IAM-OnDb improved by almost 8% (from 87.48% to 95.11%). This demonstrates that the character queries are robust and that it is capable of scaling to multiple languages, especially as the additional data contributed to the large data requirements of the Transformer, even though it was not data from the same language.

¥				
	IAM-OnDB		HANDS-VNOnDB	
Model	Test Set $T$	$Test \ Set \ F$	Test Set	
K-Means	88.94	91.05	79.78	
LSTM	82.70	87.24	53.66	
Transformer	80.93	86.18	78.25	
Character Query Transformer	92.28	95.11	92.06	

Table 3: **Combined datasets results.** All models were trained using the combined training sets of IAM-OnDB and HANDS-VNOnDB and the best model was determined by the mIoU across the validation sets.

mean Intersection over Union (mIoU)

# 4.3 Ablation Study: CTC Spikes

CTC spikes can be used as additional information whenever a CTC-based recognizer has been run beforehand, as it already broadly located the characters and therefore can serve as an initial guidance. There are other cases, where either the text was already known without having to run a recognizer, or when the recognizer does not utilize CTC. In this ablation study we remove the CTC spikes to see whether they are a meaningful addition to the models. In the case of k-means, the points where the CTC spikes occurred were used as the initial centroids, without the CTC spikes they are randomly initialized instead, as is common practice. All other models simply do not have the CTC spike information in the points. The ablation was conducted on the combined datasets.

Including the CTC spikes is a significant improvement across the board. The difference between using the CTC spikes and not, varies depending on the model, ranging from 1.89% for the Transformer on the HANDS-VNOnDB *Test Set* up to 11.88% for the character boundary predicting Transformer on the IAM-OnDB *Test Set F*. Generally, the CTC spikes are less impactful on the HANDS-VNOnDB, with the exception for the LSTM. The Character Query Transformer is the most consistent and hovers around a difference of 4.5% on all datasets, suggesting that it is very stable and is not tied to the CTC spikes but simply uses them to improve the results in a meaningful way. Even though the results without the CTC spikes are not quite as good, they can still be used in cases where no CTC spikes are available.

# 5 Conclusion

In this paper, we have introduced a novel Transformer-based approach to on-line handwritten character segmentation, which uses learned character queries in the Transformer decoder block to assign sampling points of stylus trajectories to the characters of a known transcription. In an experimental evaluation on two challenging datasets, IAM-OnDB and HANDS-VNOnDB, we compare the proposed

	IAM-OnDB		HANDS-VNOnDB
CTC Spikes	$Test \ Set$	$T \ Test \ Set \ F$	Test Set
	80.12	83.83	76.82
$\checkmark$	88.94	91.05	79.78
	74.60	80.59	42.24
$\checkmark$	82.70	87.24	53.66
	70.21	74.30	76.36
$\checkmark$	80.93	86.18	78.25
	86.03	90.78	87.58
√	92.28	95.11	92.06
		$\begin{array}{c c} & IAN \\ CTC Spikes & Test Set \\ \hline \\ \checkmark & 88.94 \\ \hline \\ \checkmark & 82.70 \\ \hline \\ \checkmark & 82.70 \\ \hline \\ \checkmark & 80.93 \\ \hline \\ \hline \\ \$ & 86.03 \end{array}$	$\begin{array}{c c c c c c c c c c c c c c c c c c c $

Table 4: **CTC spikes ablation study.** Comparison of results when using CTC spikes as a feature and without it. Including the CTC spikes improves the results significantly across all models.

mean Intersection over Union (mIoU)

method with k-means, LSTM, and a standard Transformer architecture. In comparing the four methods, we observe that approaches which rely on spatial information (k-means) perform reasonably well on non-monotonic handwriting but lack learned features to extract the exact character boundaries. The approaches that rely on temporal information (LSTM and standard Transformer) perform well on mostly-monotonic handwriting, but fail in highly non-monotonic cases. Using the Transformer decoder block in combination with character queries allows us to outperform all other approaches because it uses the strengths of the learned solutions, but does not have a strong inductive bias towards monotonic handwriting.

We provide a character segmentation ground truth for the IAM-OnDB and HANDS-VNOnDB using a high-quality approximation. Producing a perfect ground truth for on-line handwritten character segmentation is impossible for cursive script, since even humans will not always agree on the exact start and end positions of the characters. Therefore, in future work, we aim to encode this uncertainty into the ground truth and into the evaluation measures. Another line of future research is to use the segmented characters for creating additional synthetic training material, which is expected to further improve the performance of the Character Query Transformer.

# Acknowledgement

We would like to thank the following contributors for ideas, discussions, proofreading, and support: Henry A. Rowley and Pedro Gonnet.

# References

- [1] Andrii Maksai et al. "Inkorrect: Digital Ink Spelling Correction". In: *ICLR* Workshop on Deep Generative Models for Highly Structured Data. 2022.
- [2] Jamboard overview. Accessed on 20.01.2023. URL: https://documentation. its.umich.edu/jamboard-overview.
- [3] Freeform app overview. Accessed on 20.01.2023. URL: https://www. apple.com/newsroom/2022/12/apple-launches-freeform-apowerful-new-app-designed-for-creative-collaboration/.
- [4] Living Jiagu. Accessed on 20.01.2023. URL: https://www.adsoftheworld. com/campaigns/living-jiagu.
- [5] Emre Aksan, Fabrizio Pece, and Otmar Hilliges. "Deepwriting: Making digital ink editable via deep generative modeling". In: *Proceedings of the* 2018 CHI Conference on Human Factors in Computing Systems. 2018, pp. 1–14.
- [6] Tom SF Haines, Oisin Mac Aodha, and Gabriel J Brostow. "My text in your handwriting". In: ACM Transactions on Graphics (TOG) 35.3 (2016), pp. 1–18.
- [7] Shahbaz Hassan et al. "Cursive handwritten text recognition using bidirectional LSTMs: a case study on Urdu handwriting". In: 2019 International Conference on Deep Learning and Machine Learning in Emerging Applications (Deep-ML). IEEE. 2019, pp. 67–72.
- [8] Atsunobu Kotani, Stefanie Tellex, and James Tompkin. "Generating Handwriting via Decoupled Style Descriptors". In: European Conference on Computer Vision. Springer. 2020, pp. 764–780.
- [9] D. Keysers et al. "Multi-Language Online Handwriting Recognition". In: IEEE Transactions on Pattern Analysis and Machine Intelligence (2017).
- [10] Herleen Kour and Naveen Kumar Gondhi. "Machine Learning approaches for Nastaliq style Urdu handwritten recognition: A survey". In: 2020 6th International Conference on Advanced Computing and Communication Systems (ICACCS). IEEE. 2020, pp. 50–54.
- [11] Harjeet Singh, Rajendra Kumar Sharma, and VP Singh. "Online handwriting recognition systems for Indic and non-Indic scripts: a review". In: *Artificial Intelligence Review* 54.2 (2021), pp. 1525–1579.
- [12] Dmytro Zhelezniakov, Viktor Zaytsev, and Olga Radyvonenko. "Online handwritten mathematical expression recognition and applications: A survey". In: *IEEE Access* 9 (2021), pp. 38352–38373.
- [13] Alex Graves et al. "Connectionist Temporal Classification: Labelling Unsegmented Sequence Data with Recurrent Neural Networks". In: Proceedings of the 23rd International Conference on Machine Learning. ICML '06. Association for Computing Machinery, 2006, pp. 369–376. DOI: 10.1145/ 1143844.1143891.
- [14] Sepp Hochreiter and Jürgen Schmidhuber. "Long Short-Term Memory". In: Neural Comput. 9.8 (Nov. 1997), pp. 1735–1780. DOI: 10.1162/neco. 1997.9.8.1735.

- [15] Ashish Vaswani et al. "Attention is all you need". In: Advances in neural information processing systems 30 (2017).
- [16] M. Liwicki and H. Bunke. "IAM-OnDB an on-line English sentence database acquired from handwritten text on a whiteboard". In: Eighth International Conference on Document Analysis and Recognition (IC-DAR'05). 2005, 956–961 Vol. 2. DOI: 10.1109/ICDAR.2005.132.
- [17] Hung Tuan Nguyen et al. "A database of unconstrained Vietnamese online handwriting and recognition experiments by recurrent neural networks". In: *Pattern Recognition* 78 (2018), pp. 291–306. DOI: 10.1016/j.patcog. 2018.01.013.
- [18] Atsunobu Kotani, Stefanie Tellex, and James Tompkin. "Generating handwriting via decoupled style descriptors". In: European Conference on Computer Vision. Springer. 2020, pp. 764–780.
- [19] Victor Carbune et al. "Fast multi-language LSTM-based online handwriting recognition". In: (2020).
- [20] S. Lloyd. "Least squares quantization in PCM". In: IEEE Transactions on Information Theory 28.2 (1982), pp. 129–137. DOI: 10.1109/TIT.1982. 1056489.
- [21] Yang Liu et al. A Survey of Visual Transformers. Nov. 2021. arXiv: 2111. 06091.
- [22] Salman Khan et al. "Transformers in vision: A survey". In: ACM computing surveys (CSUR) 54.10s (2022), pp. 1–41.
- [23] Nicolas Carion et al. "End-to-end object detection with transformers". In: European conference on computer vision. Springer. 2020, pp. 213–229.
- [24] Huiyu Wang et al. "MaX-DeepLab: End-to-End Panoptic Segmentation with Mask Transformers". In: 2021 IEEE/CVF Conference on Computer Vision and Pattern Recognition (CVPR) (2020), pp. 5459–5470.
- [25] Yuxin Fang et al. "Instances as Queries". In: 2021 IEEE/CVF International Conference on Computer Vision (ICCV) (2021), pp. 6890–6899.
- [26] Bowen Cheng et al. "Masked-attention Mask Transformer for Universal Image Segmentation". In: 2022 IEEE/CVF Conference on Computer Vision and Pattern Recognition (CVPR) (2021), pp. 1280–1289.
- [27] Qihang Yu et al. "k-means Mask Transformer". In: European Conference on Computer Vision. Springer. 2022, pp. 288–307.
- [28] F. Pedregosa et al. "Scikit-learn: Machine Learning in Python". In: Journal of Machine Learning Research 12 (2011), pp. 2825–2830.
- [29] Adam Paszke et al. "PyTorch: An Imperative Style, High-Performance Deep Learning Library". In: Proceedings of the 33rd International Conference on Neural Information Processing Systems. Curran Associates Inc., 2019.
- [30] Vinod Nair and Geoffrey E. Hinton. "Rectified Linear Units Improve Restricted Boltzmann Machines". In: Proceedings of the 27th International Conference on International Conference on Machine Learning. ICML'10. Haifa, Israel: Omnipress, 2010, pp. 807–814.

- 18 M. Jungo et al.
- [31] Dan Hendrycks and Kevin Gimpel. *Gaussian Error Linear Units (GELUs)*. June 2016. arXiv: 1606.08415.
- [32] Christian Szegedy et al. "Rethinking the Inception Architecture for Computer Vision". In: 2016 IEEE Conference on Computer Vision and Pattern Recognition (CVPR). 2016, pp. 2818–2826. DOI: 10.1109/CVPR.2016.308.
- [33] Ilya Loshchilov and Frank Hutter. Decoupled Weight Decay Regularization. Nov. 2017. arXiv: 1711.05101.
- [34] B. T. Polyak and A. B. Juditsky. "Acceleration of Stochastic Approximation by Averaging". In: SIAM J. Control Optim. 30.4 (July 1992), pp. 838– 855. DOI: 10.1137/0330046.