Distributed Least Squares Algorithm for Continuous-time Stochastic Systems Under Cooperative Excitation Condition *

Xinghua Zhu^{a,b}, Zhixin Liu^{a,b}

^aKey Laboratory of Systems and Control, Institute of Systems Science, Academy of Mathematics and Systems Science, Chinese Academy of Sciences, Beijing 100190, P. R. China.

^bSchool of Mathematical Sciences, University of Chinese Academy of Sciences, Beijing 100049, P. R. China.

Abstract

In this paper, we study the distributed adaptive estimation problem of continuous-time stochastic dynamic systems over sensor networks where each agent can only communicate with its local neighbors. A distributed least squares (LS) algorithm based on diffusion strategy is proposed such that the sensors can cooperatively estimate the unknown time-invariant parameter vector from continuous-time noisy signals. By using the martingal estimation theory and Ito formula, we provide upper bounds for the estimation error of the proposed distributed LS algorithm, and further obtain the convergence results under a cooperative excitation condition. Compared with the existing results, our results are established without using the boundedness or persistent excitation (PE) conditions of regression signals. We provide simulation examples to show that multiple sensors can cooperatively accomplish the estimation task even if any individual can not.

Key words: Distributed least squares, stochastic differential equation, diffusion strategy, cooperative excitation condition, convergence.

1 Introduction

In recent years, the distributed parameter estimation problem attracts much attention of researchers in diverse fields such as adaptive control, statistical learning, and signal processing (cf., Davies (1970); Friedlander (1982)). In comparison with centralized algorithms (cf., Pao (1994)) where a fusion center is required to collect and process data from all sensors, each sensor in distributed ones (cf., Geng et al. (2018); Mateos et al. (2009)) is used to estimate the unknown parameters by local information exchange from its neighbors. The distributed algorithms have the advantages of robustness to the node failure, reduction of the communication cost and the calculation burden. Thus, they are widely applied in many engineering systems such as target localization, intrusion detection and cooperative spectrum sensing (cf.,Sayed et al. (2013); Wang et al. (2014)).

The least squares (LS) algorithm is a classical and elegant algorithm in system identification, statistics and many other fields due to its fast convergence speed and simple calculation, and there are many studies on the performance analysis of the algorithm (cf., Karami (2007); Guo (1995); Lai and Wei (1982)). With the development of computer science and communication technology, distributed LS algorithms have been widely studied where diffusion (cf., Cattivelli and Sayed (2009); Xie and Guo (2018)) and consensus (cf., Carli et al. (2008); Schizas et al. (2009)) are two commonly used strategies in the design of distributed algorithms. For discrete-time systems, Bertrand et al. (2011) considered the diffusion-based bias-compensated distributed LS algorithm to estimate time-invariant parameters, and established the mean-square stability of the proposed algorithm where the regressors are required to satisfy the independency and stationarity assumptions. Mateos and Giannakis (2012) analyzed the stability and steady-

^{*} This work was supported by the National Key R&D Program of China under Grant 2018YFA0703800, the Strategic Priority Research Program of Chinese Academy of Sciences under Grant No. XDA27000000, Natural Science Foundation of China under Grant U21B6001, and National Science Foundation of Shandong Province (ZR2020ZD26). Corresponding author: Zhixin Liu.

Email addresses: zxh@amss.ac.cn (Xinghua Zhu), lzx@amss.ac.cn (Zhixin Liu).

state mean-square error performance of the consensustype LS algorithm with independent spatio-temporally white regressors, and Yu et al. (2019) analyzed the mean-square convergence of a robust diffusion LS algorithm with impulsive noise under the ergodic assumption on the regressors. Note that in almost all results on the performance analysis of distributed LS algorithms, regression vectors are required to satisfy the independency, stationarity or ergodicity assumptions which are hard to be applied to feedback control systems. To overcome this issue, Xie et al. (2020) proposed a distributed least squares algorithm by diffusing local estimation and inverse of information matrix, and established the convergence of the algorithm under cooperative excitation condition which is a generalization of the weakest possible condition for LS in Lai and Wei (1982).

As we know, (stochastic) differential equations are often used to describe the dynamical behavior of natural and engineering systems and the coefficients of the differential equation have practical physical meaning (cf., Khalil (2002); Sobczyk (2001)). The distributed adaptive estimation problem for continuous-time systems with deterministic regression vectors has also been studied. For example, Chen et al. (2013) studied the consensus-type distributed identification algorithm for continuous-time systems where regressors are uniformly bounded and satisfy the cooperative persistent excitation (PE) condition. Nascimento and Sayed (2012) investigated the exponential stability of diffusion-type LMS algorithm with PE regressors. Papusha et al. (2014) investigated the asymptotic parameter convergence of consensustype distributed gradient algorithm under PE condition when the topology is undirected. Javed et al. (2021)analyzed the uniform exponential stability of the estimation error for cooperative gradient algorithm with cooperative PE regressors when the topology is directed. In the presence of noise in the model, Nascimento and Sayed (2012) and Sayed and Nascimento (2012) illustrated that continuous-time distributed LMS algorithm with PE regressors will remain stable when there is sufficiently small bounded noise in the system. Zhou et al. (2013) analyzed the stability of the consensus-type estimation algorithm under an observability condition. In the performance analysis of distributed adaptive estimation algorithms of continuous-time systems, the regressors are required to be deterministic and satisfy the PE condition or a condition similar to PE. How to relax these conditions and establish the theoretical analysis of the distributed adaptive estimation algorithms of continuous-time stochastic systems with stochastic regression vectors remains unresolved.

In this paper, we propose a diffusion-type LS algorithm of continuous-time systems described by stochastic integral equations. To deal with challenges caused by the correlated noise and the stochastic differential equations, we use the continuous-time martingale convergence theory (c.f., Christopeit (1986)) and the ITO integral (c.f., Révész et al. (1980)). Based on this, we establish the convergence result of the proposed algorithm under a cooperative excitation condition on stochastic regressors. The main contributions are summarized as follows.

- (1) We present a distributed LS algorithm to estimate an unknown parameter vector of continuous-time stochastic systems according to two steps: the adaption of the continuous-time innovation process and the diffusion of the local estimation and the inverse of information matrix from neighboring sensors.
- (2) We introduce a cooperative excitation condition on stochastic regression signals under which the convergence result of the algorithm can be established. The cooperative excitation condition can be degenerated to the weakest condition for the continuoustime LS algorithm for single agent (cf. Chen and Guo (2006)). We remark that the cooperative excitation condition is more genreal than the PE conditions commonly used in the existing literature.
- (3) We provide simulation examples to illustrate the cooperative effect of multiple sensors in the sense that multiple agents can cooperatively accomplish the estimation task even if any individual can not.

The rest of this paper is arranged as follows. The problem formulation including some preliminaries and the distributed LS algorithm is introduced in Section 2. The convergence of the proposed algorithm is established in Section 3. A numerical simulation is given in Section 4. The concluding remarks are made in Section 5.

2 Problem Formulation

2.1 Some Preliminaries

2.1.1 Matrix Theory

In this paper, we use $A = (a_{ij}) \in \mathbb{R}^{m \times n}$ to denote an $m \times n$ -dimensional real matrix, and I_m to denote the *m*dimensional identity matrix. For an $m \times m$ -dimensional matrix A, $\lambda_{\max}(A)$ and $\lambda_{\min}(A)$ denote the maximum and minimum eigenvalues of A, and tr(A) and |A| denote the trace and determinant of A, respectively. ||A|| represents the Euclidean norm, i.e., $||A|| \stackrel{\Delta}{=} (\lambda_{\max}\{AA^T\})^{\frac{1}{2}}$, where the notation T denotes the transpose of the matrix. The matrix A is called stochastic if all the row sums of A equal to 1. Furthermore, the matrix A is called doubly stochastic if both the row sums and the column sums equal to 1. For a matrix sequence $\{X_k, k \ge 0\}$ and a positive scalar sequence $\{b_k, k \ge 0\}, X_k = O(b_k)$ means that there exists a positive constant M independent of k, such that $||X_k|| \leq Mb_k$ holds for all $k \geq 0$, and $X_k = o(b_k)$ means that $\lim_{k \to \infty} \frac{\|X_k\|}{b_k} = 0$. We use $\log(\cdot)$ to denote the natural logarithmic function. The Kroneker product $A \otimes B$ of two matrices $A = (a_{ij}) \in \mathbb{R}^{m \times n}$ and $B = (b_{ij}) \in \mathbb{R}^{p \times q}$ is defined as

$$A \otimes B = \begin{bmatrix} a_{11}B \cdots a_{1n}B \\ \vdots & \ddots & \vdots \\ a_{n1}B \cdots & a_{nn}B \end{bmatrix} \in \mathbb{R}^{mp \times nq}.$$

2.1.2 Graph Theory

The communication between sensors (or agents) are modelled as an undirected graph $\mathcal{G} = (\mathcal{V}, \mathcal{E})$, where $\mathcal{V} = \{1, 2, \cdots, N\}$ is composed of all sensors and $\mathcal{E} \subseteq \mathcal{V} \times \mathcal{V}$ is the set of edges. The weighted adjacency matrix $\mathcal{A} = (a_{ij})_{n \times n}$ is used to describe the interaction weights between sensors, where the weight $a_{ij} > 0$ if and only if $(i, j) \in \mathcal{E}$. For simplicity of analysis, we assume that the matrix \mathcal{A} is symmetric and doubly stochastic. A path of length s in the graph \mathcal{G} is defined as a sequence of labels of sensors $\{i_1, \cdots, i_s\}$ satisfying $(i_j, i_{j+1}) \in \mathcal{E}$ for all $1 \leq j \leq s-1$. The diameter of the graph \mathcal{G} , denoted as $\overline{D}_{\mathcal{G}}$, is defined as the maximum length of the path between any two sensors. We define $N_i = \{j \in \mathcal{V} | (j, i) \in \mathcal{E}\}$ as the neighbor set of the graph \mathcal{G} . See Godsil and Royle (2001) for more information about the graph theory.

2.1.3Continuous-Time Martingale

Let (Ω, \mathcal{F}, P) be a probability space, and $\{\mathcal{F}_t, t \geq 0\}$ be a nondecreasing family of sub- σ -algebras of \mathcal{F} . The process $\{X_t, \mathcal{F}_t; 0 \leq t < \infty\}$ is said to be a martingale if we have $E(X_t | \mathcal{F}_s) = X_s$ almost surely (a.s.) for $0 \leq s < t < \infty$, where $E[\cdot | \cdot]$ is the conditional mathematical expectation operator. The Wiener process $\{w(t), \mathcal{F}_t\}$ is an independent incremental process and a square-integrable martingale, i.e., $E[w(t)|\mathcal{F}_s] = 0$ and $E[w^2(t)] < \infty, t > s \ge 0$, where $E[\cdot]$ is the mathematical expectation operator. For the continuous-time martingale, the following martingale estimation theorem is often used to deal with the continuous-time stochastic noise.

Lemma 1 (Guo and Chen, 1991) Let (M_t, \mathcal{F}_t) be a measurable process satisfying $\int_0^t ||M_s||^2 ds < \infty$, a.s. $\forall t > 0$. If $\{w_t, \mathcal{F}_t\}$ is a Wiener process, then as $t \to \infty$, $\int_0^t M_s dw_s = O\left(\sqrt{S(t) \log \log(S(t) + e)}\right)$ a.s., where S(t) is defined by $S(t) = \int_0^t ||M_s||^2 ds$.

Stochastic Differential Equation 2.1.4

For the Borel-measurable functions a(t,x) : $[0,\infty)$ × $\mathbb{R}^d \to \mathbb{R}$ and $b(t,x) : [0,\infty) \times \mathbb{R}^d \to \mathbb{R}$, the (a. s. continuous) random process $\xi = \{\xi(t), t > 0\}$ is said to be a strong solution of the stochastic differential equation $d\xi(t) = a(t,\xi(t))dt + b(t,\xi(t))dw(t)$ with the \mathcal{F}_{0} measurable initial condition $\xi(0)$ if

- (1) for each t > 0, the random variable $\xi(t)$ is \mathcal{F}_{t} measurable
- (2) $|a(\cdot,\cdot)|^{\frac{1}{2}} \in \mathcal{P}_t, |b(\cdot,\cdot)| \in \mathcal{P}_t, \text{ i.e., } P(\int_0^T |a(t,\xi(t))| dt < \infty) = 1, P(\int_0^T |b(t,\xi(t))|^2 dt < \infty) = 1.$ (3) $\xi(t) = \xi(0) + \int_0^t a(s,\xi(s)) ds + \int_0^t b(s,\xi(s)) dw(s), t > 0$

The Ito formula plays a key role to deal with continuoustime stochastic processes, which is described as follows,

Lemma 2 (Guo et al., 2005) Assume that the stochastic process $\xi(t)$ obeys the equation $d\xi(t) = a(t,\xi(t))dt +$ $B(t,\xi(t))dw(t)$, and $\{a(t,\xi(t)),\mathcal{F}_t\}$ is an *l*-dimensional adaptive process and $\{B(t,\xi(t)),\mathcal{F}_t\}$ is an $l \times m$ dimensional adaptive matrix process satisfying $\|a(\cdot, \cdot)\|^{\frac{1}{2}} \in$ \mathcal{P}_t and $||B(\cdot, \cdot)|| \in \mathcal{P}_t$. If the functions $f_t^{'}(t, x)$, $f_x^{'}(t, x)$ and $f''_{xx}(t,x)$ are continuous, then

$$df(t,\xi(t)) = f'_t(t,\xi(t))dt + f'^T_{\xi(t)}(t,\xi(t))d\xi(t) + \frac{1}{2}tr\{f''_{\xi(t)\xi(t)}(t,\xi(t))B(t,\xi(t))(B(t,\xi(t)))^T\}dt.$$

Distributed LS Algorithm 2.2

Consider a network of N sensors whose dynamics obey the following continuous-time stochastic differential equations with a general form,

$$a(S)y_i(t) = Sb(S)u_i(t) + c(S)v_i(t), i \in \{1, \cdots, N\},$$
(1)

where $y_i(0) = u_i(0) = 0$, S is the integral operator (i.e, $Sy_i(t) = \int_0^t y_i(s) ds$, $y_i(t)$ and $u_i(t)$ are scalar output and input of the agent i at time t, and a(S), b(S) and c(S) are three polynomials of the integral operator S with unknown coefficients $\{a_i, b_j, c_l, 1 \le i \le p, 0 \le j \le$ $q, 1 \le l \le r\},$

$$a(S) = 1 + a_1 S + \dots + a_p S^p, \ p \ge 0,$$

$$b(S) = b_1 + b_2 S + \dots + b_q S^{q-1}, \ q \ge 1,$$

$$c(S) = 1 + c_1 S + \dots + c_r S^r, \ r > 0.$$

In (1), the system noise $v_i(t)$ is generated from a standard Wiener process $\{w_i(t), \mathcal{F}_t\}$, i.e.,

$$d(S)v_i(t) = w_i(t), \ t \ge 0,$$
 (2)

where $\{\mathcal{F}_t, t \geq 0\}$ is a family of nondecreasing σ algebras defined as $\mathcal{F}_t \triangleq \sigma\{y_i(s), u_i(s), v_i(s), i = 1, \cdots, N, 0 \leq s \leq t\}$, and $d(S) = 1 + d_1S + \cdots + d_rS^r, r \geq 0$ is a known stable filter. Denote the collection of unknown coefficients in (1) as $\theta = [-a_1, \cdots, -a_p, b_1, \cdots, b_q, c_1, \cdots, c_r]^T$. Correspondingly, denote the regressor as

$$\phi_i^0(t) = [y_i(t), \cdots, S^{p-1}y_i(t), u_i(t), \cdots, S^{q-1}u_i(t), \\ v_i(t), \cdots, S^{r-1}v_i(t)]^T.$$
(3)

Then, the system (1) can be rewritten into the following linear time-invariant regression model,

$$y_i(t) = S\theta^T \phi_i^0(t) + v_i(t), \ t \ge 0.$$
 (4)

The dynamics of many systems in engineering practice can be written as (1) according to the laws of physics, such as mechanical arm system, mass-spring-damping system, RLC circuit system, etc. The estimation of unknown parameters obtained by using input and output signals of the continuous-time systems is highly interpretable and has practical physical significance. Furthermore, it is of great significance for system fault diagnosis and system operating life prediction (Rao and Unbehauen, 2006).

The purpose of this paper is to design the distributed algorithm for all sensors to cooperatively estimate the unknown parameter vector θ by utilizing the local signals $\{y_j(s), u_j(s), 0 \leq s \leq t\}_{j \in N_i}$. We know that the least squares (LS) algorithm has attracted much attention of researchers due to fast convergence rate and widely applications in engineering systems. In this paper, we put forward the distributed LS (DLS) algorithm by combining the continuous-time LS algorithm with the diffusion of local information at the discrete-time instants $t_0 = 0, t_1, \dots, t_k, \dots$, which results in a hybrid algorithm. The details of the algorithm are described in the following Algorithm 1.

For r = 0, the stochastic differential equations (5)-(10) have a unique strong solution if for $i \in \{1, 2, \dots, N\}$, $P\left(\int_{t_k}^{t_{k+1}} \|P_{k,i}(t)\phi_{k,i}(t)\phi_{k,i}^T(t)\|dt < \infty\right) = 1$ holds for all positive integer k. For the general case of r > 0, the existence and uniqueness of the strong solution of stochastic differential equations (5)-(10) become challenging, and we will not discuss this issue in this paper. To proceed the analysis of the distributed algorithm, we assume that for $i \in \{1, \dots, N\}$, the stochastic differential equations (5)-(10) have a unique strong solution $\{\theta_{k,i}(t), t \in [t_k, t_{k+1}), k = 0, 1, \dots\}.$

Remark 1 For the case of d(S) = 1, we can obtain Algorithm 1 by minimizing the following "accumulative prediction error" for $t \in [t_n, t_{n+1})(n = 0, 1, \dots)$,

$$\delta_{t,i}(\theta) = \sum_{j=1}^{N} \sum_{k=0}^{n-1} a_{ij}^{(n-k+1)} \int_{t_k}^{t_{k+1}} \left\{ \frac{dy_j(s)}{ds} - \theta^T \phi_{k,j}(s) \right\}^2 ds + \int_{t_n}^t \left\{ \frac{dy_i(s)}{ds} - \theta^T \phi_{n+1,i}(s) \right\}^2 ds.$$

Algorithm 1 DLS Algorithm

For the agent $i \in \{1, \dots, N\}$, we begin with an initial estimate $\theta_{0,i}(0)$ and an initial positive definite matrix $P_{0,i}(0)$. The time instants for the diffusion process are denoted as $0 = t_0, t_1, t_2, \cdots$.

Step 1: Adaptation. For $t \in [t_k, t_{k+1})$, $\theta_{k,i}(t)$ and $P_{k,i}(t)$ are generated according to the following equations,

$$d\theta_{k,i}(t) = P_{k,i}(t)\phi_{k,i}(t)d(S)\{dy_i(t) - \phi_{k,i}^T(t)\theta_{k,i}(t)dt\},$$
(5)

$$dP_{k,i}(t) = -P_{k,i}(t)\phi_{k,i}(t)\phi_{k,i}^T(t)P_{k,i}(t)dt,$$
(6)

where

$$\phi_{k,i}(t) = [y_i(t), \cdots, S^{p-1}y_i(t), u_i(t), \cdots, S^{q-1}u_i(t), \\ \hat{v}_{k,i}(t), \cdots, S^{r-1}\hat{v}_{k,i}(t)]^T,$$
(7)

$$\hat{v}_{k,i}(t) = y_i(t) - S\phi_{k,i}^T(t)\theta_{k,i}(t).$$
(8)

Step 2: Diffusion. At the time instant t_{k+1} , $P_{k+1,i}^{-1}(t_{k+1})$ and $\theta_{k+1,i}(t_{k+1})$ are updated by the following equations,

$$P_{k+1,i}^{-1}(t_{k+1}) = \sum_{j \in N_i} a_{ij} P_{k,j}^{-1}(t_{k+1}), \tag{9}$$

$$\theta_{k+1,i}(t_{k+1}) = P_{k+1,i}(t_{k+1}) \sum_{j \in N_i} a_{ij} P_{k,j}^{-1}(t_{k+1}) \theta_{k,j}(t_{k+1})$$
(10)

where $P_{k,i}^{-1}(t_{k+1})$ and $\theta_{k,i}(t_{k+1})$ are obtained by **Step 1**.

3 Performance Analysis of Algorithm 1.

For convenience of analysis of Algorithm 1, we introduce some notations in Table 1, where $col\{\cdots\}$ denotes the vector stacked by the specified vectors, $diag\{\cdots\}$ denotes the block diagonal matrix with each block being the corresponding vectors or matrices and \bigotimes represents the Kronecker product.

By the notations in Table 1, the continuous-time dynamical systems (2) and (4) can be written into the following matrix form,

$$Y(t) = S(\Phi^{0}(t))^{T}\Theta + V(t),$$
 (11)

$$d(S)V(t) = W(t).$$
(12)

For $t \in [t_k, t_{k+1})$, (5) and (6) in Algorithm 1 can be written into the following equations,

$$\begin{cases} d\Theta_k(t) = P_k(t)\Phi_k(t)d(S)(dY(t) - \Phi_k^T(t)\Theta_k(t)dt) \\ dP_k(t) = -P_k(t)\Phi_k(t)\Phi_k^T(t)P_k(t)dt \end{cases},$$
(13)

Table 1 Some Notations

Notation	Definition
Y(t)	$(y_1(t),\cdots,y_N(t))^T$
$\Phi^0(t)$	$\mathrm{diag}\{\phi_1^0(t),\cdots,\phi_N^0(t)\}$
V(t)	$(v_1(t),\cdots,v_N(t))^T$
$\hat{V}_k(t)$	$(\hat{v}_{k,1}(t),\cdots,\hat{v}_{k,N}(t))^T$
$\widetilde{V}_k(t)$	$(\widetilde{v}_{k,1}(t),\cdots,\widetilde{v}_{k,N}(t))^T,\widetilde{v}_{k,i}(t)=v_i(t)-\hat{v}_{k,i}(t)$
W(t)	$(w_1(t),\cdots,w_N(t))^{T}$
Θ	$\mathrm{col}\{ heta,\cdots, heta\}$
$\Theta_k(t)$	$\mathrm{col}\{ heta_{k,1}(t),\cdots, heta_{k,N}(t)\}$
$\widetilde{\Theta}_k(t)$	$\operatorname{col}\{\widetilde{ heta}_{k,1}(t),\cdots,\widetilde{ heta}_{k,N}(t)\},\widetilde{ heta}_{k,i}(t)= heta- heta_{k,i}(t)$
$\Phi_k(t)$	$ ext{diag}\{\phi_{k,1}(t),\cdots,\phi_{k,N}(t)\}$
$\widetilde{\Phi}_k(t)$	$\operatorname{diag}\{\widetilde{\phi}_{k,1}(t),\cdots,\widetilde{\phi}_{k,N}(t)\},\widetilde{\phi}_{k,i}(t)=\phi_i^0(t)-\phi_{k,i}(t)$
$P_k(t)$	$\operatorname{diag}\{P_{k,1}(t),\cdots,P_{k,N}(t)\}$
A	$\mathcal{A} \otimes I_{(p+q+r)}, \ \mathcal{A}$ is the weighted adjacency matrix

and (9) and (10) can be written as

$$\begin{cases} \operatorname{vec}\{P_{k+1}^{-1}(t_{k+1})\} = \mathscr{A}\operatorname{vec}\{P_{k}^{-1}(t_{k+1})\} \\ \Theta_{k+1}(t_{k+1}) = P_{k+1}(t_{k+1})\mathscr{A}P_{k}^{-1}(t_{k+1})\Theta_{k}(t_{k+1}) \end{cases},$$
(14)

where $\operatorname{vec}\{\cdot\}$ represents the operator that stacks the block matrices on top of each other.

To proceed with the performance analysis of the algorithm, we need to introduce some assumptions concerning the network topology, the polynomials c(S) and d(S)and the regression vectors.

Assumption 1 The graph \mathcal{G} is undirected and connected.

In fact, the above assumption for the communication graph can be generalized to the case where \mathcal{G} is a strongly connected balanced directed graph, and the corresponding analysis is similar to the undirected graph case. Thus, we just provide the analysis of Algorithm 1 under Assumption 1.

In the following, we introduce the assumption of the strictly positive real property concerning the polynomials, which is often utilized to deal with accumulative correlated noise in the stability analysis of adaptive control systems and convergence analysis of system identification.

Assumption 2 The polynomial $d(S)c^{-1}(S) - \frac{1}{2}$ is strictly positive real.

Remark 2 By the strictly positive real property of the polynomial $d(S)c^{-1}(S) - \frac{1}{2}$, we see that for the functions g(t) and f(t) satisfying $f(t) = (d(S)c^{-1}(S) - \frac{1}{2})g(t)$,

there are positive constants m_1 and m_2 such that the inequality $\int_0^t g^T(\tau) \{f(\tau) - m_1g(\tau)\} d\tau + m_2 > 0$ holds for all $t \ge 0$ (cf., Chen and Guo (2006)).

By (4), we see that if all the regressor vectors $\phi_i^0(t)$ are equal to 0, then the unknown parameter vector θ cannot be identified because the observed signals $y_i(t)$ do not contain any information about θ . Therefore, we introduce the following excitation condition on the regression signals to estimate θ .

Assumption 3 (Cooperative Excitation Condition) The regressor vectors satisfy the following condition,

$$\lim_{n \to \infty} \frac{\log R(n)}{\lambda_{\min}^n} = 0 \quad a.s.,$$

where

$$R(n) \triangleq \sum_{j=1}^{N} \left\{ \sum_{k=0}^{n} \int_{t_{k}}^{t_{k+1}} \|\phi_{k,j}(s)\|^{2} ds \right\} + \lambda_{\max} \left(P_{0}^{-1}(0) \right),$$
(15)

and $\lambda_{\min}^n \triangleq$

$$\lambda_{\min} \left\{ \sum_{j=1}^{N} \sum_{k=0}^{n-D_{\mathcal{G}}} \int_{t_{k}}^{t_{k+1}} \phi_{k,j}(s) \phi_{k,j}^{T}(s) ds + \sum_{j=1}^{N} P_{0,j}^{-1} \right\}.$$
(16)

Remark 3 For the single agent case, Chen and Guo (2006) proved the convergence of continuous-time LS algorithm under the following excitation condition,

$$\lim_{t \to \infty} \frac{\log\left(e + \int_0^t \|\phi_{k,i}(s)\|^2 ds\right)}{\lambda_{\min}\left\{P_{0,i}^{-1} + \int_0^t \phi_{k,i}(s)\phi_{k,i}^T(s) ds\right\}} = 0 \ a.s..$$
(17)

The Cooperative Excitation Condition (Assumption 3) can be degenerated to (17) when N = 1 and $D_{\mathcal{G}} = 1$. It is clear that Assumption 3 is much weaker than the cooperative PE condition commonly used for the convergence of parameter estimation of continuous-time systems (Chen et al., 2013; Nascimento and Sayed, 2012; Papusha et al., 2014; Javed et al., 2021),

$$\int_{t}^{t+T_0} \left[\sum_{i=1}^{N} \phi_{k,i}(s) \phi_{k,i}^{T}(s) \right] ds \ge \alpha I_{p+q+r}, \forall t \ge 0.$$

where T_0 and α are two positive constants.

Remark 4 The Cooperative Excitation Condition can reflect the joint effect of multiple sensors in a sense that even if any individual can not finish the estimation task, they can in a cooperative way. We will reveal this point by a simulation example given in Section 4. Before presenting the main theorems, we first introduce some key lemmas. The lemma given below aims to deal with the accumulative correlated noise of all the individuals in the system.

Lemma 3 Under Assumption 2, there exist positive constants m_1 and m_2 such that the following inequality holds

$$\sum_{k=0}^{n-1} \int_{t_k}^{t_{k+1}} g_k^T(\tau) \big(f_k(\tau) - m_1 g_k(\tau) \big) d\tau + \int_{t_n}^t g_n^T(\tau) \big(f_n(\tau) - m_1 g_n(\tau) \big) d\tau + m_2 > 0, \quad (18)$$

where $g_k^T(t) = \widetilde{\Theta}_k^T(t)\Phi_k(t)$ and $f_k(t) = \frac{1}{2}g_k(t) + \frac{c(S)-d(S)}{S}\widetilde{V}_k(t)$ with $\widetilde{V}_k(t)$ being defined in Table I.

Proof. By the notations in Table 1, we have for $\tau \in [t_k, t_{k+1})$ $(k \ge 0)$

$$\widetilde{\Phi}_k(\tau) = \Phi^0(\tau) - \Phi_k(\tau), \ \widetilde{\Theta}_k(\tau) = \Theta - \Theta_k(\tau), \quad (19)$$

$$\hat{V}_k(\tau) = Y(\tau) - S\Phi_k^T(\tau)\Theta_k(\tau).$$
(20)

By (11) and (19), the dynamics of the system have the following expression,

$$dY(\tau) = \widetilde{\Phi}_{k}^{T}(\tau)\Theta d\tau + \Phi_{k}^{T}(\tau)\Theta d\tau + dV(\tau)$$
(21)
$$= \widetilde{\Phi}_{k}^{T}(\tau)\Theta d\tau + \Phi_{k}^{T}(\tau)\widetilde{\Theta}_{k}(\tau) + \Phi_{k}^{T}(\tau)\Theta_{k}(\tau) + dV(\tau).$$

Differentiating both sides of (20) yields

$$\Phi_k^T(\tau)\Theta_k(\tau) = dY(\tau) - d\hat{V}_k(\tau).$$
(22)

Substituting (22) into (21), we can obtain

$$\widetilde{\Phi}_{k}^{T}(\tau)\Theta d\tau + \Phi_{k}^{T}(\tau)\widetilde{\Theta}_{k}(\tau)d\tau$$
$$= d\hat{V}_{k}(\tau) - dV(\tau) = -d\widetilde{V}_{k}(\tau).$$
(23)

By the definition of $\widetilde{\Phi}_k(t)$ and Θ , we have

$$\widetilde{\Phi}_{k}(\tau) = \operatorname{diag}\left\{ \begin{bmatrix} 0, \cdots, 0, \tilde{v}_{k,1}(\tau), \cdots, S^{r-1} \tilde{v}_{k,1}(\tau) \end{bmatrix}^{T}, \\ \cdots, \begin{bmatrix} 0, \cdots, 0, \tilde{v}_{k,N}(\tau), \cdots, S^{r-1} \tilde{v}_{k,N}(\tau) \end{bmatrix}^{T} \right\}, \\ \Theta = \operatorname{col}\left\{ \begin{bmatrix} -a_{1} \cdots - a_{p} \ b_{1} \cdots b_{q} \ c_{1} \cdots c_{r} \end{bmatrix}, \\ \cdots, \begin{bmatrix} -a_{1} \cdots - a_{p} \ b_{1} \cdots b_{q} \ c_{1} \cdots c_{r} \end{bmatrix} \right\}.$$

Substituting them into (23), we have

$$c(S)d\widetilde{V}_k(\tau) = -\Phi_k^T(\tau)\widetilde{\Theta}_k(\tau)d\tau.$$
 (24)

By Assumption 2, the following equation

$$d\widetilde{V}_k(\tau) = -c^{-1}(S)\Phi_k^T(\tau)\widetilde{\Theta}_k(\tau)d\tau \qquad (25)$$

holds. By (25) and the definition of $f_k(t)$, we have

$$f_k(\tau) = [d(S)c^{-1}(S) - \frac{1}{2}]\Phi_k^T(\tau)g_k(\tau).$$

Under Assumption 2, we see that there exist two positive constants m_1 and m_2 such that

$$\int_{t_k}^{t_{k+1}} g_k^T(\tau) \big(f_k(\tau) - m_1 g_k(\tau) \big) d\tau + m_2 > 0 \qquad (26)$$

holds for all positive integer k and

$$\int_{t_n}^t g_n^T(\tau) \big(f_n(\tau) - m_1 g_n(\tau) \big) d\tau + m_2 > 0.$$

Summing both sides of the equation (26) from 0 to n-1, we can obtain the result of the lemma.

The next lemma introduced in Xie et al. (2020) can be used to deal with the impact of neighbor relations on the convergence of the algorithm, and we will list it here.

Lemma 4 (*Xie et al.*, 2020) For the matrices $P_{k+1}(t_{k+1})$ and $P_k(t_{k+1})$ defined in (14), we have the following inequality,

$$\mathscr{A}P_{k+1}(t_{k+1})\mathscr{A} \le P_k(t_{k+1}), \\ |P_k^{-1}(t_{k+1})| \le |P_{k+1}^{-1}(t_{k+1})|.$$

Based on the above lemmas, we can obtain the following theorem for the estimation error without requiring any excitation condition on the regression vector $\phi_{k,i}(t)$.

Theorem 1 Under Assumption 2, the estimation error $\widetilde{\Theta}_k(t)$ of Algorithm 1 satisfies the following relationship,

1)
$$\sum_{k=0}^{n-1} \int_{t_k}^{t_{k+1}} \widetilde{\Theta}_k^T(s) \Phi_k(s) \Phi_k^T(s) \widetilde{\Theta}_k(s) ds + \int_{t_n}^t \widetilde{\Theta}_n^T(s) \Phi_n(s) \Phi_n^T(s) \widetilde{\Theta}_n(s) ds = O(\log R(t)),$$

2)
$$\widetilde{\Theta}_n^T(t) P_n^{-1}(t) \widetilde{\Theta}_n(t) = O(\log R(t)),$$

where R(t) is defined by (15).

Proof. Substituting (11) into (13), we have for $\tau \in [t_k, t_{k+1})$

$$d\widetilde{\Theta}_{k}(\tau) = d(\Theta - \Theta_{k}(\tau)) = -d\Theta_{k}(\tau)$$

$$= -P_{k}(\tau)\Phi_{k}(\tau)d(S)\left\{dY(\tau) - \Phi_{k}^{T}(\tau)\Theta_{k}(\tau)d\tau\right\}$$

$$= -P_{k}(\tau)\Phi_{k}(\tau)d(S)\left\{dV(\tau) + \Phi_{k}^{T}(\tau)\widetilde{\Theta}_{k}(\tau)d\tau + \widetilde{\Phi}_{k}^{T}(\tau)\Theta d\tau\right\}$$

$$= -P_{k}(\tau)\Phi_{k}(\tau)\left\{dW(\tau) - d(S)d\widetilde{V}_{k}(\tau)\right\}, \quad (27)$$

where the equation (23) is used. Furthermore, by (12), (24) and the definition of $f_k(\tau)$ and $g_k(\tau)$ in Lemma 3, we have

$$d\widetilde{\Theta}_{k}(\tau) = -P_{k}(\tau)\Phi_{k}(\tau)(dW(\tau) + \Phi_{k}^{T}(\tau)\widetilde{\Theta}_{k}(\tau)d\tau + c(S)d\widetilde{V}_{k}(\tau) - d(S)d\widetilde{V}_{k}(\tau))$$
(28)
$$= -P_{k}(\tau)\Phi_{k}(\tau)\Big(dW(\tau) + f_{k}(\tau)d\tau + \frac{1}{2}g_{k}(\tau)d\tau\Big).$$

Using Ito formula in Lemma 2 and (13), we can derive the following equation,

$$d(\widetilde{\Theta}_{k}^{T}(\tau)P_{k}^{-1}(\tau)\widetilde{\Theta}_{k}(\tau))$$

$$=\widetilde{\Theta}_{k}^{T}(\tau)dP_{k}^{-1}(\tau)\widetilde{\Theta}_{k}(\tau) + 2\widetilde{\Theta}_{k}^{T}(\tau)P_{k}^{-1}(\tau)d\widetilde{\Theta}_{k}(\tau)$$

$$+ tr(P_{k}^{-1}(\tau)P_{k}(\tau)\Phi_{k}(\tau)\Phi_{k}^{T}(\tau)P_{k}(\tau))d\tau$$

$$=\widetilde{\Theta}_{k}^{T}(\tau)dP_{k}^{-1}(\tau)\widetilde{\Theta}_{k}(\tau)$$

$$- 2\widetilde{\Theta}_{k}^{T}(\tau)P_{k}^{-1}(\tau)P_{k}(\tau)\Phi_{k}(\tau)(dW(\tau) + f_{k}(\tau)d\tau$$

$$+ \frac{1}{2}g_{k}(\tau)d\tau) - tr(P_{k}^{-1}(\tau)dP_{k}(\tau)).$$
(29)

According to $P_k^{-1}(\tau)P_k(\tau) = I_{(p+q+r)N}$, we have

$$dP_k^{-1}(\tau) = -P_k^{-1}(\tau)dP_k(\tau)P_k^{-1}(\tau).$$
 (30)

By this and (13), the first term on the right hand side (RHS) of (29) satisfies

$$\widetilde{\Theta}_{k}^{T}(\tau)dP_{k}^{-1}(\tau)\widetilde{\Theta}_{k}(\tau)
= -\widetilde{\Theta}_{k}^{T}(\tau)P_{k}^{-1}(\tau)dP_{k}(\tau)P_{k}^{-1}(\tau)\widetilde{\Theta}_{k}(\tau)
= \widetilde{\Theta}_{k}^{T}(\tau)\Phi_{k}(\tau)\Phi_{k}^{T}(\tau)\widetilde{\Theta}_{k}(\tau)d\tau.$$
(31)

Substituting (31) into (29) yields

- - -

$$\begin{aligned} &d\big(\tilde{\Theta}_{k}^{T}(\tau)P_{k}^{-1}(\tau)\tilde{\Theta}_{k}(\tau)\big)\\ &=\tilde{\Theta}_{k}^{T}(\tau)\Phi_{k}(\tau)\Phi_{k}^{T}(\tau)\tilde{\Theta}_{k}(\tau)d\tau\\ &-2\tilde{\Theta}_{k}^{T}(\tau)P_{k}^{-1}(\tau)P_{k}(\tau)\Phi_{k}(\tau)(dW(\tau) \qquad (32)\\ &+f_{k}(\tau)d\tau+\frac{1}{2}g_{k}(\tau)d\tau)-tr(P_{k}^{-1}(\tau)dP_{k}(\tau))\\ &=-2g_{k}^{T}(\tau)dW(\tau)-2g_{k}^{T}(\tau)f_{k}(\tau)d\tau-tr(P_{k}^{-1}(\tau)dP_{k}(\tau)).\end{aligned}$$

Integrating both sides of (32) on $[t_k, t_{k+1})$, we have

$$\begin{split} \widetilde{\Theta}_{k}^{T}(t_{k+1})P_{k}^{-1}(t_{k+1})\widetilde{\Theta}_{k}(t_{k+1}) \\ = \widetilde{\Theta}_{k}^{T}(t_{k})P_{k}^{-1}(t_{k})\widetilde{\Theta}_{k}(t_{k}) - 2\int_{t_{k}}^{t_{k+1}}g_{k}^{T}(s)dW(s) \\ - 2\int_{t_{k}}^{t_{k+1}}g_{k}^{T}(s)\big(f_{k}(s) - m_{1}g_{k}(s)\big)ds \qquad (33) \\ - 2m_{1}\int_{t_{k}}^{t_{k+1}}\|g_{k}(s)\|^{2}ds - \int_{t_{k}}^{t_{k+1}}tr\big(P_{k}^{-1}(s)dP_{k}(s)\big), \end{split}$$

where m_1 is a positive constant.

Note that by (9), we have

$$P_{k+1}(t_{k+1}) \mathscr{A} P_k^{-1}(t_{k+1}) \Theta$$

=col $\left\{ P_{k+1,1}(t_{k+1}) \sum_{j \in N_1} a_{1j} P_{k,j}^{-1}(t_{k+1}) \theta, \cdots, P_{k+1,N}(t_{k+1}) \sum_{j \in N_N} a_{Nj} P_{k,j}^{-1}(t_{k+1}) \theta \right\} = \Theta.$

Thus, by (14) we can get the following equation,

$$\widetilde{\Theta}_{k+1}(t_{k+1}) = P_{k+1}(t_{k+1}) \mathscr{A} P_k^{-1}(t_{k+1}) \widetilde{\Theta}_k(t_{k+1}).$$
(34)

Then

$$\widetilde{\Theta}_{k+1}^{T}(t_{k+1})P_{k+1}^{-1}(t_{k+1})\widetilde{\Theta}_{k+1}(t_{k+1}) \\
= \widetilde{\Theta}_{k}^{T}(t_{k+1})P_{k}^{-1}(t_{k+1})\mathscr{A}P_{k+1}(t_{k+1})P_{k+1}^{-1}(t_{k+1}) \\
P_{k+1}(t_{k+1})\mathscr{A}P_{k}^{-1}(t_{k+1})\widetilde{\Theta}_{k}(t_{k+1}) \\
\leq \widetilde{\Theta}_{k}^{T}(t_{k+1})P_{k}^{-1}(t_{k+1})\widetilde{\Theta}_{k}(t_{k+1}),$$
(35)

where Lemma 4 is used in the inequality. By this inequality and (33), we have for all k,

$$\begin{split} &\widetilde{\Theta}_{k+1}^{T}(t_{k+1})P_{k+1}^{-1}(t_{k+1})\widetilde{\Theta}_{k+1}(t_{k+1}) \\ &\leq \widetilde{\Theta}_{k}^{T}(t_{k+1})P_{k}^{-1}(t_{n+1})\widetilde{\Theta}_{k}(t_{k+1}) \\ &\leq \widetilde{\Theta}_{k}^{T}(t_{k})P_{k}^{-1}(t_{k})\widetilde{\Theta}_{k}(t_{k}) - 2\int_{t_{k}}^{t_{k+1}}g_{k}^{T}(s)dW(s) \\ &- 2\int_{t_{k}}^{t_{k+1}}g_{k}^{T}(s)\cdot \left(f_{k}(s) - m_{1}g_{k}(s)\right)ds \qquad (36) \\ &- 2m_{1}\int_{t_{k}}^{t_{k+1}}\|g_{k}(s)\|^{2}ds - \int_{t_{k}}^{t_{k+1}}tr\left(P_{k}^{-1}(s)dP_{k}(s)\right). \end{split}$$

Summing both sides of the above inequality from 0 to n-1, and integrating both sides of (32) on $[t_n, t)$, we can derive that

$$\begin{split} & \widetilde{\Theta}_{n}^{T}(t)P_{n}^{-1}(t)\widetilde{\Theta}_{n}(t) \\ \leq & \widetilde{\Theta}_{0}^{T}(t_{0})P_{0}^{-1}(t_{0})\widetilde{\Theta}_{0}(t_{0}) \\ & -2\sum_{k=0}^{n-1}\int_{t_{k}}^{t_{k+1}}g_{k}^{T}(s)dW(s) - 2\int_{t_{n}}^{t}g_{n}^{T}(s)dW(s) \\ & -2\sum_{k=0}^{n-1}\int_{t_{k}}^{t_{k+1}}g_{k}^{T}(s)\big(f_{k}(s) - m_{1}g_{k}(s)\big)ds \\ & -2\int_{t_{n}}^{t}g_{n}^{T}(s)\big(f_{n}(s) - m_{1}g_{n}(s)\big)ds \\ & -2m_{1}\sum_{k=0}^{n-1}\int_{t_{k}}^{t_{k+1}}\|g_{k}(s)\|^{2}ds - 2m_{1}\int_{t_{n}}^{t}\|g_{n}(s)\|^{2}ds \\ & -\sum_{k=0}^{n-1}\int_{t_{k}}^{t_{k+1}}tr\big(P_{k}^{-1}(s)dP_{k}(s)\big) - \int_{t_{n}}^{t}tr\big(P_{n}^{-1}(s)dP_{n}(s)\big). \end{split}$$

By applying Lemma 1 to the third and fourth terms on the RHS of (37), we have for small $\eta > 0$

$$2\sum_{k=0}^{n-1} \int_{t_k}^{t_{k+1}} g_k^T(s) dW(s) + 2\int_{t_n}^t g_n^T(s) dW(s)$$

= $O(1) + o\left(\left\{\sum_{k=0}^{n-1} \int_{t_k}^{t_{k+1}} \|g_k(s)\|^2 ds + \int_{t_n}^t \|g_n(s)\|^2 ds\right\}^{\frac{1}{2}+\eta}\right).$

Substituting the above inequality and (18) into (37), we can derive that

$$\widetilde{\Theta}_{n}^{T}(t)P_{n}^{-1}(t)\widetilde{\Theta}_{n}(t) + 2m_{1}\left(\sum_{k=0}^{n-1}\int_{t_{k}}^{t_{k+1}}\|g_{k}(s)\|^{2}ds + \int_{t_{n}}^{t}\|g_{n}(s)\|^{2}ds\right)$$
$$=O(1) - \sum_{k=0}^{n-1}\int_{t_{k}}^{t_{k+1}}tr(P_{k}^{-1}(s)dP_{k}(s)) - \int_{t_{n}}^{t}tr(P_{n}^{-1}(s)dP_{n}(s)).$$
(38)

Now, we are in a position to estimate the last two terms on the RHS of (38). By Lemma 4, we have

$$\begin{split} &-\sum_{k=0}^{n-1} \int_{t_k}^{t_{k+1}} tr(P_k^{-1}(s)dP_k(s)) - \int_{t_n}^t tr(P_n^{-1}(s)dP_n(s)) \\ &= -\sum_{k=0}^{n-1} \int_{t_k}^{t_{k+1}} \frac{d|P_k(s)|}{|P_k(s)|} - \int_{t_n}^t \frac{d|P_n(s)|}{|P_n(s)|} \\ &= \sum_{k=0}^{n-1} \Big\{ \log |P_k^{-1}(t_{k+1})| - \log |P_k^{-1}(t_k)| \Big\} \\ &+ \log |P_n^{-1}(t)| - \log |P_n^{-1}(t_n)| \\ &\leq \sum_{k=0}^{n-1} \Big\{ \log |P_{k+1}^{-1}(t_{k+1})| - \log |P_k^{-1}(t_k)| \Big\} \\ &+ \log |P_n^{-1}(t)| - \log |P_n^{-1}(t_n)| \\ &= \log |P_n^{-1}(t)| - \log |P_0^{-1}(t_n)| \\ &= \log |P_n^{-1}(t)| - \log |P_0^{-1}(t_0)| \\ &\leq (p+q+r)N \Big\{ \log \max_{1\leq i\leq N} \lambda_{\max} \{P_{n,i}^{-1}(t)\} \Big\} \\ &- \log |P_0^{-1}(t_0)|. \end{split}$$

By (13) and (30), we can get that

$$dP_k^{-1}(\tau) = \Phi_k(\tau)\Phi_k^T(\tau)d\tau.$$
 (39)

Integrating both sides of (39) on $[t_k, t_{k+1})$, we have

$$P_k^{-1}(t_{k+1}) = P_k^{-1}(t_k) + \int_{t_k}^{t_{k+1}} \Phi_k(s) \Phi_k^T(s) ds.$$
(40)

By the definition of $\{P_{n,i}^{-1}(t)\}$ and the property of the weighted adjacency matrix \mathcal{A} , we have

$$\begin{split} &\max_{1 \le i \le N} \lambda_{\max} \left\{ P_{n,i}^{-1}(t) \right\} \\ &= \max_{1 \le i \le N} \lambda_{\max} \left\{ P_{n,i}^{-1}(t_n) + \int_{t_n}^t \phi_{n,i}(s) \{\phi_{n,i}(s)\}^T ds \right\} \\ &= \max_{1 \le i \le N} \lambda_{\max} \left\{ \sum_{j=1}^N a_{ij}^{(n)} P_{0,j}^{-1}(t_0) \\ &+ \sum_{j=1}^N \sum_{k=0}^{n-1} a_{ij}^{(n-k)} \int_{t_k}^{t_{k+1}} \phi_{k,j}(s) \phi_{k,j}^T(s) ds \\ &+ \int_{t_n}^t \phi_{n,i}(s) \{\phi_{n,i}(s)\}^T ds \right\} \\ &\leq \max_{1 \le i \le N} \lambda_{\max} \left\{ P_{0,i}^{-1}(t_0) \right\} \\ &+ \sum_{j=1}^N \sum_{k=0}^{n-1} a_{ij}^{(n-k)} \int_{t_k}^{t_{k+1}} \|\phi_{k,j}(s)\|^2 ds \\ &+ \max_{1 \le i \le N} \lambda_{\max} \left\{ \int_{t_n}^t \phi_{n,i}(s) \{\phi_{n,i}(s)\}^T ds \right\} \\ &\leq \lambda_{\max} \left\{ P_0^{-1}(t_0) \right\} + \sum_{j=1}^N \sum_{k=0}^n \int_{t_k}^{t_{k+1}} \|\phi_{k,j}(s)\|^2 ds. \end{split}$$

where $a_{ij}^{(m)} \geq 0$ represent the (i, j)th entry of the matrix \mathcal{A}^m satisfying $\sum_{j=1}^{N} a_{ij}^{(m)} = 1$. Substituting the above inequality and into (38), we have

$$\begin{split} & \widetilde{\Theta}_{n}^{T}(t)P_{n}^{-1}(t)\widetilde{\Theta}_{n}(t) \\ & + 2m_{1}\left(\sum_{k=0}^{n-1}\int_{t_{k}}^{t_{k+1}}\|g_{k}(s)\|^{2}ds + \int_{t_{n}}^{t}\|g_{n}(s)\|^{2}ds\right) \\ = & O(\log R(t)). \end{split}$$

From this, we can conclude that Theorem 1 holds. \Box

Based on the above Theorem 1, we can give the following theorem concerning the upper bound of the estimation error of Algorithm 1.

Theorem 2 Under Assumptions 1 and 2, the distributed LS algorithm defined by (13)-(14) satisfies the following relationship as $t \to +\infty$,

$$\left\|\widetilde{\Theta}_n(t)\right\|^2 = O\left(\frac{\log R(t)}{\lambda_{\min}^n}\right) a.s.,$$

where R(t) and λ_{\min}^n are defined in (15) and (16) respectively.

Proof. By Theorem 1, we can get the following inequal-

ity almost surely,

$$\widetilde{\Theta}_{n}^{T}(t)\widetilde{\Theta}_{n}(t) \leq \frac{\widetilde{\Theta}_{n}^{T}(t)P_{n}^{-1}(t)\widetilde{\Theta}_{n}(t)}{\lambda_{\min}\{P_{n}^{-1}(t)\}} = \frac{O(\log R(t))}{\lambda_{\min}\{P_{n}^{-1}(t)\}}.$$
(41)

By lemma 8.1.2 in Godsil and Royle (2001), we know that if the graph \mathcal{G} is connected, then $a_{ij}^{(m)} \ge a_{\min} > 0$ holds for any $m > D_{\mathcal{G}}$, where $a_{\min} = \min_{i,j \in \mathcal{V}} a_{ij}^{(D_{\mathcal{G}})} > 0$.

In the following, we estimate the smallest eigenvalue of the matrix $P_n^{-1}(t)$. By (14) and (39), we can get that

$$\operatorname{vec}\{P_{n}^{-1}(t)\} = \operatorname{vec}\{P_{n}^{-1}(t_{n})\} + \operatorname{vec}\left\{\int_{t_{n}}^{t}\Phi_{n}(s)\Phi_{n}^{T}(s)ds\right\} = \mathscr{A}^{n}\operatorname{vec}\{P_{0}^{-1}(t_{0})\} + \operatorname{vec}\left\{\int_{t_{n}}^{t}\Phi_{n}(s)\Phi_{n}^{T}(s)ds\right\} + \sum_{k=0}^{n-1}\mathscr{A}^{n-k}\operatorname{vec}\left\{\int_{t_{k}}^{t_{k+1}}\Phi_{k}(s)\Phi_{k}^{T}(s)ds\right\}.$$

Thus,

$$\lambda_{\min} \left\{ P_n^{-1}(t) \right\} = \min_{1 \le i \le N} \lambda_{\min} \left\{ P_{n,i}^{-1}(t) \right\}$$
$$\geq \min_{1 \le i \le N} \lambda_{\min} \left\{ \sum_{j=1}^{N} a_{ij}^{(n)} P_{0,j}^{-1}(t_0) + \sum_{j=1}^{N} \sum_{k=0}^{n-D_{\mathcal{G}}} a_{ij}^{(n-k)} \int_{t_k}^{t_{k+1}} \phi_{k,j}(s) \phi_{k,j}^T(s) ds \right\}$$

$$\geq \lambda_{\min} \Big\{ a_{\min} \sum_{j=1}^{N} P_{0,j}^{-1}(t_0) \\ + a_{\min} \sum_{j=1}^{N} \sum_{k=0}^{n-D_{\mathcal{G}}} \int_{t_k}^{t_{k+1}} \phi_{k,j}(s) \phi_{k,j}^T(s) ds \Big\},$$

where $a_{\min} = \min_{i,j \in \mathcal{V}} a_{ij}^{(\mathcal{D}_{\mathcal{G}})} > 0$. From this and (41), we have

$$\|\widetilde{\Theta}_n(t)\|^2 = O\left(\frac{\log R(t)}{\lambda_{\min}^n}\right) \quad a.s.. \tag{42}$$

We complete the proof of the theorem.

Remark 5 Theorem 2 gives the upper bound for the estimate $\Theta_n(t)$ obtained from Algorithm 1. Furthermore, if the cooperative excitation condition (i.e., Assumption 3)

holds, then the estimate $\Theta_n(t)$ converges to the true parameter vector Θ almost surely, i.e., $\lim_{t \to +\infty} \|\widetilde{\Theta}_n(t)\|^2 = 0$.

4 Simulation Results

In this section, we provide simulation examples to illustrate the cooperative effect of multiple sensors in Algorithm 1.

We first consider a practical application in which a network of six sensors cooperatively estimates the unknown parameters L, R, and C of an RLC circuit system. The topology structure of sensor network is shown in Fig.1, and its information exchange weights are determined by the Metropolis rule (Xiao et al., 2005). The dynamics of the RLC circuit system are described by the following differential equation:

$$L\ddot{\epsilon}_{i}(t) + R\dot{\epsilon}_{i}(t) + \frac{1}{C}\epsilon_{i}(t) = u_{i}(t), i = 1, 2, \cdots, 6, \quad (43)$$

where the unknown parameters L, R and C represent the inductance, resistance and capacitance of the RLC system, $u_i(t)$ and $\epsilon_i(t)$ are the input and output measured by sensor i, respectively. Clearly, we can rewrite (43) into the following form by denoting $y_i(t) = \dot{\epsilon}_i(t)$,

$$\dot{y}_i(t) = \theta^T \phi_i^0(t), i = 1, 2, \cdots, 6,$$

where

$$\theta = (-\frac{R}{L}, -\frac{1}{LC}, \frac{1}{L})^T$$
 and $\phi_i^0(t) = (y_i(t), Sy_i(t), u_i(t))^T$.

In simulation, set the true values are R = 3, L = 5, C = 5. The input signals of all sensors are $u_1(t) = 2\cos(t), u_2(t) = \sin(2t), u_3(t) = 3\cos(2t), u_4(t) = 2\cos(0.5t) + \sin(0.5t), u_5(t) = \sin(2t) + 3\cos(2t), u_6(t) = 5\cos(0.5t)$, respectively. We next apply the distributed LS algorithm proposed in this paper (Algorithm 1) with the fusion time interval 0.2, the standard LS algorithm in Chen and Guo (2006), and the cooperative gradient algorithm {Chen et al. (2013); Javed et al. (2021)} to estimate the unknown parameter vector θ , respectively. Begin with the same initial states, we conduct the simulation for 100 runs.

As can be seen in Fig.2, the estimate $\theta_{k,i}(t) = (\theta_{k,i}(t;1), \theta_{k,i}(t;2), \theta_{k,i}(t;3))^T$ of each sensor *i* generated by Algorithm 1 can converge to its true value since the regressors $\{\phi_i^0(t), i = 1, \dots, 6\}$ of these six sensors can jointly satisfy the Cooperative Excitation Conidtion (Assumption 3). However, we can easily verify that none of them can satisfy excitation condition (17), as shown in Fig.2, the estimates $\theta_{k,i}(t), i = 1, 2, \dots, 6$ generated by the standard LS algorithm in Chen and Guo (2006) can not converge to the true value.

Fig.3 compares the performance of the cooperative gradient algorithm and Algorithm 1 and it can be seen that

Algorithm 1 proposed in this paper has better estimation performance.

We next consider the stachastic regressors case. Suppose a sensor network consisting of N = 12 sensors whose dynamics obey the equation (4). The noise process $\{v_i(t), i = 1, 2, \dots, 12, t \ge 0\}$ in (4) are independent scalar Wiener process. The 10-dimensional unknown parameter vector θ is $\theta = (1, 2, \dots, 10)^T$, and the regression vectors $\phi_i^0(t)$ $(i = 1, 2, \dots, 12)$ are generated by the following method,

$$x_{i}(t,q) = \begin{cases} 0.3t + \xi_{i}(t) \text{ if } \mod(i,3) = 0\\ t + \xi_{i}(t) \quad \text{if } \mod(i,3) = 1, 1 \le q \le 10\\ t^{2} + \xi_{i}(t) \quad \text{if } \mod(i,3) = 2\\ \phi_{i}^{0}(t) = [\mathbf{0}, \cdots, \mathbf{0}, \mathbf{e}_{\tau}, \mathbf{0}, \cdots, \mathbf{0}]^{T} x_{i}(t), \end{cases}$$

where $x_i(t) = (x_i(t, 1), \dots, x_i(t, 10))^T$, **0** denotes the 10-dimensional column vector whose elements are all 0, $\tau = \mod(i, 10)$ and \mathbf{e}_{τ} represents the τ -th column of the identity matrix I_{10} . Let $\{\xi_i(t), i = 1, \dots, 12, t \geq 0\}$ be independent scalar Wiener process. The topology structure of network graph \mathcal{G} is shown in Fig.4, and its weights are also determined by the Metropolis rule.

The regression vectors $\phi_{k,i}(t)$ $(i = 1, 2, \dots, 12)$ are equal to $\phi_i^0(t)$ $(i = 1, 2, \dots, 12)$ above. Clearly, the regression vectors $\phi_{k,i}(t)$ $(i = 1, 2, \dots, 12)$ can cooperatively satisfy the Cooperative Excitation Condition (Assumption 3), but none of them can satisfy the excitation condition (17) since there are many zero elements in $\phi_{k,i}(t)$. We conduct the simulation for 100 runs with the same initial states.

The unknown parameter vector θ is estimated by Algorithm 1 with the fusion time interval 0.2 and the standard LS algorithm in Chen and Guo (2006). The following Fig.5 shows the change of the mean square errors (MSEs) (averaged over 100 runs) of the 12 sensors with time t for these two algorithms. In the upper part of Fig.5 where the MSEs for Algorithm 1 proposed in this paper can converge to zero in a certain rate since the sensors can jointly satisfy the Cooperative Excitation Condition (Assumption 3). While in the lower part of Fig.5, the estimates are obtained from the standard LS algorithm without information exchange between sensors, the MSEs of the sensors can not converge to zero since the sensors do not have enough excitation.

From the above simulation examples, the joint effect of the multi-sensor network can be revealed in a sense that the sensors can accomplish the estimation tasks through information exchange even if none of the sensors can not.

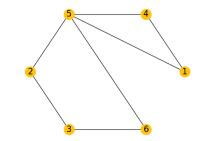


Fig. 1. The topology structure of sensor network.

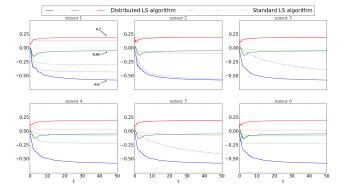


Fig. 2. The estimate $\theta_{k,i}(t)$ of each sensor i $(i = 1, 2, \dots, 6)$ obtained from Algorithm 1 and standard LS algorithm, respectively.

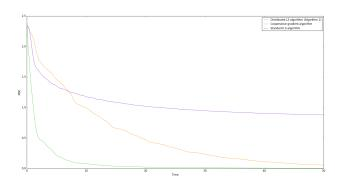


Fig. 3. The comparison of several algorithms.

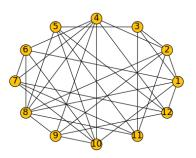


Fig. 4. The topology structure of network graph \mathcal{G} .

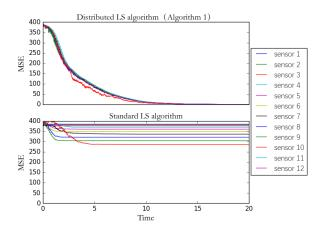


Fig. 5. The MSEs of sensors where the estimates are obtained from Algorithm 1 and the standard LS algorithm, respectively.

5 Concluding Remarks

This paper mainly considers the distributed parameter estimation problem of continuous-time linear stochastic regression systems over sensor networks. We propose the distributed LS algorithm by using the continuoustime noisy signals to estimate the unknown parameter vector. The upper bounds of the estimation error for the proposed algorithm is obtained, and the convergence analysis is further presented under a cooperative excitation condition. Different from most results on the distributed estimation of continuous-time systems in the existing literature, our results are obtained without relying on the boundedness and PE conditions of the regression vectors. Moreover, the cooperative excitation condition can reveal the joint effect of multiple sensors in the proposed distributed LS algorithm. Many interesting problems deserve to be further investigated, such as the distributed estimation problem of the continuoustime nonlinear stochastic regression systems, the performance analysis of the continuous-time distributed adaptive filtering, the distributed adaptive control problem, etc.

References

- Bertrand, A., Moonen, M., and Sayed, A. H. (2011). Diffusion bias-compensated rls estimation over adaptive networks. *IEEE Transactions on Signal Processing*, 59(11):5212–5224.
- Carli, R., Chiuso, A., Schenato, L., and Zampieri, S. (2008). Distributed kalman filtering based on consensus strategies. *IEEE Journal on Selected Areas in* communications, 26(4):622–633.
- Cattivelli, F. S. and Sayed, A. H. (2009). Diffusion lms strategies for distributed estimation. *IEEE transac*tions on signal processing, 58(3):1035–1048.
- Chen, H. F. and Guo, L. (2006). Continuous-time

stochastic adaptive tracking-robustness and asymptotic properties. *Siam Journal on Control Optimization*, 28(3):513–527.

- Chen, W., Wen, C., Hua, S., and Sun, C. (2013). Distributed cooperative adaptive identification and control for a group of continuous-time systems with a cooperative PE condition via consensus. *IEEE Transactions on Automatic Control*, 59(1):91–106.
- Christopeit, N. (1986). Quasi-least-squares estimation in semimartingale regression models. Stochastics: An International Journal of Probability and Stochastic Processes, 16(3-4):255–278.
- Davies, D. W. (1970). System identification for selfadaptive control. System identification for selfadaptive control.
- Friedlander, B. (1982). System identification techniques for adaptive signal processing. *Circuits, Systems and Signal Processing*, 1(1):3–41.
- Geng, N., Meng, Q., Gong, D., and Chung, P. W. (2018). How good are distributed allocation algorithms for solving urban search and rescue problems? a comparative study with centralized algorithms. *IEEE Transactions on Automation Science and Engineering*, 16(1):478–485.
- Godsil, C. and Royle, G. (2001). Algebraic Graph Theory. Spring-Verlag, London.
- Guo, L. (1995). Convergence and logarithm laws of selftuning regulators. Automatica, 31(3):435–450.
- Guo, L., Chen, D., and Feng, D. (2005). Introduction to control theory: from basic concepts to research frontiers. Science Press, Beijing.
- Guo, L. and Chen, H. (1991). *Identification and stochastic adaptive control.* Springer Science, Boston, MA.
- Javed, M. U., Poveda, J. I., and Chen, X. (2021). Excitation conditions for uniform exponential stability of the cooperative gradient algorithm over weakly connected digraphs. *IEEE Control Systems Letters*, 6:67–72.
- Karami, E. (2007). Tracking performance of least squares mimo channel estimation algorithm. *IEEE Transactions on Communications*, 55(11):2201–2209.
- Khalil, H. K. (2002). *Nonlinear systems*. Prentice-Hall, Englewood Cliffs, NJ.
- Lai, T. L. and Wei, C. Z. (1982). Least squares estimates in stochastic regression models with applications to identification and control of dynamic systems. *The Annals of Statistics*, 10(1):154–166.
- Mateos, G. and Giannakis, G. B. (2012). Distributed recursive least-squares: Stability and performance analysis. *IEEE Transactions on Signal Processing*, 60(7):3740–3754.
- Mateos, G., Schizas, I. D., and Giannakis, G. B. (2009). Distributed recursive least-squares for consensusbased in-network adaptive estimation. *IEEE Trans*actions on Signal Processing, 57(11):4583–4588.
- Nascimento, V. H. and Sayed, A. H. (2012). Continuoustime distributed estimation. In Proceedings of the 45th Asilomar Conference on Signals, Systems and Computers, CA, USA.
- Pao, L. (1994). Centralized multisensor fusion algo-

rithms for tracking applications. *Control engineering* practice, 2(5):875–887.

- Papusha, I., Lavretsky, E., and Murray, R. M. (2014). Collaborative system identification via parameter consensus. In 2014 American Control Conference, pages 13–19. IEEE.
- Rao, G. P. and Unbehauen, H. (2006). Identification of continuous-time systems. *IEE Proceedings-Control* theory and applications, 153(2):185–220.
- Révész, P., Liptser, R. S., Shiryayer, A. N., and Revesz, P. (1980). Statistics of random processes. *Interna*tional Statistical Review, 48(3):371.
- Sayed, A. H. and Nascimento, V. H. (2012). Continuoustime distributed estimation with asymmetric mixing. In Proceedings of the 17th IEEE Signal Processing Workshop on Statistical Signal Processing, pages 528– 531.
- Sayed, A. H., Tu, S.-Y., Chen, J., Zhao, X., and Towfic, Z. J. (2013). Diffusion strategies for adaptation and learning over networks: an examination of distributed strategies and network behavior. *IEEE Signal Processing Magazine*, 30(3):155–171.
- Schizas, I. D., Mateos, G., and Giannakis, G. B. (2009). Distributed lms for consensus-based in-network adaptive processing. *IEEE Transactions on Signal Processing*, 57(6):2365–2382.
- Sobczyk, K. (2001). Stochastic differential equations: with applications to physics and engineering, volume 40. Springer Science & Business Media.
- Wang, W., Huang, J., Wen, C., and Fan, H. (2014). Distributed adaptive control for consensus tracking with application to formation control of nonholonomic mobile robots. *Automatica*, 50(4):1254–1263.
- Xiao, L., Boyd, S., and Lall, S. (2005). A scheme for robust distributed sensor fusion based on average consensus. In *Proceedings of the 4th International Sympo*sium on Information Processing in Sensor Networks, pages 63–70.
- Xie, S. and Guo, L. (2018). Analysis of distributed adaptive filters based on diffusion strategies over sensor networks. *IEEE Transactions on Automatic Control*, 63(11):3643–3658.
- Xie, S., Zhang, Y., and Guo, L. (2020). Convergence of a distributed least squares. *IEEE Transactions on Automatic Control*, 66(10):4952–4959.
- Yu, Y., Zhao, H., de Lamare, R. C., Zakharov, Y., and Lu, L. (2019). Robust distributed diffusion recursive least squares algorithms with side information for adaptive networks. *IEEE Transactions on Signal Processing*, 67(6):1566–1581.
- Zhou, Z., Fang, H., and Hong, Y. (2013). Distributed estimation for moving target based on state-consensus strategy. *IEEE Transactions on Automatic Control*, 58(8):2096–2101.