Self-Supervised Video Transformers for Isolated Sign Language Recognition

Marcelo Sandoval-Castañeda^{1*}, Yanhong Li², Diane Brentari², Karen Livescu¹, and Gregory Shakhnarovich¹ ¹Toyota Technological Institute at Chicago, IL, USA

²University of Chicago, IL, USA

*marcelo@ttic.edu

Abstract

This paper presents an in-depth analysis of various selfsupervision methods for isolated sign language recognition (ISLR). We consider four recently introduced transformerbased approaches to self-supervised learning from videos, and four pre-training data regimes, and study all the combinations on the WLASL2000 dataset. Our findings reveal that MaskFeat achieves performance superior to posebased and supervised video models, with a top-1 accuracy of 79.02% on gloss-based WLASL2000. Furthermore, we analyze these models' ability to produce representations of ASL signs using linear probing on diverse phonological features. This study underscores the value of architecture and pre-training task choices in ISLR. Specifically, our results on WLASL2000 highlight the power of masked reconstruction pre-training, and our linear probing results demonstrate the importance of hierarchical vision transformers for sign language representation.

1. Introduction

American Sign Language (ASL) is the predominant language of Deaf communities in the United States, with an estimated 500,000 native users [18]. However, natural language processing has largely focused on spoken and written language only [46]. Recently, there is an increasing body of work in NLP tasks related to sign language, with particular focus on isolated sign language recognition (ISLR) and sign language translation (SLT).

In ISLR, the input consists of dictionary-style videos which have only one signer articulating one individual sign, and the task is to classify this video according to the sign label. Figure 1 shows frames extracted from such videos, which are typically two or three seconds long, have a solid color background, and show people signing while standing facing the camera. ISLR labels are usually words in English or sign language glosses, which are typically a combination of morpheme translations into English along with differentiating phonological features like handshape and location.



Figure 1. Sample frames from isolated sign language video extracted from the WLASL2000 dataset [19].

On the other hand, in SLT the input consists of videos that contain continuous signing, and the task is to produce (usually text) translations in a given target language, typically the lingua franca of the region where the source sign language is predominant or English. The sources of these videos are highly variable, ranging from news sources to personal video blogs. Figure 2 shows example frames from sign language translation videos. Unlike ISLR, these videos are significantly longer, and can include all sorts of backgrounds, positions, and number of people, depending on the source it was extracted from.

In this paper, we focus on ISLR as a task to evaluate our models, as translation remains extremely difficult, with very poor state-of-the-art performance. Moreover, SLT models often rely on ISLR models as feature extractors [6, 22, 33]. Despite their usage in a language task, these models have not yet been evaluated in their ability to encode linguistically relevant features. In the case of sign languages, Brentari's prosodic model of sign language phonology [2] provides a set of phonological features that can uniquely characterize up to 70% of signs in ASL [30]. These encode



Figure 2. Sample frames extracted from ASL to English translation dataset OpenASL [32].

multiple characteristics of all signs, such as handshapes, movement, and symmetry.

Naturally, the most common modality of sign language data is video. Current state-of-the-art video classification tasks are dominated by vision transformers. Recent advances in this area have come from various self-supervised pre-training tasks, especially when dealing with smaller classification datasets. These are either based on some form of contrastive pre-training [17, 25, 29] or masked reconstruction [38, 42, 44], following the nature of advances in other fields like text, single images, and speech. These selfsupervision methods have not yet been explored for sign language tasks. Self-supervision requires large datasets to function effectively, and large sign language datasets did not exist until very recently. In this paper, we study multiple video transformers and self-supervision settings to understand the effect of self-supervision for sign language processing tasks.

The contributions of this paper are the following:

- Establish a new state of the art on gloss-based WLASL2000. MViTv2 with MaskFeat pre-training achieves 79.02% accuracy, surpassing pose-based state of the art by 1.59%.
- Evaluate the effect of multiple self-supervision tasks on ISLR performance. We compare pixel reconstruction (VideoMAE [38]), feature reconstruction (MaskFeat [44]), BERT pre-training for videos (BEVT [42]), and DINO pre-training for videos (SVT [29]).
- Introduce phonological features as a tool to analyze sign language representations produced by self-supervised models. We use this to better char-

acterize the strengths and limitations of architectures and pre-training tasks.

2. Related Work

2.1. Isolated Sign Language Recognition

The most common approach to ISLR is based on convolutional neural networks (CNNs), such as I3D [5], R3D [12], and S3D [45]. These models receive RGB videos as input, extract features from them, and use these features to assign a label for the corresponding sign [1,39,47]. Other approaches employ pose-based models to mitigate variations naturally present in video that are not related to the task of identifying signs [7, 14, 15].

Choosing the right pre-training tasks and set-ups has largely been the determining factor in ISLR performance, all of which involve supervision on other datasets. The most common pre-training datasets include Kinetics400 [5] and larger isolated sign language datasets in a language different from the target [1, 24, 39]. Recent approaches also include auxiliary tasks during ISLR training. These include weakly-supervised phonological features [16] and word embeddings from written language models [47].

Our approach is most similar to [24], which uses a VideoSwin transformer with supervised pre-training on human action recognition with Kinetics400, then Russian Sign Language ISLR with a proprietary dataset, and finally finetuning on WLASL2000. In contrast, we pre-train on either human action videos or exclusively on ASL videos (or a combination of both) in a self-supervised manner, and then fine-tune for ISLR on WLASL2000.

2.2. Self-Supervised Video Transformers

In video self-supervision with transformers, there are four dominant approaches that can be broadly summarized by their choice of objective during pre-training: masked reconstruction of pixels [11, 38, 41], DINO-based [4] representation learning using a teacher-student setup [29, 43], masked reconstruction of hand-crafted features, most often HOG, [34, 44], and BERT-like [8] masked token prediction using codewords generated by a discrete VAE [35, 42]. We choose one model from each category, specifically Video-MAE [38] for masked reconstruction over pixels, SVT [29] for DINO-like representation learning, MaskFeat [44] for masked reconstruction over HOG, and BEVT [42] for BERT-like masked token prediction.

Additionally, there has also been a significant amount of work on custom architectures for vision transformers. ViT [9] remains the most common architecture, which uses standard multi-head attention [40], with a fixed patch size of 16×16 pixels. Other custom architectures for vision have been proposed recently, most importantly VideoSwin [21] and MViT [10,20]. These use modified multi-head attention modules: window-based attention for VideoSwin and pooling attention for MViT, with much smaller input patches of 4×4 pixels. Our model choices also reflect this landscape, since VideoMAE and SVT are based on ViT, BEVT is based on VideoSwin, and MaskFeat is based on MViTv2.

3. Method

For our experiments, we select one model from each method identified in Section 2.2. We take the best performing architecture and set-up described in their respective papers.

VideoMAE [38]. We pre-train a standard ViT with masked reconstruction over pixels, where the masked regions are tubes across time (i.e. the same 2D mask is applied to every frame), and with an extremely high masking ratio of 90%. As a standard ViT, this model divides frames into patches of 16×16 pixels.

SVT [29]. We extend a standard ViT previously DINO pre-trained on ImageNet with further DINO pre-training on video. That is, we take a mean teacher [36] with a global view of the data and a student with narrower spatio-temporal slices, and the objective of the student is to produce representations from these narrower views that are as close as possible to the mean teacher. As a standard ViT, its patch size is 16×16 pixels.

MaskFeat [44]. We pre-train a MViTv2 model for masked reconstruction over HOG, where the masked regions are segments over time of up to half the video length, composed of multiple adjacent patches, and with a much lower masking ratio compared to VideoMAE, 40%. As a MViT-based model, the patch size is 4×4 pixels.

BEVT [42]. We train a VideoSwin to predict labels or "words" for masked regions in a video. These labels are generated by the codebook of an external discrete VAE (dVAE), separately trained on Conceptual Captions [31] as part of DALL-E [28]. The masking strategy is the same as in MaskFeat, but with a slightly higher masking ratio of 50%. VideoSwin also takes as input patches of 4×4 pixels.

4. Experimental Setup

4.1. Datasets

We rely on four different datasets, two for pre-training, one for fine-tuning, and one for linear probing of phonological features.

The first of these is Kinetics400 [5], the de facto standard dataset of human action videos. It contains 400 categories of human actions, with around 600 hours of video in total. We use it exclusively for self-supervised pre-training, ignoring the labels of the videos.

Additionally, we use OpenASL [32], one of the largest and most diverse ASL translation datasets, with 288 hours of ASL videos paired with English text translation and more than 200 signers. Since we only use it for self-supervised pre-training, we use OpenASL videos without their subtitle counterparts.

We fine-tune all of our models using WLASL2000 [19]. The original version of this dataset consisted of 14 hours of isolated sign language videos in ASL, with 2000 labels in total. However, recent analysis of this dataset [7] revealed major weaknesses and inconsistencies that are a product of relying on English translations as sign names. For this reason, we use the manually-corrected version of WLASL2000 [23], with only 1535 labels based on ASL glosses instead of English translations and 12 hours of video.

For our linear probing experiments, we draw from sign language phonology, that is, the study of abstract grammatical components that are combined into meaningful utterances [3]. We extend the gloss-based WLASL2000 labels with phonological features extracted from ASL-LEX 2.0 [30]. Due to inconsistent labeling across datasets and dialect variations, we only map a subset of 916 WLASL labels with their corresponding features where an unambiguous correspondence can be found. That is, we strip the morpheme translation part of each gloss label from both WLASL2000 and ASL-LEX 2.0, and only map one to another when there is a unique exact match. This is partially inspired by previous work [16, 37], with two key differences. First, we rely on manually labeled glosses instead of treating the original WLASL2000 labels as gloss approximations, and second, we do not use these additional features as a weak supervision signal, but as a tool help us characterize our self-supervised models.

For a detailed description of each phonological feature used in this study, see Table 1. Note that the number of classes in Table 1 might be smaller than the original ASL-LEX 2.0 labels, as a product of unambiguous data available in WLASL2000. Additionally, Table 2 groups the phonological features we extract from ASL-LEX 2.0 into broad categories according to the aspect they describe.

4.2. Pre-Training

For each of our four models, we explore four pre-training configurations. The first is to pre-train each model in Kinetics400 using the pre-training setup and hyperparameters from the model's original paper. The second is to keep the setup and hyperparameters, but replace Kinetics400 with OpenASL. Our third configuration is to first pre-train the model on Kinetics400 as in the corresponding paper, and add a second pre-training stage on OpenASL, with all the hyperparameters staying the same except learning rate, which we instead reduce to a tenth of the original. Last, our fourth configuration is to pre-train a model on the union of Kinetics400 and OpenASL, keeping each model's original pre-training setup and hyperparameters.

Feature	Description	Classes
Sign Type	Describes whether a sign is one-handed or two-handed and its symmetry properties.	6
Major Location	General location of the dominant hand in relation to the body.	5
First Minor Location	Subdivisions within each minor location except "neutral" location.	35
Second Minor Location	Used when the dominant hand moves while signing.	30
Contact	Describes whether the dominant hand touches the major location during signing.	2
Handshape	Shape of the dominant signing hand.	49
Non-Dom. Handshape	Shape of the non-dominant hand.	45
Selected Fingers	Describes combinations of finger movement and position in the dominant hand.	10
Flexion	Describes selected finger positions at morpheme onset.	8
Thumb Position	Describes whether the thumb is in contact with other fingers in the dominant hand.	2
Path Movement	Path followed by the dominant hand.	8
Wrist Twist	Describes whether ulnar rotation is present in a sign's movement.	2
Repeated Movement	Describes whether a sign involves movement repetition of any kind.	2

Table 1. Description of all phonological features used in this study.

Main Category	Features	
Sign Type	Sign Type	
Location	Major Location, Minor Location,	
	Second Minor Location, Contact	
Hand Configuration	Thumb Position, Flexion,	
	Handshape, Selected Fingers,	
	Non-dominant Handshape	
Movement	Path Movement, Wrist Twist,	
	Repeated Movement	

Table 2. Broad cateogrization of phonological features included in this study.

4.3. Evaluation

To evaluate our models, we conduct fine-tuning and layer-wise linear probing. We fine-tune on the gloss-based version of WLASL2000, and compare models by top-1 accuracy. For linear probing, we freeze the model and train softmax classifiers with the output of each layer as input, as an attempt to measure whether phonological features are encoded well in our trained models. We do so before and after fine-tuning on WLASL2000. This is inspired by previous work that analyzes linguistic properties of speech models [13, 26, 27]. We select the models to analyze based on ISLR fine-tuning performance.

5. Experimental Results

5.1. Fine-Tuning

Our fine-tuning results can be found in Table 3. We include the results of pose-based Bi-GCN on gloss-based WLASL2000, as reported in [7], which is state of the art in the gloss-based setup. Additionally, we report results from video-based I3D models with supervised pre-training [1, 39], which is state of the art on the original

WLASL2000 with publicly available datasets and without additional signals, and that we train on gloss-based WLASL2000 for this paper.

We can see in Table 3 that there is no clear superior pre-training dataset combination across all models and pretraining tasks. Both models that deal with reconstruction over masked regions, VideoMAE and MaskFeat, benefit from the combination of Kinetics and OpenASL. However, they favour different datasets in our single-dataset setting, albeit with similar behaviour for their respective performances. In the case of VideoMAE, OpenASL pre-training achieves much lower accuracy than that of Kinetics400 pretraining (16.19 vs. 67.25), and the benefit of our two-stage pretraining results in an increase of 2.07 after pre-training on both Kinetics400 and OpenASL. For MaskFeat, this is inverted: Kinetics400-only pre-training yields an accuracy of 12.50, much lower than OpenASL-only at 74.68. Twostage pre-training pushes this number further, up to 79.02, 4.34 points above the best single-dataset MaskFeat. We hypothesize that these differences can be at least partially attributable to the pre-training objective. HOG may allow the model to mitigate the less-relevant variation over pixels, while focusing on aspects that are more important to sign language and are captured by HOG, especially shapes.

On the other hand, BEVT performs worse when combining both Kinetics400 and OpenASL, and the best performance is obtained through OpenASL pre-training only. Since the dVAE used in BEVT is frozen and obtained from training over a more diverse set of images, the addition of Kinetics400 leads to optimizing over code word labels that are entirely irrelevant to the task of ISLR, especially since Kinetics400 is larger than OpenASL. This, in turn, diminishes the final accuracy of BEVT, though not by much (60.73 for OpenASL only, and 58.69 for two-stage pretraining or 59.63 for mixed pre-training).

Lastly, SVT does not achieve comparable performance

Model	Pre-Training	Top 1 Acc.
Bi-GCN	Pose	77.43
I3D	K400 (Sup.)	55.02
I3D	BSL-1K (Sup.)	67.60
VideoMAE	No Pre-Training	0.47
VideoMAE	K400	67.25
VideoMAE	OpenASL	16.19
VideoMAE	Two-Stage	69.32
VideoMAE	Mixed	59.28
SVT	No Pre-Training	8.52
SVT	K400	19.34
SVT	OpenASL	13.36
SVT	Two-Stage	16.06
SVT	Mixed	11.22
MaskFeat	No Pre-Training	1.17
MaskFeat	K400	12.50
MaskFeat	OpenASL	74.68
MaskFeat	Two-Stage	79.02
MaskFeat	Mixed	75.74
BEVT	No Pre-Training	0.47
BEVT	K400	53.07
BEVT	OpenASL	60.73
BEVT	Two-Stage	58.69
BEVT	Mixed	59.63

Table 3. Top 1 accuracy on gloss-based WLASL2000 after finetuning for various models and pre-training datasets. Bi-GCN and I3D in *italics* are supervised classification pre-training and posebased baselines for reference. We take the best-performing wordbased WLASL I3D setups and train them for gloss-based WLASL instead. Best performing model in **bold**. Two-Stage refers to our configuration where a model is first pre-trained with Kinetics400 and then pre-trained with OpenASL, and Mixed refers to our configuration where a model is trained on both Kinetics400 and OpenASL at the same time.

to our baselines under any setting. This is likely a product of its pre-training procedure: it is not necessarily meaningful to map a global view of a sentence in ASL to a smaller slice, especially across time, of the same sentence (which could be a single sign, or a few sign within the sentence). Therefore, it only manages to reach 19.34 accuracy with Kinetics400, with any OpenASL deteriorating its performance further.

We also find that no model benefits from mixed pretraining from scratch. The reason is model-dependent, but we see this happen across the board. For Video-MAE, we find that mixed pre-training performs significantly worse than both Kinetics400-only and two-stage pretraining. This suggests that VideoMAE benefits from first having a diverse enough set of videos and then narrowing down the domain to sign language in the second stage, as opposed to having a single dataset where sign language is highly represented. For SVT, any inclusion of sign language data deteriorates performance significantly. The case of MaskFeat is similar to the case of VideoMAE, but the improvement found from including Kinetics400 is not as significant as in VideoMAE. For BEVT, mixed pre-training deteriorates performance in comparison to OpenASL as a product of adding unrelated data to the training process, which is also found in the deterioration found in two-stage pre-training.

Some of our models surpass current state-of-the-art I3Ds in ISLR, in particular VideoMAE, pre-trained on Kinetics400 and OpenASL, and MaskFeat, pre-trained on both OpenASL alone and on Kinetics400 and OpenASL, using only a quarter of the frames used in I3D and without requiring additional supervision. Even more so, MaskFeat, on Kinetics400 and OpenASL, manages to perform better than Bi-GCN, which not only relies on external pose estimation, but also uses 150 timesteps for classification.

5.2. Linear Probing

We evaluate each model based on the setting that achieves best fine-tuning accuracy on gloss-based WLASL2000, described in Section 5.1. For our naive baseline, we take a model that predicts the most common label in the training set at all times. Thus, for VideoMAE we take the model with two-stage pre-training, for SVT we take the one with Kinetics400-only pre-training, for MaskFeat we take the one with two-stage pre-training, and for BEVT we take the model with OpenASL-only pre-training.

We first analyze the results of our linear probing experiment on the encoders of our chosen models before fine-tuning. Figure 3 shows our most meaningful findings, and graphs for all phonological features can be found in Appendix B. Notably, hierarchical vision transformers (MViTv2 in MaskFeat and VideoSwin in BEVT) perform significantly better than the plain ViTs found in VideoMAE and SVT across all features where models achieve non-trivial performance. Even though VideoMAE achieves a much higher WLASL2000 fine-tuning accuracy, it produces less linguistically relevant representations than those from BEVT, for instance.

Additionally, BEVT and MaskFeat display a trend similar to that observed in self-supervised speech models [26]. Specifically, the middle layers of these models provide representations that better capture linguistic features compared to their initial or final layers. Much like in self-supervised speech models, it is likely that initial layers tend to focus on lower-level features in the input, and that final layers produce features that are most relevant to the corresponding pre-training tasks, at the expense of some linguistically relevant characteristics. We do not see the same phenomenon occur with VideoMAE and SVT. Layers that produce repre-

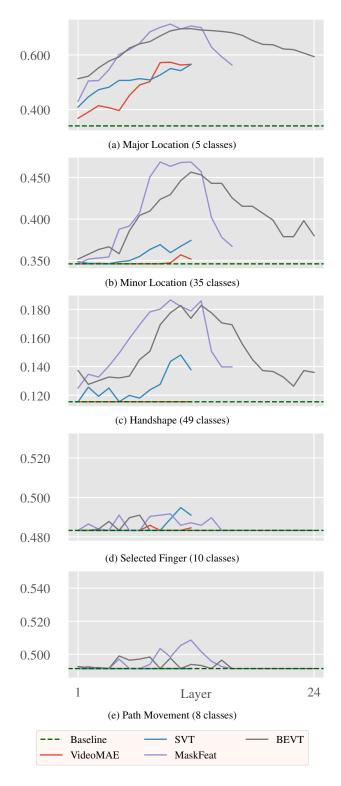


Figure 3. Linear probing accuracy of pre-trained models across layers on select phonological features. Note the different y-axis scales for different features.

sentations most related to our phonological features are the final layers. In the case of SVT, this is to be expected, as the pre-training task is explicitly to produce meaningfully different representations for each video in the dataset. However, VideoMAE's task being closely related to BEVT's and MaskFeat's makes this behavior surprising. For Video-MAE, final encoder layers do not diverge from producing representations that capture linguistic features in favor of task-related features, with this behavior likely occurring entirely in the decoder.

Comparing across phonological features also reveals interesting characteristics of our models. All of our models can provide meaningful representations for Major Location, as shown in Figure 3a. Major Location refers to where the dominant signing hand is broadly located, and takes one of five values: head, arm, body, non-dominant hand, or neutral space. In contrast, when we shift to the more specific Minor Location, which divides every Major Location except neutral space into eight smaller locations, it is evident that plain ViT-based models are largely unable to capture this feature. This effect can be seen in Figure 3b. This is likely a product of the input patch size for each model, as VideoSwin and MViTv2 take in much smaller patches than plain ViT, and are thus unable to differentiate locations at this level of granularity.

When looking at hand configuration features, this deterioration is more dramatic and occurs across all models. For Handshape in Figure 3c, for example, most models are able to capture this feature, with the exception of VideoMAE. However, the graph for Selected Finger, in Figure 3d shows that none of our models provide meaningful representations in terms of this feature. This is likely a product of Selected Fingers being a feature that requires finer-grained differences that are not relevant to any of our pre-training tasks, such as differences in positions between fingers of the same hand. Additionally, hand configuration features largely rely on making sense of 3D information, particularly as the hand configuration is invariant to the orientation of the hand in relation to the camera.

Along the same lines, most movement-related phonological features are not properly captured by any of our models either. Path Movement, in Figure 3e, is an example of this. Path Movement refers to the shape followed by the motion of the dominant hand. None of our models are able to produce meaningful representations for it, as shown by how linear probing accuracies remain close to the baseline accuracy. Movement features, and especially Path Movement, also require 3D information, and can use different planes as reference for signs that have the same type of movement.

We then also compare models' linear probing performance before and after fine-tuning on gloss-based WLASL2000. Our most significant findings are shown in Figure 4, and results for all phonological features can be

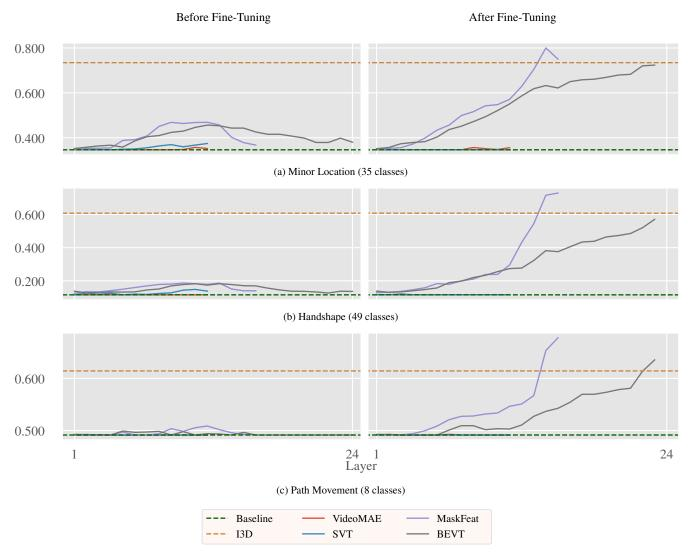


Figure 4. Comparison between pre-trained and fine-tuned models on select phonological features. Figures on the left are before fine-tuning and figures on the right are after fine-tuning. For our naive baseline, we take a model that predicts the most common label in the training set at all times.

found in Appendix B. We have also included linear probing accuracy of an I3D model trained on WLASL2000 for an additional comparison. Most strikingly, we find that fine-tuning plain ViTs on supervised data does not necessarily produce better representations. This is partially consistent with previous work on ViTs [4], which claims that the most important step in producing meaningful representations with vision transformers is self-supervised pretraining. However, we find that unlike claims in previous work on self-supervised video models [38], the right transformer architecture is just as important as the right pretraining task, at least for producing sign language representations. Plain ViTs seem to be insufficient for this, despite some of them showing good performance in ISLR. In contrast, hierarchical video transformers with a reconstruction task almost always find significant improvement in linear probing accuracy after fine-tuning on ISLR, even if ISLR performance is inferior to that of plain ViTs (as is the case for our BEVT model).

Alongside improving the quality of models in terms of their ability to represent linguistic features, fine-tuning also changes the shape of our hierarchical models' linear probing curves. Though the fine-tuning task is not explicitly to predict any of these features, the task of classifying isolated signs benefits from having representations that capture them. Thus, as we move towards the final layers of these models, linear probing accuracy almost always monotonically increases. This is, again, consistent with what has been reported for self-supervised speech models [26], where fine-tuning on speech recognition modifies the shape of the linear probing curves in similar ways.

The superiority of hierarchical vision transformers over ViT remains consistent after fine-tuning, too. As Figure 4 shows, VideoMAE and SVT consistently perform worse than BEVT and MaskFeat across all features, and perhaps more importantly, do not achieve performance comparable to the I3D baseline for any feature. In comparison, both BEVT and MaskFeat generally perform comparably to or better than I3D for all phonological features.

Fine-tuning also allows some models which were previously unable to capture movement and time-dependent features to do so. An example of this is Path Movement in Figure 4c, where linear probing performance greatly improves for MaskFeat and BEVT. This is at least partially related to model architecture, as shown by the fact that Video-MAE and SVT still struggle in this setting. However, we suspect this is most significantly due to video sampling approaches during pre-training. As self-supervised video pretraining pipelines are typically designed with broad human action videos in mind, frames from these videos are sampled sparsely across time. However, this is insufficient to capture time-dependent properties of signs from continuous signing videos. Sixteen frames sampled uniformly from multiple full sentences is very little, and it leads to our models only getting one or two frames per sign from any given continuous signing video. This likely misses key linguistic information. Fine-tuning on ISLR then mitigates this, as we have much shorter videos all containing only one sign. During fine-tuning, the models get as input sixteen frames all corresponding to the same sign, and thus are able to capture motion-based features much better than from continuous signing.

6. Conclusion

In this work, we leverage the combined power of selfsupervision and transformer-based architectures for the task of isolated sign language recognition and probe them for phonological features. Despite the small amount of data available for ISLR, self-supervised transformers produce state-of-the-art results on gloss-based WLASL2000, by leveraging continuous sign language datasets for pretraining. Probing for sign language phonological features helps us better characterize video models and pre-training tasks. For example, plain ViTs struggle at capturing finegrained spatial relationships. Self-supervised hierarchical vision transformers behave similarly to self-supervised speech models in terms of layer-wise encoding of linguistic information.

Future Work. Since ISLR is a very limited task in the context of sign language understanding, a natural next step is to extend these models for other sign language tasks, most

importantly sign language translation. The biggest challenge in this direction is to extend transformer-based models to more than 16 frames, which is crucial in any continuous sign language task, but requires an immense amount of compute with current attention implementations. As we have seen, probing for ASL phonological features reveals strengths and limitations of various pre-training tasks and architecture choices. Future work on self-supervised sign language models can use these features to better characterize their models, and to further expand our understanding of video models beyond action recognition and detection.

References

- Samuel Albanie, Gül Varol, Liliane Momeni, Triantafyllos Afouras, Joon Son Chung, Neil Fox, and Andrew Zisserman. BSL-1K: Scaling up co-articulated sign language recognition using mouthing cues. In *ECCV*, 2020. 2, 4
- [2] Diane Brentari. A prosodic model of sign language phonology. Mit Press, 1998. 1
- [3] Diane Brentari. *Sign language phonology*. Cambridge University Press, 2019. 3
- [4] Mathilde Caron, Hugo Touvron, Ishan Misra, Hervé Jégou, Julien Mairal, Piotr Bojanowski, and Armand Joulin. Emerging properties in self-supervised vision transformers. In *Proceedings of the International Conference on Computer Vision (ICCV)*, 2021. 2, 7
- [5] J. Carreira and A. Zisserman. Quo vadis, action recognition? a new model and the kinetics dataset. In 2017 IEEE Conference on Computer Vision and Pattern Recognition (CVPR), pages 4724–4733, Los Alamitos, CA, USA, jul 2017. IEEE Computer Society. 2, 3
- [6] Yutong Chen, Fangyun Wei, Xiao Sun, Zhirong Wu, and Stephen Lin. A simple multi-modality transfer learning baseline for sign language translation. In *Proceedings of the IEEE/CVF Conference on Computer Vision and Pattern Recognition*, pages 5120–5130, 2022. 1
- [7] Konstantinos M. Dafnis, Evgenia Chroni, Carol Neidle, and Dimitri Metaxas. Bidirectional skeleton-based isolated sign recognition using graph convolution networks and transfer learning. In Nicoletta Calzolari, Frédéric Béchet, Philippe Blache, Khalid Choukri, Christopher Cieri, Thierry Declerck, Sara Goggi, Hitoshi Isahara, Bente Maegaard, Joseph Mariani, Hélène Mazo, Jan Odijk, and Stelios Piperidis, editors, *13th International Conference on Language Resources and Evaluation (LREC 2022)*, pages 7328–7338, Marseille, France, June 2022. European Language Resources Association (ELRA). 2, 3, 4
- [8] Jacob Devlin, Ming-Wei Chang, Kenton Lee, and Kristina Toutanova. Bert: Pre-training of deep bidirectional transformers for language understanding. arXiv preprint arXiv:1810.04805, 2018. 2
- [9] Alexey Dosovitskiy, Lucas Beyer, Alexander Kolesnikov, Dirk Weissenborn, Xiaohua Zhai, Thomas Unterthiner, Mostafa Dehghani, Matthias Minderer, Georg Heigold, Sylvain Gelly, et al. An image is worth 16x16 words: Trans-

formers for image recognition at scale. *arXiv preprint arXiv:2010.11929*, 2020. 2

- [10] Haoqi Fan, Bo Xiong, Karttikeya Mangalam, Yanghao Li, Zhicheng Yan, Jitendra Malik, and Christoph Feichtenhofer. Multiscale vision transformers. In *Proceedings of the IEEE/CVF International Conference on Computer Vision*, pages 6824–6835, 2021. 2
- [11] Christoph Feichtenhofer, Yanghao Li, Kaiming He, et al. Masked autoencoders as spatiotemporal learners. *Advances in neural information processing systems*, 35:35946–35958, 2022. 2
- [12] K. Hara, H. Kataoka, and Y. Satoh. Learning spatio-temporal features with 3d residual networks for action recognition. In 2017 IEEE International Conference on Computer Vision Workshop (ICCVW), pages 3154–3160, Los Alamitos, CA, USA, oct 2017. IEEE Computer Society. 2
- [13] Hang Ji, Tanvina Patel, and Odette Scharenborg. Predicting within and across language phoneme recognition performance of self-supervised learning speech pre-trained models. arXiv preprint arXiv:2206.12489, 2022. 4
- [14] Songyao Jiang, Bin Sun, Lichen Wang, Yue Bai, Kunpeng Li, and Yun Fu. Sign language recognition via skeleton-aware multi-model ensemble. arXiv preprint arXiv:2110.06161, 2021. 2
- [15] Songyao Jiang, Bin Sun, Lichen Wang, Yue Bai, Kunpeng Li, and Yun Fu. Skeleton aware multi-modal sign language recognition. In *Proceedings of the IEEE/CVF Conference* on Computer Vision and Pattern Recognition (CVPR) Workshops, 2021. 2, 11
- [16] Lee Kezar, Jesse Thomason, and Zed Sevcikova Sehyr. Improving sign recognition with phonology. The 17th Conference of the European Chapter of the Association for Computational Linguistics (EACL), 2023. 2, 3
- [17] Haofei Kuang, Yi Zhu, Zhi Zhang, Xinyu Li, Joseph Tighe, Sören Schwertfeger, Cyrill Stachniss, and Mu Li. Video contrastive learning with global context. In *Proceedings of the IEEE/CVF International Conference on Computer Vision* (*ICCV*) Workshops, pages 3195–3204, October 2021. 2
- [18] M. Paul Lewis, editor. *Ethnologue: Languages of the World*. SIL International, Dallas, TX, USA, sixteenth edition, 2009.
- [19] Dongxu Li, Cristian Rodriguez, Xin Yu, and Hongdong Li. Word-level deep sign language recognition from video: A new large-scale dataset and methods comparison. In *The IEEE Winter Conference on Applications of Computer Vision*, pages 1459–1469, 2020. 1, 3
- [20] Yanghao Li, Chao-Yuan Wu, Haoqi Fan, Karttikeya Mangalam, Bo Xiong, Jitendra Malik, and Christoph Feichtenhofer. Mvitv2: Improved multiscale vision transformers for classification and detection. In *Proceedings of the IEEE/CVF Conference on Computer Vision and Pattern Recognition*, pages 4804–4814, 2022. 2
- [21] Ze Liu, Jia Ning, Yue Cao, Yixuan Wei, Zheng Zhang, Stephen Lin, and Han Hu. Video swin transformer. In Proceedings of the IEEE/CVF conference on computer vision and pattern recognition, pages 3202–3211, 2022. 2
- [22] Mathias Müller, Sarah Ebling, Eleftherios Avramidis, Alessia Battisti, Michèle Berger, Richard Bowden, Annelies

Braffort, Necati Cihan Camgöz, Cristina España-Bonet, Roman Grundkiewicz, et al. Findings of the first wmt shared task on sign language translation (wmt-slt22). In *Proceedings of the Seventh Conference on Machine Translation* (*WMT*), pages 744–772, 2022. 1

- [23] Carol Neidle and Carey Ballard. Why alternative gloss labels will increase the value of the wlasl dataset. 2022. 3
- [24] Maxim Novopoltsev, Leonid Verkhovtsev, Ruslan Murtazin, Dmitriy Milevich, and Iuliia Zemtsova. Fine-tuning of sign language recognition models: A technical report. arXiv preprint arXiv:2302.07693, 2023. 2, 11
- [25] Tian Pan, Yibing Song, Tianyu Yang, Wenhao Jiang, and Wei Liu. Videomoco: Contrastive video representation learning with temporally adversarial examples. In *Proceedings* of the IEEE/CVF conference on computer vision and pattern recognition, pages 11205–11214, 2021. 2
- [26] Ankita Pasad, Ju-Chieh Chou, and Karen Livescu. Layerwise analysis of a self-supervised speech representation model. In 2021 IEEE Automatic Speech Recognition and Understanding Workshop (ASRU), pages 914–921, 2021. 4, 5, 8
- [27] Ankita Pasad, Bowen Shi, and Karen Livescu. Comparative layer-wise analysis of self-supervised speech models. In ICASSP 2023-2023 IEEE International Conference on Acoustics, Speech and Signal Processing (ICASSP), pages 1–5. IEEE, 2023. 4
- [28] Aditya Ramesh, Mikhail Pavlov, Gabriel Goh, Scott Gray, Chelsea Voss, Alec Radford, Mark Chen, and Ilya Sutskever. Zero-shot text-to-image generation. In *International Conference on Machine Learning*, pages 8821–8831. PMLR, 2021.
 3
- [29] Kanchana Ranasinghe, Muzammal Naseer, Salman Khan, Fahad Shahbaz Khan, and Michael Ryoo. Self-supervised video transformer, 2021. 2, 3
- [30] Zed Sevcikova Sehyr, Naomi Caselli, Ariel M Cohen-Goldberg, and Karen Emmorey. The asl-lex 2.0 project: A database of lexical and phonological properties for 2,723 signs in american sign language. *The Journal of Deaf Studies* and Deaf Education, 26(2):263–277, 2021. 1, 3
- [31] Piyush Sharma, Nan Ding, Sebastian Goodman, and Radu Soricut. Conceptual captions: A cleaned, hypernymed, image alt-text dataset for automatic image captioning. In Proceedings of the 56th Annual Meeting of the Association for Computational Linguistics (Volume 1: Long Papers), pages 2556–2565, 2018. 3
- [32] Bowen Shi, Diane Brentari, Greg Shakhnarovich, and Karen Livescu. Open-domain sign language translation learned from online video. *arXiv preprint arXiv:2205.12870*, 2022. 2, 3
- [33] Bowen Shi, Diane Brentari, Gregory Shakhnarovich, and Karen Livescu. Ttic's wmt-slt 22 sign language translation system. In *Proceedings of the Seventh Conference on Machine Translation (WMT)*, pages 989–993, 2022. 1
- [34] Xinyu Sun, Peihao Chen, Liangwei Chen, Changhao Li, Thomas H Li, Mingkui Tan, and Chuang Gan. Masked motion encoding for self-supervised video representation learning. In *The IEEE/CVF Conference on Computer Vision and Pattern Recognition (CVPR)*, 2023. 2

- [35] Hao Tan, Jie Lei, Thomas Wolf, and Mohit Bansal. Vimpac: Video pre-training via masked token prediction and contrastive learning. arXiv preprint arXiv:2106.11250, 2021.
 2
- [36] Antti Tarvainen and Harri Valpola. Mean teachers are better role models: Weight-averaged consistency targets improve semi-supervised deep learning results. Advances in neural information processing systems, 30, 2017. 3
- [37] Federico Tavella, Viktor Schlegel, Marta Romeo, Aphrodite Galata, and Angelo Cangelosi. Wlasl-lex: a dataset for recognising phonological properties in american sign language. arXiv preprint arXiv:2203.06096, 2022. 3
- [38] Zhan Tong, Yibing Song, Jue Wang, and Limin Wang. Videomae: Masked autoencoders are data-efficient learners for self-supervised video pre-training. *arXiv preprint arXiv:2203.12602*, 2022. 2, 3, 7
- [39] Gül Varol, Liliane Momeni, Samuel Albanie, Triantafyllos Afouras, and Andrew Zisserman. Read and attend: Temporal localisation in sign language videos. In CVPR, 2021. 2, 4
- [40] Ashish Vaswani, Noam Shazeer, Niki Parmar, Jakob Uszkoreit, Llion Jones, Aidan N Gomez, Łukasz Kaiser, and Illia Polosukhin. Attention is all you need. *Advances in neural information processing systems*, 30, 2017. 2
- [41] Limin Wang, Bingkun Huang, Zhiyu Zhao, Zhan Tong, Yinan He, Yi Wang, Yali Wang, and Yu Qiao. Videomae v2: Scaling video masked autoencoders with dual masking, 2023. 2
- [42] Rui Wang, Dongdong Chen, Zuxuan Wu, Yinpeng Chen, Xiyang Dai, Mengchen Liu, Yu-Gang Jiang, Luowei Zhou, and Lu Yuan. Bevt: Bert pretraining of video transformers. In *CVPR*, 2022. 2, 3
- [43] Rui Wang, Dongdong Chen, Zuxuan Wu, Yinpeng Chen, Xiyang Dai, Mengchen Liu, Lu Yuan, and Yu-Gang Jiang. Masked video distillation: Rethinking masked feature modeling for self-supervised video representation learning. In *CVPR*, 2023. 2
- [44] Chen Wei, Haoqi Fan, Saining Xie, Chao-Yuan Wu, Alan Yuille, and Christoph Feichtenhofer. Masked feature prediction for self-supervised visual pre-training. In *Proceedings of* the IEEE/CVF Conference on Computer Vision and Pattern Recognition, pages 14668–14678, 2022. 2, 3
- [45] Saining Xie, Chen Sun, Jonathan Huang, Zhuowen Tu, and Kevin Murphy. Rethinking spatiotemporal feature learning: Speed-accuracy trade-offs in video classification. In Vittorio Ferrari, Martial Hebert, Cristian Sminchisescu, and Yair Weiss, editors, *Computer Vision – ECCV 2018*, pages 318– 335, Cham, 2018. Springer International Publishing. 2
- [46] Kayo Yin, Amit Moryossef, Julie Hochgesang, Yoav Goldberg, and Malihe Alikhani. Including signed languages in natural language processing. In Proceedings of the 59th Annual Meeting of the Association for Computational Linguistics and the 11th International Joint Conference on Natural Language Processing (Volume 1: Long Papers), pages 7347–7360, Online, Aug. 2021. Association for Computational Linguistics. 1
- [47] Ronglai Zuo, Fangyun Wei, and Brian Mak. Natural language-assisted sign language recognition. In *Proceedings*

of the IEEE/CVF Conference on Computer Vision and Pattern Recognition, pages 14890–14900, 2023. 2

Model	Pre-Training	Top 1 Acc.
I3D	Sup. Kinetics	32.48
VideoSwin [24]	Sup. Kinetics	44.58
I3D	Sup. BSL-1K	46.82
MViTv2	Sup. Kinetics	52.43
MViTv2	Two-Stage MaskFeat	52.83
SAM-SLR	Pose-based	58.73

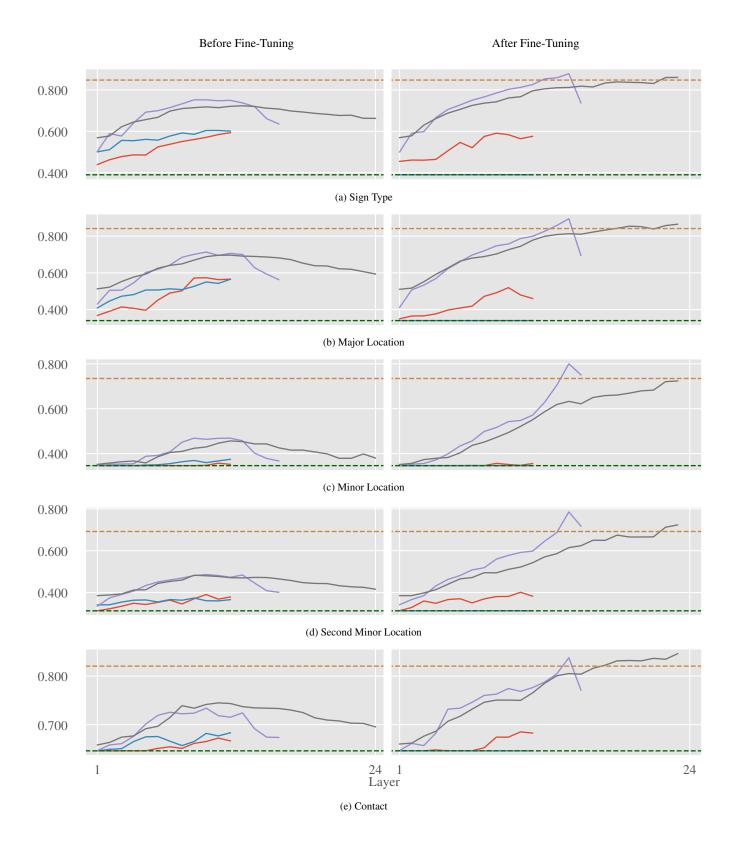
Table 4. Our model, MViTv2 pre-trained using two-stage MaskFeat, compared to supervised methods on the original WLASL2000 dataset.

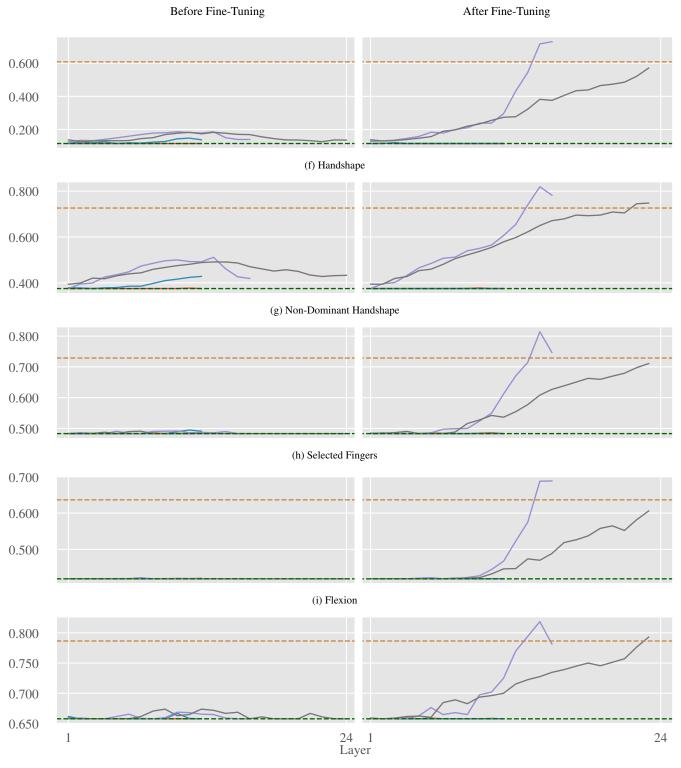
A. Results on Original WLASL2000

Though we emphasize the importance of gloss-based labels for WLASL2000, we include results on the original WLASL2000 labels to show that our results hold in that setting as well. Table 4 compares our models with results in the literature that (1) do not use additional signals during training and (2) use datasets that are publicly available. Additionally, we report results from training MViTv2 on Kinetics with supervision and then fine-tuned for WLASL2000. Our MViTv2 trained with MaskFeat outperforms all video models, second to SAM-SLR [15], which uses pose.

B. Linear Probing Graphs: Pre-Training vs. Fine-Tuning

Figure 5 contains all our figures for linear probing results before and after fine-tuning.







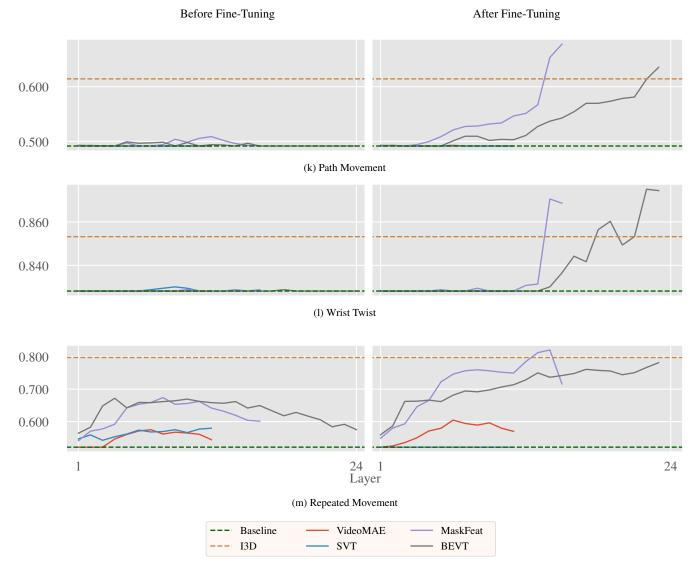


Figure 5. Comparison between pre-trained and fine-tuned models on all phonological features. Figures on the left are before fine-tuning and figures on the right are after fine-tuning.