Hawkeye: Change-targeted Testing for Android Apps based on Deep Reinforcement Learning

Chao Peng¹, Zhengwei Lv¹, Jiarong Fu¹, Jiayuan Liang¹, Zhao Zhang¹, Ajitha Rajan², Ping Yang¹

¹ByteDance, Beijing, China

²University of Edinburgh, Edinburgh, United Kingdom

Email: {{pengchao.x, lvzhengwei.m, fujiarong, liangjiayuan.522, zhangzhao.a, yangping.cser}@bytedance.com

arajan@ed.ac.uk

Abstract—Android Apps are frequently updated to keep up with changing user, hardware, and business demands. Ensuring the correctness of App updates through extensive testing is crucial to avoid potential bugs reaching the end user. Existing Android testing tools generate GUI events focussing on improving the test coverage of the entire App rather than prioritising updates and its impacted elements. Recent research has proposed changefocused testing but relies on random exploration to exercise the updates and impacted GUI elements that is ineffective and slow for large complex Apps with a huge input exploration space. We propose directed testing of App updates with HAWKEYE that is able to prioritise executing GUI actions associated with code changes based on deep reinforcement learning from historical exploration data. Our empirical evaluation compares HAWKEYE with state-of-the-art model-based and reinforcement learningbased testing tools FastBot2 and ARES using 10 popular opensource and 1 commercial App. We find that HAWKEYE is able to generate GUI event sequences targeting changed functions more reliably than FastBot2 and ARES for the open source Apps and the large commercial App. HAWKEYE achieves comparable performance on smaller open source Apps with a more tractable exploration space. The industrial deployment of HAWKEYE in the development pipeline also shows that HAWKEYE is ideal to perform smoke testing for merge requests of a complicated commercial App.

Index Terms—software testing, deep reinforcement learning, android, graphical user interface

I. INTRODUCTION

The rapid growth of mobile technology has led to an unprecedented increase in the development and usage of mobile Apps, particularly in the Android ecosystem. These Apps are frequently updated (typically weekly) to keep up with changing user, hardware and business demands. To ensure security and correctness, updates in Apps need to be tested thoroughly to ensure changes and existing functionality work as expected.

Traditional testing of Android Apps relies on human interaction with the Apps to identify unexpected behaviours which is a time-consuming and error-prone process. Several automated mobile App testing techniques have been proposed in the literature [1]–[10]. Majority of existing work focuses on testing only one version of a mobile App and are not applicable to App updates. There is work on regression test selection for App updates that chooses a subset of tests exercising the updates from an existing test suite [8], [11]– [15]. QADdroid [11] is the only tool in literature that considers

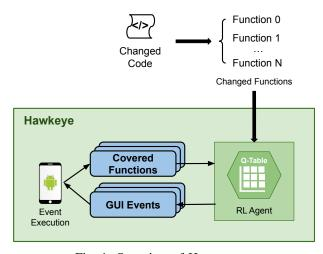


Fig. 1: Overview of HAWKEYE

changes and their impact at the GUI level when selecting regression tests. Regression test selection techniques, however, only select tests from an existing test suite; they do not generate new tests that exercise changes. To the best of our knowledge, CAT [16] is the only tool in the literature that generates GUI events to exercise changes. However, it relies on random GUI exploration before reaching the change-impacted GUI element. If the App under test is complex, the random execution can take hours, and as complexity increases, it may take an impractical amount of time before the target GUI element is reached, rendering it ineffective in real-world practice.

In this paper, we present HAWKEYE, a novel approach focusing on generating GUI events to quickly exercise App changes based on reinforcement learning. The overview of HAWKEYE is shown in Figure 1. HAWKEYE is triggered when a merge request is submitted. It first analyses the codebase and the code commit to identify changed functions and initiates a GUI exploration task to perform change-targeted testing. To quickly locate and exercise changed functions, a reinforcement learning model is loaded from the historical GUI exploration data to infer GUI events that are most likely to executed these functions. The task is terminated once all changed functions are covered or the execution times out. Additionally, HAWKEYE uses a client server implementation with the ability to test the same App on multiple devices simultaneously while sharing the deep reinforcement learning agent.

We assess the utility and efficacy of HAWKEYE for testing App updates using a dataset consisting of 10 open-source Android Apps from the F-Droid App market, along with a commercial enterprise collaboration App, Lark, developed by an industrial partner. We benchmark HAWKEYE's performance against two reinforcement learning-based GUI testing tools for Android, namely *ARES* [17] and *Fastbot2* [18].

Experimental results show that HAWKEYE can exercise changed functions more frequently and reliably than *Fastbot2* and *ARES* using fewer GUI events. We also find that for testing changes in the complex commercial App, HAWKEYE achieves better performance. 85% of the changed functions can be covered within the first 5 minutes of the 180-minute testing run. We find that HAWKEYE finds it easier to exercise functions that were seen more frequently during model training.

In summary, the main contributions in this paper are:

- A novel deep reinforcement learning-based GUI testing tool that prioritises GUI events related to changed functions.
- An optimised client-server implementation that allows testing on multiple devices while sharing the deep reinforcement learning agent.
- Empirical evaluation against state-of-the-art reinforcement learning tools using ten open-source and one commercial App.

II. BACKGROUND

Before we discuss our approach in detail, we briefly introduce basic concepts in Android App development and testing. We also provide background in reinforcement learning and how it can be used for test generation.

A. Android Apps

Android Apps are typically developed using Java or Kotlin, which are compiled into Java bytecode and then converted to Dalvik bytecode. To enhance performance, native code can also be incorporated. Android packaging tools such as Gradle build the Dalvik bytecode, native code (if available), and any data or resource files into an Android package (APK), which is an archive file with an .apk extension. The APK file is the sole requirement for installing the App on Android devices.

In order to construct the APK file, an Android project relies on these components:

- (i) source code files that contain the code for the App's classes and functions,
- (ii) layout-XML files that outline the graphical user interface layout for all activities, and
- (iii) the Android manifest, which is located in the App's root folder as AndroidManifest.xml and provides crucial details about the App, such as the package name (used to find the source code), component lists, required user permissions, utilized hardware and software features, and necessary API libraries.

B. Android GUI and Testing

The window displayed in the screen is referred to as an Activity, encompassing a range of GUI elements (also known as Views or Widgets) such as buttons and text fields. By incorporating suitable callbacks for each life-cycle stage (i.e., created, paused, resumed, and destroyed), developers can manage the behavior of individual Activities. These Activities must be initially specified in the *AndroidManifest.xml* file and are executed as Java classes within the source code directory.

GUI elements serve as the fundamental building blocks for user interaction, such as textboxes, buttons, and containers for other GUI elements. GUI elements play a crucial role in event handling, which may include button clicks, text editing, touch events, and more. To react to a specific event type, it needs to register a suitable event listener and implement the associated callback method (invoked by the Android Framework when the GUI element is activated through user interaction). For instance, to enable a button to respond to a click event, it must register the View.onClickListener event listener and implement the relevant onClick() callback method. Upon detecting a button click event, the Android framework will call the onClick() method for that specific GUI element.

An event sequence refers to an organized series of input events. In this paper, the term state denotes the GUI state, which encompasses the current screen's GUI information and all its elements. Since Android Apps are eventdriven, inputs typically take the form of events. Manually writing or recording input events can be laborious and timeintensive [19]. Consequently, automated input event generation for testing Android Apps has become a thriving research area. The following section provides an overview of existing research in Android testing.

C. Reinforcement Learning

Reinforcement Learning (RL) is a sub-domain of machine learning that focuses on training agents to make intelligent decisions by interacting with an environment. In RL, an agent learns to select actions within a given context to maximize a cumulative reward signal. The underlying idea is that the agent learns an optimal policy through trial-and-error, wherein it continuously updates its knowledge based on the observations and feedback obtained from the environment. The agent's learning process is driven by balancing the exploration of the environment and the exploitation of the acquired knowledge. Reinforcement learning has exhibited impressive results in a wide variety of domains, ranging from robotics and gameplaying to recommendation systems and self-driving cars. In the context of automated Android App testing, reinforcement learning can be leveraged as a means to efficiently explore the state-space of an application by formulating it as a decisionmaking problem.

III. RELATED WORK

In this Section, we provide an overview of current research on Android GUI test generation, which is divided into random, model-driven and learning-based testing approaches. Additionally, we discuss related studies that focus on choosing regression tests or generating new tests based on App updates..

A. Random Android GUI Testing

Android Monkey [20] is a well-known and state-of-thepractice random testing tool that analyses the GUI and arbitrarily selects events to be executed in the current state until the number of executed events surpasses the user-defined limit. DynoDroid [21] employs heuristics for input event selection instead of complete randomness. However, DynoDroid has not been updated for several years and only supports Android version 2.3.5 (with Android 13 being the latest version). Wetzlmaier et al. [22] enhance existing test inputs by incorporating random test inputs, providing users with more control than Monkey. None of the current random testing tools concentrate on App updates.

B. Model-based Android Testing

DroidBot [23] and DroidMate [2], [24] emphasise generating test inputs based on GUI models. DroidMate directs test input generation in real-time using the GUI model. DroidBot consults the GUI model of the target App, calculates, and performs possible events within this model. DroidBot also offers a user-friendly interface for App exploration.

In contrast to static GUI model-based test generation, Ape [25] dynamically optimises the GUI model by taking advantage of runtime information during testing. Ape employs a decision tree-based representation while exploring the App and continuously refines the GUI model, aiming to maintain an optimal balance between model size and model accuracy.

C. Machine Learning-based Android Testing

Machine learning techniques have been extensively applied in testing Android applications. Some methods [26], [27] use supervised learning to generate test inputs that achieve high coverage. Borges et al. [26] suggest a straightforward yet effective approach that can guide test generation towards UI elements with the highest likelihood of being reactive. Humanoid [27] utilizes a deep neural network to learn about users' interactions with the Apps being tested, enabling it to prioritise user-preferred inputs for new UIs

In addition, many researchers have tried to adopt reinforcement learning in automatic test input generation. Qtesting [28] is a Q-learning based approach for automated testing. Q-testing leverages Q-table as a lightweight model while exploring unfamiliar functionalities with a curiositydriven strategy. ARES [17] and ATAC [29] are both testing tools that utilise deep reinforcement learning algorithms. ARES employs algorithms such as DDPG, SAC and TD3 as agents to learning both the state similarity and action-value functions, while ATAC leverages the Advantage Actor-Critic algorithm to generate test cases for Android GUI testing. DeepGUI [30] is a Deep Q-Network-based testing tool. It can generate diverse test cases by exploring the application under test using trial-and-error, with the aim of achieving code coverage and revealing failures and crashes. All three tools — ARES, ATAC and DeepGUI — do not consider changes in Android Apps which is the focus of our approach. We compare performance against ARES in Section VI. We were unable to evaluate against ATAC as it is not publicly available. We attempted to use DeepGUI in our experiments but the test generation was extremely time consuming making it impractical to use.

D. Regression Test Selection and Generation

Numerous studies have investigated the selection of regression tests based on App updates and their effects. However, HAWKEYE's focus is different - it aims at *generating inputs* to exercise changed functions unlike existing regression test selection contributions that focus on test selection.

Redroid [13], [15] and ReTestDroid [12] are regression test selection techniques that compare Java source files from the original and updated App versions to identify changes and calculate change impact at the source code level. The tools select regression tests that exercise change-impacted code. ReTestDroid handles more Java features than Redroid, such as fragments, native code, and asynchronous tasks. Both tools perform change impact analysis at the source code level, not considering GUI elements, and are used for test selection rather than generation.

QADroid [11] and ATOM [14] also carry out test selection for regression versions of Apps. QADroid analyses the impact of App updates on code and GUI elements. QADroid constructs call graphs based on FlowDroid [31] and links events to function calls using event-function bindings defined in the source code. QADroid does not support change impact analysis for dynamic GUI elements, as it does not support Java reflection. ATOM [14] creates an event-flow graph for each App version, with nodes representing activities and edges representing events that trigger activity transitions. It then computes a delta graph using event-flow graphs of the updated and original App versions. Only events present in the delta graph are chosen for regression test selection.

CAT [16] conducts change impact analysis at both the source code and GUI levels, and prioritises change-related GUI events. However, CAT does not provide a way to localise these GUI events and relies on purely random GUI exploration before these events are available on the screen. More importantly, the static analysis on the source code is not applicable to large Apps. CAT is not applicable to large industrial Apps that we used in our initial experiment on a devbox with 128 GB memory. As a result, we do not use this tool in our evaluation.

ATUA [32] is a state-of-the-art update-driven App testing tool that achieves high coverage of the updated code with a minimal number of test inputs. It employs a model-based approach that combines static and dynamic program analysis to select test inputs that exercise the updated methods. Similar to CAT, the static analysis phase employed by ATUA to perform change impact analysis and widget transition graph construction fail on Apps larger than 20 MB and we have to exclude this tool in our evaluation.

IV. OUR APPROACH

In this section, we present HAWKEYE based on deep reinforcement learning model to guide change-targeted GUI exploration. The workflow of HAWKEYE is illustrated in Figure 2. The input to HAWKEYE is the list of changed functions and the instrumented App with real-time function 1 coverage monitoring and the output is GUI event sequences 2 to be executed. 3

HAWKEYE includes two major phases for each testing run. 4 The first phase (with Prefix A in Figure 2) does setup *before* 5 testing: 6

- A1. The list of changed functions (target functions) is gener-⁷ ated by analyzing the merge request from the codebase. ⁸ The user can also provide this list of target functions ⁹ manually in the tool configuration file. ¹⁰
- A2. HAWKEYE instruments the App on the source code level ¹¹ to enable the compiled APK file capable of recording and reporting real-time function coverage. The coverage information is used to train the reinforcement learning model and determine whether any of target functions is covered.
- A3. The instrumented App is installed on multiple devices to perform GUI exploration. During testing, the device continuously sends GUI info to HAWKEYE and execute selected GUI events chosen by HAWKEYE.
- A4. The list of target functions is sent to the decision engine to infer GUI events to be executed.

The second phase (with prefix B) performs guided GUI exploration.

- B1. HAWKEYE dumps the current GUI screen from the App under test (AUT). HAWKEYE communicates with the device via the Android Debug Bridge to query GUI info and gather executable GUI events available on the current screen.
- B2. HAWKEYE selects a GUI event with the most likelihood to exercise one of the target functions.
- B3. The selected GUI event is executed on the device and the GUI state change is sent to the decision engine to update models (B4).

These steps ("B1"-"B4") is executed in a loop until the threshold of number of GUI events is reached or the time budget is used up.

In the rest of this section, we discuss each step in detail.

A. Input Preprocessing

Mapping between GUI actions and source code functions is essential to train the deep reinforcement learning model. We obtain this mapping by instrumenting the Apps to monitor functions executed. We build the instrumentation tool as a Gradle plugin based on ASM¹, a Java bytecode manipulation and analysis framework. Gradle is the default build automation tool used by the official Android development environment, Android Studio. As a gradle plugin, code instrumentation can

1https://asm.ow2.io/

be integrated into existing Android projects seamlessly by only adding the name of the tool to the plugin list of the project configuration file.

```
Listing 1: Example Instrumented Methods
```

```
void foo() {
    // function ID = 1;
    Hawkeye.logMethod(1);
    ...
}
void bar() {
    // function ID = 2;
    Hawkeye.logMethod(2);
    ...
}
```

As shown in Listing 1, the code instrumentation inserts a function call to logMethod to the beginning of all methods. The implementation of this function is sending a socket message to HAWKEYE with the method ID. After code instrumentation, the mapping between function signature and function ID is stored in the database for HAWKEYE to query. As a result, during testing, after each GUI event is exercised, HAWKEYE is aware of the functions that get triggered.

B. RL-based Guided GUI Exploration

We train a deep reinforcement learning model to select the GUI event with the most likelihood to reach target changed functions. The overall architecture of the deep RL model is shown in Figure 3. It consists of two modules, *DRL Service* (the server) and *GUI Interaction Layer* (the client) that are are described below.

a) DRL Service: The DRL service is responsible for model training and Q value calculation. It comprises the following components:

- **Shared Memory** transfers the training data to the replay buffer of the model trainer.
- Shared Storage stores shared variables across processes.
- **Trainer** trains the deep reinforcement learning model. It stores the training data using the replay buffer and continuously samples the training data to train the model. After each training, it saves model parameters to the shared storage and the database.
- Worker provides two types of interfaces, Add Training Data and Get Q value to the GUI interaction layer. The model represents the up-to-date trained model fetched periodically from the shared memory and the encoder translates the raw GUI information to vectors that is digestible by the model. When Add training data is called, the worker stores encoded GUI action and functions to the shared memory and when Get Q value is called, the worker gives the encoded GUI information to the model and gets inferred GUI action to be performed.

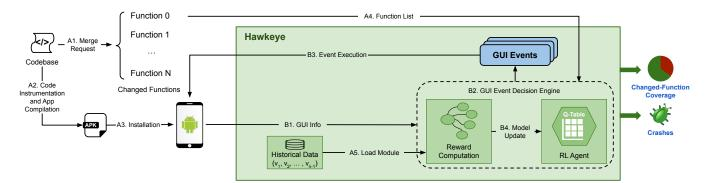


Fig. 2: HAWKEYE Workflow

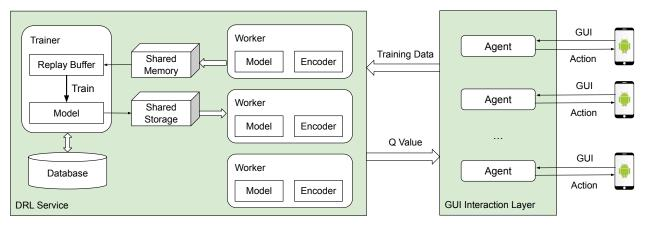


Fig. 3: Deep Reinforcement Learning Workflow

b) GUI Interaction Layer: The GUI interaction layer is responsible for device interactions and supports multiple device training and testing. For each available device, the GUI interaction layer instantiates a corresponding agent to communicate with it using the Android Debugging Bridget that provides capabilities including GUI screen query and event execution. The GUI screen is represented in an XML format where each node stands for a GUI element with its class (type of the widget), resource ID (identifier of the GUI element), text, position, etc.

The agent continuously queries the device screen to get available GUI elements and sends this GUI information to the encoder. When a decision is made by the deep reinforcement learning service, it gets and executes the best GUI event with the highest Q value.

1) Model Training: The training phase adopts a centralized training and distributed execution architecture, with each device corresponding to a Worker and multiple Workers corresponding to a Trainer. The specific process is as follows:

i. Each device installs the App under test, randomly selects a function as the target function, continuously obtains the current screen's GUI information and the list of functions covered by the previous action, and sends them to the corresponding Worker. The Worker parses the available action list from the current screen and selects the action generation method using the ϵ -greedy method. With a probability of ϵ , a random action is selected and returned to the client for execution. With a probability of $1 - \epsilon$, the local model is called to obtain the Q value of each action, and the action with the highest Q value is returned to the client for execution.

ii. As the Worker continuously receives states and selects actions, it stores the test sequence information in the Shared Memory. The stored content is

$$< s_0, a_0, F_0, s_1, a_1, F_1, \dots, s_t, a_t, F_t, s_{t+1} >$$

with a maximum sequence length of N, where s_t is the current state's GUI information, including the current screen's activity and XML; a_t is the action executed on the current screen, F_t is the list of functions that can be covered after executing a_t in s_t , and s_{t+1} is the next screen after executing a_t in s_t .

iii. The Trainer monitors and reads the sequences in the Shared Memory in real-time and generates training data stored in the Replay Buffer. The training data takes the form,

$$(g_t, s_t, a_t, r_t, s_{t+1}, d_t)$$

where g_t is a specific function that is the directed target, r_t is the reward value, and d_t is the termination flag. The

training data is generated using the stored sequence by traversing the entire sequence. For each (s_t, a_t) pair in the sequence, the following steps are repeated K times, 1. Randomly select a function from the list of all functions covered as the target (after executing the action) represented as

$$g_{t,i} \in F_t \cup F_{t+1} \cup \ldots \cup F_N$$

- 2. Calculate the reward based on the selected target:
- The executed Action triggers the target Function, $r_t = 1$, $d_t = 1$
- The executed Action does not cause a change in the screen, $r_t = -0.001$, $d_t = 0$
- The target Function can be triggered within n steps after executing the Action, $r_t = 0.01 * \gamma^n$, $d_t = 0$
- Others, $r_t = -0.0001$, $d_t = 0$

where γ is the discount factor.

iv. The Trainer continuously extracts training data from the Replay Buffer and updates the model parameters

$$r_t + \gamma(1 - d_t)Q'(s_{t+1}, argmax_aQ(s_{t+1}, a, g_t; \theta), g_t; \theta')$$
$$\rightarrow Q(s_t, a_t, g_t; \theta)$$

where Q' is the target network, its parameters are θ' , and the parameters are periodically copied from the prediction network.

v. During the training process, the model is saved to the cloud and Shared Storage simultaneously. The Worker regularly obtains the latest model from Shared Storage and replaces the local model.

The deep reinforcement learning model structure is shown in Figure 4.

2) Guided GUI Exploration: At the beginning of the GUI exploration, the Worker loads the optimal model from the storage and assigns target functions to each available device. The client sends the target function and the current GUI information to the Worker according to its target function. The Worker parses all the available actions in the current state. The Worker inputs this information into the local model, obtains the Q value for each action, and selects the action with the highest Q value to return to the client for execution. This continues until the target function is covered or the maximum number of directed steps is reached. It then proceeds to the next selected function.

C. Implementation

HAWKEYE is designed as a comprehensive automated testing framework for Android, comprising code instrumentation, client and server modules. The code instrumentation tool is developed using Java based on the ASM framework to insert function coverage loggers and send socket messages of real time incremental function coverage to the client. A Gradle plugin is developed using Groovy to perform code instrumentation automatically in existing Android projects. The client module is written in Java and leverages the GUI tree retrieving and action execution features of Fastbot2 [18] to interact with the App being tested. The server module, developed in GoLang, facilitates event selection and enables multi-device collaboration (which permits numerous clients to simultaneously test the same App on multiple devices while sharing the same deep reinforcement learning agent). The server provides APIs to receive GUI trees and returns events for execution by the clients.

V. EXPERIMENT

In this section, we evaluate the feasibility and effectiveness of HAWKEYE in generating GUI actions that exercise changed functions. We use 10 open source Android Apps from the F-Droid App market and 1 commercial Apps from our industry collaborator. A description of the Apps used is provided below, *Open source* - We use 10 Android applications from the F-Droid App market ² that has a catalogue of free and open source Android applications. We selected top rated Apps in F-Droid with a well documented commit history across multiple versions. Table I lists the names and versions for the Android Apps used in our experiment. For each open source App, we selected five commits after the base version that resulted in updates on a Java or Kotlin method of the Apps.

Commercial - We use a popular enterprise collaboration software, Lark, developed by our industrial collaborator (#11 in bold in Table I). The code instrumentation and APK building is done by their developers. We compare with state-of-the-art (SOTA) Android GUI testing tools, *ARES* [17] and a commercial company in-house tool, *Fastbot2*.

TABLE I: Subject Apps: 10 open source Apps and 1 commercial App (listed at #11)

#	App Name	Base Version	APK Size
1	Amaze File Manager	3.8.1	15.43 MB
2	Diary	1.77	0.58 MB
3	OpenTasks	1.2.3	0.30 MB
4	Simple Draw	6.8.0	5.56 MB
5	Simple File Manager	6.14.0	3.73 MB
6	WiFiAnalyzer	3.0.1	3.48 MB
7	Hibi	1.3.1	11.98 MB
8	Suntimes	0.14.12	40.12 MB
9	Nani	0.3.0	8.20 MB
10	Currency	1.31	4.43 MB
11	Lark	5.15.1	183.7 MB

We investigate the following research questions:

Q1. HAWKEYE versus *Fastbot2* **exploration:** *Is* HAWKEYE *able to exercise the selected target functions better than Fastbot2's approach that randomly explores functions in the source code?*

To answer this question, we first randomly selected 50 functions within each open source App as our target functions. Then, we used the HAWKEYE and the *Fastbot2* approach to each generate 1000 events to exercise the App Under Test (AUT). After each test, we recorded the number of target functions covered by the events and compared the result between HAWKEYE and *Fastbot2*.

²https://f-droid.org/

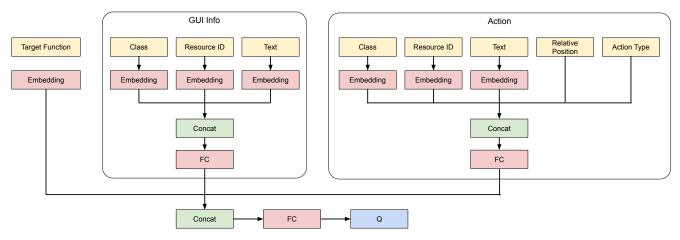


Fig. 4: Deep Reinforcement Learning Model Structure

Q2. Efficiency in testing commit associated changes: Is

HAWKEYE more effective in exercising changed functions associated with commits in open source Apps when compared to state-of-the-art tool ARES and baseline method, Fastbot2?

For each commit, we manually identified changed functions associated with it. We then ran HAWKEYE, *ARES*, and *Fastbot2* to generate 1000 events each to exercise the AUT. The number of events required by each approach to exercise the changed functions associated with the commit were recorded. The approach that required the lowest number of events to exercise all the changed functions was deemed the most effective for that particular commit. In case any of the tools failed to exercise all the changed functions within 1000 events, the result was recorded as 1000.

- **Q3. Testing effectiveness on commercial Apps:** *Is* HAWK-EYE *better than Fastbot2 in exercising changed functions within the commercial App, Lark?* For this question, we use developer identified changed functions for updates in Lark. As the commercial App is large and complex, we set 200 GUI events as the maximum number of attempts for each changed function and report whether these functions are covered by HAWKEYE. We then execute HAWKEYE and *Fastbot2* to assess number of events required to execute all changed functions.
- Q4. When is HAWKEYE effective: What factors impact the effectiveness of HAWKEYE in exercising changed functions? We conduct a study using the commercial App, Lark, to better understand the reasons for HAWKEYE being effective at exercising some changed functions but not others. We randomly select 100 listener functions (callback functions that are directly bound to GUI events, such as onClickListener) and check whether HAWKEYE is able to exercise them within 200 GUI events for each function. In contrast to the random selection, we also sample functions according to their heat – defined as the triggered frequency during training. We report the success

rate of exercising heat-based sampled functions within the same 200-events budget as used with the random selection.

Selected Tools. We select test input generation tool, *ARES* for comparison in research question 2 since it is the SOTA reinforcement learning-based GUI testing tool. We attempted to use *ARES* for comparison over the commercial App in research question 3 but found that the time needed to generate events over the commercial App was immeasurably long and the tool timed out after generating very few events. *Fastbot2* is a reusable automated model-based Android GUI testing tool that leverages probabilistic model and reinforcement learning to utilise prior exploration data and prioritise new GUI states that was not covered by previous testing runs. *Fastbot2* as it is the in-house testing tool used by the Lark developer team.

As mentioned in Section III-D, it is not possible to make a comparison with CAT and ATUA with equivalent testing capabilities for change-focused testing, since the static analysis module they depend on is unable to handle large applications, even when utilising a devbox with 128 GB of RAM.

Experiment Platform. We conducted our experiment on multiple Samsumg Galaxy S10 devices running Android 11 systems. HAWKEYE and *Fastbot2* were run on the mobile devices, while ARES was run on a MacBook Pro equipped with a 2.6GHz Intel Core i7 Processor.

VI. RESULTS

We present results from our experiment in the context of the research questions in Section V.

A. HAWKEYE versus Fastbot2 Exploration

For the first research question, we assess if randomly selected 50 target functions in each of the open source Apps can be exercised better by HAWKEYE than *Fastbot2*. Function coverage over the 50 target functions is reported for both tools over each App in Table II in the columns. The final column in Table II shows the number of target functions covered by both HAWKEYE and *Fastbot2*. On average, across the Apps,

we find HAWKEYE outperformed Fastbot2 in terms of target function coverage. Specifically, HAWKEYE covered an average of 45 out of 50 target functions, whereas Fastbot2 covered only 39. Furthermore, HAWKEYE achieved a higher function coverage for six out of the ten open source Apps than *Fastbot2*. HAWKEYE and *Fastbot2* both achieved a 100% coverage on the WiFi Analyzer App. This is because the target functions for this App happened to be easily accessible through only a few actions on the MainActivity.

Although *Fastbot2* performed comparably to HAWKEYE in many of the applications, significant performance differences were observed on Currency, Hibi, Suntimes where HAWKEYE exercised 12–22 functions more on each of these Apps. By manual inspection, we found that this is because the target functions of these Apps require more steps on average to exercise. The results indicate that HAWKEYE is more effective in generating events that exercise a broader range of target functions in the AUT.

Furthermore, it is worth noting that the intersection column in Table II indicates a large overlap between the covered functions of HAWKEYE and *Fastbot2*. This observation suggests that HAWKEYE has the capability to exercise additional functions in the AUTs, thereby enabling more comprehensive testing of the applications.

TABLE I	I: Target	Functions	Coverage
---------	-----------	-----------	----------

App Name	Fastbot2	HAWKEYE	Intersection	
Amaze File Manager	37	33	31	
Currency	32	45	32	
Diary	40	43	39	
Hibi	17	39	16	
Nani	49	50	49	
OpenTasks	50	39	39	
Simple Draw	28	27	22	
Simple File Manager	39	49	39	
Suntimes	25	37	22	
WiFi Analyzer	50	50	50	
Avg.	36.7	41.2	N/A	

B. Efficiency in Testing Commit-associated Changes

Table III shows commits for each open source App by HAWKEYE, Fastbot2 and ARES. We use five recent subsequent commits of base version with code changes submitted for each App. The second column shows the number of changed functions for each commit. There are 6.8 functions updated by a commit on average. We recorded the number of GUI events required for each approach to exercise the changed functions associated with the commit. We used 1000 events as the stopping criterion for the tools. The cells in Table III that have 1000 indicate the corresponding tool failed to exercise the changed functions for that commit. Numbers less than 1000 are considered a success for the tool, with lower number of events indicating the tool is more efficient in reaching and exercising the changes. On each commit, the winning tool is emphasized in bold as the one with the lowest number of events.

It is clear from Table III, that all three tools fail to exercise changes on a majority of the commits examined. Our manual

App	#Changed	Commit	Fastbot2	HAWKEYE	ARES
Index	Functions				
	1	6d6a192	1000	1000	1000
	1	92256a7	1000	54	6
1	6	27d1e2b	1000	1000	1000
	3	67d6712	1000	1000	1000
	33	538fd8a	1000	1000	1000
	3	c4aabf2	309	399	115
2	1	54c1335	354	487	873
2	1	7c51891	55	4	21
	1	2070eb0	305	5 81	6
	1	f66a966 f53cddd	71 1000	1000	197 633
	1	155cddd 1a1669f	1000	1000	033 109
3	1	f175a71	1000	773	109
3	2	700a773	1000	701	20
	4	47d6676	1000	1000	1000
	2	fd7bca5	630	9	754
	2	621d932	1000	1000	1000
4	6	621d932 c660f5d	1000	1000	1000
4	6	4e2e9f7	1000	1000	1000
	3	c1c9be2	1000	1000	1000
	2	ea56927	1000	1000	1000
	4	440df4e	1000	1000	1000
5	3	0488984	40	27	3
5	2	ce18931	1000	1000	1000
	1	0b5d6ae	1000	1000	183
	22	b8c4544	1000	1000	1000
	1	e750aca	3	1000	5
6	51	8ddf52d	1000	1000	1000
0	1	d7f08ff	1000	1000	1000
	5	238fae0	1000	1000	1000
	53	2c4dccd	1000	1000	1000
7	2	294609c	1000	1000	1000
	1	944848a	1000	1000	1000
	2	b7f113b	240	4	25
	4	1456648	850	1000	1000
	1	69ccd65	462	524	1000
	4	4dfa28c	1000	1000	1000
8	11	69db31a	1000	1000	1000
	2	2f0e4a3	165	133	6
	2	ab47bca	1000	1000	1000
	3	f833032	1000	1000	1000
	1	95d6d30	2	3	563
9	5	3b27600	1000	1000	1000
	27	ad10290	1000	1000	1000
	12	cbdf999	1000	1000	1000
	30	3ba6c7c	1000	1000	1000
	5	7156da1	488	20	1000
10	1	966b094	52	196	40
	1	81e79d8	382	1000	277
	3	dc3bf39	22	3	2
Avg.	6.8		261	191	202
Success Rate			34%	36%	38%

TABLE III: Changed Function Coverage on Open-source Apps.

analysis revealed that this is largely due to a significant portion (18%) of the updated methods being callable only under specific Android or database versions, making them inaccessible when the Android or database version of the AUT does not match. Also, in four of the Suntimes's commits, exercising the target functions requires adding App widget on the home screen, which is very unlikely to happen because all the tools tends to relaunch the App when the it accidentally exits the App screen. Currency is the only App where all 5 commits were successfully exercised by all three tools. This is because the number of updated functions associated with the commits for Currency are small and not version specific, i.e., the functions are not only accessible on devices with specific Android or database versions. Furthermore, these functions require a small number of steps to exercise.

Success rates for the tools (last row of Table III), measured as the fraction of commits that needed less than 1000 events, are comparable. In terms of the average number of events needed for each tool to successfully exercise the commits (second to last row of Table III), HAWKEYE required the fewest events on average – 191 events – to exercise the updated methods of a commit, while *ARES* required 202 events and *Fastbot2* required 261 events.

C. Testing Effectiveness on Commercial App

Table IV shows twelve commits for the Lark App, the number of changed functions identified by the developers for each commit, and the function coverage achieved by HAWKEYE and the baseline Fastbot2. The commits were selected from merge requests that happened during a one week time period and provided by Lark developers. Across the 12 commits, Fastbot2 performs poorly, achieving less than 10% coverage on 11 out of the 12 commits. HAWKEYE performs considerably better than *fastbot2* on 8 of the 12 commits with improvements in the range of 1.3 - 90.9%. Fastbot2 performs better than HAWKEYE on 2 out of the 12 commits. Function coverage with HAWKEYE is 5% or less for half the commits. This is primarily because of the stopping condition we imposed of 200 events per changed function. We imposed this condition so we obtain results within a reasonable time. For a commercial App the size of Lark, 200 events is quite small and thus the low coverage observed. Despite the low function coverage observed with this stopping condition on Lark, HAWKEYE stands out as the most promising tool that can scale to the complexity of a commercial App while being partially successful in exercising updates. We are confident that the coverage will improve if this limit is lifted. We acknowledge this is a first step in testing commit associated changed functions for commercial Apps with more advances needed in tuning the reinforcement learning technique to better exercise the changes. Nevertheless, HAWKEYE's performance is considerably better than the inhouse company tool, *Fastbot2* and it was very well received by the developers who found it saved them time and effectively exercised some changes.

D. Case Study of the Effectiveness of HAWKEYE

1) Listener Function Coverage: We randomly selected 100 listener functions from Lark as target functions and set the maximum number of GUI events for each function as 200 and repeat this experiment 13 times.

HAWKEYE is able to cover, on average, 52 out of 100 functions, with an average of 42 GUI events. Across all the 13 testing runs, HAWKEYE covers 89 out the 100 functions. It is worth noting that, HAWKEYE is able to cover 44 functions

Commit	# Changed	Fastbot2		HawkEye	
ID	Functions	#	Coverage	#	Coverage
		Covered	(%)	Covered	(%)
1	11	0	0.0%	10	90.9%
2	8	4	50.0%	2	25.0%
3	68	0	0.0%	34	50.0%
4	14	1	7.1%	0	0.0%
5	393	0	0.0%	5	1.3%
6	138	0	0.0%	17	12.3%
7	209	0	0.0%	15	7.2%
8	216	0	0.0%	0	0.0%
9	36	0	0.0%	0	0.0%
10	59	0	0.0%	10	16.9%
11	40	0	0.0%	14	35.0%
12	133	2	1.5%	7	5.3%

TABLE IV: Changed Function Coverage on Lark

very quickly within the first 5 minutes. HOWEVE, HAWKEYE exhausted the entire 3-hour budget to cover the rest of the functions. As with research question 3, we believe that function coverage will improve if HAWKEYE uses more than 200 GUI events for each function given the complexity and size of Lark.

2) Function Coverage based on Heat: As shown in Table V, after 10 hours of model training based on random exploration, 196 functions are exercised more than 300 times, 192 functions are exercised between 100 and 300 times, 159 functions are exercised between 50 and 100 times, 260 functions are exercised between 20 and 50 times, 208 functions are exercised between 10 and 20 times and 558 functions are exercised less than 10 times.

As might be expected, We find that the function coverage achieved by HAWKEYE is correlated to the function heat more frequently explored (more than 300 times) functions by the training model are covered more easily by HAWKEYE's tests. On the other hand, HAWKEYE struggles to cover functions that were seen by the training model less than 50 times. The correlation with exploration frequency is not unexpected and we will aim to improve model training by visiting a larger set of functions more frequently in the future. Our current training was limited by resource availability and we believe this issue could be resolved by increasing the number of devices used for training to cover more GUI states and functions.

VII. THREATS TO VALIDITY

A potential threat to internal validity is bugs in HAWKEYE's implementation. To mitigate this threat, we conducted careful code reviews and extensive testing. When used on the commercial App, the developers at the commercial site conducted several rounds of manual inspection to mitigate the risk of manual mistakes or omissions in the tool.

A potential threat to the external validity is related to the fact that the set of Android Apps we have considered in this study may not be an accurate representation of a potential App under test. We attempt to reduce the selection bias by using a dataset of 10 open source Apps from different categories

Function Heat Range	>=300	100-300	50-100	20-50	10-20	<10
Number of Functions	196	192	159	260	208	558
Success Rate >30%	76.5% (150/196)	29.2% (56/192)	11.9% (19/159)	-	-	-

TABLE V: Case Study on Lark

with a variety of Android features, and one large, complex commercial App.

A threat to construct validity is caused by restricting the number of GUI events generated by the tools – HAWKEYE, *Fastbot2, ARES* – to 1000 events for open source Apps and 200 for the commercial App. Restriction to 1000 input events is inspired from related work in GUI testing [2], [23] that used this in their default settings.

A final threat to validity is the limited number of tools used in comparison. As discussed in Section III-D, we cannot compare with CAT and ATUA with similar capabilities to test changes as the static analysis module they rely on fail on large Apps even using a devbox with 128 GB RAM. We used *Fastbot2* and *ARES* for comparison as they are the SOTA RL-based GUI testing tools that we are aware of. *Fastbot2* is an industry developed GUI testing tool unlike *ARES*, so the comparison tools do have some diversity in that regard.

VIII. CONCLUSION

In this paper, we introduced HAWKEYE, specifically designed for generating GUI test inputs aimed at changed functions from Android App updates. HAWKEYE uses deep reinforcement learning to learn the mapping between GUI events and functions to produce GUI event sequences to interact with these targeted changed functions. We conducted an empirical evaluation of the performance of HAWKEYE by comparing it with *ARES* and *Fastbot2* across 10 open-source Android Apps and 1 large commercial App. Our evaluation yielded the following observations.

- 1) HAWKEYE can execute changed functions more frequently than RL testing tools, *Fastbot2* and *ARES*, while using fewer GUI events.
- 2) For a complex commercial App, Lark, HAWKEYE exhibits better performance than *Fastbot2* in covering listener functions. HAWKEYE covers 85% of Lark's randomly selected listener functions within the first 180 minutes of a testing run.
- 3) HAWKEYE is effective at exercising functions that were commonly observed during model training.

References

- [1] S. R. Choudhary, A. Gorla, and A. Orso, "Automated test input generation for android: Are we there yet?" in 2015 30th IEEE/ACM International Conference on Automated Software Engineering (ASE). IEEE, 2015, pp. 429–440.
- [2] N. P. Borges, J. Hotzkow, and A. Zeller, "Droidmate-2: a platform for android test generation," in 2018 33rd IEEE/ACM International Conference on Automated Software Engineering (ASE). IEEE, 2018, pp. 916–919.
- [3] T. Su, G. Meng, Y. Chen, K. Wu, W. Yang, Y. Yao, G. Pu, Y. Liu, and Z. Su, "Guided, stochastic model-based gui testing of android apps," in *Proceedings of the 2017 11th Joint Meeting on Foundations of Software Engineering*, 2017, pp. 245–256.
- [4] Y.-M. Baek and D.-H. Bae, "Automated model-based android gui testing using multi-level gui comparison criteria," in *Proceedings of* the 31st IEEE/ACM International Conference on Automated Software Engineering, 2016, pp. 238–249.
- [5] T. Takala, M. Katara, and J. Harty, "Experiences of system-level modelbased gui testing of an android application," in 2011 Fourth IEEE International Conference on Software Testing, Verification and Validation. IEEE, 2011, pp. 377–386.
- [6] T. Su, "Fsmdroid: guided gui testing of android apps," in 2016 IEEE/ACM 38th International Conference on Software Engineering Companion (ICSE-C). IEEE, 2016, pp. 689–691.
- [7] O. Riganelli, S. P. Mottadelli, C. Rota, D. Micucci, and L. Mariani, "Data loss detector: automatically revealing data loss bugs in android apps," in *Proceedings of the 29th ACM SIGSOFT International Symposium on Software Testing and Analysis*, 2020, pp. 141–152.
- [8] W. Choi, K. Sen, G. Necul, and W. Wang, "Detreduce: minimizing android gui test suites for regression testing," in 2018 IEEE/ACM 40th International Conference on Software Engineering (ICSE). IEEE, 2018, pp. 445–455.
- [9] N. Mirzaei, J. Garcia, H. Bagheri, A. Sadeghi, and S. Malek, "Reducing combinatorics in gui testing of android applications," in 2016 IEEE/ACM 38th International Conference on Software Engineering (ICSE). IEEE, 2016, pp. 559–570.
- [10] W. Song, X. Qian, and J. Huang, "Ehbdroid: Beyond gui testing for android applications," in 2017 32nd IEEE/ACM International Conference on Automated Software Engineering (ASE). IEEE, 2017, pp. 27–37.
- [11] A. Sharma and R. Nasre, "Qadroid: regression event selection for android applications," in *Proceedings of the 28th ACM SIGSOFT International Symposium on Software Testing and Analysis*, 2019, pp. 66–77.
- [12] B. Jiang, Y. Wu, Y. Zhang, Z. Zhang, and W.-K. Chan, "Retestdroid: towards safer regression test selection for android application," in 2018 IEEE 42nd annual computer software and applications conference (COMPSAC), vol. 1. IEEE, 2018, pp. 235–244.
- [13] Q. C. D. Do, G. Yang, M. Che, D. Hui, and J. Ridgeway, "Redroid: A regression test selection approach for android applications." in *SEKE*, 2016, pp. 486–491.
- [14] X. Li, N. Chang, Y. Wang, H. Huang, Y. Pei, L. Wang, and X. Li, "Atom: Automatic maintenance of gui test scripts for evolving mobile applications," in 2017 IEEE International Conference on Software Testing, Verification and Validation (ICST). IEEE, 2017, pp. 161–171.
- [15] Q. Do, G. Yang, M. Che, D. Hui, and J. Ridgeway, "Regression test selection for android applications," in *Proceedings of the International Conference on Mobile Software Engineering and Systems*, 2016, pp. 27–28.
- [16] C. Peng, A. Rajan, and T. Cai, "Cat: Change-focused android gui testing," in 2021 IEEE International Conference on Software Maintenance and Evolution (ICSME). IEEE, 2021, pp. 460–470.
- [17] A. Romdhana, A. Merlo, M. Ceccato, and P. Tonella, "Deep reinforcement learning for black-box testing of android apps," ACM Transactions on Software Engineering and Methodology (TOSEM), vol. 31, no. 4, pp. 1–29, 2022.

- [18] Z. Lv, C. Peng, Z. Zhang, T. Su, K. Liu, and P. Yang, "Fastbot2: Reusable automated model-based gui testing for android enhanced by reinforcement learning," in *37th IEEE/ACM International Conference* on Automated Software Engineering, 2022, pp. 1–5.
- [19] R. Sharma, "Quantitative analysis of automation and manual testing," *International journal of engineering and innovative technology*, vol. 4, no. 1, 2014.
- [20] G. Developers, "Ui/application exerciser monkey," https://developer. android.com/studio/test/monkey, accessed: 2020-08-20.
- [21] A. Machiry, R. Tahiliani, and M. Naik, "Dynodroid: An input generation system for android apps," in *Proceedings of the 2013 9th Joint Meeting* on Foundations of Software Engineering, 2013, pp. 224–234.
- [22] T. Wetzlmaier and R. Ramler, "Hybrid monkey testing: enhancing automated gui tests with random test generation," in *Proceedings of* the 8th ACM SIGSOFT International Workshop on Automated Software Testing, 2017, pp. 5–10.
- [23] Y. Li, Z. Yang, Y. Guo, and X. Chen, "Droidbot: a lightweight ui-guided test input generator for android," in 2017 IEEE/ACM 39th International Conference on Software Engineering Companion (ICSE-C). IEEE, 2017, pp. 23–26.
- [24] K. Jamrozik and A. Zeller, "Droidmate: a robust and extensible test generator for android," in *Proceedings of the International Conference* on Mobile Software Engineering and Systems, 2016, pp. 293–294.
- [25] T. Gu, C. Sun, X. Ma, C. Cao, C. Xu, Y. Yao, Q. Zhang, J. Lu, and Z. Su, "Practical gui testing of android applications via model abstraction and refinement," in 2019 IEEE/ACM 41st International Conference on Software Engineering (ICSE). IEEE, 2019, pp. 269–280.
- [26] N. P. Borges Jr, M. Gómez, and A. Zeller, "Guiding app testing with mined interaction models," in *Proceedings of the 5th International Conference on Mobile Software Engineering and Systems*, 2018, pp. 133–143.
- [27] Y. Li, Z. Yang, Y. Guo, and X. Chen, "Humanoid: A deep learning-based approach to automated black-box android app testing," arXiv preprint arXiv:1901.02633, 2019.
- [28] M. Pan, A. Huang, G. Wang, T. Zhang, and X. Li, "Reinforcement learning based curiosity-driven testing of android applications," in *IS-STA*, 2020, pp. 153–164.
- [29] Y. Gao, C. Tao, H. Guo, and J. Gao, "A deep reinforcement learningbased approach for android gui testing," in Web and Big Data: 6th International Joint Conference, APWeb-WAIM 2022, Nanjing, China, November 25–27, 2022, Proceedings, Part III. Springer, 2023, pp. 262–276.
- [30] E. Collins, A. Neto, A. Vincenzi, and J. Maldonado, "Deep reinforcement learning based android application gui testing," in *Proceedings* of the XXXV Brazilian Symposium on Software Engineering, 2021, pp. 186–194.
- [31] S. Arzt, S. Rasthofer, C. Fritz, E. Bodden, A. Bartel, J. Klein, Y. Le Traon, D. Octeau, and P. McDaniel, "Flowdroid: Precise context, flow, field, object-sensitive and lifecycle-aware taint analysis for android apps," *Acm Sigplan Notices*, vol. 49, no. 6, pp. 259–269, 2014.
- [32] C.-D. Ngo, F. Pastore, and L. C. Briand, "Atua: an update-driven app testing tool," in *Proceedings of the 31st ACM SIGSOFT International Symposium on Software Testing and Analysis*, 2022, pp. 765–768.