MDSC: Towards Evaluating the Style Consistency Between Music and Dance

Zixiang Zhou[†] Xiaobing.AI

zhouzixiang@xiaobing.ai

Weiyuan Li[†] Xiaobing.AI

liweiyuan@xiaobing.ai

Baoyuan Wang Xiaobing.AI

wangbaoyuan@xiaobing.ai

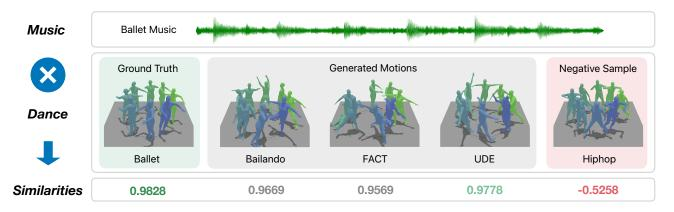


Figure 1. Given a music stream and five dance motion sequences, our model is able to measure style consistency between dance motion and music.

Abstract

We propose MDSC(Music-Dance-Style Consistency), the first evaluation metric that assesses to what degree the dance moves and music match. Existing metrics can only evaluate the motion fidelity and diversity and the degree of rhythmic matching between music and dance. MDSC measures how stylistically correlated the generated dance motion sequences and the conditioning music sequences are. We found that directly measuring the embedding distance between motion and music is not an optimal solution. We instead tackle this through modeling it as a clustering problem. Specifically, 1) we pre-train a music encoder and a motion encoder, then 2) we learn to map and align the motion and music embedding in joint space by jointly minimizing the intra-cluster distance and maximizing the inter-cluster distance, and 3) for evaluation purposes, we encode the dance moves into embedding and measure the intra-cluster and inter-cluster distances, as well as the ratio between them. We evaluate our metric on the results of several music-conditioned motion generation methods [25][38][55], combined with user study, we found that our proposed metric is a robust evaluation metric in measuring the music-dance style correlation.

1. Introduction

Synthesizing realistic human motion sequences has made remarkable progress in recent years. It is now possible to synthesis human motion sequence from natural language descriptions [33][16][42][55], or from music [38][55][43]. Despite these achievements in motion synthesis, less progress has been made in terms of proper evaluation metrics. Further improvements on motion generation could hardly be made without comprehensive and finegrained evaluation metrics. Therefore, it is vital for the community to develop proper metrics on evaluating the outcomes of the human motion synthesis.

Since conditioned human motion generation is a typical one-to-many mapping problem, there are multiple aspects critical for the evaluation metrics to take into consideration. [51] summarized there are four major categories to be considered when evaluating the motion generation, and they are: 1) **fidelity**: it measures the quality and smoothness of the generated motion sequences, 2) **diversity**: it measures how diverse the synthesized motions are given same driving source, 3) **condition consistency**: it measures how correlated the generated motion sequences and the driving

[†]These authors contributed equally to this work

sources are in terms of semantic meaning, rhythmic pattern, or style, and 4) **user study**: it measures the motion generation results from human's perspective, which is more subjective compared with other three categories.

Various metrics have been proposed to evaluate the synthesized motion sequence on text conditioned scenario[1][12][17][14][28][23][42][6][52][55], and these methods cover the four major categories of evaluation. Specifically, 1) [1][12][28] focus on evaluating the motion fidelity, 2) and [19][17][15][42][40] propose to evaluate the motion diversity, 3) [14][28][23][42][6][52][55] propose metrics on measuring how semantically consistent the generated motion sequences and the conditioning text descriptions are, and 4) [34][41][55] propose protocols on evaluating the quality of motion synthesis from subjective perspective.

While the metrics for assessing motion fidelity and diversity are condition-independent, the metrics for condition consistency are condition-specific. The definition of consistency for music-conditioned is quite different from text-conditioned. The music-motion consistency are two folds, on one hand, rhythmic consistency plays a vital role in evaluating the music driven motion quality[22][19][2][43][3][25][38], on the other hand, whether the dance motion style is consistent with the music style is also critical. Unlike the definition of textconditioned consistency, music-conditioned consistency is much more relaxed. Specifically, text-to-motion is a one-tomany mapping. For example, the text description 'a person is running.' could be mapped to various motion sequence, as long as they demonstrate the same semantic meaning, but these motion sequences cannot be mapped to the description 'a person is walking.'. For music-to-motion, however, it is a many-to-many mapping, which means a ballet style music could be mapped to various ballet style dances, and reversely, these *ballet style* dances could also be mapped to various ballet style music. These dances could be choreographically different, and the music arrangement styles could also vary a lot.

To measure the consistency between music and dance, we don't measure the embedding similarity between music clip and motion sequence, as [31] does for text-to-motion scenario. Instead, we model it as an embedding clustering problem. We use two encoders to obtain embedding from music and motion sequences, respectively, and cluster the embedding from stylistically consistent music-motion pair into same cluster. Meanwhile, we push the clustering centers apart from each other to maximize the inter-cluster embedding distance. When evaluation, 1) we can only encode dance moves and measure the intra-cluster and inter-cluster distances between encoded embedding and clustering centers embedding, or 2) we can encode both music and dance and measure the distance between their embedding.

Our contributions are three folds: 1) We define the music-to-motion style consistency and model it as a quantifiable problem. 2) We propose the first, to the best of our knowledge, music-to-motion style consistency evaluation model as a metric, and conduct comprehensive experimental analysis to validate the effectiveness of our method. And 3) we provide baselines as measurements of music-to-motion consistency for future research.

2. Related Work

Music Representation Learning Music representation learning has been widely studied in music auto-tagging and classification[9][8], music retrieval[46][10] and music understanding[30].

For music auto-tagging and classification, the task is to obtain various attributes from music streams, including the music genres, the rhythmic traits, the musical moods, etc. Typically, a music stream is likely to be categorized into multiple classes, making it difficult to define the categories of music attributes and also difficult in classifying the music streams[48]. There are two major categories of learning paradigms, namely, supervised and self-supervised learning in auto-tagging and classification. 1) For supervised learning paradigm, various types of neural networks architectures have been studied and proven effective in learning features from labeled datasets[36][44][45]. However, labeled datasets are costly to obtain, and the categories are unlimited, making it an open vocabulary problem. 2) As an alternative, self-supervised learning paradigm has numerous advantages against supervised counterpart. Instead of learning from labeled data, self-supervised paradigm attempts to learn patterns from tremendous unlabeled data. Contrastive learning[32] is an effective learning technique, and multiple studies have been proposed and proven effective in effective musical representations from unlabeled data[4][39][30].

Music retrieval and understanding is normally involved with multimodality representation learning. For example, text-based music retrieval[47][5][18][10] attempts to learn a joint representation space between music streams and natural language descriptions. For a semantically aligned pair of music and description, their embedding are pulled together in the joint space, while for misaligned pairs, their embedding are pushed apart. Similarly, image-based or video-based music retrieval and understanding is designed to learn the joint representation space between acoustic and visual modalities. For example, [50][13] attempts to correlate visual content and acoustic content using contrastive learning paradigm. The learnt representation could be effectively employed for image-based music retrieval and, in reverse, audio-based image retrieval.

Motion Representation Learning Motion representation learning could be categorized into motion recognition [26][7][53], and motion understanding [35][20][11].

Motion recognition, or action recognition, is the task that estimates the category of the query motion sequence. Typically, given a query of motion sequence, which is normally represented by 3D skeleton joints[7] or rotation parametric prior[41], one or multiple action categories are estimated to describe the motion. Mostly, these are trained on predefined set of action categories using supervised paradigm [26][49][7][54][53]. However, predefined action categories are limited and normally able to describe short and simple actions, open vocabulary action recognition is an alternative solution to this[41][35][31]. Instead of learning the direct mapping between actions and labels, these methods attempts to learn a joint representation space that align the actions and descriptions, and retrieval based strategy is employed for open vocabulary recognition.

Motion understanding is a more open problem compared with recognition task, and typically applies to complex and long action sequence. In addition to estimating the action categories, these tasks also attempts to reason from the action. For example, in [20][11], they attempt to understand the action sequence from global level to local level. This does not only require alignment between action representation and description representation, but also alignment between pose or body part representation and word or phrase representation.

Music-Motion Consistency Current music-motion consistency studies focus on assessing the rhythmic consistency between music and motions. These studies [22][19][40][24][3][38] asses the rhythmic consistency by beat alignment score, which measures the degree of motion kinetic beats and the musical beats are aligned. Although motion kinetic beats are defined in different aspects, they assume that high music-motion consistency means better alignment between kinetic beats and musical beats, regardless the music styles and dance choreography. However, the evaluation of music-motion consistency is a non-trivial problem and could hardly be defined from single aspect. Existing studies are insufficient to evaluate the correlation between music and dance motion objectively and comprehensively.

Summary We found that although numerous research efforts have been made in understanding music and human motion, respectively, few work is proposed to bring them together. Although few work measure the consistency in terms of rhythmic matching, these methods are insufficient in evaluating the style consistency between music and dance moves. Hence, we propose a novel approach to align music and motion semantically, and show that it could be used as an evaluation metric for music-conditioned motion generation task.

3. Method

We show the overview pipeline of our method in Fig. 2, which contains a pretrained motion encoder E_M , a pretrained music encoder E_A , and two light-weight MLPs. The detail of each module is described in following sections.

3.1. Music Encoder

We use pretrained music encoder in [31], which is a modified version of music tagging transformer[45]. The pretraining scheme is shown in Fig. 2(b), where a pretrained text encoder and a modified audio encoder are adopted to obtain music and text representation, respectively. Following typical CLIP training paradigm[37], the encoders are trained to maximize the similarity of embedding of music and text aligned pairs, and to minimize the similarity of misaligned pairs. Readers are referred to [31] for details.

3.2. Motion Encoder

As shown in Fig. 2(a), we train a motion auto-encoder and adopt the encoder part as a good motion representation encoding prior. Given a motion sequence denoted as: $x \in \mathbb{R}^{T^{\times}c}$, where T and c are temporal length and dimension per frame. We use an encoder $\mathcal{E}_M(\cdot)$ to obtain embedding z_M from input motion sequence as: $z_M = \mathcal{E}_M(x)$, and a decoder $\mathcal{D}_M(\cdot)$ to reconstruct motion sequence \tilde{x} from z as: $\tilde{x} = \mathcal{D}_M(z_M)$. Therefore, the motion auto-encoder process is modeled as Eq. 1:

$$\tilde{x} = \mathcal{D}_M(\mathcal{E}_M(x)) \tag{1}$$

And the motion auto-encoder is training by minimizing the reconstruction error depicted as Eq. 2:

$$\mathcal{L}_{rc} = \|\tilde{x} - x\| \tag{2}$$

After the auto-encoder is trained, we adopt its encoder part as our motion encoder.

3.3. Music-Dance Style Alignment

Given a pair of dance motion sequence x_M and music clip x_A , as shown in Fig. 2(c), we first obtain their embedding $z_M \in \mathbb{R}^{1 \times c_M}$ and $z_A \in \mathbb{R}^{1 \times c_A}$ using the pretrained audio encoder and motion encoder, respectively, where c_M and c_A are the dimension of motion embedding and music embedding. This is denoted as $z_M = \mathcal{E}_M(x_M)$ for motion encoding and $z_A = \mathcal{E}_A(x_A)$ for music encoding.

Because the audio encoder $\mathcal{E}_A(\cdot)$ and motion encoder $\mathcal{E}_M(\cdot)$ are adopted from pretrained models, and these pretrained models are trained using different dataset and under different settings, their output embedding are not necessarily aligned in latent space. To align the embedding from different encoders in latent space, there are three possible design options shown in Fig. 3, and we will discuss them in detail as follow:

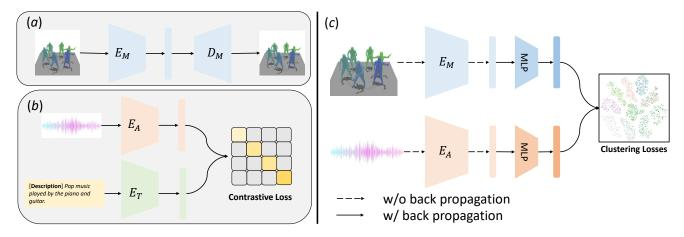


Figure 2. **Pipeline of Music-Dance Style Consistency** (a) We train a motion auto-encoder supervised by reconstruction loss, and use the encoder as E_M . (b) We use the pretrained music encoder in [31] as our E_A . (c) Given batch of motion sequence and music streams as input, our method uses pretrained motion encoder E_M and music encoder E_A to obtain their embedding. Instead of pulling paired motion embedding and audio embedding closer and push unpaired apart, we attempt to cluster style-consistent motion embedding and music embedding into same cluster, while inconsistent embedding are clustered into different clusters. At this stage, only the light-weight **MLPs** are trainable. The **dotted arrow** means no back-propagation is applied, while **solid arrow** means back-propagation is applied.

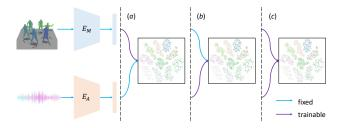


Figure 3. Variants of Design in Aligning Cross-Modality EmbeddingAlignment of motion embedding and music embedding in three different approaches. (a) Fix music embedding and align motion embedding. (b) Fix motion embedding and align music embedding. (c) Align both music and motion embedding to joint space. Fixed, Trainable.

Align Motion Embedding to Music Embedding We assume the audio encoder is powerful enough to extract stylistically meaningful feature embedding from music sequence. Therefore, as long as we we can align paired motion embedding to music embedding, the music-to-dance style consistency could be measured. This is shown in Fig. 3(a), where both motion encoder $\mathcal{E}_M(\cdot)$ and audio encoder $\mathcal{E}_A(\cdot)$ are fixed. To align motion embedding z_M to music embedding z_A , we adopt a MLP to project the motion embedding to audio embedding as Eq. 3.

$$f_{M \to A}(z_M) : \mathbb{R}^{1 \times c_M} \to \mathbb{R}^{1 \times c_A}$$
 (3)

Align Music Embedding to Motion Embedding Similarly, we assume the motion encoder obtains dance motion embedding with rich style information. In this case, aligning the music embedding to motion embedding will suffice, presumably, in measuring the dance-music style con-

sistency. Again, for this case, both motion and music encoders are kept fixed during training, while a MLP is injected to project music embedding to motion embedding as Eq. 4. Visual illustration is given in Fig. 3(b).

$$f_{A \to M}(z_A) : \mathbb{R}^{1 \times c_A} \to \mathbb{R}^{1 \times c_M}$$
 (4)

Align Music and Motion Embedding in Joint Space For this design option, we assume neither pretrained motion encoder nor audio encoder obtain stylistically representative embedding for style consistency evaluation. Therefore, we attempt to learn a joint embedding space which is representative for the style consistency measurement. In this case, as shown in Fig. 3(c), we adopt two MLPs, one for motion embedding and another for audio embedding respectively, to project the motion and audio embedding to joint space. We denote this process as Eq. 5 for audio embedding, and Eq. 6 for motion embedding.

$$f_{A \to J}(z_A) : \mathbb{R}^{1 \times c_A} \to \mathbb{R}^{1 \times c_J}$$
 (5)

$$f_{M \to I}(z_M) : \mathbb{R}^{1 \times c_M} \to \mathbb{R}^{1 \times c_J}$$
 (6)

3.4. Learning Objectives

Proper design of learning objectives plays vital role in representation learning. After the audio embedding and motion embedding been aligned to same dimension, we discuss in the follow that there are two design options for learning objectives:

Contrastive-Based Objectives Contrastive-based loss is widely adopted in representation learning[32][37]. For our case, given aligned motion and audio pairs, it aims to reduce

the distance between their embedding or increase the similarity between them. On the contrary, for misaligned pairs, it attempts to increase the distance or reduce the similarity between the embedding. During training, we construct mini batch samples containing N+1 pairs of motion and music, where 1 pair is stylistically aligned denoted as positive, and other N pairs are misaligned denoted as negatives. We optimize the trainable MLPs $(f_{M\to A},f_{A\to M},f_{A\to J},f_{M\to J})$ by minimizing the InfoNCE loss[32] as:

Ening the inforce loss[52] as:
$$\mathcal{L}_{M \to A} = -\log \frac{\exp(z_i^M \cdot z_i^A / \tau)}{\sum_{j=1}^N \exp(z_i^M \cdot z_j^A) / \tau} \tag{7}$$

The final loss is: $\mathcal{L}_{M \leftrightarrow A}^{contr} = (\mathcal{L}_{M \to A} + \mathcal{L}_{A \to M})/2$.

Clustering-Based Objectives Unlike contrastive-based objectives, clustering-based objectives assumes relaxed pairwise alignment exists. We assume the stylistic representation of music and motion lay in joint high-dimension latent space. The embedding of motions or music of the same style are close to each other, while those with different style are apart from each other. Therefore, embeddings of motion and music of the same style form one latent subspace, or same cluster in latent space. As stated previously, the music-dance mapping follows a relaxed assumption. It is not necessary for the embedding of stylistic paired music and motion to be very close to each other in the latent space. Instead, their embedding should fall into the same subspace or cluster. Therefore, we don't construct positive and negative pairs for training. Instead, we attempt to group the embedding of aligned music and dance sequences into same cluster, while misaligned embedding should be clustered into different clusters. We assume music streams could be categorized into \mathcal{C}^N genres as a prior. Therefore, for music embedding $z_A^{c_j}$ of genre c_j and motion embedding $z_M^{c_j}$ corresponding to the same music style, we attempt to optimize the mapping $f_{a\to b}(z_a)$ so that the mapped embedding $f_{M\to b}(z_M)$ and $f_{A\to b}(z_A)$ belong to same cluster c_j . Similarly, for music embedding $z_A^{c_j}$ and motion embedding $z_M^{c_k}$ belonging to different style c_j and c_k , respectively, the mapped embedding are optimized to belong to different clusters. Let us define K learnable embedding \hat{c}_k representing cluster centers, we train the MLPs by optimizing the following objective:

$$\mathcal{L}_{intra}^{a} = \frac{1}{K} \sum_{i=1}^{K} \left(1 - \langle \tilde{z}_{a}^{c_{i}}, \hat{c}_{i} \rangle \right) \tag{8}$$

owing objective.

$$\mathcal{L}_{intra}^{a} = \frac{1}{K} \sum_{i=1}^{K} \left(1 - \langle \tilde{z}_{a}^{c_{i}}, \hat{c}_{i} \rangle \right) \tag{8}$$

$$\mathcal{L}_{inter}^{a} = \frac{1}{K(K-1)} \sum_{i=1}^{K} \sum_{j=1, j \neq i}^{K} \langle \tilde{z}_{a}^{c_{i}}, \hat{c}_{j} \rangle \tag{9}$$

$$\mathcal{L}_{reg} = \frac{1}{K(K-1)} \sum_{i=1}^{K} \sum_{j=1, j \neq i}^{K} \langle \hat{c}_{i}, \hat{c}_{j} \rangle \tag{10}$$
The $\langle \cdot, \cdot \rangle$ is the similarity between two embeddings. K

$$\mathcal{L}_{reg} = \frac{1}{K(K-1)} \sum_{i=1}^{K} \sum_{j=1, j \neq i}^{K} \langle \hat{c}_i, \hat{c}_j \rangle$$
 (10)

where $\langle \cdot, \cdot \rangle$ is the similarity between two embeddings, Kis the number of styles, and a denote either music or motion. The final loss is: $\mathcal{L}_{M \leftrightarrow A}^{cluster} = (\lambda_1 \mathcal{L}_{intra}^M + \lambda_2 \mathcal{L}_{inter}^M + \lambda_3 \mathcal{L}_{intra}^A + \lambda_4 \mathcal{L}_{inter}^A + \lambda_5 \mathcal{L}_{reg}^A)$. **Classification Objectives** In addition, we adopt a classification loss as an auxiliary objective. We use a linear layer to project the mapped embedding in joint space to class probability distribution, and cross entropy loss is employed as supervision.

4. Experiments

We evaluate our method on a widely adopted public available dataset AIST++[25] and AIOZ-GDANCE[21]. conduct thorough quantitative and analysis on several music-driven motion generation methods[25][38][55] to validate that our method is an appropriate design for music-dance style consistency assessment. We also build a benchmark(Tab. 2) using our method for future research.

4.1. Implementation Details

Data Preprocessing For motion sequence, we adopt the SMPL representation[27]. We represent each pose frame as a 75D vector, where the first 3D are the root trajectory, the 3-6D are the root orientation in rotation vector format, and the rest 69D are the rotation vectors of each joints relative to their parents. For music sequence, we read the raw acoustic waveform data and sample to 16KHz. The window size of each training sequence is 160. We follow the standard rule to split the data into training and validation set.

Motion Encoder For motion auto-encoder, we adopt transformer encoder as the encoder architecture, and transformer decoder as the decoder architecture. For both encoder and decoder, the number of layers are 6, the number of attention heads are 4, and the hidden dimension size is 768. We train the auto-encoder on AMASS[29], AIST++[25] and AIOZ-GDANCE[21].

Music-Dance Style Alignment For the mapping layer, we adopt a 2-layer MLP and project the input embedding to 256D embedding.

4.2. Evaluation Metrics

To evaluate the effectiveness of our method, we define following metrics: 1) Style Classification Accuracy(Acc.). We estimate the style class of music and motion embeddings in joint space with one logits head. 2) Style Retrieval(Retr.). We assume a good style evaluation model is able to map input sequences to embedding which are well clustered in latent space. Consequently, for either music streams or motion sequences, we encode them, and calculate the distance between their embedding and each cluster centers embedding. If the distance to correct center embedding ranks No. k closest, it is considered as Top-k Retrieval accuracy. 3) Intra-Cluster Distance(Intra.). We measure the distance between input embedding to the correct center embedding.

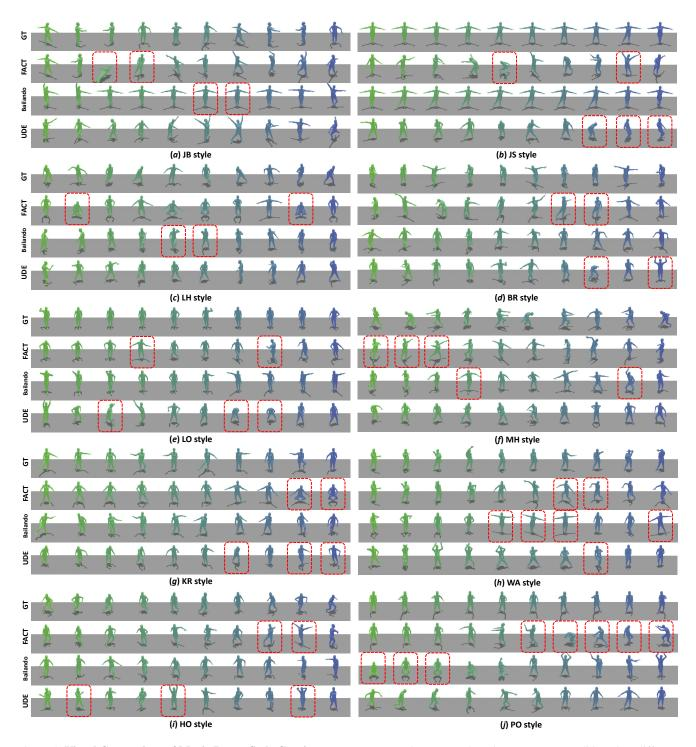


Figure 4. **Visual Comparison of Music-Dance Style Consistency.** We compare the generated motion sequences conditioned on different music styles with GTs. (a) **JB** means *Ballet Jazz* style, (b) **JS** means *Street Jazz* style, (c) **LH** means *LA Hiphop* style, (d) **BR** means *Break* style, (e) **LO** means *Lock* style, (f) **MH** means *Middle Hiphop* style, (g) **KR** means *Krump* style, (h) **WA** means *Waacking* style, (i) **HO** means *House* style, (j) **PO** means *Pop* style. For each dance, we adopt 10sec motion segment and evenly sample 10 frames. The dashed box indicates poses that are style inconsistent with GTs.

It is expected the more stylistically consistent the input sequence is, the closer the embedding distance is. 4) *Inter-*

| Method | | Music | | | | | | Motion | | | | | | Simi. ↑ |
|-----------------------------|---|--------|---------------|---------------|----------|----------|--------|--------|---------------|---------------|----------|----------|--------|---------|
| Alignment | Objective | Acc.↑ | Top-1 Retr. ↑ | Top-3 Retr. ↑ | Intra. ↓ | Inter. ↑ | I2I. ↓ | Acc. ↑ | Top-1 Retr. ↑ | Top-3 Retr. ↑ | Intra. ↓ | Inter. ↑ | I2I. ↓ | Sillii. |
| $f_{M \to A}$ | $\mathcal{L}_{M \leftrightarrow A}^{cluster}$ | 44.00% | 32.80% | 45.60% | 1.26 | 1.38 | 0.91 | 93.80% | 94.00% | 99.60% | 0.24 | 1.39 | 0.18 | 0.21 |
| $f_{A \to M}$ | $\mathcal{L}_{M \leftrightarrow A}^{cluster}$ | 59.20% | 58.40% | 63.20% | 0.77 | 1.33 | 0.60 | 91.80% | 57.20% | 85.00% | 1.25 | 1.41 | 0.89 | 0.18 |
| $f_{M \to J} + f_{A \to J}$ | $\mathcal{L}_{M \leftrightarrow A}^{contr}$ | 60.80% | - | - | - | - | - | 92.20% | - | - | - | - | - | 0.44 |
| $f_{M \to J} + f_{A \to J}$ | $\mathcal{L}_{M \leftrightarrow A}^{cluster}$ | 57.60% | 58.40% | 76.00% | 0.83 | 1.43 | 0.59 | 94.20% | 93.40% | 99.80% | 0.24 | 1.48 | 0.16 | 0.47 |
| $f_{M \to A}$ | $\mathcal{L}_{M \leftrightarrow A}^{cluster}$ | 52.21% | 32.71% | 82.23% | 1.05 | 1.24 | 0.85 | 55.16% | 58.17% | 86.72% | 0.89 | 1.35 | 0.67 | 0.32 |
| $f_{A \to M}$ | $\mathcal{L}_{M \leftrightarrow A}^{cluster}$ | 75.17% | 75.94% | 93.71% | 0.60 | 1.37 | 0.45 | 38.55% | 16.29% | 75.24% | 1.24 | 1.30 | 0.95 | 0.22 |
| $f_{M \to J} + f_{A \to J}$ | $\mathcal{L}_{M \leftrightarrow A}^{contr}$ | 74.02% | - | - | - | - | - | 57.15% | - | - | - | - | - | 0.62 |
| $f_{M \to J} + f_{A \to J}$ | $\mathcal{L}_{M \leftrightarrow A}^{cluster}$ | 77.04% | 77.48% | 92.75% | 0.51 | 1.35 | 0.39 | 58.88% | 60.48% | 88.90% | 0.81 | 1.36 | 0.61 | 0.59 |

Table 1. Evaluation Results on Music Streams and GT Motion Sequences. We report the quantitative results of the variants of our method in music-dance style consistency evaluation on the test set of AIST++[25] and AIOZ-GDANCE[21]. We measure the style estimation accuracy, style retrieval accuracy, as well as style consistency score on both music streams and dance motion sequences. Indicate best results .

| Method | Acc. ↑ | Top-1 Retr. ↑ | Top-3 Retr. ↑ | Intra. ↓ | Inter. ↑ | I2I. ↓ | Simi. ↑ |
|--------------|--------|---------------|---------------|----------|----------|--------|---------|
| FACT[25] | 17.67% | 17.96% | 43.47% | 1.25 | 1.38 | 0.92 | -0.03 |
| Bailando[38] | 37.04% | 38.01% | 60.23% | 1.02 | 1.41 | 0.74 | 0.32 |
| UDE[55] | 20.69% | 19.84% | 40.10% | 1.22 | 1.38 | 0.89 | 0.17 |

Table 2. Evaluation Results on Generated Motion Sequences. We conduct evaluation on the generated motion sequences of different methods [25][38][55]. Indicate best results .

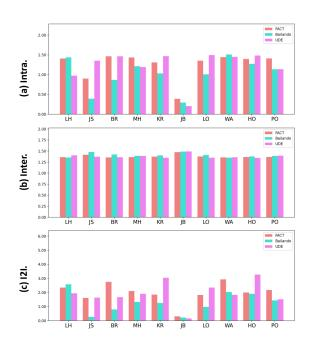


Figure 5. **Results of Cluster Distance of SOTAs.** We calculate the intracluster(*Intra.*) distance, intercluster distance(*Inter.*), and intra-to-inter(*I2I.*) between generated motion embedding and learned cluster centers embedding and report their mean and variance.

Cluster Distance(Inter.). On the contrary to Intra., we expect the distance between input sequence embedding and incorrect center embedding as large as possible. This metric measures how stylistically inconsistent the input are to misaligned styles. 5) Intra-2-Inter(I2I.). This metric correlates Inter. and Intra. and calculated as: $I2I = \frac{Intra.}{Inter.}$ and

uses a scalar to measure how consistent an input sequence is to the target style. The smaller the I2I is, the more stylistically consistent the input sequence is. 6) *Embedding Similarity*(**Simi.**). This metric measures the cosine similarity between audio embedding z_A and motion embedding z_M . Higher score indicates higher style consistency.

4.3. Results

Evaluation Results on GT We apply our method with three different variant of designs on the test set of AIST++[25] and AIOZ-GDANCE[21]. The quantitative results are reported at Tab. 1. As we can see, if we choose to align motion embedding z_M to audio embedding z_A , we found that the model is not able to understand the music's style. This is because the assumption that the pretrained music encoder is able to extract semantically righ information for style understanding does not hold. Similarly, if we choose to map audio embedding z_A to align with motion embedding z_M , it is shown that the motion style is not understood well. This is also because the assumption that pretrained motion encoder captures style representative embedding dose not hold neither. The design of mapping audio embedding z_A and motion embedding z_M to joint embedding space, however, shows that both music and dance motion style prediction, retrieval, and consistency evaluation achieve high score. This indicates that jointly learning the mappings $f_{M\to J}$ and $f_{A\to J}$ is able to align z_M and z_A in a representative informative latent space, and outperforms the other two variants cross-modality alignment.

Evaluation Results on Generated Motions We apply our method on the generated dance motion sequences of three different methods [25][38][55], and conduct both quantitative and visual analysis to validate that our method is able to evaluate the music-dance style consistency. Fig. 5 shows the intra-cluster distances, inter-cluster diatances, and intra-to-inter ratios of generated motion of each method, organized by music styles. The visual results of generated motions by each method and the GTs are selected and shown in Fig. 4. For each dance sequence, we randomly crop a 10sec segment with FPS=30, which is in

| | Losses | | | | Music | | | | | | Motion | | | | Simi. ↑ |
|-----------------------|-----------------------|---------------------|--------|---------------|---------------|----------|----------|--------|--------|---------------|---------------|----------|----------|--------|---------|
| \mathcal{L}_{intra} | \mathcal{L}_{inter} | \mathcal{L}_{reg} | Acc. ↑ | Top-1 Retr. ↑ | Top-3 Retr. ↑ | Intra. ↓ | Inter. ↑ | I2I. ↓ | Acc. ↑ | Top-1 Retr. ↑ | Top-3 Retr. ↑ | Intra. ↓ | Inter. ↑ | I2I. ↓ | SIIII. |
| √ | | | 45.60% | 13.60% | 27.20% | 1.42 | 1.41 | 1.00 | 91.00% | 0.40% | 10.40% | 1.42 | 1.42 | 1.00 | 0.11 |
| ✓ | ✓ | | 59.20% | 59.20% | 66.40% | 0.75 | 1.32 | 0.59 | 92.80% | 92.40% | 99.60% | 0.23 | 1.39 | 0.17 | 0.42 |
| ✓ | \checkmark | \checkmark | 57.60% | 58.40% | 76.00% | 0.83 | 1.43 | 0.59 | 94.20% | 93.40% | 99.80% | 0.24 | 1.48 | 0.16 | 0.47 |

Table 3. **Ablation on loss terms** We train our method using design option $f_{M\to J}+f_{A\to J}$ with learning objective $\mathcal{L}^{cluster}$, and compare the quantitative results between using training with 1) \mathcal{L}_{intra} only, 2) $\mathcal{L}_{intra}+\mathcal{L}_{inter}$, and 3) full clustering-based loss as $\mathcal{L}_{intra}+\mathcal{L}_{inter}+\mathcal{L}_{reg}$. Indicate best results.

| Method | Music Acc. ↑ | Motion Acc. ↑ | Simi. ↑ |
|--------------|--------------|---------------|---------|
| w/o ĉ | 53.40% | 92.20% | 0.46 |
| w/ \hat{c} | 57.60% | 94.20% | 0.47 |

Table 4. **Ablation on Learning Strategy** We train our method using design option $f_{M \to J} + f_{A \to J}$ with different learning strategies. 1) w/o \hat{c} means we train the model without learnable cluster center embedding \hat{c} , it is assumed the number of cluster is unknown. 2) w/ \hat{c} assumes the number of cluster is known. Indicate best results .

total 300 frames, and evenly sample 10 frames for visualization. We use red dashed box to indicate the poses that are style inconsistent with the driving music.

For example, the intra-to-inter ratio(I2I.) of JB style indicates that the MDSC(music-dance style consistency) among three methods follows UDE[55] > Bailando[38] > FACT[25], but all method generate highly consistent results. Correspondingly, Fig. 4(a) shows that although few poses are identified with artifacts and style inconsistency, most of the poses are style consistent. Another example is **JS** style. In Fig. 5(c), the *I2I*. of **JS** shows the style consistency among three methods are Bailando[38] > FACT[25] > UDE[55], and among three, the consistency of Bailando[38] is much higher than other two methods, and the consistency of UDE[55] is relatively low. This conclusion could be drawn from visualization analysis in Fig. 4(b) as well. As we can see in Fig. 4(b), the dance style of JS music is stretching out both arms out in a T-pose and spreading legs gently. For FACT[25], artifacts and inconsistent poses are identified by red dashed boxes, the inconsistent pose looks like a JB style rather than JS style. The dance motion of UDE[55] presents more inconsistent poses. As shown in the figure, the last 3 poses present swing style, which is obviously inconsistent with desired **JS** style. These comparisons show that our method serves as a better metric in assessing the music-motion consistency in terms of music and dance style.

The evaluation results in Tab. 2 shows discrepancy with the user study reported in [55], in which the generated dances of [55] are preferred than [25, 38] by the participants. We argue that this is due to different evaluation focuses. In [55], participants are expected to pay more attention to the motion quality, specifically, whether the motion is smooth and natural. However, the primary concern in

Tab. 2 is the style consistency between dances and musics. This also justifies the necessity of proposing style consistency metric.

4.4. Ablation

We conduct ablation study to explore the effectiveness of terms of \mathcal{L}_{intra} , \mathcal{L}_{inter} , and \mathcal{L}_{reg} . We report the quantitative comparison in Tab. 3. We design three experiments with different combination of clustering terms to validate their effectiveness, and all experiments adopt same setting: $f_{M\to J}+f_{A\to J},\,\mathcal{L}^{cluster}$. The first experiment uses only \mathcal{L}_{intra} term, the second experiment adopts $\mathcal{L}_{intra} + \mathcal{L}_{inter}$, and the third one takes full $\mathcal{L}^{cluster}$ as its training objective. As we can see, the model trained with only \mathcal{L}_{intra} does not learn representative encoding capability. Its estimation on music style is comparatively lower and the style retrieval accuracy for both music and motion are largely lower than other experiments. In addition, It computes worst I2I score and Simi score. The term \mathcal{L}_{inter} affects the model's capability a lot. As we can see, the model training with $\mathcal{L}_{intra} + \mathcal{L}_{inter}$ achieves much better capability in estimating style, retrieving correct style from embedding, and clustering an input sequence to correct style cluster. The impact of \mathcal{L}_{reg} is not as large as \mathcal{L}_{inter} , but it still improves the performance of the model.

We also ablate to explore the effectiveness of learning strategy. As we adopt clustering-based objective, there is two alternatives. 1) The number of clusters is unknown, and 2) the number of clusters is known. For option 2), cluster centers \hat{c} are learned jointly to facilitate the learning of our method. We evaluate the methods trained with two strategies on AIST++[25] and report the results in Tab. 4. As we can see, learning without knowing the number of clusters performs worse.

5. Conclusion

We propose MDSC, the first method in measuring music-motion style consistency, in this paper. We adopt pretrained encoders for music embedding and motion embedding, and adopt MLPs to align them in joint latent space. We learn the mapping using clustering-based objective instead of constrastive-based objective. We conduct thorough experiments to validate that our method is able to assess the music-dance style consistency, and we provide benchmarks in Tab. 2 on three different music-driven methods.

References

- [1] Chaitanya Ahuja and Louis-Philippe Morency. Language2pose: Natural language grounded pose forecasting. In 2019 International Conference on 3D Vision (3DV), pages 719–728. IEEE, 2019. 2
- [2] Simon Alexanderson, Rajmund Nagy, Jonas Beskow, and Gustav Eje Henter. Listen, denoise, action! audio-driven motion synthesis with diffusion models. *arXiv preprint arXiv:2211.09707*, 2022. 2
- [3] Ho Yin Au, Jie Chen, Junkun Jiang, and Yike Guo. Choreograph: Music-conditioned automatic dance choreography over a style and tempo consistent dynamic graph. In *Proceedings of the 30th ACM International Conference on Multimedia*, pages 3917–3925, 2022. 2, 3
- [4] Ting Chen, Simon Kornblith, Mohammad Norouzi, and Geoffrey Hinton. A simple framework for contrastive learning of visual representations. In *International conference on machine learning*, pages 1597–1607. PMLR, 2020. 2
- [5] Tianyu Chen, Yuan Xie, Shuai Zhang, Shaohan Huang, Haoyi Zhou, and Jianxin Li. Learning music sequence representation from text supervision. In ICASSP 2022-2022 IEEE International Conference on Acoustics, Speech and Signal Processing (ICASSP), pages 4583–4587. IEEE, 2022. 2
- [6] Xin Chen, Biao Jiang, Wen Liu, Zilong Huang, Bin Fu, Tao Chen, and Gang Yu. Executing your commands via motion diffusion in latent space. In *Proceedings of the IEEE/CVF* Conference on Computer Vision and Pattern Recognition, pages 18000–18010, 2023.
- [7] Hyung-gun Chi, Myoung Hoon Ha, Seunggeun Chi, Sang Wan Lee, Qixing Huang, and Karthik Ramani. Infogcn: Representation learning for human skeleton-based action recognition. In *Proceedings of the IEEE/CVF Con*ference on Computer Vision and Pattern Recognition, pages 20186–20196, 2022. 3
- [8] Jeong Choi, Jongpil Lee, Jiyoung Park, and Juhan Nam. Zero-shot learning for audio-based music classification and tagging. arXiv preprint arXiv:1907.02670, 2019.
- [9] Keunwoo Choi, George Fazekas, and Mark Sandler. Automatic tagging using deep convolutional neural networks. arXiv preprint arXiv:1606.00298, 2016. 2
- [10] SeungHeon Doh, Minz Won, Keunwoo Choi, and Juhan Nam. Toward universal text-to-music retrieval. In ICASSP 2023-2023 IEEE International Conference on Acoustics, Speech and Signal Processing (ICASSP), pages 1–5. IEEE, 2023. 2
- [11] Mark Endo, Joy Hsu, Jiaman Li, and Jiajun Wu. Motion question answering via modular motion programs. *arXiv* preprint arXiv:2305.08953, 2023. 3
- [12] Anindita Ghosh, Noshaba Cheema, Cennet Oguz, Christian Theobalt, and Philipp Slusallek. Synthesis of compositional animations from textual descriptions. In *Proceedings of the IEEE/CVF International Conference on Computer Vision*, pages 1396–1406, 2021. 2
- [13] Rohit Girdhar, Alaaeldin El-Nouby, Zhuang Liu, Mannat Singh, Kalyan Vasudev Alwala, Armand Joulin, and Ishan

- Misra. Imagebind: One embedding space to bind them all. In *Proceedings of the IEEE/CVF Conference on Computer Vision and Pattern Recognition*, pages 15180–15190, 2023.
- [14] Chuan Guo, Xinxin Zuo, Sen Wang, Shihao Zou, Qingyao Sun, Annan Deng, Minglun Gong, and Li Cheng. Action2motion: Conditioned generation of 3d human motions. In *Proceedings of the 28th ACM International Conference on Multimedia*, pages 2021–2029, 2020. 2
- [15] Chuan Guo, Xinxin Xuo, Sen Wang, and Li Cheng. Tm2t: Stochastic and tokenized modeling for the reciprocal generation of 3d human motions and texts. *arXiv preprint* arXiv:2207.01696, 2022. 2
- [16] Chuan Guo, Shihao Zou, Xinxin Zuo, Sen Wang, Wei Ji, Xingyu Li, and Li Cheng. Generating diverse and natural 3d human motions from text. In *Proceedings of the IEEE/CVF Conference on Computer Vision and Pattern Recognition* (CVPR), pages 5152–5161, 2022.
- [17] Ikhsanul Habibie, Mohamed Elgharib, Kripasindhu Sarkar, Ahsan Abdullah, Simbarashe Nyatsanga, Michael Neff, and Christian Theobalt. A motion matching-based framework for controllable gesture synthesis from speech. In ACM SIG-GRAPH 2022 Conference Proceedings, pages 1–9, 2022. 2
- [18] Qingqing Huang, Aren Jansen, Joonseok Lee, Ravi Ganti, Judith Yue Li, and Daniel PW Ellis. Mulan: A joint embedding of music audio and natural language. arXiv preprint arXiv:2208.12415, 2022. 2
- [19] Ruozi Huang, Huang Hu, Wei Wu, Kei Sawada, Mi Zhang, and Daxin Jiang. Dance revolution: Long-term dance generation with music via curriculum learning. arXiv preprint arXiv:2006.06119, 2020. 2, 3
- [20] Sumith Kulal, Jiayuan Mao, Alex Aiken, and Jiajun Wu. Hierarchical motion understanding via motion programs. In *Proceedings of the IEEE/CVF Conference on Computer Vision and Pattern Recognition*, pages 6568–6576, 2021. 3
- [21] Nhat Le, Thang Pham, Tuong Do, Erman Tjiputra, Quang D Tran, and Anh Nguyen. Music-driven group choreography. In Proceedings of the IEEE/CVF Conference on Computer Vision and Pattern Recognition, pages 8673–8682, 2023. 5, 7, 12
- [22] Hsin-Ying Lee, Xiaodong Yang, Ming-Yu Liu, Ting-Chun Wang, Yu-Ding Lu, Ming-Hsuan Yang, and Jan Kautz. Dancing to music. Advances in neural information processing systems, 32, 2019. 2, 3
- [23] Taeryung Lee, Gyeongsik Moon, and Kyoung Mu Lee. Multiact: Long-term 3d human motion generation from multiple action labels. In *Proceedings of the AAAI Conference on Artificial Intelligence*, pages 1231–1239, 2023. 2
- [24] Buyu Li, Yongchi Zhao, Shi Zhelun, and Lu Sheng. Danceformer: Music conditioned 3d dance generation with parametric motion transformer. In *Proceedings of the AAAI Con*ference on Artificial Intelligence, pages 1272–1279, 2022. 3
- [25] Ruilong Li, Shan Yang, David A Ross, and Angjoo Kanazawa. Ai choreographer: Music conditioned 3d dance generation with aist++. In *Proceedings of the IEEE/CVF International Conference on Computer Vision*, pages 13401–13412, 2021. 1, 2, 5, 7, 8, 12

- [26] Ziyu Liu, Hongwen Zhang, Zhenghao Chen, Zhiyong Wang, and Wanli Ouyang. Disentangling and unifying graph convolutions for skeleton-based action recognition. In *Proceedings* of the IEEE/CVF conference on computer vision and pattern recognition, pages 143–152, 2020. 3
- [27] Matthew Loper, Naureen Mahmood, Javier Romero, Gerard Pons-Moll, and Michael J. Black. SMPL: A skinned multi-person linear model. ACM Trans. Graphics (Proc. SIGGRAPH Asia), 34(6):248:1–248:16, 2015. 5
- [28] Qiujing Lu, Yipeng Zhang, Mingjian Lu, and Vwani Roychowdhury. Action-conditioned on-demand motion generation. In *Proceedings of the 30th ACM International Confer*ence on Multimedia, pages 2249–2257, 2022. 2
- [29] Naureen Mahmood, Nima Ghorbani, Nikolaus F. Troje, Gerard Pons-Moll, and Michael J. Black. AMASS: Archive of motion capture as surface shapes. In *International Conference on Computer Vision*, pages 5442–5451, 2019. 5
- [30] Matthew C McCallum, Filip Korzeniowski, Sergio Oramas, Fabien Gouyon, and Andreas F Ehmann. Supervised and unsupervised learning of audio representations for music understanding. arXiv preprint arXiv:2210.03799, 2022. 2
- [31] Nicola Messina, Jan Sedmidubsky, Fabrizio Falchi, and Tomás Rebok. Text-to-motion retrieval: Towards joint understanding of human motion data and natural language. In Proceedings of the 46th International ACM SIGIR Conference on Research and Development in Information Retrieval, pages 2420–2425, 2023. 2, 3, 4
- [32] Aaron van den Oord, Yazhe Li, and Oriol Vinyals. Representation learning with contrastive predictive coding. arXiv preprint arXiv:1807.03748, 2018. 2, 4, 5
- [33] Mathis Petrovich, Michael J Black, and Gül Varol. Actionconditioned 3d human motion synthesis with transformer vae. In *Proceedings of the IEEE/CVF International Con*ference on Computer Vision, pages 10985–10995, 2021. 1
- [34] Mathis Petrovich, Michael J Black, and Gül Varol. Temos: Generating diverse human motions from textual descriptions. *arXiv preprint arXiv:2204.14109*, 2022. 2
- [35] Mathis Petrovich, Michael J Black, and Gül Varol. Tmr: Text-to-motion retrieval using contrastive 3d human motion synthesis. *arXiv preprint arXiv:2305.00976*, 2023. 3
- [36] Jordi Pons and Xavier Serra. musicnn: Pre-trained convolutional neural networks for music audio tagging. arXiv preprint arXiv:1909.06654, 2019.
- [37] Alec Radford, Jong Wook Kim, Chris Hallacy, Aditya Ramesh, Gabriel Goh, Sandhini Agarwal, Girish Sastry, Amanda Askell, Pamela Mishkin, Jack Clark, et al. Learning transferable visual models from natural language supervision. In *International Conference on Machine Learning*, pages 8748–8763. PMLR, 2021. 3, 4
- [38] Li Siyao, Weijiang Yu, Tianpei Gu, Chunze Lin, Quan Wang, Chen Qian, Chen Change Loy, and Ziwei Liu. Bailando: 3d dance generation by actor-critic gpt with choreographic memory. In *Proceedings of the IEEE/CVF Conference on Computer Vision and Pattern Recognition*, pages 11050– 11059, 2022. 1, 2, 3, 5, 7, 8, 12
- [39] Janne Spijkervet and John Ashley Burgoyne. Contrastive learning of musical representations. *arXiv preprint arXiv:2103.09410*, 2021. 2

- [40] Jiangxin Sun, Chunyu Wang, Huang Hu, Hanjiang Lai, Zhi Jin, and Jian-Fang Hu. You never stop dancing: Non-freezing dance generation via bank-constrained manifold projection. Advances in Neural Information Processing Systems, 35:9995–10007, 2022. 2, 3
- [41] Guy Tevet, Brian Gordon, Amir Hertz, Amit H Bermano, and Daniel Cohen-Or. Motionclip: Exposing human motion generation to clip space. *arXiv preprint arXiv:2203.08063*, 2022. 2, 3
- [42] Guy Tevet, Sigal Raab, Brian Gordon, Yonatan Shafir, Daniel Cohen-Or, and Amit H Bermano. Human motion diffusion model. arXiv preprint arXiv:2209.14916, 2022. 1,
- [43] Jonathan Tseng, Rodrigo Castellon, and Karen Liu. Edge: Editable dance generation from music. In *Proceedings of the IEEE/CVF Conference on Computer Vision and Pattern Recognition*, pages 448–458, 2023. 1, 2
- [44] Minz Won, Andres Ferraro, Dmitry Bogdanov, and Xavier Serra. Evaluation of cnn-based automatic music tagging models. *arXiv preprint arXiv:2006.00751*, 2020. 2
- [45] Minz Won, Keunwoo Choi, and Xavier Serra. Semisupervised music tagging transformer. arXiv preprint arXiv:2111.13457, 2021. 2, 3
- [46] Minz Won, Sergio Oramas, Oriol Nieto, Fabien Gouyon, and Xavier Serra. Multimodal metric learning for tag-based music retrieval. In ICASSP 2021-2021 IEEE International Conference on Acoustics, Speech and Signal Processing (ICASSP), pages 591–595. IEEE, 2021. 2
- [47] Minz Won, Justin Salamon, Nicholas J Bryan, Gautham J Mysore, and Xavier Serra. Emotion embedding spaces for matching music to stories. arXiv preprint arXiv:2111.13468, 2021. 2
- [48] Minz Won, Janne Spijkervet, and Keunwoo Choi. Music classification: beyond supervised learning, towards real-world applications. arXiv preprint arXiv:2111.11636, 2021.
- [49] Kailin Xu, Fanfan Ye, Qiaoyong Zhong, and Di Xie. Topology-aware convolutional neural network for efficient skeleton-based action recognition. In *Proceedings of the* AAAI Conference on Artificial Intelligence, pages 2866– 2874, 2022. 3
- [50] Guy Yariv, Itai Gat, Lior Wolf, Yossi Adi, and Idan Schwartz. Audiotoken: Adaptation of text-conditioned diffusion models for audio-to-image generation. arXiv preprint arXiv:2305.13050, 2023. 2
- [51] Zijie Ye, Haozhe Wu, and Jia Jia. Human motion modeling with deep learning: A survey. AI Open, 3:35–39, 2022.
- [52] Jianrong Zhang, Yangsong Zhang, Xiaodong Cun, Shaoli Huang, Yong Zhang, Hongwei Zhao, Hongtao Lu, and Xi Shen. T2m-gpt: Generating human motion from textual descriptions with discrete representations. arXiv preprint arXiv:2301.06052, 2023. 2
- [53] Huanyu Zhou, Qingjie Liu, and Yunhong Wang. Learning discriminative representations for skeleton based action recognition. In *Proceedings of the IEEE/CVF Conference on Computer Vision and Pattern Recognition*, pages 10608–10617, 2023. 3

- [54] Yuxuan Zhou, Chao Li, Zhi-Qi Cheng, Yifeng Geng, Xuansong Xie, and Margret Keuper. Hypergraph transformer for skeleton-based action recognition. *arXiv preprint arXiv:2211.09590*, 2022. 3
- [55] Zixiang Zhou and Baoyuan Wang. Ude: A unified driving engine for human motion generation. In *Proceedings of the IEEE/CVF Conference on Computer Vision and Pattern Recognition*, pages 5632–5641, 2023. 1, 2, 5, 7, 8, 12

Supplementary Material

A. Visualization of Multimodality Alignment

We show that our pretrained motion encoder \mathcal{E}_M and music encoder \mathcal{E}_A are able to encode input into embeddings in latent space which are easy to be clustered. However, as stated previously, they are not necessarily aligned in latent space because the encoders are trained separately. As shown in Fig. 8(a), (b), the embedding of motion sequence and music belonging to different styles are colored in differently, and it is clearly observed that embedding belonging to same style are close together, forming clusters in latent space. However, the embeddings obtained by pretrained encoders are not aligned in latent space. As shown in Fig. 8(c), motion embedding and music embedding belonging to same style locate separately, indicating large distance in high dimension latent space.

We show in Fig. 9 that adopting mappings $f_{M \to J}$ and $f_{A \to J}$ helps in aligning the motion and music embeddings in latent space remarkably. Fig. 9(a), (b) clearly conveys the mapping $f_{M \to J}$ and $f_{A \to J}$ preserve the manifold of embedding in high dimension space. In the meantime, Fig. 9(c) demonstrates the motion and music embeddings are well aligned in latent space.

B. Evaluation Results on Synthesis Videos

As shown in the supplementary video, we conducted a demonstration to showcase the accurate evaluation of dance and music consistency by our model. To achieve this, we synthesized several videos. Our approach involved sampling dance-music pairs from the AIOZ-GDANCE[21] dataset. In each video, there are two ground truth group dances that aligned with the music style, as well as two randomly selected dance movements from other styles. The Fig. 6 below illustrates the capability of our evaluation method in effectively discerning between matching dance-music pairs and inconsistent ones.

C. More Evaluation Results on Generated Motions

C.1. Visualization of Generated Motions

We present more dance motions generated by three different methods [25][38][55], and the corresponding ground truth dances in the supplementary video and the following figures. We organize the results by the style of the conditioning music. The generated dances and the GTs are sampled at FPS=30. For each music style, we randomly select 6 groups of the results from GT and [25][38][55]. respectively, and we crop the generated dance motions to segments of 30 sec length, and finally we evenly sample 10 frames per dance

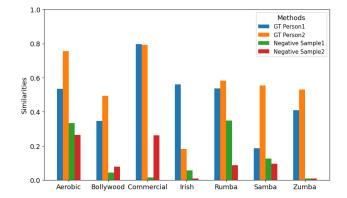


Figure 6. Evaluation results of our methods on synthesis videos of different styles in AIOZ-GDANCE[21] dataset. Dance-music pairs sampled from datasets achieve higher similarities compared to the negative samples. The similarities of negative sample of Irish and Zumba style are negative, so they are set to 0.01 for aesthetic purposes.

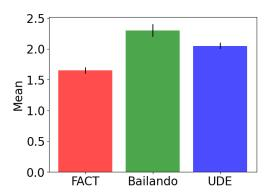


Figure 7. Average score of different algorithms annotated by 3 independent users. The results of user study are consistent with our metrics as shown in Sec. 4.3.

for the visualization. As shown in Sec. 4.3, we report the average MDSC of three methods organized by styles. It is recommended to go through the visualization and the results of Fig. 4 at the same time. For convenience, we list the relative relationship of MDSC of three methods[25][38][55] below:

- **BR** style, Bailando > UDE \approx FACT.
- **HO** style, Bailando > FACT > UDE.
- JB style, Bailando > FACT > UDE.
- **JS** style, Bailando > FACT > UDE.
- **KR** style, Bailando > FACT > UDE.
- LH style, UDE > FACT \approx Bailando.
- **LO** style, Bailando > FACT > UDE.
- MH style, UDE > Bailando > FACT.
- **PO** style, UDE \approx Bailando > FACT.

• WA style, FACT \approx UDE > Bailando.

C.2. User Study

Besides, to evaluate human preference of style consistency between music and dance. We apply user study on the generated motions of different music-conditioned dance generation algorithms. For each algorithm, we generate thirty 6-second clips. Five independent users are invited to rate the clips with score ranging from 1 to 3. 10 ground-truth clips are first represented before rating. The average score with error bar is shown in Fig. 7. The results of user study are consistent with our metrics as shown in Sec. 4.3.




Figure 8. Visualization of Embeddings Encoded by Pre-Trained Encoders. We show why embeddings obtained directly from pre-trained encoders are not aligned. a) Shows the results of motion embeddings obtained by \mathcal{E}_M , and embeddings belonging to different styles are colored accordingly. b) Shows the results of music embeddings encoded by \mathcal{E}_A . Similarly, different color indicates different music styles. c) Shows the motion and music embeddings are not aligned in joint space. * indicates music embedding, and • indicates motion embedding.




Figure 9. Visualization of Embeddings after Projection in Joint Space. We show the results after projected by adopting MLPs($f_{M \to J}$, $f_{A \to J}$) to joint latent space. a) Shows the motion embeddings in joint latent space. Embeddings belonging to different styles are colored differently. b) Music embeddings in joint space are visualized in similar manner. c) The motion embedding and music embedding are projected and aligned in joint latent space. * indicates music embedding, and • indicates motion embedding.

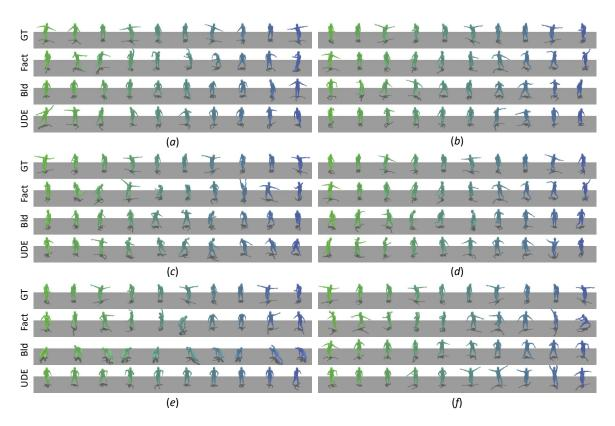


Figure 10. Visual Comparison of Dance Moves Generated by *BR* Style Music. The average MDSC: Bailando > UDE \approx FACT.

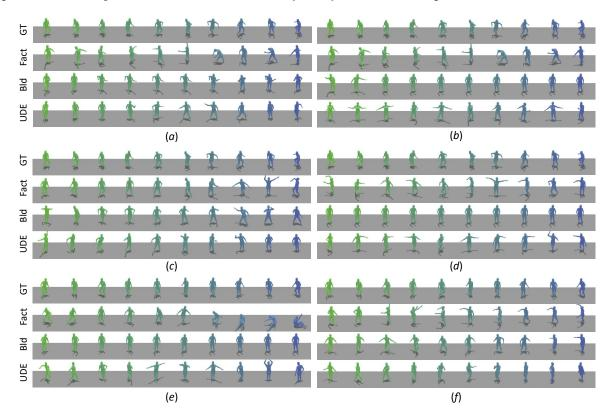


Figure 11. Visual Comparison of Dance Moves Generated by HO Style Music. The average MDSC: Bailando > FACT > UDE.

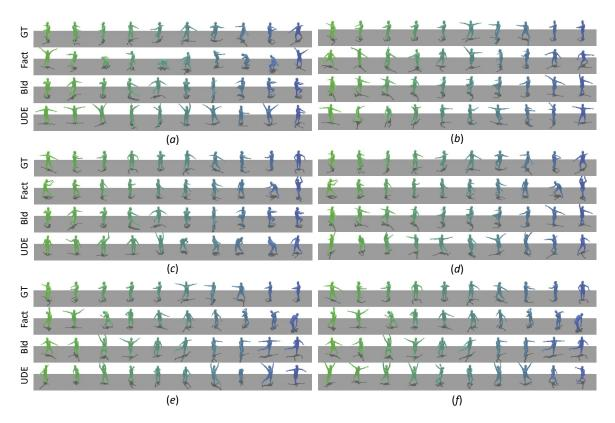


Figure 12. **Visual Comparison of Dance Moves Generated by** *JB* **Style Music.** The average MDSC: Bailando > FACT > UDE.

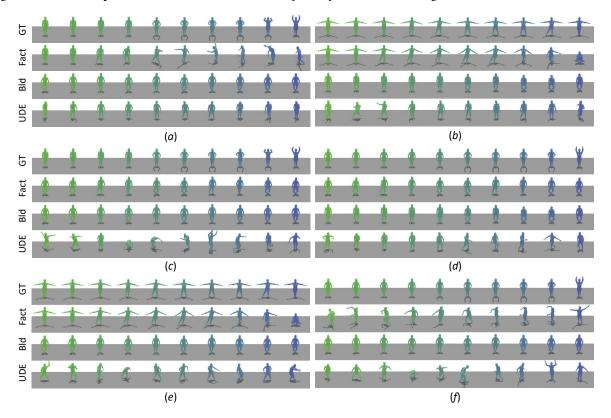


Figure 13. Visual Comparison of Dance Moves Generated by JS Style Music. The average MDSC: Bailando > FACT > UDE.

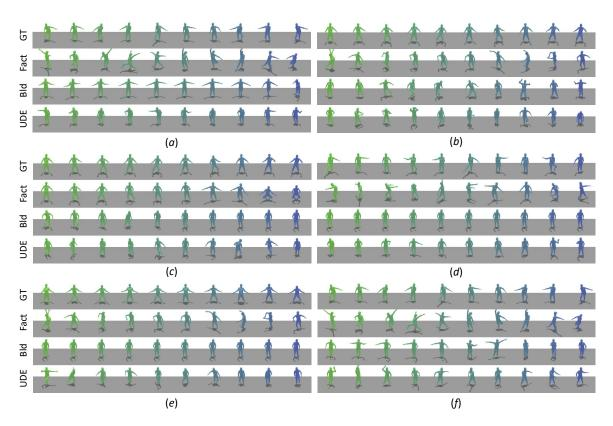


Figure 14. **Visual Comparison of Dance Moves Generated by** *KR* **Style Music.** The average MDSC: Bailando > FACT > UDE.

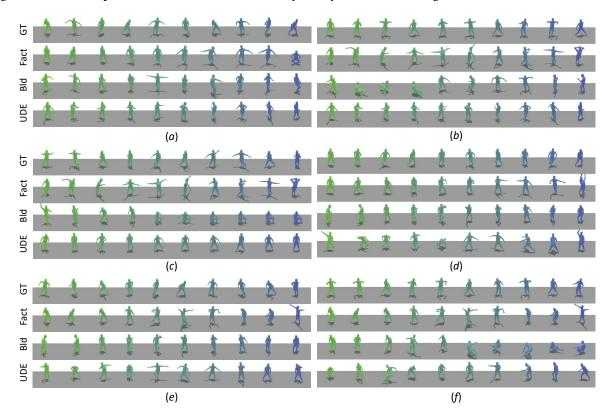


Figure 15. Visual Comparison of Dance Moves Generated by *LH* Style Music. The average MDSC: UDE > FACT \approx Bailando.

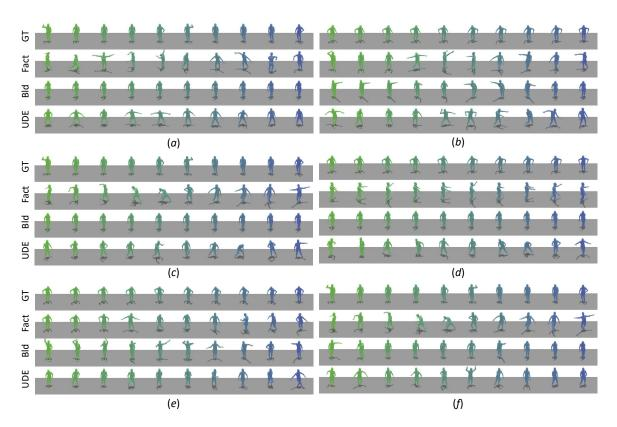


Figure 16. **Visual Comparison of Dance Moves Generated by** *LO* **Style Music.** The average MDSC: Bailando > FACT > UDE.

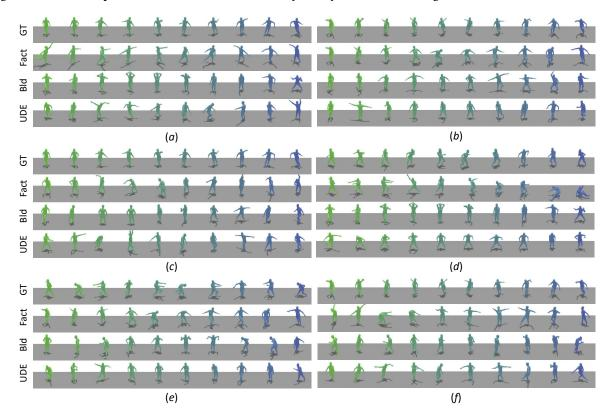


Figure 17. Visual Comparison of Dance Moves Generated by MH Style Music. The average MDSC: UDE > Bailando > FACT.

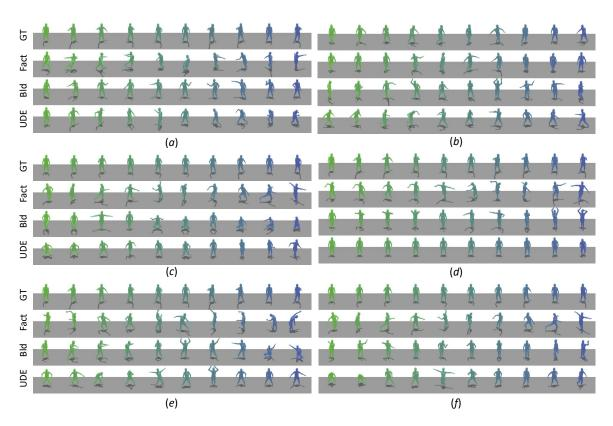


Figure 18. Visual Comparison of Dance Moves Generated by PO Style Music. The average MDSC: UDE \approx Bailando > FACT.

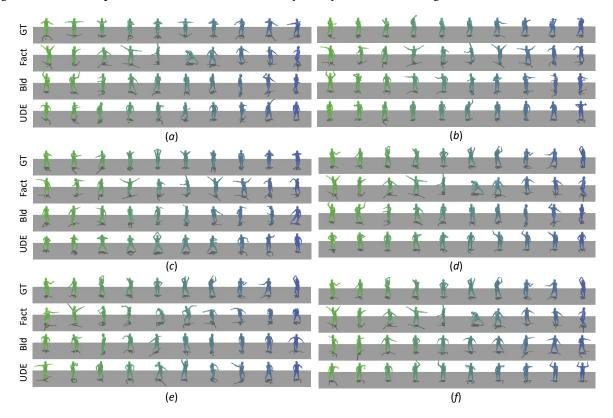


Figure 19. Visual Comparison of Dance Moves Generated by WA Style Music. The average MDSC: FACT \approx UDE > Bailando.