Mixed variational flows for discrete variables

Gian Carlo Diluvi Department of Statistics University of British Columbia

Benjamin Bloem-Reddy Tre Department of Statistics Depar bia University of British Columbia Universit {gian.diluvi, benbr, trevor}@stat.ubc.ca

Trevor Campbell Department of Statistics University of British Columbia

Abstract

Variational flows allow practitioners to learn complex continuous distributions, but approximating *discrete* distributions remains a challenge. Current methodologies typically embed the discrete target in a continuous space—usually via continuous relaxation or dequantization—and then apply a continuous flow. These approaches involve a surrogate target that may not capture the original discrete target, might have biased or unstable gradients, and can create a difficult optimization problem. In this work, we develop a variational flow family for discrete distributions without any continuous embedding. First, we develop a Measure-preserving And Discrete (MAD) invertible map that leaves the discrete target invariant, and then create a mixed variational flow (MAD Mix) based on that map. Our family provides access to i.i.d. sampling and density evaluation with virtually no tuning effort. We also develop an extension to MAD Mix that handles joint discrete and continuous models. Our experiments suggest that MAD Mix produces more reliable approximations than continuous-embedding flows while requiring orders of magnitude less compute.

1 INTRODUCTION

The Bayesian statistical framework allows practitioners to model complex relationships between variables of interest and to incorporate expert knowledge as part of inference in a principled way. This has become crucial with the advent of heterogeneous data, which is typically modeled using a mix of continuous and discrete latent variables. One popular methodology for inference in Bayesian models is variational inference (VI) (Jordan et al., 1999; Wainwright and Jordan, 2008), which involves finding a distribution in a variational family of candidate distributions that minimizes a divergence to the posterior. Distributions in the variational family usually enable both i.i.d. draws and tractable density evaluation, which allows practitioners to assess the quality of (and therefore optimize) the approximate distribution by estimating, e.g., the evidence lower bound (ELBO) (Blei et al., 2017).

State-of-the-art variational methods have been very successful in approximating *continuous* distributions. Of particular interest to this work are normalizing flows (Tabak and Turner, 2013; Dinh et al., 2015; Rezende and Mohamed, 2015; Kobyzev et al., 2020; Papamakarios et al., 2021), which leverage repeated applications of flexible bijective transformations to construct highly expressive approximations. Under mild conditions, some normalizing flows are universal approximators of continuous distributions when the number of repeated applications of the transformation (i.e., the *depth* of the flow) grows to infinity (Huang et al., 2018, 2020; Kong and Chaudhuri, 2020; Zhang et al., 2020; Lee et al., 2021). In recent work, Xu et al. (2023) designed flowbased variational families that have compute/accuracy trade-off theoretical guarantees, and which circumvent the need to optimize the parameters of the flow.

In contrast with the continuous setting, work on normalizing flows for approximating *discrete* distributions has been more limited. Bijections between discrete sets i.e., permutations—can only rearrange the probability masses among the discrete values without changing their values (Papamakarios et al., 2021). Recent work has addressed this issue by embedding the discrete target distribution in a continuous space in various ways, and then approximating it with continuous flows.

One way to do this is to approximate the discrete distribution of interest with a continuous relaxation (Maddison et al., 2017; Jang et al., 2017; Tran et al., 2019; Hoogeboom et al., 2019). In this case, one con-

Proceedings of the 27th International Conference on Artificial Intelligence and Statistics (AISTATS) 2024, Valencia, Spain. PMLR: Volume 238. Copyright 2024 by the author(s).

structs a surrogate continuous distribution in the simplex parametrized by a temperature—at zero temperature, the approximation becomes the original discrete target. But relaxing a discrete distribution to a continuous one introduces a trade-off between the fidelity of the approximation and the difficulty of learning the flow: a low temperature distribution will be very "peaky" near the vertices of the simplex, causing gradient instability. Another continuous-embedding strategy is dequantization (Uria et al., 2013; Theis et al., 2016; Hoogeboom et al., 2021a; Nielsen et al., 2020; Zhang et al., 2021; Chen et al., 2022), whereby one adds continuous noise to the atoms of the discrete distribution. However, dequantization-based methodologies are incompatible with categorical data since switching the labels results in a different dequantization. This was partially addressed by Hoogeboom et al. (2021b), who replaced the rounding operation used to quantize the continuous surrogate with an argmax. However, Argmax flows still require careful—and expensive—tuning of the parameters of the flow. Previous work has also considered transformations that update discrete states by thresholding a continuous neural network (Hoogeboom et al., 2019; van den Berg et al., 2021; Tomczak, 2021), but this can bias the gradient estimates of the continuous flow. Yet another option is to encode a discrete distribution into a continuous distribution and optimize the encoder (Ziegler and Rush, 2019; Lippe and Gavves, 2021). But approximating a surrogate target density that takes values in an inherently different space introduces error even if the optimal approximation is eventually found.

In this work, we develop a flow-based variational family to approximate discrete distributions without embedding them into a continuous space. Our family is based on a new Measure-preserving And Discrete (MAD) map that leaves the discrete target invariant. The key idea behind MAD is to augment the discrete target with uniform variables, which we use to update each discrete variable via an inverse-CDF-like deterministic move. We then use the MAD map as a building block in a mixed variational flow (MixFlow) (Xu et al., 2023), which averages over repeated applications of MAD. We call the resulting variational family MAD Mix. Unlike the MixFlow instantiation in Xu et al. (2023), which assumes that the target distribution is continuous, our family is specifically designed to learn discrete distributions—both ordinal and categorical. We also show how to combine MAD with the discretized Hamiltonian dynamics from Xu et al. (2023) to approximate joint continuous and discrete targets, e.g., mixture models. Through multiple experiments, we compare MAD Mix with several continuous-embedding normalizing flows, with mean-field VI (Wainwright and Jordan, 2008), and with Gibbs sampling. Our results show comparable sampling quality to Gibbs sampling, but with the ability to evaluate the density of the approximation—and therefore to assess its quality via the ELBO—as well as better training efficiency, stability, and approximation quality than dequantization, Argmax flows, and Concrete normalizing flows.

2 BACKGROUND

Consider a target distribution π on a set \mathcal{X} . We assume that $x \in \mathcal{X}$ can contain both discrete- and real-valued elements, and that π admits a density with respect to a product of Lebesgue and counting measures on their respective real-valued and discrete components. We will use the same symbol to denote both a distribution and its density. In the setting of Bayesian inference, π is a posterior distribution whose density we can only evaluate up to a normalizing constant, $\pi(x) = p(x)/Z$, where p is known but $Z = \int p$ is not.

In its most common form, variational inference (VI) refers to approximating π with an element q^* of a family of parametric variational approximations $\mathcal{Q} = \{q_{\lambda} \mid \lambda \in \Lambda\}$. Usually, $q^* = q_{\lambda^*}$ is chosen to minimize the Kullback–Leibler (KL) divergence (Kullback and Leibler, 1951) between elements in \mathcal{Q} and π :

$$\lambda^{\star} = \operatorname*{arg\,min}_{\lambda \in \Lambda} \mathcal{D}_{\mathrm{KL}} \left(q_{\lambda} || \pi \right)$$
(1)
=
$$\operatorname*{arg\,min}_{\lambda \in \Lambda} \int_{\mathcal{X}} q_{\lambda}(x) \log \frac{q_{\lambda}(x)}{p(x)} \, \mathrm{d}x.$$

The normalizing constant Z can be factored out of the KL divergence, which results in the optimization problem in Eq. (1) (Blei et al., 2017). Typically, Qis designed to allow both density evaluation and i.i.d. sampling from its elements. This enables the use of stochastic gradient optimization algorithms to find a stationary point of Eq. (1) (e.g., Ranganath et al., 2014; Kucukelbir et al., 2017).

Normalizing flows (Tabak and Turner, 2013; Rezende and Mohamed, 2015; Dinh et al., 2015; Kobyzev et al., 2020; Papamakarios et al., 2021) are a common approach to design such a Q. Normalizing flows build an approximation q_{λ} by applying a differentiable bijective map T_{λ} that also has a differentiable inverse—i.e., a diffeomorphism—to a reference distribution q_0 on \mathcal{X} : $q_{\lambda} = T_{\lambda}q_0$. Here, $T_{\lambda}q_0$ is the pushforward of q_0 under T_{λ} . In practice, T_{λ} is built by composing multiple "simple" maps $T_{\lambda} = T_{N,\lambda_N} \circ \cdots \circ T_{1,\lambda_1}$, each with its own parameters λ_n . If each T_{n,λ_n} is invertible and differentiable then so is the resulting T_{λ} . Recent work has focused on designing maps T_{n,λ_n} that satisfy two desiderata: the simple maps are easy to evaluate, invert, and differentiate, and the resulting family is highly expressive (e.g., it is a universal approximator

as in Huang et al. (2018, 2020); Kong and Chaudhuri (2020); Zhang et al. (2020); Lee et al. (2021)). If x is real-valued, the density of q_{λ} can be written down using the determinant Jacobian of T_{λ} , $J_{\lambda}(x) := |\nabla_x T_{\lambda}(x)|$. Specifically, using the change-of-variables formula,

$$q_{\lambda}(x) = \frac{q_0(T_{\lambda}^{-1}(x))}{J_{\lambda}(T_{\lambda}^{-1}(x))}, \qquad x \in \mathcal{X}.$$
 (2)

If x is discrete, the change-of-variables formula does not contain a determinant Jacobian term and so Eq. (2) becomes $q_{\lambda}(x) = q_0(T_{\lambda}^{-1}(x))$. However, bijections on discrete spaces are just permutations, and so it is impossible to build expressive approximations in this setting.

Beyond issues with discrete variables, normalizing flows require practitioners to optimize the flow parameters λ as in Eq. (1), which can introduce additional optimization-related problems. This is because the optimization in Eq. (1) is the only means for the variational approximation q_{λ} to adapt to the target π . Recent work addresses this issue by constructing flows with diffeomorphisms that are also ergodic and measure-preserving for π (Xu et al., 2023). A map T_{λ} is ergodic for π if, when applied repeatedly, it does not get "stuck" in any non-trivial regions of \mathcal{X} , i.e., if $T_{\lambda}(A) = A$ implies $\pi(A)$ is either 0 or 1 for any measurable $A \subseteq \mathcal{X}$. T_{λ} is measure-preserving for π if it leaves the distribution of samples from π invariant, that is, if $X \sim \pi$ implies $T_{\lambda}(X) \sim \pi$. A measure-preserving and ergodic map T_{λ} has the property that averaging repeated applications of T_{λ} will approximate expectations under π (Birkhoff, 1931; Eisner et al., 2015, Corollary 11.2):

Theorem 2.1 (Birkhoff (1931)). If $T : \mathcal{X} \to \mathcal{X}$ is measure-preserving and ergodic for π , then for any $f \in L^1(\pi)$

$$\lim_{N \to \infty} \frac{1}{N} \sum_{n=0}^{N-1} f(T^n x) = \int_{\mathcal{X}} f \, \mathrm{d}\pi, \qquad \pi \text{-}a.e. \ x \in \mathcal{X}.$$

Leveraging this result, a mixed variational flow (Xu et al., 2023), or *MixFlow*, is a mixture of repeated applications of a measure-preserving and ergodic T_{λ} . Regardless of whether x is real- or discrete-valued, MixFlows have MCMC-like convergence guarantees in that they converge to the target in total variation for any value of λ (Xu et al., 2023, Theorems 4.1–4.2):

$$q_{N,\lambda} := \frac{1}{N} \sum_{n=0}^{N-1} T_{\lambda}^{n} q_{0},$$
$$\lim_{N \to \infty} \mathcal{D}_{\mathrm{TV}} \left(q_{N,\lambda}, \pi \right) = 0, \quad \forall \lambda \in \Lambda$$

The density $q_{N,\lambda}$ for real-valued $x \in \mathcal{X}$ can be evaluated

by backpropagating the flow:

$$q_{N,\lambda}(x) = \frac{1}{N} \sum_{n=0}^{N-1} \frac{q_0(T_\lambda^{-n}(x))}{\prod_{j=1}^n J_\lambda(T_\lambda^{-j}(x))},$$
(3)

with $J_{\lambda}(x) = |\nabla_x T_{\lambda}(x)|$. Furthermore, i.i.d. samples can be generated by repeatedly pushing samples from q_0 through T_{λ} :

$$n \sim \mathsf{Unif}\{0, \ldots, N-1\}, \quad X_0 \sim q_0, \quad T^n_\lambda(X_0) \sim q_{N,\lambda}.$$

Although the theoretical guarantees for MixFlows hold for continuous and discrete x, the instantiation provided by Xu et al. (2023) only applies to real-valued variables since it is based on Hamiltonian dynamics. Furthermore, as with normalizing flows, the density formula in Eq. (3) is only valid for continuous x. In the next section, we develop a measure-preserving map for discrete distributions and then show how to construct a MixFlow based on it, including extending the density formula from Eq. (3) to that setting.

3 MEASURE-PRESERVING AND DISCRETE MIXFLOWS (MAD MIX)

In this section, we develop a novel measure-preserving bijection for discrete variables that does not embed the underlying distribution in a continuous space and that can be used in flow-based VI methodologies. We call this map MAD since it is Measure-preserving And Discrete. The key idea behind MAD is to augment the target density with a set of auxiliary uniform variables, which we then use to update the discrete components. Fig. 1 shows a single pass of the MAD map and Algorithm 1 contains pseudocode to evaluate it. We then construct a MixFlow based on the MAD map (MAD Mix) and discuss how to extend MAD Mix to work with joint discrete and continuous variables by combining it with the prior work on MixFlows in Xu et al. (2023).

3.1 Measure-preserving and discrete map

To build intuition, we first consider a simplified example where we approximate a univariate discrete target π . Without loss of generality, we assume $\mathcal{X} = \mathbb{N}$. In Section 3.2, we discuss how to use this simplification as a stepping stone for the case where π is multivariate. We start by considering an augmented target density that contains a uniform variable $u \in [0, 1]$:

$$\tilde{\pi}(x, u) = \pi(x) \mathbb{1}_{[0,1]}(u).$$

We use u to sequentially update the value of x with an inverse-CDF deterministic update. Specifically, recall that if X is a random variable with cdf F and quantile

function $Q(u) = \inf\{x \mid F(x) \ge u\}, u \in [0, 1]$, then the random variable Q(U), with $U \sim \text{Unif}[0, 1]$, has cdf F(Devroye, 1986, Theorem 2.1). We leverage this fact and construct our map T_{MAD} by composing three steps. First we will transform u into a variable $\rho \in (0, 1)$ that is in a direct inverse-CDF relationship with x. Then we will update ρ through an ergodic operator, which in turn will induce a deterministic inverse-CDF update of x. Finally, we transform ρ back into u. We detail each step below.

(1) Mapping uniform to ρ -space Let F denote the CDF of π and define F(0) = 0. Then we transform the uniform variable u into ρ :

$$\rho = F(x-1) + u\pi(x).$$

While u and x are independent a priori, this update introduces a dependence relationship between them by allowing the uniform variable to switch between two interpretations: $\rho \in [0, 1]$ is the usual uniform [0, 1] variable in the inverse-CDF method for drawing x, while u can be thought of as a proportion of the mass at x and is independent of the value of x. The first two panels of Fig. 1 show an example where x = 2, $\pi(2) = 0.4$, and u = 0.75. Here, u indicates that ρ lies 75% of the way between x = 1 and x = 2, and hence $\rho = F(1) + 0.75\pi(2) = 0.1 + 0.75 \times 0.4 = 0.4$. The Jacobian of this transformation w.r.t. u is $\pi(x)$.

(2) State update We now do a shift in ρ -space:

$$\tilde{\rho} = \rho + \xi \mod 1$$

where $\xi \in \mathbb{R}$. If ξ is irrational then this is an ergodic transformation for the uniform distribution; in our experiments we used $\xi = \pi/16$. The Jacobian of this transformation w.r.t. ρ is 1 (see Lemma G.1). Since ρ is marginally uniform [0, 1], the shift by ξ preserves its distribution. But note that ρ and x are jointly in an inverse-CDF relationship; so in order to preserve the joint uniform distribution on ρ and inverse-CDF value x, we also need to update x using the inverse-CDF method described before:

$$x' = Q(\tilde{\rho}), \quad Q(p) := \min\{l \in \mathbb{N} \mid F(l) > p\}, p \in [0, 1].$$

This transformation leaves the joint (ρ, x) distribution invariant. A similar idea is used by Xu et al. (2023); Murray and Elliot (2012); Neal (2012).

(3) Mapping back from ρ -space to *u*-space We finally map $\tilde{\rho}$ back to *u*-space:

$$u' = \frac{\tilde{\rho} - F(x'-1)}{\pi(x')}$$

The Jacobian of this transformation w.r.t. $\tilde{\rho}$ is $1/\pi(x')$. Because $\tilde{\rho}$ is marginally uniform [0, 1] and x' is in an inverse-CDF relationship with it after steps (1) and (2), this final step ensures that u', x' are independent and drawn from the augmented target $\tilde{\pi}(x, u)$. Therefore, steps (1)–(3) together leave $\tilde{\pi}(x, u)$ invariant.

3.2 Multivariate MAD map

We now extend T_{MAD} to the case where π has M discrete variables. Again without loss of generality, we encode these as $\mathcal{X} = \mathbb{N}^M$. Our extension of T_{MAD} to this setting is inspired by the deterministic MCMC samplers in Neal (2012); Murray and Elliot (2012) and the Gibbs samplers in Geman and Geman (1984); Gelfand and Smith (1990); Neklyudov et al. (2021). Specifically, T_{MAD} will mimic a single pass of a Gibbs sampler targeting π , i.e., each iteration involves generating a sample from the full conditional distributions of π : $\pi_m(x_m \mid x_1, ..., x_{m-1}, x_{m+1}, ..., x_M)$ for $m = 1, \ldots, M$. We achieve this by sequentially applying the univariate MAD map to each full conditional. For this purpose, we introduce M auxiliary uniform variables $u \in [0,1]^M$ to drive the updates of x via deterministic inverse-CDF transforms and consider an augmented target density:

$$\tilde{\pi}(x,u) = \pi(x) \mathbb{1}_{[0,1]^M}(u).$$

Given values of (x, u), T_{MAD} will sequentially update the *m*th entries of *x* and *u*, (x_m, u_m) , to (x'_m, u'_m) given the current values of *x*, $(x'_1, \ldots, x'_{m-1}, x_{m+1}, \ldots, x_M)$. Specifically, we construct $T_{\text{MAD}} = T_M \circ \cdots \circ T_1$ where each individual map T_m is a pass of the MAD map for univariate discrete distributions targeting the augmented full conditional $\tilde{\pi}_m(x_m, u_m) = \pi_m(x_m)\mathbb{1}_{[0,1]}(u_m)$ (where we omit conditioning in the notation for brevity). Note that T_m only modifies (x_m, u_m) for each *m*, mimicking the sequential sampling from the full conditionals in Gibbs sampling, where one conditions on the latest available value of each variable. Algorithm 1 shows a single pass of T_{MAD} .

3.3 Theoretical properties of the MAD map

Now we show that our construction of T_{MAD} has a tractable inverse and that it leaves the augmented target $\tilde{\pi}$ invariant. We also show how to compute the density of pushforwards through T_{MAD} .

 T_{MAD} is invertible Each map T_m is invertible: computing T_m^{-1} is equivalent to evaluating T_m with the inverse shift $-\xi$. Hence evaluating T_{MAD}^{-1} amounts to propagating each flow T_m forward with a negative shift and in reverse order (i.e., starting from T_M since $T_{\text{MAD}}^{-1} = T_1^{-1} \circ \cdots \circ T_M^{-1}$).

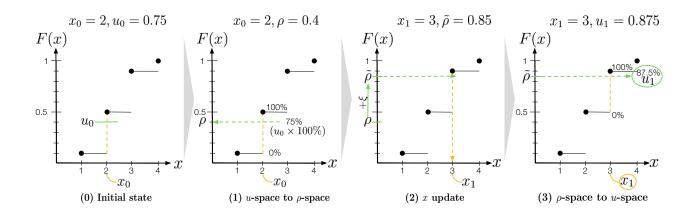


Figure 1: One application of the MAD map to the initial values $(x_0, u_0) = (2, 0.75)$ with target probabilities $\pi = \mathsf{Categorical}(0.1, 0.4, 0.4, 0.1)$. Each plot contains the CDF of π . In the first plot, u_0 represents the proportion of mass between $x_0 = 2$ and 1. In the second plot, u_0 is transformed into ρ —which indicates where in the CDF of π the initial value x_0 lies at. Then, in the third plot, ρ is shifted vertically by $\xi = 0.45$ to $\tilde{\rho}$, which produces a new value x_1 via the inverse-CDF trick. Finally, $\tilde{\rho}$ gets transformed into u_1 , which represents the proportion of mass between $x_1 = 3$ and 2.

Algorithm 1 MAD map	
1:]	procedure $T_{MAD}(x, u; \pi, \xi)$
2:	$J \leftarrow 1$
3:	for $m = 1, \ldots, M$ do
4:	// Note: π_m , F_m , and Q_m are for the
5:	$//$ augmented conditional distribution of x_m
6:	// given the partially updated state
7:	$//(x_1',\ldots,x_{m-1}',x_{m+1},\ldots,x_M).$
8:	(1) Mapping uniform to ρ -space:
9:	$\rho_m \leftarrow F_m(x_m - 1) + u_m \pi_m(x_m)$
10:	(2) State update:
11:	$\tilde{\rho}_m \leftarrow \rho + \xi \mod 1$
12:	(3) Mapping back ρ -space to <i>u</i> -space:
13:	$x'_m \leftarrow Q_m(\tilde{\rho}_m)$
14:	$u'_m \leftarrow \frac{\tilde{\rho}_m - F_m(x'_m - 1)}{\pi_m(x'_m)}$
15:	$J \leftarrow J \cdot \pi_m(x_m) / \pi_m(x_m')$
16:	end for
17:	$\mathbf{return} x', u', J$
18: 0	end procedure

Density of pushforward under T_{MAD} Care is needed since the standard change-of-variables formula only applies when all the variables are either real or discrete. In our setting, x is discrete and u is real, so we develop a change of variables analogue for this setting in Proposition G.3. Denote by $T_{d}(x, u)$ and $T_{c}(x, u)$ the discrete and continuous components of T_{MAD} , respectively: $T_{\text{MAD}}(x, u) = (x', u') := (T_{d}(x, u), T_{c}(x, u))$. By Proposition G.3, for $(X, U) \sim g$ from some base distribution g and $(X', U') = T_{\text{MAD}}(X, U)$, the density

of
$$(X', U')$$
 is

$$\frac{g(T_{\text{MAD}}^{-1}(x', u'))}{J_{\text{c}}(T_{\text{MAD}}^{-1}(x', u'))},$$

$$J_{\text{c}}(x, u) = |\nabla_{u}T_{\text{c}}(x, u)| = \prod_{m=1}^{M} \frac{\pi_{m}(x_{m})}{\pi_{m}(x'_{m})},$$
(4)

where $J_{c}(x, u)$ is the product of the Jacobians from Steps (1)–(3) since T_{m} only affects (x_{m}, u_{m}) .

 T_{MAD} is measure-preserving for $\tilde{\pi}$ We now show in three steps that $T_{\text{MAD}} = T_M \circ \cdots \circ T_1$ is measurepreserving for $\tilde{\pi}$. First we show in Proposition 3.1 that each T_m is measure-preserving for the corresponding full conditional $\tilde{\pi}_m$. Then we show in Proposition 3.2 that a map that only modifies some values of its input and is measure-preserving for the full conditional of those values is also measure-preserving for the joint distribution. The result then follows from the fact that a composition of measure-preserving maps for $\tilde{\pi}$ is also measure-preserving for $\tilde{\pi}$.

Proposition 3.1. $T_m \tilde{\pi}_m = \tilde{\pi}_m$.

Proposition 3.2. Let $\pi(dx_1, dx_2)$ be a measure defined on $\mathcal{X}_1 \times \mathcal{X}_2 \subseteq \mathbb{R}^{d_1} \times \mathbb{R}^{d_2}$. with disintegration $\pi(dx_1, dx_2) = \pi_1(dx_1)\pi_{2|1}(dx_2, x_1)$. Let $T_{x_1}(x_2)$ be a $\pi_{2|1}$ -measure-preserving transformation. Then $T(x_1, x_2) := (x_1, T_{x_1}(x_2))$ is π -measure-preserving.

The proof of Proposition 3.1 is based on the argument in Murray and Elliot (2012) and amounts to using the change-of-variables formula in Proposition G.3 to directly compute the density of the pushforward, which Algorithm 2 MAD Mix logdensity

1: procedure $\log q_N(x, u; N, q_0, \pi, \xi)$ 2: $L \leftarrow 0$ 3: $w_0 \leftarrow \log q_0(x, u)$ for $n = 1, \dots, N-1$ do $x, u, J \leftarrow T_{MAD}^{-1}(x, u; \pi, \xi)$ (see Algorithm 1) 4: 5: $L \leftarrow L + \log J$ 6: $w_n \leftarrow \log q_0(x, u) - L$ 7:end for 8: 9: return LogSumExp $(w_0, \ldots, w_{N-1}) - \log N$ 10: end procedure

coincides with $\tilde{\pi}_m$. Proposition 3.2 is proved by disintegrating the base measure into its full conditionals, applying the measure-preserving property, and then integrating back w.r.t. the joint measure. Complete proofs are in Appendix G.

3.4 Approximating discrete distributions with MAD Mix

Now we show how to use T_{MAD} to approximate discrete distributions. Let q_0 be a reference distribution on $\mathcal{X} \times [0, 1]^M$. We construct a MixFlow (Xu et al., 2023) q_N based on the MAD map, i.e., a mixture of repeated applications of T_{MAD} . We can express the density of the approximation applying the formula for the density under a single pass of T_{MAD} in Eq. (4) to each element in the mixture:

$$q_N(x,u) = \frac{1}{N} \sum_{n=0}^{N-1} \frac{q_0(T_{\text{MAD}}^{-n}(x,u))}{\prod_{j=1}^n J_c(T_{\text{MAD}}^{-j}(x,u))}.$$
 (5)

The density Eq. (5) can be computed efficiently by caching the determinant Jacobians during backpropagation, as shown in Algorithm 2 (which is an instantiation of Xu et al. (2023, Algorithm 2)). Sampling from q_N can be done by first drawing an $n \sim \text{Unif}\{0, \ldots, N-1\}$, then drawing $(X, U) \sim q_0$, and finally pushing (X, U)through T^n_{MAD} . Our variational family has no parameters other than N, so that tracking the ELBO is done to assess the quality of the approximation rather than to optimize any parameters—a costly operation needed in other variational methodologies.

3.5 Approximating joint discrete and continuous distributions with MAD Mix

Many practical situations with discrete variables also contain continuous variables. We show how to combine our map T_{MAD} with the instantiation for continuous variables based on uncorrected Hamiltonian dynamics in Xu et al. (2023). Suppose we have a target density $\pi(x_c, x_d)$ on $\mathcal{X}_c \times \mathcal{X}_d$, where $\mathcal{X}_c \subseteq \mathbb{R}^{M_c}$ is a space of continuous variables and $\mathcal{X}_d \subseteq \mathbb{N}^{M_d}$ is a space of discrete variables. We consider the following augmented target density on $\mathcal{X}_{c} \times \mathbb{R}^{M_{c}} \times [0,1] \times \mathcal{X}_{d} \times [0,1]^{M_{d}}$:

$$\tilde{\pi}(x_{c}, m, u_{c}, x_{d}, u_{d}) = \pi(x_{c}, x_{d})r(m)\mathbb{1}_{[0,1]^{M_{d}+1}}(u_{c}, u_{d}).$$

Above, we introduced $M_d + 1$ uniform variables and M_c momentum variables m with density $r(m) = \prod_i r_0(m_i)$, where r_0 is a base distribution (we used Laplace in our experiments). Xu et al. (2023) describe a measurepreserving map H that mimics uncorrected Hamiltonian dynamics. We combine their map and ours into a mixed map \hat{T} that sequentially updates all variables: $\hat{T} = \hat{T}_{MAD} \circ \hat{H} := (\text{Id}, T_{MAD}) \circ (H, \text{Id})$, where Id is an identity map of the appropriate dimension and we use a hat to denote extension by the identity map. That is, \hat{T} is defined in two steps via

$$\begin{array}{c} (x_{\mathrm{c}}, m, u_{\mathrm{c}}, x_{\mathrm{d}}, u_{\mathrm{d}}) \stackrel{H}{\longmapsto} (x'_{\mathrm{c}}, m', u'_{\mathrm{c}}, x_{\mathrm{d}}, u_{\mathrm{d}}) \\ & \stackrel{\hat{T}_{\mathrm{MAD}}}{\longmapsto} (x'_{\mathrm{c}}, m', u'_{\mathrm{c}}, x'_{\mathrm{d}}, u'_{\mathrm{d}}) \end{array}$$

Since the continuous and discrete maps are measurepreserving for their respective full conditionals, it follows from Proposition 3.2 that they are also measurepreserving for $\tilde{\pi}$. Therefore, \hat{T} is also measurepreserving for $\tilde{\pi}$ since it composes (the identityextended) H and T_{MAD} .

Let $\tilde{q}_N = N^{-1} \sum_{n=0}^{N-1} \hat{T}^n q_0$ with a reference q_0 over the augmented space. Then the density $\tilde{q}_N(\mathbf{x})$ with $\mathbf{x} = (x_c, m, u_c, x_d, u_d)$ can be evaluated by inverting \hat{T} and multiplying the two Jacobians:

$$\frac{1}{N} \sum_{n=0}^{N-1} \frac{q_0(\hat{T}^{-1}(\mathbf{x}))}{\prod_{j=1}^n \hat{J}_c(\hat{T}_{\text{MAD}}^{-1} \circ \hat{T}^{-j+1}(\mathbf{x})) \hat{J}_{\text{Ham}}(\hat{T}^{-j}(\mathbf{x}))},$$

with $\hat{J}_{c}(\mathbf{x})$ the identity-extended version of $J_{c}(x)$ and \hat{J}_{Ham} the extended Jacobian of H (see Xu et al., 2023).

3.6 Comparison with existing deterministic MCMC methods

The MAD map is inspired by deterministic Markov chain Monte Carlo (MCMC) samplers (Murray and Elliot, 2012; Neal, 2012; Chen et al., 2016; Wolf and Baum, 2020; Neklyudov et al., 2020, 2021; Ver Steeg and Galstyan, 2021; Seljak et al., 2022; Neklyudov and Welling, 2022), which provide a first step in designing tractable ergodic and measure-preserving maps. Most of these, however, are designed with sampling as the only goal and thus do not have a tractable inverse map. Our work is the first to keep track of the inverse map and use the resulting deterministic MCMC operator within a flow-based variational family.

Of most relevance to this work are the deterministic MCMC operators developed by Neal (2012); Murray

and Elliot (2012); Neklyudov et al. (2021), and particularly the discrete map from Murray and Elliot (2012). However, instead of switching their uniform variables between two spaces (i.e., u-space and ρ -space in our case) to drive the discrete updates, Murray and Elliot (2012) only work in ρ -space and impose an additional restriction on the last uniform update to ensure measure invariance. Another major difference with our work is that they propose using the same update for continuous variables. This requires access to the reverse MCMC operator, which limits the applicability of their methodology. Instead, we extend MixFlows to learn jointly discrete and continuous target distributions with Proposition 3.1, and then develop a MixFlow instantiation for this setting based on our new MAD map and the discretized uncorrected Hamiltonian dynamics from Xu et al. (2023).

4 EXPERIMENTS

In this section, we compare the performance of MAD Mix against Gibbs sampling (Geman and Geman, 1984; Gelfand and Smith, 1990), mean-field VI (Wainwright and Jordan, 2008), dequantization (Uria et al., 2013; Theis et al., 2016), Argmax flows (Hoogeboom et al., 2021b), and Concrete relaxations (Maddison et al., 2017; Jang et al., 2017). For the three continuousembedding flow-based methods, we implemented a Real NVP normalizing flow (Dinh et al., 2017). The discrete components were either dequantized, argmaxed, or approximated with Concrete relaxations. We consider five discrete experiments and four joint discrete and continuous experiments (all with real-world data). For each experiment, we performed a wide architecture search with different settings for the normalizing flows. See Appendix A for more details. All experiments were conducted on a machine with an Apple M1 chip and 16GB of RAM. Code to reproduce experiments is available at https://github.com/giankdiluvi/madmix.

Fig. 2 presents a summary of our experiments. MAD Mix obtains good approximations across the board at a fraction of the compute cost of dequantization, Argmax flows, and Concrete-relaxed flows. The time plot includes the time necessary to train all the flows in the architecture search. Since training the flow is a computational bottleneck, we also show a separate set of boxplots for the time required to evaluate the density of the approximation after training. This shows that, although density evaluation is computationally cheap given a trained flow, optimization can be costly and should be accounted for in the compute budget. We also found that Concrete-relaxed flows were prone to numerical instability and could not always be inverted for density evaluation in more complex examples, as shown by their omission in Fig. 2b. This behaviour has been documented in the past (e.g., Dinh et al., 2017, Sec. 3.7). Gibbs sampling and mean-field VI require less compute time to sample or to evaluate a density than MAD Mix; see the bottom plots of Figs. 2a and 2b. However, the former struggles to produce high-quality approximations in complex examples and the latter does not provide access to the density of the approximation. This is shown in Fig. 2b, where the ELBO could not be estimated for Gibbs sampling.

4.1 Discrete toy examples

First, we consider three discrete toy examples: a 1D distribution on $\{1, \ldots, 10\}$, a 2D distribution on $\{1, \ldots, 4\} \times \{1, \ldots, 5\}$, and a 3D distribution on $\{1, \dots, 10\}^3$, all generated randomly. In all cases, MAD Mix produces a high-fidelity approximation of the target distribution as seen in Figs. 2a and 3. In contrast, continous-embedding flows consistently require more compute and produce, on average, worse approximations. Concrete-relaxed and Argmax flows produce good global approximations but generally fail to recover the local shape. This results in small but not negligible KL to the target, as seen in Fig. 2. Dequantization generally produces better approximations than Concrete, but it failed to properly capture the shape of the simplest, 1D toy example (see Fig. 3a). This behaviour was consistent across all architecture configurations, and a visual inspection of the loss traceplots suggests that the optimizer converged in all cases. Argmax flows show a similar behaviour in the 2D case (see Fig. 3b). Mean-field VI is computationally cheaper than MAD Mix but in the multivariate examples it consistently produced worse approximations, i.e., with higher KL to the target. Since the MAD map mimics a pass of a Gibbs sampler, Gibbs sampling performs comparably to MAD Mix. While Gibbs sampling is also cheaper due to not having to keep track of the auxiliary uniform variables, it does not provide access to a density; the KL was estimated with an empirical PMF. In more complex examples, this is not possible and we cannot assess Gibbs' performance.

4.2 Ising model

Next, we consider an Ising model on $\mathcal{X} = \{-1, +1\}^M$ with log-PMF log $\pi(x) = \beta \sum_{m=1}^{M-1} x_m x_{m+1} - \log Z$, where $\beta > 0$ is the inverse temperature and M controls the dimension of the problem. The normalizing constant Z involves a sum over 2^M terms (equal to the dimension of the latent space) but the full conditionals π_m can be calculated in closed form for any M. We considered a small M and a large M setting, with dimensions M = 5 and M = 50 and inverse temperatures $\beta = 1$ and $\beta = 5$, respectively. In the M = 5 case, the normalizing constant can be computed. All methods

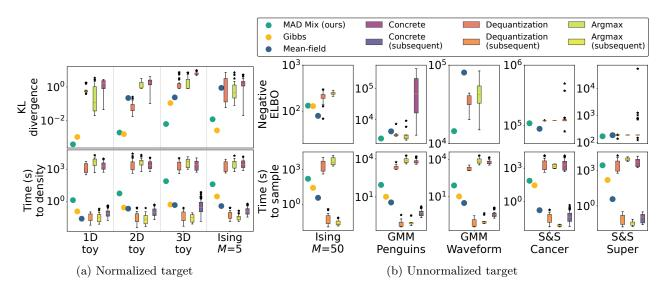


Figure 2: Summary of experiments. In Fig. 2a, the normalizing constant Z of the target density is known while in Fig. 2b Z is not tractable. The boxplots for continuous-embedding flows represent the search over different architecture settings. (Top row): KL divergence (Fig. 2a) and negative ELBO (Fig. 2b) from approximation to target distribution. Lower is better. (Bottom row): Compute time (seconds) to evaluate or estimate the density (Fig. 2a) or to generate a sample (Fig. 2b). The second set of boxplots for continuous-embedding flows show the time to evaluate a subsequent density point after training. Missing values indicate either that the algorithm cannot be used for that task or that it was too computationally unstable to produce results, except for 1D mean-field VI which produces exact results (KL = 0). Colors are shared across figures and x-axes across columns.

except mean-field (due to the M particles being treated as independent) produce high-fidelity approximations; see Fig. 3g. However, only a few continuous-embedding flow architectures resulted in small KL divergences, as seen in Fig. 2a. The implementation in PyTorch (Paszke et al., 2019) of Concrete relaxations requires access to all the (possibly unnormalized) probabilities. Since allocating a vector of size 2^{50} is not possible, we were unable to fit a Concrete-relaxed flow in the M = 50 setting. As seen in Fig. 2b, MAD Mix, dequantization, Argmax flows, mean-field VI, and Gibbs sampling all perform comparably. The ELBO estimates for Gibbs sampling, dequantization, and Argmax flows were obtained via empirical frequency PMF estimators (the first since Gibbs does not provide access to densities, the other two since one needs to approximate an *M*-dimensional integral to estimate the PMF, which is not feasible for large M). In contrast, both MAD Mix and mean-field VI provide access to exact PMFs.

4.3 Gaussian mixture model

To showcase a joint continuous and discrete example, we considered a Gaussian mixture model (GMM) with likelihood $\sum_{k=1}^{K} w_k \phi_{\mu_k, \Sigma_k}$, where $w \in \Delta^{K-1}$ and $\phi_{\mu, \Sigma}$ is a Gaussian distribution with mean μ and covariance matrix Σ . We fit this model to two datasets: the Palmer penguins dataset¹ and the waveform dataset.² The former has 333 observations of four different measurements of three species of penguins and the latter contains 300 simulated observations of 21 measurements of three classes. Following Hastie et al. (2009), we use the first two principal components of the measurements as the observations. In both examples, we perform inference over the labels, the weights, and the measurement means and covariance matrices of each species (penguins) and class (waveform), for total latent space dimensions of 1044 for the penguins data and 918 for the waveform data. See Appendix E for specific modeling details. We fit the mixed discrete-continuous variant of MAD Mix described in Section 3.5. Fig. 2b shows the results of both data sets. Gibbs cannot produce an estimate of the ELBO and so we are unable to assess its accuracy. We also noticed that most of the architecture configurations for the three continuous-embedding methods resulted in gradient overflow. Furthermore, the few Concrete flows in the waveform data set that were optimized produced covariance matrices whose diagonal was numerically zero. We therefore could not evaluate the target density to then estimate the ELBO. From Fig. 2b, MAD Mix produces approximations with a higher ELBO than mean-field VI, dequantization,

 $^{^{1}}Available at https://github.com/mcnakhaee/palmerpenguins.$

²Available at https://hastie.su.domains/ElemStatLearn/ datasets/waveform.train; see (Hastie et al., 2009, p. 451).

Argmax flows, and Concrete-relaxed flows.

4.4 Spike-and-Slab model

Finally, we considered a sparse Bayesian regression experiment where we modeled N observations $y_n \sim$ $\mathcal{N}(\beta^{\top} x_n, \sigma^2)$ and placed a spike-and-slab prior on the *P* regression coefficients: $\beta_p \sim (1 - \gamma_p)\delta_0 + \gamma_p \mathcal{N}(0, \nu^2)$ for all p. We performed inference on the coefficients β_p , the binary variables $\gamma_p \in \{0, 1\}$ that indicate whether $\beta_p = 0$ or not, and the variances σ^2, ν^2 . See Appendix F for more modeling details. We fit this model to two datasets: a pancreatic cancer dataset³ with N = 97and P = 8 and a superconductivity dataset⁴ with N = 100 (subsampled) and P = 81. The latent space dimensions are 27 for the cancer data set and 246 for the superconductivity data set. From Fig. 2b, all algorithms perform comparably. As in the GMM experiment, most of the optimization routines to train the continuous-embedding flows resulted in gradient overflow. This highlights the importance of doing an architecture search. In contrast, MAD Mix and mean-field VI were only run once and produced results comparable to the best continuous-embedding flows. Gibbs sampling was also only run once, but as before we cannot compute the ELBO; we expect it to behave similarly to MAD Mix. Concrete-relaxed flows provide the best approximation in both data sets as a result of a single neural network parameter configuration. However, they also consistently produced very poor approximations in both cases.

5 CONCLUSION

In this work we introduced MAD Mix, a new variational family to learn discrete distributions without embedding them in continuous spaces. MAD Mix consists of a mixture of repeated applications of a novel Measure-preserving And Discrete (MAD) map that generalizes those used by deterministic MCMC samplers. Our experiments show that MAD Mix produces high-fidelity approximations at a fraction of the compute cost (including training) than those obtained from continuous-embedding normalizing flows. Since MAD Mix mimics sequentially sampling from the target's full conditionals, the quality of the approximation in the discrete setting will depend on the mixing properties of Gibbs sampling. Future work can explore new measurepreserving and ergodic maps that lead to flow-based families like MAD Mix but with better mixing.

Acknowledgments

The authors gratefully acknowledge the support of the National Sciences and Engineering Research Council of Canada (NSERC), specifically RGPIN2020-04995, RGPAS-2020-00095, DGECR2020-00343, and RGPIN-2019-03962, as well as a UBC Four Year Doctoral Fellowship. This research was supported in part through computational resources and services provided by Advanced Research Computing at the University of British Columbia.

References

- G. D. Birkhoff. Proof of the ergodic theorem. *Proceedings of the National Academy of Sciences*, 17(12): 656–660, 1931.
- C. Bishop. *Pattern Recognition and Machine Learning*. Springer, 2006.
- D. Blei, A. Kucukelbir, and J. McAuliffe. Variational inference: a review for statisticians. *Journal of the American Statistical Association*, 112(518):859–877, 2017.
- R. Chen, B. Amos, and M. Nickel. Semi-discrete normalizing flows through differentiable tessellation. In Advances in Neural Information Processing Systems, 2022.
- Y. Chen, L. Bornn, N. de Freitas, M. Eskelin, J. Fang, and M. Welling. Herded Gibbs sampling. *The Jour*nal of Machine Learning Research, 17(1):263–291, 2016.
- E. Çinlar. Probability and Stochastics. Springer, 2011.
- G. Clara, B. Szabó, and K. Ray. sparsevb: Spike-and-Slab Variational Bayes for Linear and Logistic Regression, 2021. URL https://CRAN.R-project.org/package= sparsevb.
- F. Dablander. Variable selection using Gibbs sampling, 2019. URL https://fabiandablander.com/r/Spike-and-Slab.
- L. Devroye. Sample-Based Non-Uniform Random Variate Generation. Springer, 1986.
- L. Dinh, D. Krueger, and Y. Bengio. NICE: Nonlinear independent components estimation. In *International Conference on Learning Representations*, *Workshop Track*, 2015.
- L. Dinh, D. Sohl-Jascha, and S. Bengio. Density estimation using Real NVP. In International Conference on Learning Representations, 2017.
- T. Eisner, B. Farkas, M. Haase, and R. Nagel. *Operator Theoretic Aspects of Ergodic Theory.* Springer, 2015.
- A. Gelfand and A. Smith. Sampling-based approaches to calculating marginal densities. *Journal of the American Statistical Association*, 85(410):398–409, 1990.

³Available at https://hastie.su.domains/ElemStatLearn/ datasets/prostate.data.

 $^{^4\}mathrm{Available}$ at https://archive.ics.uci.edu/dataset/464/ superconductivty+data.

- S. Geman and D. Geman. Stochastic relaxation, Gibbs distributions, and the Bayesian restoration of images. *IEEE Transactions on Pattern Analysis and Machine Intelligence*, 6(6):721–741, 1984.
- T. Hastie, R. Tibshirani, and J. Friedman. *The Ele*ments of Statistical Learning: Data Mining, Inference, and Prediction. Springer, 2nd edition, 2009.
- E. Hoogeboom, J. Peters, R. van den Berg, and M. Welling. Integer discrete flows and lossless compression. In Advances in Neural Information Processing Systems, 2019.
- E. Hoogeboom, T. Cohen, and J. Tomczak. Learning discrete distributions by dequantization. In Advances in Approximate Bayesian Inference, 2021a.
- E. Hoogeboom, D. Nielsen, P. Jaini, P. Forré, and M. Welling. Argmax flows and multinomial diffusion: learning categorical distributions. In Advances in Neural Information Processing Systems, 2021b.
- C. Huang, D. Krueger, A. Lacoste, and A. Courville. Neural autoregressive flows. In *International Conference on Machine Learning*, 2018.
- C. Huang, L. Dinh, and A. Courville. Augmented normalizing flows: bridging the gap between generative flows and latent variable models. arXiv:2002.07101, 2020.
- E. Jang, S. Gu, and B. Poole. Categorical reparameterization with Gumbel-Softmax. In *International Conference on Learning Representations*, 2017.
- M. Jordan, Z. Ghahramani, T. Jaakkola, and L. Saul. An introduction to variational methods for graphical models. *Machine Learning*, 37(2):183–233, 1999.
- D. Kingma and J. Ba. Adam: a method for stochastic optimization. In *International Conference on Learning Representations*, 2015.
- I. Kobyzev, S. Prince, and M. Brubaker. Normalizing flows: an introduction and review of current methods. *IEEE Transactions on Pattern Analysis and Machine Intelligence*, 43(11):3964–3979, 2020.
- Z. Kong and K. Chaudhuri. The expressive power of a class of normalizing flow models. In *International Conference on Artificial Intelligence and Statistics*, 2020.
- A. Kucukelbir, D. Tran, R. Ranganath, A. Gelman, and D. Blei. Automatic differentiation variational inference. *Journal of Machine Learning Research*, 2017.
- S. Kullback and R. Leibler. On information and sufficiency. *The Annals of Mathematical Statistics*, 22 (1):79–86, 1951.
- H. Lee, C. Pabbaraju, A. Sevekari, and A. Risteski. Universal approximation for log-concave distributions using well-conditioned normalizing flows. In

Advances in Neural Information Processing Systems, 2021.

- P. Lippe and E. Gavves. Categorical normalizing flows via continuous transformations. In *International Conference on Learning Representations*, 2021.
- C. Maddison, A. Mnih, and Y. Teh. The Concrete distribution: a continuous relaxation of discrete random variables. In *International Conference on Learning Representations*, 2017.
- I. Murray and L. Elliot. Driving Markov chain Monte Carlo with a dependent random stream. arXiv:1204.3187, 2012.
- R. Neal. How to view an MCMC simulation as a permutation, with applications to parallel simulation and improved importance sampling. Technical report, University of Toronto, 2012.
- K. Neklyudov and M. Welling. Orbital MCMC. In International Conference on Artificial Intelligence and Statistics, 2022.
- K. Neklyudov, M. Welling, E. Egorov, and D. Vetrov. Involutive MCMC: a unifying framework. In *International Conference on Machine Learning*, 2020.
- K. Neklyudov, R. Bondesan, and M. Welling. Deterministic Gibbs sampling via ordinary differential equations. arXiv:2106.10188, 2021.
- D. Nielsen, P. Jaini, E. Hoogeboom, O. Winther, and M. Welling. SurVAE flows: surjections to bridge the gap between VAEs and flows. In Advances in Neural Information Processing Systems, 2020.
- M. Njoroge. On Jacobians connected with matrix variate random variables. Master's thesis, McGill University, 1988.
- G. Papamakarios, E. Nalisnick, D. Rezende, S. Mohamed, and B. Lakshminarayanan. Normalizing flows for probabilistic modeling and inference. *The Journal of Machine Learning Research*, 22(1):2617–2680, 2021.
- A. Paszke, S. Gross, F. Massa, A. Lerer, J. Bradbury, G. Chanan, T. Killeen, Z. Lin, N. Gimelshein, L. Antiga, A. Desmaison, A. Kopf, E. Yang, Z. De-Vito, M. Raison, A. Tejani, S. Chilamkurthy, B. Steiner, L. Fang, J. Bai, and S. Chintala. Py-Torch: an imperative style, high-performance deep learning library. In Advances in Neural Information Processing Systems, 2019.
- K. Petersen and M. Pedersen. The matrix cookbook. Technical University of Denmark, 7(15), 2008.
- R. Ranganath, S. Gerrish, and D. Blei. Black box variational inference. In *International Conference on Artificial Intelligence and Statistics*, 2014.

- K. Ray and B. Szabó. Variational Bayes for highdimensional linear regression with sparse priors. *Journal of the American Statistical Association*, 117 (539), 2022.
- D. Rezende and S. Mohamed. Variational inference with normalizing flows. In *International Conference* on Machine Learning, 2015.
- U. Seljak, R. Grumitt, and B. Dai. Deterministic Langevin Monte Carlo with normalizing flows for Bayesian inference. In Advances in Neural Information Processing Systems, 2022.
- E. Tabak and C. Turner. A family of nonparametric density estimation algorithms. *Communications on Pure and Applied Mathematics*, 66(2):145–164, 2013.
- L. Theis, A. van den Oord, and M. Bethge. A note on the evaluation of generative models. In *International Conference on Learning Representations*, 2016.
- J. Tomczak. General invertible transformations for flow-based generative modeling. In International Conference on Learning Representations, Invertible Neural Networks, Normalizing Flows, and Explicit Likelihood Models Workshop, 2021.
- D. Tran, K. Vafa, K. Agrawal, L. Dinh, and B. Poole. Discrete flows: invertible generative models of discrete data. In Advances in Neural Information Processing Systems, 2019.
- UBC Advanced Research Computing. UBC ARC Sockeye, 2023, 2023. URL https://doi.org/10.14288/SOCKEYE.
- B. Uria, I. Murray, and H. Larochelle. Rnade: the real-valued neural autoregressive density-estimator. Advances in Neural Information Processing Systems, 2013.
- R. van den Berg, A. Gritsenko, M. Dehghani, C. Sønderby, and T. Salimans. IDF++: analyzing and improving integer discrete flows for lossless compression. In *International Conference on Learning Representations*, 2021.
- G. Ver Steeg and A. Galstyan. Hamiltonian dynamics with non-Newtonian momentum for rapid sampling. In Advances in Neural Information Processing Systems, 2021.
- M. Wainwright and M. Jordan. Graphical models, exponential families, and variational inference. Foundations and Trends in Machine Learning, 1(1–2):1–305, 2008.
- L. Wolf and M. Baum. Deterministic Gibbs sampling for data association in multi-object tracking. In *IEEE International Conference on Multisensor Fusion and Integration for Intelligent Systems (MFI)*, pages 291– 296, 2020.

- Z. Xu, N. Chen, and T. Campbell. MixFlows: principled variational inference via mixed flows. In *Inter*national Conference on Machine Learning, 2023.
- H. Zhang, X. Gao, J. Unterman, and T. Arodz. Approximation capabilities of neural ODEs and invertible residual networks. In *International Conference on Machine Learning*, 2020.
- S. Zhang, C. Zhang, N. Kang, and Z. Li. iVPF: numerical invertible volume preserving flow for efficient lossless compression. In *IEEE/CVF Conference on Computer Vision and Pattern Recognition*, 2021.
- Z. Ziegler and A. Rush. Latent normalizing flows for discrete sequences. In *International Conference on Machine Learning*, 2019.

A IMPLEMENTATION DETAILS

MAD Mix There are two tunable parameters in MAD Mix: the vertical shift ξ in Step (2) and the number N of repeated applications of T_{MAD} . Following Xu et al. (2023), we fixed $\xi = \pi/16$ and found that it worked well in all our cases. We chose N to achieve a desirable tradeoff between the accuracy of the approximation q_N (measured by the ELBO) and the time it took to evaluate the density of or generate samples from q_N . We found that N in the order of 10^2 was sufficient for all of our experiments, and specifically we set N = 500 for the univariate and bivariate toy examples, N = 100 for the 3D toy example, N = 1000 for the low-dimensional Ising example and N = 500 for the high-dimensional one, N = 100 for both Gaussian mixture models, and N = 500 for both Spike-and-Slab examples. N can be thought of as the number of Gibbs sampling steps being averaged over (since the MAD map mimics a deterministic Gibbs sampler).

Normalizing flow architecture We conducted a search over 144 different setting configurations for Concreterelaxed normalizing flows and 36 different settings for Argmax flows and dequantization. Our motivation was to reflect the effort of tuning continuous-embedding flows in practice by searching over reasonable configuration attempts.

For our base architecture, we considered a Real NVP normalizing flow (Dinh et al., 2017), which has been shown to provide highly expressive approximations to continuous distributions. Each pass of a Real NVP flow transforms $x \mapsto x'$ and is constructed by scaling and translating only some of the inputs:

$$x = [x_a, x_b], \quad x'_a = \exp(s(x_b; \psi_s)) \odot x_a + t(x_b; \psi_t), \quad x' := [x'_a, x_b], \tag{6}$$

where s and t are neural networks that depend on x_b and parameters $\psi = (\psi_s, \psi_t)$ and \odot indicates element-wise multiplication. We defined s and t by composing three applications of a single-layer linear feed forward neural network with leaky ReLU activation functions in between. For the scale transformation s, we added a hyperbolic tangent layer too:

$$t(x_b; \psi_t) = (\text{Linear} \circ \text{ReLU} \circ \text{Linear} \circ \text{ReLU} \circ \text{Linear})(x_b; \psi_t),$$

$$s(x_b; \psi_s) = (\tanh \circ \text{Linear} \circ \text{ReLU} \circ \text{Linear} \circ \text{ReLU} \circ \text{Linear})(x_b; \psi_s).$$

The initial and final widths of s and t (i.e., the first and last Linear layers in t and the first Linear and the hyperbolic tangent layers in s) were chosen to match the dimension of x. For example, in the 1D toy discrete example, the dimension of the Concrete-relaxed x is 10 due to one-hot encoding because the underlying discrete random variable takes values in $\{1, \ldots, 10\}$. For the intermediate layers, we considered four different widths: 32, 64, 128, and 256.

These steps define a single pass of the Real NVP map, but in practice it is necessary to do multiple passes (the number of which is the *depth* of the flow). We considered three different depths: 10, 50, and 100. To increase the expressiveness of the flow, we alternated between updating the first half and the last half of the inputs in each pass (as recommended by Dinh et al. (2017)). That is, on odd passes x_a in Eq. (6) would correspond to the first half of x and on even passes to the last half of x.

Additionally, for Concrete-relaxed flows we considered multiple possible values of the temperature parameter λ that controls the fidelity of the relaxation: when $\lambda \to 0$, the relaxed distribution converges to the original discrete distribution, but this in turn causes the relaxation to be "peaky" near the vertices of the simplex and therefore gradients are numerically unstable. Based on the discussion in Maddison et al. (2017, Appendix C.4), we considered four different temperatures: 0.1, 0.5, 1, and 5. This range covers different approximation quality/computational stability tradeoff regimes and covers the optimal values found by Maddison et al. (2017) in their experiments. For the multivariate distributions, we instead relaxed a "flattened" target distribution with dimension equal to the product of the dimensions of each variable. E.g., we mapped the bivariate toy example with values in $\{1, \ldots, 5\} \times \{1, \ldots, 4\}$ to a univariate distribution with values in $\{1, \ldots, 20\}$.

We implemented the Real NVP normalizing flow in PyTorch (Paszke et al., 2019). In practice, we used a log-transformed Concrete approximation as suggested in Maddison et al. (2017, Appendix C.3), which we found to be more numerically stable. We learned the parameters of the flow by running Adam (Kingma and Ba, 2015) for 10,000 iterations. We considered three different learning rates: 10^{-5} , 10^{-3} , and 10^{-1} .

We optimized all flows in parallel using Sockeye (UBC Advanced Research Computing, 2023), a high-performance computing platform at our institution.

B PMF OF APPROXIMATIONS OF TOY EXAMPLES

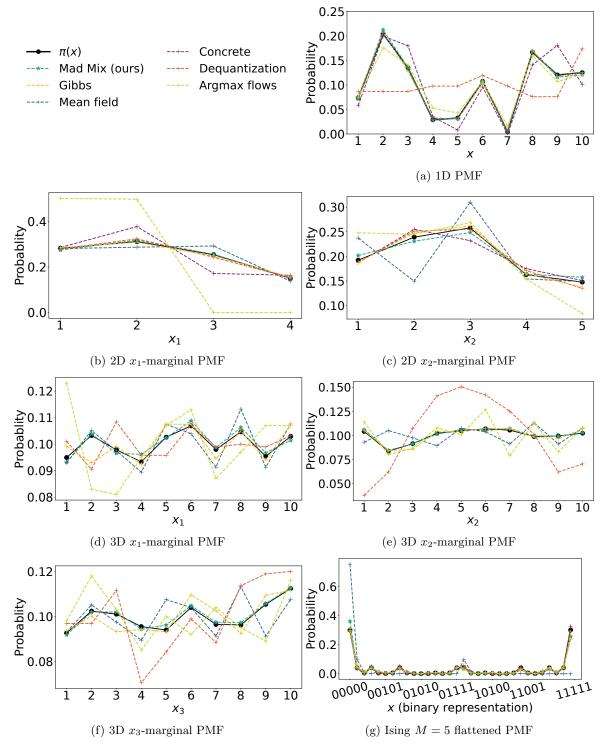


Figure 3: True and approximated PMFs of the examples with tractable normalizing constant. Concrete-relaxed flows are not shown in the 3D example since even the optimal approximation—across the architecture search—is very poor. For the Ising model, we treat each $x \in \mathcal{X}$ as an element of $\{0, 1\}^M$ (i.e., a binary representation) and show the flattened PMF in ascending order of binary representation. The legend is shared across figures.

C MAD MIX KL-OPTIMAL WEIGHTING

One of the main benefits of MAD Mix over Gibbs sampling and other stochastic MCMC samplers is having access to density estimates of the approximation. Combined with the availability of i.i.d. samples, this allows us to estimate the ELBO and therefore to optimally weight two different MAD Mix flows, each initialized in a different reference distribution. This is useful, for example, when we know where certain high posterior mass regions are but a usual MCMC sampler would struggle to mix between them. Here we consider the case where there are two such regions, but this can be extended to an arbitrary number. Formally, we consider a variational proposal of the form

$$q_N = wq_{N,0} + (1-w)q_{N,1},$$

where $w \in (0,1)$, $q_{N,i} = \frac{1}{N} \sum_{n=0}^{N-1} T_{\text{MAD}}^n q_i$, and q_i is a reference distribution that covers the region i, i = 0, 1. We then select

$$w = \arg\min_{\alpha \in (0,1)} \mathcal{D}_{\mathrm{KL}}(\alpha q_{N,0} + (1-\alpha)q_{N,1} || \pi),$$

which can be estimated via gradient descent since

$$\frac{\mathrm{d}}{\mathrm{d}\alpha} \mathcal{D}_{\mathrm{KL}}(\alpha q_{N,0} + (1-\alpha)q_{N,1} || \pi) = \mathbb{E}_{q_{N,0}} \left[\log \frac{\alpha q_{N,0} + (1-\alpha)q_{N,1}}{\pi} \right] - \mathbb{E}_{q_{N,1}} \left[\log \frac{\alpha q_{N,0} + (1-\alpha)q_{N,1}}{\pi} \right].$$

In practice, one can generate samples from $q_{N,0}$ and $q_{N,1}$ and use them to estimate the expectations.

D ISING MODEL DETAILS

Recall that the Ising model has target density

$$\pi(x) \propto \exp\left\{\beta \sum_{m=1}^{M-1} x_m x_{m+1}\right\}$$

with $\beta > 0$ the inverse temperature and $x \in \{-1, +1\}^M = \mathcal{X}$. The full conditionals can be found in closed form by analyzing only the terms affecting each particle's immediate neighbors. For the particles x_1 and x_M the full conditional only depends on their single neighbor:

$$\pi_1(x) = \frac{\exp(\beta x x_2)}{2\cosh(\beta)}, \qquad \pi_M(x) = \frac{\exp(\beta x x_{M-1})}{2\cosh(\beta)}.$$

The normalizing constant is tractable since it involves adding two terms and can be simplified since $\cosh(\beta) = \cosh(-\beta)$. The probability for particles with two neighbors $x_m, 1 < m < M$, is likewise given by

$$\pi_m(x) = \frac{\exp(\beta x(x_{m-1} + x_{m+1}))}{2\cosh(\beta(x_{m-1} + x_{m+1}))}$$

E GAUSSIAN MIXTURE MODEL EXPERIMENT DETAILS

We use the labels $x_{1:N}$ to rewrite the likelihood as a product over the sample and label indices:

$$\ell(y_{1:N}; x_{1:N}, w_{1:K}, \mu_{1:K}, \Sigma_{1:K}) = \prod_{n=1}^{N} \prod_{k=1}^{K} (w_k \phi_{\mu_k, \Sigma_k}(y_n))^{\mathbb{I}(x_n=k)}$$

where $\phi_{\mu,\Sigma}(y)$ is the density of a $\mathcal{N}(\mu,\Sigma)$ distribution evaluated at $y \in \mathbb{R}^D$.

We considered uninformative and independent prior distributions for each of the NK + 3K parameters:

$$X_n \mid w \sim \text{Categorical}(w_1, \dots, w_K), \quad n \in [N],$$
$$w \sim \text{Dir}(\alpha_1, \dots, \alpha_K),$$
$$\mu_k \mid \Sigma_k \sim \mathcal{N}(m_{0,k}, \Sigma_k), \quad k \in [K],$$
$$\Sigma_k \sim I\mathcal{W}(S_{0,k}, \nu_{0,k}), \quad k \in [K].$$

We set $\alpha_k = 1$ for all k, reflecting little prior knowledge of the weights. We also set $\nu_{0,k} = 1$ and chose $m_{0,k}$ and $S_{0,k}$ by visually inspecting the data for all k. We initialized MAD Mix, the Gibbs sampler, and the mean-field algorithm at these values for fairness.

These prior distribution are conjugate and the full conditionals can be found in closed form:

$$\begin{split} X_n \mid w, \mu_{1:K}, \Sigma_{1:K} &\sim \mathsf{Categorical}(w_1 \phi_{\mu_1, \Sigma_1}(y_n), \dots, w_K \phi_{\mu_K, \Sigma_K}(y_n)), \quad n \in [N] \\ & w \mid X_{1:N} \sim \mathsf{Dir}(\alpha_1 + N_1, \dots, \alpha_K + N_K), \quad k \in [K], \\ & \mu_k \mid \Sigma_k, X_{1:N} \sim \mathcal{N}(\bar{y}_k, \Sigma_k/N_k), \quad k \in [K], \\ & \Sigma_k \mid X_{1:N} \sim \mathcal{IW}(S_k, N_k - D - 1), \quad k \in [K]. \end{split}$$

Above, D is the dimension of the data, $N_k = \sum_n \mathbb{1}(x_n = k)$ is the number of elements in cluster k, $\bar{y}_k = N_k^{-1} \sum_n y_n \mathbb{1}(x_n = k)$ is the mean of elements in cluster k, and $S_k = \sum_n (y_n - \bar{y}_k)(y_n - \bar{y}_k)^\top \mathbb{1}(x_n = k)$ the corresponding scaled covariance. The mean-field algorithm also has closed-form updates; we followed Bishop (2006, Sec. 10.2).

MAD Mix implementation For the deterministic Hamiltonian move, we need the score function of the parameters $(w, \mu_{1:K}, \Sigma_{1:K})$. Note that the score w.r.t. the weights will only depend on p(w) and the score w.r.t. the kth mean will only depend on $p(\mu_k | \Sigma_k)$.

The score w.r.t. the weights is then

$$\nabla_w \log p(w, \mu, \Sigma) = \nabla_w \log p(w) = \nabla_w \sum_k N_k \log w_k = \left(\frac{N_1}{w_1}, \dots, \frac{N_K}{w_K}\right)^\top.$$

The score w.r.t. the kth mean is

$$\nabla_{\mu_k} \log p(w, \mu, \Sigma) = \nabla_{\mu_k} \log p(\mu_k \,|\, \Sigma) = -N_k \Sigma_k^{-1} (\mu_k - \bar{y}_k).$$

Finally, the score w.r.t. the kth covariance depends on both the mean PDF and the covariance PDF:

$$\nabla_{\Sigma_k} \log p(w, \mu, \Sigma) = \nabla_{\Sigma_k} \log p(\mu_k \,|\, \Sigma_k) + \log p(\Sigma_k).$$

The first term is

$$\nabla_{\Sigma_k} \log p(\mu_k \,|\, \Sigma_k) = -\frac{1}{2} \Sigma_k^{-\top} - \frac{N_k}{2} (\mu_k - \bar{y}_k) (\mu_k - \bar{y}_k)^{\top},$$

where we used the identities $\partial \log |X| = X^{-\top}$ and $\partial a^{\top} X b = ab^{\top}$ (Petersen and Pedersen, 2008). The second term is

$$\nabla_{\Sigma_k} \log p(\Sigma_k) = -\frac{N_k}{2} \Sigma_k^{-\top} + \frac{1}{2} \left(\Sigma_k^{-1} S_k \Sigma_k^{-1} \right)^{\top}$$

where we used the identity $\partial \operatorname{tr}(AX^{-1}B) = -X^{-\top}A^{\top}B^{\top}X^{-\top}$ (Petersen and Pedersen, 2008). Adding together these two expressions yields the score w.r.t. the *k*th covariance:

$$\nabla_{\Sigma_k} \log p(w,\mu,\Sigma) = -\frac{1}{2} (1+N_k) \Sigma_k^{-\top} - \frac{N_k}{2} (\mu_k - \bar{y}_k) (\mu_k - \bar{y}_k)^{\top} + \frac{1}{2} \left(\Sigma_k^{-1} S_k \Sigma_k^{-1} \right)^{\top}.$$
 (7)

In practice, we avoid working with the covariance matrix directly since it has to be symmetric and positive definite, and taking Hamiltonian steps can make the resulting matrix inadmissible. Instead, given a covariance matrix Σ , let $\Sigma = LL^{\top}$ be its (unique) Cholesky decomposition. The matrix L is lower triangular and has positive diagonal elements, and hence we only need to store the $D + {D \choose 2}$ non-zero elements. To further remove the positiveness condition, define H as a copy of L but with the diagonal log-transformed:

$$H_{ij} = \begin{cases} 0, & i < j, \\ \log L_{ij}, & i = j, \\ L_{ij}, & i > j. \end{cases}$$

By taking steps in *H*-space, we are guaranteed to get back a valid covariance matrix. To map from *H* to Σ , we exp-transform the diagonal to get *L* and then set $\Sigma = LL^{\top}$. Let *f* be the function that maps Σ to *H*, so that $f(\Sigma) = H$. The Jacobian of the transformation can be found in closed-form and the resulting log density is

$$\log p(H) = \log p(\Sigma) + \sum_{d=1}^{D} (D - d + 2)H_{dd} + D\log 2,$$
(8)

where D is the dimension of observations (Njoroge, 1988, Theorem 4.2).

To take a Hamiltonian step in H space, however, we need $\nabla_H \log p(H)$. We take the gradient w.r.t. H in Eq. (8). The third term does not depend on H. The gradient of the second term is a diagonal matrix with the dth diagonal entry equal to D - d + 2. Using the chain rule, the gradient of the first term is

$$\nabla_H \log p_{\Sigma}(f^{-1}(H)) = \nabla_H f^{-1}(H) \nabla_{\Sigma} \log p_{\Sigma}(f^{-1}(H)).$$

The second factor is equal to $\nabla_{\Sigma} \log p_{\Sigma}(\Sigma)$, which we derived in Eq. (7), since $\Sigma = f(H)$. The first factor is the Jacobian of the inverse transform f. Note that this is a $D^2 \times D^2$ matrix, so the second factor should be understood as a D^2 vector (a flattened matrix). We find this matrix by computing the Jacobian matrix of the transform from H to L, say J_1 , and multiplying it with the corresponding Jacobian of the map from L to $LL^{\top} = \Sigma$, J_2 . The first Jacobian matrix J_1 is diagonal with entries either 1 or $\exp(H_{dd})$. Specifically,

$$J_1 = \text{Diag}(\exp(H_{11}), 1, \dots, 1, \exp(H_{22}), 1, \dots, 1, \exp(H_{DD}), 1, \dots, 1).$$

For J_2 , we introduce the $D^2 \times D^2$ commutation matrix K_D . If A is a $D \times D$ matrix denote by $\operatorname{vec}(A)$ the vectorized or flattened version of A, i.e., the \mathbb{R}^{D^2} vector obtained by stacking the columns of A one after the other. Then K_D satisfies that $K_D \operatorname{vec}(A) = \operatorname{vec}(A^{\top})$ and we have

$$J_2 = \frac{\partial \operatorname{vec}(LL^{+})}{\partial \operatorname{vec}(L)} = (L \otimes I_D) + (L \otimes I_D)K_D,$$

where \otimes is the Kroenecker product and I_D is the $D \times D$ identity matrix. Finally, $\nabla_H f^{-1}(H) = J_2 J_1$. We also use this decomposition for all the continuous-embedding flows.

F SPIKE-AND-SLAB MODEL DETAILS

We consider N real-valued observations $y_{1:N}$ with accompanying P covariates $x_n \in \mathbb{R}^P$, which we stack horizontally in a design matrix $X \in \mathbb{R}^{N \times P}$. We assume a linear regression setting where

$$y_n \sim \mathcal{N}(\beta^\top x_n, \sigma^2),$$

with regression coefficients $\beta \in \mathbb{R}^P$ and unknown variance σ^2 . To induce sparseness in β , we introduce additional latent variables $\theta \in (0,1)$, $\gamma_{1:P} \in \{0,1\}^P$, and $\tau^2 > 0$, and consider the following hierarchical model:

$$\begin{split} \tau^2 &\sim \mathsf{InvGam}(\alpha_1, \alpha_2), \\ \sigma^2 &\sim \mathsf{Gam}(\frac{1}{2}, \frac{s^2}{2}), \\ \theta &\sim \mathsf{Beta}(a, b), \\ \gamma_p &\sim \mathsf{Categorical}(1 - \theta, \theta), \qquad p = 1, \dots, P, \\ \beta_p &\sim (1 - \gamma_p)\delta_0 + \gamma_p \mathcal{N}(0, \sigma^2 \tau^2), \qquad p = 1, \dots, P \end{split}$$

where δ_0 is a Dirac delta at 0. The variance of the regression coefficients $\nu^2 = \sigma^2 \tau^2$ depends on both the variance of the observations σ^2 and on τ^2 to allow the prior to scale with the scale of the observations. We set $\alpha_1 = \alpha_2 = 0.1$, $s^2 = 0.5$, and a = b = 1 to reflect little prior knowledge about the latent variables. We initialized the regression coefficients in MAD Mix, Gibbs sampling, and mean-field VI at the least-squares estimator.

These prior distributions are conjugate and the full conditionals can be found in closed form:

$$\begin{split} \tau^2 \mid \sigma^2, \beta, \gamma_{1:P}, &\sim \mathsf{InvGam}\left(\frac{1}{2} + \frac{1}{2}\sum_{p=1}^P \gamma_p, \frac{s^2}{2} + \frac{\beta^\top \beta}{2\sigma^2}\right), \\ \sigma^2 \mid y, \beta &\sim \mathsf{Gam}\left(\alpha_1 + \frac{N}{2}, \alpha_2 + \frac{1}{2}(y - X\beta)^\top (y - X\beta)\right), \\ \theta \mid \gamma_{1:P} &\sim \mathsf{Beta}\left(a + \sum_{p=1}^P \gamma_p, b + P - \sum_{p=1}^P \gamma_p\right), \\ \beta \mid y, \gamma_{1:P}, \tau^2, \sigma^2 &\sim \mathcal{N}\left(\frac{1}{\sigma^2}HX^\top y, H\right), \\ \gamma_p \mid \beta, \theta, \tau^2, y \sim \mathsf{Categorical}(1 - \xi_p, \xi_p), \end{split}$$

where $H = \sigma^2 (X^{\top} X + \frac{1}{\tau^2} I_P)^{-1}$ is the projection matrix in ridge regression (sans an additional X^{\top} term). The Categorical probabilities for the full conditional of γ_p are given by

$$1 - \xi_p = \frac{1 - \theta}{\tau^{-1} \exp\left(\frac{\left(\sum_{n=1}^{N} x_n^{\top} z_p\right)^2}{2\sigma^2 \left(\sum_{n=1}^{N} x_n^{\top} x_n + \frac{1}{\tau^2}\right)}\right) \left(\sum_{n=1}^{N} x_n^{\top} x_n + \frac{1}{\tau^2}\right)^{-1/2} \theta + (1 - \theta)},$$

where $z_p = y - X\beta_{-p}$ are the residuals from the model with parameters β_{-p} in which we set $\beta_p = 0$. The derivations can be found in Dablander (2019). For mean-field VI, we followed Ray and Szabó (2022) and used their software (Clara et al., 2021).

MAD Mix implementation In practice, we transform the restricted variables $\theta \in (0, 1), \sigma^2, \tau^2 > 0$ into real-valued parameters to prevent the Hamiltonian dynamics from resulting in unfeasible values. Specifically, we reparametrize

$$\theta_u = \log \frac{\theta}{1-\theta}, \quad \tau_u^2 = \log \tau^2, \quad \sigma_u^2 = \log \sigma^2.$$

These transformations are bijective and have Jacobians

$$J_{\theta_u} = \frac{1}{\theta(1-\theta)}, \quad J_{\tau_u^2} = \frac{1}{\tau^2}, \quad J_{\sigma_u^2} = \frac{1}{\sigma^2},$$

We do inference over the unrestricted parameters and also use them for all continuous-embedding flows.

As with the GMM experiment, we need the score functions of the continuous variables for the Hamiltonian step in MAD Mix. Let π denote the spike-and-slab posterior distribution as a function of the continuous variables only (see Section 3.2 for more details). Then the score functions are given by

$$\begin{split} \nabla_{\theta_{u}} \log \pi(\theta_{u}, \sigma_{u}^{2}, \tau_{u}^{2}, \beta; \gamma_{1:P}) &= \frac{a-1}{\theta} - \frac{b-1}{\theta} - \frac{1}{\theta(1-\theta)}, \\ \nabla_{\tau_{u}^{2}} \log \pi(\theta_{u}, \sigma_{u}^{2}, \tau_{u}^{2}, \beta; \gamma_{1:P}) &= \frac{s^{2}}{2(\tau^{2})^{2}} - \frac{1 + \sum_{p=1}^{P} \gamma_{p}}{2\tau^{2}} + \frac{1}{2\sigma^{2}\tau^{2}} \sum_{p=1}^{P} \gamma_{p}\beta_{p}^{2}, \\ \nabla_{\sigma_{u}^{2}} \log \pi(\theta_{u}, \sigma_{u}^{2}, \tau_{u}^{2}, \beta; \gamma_{1:P}) &= \frac{2\alpha_{2} + (y - X\beta)^{\top}(y - X\beta)}{2(\sigma^{2})^{2}} - \frac{2\alpha_{1} + N + \sum_{p=1}^{P} \gamma_{p}}{2\sigma^{2}} + \frac{1}{2\sigma^{2}\tau^{2}} \sum_{p=1}^{P} \gamma_{p}\beta_{p}^{2}, \\ \nabla_{\beta} \log \pi(\theta_{u}, \sigma_{u}^{2}, \tau_{u}^{2}, \beta; \gamma_{1:P}) &= \frac{1}{\sigma^{2}} \left(X^{\top}y - X^{\top}X\beta - \frac{1}{\tau^{2}}\beta \right). \end{split}$$

G PROOFS

First we state and prove a series of results that will be helpful in the proof of Proposition 3.1.

G.1 Derivative under modulo operation

To calculate the density of the pushfoward under T_{MAD} , we need to calculate the derivative of the modulo operation. Lemma G.1 below shows that the update $\rho \mapsto \rho'$ in Step (2) of the MAD map has unit derivative.

Lemma G.1. Let $\rho \in (0,1)$ and define $\rho' = \rho + \xi \mod 1$, where $\xi \in \mathbb{R}$. Then the transformation $\rho \mapsto \rho'$ has unit derivative:

$$\frac{\mathrm{d} \rho'}{\mathrm{d} \rho} = 1, \qquad for \ \rho \ s.t. \ \rho + \xi \mod 1 \neq 0.$$

If $\rho + \xi \mod 1 = 0$ then the derivative is not defined.

Proof of Lemma G.1. We can rewrite the modulo function as the original value minus the integer part of the remainder:

$$\rho + \xi \mod 1 = \rho + \xi - \lfloor \rho + \xi - 1 \rfloor.$$

When taking derivative w.r.t. ρ , the term $\rho + \xi$ has unit derivative and the floor term has derivative zero since the floor function is piecewise constant in (0, 1).

G.2 Change of variables for joint discrete and continous transformations

The usual change of variables formula is valid when all the variables are continuous (e.g., Eq. (2)) or when all the variables are discrete (in which case there is no Jacobian term). In this section, we develop an analogue for the case where some variables are discrete and some are continuous. We consider the setting where a base distribution π_0 has exactly one discrete and one continuous component, but the result generalizes. Formally, let π_0 be a density on $\mathbb{N} \times \mathbb{R}$, $T : \mathbb{N} \times \mathbb{R} \to \mathbb{N} \times \mathbb{R}$ be an invertible transformation where $T(n, x) = (T_d(n, x), T_c(n, x))$, and $\pi_1 = T\pi_0$ be the pushforward of π_0 under T. Throughout, we consider two assumptions:

- (A1) The map T is invertible.
- (A1) For all $n \in \mathbb{N}$, the map $T_{c}(n, \cdot)$ is invertible.

First we introduce some notation that will be useful to prove the main result.

Lemma G.2. Define

$$A_{nm} = \{ x \in \mathbb{R} \mid T_{d}(n, x) = m \}, \qquad B_{nm} = \{ y \in \mathbb{R} \mid y = T_{c}(n, x), x \in A_{nm} \}, \qquad n, m \in \mathbb{N}.$$

Then, under Assumptions (A1) and (A2), for any fixed $n \in \mathbb{N}$ the $(A_{nm})_{m=1}^{\infty}$ are a partition of \mathbb{R} and, for any fixed $m \in \mathbb{N}$, the $(B_{nm})_{n=1}^{\infty}$ are a partition of \mathbb{R} .

Proof of Lemma G.2. For all $n \in \mathbb{N}$, each $x \in \mathbb{R}$ is in one of the sets $(A_{nm})_{m \in \mathbb{N}}$: the one for which $T_d(n, x) = m$. Therefore for any fixed n the $(A_{nm})_m$ are disjoint and cover all of \mathbb{R} .

To show disjointness of the $(B_{nm})_n$, suppose that $y \in B_{nm} \cap B_{n'm}$ for $n \neq n'$. Then by definition there would exist $x \in A_{nm}, x' \in A_{n'm}$ such that $T_c(n, x) = y = T_c(n', x')$. But since x, x' belong to A_{nm} and $A_{n'm}$ (respectively), $T_d(n, x) = m = T_d(n', x')$. Hence T(n, x) = T(n', x') and thus (n, x) = (n', x') because T is invertible, which is a contradiction since we assumed $n \neq n'$. To show that the $(B_{nm})_n$ cover \mathbb{R} for a fixed m, given $y \in \mathbb{R}$ let $(n, x) = T^{-1}(m, y)$, i.e., $T_d(n, x) = m$ and $T_c(n, x) = y$. The first equality implies $x \in A_{nm}$, which together with the second equality shows $y \in B_{nm} \subseteq \bigcup_n B_{nm}$.

Now we state the main result.

Proposition G.3. Let J_c be the conditional Jacobian w.r.t. the continuous variable x of the map $T_c(n, \cdot)$, and let J_c^{-1} be the Jacobian of the inverse map:

$$J_{\mathbf{c}}(n,x) \coloneqq \left. \frac{\mathrm{d}T_{\mathbf{c}}(n,\cdot)}{\mathrm{d}x} \right|_{x}, \qquad J_{\mathbf{c}}^{-1}(n,x) \coloneqq \left. \frac{\mathrm{d}T_{\mathbf{c}}^{-1}(n,\cdot)}{\mathrm{d}y} \right|_{y=T_{\mathbf{c}}(n,x).}$$

Then under Assumptions (A1) and (A2), the density of the pushforward π_1 is given by the following change of variables formula:

$$\pi_1(m, y) = \pi_0(T^{-1}(m, y)) \left| J_{\rm c}^{-1}(T^{-1}(m, y)) \right|, \qquad m \in \mathbb{N}, y \in \mathbb{R}.$$

Proof of Proposition G.3. Consider an arbitrary measurable, absolutely integrable function $f : \mathbb{N} \times \mathbb{R} \to \mathbb{R}$. By the change of variables theorem (Cinlar, 2011, Theorem 5.2),

$$\mathbb{E}_{\pi_1}[f(M,Y)] = \sum_{n=1}^{\infty} \int_{\mathbb{R}} \pi_0(n,x) f(T(n,x)) \,\mathrm{d}x.$$

By the Radon-Nikodym theorem (Çinlar, 2011, Theorem 5.11), the left-hand side can also be expressed as an integral w.r.t. the pushforward π_1 . Our strategy will be to rewrite the right-hand side into an integral containing the density in the statement of Proposition G.3 and then use the almost-sure uniqueness of the Radon-Nikodym derivative.

Since the subsets $(A_{nm})_{m \in \mathbb{N}}$ are a partition of \mathbb{R} for all $n \in \mathbb{N}$ by Lemma G.2, we can rewrite the inner integral by summing over the subsets and using the fact that in A_{nm} we have $T_d(n, x) = m$:

$$\int_{\mathbb{R}} \pi_0(n,x) f(T(n,x)) = \sum_{m=1}^{\infty} \int_{A_{nm}} \pi_0(n,x) f(m,T_{\rm c}(n,x)) \,\mathrm{d}x, \quad n \in \mathbb{N}.$$

It is possible that some $A_{nm} = \emptyset$. This is not a problem since the (Lebesgue) integral over an empty set is 0. Next we do the following change of variables: $y = T_c(n, x)$. This is well-defined by Assumption (A2), and specifically we have $x = T_c^{-1}(n, y)$, where we are inverting w.r.t. the continuous variable for fixed n. Hence the Jacobian term is $dx = |J_c(n, x)| dy$. Furthermore, note that $(n, x) = T^{-1}(n, y)$ by Assumption (A1) and that the integration domain is now B_{nm} . Thus the integral over A_{nm} is

$$\int_{A_{nm}} \pi_0(n,x) f(m,T_{\mathbf{c}}(n,x)) \, \mathrm{d}x = \int_{B_{nm}} \pi_0(T^{-1}(m,y)) \left| J_{\mathbf{c}}(T^{-1}(m,y)) \right| f(m,y) \, \mathrm{d}y, \quad n \in \mathbb{N}.$$

We plug in this expression into the expectation w.r.t. π_1 and change the order of the sums by Fubini's theorem:

$$\mathbb{E}_{\pi_1}[f(M,Y)] = \sum_{m=1}^{\infty} \sum_{n=1}^{\infty} \int_{B_{nm}} \pi_0(T^{-1}(m,y)) \left| J_c(T^{-1}(m,y)) \right| f(m,y) \, \mathrm{d}y.$$

The $(B_{nm})_n$ are a partition for each m by Lemma G.2 so we simplify the integral on the right-hand side into an integral over \mathbb{R} :

$$\mathbb{E}_{\pi_1}[f(M,Y)] = \sum_{m=1}^{\infty} \int_{\mathbb{R}} \pi_0(T^{-1}(m,y)) \left| J_c(T^{-1}(m,y)) \right| f(m,y) \, \mathrm{d}y.$$

Then by the almost-sure uniqueness of the Radon-Nikodym derivative (Cinlar, 2011, Theorem 5.11),

$$\pi_1(m, y) = \pi_0(T^{-1}(m, y)) \left| J_{\rm c}(T^{-1}(m, y)) \right|$$

for all $m \in \mathbb{N}$ and for Lebesgue-almost all $y \in \mathbb{R}$.

G.3 Proof of Proposition 3.1

Now we have the necessary results to prove Proposition 3.1.

Proof of Proposition 3.1. As discussed in Section 3.3, the map T_m is invertible. Furthermore, the continuous restriction $u_m \mapsto u'_m$ is also invertible (for fixed x_m) since it is a combination of non-zero affine transformations. We assume w.l.o.g. that $u_m \in [0, 1]$, which in practice will be the case by construction. Then by Proposition G.3 and the inverse function rule the density of (x'_m, u'_m) is

$$\Pr(x'_m, u'_m) = \pi(x_m, u_m) \left| \frac{\mathrm{d}u_m}{\mathrm{d}u'_m} \right| = \pi(x_m, u_m) \left| \frac{\mathrm{d}u'_m}{\mathrm{d}u_m} \right|^{-1} = \tilde{\pi}_m(x_m) \left| \frac{\mathrm{d}u'_m}{\mathrm{d}u_m} \right|^{-1}$$

We obtain the Jacobian term by manipulating the expression for u'_m and using Lemma G.1 and the Jacobian of ρ_m w.r.t. u_m from Step (1) in Section 3:

$$\frac{\mathrm{d}u'_m}{\mathrm{d}u_m} = \frac{\mathrm{d}}{\mathrm{d}u_m} \left(\frac{\tilde{\rho}_m - F_m(x'_m - 1)}{\tilde{\pi}_m(x'_m)} \right)$$
$$= \frac{1}{\tilde{\pi}_m(x'_m)} \frac{\mathrm{d}\tilde{\rho}_m}{\mathrm{d}u_m}$$
$$= \frac{1}{\tilde{\pi}_m(x'_m)} \frac{\mathrm{d}\tilde{\rho}_m}{\mathrm{d}\rho_m} \frac{\mathrm{d}\rho_m}{\mathrm{d}u_m}$$
$$= \frac{\tilde{\pi}_m(x_m)}{\tilde{\pi}_m(x'_m)}.$$

Plugging back into our previous result and reconstructing $\tilde{\pi}$ from $\tilde{\pi}_m$ since $u'_m \in [0, 1]$ yields the result:

$$\Pr(x'_m, u'_m) = \tilde{\pi}_m(x_m) \frac{\tilde{\pi}_m(x'_m)}{\tilde{\pi}_m(x_m)} = \tilde{\pi}_m(x'_m) \mathbb{1}_{[0,1]}(u'_m) = \tilde{\pi}(x'_m, u'_m).$$

G.4 Proof of Proposition 3.2

Proof of Proposition 3.2. Let $f : \mathcal{X}_1 \times \mathcal{X}_2 \to \mathcal{X}_1 \times \mathcal{X}_2$ be any measurable function. We show that the integral of f w.r.t. π and w.r.t. the pushforward $T\pi$ is the same by using the disintegration of π and appealing to the measure-preserving property of T_{x_1} . Formally,

$$\int f(x_1, x_2) \pi(\mathrm{d}x_1, \mathrm{d}x_2) = \int_{\mathcal{X}_1} \int_{\mathcal{X}_2} f(x_1, x_2) \pi_{2|1}(\mathrm{d}x_2, x_1) \pi_1(\mathrm{d}x_1)$$
$$= \int_{\mathcal{X}_1} \int_{\mathcal{X}_2} f(x_1, x_2) (T_{x_1} \pi_{2|1}) (\mathrm{d}x_2) \pi_1(\mathrm{d}x_1)$$
$$= \int f(x_1, x_2) (\mathrm{Id}, T_{x_1}) \pi(\mathrm{d}x_1, \mathrm{d}x_2).$$

This shows that

$$\int f \,\mathrm{d}\pi = \int f \,\mathrm{d}T\pi$$

for any measurable f, i.e., that T is π -measure-preserving.