Optimizing Group-Fair Plackett-Luce Ranking Models for Relevance and Ex-Post Fairness

Sruthi Gorantla¹, Eshaan Bhansali^{*2}, Amit Deshpande^{†3}, and Anand Louis^{†1}

¹Indian Institute of Science, Bengaluru, India. {gorantlas, anandl}@iisc.ac.in

²University of California, Berkeley, USA. eshaanb@live.com

³Microsoft Research, Bengaluru, India. amitdesh@microsoft.com

Abstract

In learning-to-rank (LTR), optimizing only the relevance (or the expected ranking utility) can cause representational harm to certain categories of items. Moreover, if there is implicit bias in the relevance scores, LTR models may fail to optimize for true relevance. Previous works have proposed efficient algorithms to train stochastic ranking models that achieve fairness of exposure to the groups ex-ante (or, in expectation), which may not guarantee representation fairness to the groups ex-post, that is, after realizing a ranking from the stochastic ranking model. Typically, ex-post fairness is achieved by post-processing, but previous work does not train stochastic ranking models that are aware of this post-processing.

In this paper, we propose a novel objective that maximizes expected relevance only over those rankings that satisfy given representation constraints to ensure ex-post fairness. Building upon recent work on an efficient sampler for ex-post group-fair rankings, we propose a groupfair Plackett-Luce model and show that it can be efficiently optimized for our objective in the LTR framework.

Experiments on three real-world datasets show that our group-fair algorithm guarantees fairness alongside usually having better relevance compared to the LTR baselines. In addition, our algorithm also achieves better relevance than post-processing baselines, which also ensures ex-post fairness. Further, when implicit bias is injected into the training data, our algorithm typically outperforms existing LTR baselines in relevance.

1 Introduction

Rankings of people, places, news, and products have critical real-world applications that influence our worldview. Ranking systems that optimize for relevance alone can amplify societal biases learned from their training data and reinforce certain stereotypes Castillo [2019], Zehlike et al. [2022a,b]. Thus, the field of fairness in learning-to-rank (LTR) has emerged as a response to these concerns, aiming to develop methodologies that ensure equitable and unbiased ranking outcomes.

Stochastic ranking models have gained popularity in LTR Cao et al. [2007], Xia et al. [2008], Oosterhuis and de Rijke [2018], primarily due to off-the-shelf gradient-based methods that can be

^{*}Work partially done while the author was a research intern at Microsoft Research, Bengaluru, India.

[†]Equal Contribution

used to optimize these models efficiently. Further, they provide fairness guarantees that deterministic rankings for LTR cannot, e.g., ensuring that multiple items or groups have an equal (or some guaranteed minimum) probability of appearing at the top.

There are two types of fairness guarantees one could ask for in a stochastic ranking: *ex-ante* and *ex-post*. Ex-ante fairness asks for satisfying fairness in expectation, i.e., before the stochastic ranking model realizes a ranking. In contrast, ex-post fairness, often referred to as outcome fairness, requires fairness of the actual ranking after one is generated by the stochastic ranking model¹. To the best of our knowledge, recent works can guarantee ex-post fairness only by deterministic or randomized post-processing of the stochastic ranking model. But, in-processing for ex-post fairness has not been studied before this work.

We consider the well-known Plackett-Luce (PL) model as our stochastic ranking model. PL model has been used in many fields, such as statistics Plackett [1975], Gormley and Murphy [2009], psychology Luce [1959], social choice theory Soufiani et al. [2012], econometrics Beggs et al. [1981], amongst others. Recent work has increased the popularity, scope, and efficiency of the PL model in LTR Singh and Joachims [2019], Diaz et al. [2020], Oosterhuis [2022]. It is also shown to be robust Bruch et al. [2020] and effective for exploration in online LTR Oosterhuis and de Rijke [2018, 2021].

Faster and practical algorithms for novel and unbiased estimators of the gradient of the expected ranking utility–for the PL model–have been proposed recently Oosterhuis [2021, 2022]. These algorithms can efficiently optimize PL models for not just relevance (e.g., discounted cumulative gain) but also certain fairness notions that can be expressed as an expectation over the stochastic rankings (e.g., fair exposure). Due to the inherent randomization in the PL model, ex-post fairness guarantees are more challenging to incorporate in the training process such that the resultant model can be optimized efficiently.

1.1 Motivating Example for Ex-Post Fairness

We start by demonstrating the importance of ex-post fairness in real-world ranking systems. Consider a job recommendation platform such as *LinkedIn Talent Search*², where a stochastic ranking algorithm determines the order in which potential interview candidates from different demographic groups are recommended to recruiters. Let us say there are candidates from two groups – G_1 , a majority group with high merit scores, and G_2 , a minority group (usually underprivileged) whose merit scores are underestimated due to biases present in the training data used for LTR. These biases may originate from historical imbalances, social prejudices, or systemic inequalities in the data.

The stochastic ranking model must output the top-10 candidates every time a recruiter queries for a list of suitable candidates. Consider a particular stochastic ranking that (1) chooses a group G_1 or G_2 with probability 0.5 each, and (2) shows the top 10 candidates from the group chosen in Step 1. This ensures *equal representation* of both the groups ex-ante because there will be 5 candidates in the top 10 from each group, in expectation. However, none of the rankings output by the stochastic ranking satisfies equal representation ex-post. Such rankings may not be aligned with the ethical and diversity hiring policies of the recruiters (or companies).

¹The choice between ex-post and ex-ante fairness depends on the context, available data, and additional ethical considerations.

²https://business.linkedin.com/talent-solutions

1.2 Our Contributions

The main contribution of our work is a novel objective that maximizes relevance for a Group-Fair-PL model, where the relevance (or the expected ranking utility) is taken over only those rankings that satisfy given representation constraints for certain sensitive categories or groups of items. We show that a recent post-processing sampler for ex-post group-fair rankings Gorantla et al. [2022] combined with recent ideas to optimize the group-wise PL model Oosterhuis [2021, 2022] can be used to optimize this model efficiently. As a result, we get the best of both worlds: the efficiency of optimization in a fairness-aware in-processing objective and the ex-post fairness guarantees of post-processing methods.

Our experiments on three real-world datasets, HMDA, German Credit, and MovieLens, show that our model guarantees ex-post fairness and achieves higher relevance compared to the baselines. Implicit bias in training data can often negatively affect ranking models optimized for relevance Celis et al. [2020]. When implicit bias is injected into the training data as a stress test or audit for fair ranking algorithms, our algorithm outperforms existing baselines in fairness and relevance.

The rest of the paper is organized as follows: In Section 2, we discuss closely related work in fair ranking to point out the significance and novelty of our results. Section 3 defines our novel relevance objective with ex-post fairness guarantees. In Section 4, we show how to optimize the Group-Fair-PL model for our objective. Section 5 contains an experimental validation of our relevance and fairness guarantees.

2 Related Work

Stochastic ranking models have been widely studied in LTR, as they can be differentiable, and thus one can compute the gradient of a ranking utility to be optimized (e.g., discounted cumulative gain). In particular, the PL ranking model has been a popular model in recent work for optimizing relevance and fairness Oosterhuis [2021, 2022], Singh and Joachims [2019]. Recent work has proposed efficient and practical algorithms, namely, PL-Rank and its variants, for optimizing PL ranking models using estimates of the gradient Oosterhuis [2021]. In addition to optimizing ranking utility, the PL-Rank algorithm also optimizes *fairness of exposure* – an ex-ante fairness metric Singh and Joachims [2019]. Yadav et al. [2021] also optimize a PL ranking model for both utility and fairness of exposure in the presence of position bias, where items that are ranked higher receive more positive relevance feedback. Similar to these works, we too study the PL ranking model for LTR. However, we propose a variant that incorporates ex-post fairness rather than just ex-ante fairness.

Broadly, the fair ranking algorithms can be divided into two groups: *post-processing* and *in-processing*. Post-processing algorithms process the output of a given ranking model to incorporate group-fairness guarantees about sufficient representation of every group (especially, underprivileged demographic groups) in the top positions or top prefixes Celis et al. [2018], Geyik et al. [2019], Asudeh et al. [2019]. As a result, the underlying ranking model may not be optimized in anticipation of the post-processing. In-processing algorithms, on the other hand, incorporate fairness controls to modify the objective in learning-to-rank Singh and Joachims [2018, 2019], Oosterhuis [2021]. As a consequence, previous work on post-processing algorithms in fair ranking can provide ex-post (actual) guarantees on the group-wise representation in the top ranks Celis et al. [2018], Geyik et al. [2019], whereas in-processing algorithms can only provide ex-ante (expected) guarantees on group-wise exposure Singh and Joachims [2018] or amortized individual fairness Biega et al. [2018].

The major drawback of the existing LTR algorithms is that none of them optimize relevance while ensuring that every output ranking satisfies group-wise representation guarantees in the top ranks. Our work aims to address this gap.

Recently Gorantla et al. [2022] proposed a randomized post-processing algorithm that gives expost group-fairness guarantees. Their algorithm works in two steps, the first step generates a random group-fair allocation of the top-k positions that satisfy given group-wise representation constraints, and the second step fills these positions consistent with the intra-group ranking within each group. Their algorithm only requires the ordinal ranking with each group as input, not the individual scores for items or across-group comparisons. Their motivation to study this was unreliable comparisons, implicit bias and incomplete information in ranking. However, their first step of sampling a group-fair allocation is closely related to our work and we apply it in the optimization of ex-post group-fair Plackett-Luce model. Therefore, it is also the most relevant post-processing baseline chosen in our experiments.

3 Ex-Post Fairness in Ranking

Preliminaries. Let \mathcal{I} denote the set of items (or documents). Let $S_k(\mathcal{I})$ be the set of all k sized permutations of the items in \mathcal{I} . In the learning-to-rank setup, for any query q, the goal is to output the top-k ranking of relevant items. Let $R_{q,d}$ be an indicator random variable that takes the value of 1 if item d is relevant to q and 0 otherwise. The probability of d being relevant to q is represented as $\rho_d := P(R_{q,d} = 1)$. Let $\sigma \in S_k(\mathcal{I})$ represent a ranking and let $\sigma(i)$ represent the item in rank i. We use $\sigma(i : i')$ for any $1 \le i < i' \le k$ to represent the set of items in ranks i to i' included in ranking σ , that is, $\sigma(i : i') := \{\sigma(i), \sigma(i+1), \ldots, \sigma(i')\}$. Note that $\sigma(1 : k)$ represents the items in the ranking as a *set*, whereas σ itself is an ordered representation of this set of items. In the following, we drop q from the notation since, in the rest of the paper, we will be working with a fixed query q.

Previous works have considered stochastic ranking models since they offer equity in attention distribution across items Singh and Joachims [2019]. They are preferred over deterministic rankings for diversity Xia et al. [2017] and robustness Bruch et al. [2020]. We also study stochastic ranking models. We use π to denote a stochastic ranking model (or policy) and Π to denote the set of all stochastic ranking policies. The expected relevance metric for $\pi \in \Pi$ is defined as follows,

$$\mathcal{R}(\pi) := \sum_{\sigma \in \mathbf{S}_k(\mathcal{I})} \pi[\sigma] \sum_{i \in [k]} \theta_i \rho_{\sigma(i)},\tag{1}$$

where $\theta_i \in \mathbb{R}_{\geq 0}$ are the position discounts associated with each rank $i \in [k]$ and $\pi[\sigma]$ represents the probability of sampling σ according to π .

Policy Gradients for Placket-Luce. We use π^{PL} to represent the Plackett-Luce (PL) model. This is a popular stochastic ranking model that, given a prediction model *m* that predicts log scores m(d) for each item *d*, samples a ranking from the distribution defined based on the individual scores of the items as follows,

$$\forall \sigma \in \mathbf{S}_k(\mathcal{I}), \qquad \pi^{\mathrm{PL}}[\sigma] := \prod_{i=1}^k \frac{e^{m(\sigma(i))}}{\sum\limits_{d \in \mathcal{I} \setminus \sigma(1:i-1)} e^{m(d)}}.$$

Singh and Joachims [2019] have proposed using policy gradients to train a PL ranking model to maximize expected relevance. They utilize the famous log trick from the REINFORCE algorithm Williams [2004] to compute the gradients of the expected relevance metric and use stochastic gradient descent to update the parameters of the PL model. Oosterhuis [2022] has developed a computationally efficient way to compute the gradients of the expected relevance metric for the PL model. As a result, PL models can now be trained efficiently to maximize the expected relevance.

Group-Fair Ranking. Suppose that the set of items \mathcal{I} can be partitioned into ℓ groups $\mathcal{I}_1, \mathcal{I}_2, \ldots, \mathcal{I}_\ell$ based on the group membership (based on age, race, gender, etc.). For any integer t, we use [t] to denote the set $\{1, 2, \ldots, t\}$. We consider the representation-based group fairness constraints in the top-k rankings, where, for each group $j \in [\ell]$, we are given a lower bound L_j and an upper bound U_j on the number of items that can appear in the top-k ranking from that group. Let $S_k^{fair}(\mathcal{I})$ represent all possible group-fair top-k rankings. That is,

$$\mathbf{S}_k^{\text{fair}}(\mathcal{I}) := \{ \sigma \in \mathbf{S}_k(\mathcal{I}) : L_j \leqslant |\sigma(1:k) \cap \mathcal{I}_j| \leqslant U_j, \forall j \in [\ell] \}.$$

Let $G_k(\ell)$ represent the set of all *group assignments* of the top-k rankings for ℓ groups. That is, for any element $\gamma \in G_k(\ell)$, $\gamma(i)$ represents the group of the item in rank i.

$$\mathsf{G}_k(\ell) := \left\{ \gamma \in [\ell]^k \right\}, \text{ or equivalently, } \mathsf{G}_k(\ell) := [\ell]^k.$$

Let $g : \mathcal{I} \to [\ell]$ be the group membership function for the items. For an item d, g(d) represents its group membership. We use $g(\sigma)$ to represent the vector of group memberships of the items in the ranking σ . Note that for any σ , $g(\sigma) \in G_k(\ell)$. We can then define $G_k^{\text{fair}}(\ell)$ as the set of group assignments that satisfy the group fairness constraints.

$$\mathsf{G}^{\mathrm{fair}}_k(\ell) := \left\{ g(\sigma) \in [\ell]^k : \sigma \in \mathsf{S}^{\mathrm{fair}}_k(\mathcal{I}) \right\}.$$

Then for any $\sigma \in S_k^{\text{fair}}(\mathcal{I})$, $g(\sigma) \in G_k^{\text{fair}}(\ell)$. There is a many-to-one correspondence between $S_k^{\text{fair}}(\mathcal{I})$ and $G_k^{\text{fair}}(\ell)$.

Definition 3.1 (Ex-Post Fair Policy). A policy $\pi \in \Pi$ is ex-post fair if each ranking σ sampled by the policy π satisfies representation-based fairness constraints. That is,

$$\forall \sigma \sim \pi, \ g(\sigma) \not\in \mathbf{G}_{k}^{\text{fair}}(\ell) \implies \pi[\sigma] = 0.$$

Limitations of Plackett-Luce. There have been two significant contributions toward fair ranking with PL models. We list them and point out their limitations below.

- 1. **In-processing.** Asudeh et al. [2019] and Oosterhuis [2021] have proposed policy gradientsbased optimization for expected relevance and equity of expected exposure of groups of items for PL models. The major drawback of these methods is that fairness is measured in expectation. Therefore, the trained PL model may not satisfy ex-post fairness.
- 2. **Post-processing.** Singh and Joachims [2018], Celis et al. [2018], Gorantla et al. [2022], Geyik et al. [2019] and many other previous works have proposed algorithms to post-process the scores or the ranking output by any LTR model (or specifically PL) to satisfy fairness.

Ex-post fairness is satisfied in this case, but the trained LTR model is unaware of the postprocessing that is going to be applied on the scores. Hence, it may end up learning a bad solution.

We overcome these limitations by incorporating ex-post fairness during the training process of the PL-based LTR. Towards this end, we propose to use a different objective function for the stochastic ranking models.

Proposed Optimization Objective. We ask for maximizing expected relevance over ex-post groupfair rankings. Then the fair expected relevance can be written as follows,

$$\mathcal{R}^{\text{fair}}(\pi) := \begin{cases} \sum_{\sigma \in \mathsf{S}_{k}^{\text{fair}}(\mathcal{I})} \pi[\sigma] \sum_{i \in [k]} \theta_{i} \rho_{\sigma(i)}, & \text{if } \pi \text{ is ex-post fair} \\ 0 & \text{otherwise.} \end{cases}$$
(2)

In general, the PL model may not satisfy ex-post fairness. Consider the case where the predicted scores of all the items by model m are non-zero. Then every ranking in $S_k(\mathcal{I})$ is sampled with a non-zero probability in the PL model based on these scores. Therefore, even if an optimal PL model that maximizes $\mathcal{R}^{\text{fair}}$ is ex-post fair, the intermediate PL models during the training process may not be ex-post fair. Then $\mathcal{R}^{\text{fair}}$ for intermediate PL models will be evaluated to 0, resulting in all the gradients being set to 0. Hence, we can not train the PL model with $\mathcal{R}^{\text{fair}}$. In fact, the only way to train a model for $\mathcal{R}^{\text{fair}}$ is to make sure that the model always samples fair rankings.

Other approaches. We could also optimize a different relevance metric $\widehat{\mathcal{R}}$ defined over $S_k^{\text{fair}}(\mathcal{I})$,

$$\widehat{\mathcal{R}}(\pi) := \sum_{\sigma \in \mathbf{S}_k^{\mathrm{fair}}(\mathcal{I})} \pi[\sigma] \sum_{i \in [k]} \theta_i \rho_{\sigma(i)}$$

For any ex-post fair policy π , $\widehat{\mathcal{R}}(\pi) = \mathcal{R}^{\text{fair}}(\pi)$. Moreover, if the fairness constraints are vacuous, that is, $L_j = 0$ and $U_j = k$, for all $j \in [\ell]$, then, $\widehat{\mathcal{R}}(\pi) = \mathcal{R}^{\text{fair}}(\pi) = \mathcal{R}(\pi)$. Note that $\widehat{\mathcal{R}}$ does not strictly enforce ex-post fairness while training. Hence PL model can be trained for optimizing $\widehat{\mathcal{R}}$. One could use *rejection sampling* to enforce ex-post fairness during and after training. That is, to output a ranking from this model, we need to sample rankings from this model until we see a fair ranking. However, in general, the probability of seeing a fair ranking may be very small. For example, if the fairness constraints are such that $L_j = U_j$ for all but a constant number of groups in $[\ell]$, and the predicted scores of the items are such that from each group $j \in [\ell]$, k items have a score of 1 and others have score 0, then the probability of seeing a fair ranking is $\frac{k^c}{k^\ell}$, where c is a constant. This means that, in the PL model, one needs to sample $O(k^\ell)$ many rankings in expectation before seeing a fair ranking³, which is computationally inefficient. This also affects the training process since the estimate of the gradient only makes sense if we have enough samples that are fair rankings.

For these reasons, asking for stochastic ranking models that can be trained with $\mathcal{R}^{\text{fair}}$ as an objective is well-motivated. In the next section we describe our model that satisfies ex-post fairness, from which we can sample group-fair rankings efficiently. As a result, we get an efficient algorithm to compute gradients of our proposed model for optimizing $\mathcal{R}^{\text{fair}}$. We can then use the stochastic gradient descent method to train our model.

³This follows from the fact that the expected value of a geometric random variable with parameter $p := \frac{k^c}{k^{\ell}}$ is 1/p.

4 Group-Fair Placektt-Luce Model

Let π^{fair} represent the Group-Fair-PL model we propose. In π^{fair} , we have a two-step process to sample ex-post group-fair rankings,

- 1. Sample a top-k group assignment $\gamma \in \mathsf{G}_k^{\text{fair}}(\ell)$.
- 2. Sample a top-k ranking $\sigma \in S_k^{\text{fair}}(\mathcal{I})$ such that $g(\sigma) = \gamma$.

Then the Group-Fair-PL model can be written as,

$$\pi^{\text{fair}}[\sigma] = \mu[g(\sigma)]\pi^{\text{fair}}[\sigma \mid g(\sigma)], \tag{3}$$

where $\mu[\cdot]$ is the distribution over $\{\gamma \in \mathbf{G}_k^{\text{fair}}(\ell)\}$, and $\pi^{\text{fair}}[\cdot | \gamma]$ is a conditional distribution over $\{\sigma \in \mathbf{S}_k^{\text{fair}}(\mathcal{I}) : g(\sigma) = \gamma\}$. It is clear that, to achieve ex-post fairness, we can only sample group-fair group assignments in Step 1. For Step 2, we use PL model for items within the group for the ranks assigned to that group according to γ . Therefore, in the Group-Fair-PL model, any group-fair ranking $\sigma \in \mathbf{S}_k^{\text{fair}}(\mathcal{I})$ is sampled with probability,

$$\pi^{\text{fair}}[\sigma] := \mu[g(\sigma)] \prod_{i=1}^{k} \frac{e^{m(\sigma(i))}}{\sum\limits_{d \in \underbrace{\mathcal{I}_{g(\sigma(i))}}_{\text{items from group}} \setminus \sigma(1:i-1)} e^{m(d)}},$$
(4)

and any non-group-fair ranking is sampled with probability 0. Therefore, $\mathcal{R}^{\text{fair}}$ defined in (2) is always evaluated in the **if** case for our Group-Fair-PL model. Let σ_j be the (sub-) ranking of items from group j in σ . We use π_j^{PL} to represent the group-wise PL model for group j. Note that for any $j, j' \in [\ell], \sigma_j$ and $\sigma_{j'}$ are sampled independently from π_j^{PL} and $\pi_{j'}^{\text{PL}}$ respectively. Given a group assignment $\gamma \in \mathbf{G}_k^{\text{fair}}(\ell)$, let $\psi_j(\gamma) \subseteq [k]$ be the subset of the ranks assigned to group j according to γ . Since $\mathcal{I}_1, \ldots, \mathcal{I}_\ell$ form a partition of $\mathcal{I}, \psi_1(\gamma), \ldots, \psi_\ell(\gamma)$ form a partition of [k]. Therefore, Equation (4) can be written as,

$$\pi^{\text{fair}}[\sigma] := \mu[g(\sigma)] \prod_{j=1}^{\ell} \prod_{i \in \psi_j(g(\sigma))} \frac{e^{m(\sigma(i))}}{\sum_{d \in \mathcal{I}_{g(\sigma(i))} \setminus \sigma(1:i-1)} e^{m(d)}}$$
$$= \mu[g(\sigma)] \prod_{j=1}^{\ell} \pi_j^{\text{PL}}[\sigma_j].$$
(5)

Lemma 4.1. π^{fair} is a valid probability distribution over $S_k^{fair}(\mathcal{I})$.

Proof. It is clear that $\pi^{\text{fair}}[\sigma] \ge 0$ for each $\sigma \in S_k^{\text{fair}}(\mathcal{I})$. Moreover, non-group-fair rankings are sampled from μ with probability 0. Therefore, $\pi^{\text{fair}}[\sigma] = 0$, for every $\sigma \notin S_k^{\text{fair}}(\mathcal{I})$. Further,

$$\sum_{\sigma \in \mathsf{S}^{\mathrm{fair}}_k(\mathcal{I})} \pi^{\mathrm{fair}}[\sigma]$$

$$\begin{split} &= \sum_{\sigma \in \mathbf{S}_{k}^{\text{fair}}(\mathcal{I})} \mu[g(\sigma)] \prod_{j \in [\ell]} \pi_{j}^{\text{PL}}[\sigma_{j} \mid g(\sigma)] \\ &= \sum_{\gamma \in \mathbf{G}_{k}^{\text{fair}}(\ell)} \mu[\gamma] \sum_{\substack{\sigma \in \mathbf{S}_{k}(\mathcal{I}) \\ \text{s.t. } g(\sigma) = \gamma}} \prod_{j \in [\ell]} \pi_{j}^{\text{PL}}[\sigma_{j} \mid \gamma] \\ &= \sum_{\gamma \in \mathbf{G}_{k}^{\text{fair}}(\ell)} \mu[\gamma] \left(\sum_{\sigma_{1} \in \mathbf{S}_{|\psi_{1}(\gamma)|}(\mathcal{I}_{1})} \left(\sum_{\sigma_{2} \in \mathbf{S}_{|\psi_{2}(\gamma)|}(\mathcal{I}_{2})} \cdots \left(\sum_{\sigma_{\ell} \in \mathbf{S}_{|\psi_{\ell}(\gamma)|}(\mathcal{I}_{\ell}) j \in [\ell]} \pi_{j}^{\text{PL}}[\sigma_{j} \mid \gamma] \right) \right) \right) \\ &= \sum_{\gamma \in \mathbf{G}_{k}^{\text{fair}}(\ell)} \mu[\gamma] \left(\sum_{\sigma_{1} \in \mathbf{S}_{|\psi_{1}(\gamma)|}(\mathcal{I}_{1})} \pi_{1}^{\text{PL}}[\sigma_{1} \mid \gamma] \left(\sum_{\sigma_{2} \in \mathbf{S}_{|\psi_{2}(\gamma)|}(\mathcal{I}_{2})} \pi_{2}^{\text{PL}}[\sigma_{2} \mid \gamma] \cdots \\ \cdots \left(\sum_{\sigma_{\ell-1} \in \mathbf{S}_{|\psi_{\ell}(\gamma)|}(\mathcal{I}_{\ell})} \pi_{\ell}^{\text{PL}}[\sigma_{\ell} \mid \gamma] \right) \right) \right) \\ &= \sum_{\gamma \in \mathbf{G}_{k}^{\text{fair}}(\ell)} \mu[\gamma] \prod_{j \in [\ell]} \sum_{\sigma_{j} \in \mathbf{S}_{|\psi_{j}(\gamma)|}(\mathcal{I}_{j})} \pi_{j}^{\text{PL}}[\sigma_{j} \mid \gamma] \\ &= \sum_{\gamma \in \mathbf{G}_{k}^{\text{fair}}(\ell)} \mu[\gamma] \prod_{j \in [\ell]} \sum_{\sigma_{j} \in \mathbf{S}_{|\psi_{j}(\gamma)|}(\mathcal{I}_{j})} \pi_{j}^{\text{PL}}[\sigma_{j} \mid \gamma] \\ &= \sum_{\gamma \in \mathbf{G}_{k}^{\text{fair}}(\ell)} \mu[\gamma] \prod_{j \in [\ell]} \sum_{\sigma_{j} \in [\psi_{j}(\gamma)]} \pi_{j}^{\text{PL}}[\sigma_{j} \mid \gamma] \\ &= 1. \end{split}$$

It remains to understand what should be the distribution over the group assignments $\mu[\cdot]$. First, we need that μ is *efficiently samplable*. It means that even if there are exponentially-many group assignments that are fair, we need to able to sample one group assignment from μ in polynomial time. Moreover, the gradients of this policy should be *efficiently computable*, meaning that the gradient of the expected relevance metric can be computed in polynomial time.

The distribution from Gorantla et al. [2022] to sample the fair group assignment γ is efficiently samplable and the gradients in this model are efficiently computable. In fact, the distribution does not depend on the predicted scores of the items. Hence, the computation of the gradients boils down to computation of the gradients for each of the group-wise PL models, which we can do efficiently owing to the PL-Rank-3 algorithm in Oosterhuis [2022].

The distribution μ from Gorantla et al. [2022] samples a fair group assignment γ in two steps:

1. First, it samples a tuple from the set $\{(x_1, x_2, \dots, x_\ell) \in [k]^\ell : L_j \leq x_j \leq U_j \wedge x_1 + x_2 + \dots + x_\ell = k\}$, uniformly at random. In this tuple, x_j gives the number of items from group

Algorithm 1 Group-Fair-PL

Input: items: \mathcal{I} , relevance scores: ρ , ranking metric weights: θ , prediction model: m, number of samples: M, groups: $\mathcal{I}_1, \mathcal{I}_2, \ldots, \mathcal{I}_\ell$, bounds: L, U, ranking model: π^{fair}

Output: Gradients $\frac{\delta}{\delta m} \mathcal{R}^{\text{fair}}(\pi^{\text{fair}})$.

- 1: Sample M group assignments $\gamma^{(1)}, \gamma^{(2)}, \ldots, \gamma^{(M)}$ from Gorantla et al. [2022] with fairness constraints L, U.
- 2: for each group $j = 1, 2, \ldots, \ell$ do
- for $t = 1, 2, \ldots, M$ do 3:
- Sample $\sigma_j^{(t)}$ from π_j^{PL} for ranks $\psi_j(\gamma)$. 4:
- 5: end for
- For all $d \in \mathcal{I}$, estimate the gradient $\frac{\delta}{\delta m(d)} \mathcal{R}_j(\pi_j^{\text{PL}})$ with M samples $\sigma_j^{(1)}, \sigma_j^{(2)}, \ldots, \sigma_j^{(M)}$ 6: using PL-Rank-3 from Oosterhuis [2022] and call it $\zeta_i(d)$.
- 7: end for
- 8: **return** gradient estimated for each $d \in \mathcal{I}$ as follows,

$$\frac{\delta}{\delta m(d)} \mathcal{R}^{\text{fair}}(\pi^{\text{fair}}) = \sum_{j \in [\ell]} \zeta_j(d).$$

j to be sampled in the top-k ranking.

2. Then it samples a group assignment $\gamma = (\gamma_1, \gamma_2, \dots, \gamma_k)$ to be a uniform random permutation of the vector $(\underbrace{1, 1, \dots, 1}_{x_1 \text{ times}}, \underbrace{2, 2, \dots, 2}_{x_2 \text{ times}}, \dots, \underbrace{\ell, \ell, \dots, \ell}_{x_\ell \text{ times}})$.

Below, we re-state their theorem about the time taken to sample a fair group assignment from this distribution.

Theorem 4.2 (Theorem 4.1 in Gorantla et al. [2022]). There is a dynamic programming-based algorithm that samples a group assignment γ in time $O(k^2 \ell)$.

Therefore, this distribution is efficiently samplable. Moreover, this distribution also satisfies additional desirable properties, which we will discuss further in Section 5. Our following result then shows that using the distribution given by Gorantla et al. [2022] for μ in our Group-Fair-PL model gives us an efficient algorithm to compute gradient of $\mathcal{R}^{\text{fair}}$ with respect to the predicted scores m.

Theorem 4.3. Algorithm 1 estimates the gradient of the relevance metric \mathcal{R}^{fair} in the Group-Fair-PL model in time $O\left(Mk^2\ell + M\left(|\mathcal{I}| + k\ell \log |\mathcal{I}|\right)\right)$.

Proof of Theorem 4.3. Note that given a group assignment γ , the probability of sampling an item d at rank i depends only on the items from group $\gamma(i)$ that appear in ranks 1 to i-1. In our Group-Fair PL model, only items from group $\gamma(i)$ are sampled in rank i. Let $\psi_i(\gamma)$ represent the set of ranks assigned to group j according to the group assignment γ , for each $j \in [\ell]$. Then,

$$\mathcal{R}^{\text{fair}}(\pi^{\text{fair}}) = \sum_{\sigma \in \mathbf{S}_{k}^{\text{fair}}(\mathcal{I})} \pi^{\text{fair}}[\sigma] \left(\sum_{i \in [k]} \theta_{i} \rho_{\sigma(i)} \right)$$

$$\begin{split} &= \sum_{\sigma \in \mathbf{S}_{k}^{\text{fair}}(\mathcal{I})} \sum_{\gamma \in \mathbf{G}_{k}^{\text{fair}}(\ell)} \pi^{\text{fair}}[\gamma, \sigma] \left(\sum_{i \in [k]} \theta_{i} \rho_{\sigma(i)} \right) \\ &= \sum_{\sigma \in \mathbf{S}_{k}^{\text{fair}}(\mathcal{I})} \sum_{\gamma \in \mathbf{G}_{k}^{\text{fair}}(\ell)} \mu[\gamma] \cdot \pi^{\text{fair}}[\sigma \mid \gamma] \left(\sum_{i \in [k]} \theta_{i} \rho_{\sigma(i)} \right) \\ &= \sum_{\gamma \in \mathbf{G}_{k}^{\text{fair}}(\ell)} \mu[\gamma] \sum_{\sigma \in \mathbf{S}_{k}^{\text{fair}}(\mathcal{I})} \pi^{\text{fair}}[\sigma \mid \gamma] \left(\sum_{i \in [k]} \theta_{i} \rho_{\sigma(i)} \right). \end{split}$$

Equation (5) gives us,

$$\mathcal{R}^{\text{fair}}(\pi^{\text{fair}}) = \sum_{\gamma \in \mathbf{G}_{k}^{\text{fair}}(\ell)} \mu[\gamma] \left(\sum_{\sigma \in \mathbf{S}_{k}^{\text{fair}}(\mathcal{I})} \left(\prod_{j \in [\ell]} \pi_{j}^{\text{PL}}[\sigma_{j} \mid \gamma] \right) \left(\sum_{i \in [k]]} \theta_{i} \rho_{\sigma(i)} \right) \right).$$

Now since $\psi_1(\gamma), \psi_2(\gamma), \dots, \psi_\ell(\gamma)$ form a partition of [k] we can rearrange the terms to get the following,

$$\begin{split} \mathcal{R}^{\mathrm{fair}}(\pi^{\mathrm{fair}}) &= \sum_{\gamma \in \mathbf{G}_{k}^{\mathrm{fair}}(\ell)} \mu[\gamma] \left(\sum_{\sigma \in \mathbf{S}_{k}^{\mathrm{fair}}(\mathcal{I})} \left(\prod_{j \in [\ell]} \pi_{j}^{\mathrm{PL}}[\sigma_{j} \mid \gamma] \right) \left(\sum_{j \in [\ell]} \sum_{i \in \psi_{j}(\gamma)} \theta_{i} \rho_{\sigma(i)} \right) \right) \\ &= \sum_{\gamma \in \mathbf{G}_{k}^{\mathrm{fair}}(\ell)} \mu[\gamma] \left(\sum_{\sigma_{1} \in \mathbf{S}_{|\psi_{1}(\gamma)|}(\mathcal{I}_{1})} \sum_{\sigma_{2} \in \mathbf{S}_{|\psi_{2}(\gamma)|}(\mathcal{I}_{2})} \cdots \right) \\ &\cdots \sum_{\sigma_{\ell} \in \mathbf{S}_{|\psi_{\ell}(\gamma)|}(\mathcal{I}_{\ell})} \left(\prod_{j \in [\ell]} \pi_{j}^{\mathrm{PL}}[\sigma_{j} \mid \gamma] \right) \left(\sum_{j \in [\ell]} \sum_{i \in \psi_{j}(\gamma)} \theta_{i} \rho_{\sigma(i)} \right) \right) \\ &= \sum_{\gamma \in \mathbf{G}_{k}^{\mathrm{fair}}(\ell)} \mu[\gamma] \left(\sum_{\sigma_{1} \in \mathbf{S}_{|\psi_{1}(\gamma)|}(\mathcal{I}_{1})} \pi_{1}^{\mathrm{PL}}[\sigma_{1} \mid \gamma] \sum_{\sigma_{2} \in \mathbf{S}_{|\psi_{2}(\gamma)|}(\mathcal{I}_{2})} \pi_{2}^{\mathrm{PL}}[\sigma_{2} \mid \gamma] \cdots \right) \\ &\cdots \sum_{\sigma_{\ell} \in \mathbf{S}_{|\psi_{\ell}(\gamma)|}(\mathcal{I}_{\ell})} \pi_{\ell}^{\mathrm{PL}}[\sigma_{\ell} \mid \gamma] \left(\sum_{j \in [\ell]} \sum_{i \in \psi_{j}(\gamma)} \theta_{i} \rho_{\sigma(i)} \right) \right). \end{split}$$

Now the last term can be written as,

$$\sum_{\sigma_{\ell} \in \mathbf{S}_{|\psi_{\ell}(\gamma)|}(\mathcal{I}_{\ell})} \pi_{\ell}^{\mathbf{PL}}[\sigma_{\ell} \mid \gamma] \left(\sum_{j \in [\ell]} \sum_{i \in \psi_{j}(\gamma)} \theta_{i} \rho_{\sigma(i)} \right)$$
$$= \sum_{\sigma_{\ell} \in \mathbf{S}_{|\psi_{\ell}(\gamma)|}(\mathcal{I}_{\ell})} \pi_{\ell}^{\mathbf{PL}}[\sigma_{\ell} \mid \gamma] \left(\sum_{i \in \psi_{\ell}(\gamma)} \theta_{i} \rho_{\sigma(i)} + \sum_{j \in [\ell-1]} \sum_{i \in \psi_{j}(\gamma)} \theta_{i} \rho_{\sigma(i)} \right)$$

$$= \sum_{\sigma_{\ell} \in \mathbf{S}_{|\psi_{\ell}(\gamma)|}(\mathcal{I}_{\ell})} \pi_{\ell}^{\mathbf{PL}}[\sigma_{\ell} \mid \gamma] \left(\sum_{i \in \psi_{\ell}(\gamma)} \theta_{i} \rho_{\sigma(i)} \right) \\ + \sum_{j \in [\ell-1]} \sum_{i \in \psi_{j}(\gamma)} \theta_{i} \rho_{\sigma(i)} \underbrace{\sum_{\sigma_{\ell} \in \mathbf{S}_{|\psi_{\ell}(\gamma)|}(\mathcal{I}_{\ell})} \pi_{\ell}^{\mathbf{PL}}[\sigma_{\ell} \mid \gamma]}_{=1} \\ = \sum_{\sigma_{\ell} \in \mathbf{S}_{|\psi_{\ell}(\gamma)|}(\mathcal{I}_{\ell})} \pi_{\ell}^{\mathbf{PL}}[\sigma_{\ell} \mid \gamma] \left(\sum_{i \in \psi_{\ell}(\gamma)} \theta_{i} \rho_{\sigma(i)} \right) + \sum_{j \in [\ell-1]} \sum_{i \in \psi_{j}(\gamma)} \theta_{i} \rho_{\sigma(i)}.$$

Taking the summation $\sum_{\sigma_{\ell-1} \in \mathsf{S}_{|\psi_{\ell-1}(\gamma)|}(\mathcal{I}_{\ell-1})} \pi_{\ell-1}^{\mathsf{PL}}[\sigma_{\ell-1} \mid \gamma]$ on both sides we get,

$$\begin{split} &\sum_{\sigma_{\ell-1}\in\mathbf{S}_{|\psi_{\ell-1}(\gamma)|}(\mathcal{I}_{\ell-1})} \pi_{\ell-1}^{\mathbf{PL}}[\sigma_{\ell-1}\mid\gamma] \sum_{\sigma_{\ell}\in\mathbf{S}_{|\psi_{\ell}(\gamma)|}(\mathcal{I}_{\ell})} \pi_{\ell}^{\mathbf{PL}}[\sigma_{\ell}\mid\gamma] \left(\sum_{j\in[\ell]}\sum_{i\in\psi_{j}(\gamma)}\theta_{i}\rho_{\sigma(i)}\right) \\ &= \sum_{\sigma_{\ell}\in\mathbf{S}_{|\psi_{\ell}(\gamma)|}(\mathcal{I}_{\ell})} \pi_{\ell}^{\mathbf{PL}}[\sigma_{\ell-1}\mid\gamma] \left(\sum_{i\in\psi_{\ell}(\gamma)}\theta_{i}\rho_{\sigma(i)}\right) \\ &\quad + \sum_{j\in[\ell-1]}\sum_{i\in\psi_{j}(\gamma)}\theta_{i}\rho_{\sigma(i)}\right) \\ &= \sum_{\sigma_{\ell}\in\mathbf{S}_{|\psi_{\ell}(\gamma)|}(\mathcal{I}_{\ell})} \pi_{\ell}^{\mathbf{PL}}[\sigma_{\ell}\mid\gamma] \left(\sum_{i\in\psi_{\ell}(\gamma)}\theta_{i}\rho_{\sigma(i)}\right) \underbrace{\sum_{\sigma_{\ell-1}\in\mathbf{S}_{|\psi_{\ell-1}(\gamma)|}(\mathcal{I}_{\ell-1})} \pi_{\ell-1}^{\mathbf{PL}}[\sigma_{\ell-1}\mid\gamma]}{=1} + \sum_{\sigma_{\ell-1}\in\mathbf{S}_{|\psi_{\ell-1}(\gamma)|}(\mathcal{I}_{\ell-1})} \pi_{\ell-1}^{\mathbf{PL}}[\sigma_{\ell-1}\mid\gamma] \sum_{j\in[\ell-1]}\sum_{i\in\psi_{j}(\gamma)} \theta_{i}\rho_{\sigma(i)} \\ &= \sum_{\sigma_{\ell}\in\mathbf{S}_{|\psi_{\ell}(\gamma)|}(\mathcal{I}_{\ell})} \pi_{\ell}^{\mathbf{PL}}[\sigma_{\ell}\mid\gamma] \left(\sum_{i\in\psi_{\ell}(\gamma)} \theta_{i}\rho_{\sigma(i)}\right) \\ &\quad + \sum_{\sigma_{\ell-1}\in\mathbf{S}_{|\psi_{\ell-1}(\gamma)|}(\mathcal{I}_{\ell-1})} \pi_{\ell-1}^{\mathbf{PL}}[\sigma_{\ell-1}\mid\gamma] \left(\sum_{i\in\psi_{j}(\gamma)} \theta_{i}\rho_{\sigma(i)}\right) \\ &\quad + \sum_{j\in[\ell-2]}\sum_{i\in\psi_{j}(\gamma)} \theta_{i}\rho_{\sigma(i)}. \end{split}$$

Repeating the above until we reach $j \in [1]$ in the last term, we get,

$$\mathcal{R}^{\text{fair}}(\pi^{\text{fair}}) = \sum_{\gamma \in \mathbf{G}_{k}^{\text{fair}}(\ell)} \mu[\gamma] \left(\sum_{\sigma_{1} \in \mathbf{S}_{|\psi_{1}(\gamma)|}(\mathcal{I}_{1})} \pi_{1}^{\text{PL}}[\sigma_{1} \mid \gamma] \left(\sum_{i \in \psi_{1}(\gamma)} \theta_{i} \rho_{\sigma(i)} \right) + \cdots \right)$$

$$\cdots + \sum_{\sigma_{\ell} \in \mathbf{S}_{|\psi_{\ell}(\gamma)|(\mathcal{I}_{\ell})}} \pi_{\ell}^{\mathrm{PL}}[\sigma_{\ell} \mid \gamma] \left(\sum_{i \in \psi_{\ell}(\gamma)} \theta_{i} \rho_{\sigma(i)} \right) \right)$$

$$= \sum_{\gamma \in \mathbf{G}_{k}^{\mathrm{fair}}(\ell)} \mu[\gamma] \left(\sum_{j \in [\ell]} \sum_{\sigma_{j} \in \mathbf{S}_{|\psi_{j}(\gamma)|}(\mathcal{I}_{j})} \pi_{j}^{\mathrm{PL}}[\sigma_{j} \mid \gamma] \left(\sum_{i \in \psi_{j}(\gamma)} \theta_{i} \rho_{\sigma(i)} \right) \right)$$

$$= \sum_{\gamma \in \mathbf{G}_{k}^{\mathrm{fair}}(\ell)} \mu[\gamma] \left(\sum_{j \in [\ell]} \mathcal{R}_{j}(\pi_{j}^{\mathrm{PL}}) \right),$$

$$(6)$$

where $R_j(\gamma)$ is the reward obtained from the group-wise Plackett-Luce model π_j^{PL} for the ranks assigned to group *j* according to the group assignment γ . That is,

$$\mathcal{R}_{j}(\pi_{j}^{\mathrm{PL}}) := \sum_{\sigma_{j} \in \mathbf{S}_{\left|\psi_{j}(\gamma)\right|}(\mathcal{I}_{j})} \pi_{j}^{\mathrm{PL}}[\sigma_{j} \mid \gamma] \left(\sum_{i \in \psi_{j}(\gamma)} \theta_{i} \rho_{\sigma(i)}\right).$$

Now for a fixed an item d, the derivative with respect to the score of d will be,

$$\frac{\delta}{\delta m(d)} \mathcal{R}^{\text{fair}}(\pi^{\text{fair}}) = \frac{\delta}{\delta m(d)} \sum_{\gamma \in \mathbf{G}_k^{\text{fair}}(\ell)} \mu[\gamma] \left(\sum_{j \in [\ell]} \mathcal{R}_j(\pi_j^{\text{PL}}) \right).$$

Since in our group-fair PL model, the group assignment γ is sampled independently of the score m(d), we have

$$\frac{\delta}{\delta m(d)} \mathcal{R}^{\text{fair}}(\pi^{\text{fair}}) = \sum_{\gamma \in \mathbf{G}_{k}^{\text{fair}}(\ell)} \mu[\gamma] \left(\sum_{j \in [\ell]} \frac{\delta}{\delta m(d)} \mathcal{R}_{j}(\pi_{j}^{\text{PL}}) \right) = \mathbb{E}_{\gamma \sim \mu} \left[\sum_{j \in [\ell]} \frac{\delta}{\delta m(d)} \mathcal{R}_{j}(\pi_{j}^{\text{PL}}) \right].$$
(7)

Naïvely applying PL-Rank-3. PL-Rank-3 with N samples can estimation the gradient $\frac{\delta}{\delta m(d)} \mathcal{R}_j(\pi_j^{\text{PL}})$, for a fixed γ , in time $O(N(|\mathcal{I}_j| + k \log |\mathcal{I}_j|))$ for group $j \in [\ell]$. Let us say we take M samples to estimate the outer expectation. From Theorem 4.2 we have that the time taken to sample one group assignment γ is $O(k^2\ell)$. Therefore, to sample M group assignments, it takes time $O(Mk^2\ell)$. Then, the total time taken to compute $\frac{\delta}{\delta m(d)} \mathcal{R}^{\text{fair}}(\pi^{\text{fair}})$ will be

$$O\left(M\left(k^{2}\ell + \sum_{j\in[\ell]} N\left(|\mathcal{I}_{j}| + k\log|\mathcal{I}_{j}|\right)\right)\right) = O\left(Mk^{2}\ell + MN\left(|\mathcal{I}| + k\ell\log|\mathcal{I}|\right)\right).$$
(8)

Correctness for N = 1. Let rank (σ, d) represent the rank assigned to item d in σ . Then from PL-Rank-3 algorithm in Oosterhuis [2022] we know that

$$\frac{\delta}{\delta m(d)} \mathcal{R}_j(\pi_j^{\mathrm{PL}}) = \mathbb{E}_{\sigma_j | \gamma} \left[P R_{\sigma,d}^{(j)} + e^{m(d)} \left(\rho_d D R_{\sigma,d}^{(j)} - R I_{\sigma,d}^{(j)} \right) \right],\tag{9}$$

where

$$PR_{\sigma,i}^{(j)} = \sum_{i'=[i+1,k]\cap\psi_j(\gamma)} \theta_{i'}\rho_{\sigma(i')} \quad \text{and} \quad PR_{\sigma,d}^{(j)} = PR_{\sigma,\text{rank}(\sigma,d)}^{(j)},$$
$$RI_{\sigma,i}^{(j)} = \sum_{i'=[i+1,k]\cap\psi_j(\gamma)} \frac{PR_{\sigma,i}^{(j)}}{\sum_{d'\in\mathcal{I}_j\setminus\sigma(1:i-1)} e^{m(d')}} \quad \text{and} \quad RI_{\sigma,d}^{(j)} = RI_{\sigma,\text{rank}(\sigma,d)}^{(j)},$$
$$DR_{\sigma,i}^{(j)} = \sum_{i'=[i+1,k]\cap\psi_j(\gamma)} \frac{\theta_{\sigma,i}}{\sum_{d'\in\mathcal{I}_j\setminus\sigma(1:i-1)} e^{m(d')}} \quad \text{and} \quad DR_{\sigma,d}^{(j)} = DR_{\sigma,\text{rank}(\sigma,d)}^{(j)}.$$

Note that for a fixed ranking σ , PL-Rank-3 computes the term inside the expectation efficiently in time $O(|\mathcal{I}_j| + k \log |\mathcal{I}_j|)$. Hence, even if the position discount values vary between different samples, or if the length of the ranking $|\psi_j(\gamma)|$ changes between different samples, we can still use PL-Rank-3 algorithm to compute the term inside the expectation for each sample independently and efficiently. Therefore, substituting Equation (9) in Equation (7) we get,

$$\begin{split} \frac{\delta}{\delta m(d)} \mathcal{R}^{\text{fair}}(\pi^{\text{fair}}) &= \mathbb{E}_{\gamma \sim \mu} \left[\sum_{j \in [\ell]} \frac{\delta}{\delta m(d)} \mathcal{R}_j(\pi_j^{\text{PL}}) \right] \\ &= \mathbb{E}_{\gamma \sim \mu} \left[\sum_{j \in [\ell]} \mathbb{E}_{\sigma_j \mid \gamma \sim \pi_j^{\text{PL}}} \left[P R_{\sigma,d}^{(j)} + e^{m(d)} \left(\rho_d D R_{\sigma,d}^{(j)} - R I_{\sigma,d}^{(j)} \right) \right] \right]. \end{split}$$

By linearity of expectation,

$$\frac{\delta}{\delta m(d)} \mathcal{R}^{\text{fair}}(\pi^{\text{fair}}) = \sum_{j \in [\ell]} \mathbb{E}_{\gamma \sim \mu} \left[\mathbb{E}_{\sigma_j \mid \gamma \sim \pi_j^{\text{PL}}} \left[PR_{\sigma,d}^{(j)} + e^{m(d)} \left(\rho_d DR_{\sigma,d}^{(j)} - RI_{\sigma,d}^{(j)} \right) \right] \right]$$
$$= \sum_{j \in [\ell]} \mathbb{E}_{\gamma,\sigma_j \sim \pi^{\text{fair}}} \left[PR_{\sigma,d}^{(j)} + e^{m(d)} \left(\rho_d DR_{\sigma,d}^{(j)} - RI_{\sigma,d}^{(j)} \right) \right]. \tag{10}$$

Hence, we can estimate each term in Equation (10) by taking an empirical average of M samples of each group-wise rankings. For this, we can take M samples of γ and 1 sample each of σ_j . From Oosterhuis [2022] we know that for group j we can compute the corresponding term in the summation in time $O(|\mathcal{I}_j| + k \log |\mathcal{I}_j|)$, resulting in a total time complexity of $O(Mk^2\ell + M(|\mathcal{I}| + k\ell \log |\mathcal{I}|))$. Note that this is same as replacing N = 1 in Equation (8).

Note that PL-Rank-3 takes time $O(M(|\mathcal{I}| + k \log |\mathcal{I}|))$ to compute the gradients.

5 Experiments

We conduct experiments on real-world datasets to evaluate our algorithm empirically. First, we compare Group-Fair-PL against the unconstrained PL model and observe that Group-Fair-PL is competitive in optimizing relevance. Second, we use bias-injected data to verify that Group-Fair-PL can mitigate bias by ensuring ex-post fairness, while achieving higher true utility than the PL model. Finally, we also compare our algorithm with post-processing baselines for relevance and ex-post fairness.

Dataset								Experiment					
Name	#queries	max #items per query	Relevance Labels	Sensitive feature	Groups	Minority	M (Alg. 1)	k	δ	Avg. running time (sec.) (Group-Fair-PL)	Avg. running time (sec.) (PL-Rank-3)	Reference	
MovieLens	2290	588	1, 2, 3, 4, 5	Genre	Action(33%), Crime(12%), Romance(30%), Musical(9%), Sci-Fi(16%)	Crime	10	10	0.02	4285	118	Figure 1	
German Credit	500	25	0, 1	Gender	Male(74%), Female(26%)	Female	50	20	0.05	3008	59	Figure 2	
HMDA (AK)	75	25	0, 1	Gender	Male(71%), Female(29%)	Female	100	25	0.06	1528	50	Figure 3	
HMDA (CT)	731	100	0, 1	Gender	Male(67%), Female(33%)	Female	10	25	0.06	7850	673	Figure 4	

Table 1: Parameters and results of the experiments on various datasets.

Metrics. We use NDCG as the ranking utility metric, with position discounts $\theta_i = \frac{1}{\log_2(i+1)}$ for all $i \in [k]$ (first row in all the figures). The second row in the figures shows the *fraction of rankings* sampled from the stochastic ranking models, where an item from the minority group is placed at rank *i* for each rank $i \in [k]$. The minority group is as mentioned in Table 1. The lower and upper bound lines in the figures show $(p \pm \delta)k$, where *p* is the proportion of the minority group in the dataset and δ is a small number (see Table 1).

Baselines. Apart from PL-Rank-3, we consider **PL-Rank-3 + GDL22** and **PL-Rank-3 + GAK19** as baselines to compare our fair in-processing algorithm Group-Fair-PL with post-processing baselines by Gorantla et al. [2022] and Geyik et al. [2019], respectively. GAK19 is a fairness post-processing method that also simultaneously optimizes for relevance, unlike GDL23, which only optimizes for relevance within the groups but completely ignores the inter-group comparisons. We also compare results with **PL-Rank-3 (true)** which is the PL model trained with PL-Rank-3 on the unbiased (or true) relevance scores. For more details regarding the parameter choices, see Table 1.

Hyperparameters. We use a two-layered neural network of 32 hidden units each to predict relevance scores. We use stochastic gradient descent with a learning rate of 0.001 and batch size 512 to optimize our relevance metric. We report aggregate results for 10 runs of each algorithm. We selected other hyperparameters after searching for δ in the range 0.01 to 0.1, M in the range 10 to 100, and k in the range 10 to 30. We chose the final values to be the smallest in the range where implicit bias had a significant impact on the output.

Implementation. The unconstrained PL model was trained using PL-Rank-3 algorithm from Oosterhuis [2022]. All the experiments were run on an Intel(R) Xeon(R) Silver 4110 CPU (8 cores, 2.1 GHz clock speed, and 128GB DRAM). For reproducibility, our data and implementation of Group-Fair-PL will be uploaded at github.com/sruthigorantla/Group-Fair-PL.

Datasets. We perform experiments on datasets, for which several past works have raised fairness concerns and demonstrated the performance of their fair ranking algorithms Singh and Joachims [2019], Yadav et al. [2021], Oosterhuis [2022], Cooper et al. [2023]. The **German Credit** dataset encodes users' creditworthiness as a 0/1 label Hofmann [1994]. To put this data into query-document pairs, we followed preprocessing similar to Singh and Joachims [2019]. The **Movie-Lens** dataset consists of user ratings of movies from the movielens.org website Harper and Konstan [2016]. We first performed a singular value decomposition to generate 50-dimensional features.

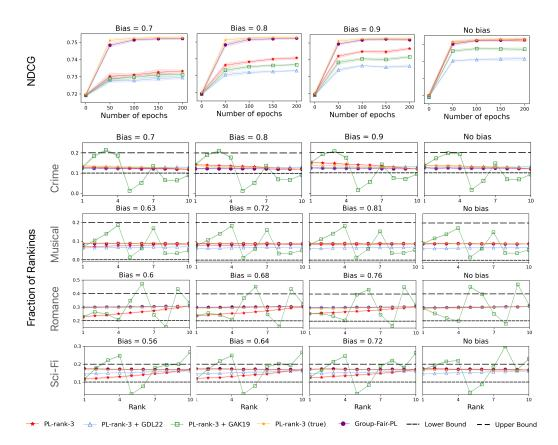


Figure 1: Results on the MovieLens dataset.

We then chose the largest 5 genres (see Table 1) and kept users that rated at least 50 movies. The **HMDA** dataset consists of data regarding home mortgage loans in the US Federal Financial Institutions Examination Council [2017]. We used the preprocessed dataset released by Cooper et al. [2023]. The HMDA dataset is available for every year since 2007, for all 50 US states. We used the data for Alaska (**AK**) from 2017 and created a train and test split. For a more rigorous testing of our algorithms, we also used Connecticut's (**CT**) data, using years 2013 – 2016 as training data and year 2017 as test data. We did a PCA pre-processing to reduce feature dimension to 50 Ding and He [2004] and created query-document pairs similar to the German Credit pre-processing in Singh and Joachims [2019]. The details of the datasets are in Table 1.

Datasets with implicit bias. For each dataset, we inject multiplicative implicit bias in the relevance scores of the items from the minority group as a stress test for ranking algorithms. In the HMDA dataset, we multiply the relevance scores of the *female* candidates by β , where β is varied between 0 and 1 across the columns of Figure 3. For datasets with more than two groups, such as *MovieLens*, we use different values of bias for different groups. We report the bias values for all the groups other than *Action* group. This model of bias is inspired by Celis et al. [2020], a practical model that gives useful insights about the correct optimization objective to consider.

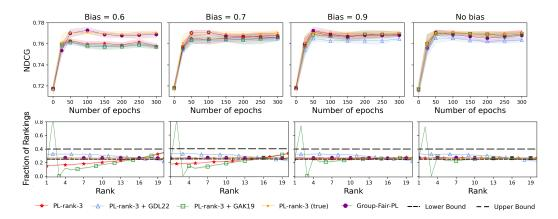


Figure 2: Results on the German Credit dataset.

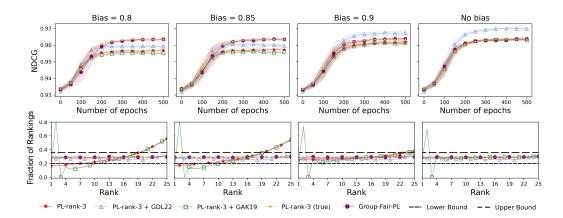


Figure 3: Results on the HMDA (AK) dataset.

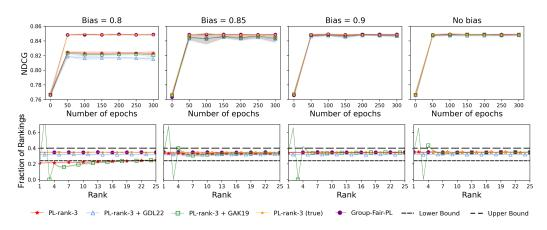


Figure 4: Results on the HMDA (CT) dataset.

5.1 Key Observations

Group-Fair-PL gets the best of both fairness and NDCG. In the presence of implicit bias, Group-Fair-PL outperforms PL-Rank-3 in the NDCG computed on the true scores and achieves almost same NDCG as PL-Rank-3 (true). Compared to just post-processing for ex-post fairness (PL-Rank-3 + GDL22 and PL-Rank-3 + GAK19), our algorithm almost always achieves better NDCG, This suggests that by explicitly enforcing ex-post fairness during training, we are able to overcome implicit bias via eliminating unreliable comparisons of items from different groups – main motivation of Gorantla et al. [2022]. Even when there is no bias, our Group-Fair-PL still outputs ex-post-fair rankings while not compromising on the NDCG.

Group-Fair-PL preserves the fairness properties of Gorantla et al. [2022]. Theorem 3.5 of Gorantla et al. [2022] says that with their group assignment sampling, the probability of each group being ranked at *any* of the top k ranks is between the lower and the upper bound (see Figure 3 row 2), even though the constraints are only for the representation of the group in the whole of top k ranks. This guarantee is achieved by GDL22 post-processing anyway. But even without further post-processing, Group-Fair-PL preserves this property. In contrast, PL-Rank-3 and PL-Rank-3 + GAK19 push the protected group items to the bottom of the top k ranking in the presence of bias (see Figure 3 row 2), even when the true representation of the minority group is uniform across the ranks (see PL-Rank-3 (true)).

Running time. The running time of the algorithms is as shown in Table 1. We note that Group-Fair-PL spent most of the time sampling the group assignments. Finding faster algorithms for sampling group assignments is an interesting open problem.

6 Conclusion

We propose a novel group-fair Plackett-Luce model for stochastic ranking and show how one can optimize it efficiently to guarantee high relevance along with guaranteed ex-post group-fairness instead of ex-ante fairness known in previous literature on fair learning-to-rank. We experimentally validate the fairness and relevance guarantees of our ranking models on real-world datasets. Extending our results to more stochastic ranking models in random utility theory is an important direction for future work.

Acknowledgements

SG was supported by a Google PhD Fellowship. AL is grateful to Microsoft Research for supporting this collaboration.

References

Carlos Castillo. Fairness and transparency in ranking. SIGIR Forum, 52(2):64-71, Jan 2019.

- Meike Zehlike, Ke Yang, and Julia Stoyanovich. Fairness in ranking, part i: Score-based ranking. *ACM Comput. Surv.*, 55(6), dec 2022a.
- Meike Zehlike, Ke Yang, and Julia Stoyanovich. Fairness in ranking, part ii: Learning-to-rank and recommender systems. *ACM Comput. Surv.*, 55(6), dec 2022b.
- Zhe Cao, Tao Qin, Tie-Yan Liu, Ming-Feng Tsai, and Hang Li. Learning to rank: From pairwise approach to listwise approach. In *Proceedings of the 24th International Conference on Machine Learning*, page 129–136, 2007.
- Fen Xia, Tie-Yan Liu, Jue Wang, Wensheng Zhang, and Hang Li. Listwise approach to learning to rank: Theory and algorithm. In *Proceedings of the 25th International Conference on Machine Learning*, page 1192–1199, 2008.
- Harrie Oosterhuis and Maarten de Rijke. Differentiable unbiased online learning to rank. In Proceedings of the 27th ACM International Conference on Information and Knowledge Management (CIKM), page 1293–1302, 2018.
- R. L. Plackett. The analysis of permutations. *Journal of the Royal Statistical Society: Series C* (*Applied Statistics*), 24(2):193–202, 1975.
- Isobel Claire Gormley and Thomas Brendan Murphy. A grade of membership model for rank data. *Bayesian Analysis*, 4(2):265 295, 2009.
- R. Duncan Luce. Individual Choice Behavior: A Theoretical analysis. Wiley, 1959.
- Hossein Azari Soufiani, David C. Parkes, and Lirong Xia. Random utility theory for social choice. In *Proceedings of the 25th International Conference on Neural Information Processing Systems* - *Volume 1*, page 126–134, 2012.
- S Beggs, S Cardell, and J Hausman. Assessing the potential demand for electric cars. *Journal of Econometrics*, 17(1):1–19, 1981.
- Ashudeep Singh and Thorsten Joachims. Policy learning for fairness in ranking. In Advances in Neural Information Processing Systems, volume 32, 2019.
- Fernando Diaz, Bhaskar Mitra, Michael D. Ekstrand, Asia J. Biega, and Ben Carterette. Evaluating stochastic rankings with expected exposure. In *Proceedings of the 29th ACM International Conference on Information and Knowledge Management*, page 275–284, 2020.
- Harrie Oosterhuis. Learning-to-rank at the speed of sampling: Plackett-luce gradient estimation with minimal computational complexity. In SIGIR '22: The 45th International ACM SIGIR Conference on Research and Development in Information Retrieval, pages 2266–2271, 2022.
- Sebastian Bruch, Shuguang Han, Michael Bendersky, and Marc Najork. A stochastic treatment of learning to rank scoring functions. In *Proceedings of the 13th International Conference on Web Search and Data Mining*, page 61–69, 2020.
- Harrie Oosterhuis and Maarten de Rijke. Unifying online and counterfactual learning to rank: A novel counterfactual estimator that effectively utilizes online interventions. In *Proceedings of the 14th ACM International Conference on Web Search and Data Mining*, page 463–471, 2021.

- Harrie Oosterhuis. Computationally efficient optimization of plackett-luce ranking models for relevance and fairness. In *SIGIR '21: The 44th International ACM SIGIR Conference on Research and Development in Information Retrieval*, pages 1023–1032, 2021.
- Sruthi Gorantla, Amit Deshpande, and Anand Louis. Sampling random group fair rankings. *CoRR*, abs/2203.00887, 2022.
- L. Elisa Celis, Anay Mehrotra, and Nisheeth K. Vishnoi. Interventions for ranking in the presence of implicit bias. In *Proceedings of the 2020 Conference on Fairness, Accountability, and Transparency*, page 369–380, 2020.
- Himank Yadav, Zhengxiao Du, and Thorsten Joachims. Policy-gradient training of fair and unbiased ranking functions. In *Proceedings of the 44th International ACM SIGIR Conference on Research and Development in Information Retrieval*, SIGIR '21, page 1044–1053, New York, NY, USA, 2021. Association for Computing Machinery. ISBN 9781450380379. doi: 10.1145/3404835. 3462953. URL https://doi.org/10.1145/3404835.3462953.
- L. Elisa Celis, Damian Straszak, and Nisheeth K. Vishnoi. Ranking with fairness constraints. In *45th International Colloquium on Automata, Languages, and Programming, (ICALP)*, volume 107 of *LIPIcs*, pages 28:1–28:15, 2018.
- Sahin Cem Geyik, Stuart Ambler, and Krishnaram Kenthapadi. Fairness-aware ranking in search and recommendation systems with application to linkedin talent search. In *Proceedings of the 25th ACM SIGKDD International Conference on Knowledge Discovery and Data Mining*, page 2221–2231, 2019.
- Abolfazl Asudeh, H. V. Jagadish, Julia Stoyanovich, and Gautam Das. Designing fair ranking schemes. In *Proceedings of the 2019 International Conference on Management of Data*, page 1259–1276, 2019.
- Ashudeep Singh and Thorsten Joachims. Fairness of exposure in rankings. In *Proceedings of the* 24th ACM SIGKDD International Conference on Knowledge Discovery and Data Mining, KDD, pages 2219–2228, 2018.
- Asia J. Biega, Krishna P. Gummadi, and Gerhard Weikum. Equity of attention: Amortizing individual fairness in rankings. In *The 41st International ACM SIGIR Conference on Research and Development in Information Retrieval*, page 405–414, 2018.
- Long Xia, Jun Xu, Yanyan Lan, Jiafeng Guo, Wei Zeng, and Xueqi Cheng. Adapting markov decision process for search result diversification. In *Proceedings of the 40th International ACM SIGIR Conference on Research and Development in Information Retrieval*, SIGIR '17, page 535–544, New York, NY, USA, 2017. Association for Computing Machinery. ISBN 9781450350228. doi: 10.1145/3077136.3080775. URL https://doi.org/10.1145/3077136.3080775.
- Ronald J. Williams. Simple statistical gradient-following algorithms for connectionist reinforcement learning. *Machine Learning*, 8:229–256, 2004. URL https://api.semanticscholar.org/ CorpusID:19115634.
- A. Feder Cooper, Solon Barocas, Christopher De Sa, and Siddhartha Sen. Variance, Self-Consistency, and Arbitrariness in Fair Classification, 2023.

- Hans Hofmann. Statlog (German Credit Data). UCI Machine Learning Repository, 1994. DOI: https://doi.org/10.24432/C5NC77.
- F. Maxwell Harper and Joseph A. Konstan. The movielens datasets: History and context. ACM *Trans. Interact. Intell. Syst.*, 5(4):19:1–19:19, 2016.
- Federal Financial Institutions Examination Council. HMDA Data Publication, 2017. URL https://www.consumerfinance.gov/data-research/hmda/historic-data/. Released due to the Home Mortgage Disclosure Act.

Chris Ding and Xiaofeng He. K-means clustering via principal component analysis. In ICML, 2004.