LiHoF₄ as a spin-half non-standard quantum Ising system

Tomer Dollberg¹ and Moshe Schechter¹

1 Department of Physics, Ben-Gurion University of the Negev, Beer Sheva 84105, Israel

Abstract

LiHoF₄ is a magnetic material known for its Ising-type anisotropy, making it a model system for studying quantum magnetism. However, the theoretical description of LiHoF₄ using the quantum Ising model has shown discrepancies in its phase diagram, particularly in the regime dominated by thermal fluctuations. In this study, we investigate the role of off-diagonal dipolar terms in LiHoF₄, previously neglected, in determining its properties. We analytically derive the low-energy effective Hamiltonian of LiHoF₄, including the off-diagonal dipolar terms perturbatively, both in the absence and presence of a transverse field. Our results encompass the full $B_x - T$ phase diagram, confirming the significance of the off-diagonal dipolar terms in reducing the zero-field critical temperature and determining the critical temperature's dependence on the transverse field. We also highlight the sensitivity of this mechanism to the crystal structure by comparing our calculations with the Fe₈ system.

Contents

1	Introduction	2
2	Theory	2
3	Three-state model in zero-field	3
4	17-state model in $B_x \ge 0$	6
5	Monte Carlo simulations	7
6	Fe ₈ molecular magnet	7
7	Conclusion	8
A	Derivation of an effective low-energy Hamiltonian	9
B	Mean-field approximation at $B_x = 0$	12
С	Mean-Field approximation at $B_x \ge 0$	16
D	Simulation details	17
E	Effective low-energy description of the Fe ₈ molecular magnet	20
References		21

1 Introduction

LiHoF₄, a magnetic material with remarkable properties, has become a focal point for research seeking to unravel the intricacies of quantum magnetism. Known for its distinct Ising-type anisotropy, $LiHoF_4$ serves as an archetype among anisotropic dipolar magnets, encompassing single-molecule magnets and rare-earth magnetic insulators. These magnets, characterized by a substantial anisotropy barrier and a ground state doublet, provide an intriguing test bed for studying perhaps the simplest model for (quantum) magnetism—the (transverse field) Ising model [1-3]. In addition to their fundamental significance, anisotropic dipolar magnets have garnered attention due to their potential applications in nanomagnets, qubits, and memory bits [4-6]. In these regards, LiHoF₄ has emerged as one of the most extensively studied materials in this category, providing insights into diverse phenomena such as quantum tunneling [7], quantum criticality [1,8–10], quantum annealing [11], the effects of disorder [12–17], quantum entanglement [18], the formation and dynamics of magnetic domains [19-21], and high-Q nonlinear dynamics [22]. However, despite being regarded as a quintessential Ising magnet, the persistent discrepancy in its $B_x - T$ phase diagram compared to the predictions of the transverse-field Ising model (TFIM), particularly in the high-temperature, low-field regime dominated by thermal fluctuations, calls into question the adequacy of the theoretical description of $LiHoF_4$ in terms of the TFIM.

Dipolar interactions dominate LiHoF₄, and over the years, there has been increasing recognition of the role of the off-diagonal terms of the dipolar interaction in determining the properties of the material, particularly its diluted series, $\text{LiHo}_x Y_{1-x} F_4$, where holmium ions are randomly replaced by non-magnetic yttrium ions. In $\text{LiHo}_x Y_{1-x} F_4$, the interplay of an applied transverse field, random disorder, and the off-diagonal dipolar (ODD) terms has been shown to reduce the symmetry of the system, rendering the TFIM an inadequate model for the system [23–27]. Nevertheless, when studying the pure LiHoF₄ system, these ODD terms were thus far usually neglected in deriving an effective low-energy Hamiltonian, citing their smallness and vanishing mean-field (MF) contribution [28, 29].

In [30], we suggested that the ODD terms are of quantitative importance in determining the phase diagram and numerically showed that their inclusion in the model results in a notable reduction of the low-field critical temperature. Here we analytically derive the effective low-energy Hamiltonian of the pure LiHoF₄ system, perturbatively including the off-diagonal dipolar terms, both in the absence and in the presence of a transverse field. Thus, we find that ODD terms manifest in the effective low-energy model as three-body interactions with an overall anti-ferromagnetic preference. Our results confirm the role of the off-diagonal terms in reducing the critical temperature, and the dependence of the mechanism on the transverse field, thus enabling the derivation of the full phase diagram of LiHoF₄ in transverse field. Intriguingly, this mechanism of reduction of the critical temperature due to the contribution of the off-diagonal dipolar terms sensitively depends on the structure of the crystal. To emphasize this point, we repeat our calculations for the Fe₈ system and show that in this system, the reduction of T_c is negligible, in agreement with experiment.

2 Theory

The dominant interactions in LiHoF₄ are magnetic dipolar interactions between the Ho³⁺ ions. Combined with its crystal structure, these result in ferromagnetic order below $T_c = 1.53$ K. Its strong single-ion easy-axis anisotropy results in an Ising-like twofold degenerate non-Kramers ground state and a first excited state separated by an energy gap $\Delta \approx 11.5$ K. Previous works aiming to derive an effective low-energy Hamiltonian did so by directly projecting the full microscopic Hamiltonian onto the low-energy subspace spanned by its two lowest-energy states (the ground state doublet is continuously split by the transverse field B_x) [28, 29]. In the absence of an applied transverse field, this approach immediately reduces the dipolar interaction to a strictly longitudinal interaction since the *x* and *y* electronic angular momentum operators have vanishing matrix elements between the Ising-like ground states. Only at non-zero transverse fields does this projection include terms proportional to off-diagonal dipolar elements, but in this case, they were neglected due to their smallness compared to the longitudinal interaction with the transverse field. Thus, this projection results in a simple TFIM Hamiltonian without any contribution from ODD terms.

Here we derive an effective low-energy spin- $\frac{1}{2}$ Hamiltonian that perturbatively includes off-diagonal dipolar terms by applying a Schrieffer-Wolff transformation to the full LiHoF₄ Hamiltonian prior to the projection, treating the interaction terms as a perturbation. This approach was used by Chin and Eastham [31], but only for $B_x = 0$ and considering only the lowest excited state. Here we generalize their approach for arbitrary transverse field and include all excited crystal-field states. We also introduce an exchange interaction between nearest neighbors of strength J_{ex} . The Hamiltonian is divided into an unperturbed diagonal part, H_0 , and a perturbation, H_T , which consists of the dipolar and exchange interaction terms, i.e., $H_{\text{full}} = H_0 + H_T$, where

$$H_0 = \sum_i V_c + g_L \mu_B B_x \sum_i J_i^x,\tag{1}$$

$$H_T = \frac{1}{2} E_D \sum_{\substack{i \neq j \\ \nu, \mu}} V_{ij}^{\nu\mu} J_i^{\nu} J_j^{\mu} + J_{\text{ex}} \sum_{\substack{\langle i, j \rangle \\ \nu}} J_i^{\nu} J_j^{\nu}$$
(2)

with $\mu, \nu \in \{x, y, z\}$. The hyperfine interaction with the nuclear spins is treated separately, as described later. The dipolar interaction $V_{ij}^{\mu\nu} = \left[\delta^{\mu\nu}r_{ij}^2 - 3\left(\vec{r}_{ij}\right)^{\mu}\left(\vec{r}_{ij}\right)^{\nu}\right]/r_{ij}^5$, and $k_B E_D = \frac{\mu_0 \mu_B^2 g_L^2}{4\pi}$. The crystal field parameters that comprise V_c are those suggested in Ref. [32], which are identical to Ref. [33] except for a small adjustment of B_6^4 (s). The low-energy subspace onto which H_{full} is projected is that in which all of the ions are in either of their two lowest-energy eigenstates induced by H_0 ; the appropriate projection operator is denoted P_0 . The Schrieffer-Wolff transformation uses a generator S, in terms of which the projected low-energy Hamiltonian is given as [34]

$$H_{\rm eff} = H_0 P_0 + P_0 H_T P_0 + \frac{1}{2} P_0 [S, H_T] P_0 + \mathcal{O} (H_T^3)$$
(3)

Details of the calculation are found in Appendix A.

3 Three-state model in zero-field

For concreteness, we perform the procedure explicitly for $B_x = 0$ while considering only the first excited state. This means that before the Schrieffer-Wolff transformation is applied, all operators of the full Hamiltonian are truncated so that they only act upon the three lowest-energy states. The two lowest-energy states, which in the absence of a transverse field are designated $|\uparrow\rangle$ and $|\downarrow\rangle$, are chosen such that $\langle\uparrow|J^z|\downarrow\rangle = \langle\downarrow|J^z|\uparrow\rangle = 0$. The operators are then

given in matrix form by

$$V_{c} = \begin{pmatrix} 0 & & \\ & 0 & \\ & & \Delta \end{pmatrix}; \quad J^{z} = \begin{pmatrix} -\alpha & & \\ & \alpha & \\ & & 0 \end{pmatrix};$$
$$J^{x} = \begin{pmatrix} 0 & 0 & \rho \\ 0 & 0 & \rho \\ \rho & \rho & 0 \end{pmatrix}; \quad J^{y} = \begin{pmatrix} 0 & 0 & -i\rho \\ 0 & 0 & i\rho \\ i\rho & -i\rho & 0 \end{pmatrix}$$
(4)

where $\Delta = 11.5$ K and eigenbasis of V_c is chosen such that $\rho = 2.34$ and $\alpha = 5.53$ are real. With these simplifications, we are essentially reproducing the results of Ref. [31], and indeed we obtain an identical result (assuming $J_{ex} = 0$),

$$H_{\rm eff}(B_x=0) = \frac{\alpha^2}{2} E_D \sum_{i \neq j} V_{ij}^{zz} \sigma_i^z \sigma_j^z + \alpha^2 J_{\rm ex} \sum_{\langle i,j \rangle} \sigma_i^z \sigma_j^z + \sum_i h_i^\mu \sigma_i^\mu + \sum_{\substack{i \neq j \\ \nu,\mu}} \varepsilon_{ij}^{\mu\nu} \sigma_i^\mu \sigma_j^\nu + H_{\rm 3B}$$
(5)

where

$$H_{3B} = -\frac{\alpha^2 \rho^2}{\Delta} E_D^2 \sum_{i \neq j \neq k} \left(V_{ij}^{xz} V_{ik}^{xz} + V_{ij}^{yz} V_{ik}^{yz} \right) \sigma_j^z \sigma_k^z$$
$$-\frac{\alpha^2 \rho^2}{\Delta} E_D^2 \sum_{i \neq j \neq k} \left(V_{ij}^{xz} V_{ik}^{xz} - V_{ij}^{yz} V_{ik}^{yz} \right) \sigma_i^x \sigma_j^z \sigma_k^z$$
$$-\frac{\alpha^2 \rho^2}{\Delta} E_D^2 \sum_{i \neq j \neq k} \left(V_{ij}^{xz} V_{ik}^{yz} + V_{ij}^{yz} V_{ik}^{xz} \right) \sigma_i^y \sigma_j^z \sigma_k^z$$
(6)

gathers three-body terms. σ_i^{μ} are Pauli matrices acting within the two-dimensional low-energy subspace of each ion *i*. The full forms of h_i^{μ} and $\varepsilon_{ij}^{\mu\nu}$ are found in Appendix A; the fields h_i^{μ} all vanish due to symmetry in the undiluted case, and the emergent two-body terms $\varepsilon_{ij}^{\mu\nu}$ are two orders of magnitude smaller than the exchange interaction, which itself is significantly smaller than the dominant longitudinal dipolar interaction. The emergent two-body terms are also short-range interactions by virtue of being proportional to the squared dipolar interaction, and thus $\sim 1/r^6$. In contrast, the three-body terms are of the same order of magnitude as the exchange interaction, and, crucially, they are effectively long-range interactions despite being proportional to a product of dipolar interactions due to the additional summation. Thus, the three-body terms are expected to be the most impactful of the new emergent interactions.

Next, we employ a mean-field approximation by neglecting correlation terms $(\sigma_i^{\mu} - \langle \sigma_i^{\mu} \rangle)(\sigma_j^{\nu} - \langle \sigma_j^{\nu} \rangle) \approx 0$ for any μ, ν and $i \neq j$, and denoting $\langle \sigma_j^{\mu} \rangle \equiv m_{\mu}$. In general, we then have three coupled self-consistency equations for \vec{m} , but, in the case of zero transverse field, the last two terms in (6) vanish in mean-field due to lattice symmetries, leaving us with the usual Ising self-consistency equation $m_z = \tanh(\beta b_i^z)$. The exact form of $\vec{b}(\vec{m})$ is given in Appendix B. The critical temperature determined by this equation, with q = 4 as the

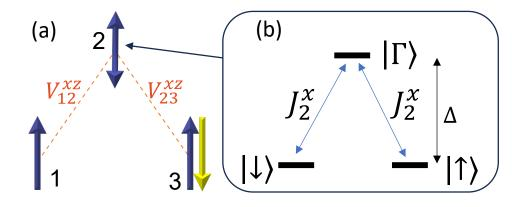


Figure 1: (a) An illustration of three spins, between two of which (denoted 1 and 3) an effective anti-ferromagnetic interaction emerges due to their off-diagonal dipolar interactions with the third (denoted 2). The prominent three-body term in H_{3B} energetically favors a configuration where spin 3 is anti-aligned with spin 1 (yellow), regardless of the state of spin 2 (thus the double-sided arrow), compared to a configuration where spin 3 is aligned with spin 1 (blue). (b) The three lowest-energy levels of V_c , used in the three-state model. The existence of an excited level $|\Gamma\rangle$ at spin 2, coupled to the ground states $|\uparrow\rangle$ and $|\downarrow\rangle$ by J_2^x , is crucial to the emergence of the three-body interaction, as it modifies the ground state energies of spin 2 in a way that depends on the relative configurations of its neighbors.

number of nearest neighbors, is

$$T_{c} (B_{x} = 0) = -\alpha^{2} E_{D} \sum_{j(\neq i)} V_{ij}^{zz} - \alpha^{2} q J_{ex}$$

$$- \frac{\rho^{4} J_{ex}}{\Delta} \left(2 E_{D} \sum_{j \in NN(i)} V_{ij}^{xx} + q J_{ex} \right)$$

$$- \frac{\rho^{4}}{\Delta} E_{D}^{2} \sum_{j(\neq i)} \left[V_{ij}^{xx} V_{ij}^{yy} - \left(V_{ij}^{xy} \right)^{2} \right]$$

$$+ \frac{4\alpha^{2} \rho^{2}}{\Delta} E_{D}^{2} \sum_{k \neq j(\neq i)} V_{ij}^{xz} V_{jk}^{xz}$$
(7)

where the notation $j \in NN(i)$ indicates that j sums over the q nearest neighbors of spin i. The last sum in Eq. (7) above, the result of the three-body interaction (6), is the predominant correction to the longitudinal interaction that results in a reduction of T_c ; the two preceding terms are much smaller in value. Fig. 1(a) shows a group of three spins strongly affected by the three-body interaction in such a manner that generates an effective anti-ferromagnetic interaction between two of them. Fig. 1(b) illustrates the spectrum of the three states used in the three-state model.

The (long-range) sums in Eq. (7) are calculated using Ewald's method [35, 36], assuming a needle-shaped domain that, in the non-zero transverse field case to be discussed later, is embedded within a spherical sample whose magnetization in the x direction in response to the transverse field is homogeneous [28]. See further discussion in Appendix B. Thus we find that for the three-state model, the three-body term is responsible for a 5% reduction of the MF critical temperature. Subsequent sections will demonstrate, by incorporating higher excited crystal-field states and employing Monte Carlo simulations, that this three-body term

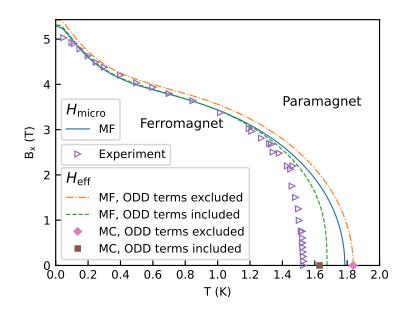


Figure 2: Phase diagram of LiHoF₄. The solid blue line is the MF result of the full microscopic Hamiltonian with the mean-field scaled by 0.785 from Ref. [37], triangles show experimental results [1,37,38], and all other results are based on the effective Hamiltonian H_{eff} derived in this work by a Schrieffer-Wolff transformation from the 17-state model. The dot-dashed line represents the MF phase diagram of H_{eff} derived with the ODD terms explicitly *excluded*, while the dashed line represents MF results with the ODD terms *included*. In both, the longitudinal interaction is scaled by 0.805, as explained in the text. These MF phase diagrams derived from the spin- $\frac{1}{2}$ effective Hamiltonian are corrected for the renormalization of the transverse magnetic field due to the hyperfine interaction, as described in the text. Additionally, results from Monte Carlo simulations at zero-field are represented by a square and a diamond for when ODD terms are included and excluded, respectively. The difference between the two—the result of the three-body term—is in excellent agreement with that found using the more involved MC simulations of Ref. [30].

is actually responsible for a majority of the existing discrepancy between MF predictions and experimental observations.

4 17-state model in $B_x \ge 0$

As mentioned previously, the Schrieffer-Wolff procedure and subsequent projection can be performed for arbitrary non-zero B_x , albeit resulting in an excessively complicated effective Hamiltonian compared to (5). Nevertheless, a mean-field approximation can be applied to it just the same, only in this case, the three self-consistency equations are fully coupled, so, to find T_c , they are solved numerically for decreasing T until a non-zero value for $\langle J^z \rangle$ is detected. Details of the procedure are related in Appendix C. Here we use the full, rather than truncated, forms of the operators in H_{full} , again using the Schrieffer–Wolff transformation to decouple (up to second order in H_T) the two lowest-energy states from the 15 excited states.

The results on the full phase diagram are shown in Fig. 2; once with the Schrieffer-Wolff transformation applied to the full Hamiltonian in (1) and (2) and once with the Schrieffer-Wolff transformation applied to that Hamiltonian but only with $\mu = \nu$. The results presented

include two important modifications. First, following Refs. [32, 37, 39], we rescale the longitudinal interaction by 0.805, i.e., we replace $J_i^z J_j^z \rightarrow 0.805 J_i^z J_j^z$ in the original Hamiltonian prior to deriving the effective low-energy Hamiltonian. This is done to account for the strong *c*-axis fluctuations not captured in MF [33]. The factor is chosen slightly larger than suggested in Refs. [32, 37, 39] to match the Monte Carlo results of the current work. Of course, a proper account of fluctuations is warranted where possible and is done by Monte Carlo simulation, as described in the next section. Second, following Ref. [28], we include the effect of the hyperfine interaction with the nuclear spins by assuming its predominant effect is a temperature-dependent renormalization of the transverse magnetic field. Even though the hyperfine interaction has since been studied more comprehensively [8, 23, 40, 41], we opted for this simplified approach since the effect of the hyperfine coupling has not been shown to be significant to the region of the phase diagram of highest interest to this work—near the classical transition.

5 Monte Carlo simulations

To properly account for fluctuations we perform classical Monte Carlo (MC) simulations on the effective spin- $\frac{1}{2}$ Hamiltonian obtained from the 17-state model at $B_x = 0$, excluding any quantum terms. Since the quantum terms—i.e., terms involving σ_i^x or σ_i^y —are found to have vanishing mean-field contributions, this simulated Hamiltonian, denoted H_{MC} , is effectively equivalent to that used to generate the MF results in Fig. 2. An explicit form for H_{MC} is given in Appendix D. Naturally, H_{MC} does not require any renormalization of the interactions, and, interestingly, the critical temperature of H_{MC} is found to be slightly smaller than its MF critical temperature, even when the MF includes the scaling factor purported to account for fluctuations—see Fig. 2.

We stress that unlike the simulation in Ref. [30], which involved diagonalization of the full single Ho³⁺ ion, the current simulation is a simple Metropolis MC that works on the effective spin- $\frac{1}{2}$ Hamiltonian $H_{\rm MC}$. In comparing the $B_x = 0$ results of the two, we observe good agreement, attributing the existing deviations to the adjustment in the crystal-field parameters and the much larger system sizes achieved in this study. This agreement indicates that the quantum fluctuations that dictate the reduction of T_c are very well captured by a *classical* three-body term, namely the first term in H_{3B} (6).

6 Fe₈ molecular magnet

Another material considered a good physical magnetic realization of the transverse field Ising model is the molecular magnet Fe_8 in crystal form [3,42–46]. Interestingly, it does not show an obvious discrepancy between experimental results and MF calculations [3], as does LiHoF₄, raising questions regarding the universality of the effect henceforth described. To address these questions, in this section, we apply the same treatment to Fe_8 as we did for LiHoF₄.

The Fe₈ crystal consists of large molecular clusters, each described by a simple S = 10 spin model subject to a strong uniaxial anisotropy described by the crystal field potential $V_{\text{Fe}_8} = -DS_z^2 + E\left(S_x^2 - S_y^2\right)$ where D > E [42], situated on a triclinic lattice. Experimentally, in the absence of a transverse magnetic field, Fe₈ orders ferromagnetically below a critical temperature of $T_c \approx 0.6 \text{ K}$ [3], in reasonable agreement with theoretical predictions [44, 45].

The only non-negligible interaction between the Fe_8 molecular clusters is dipolar [45], so

in the absence of an external transverse field, the full Hamiltonian is given by

$$\mathcal{H}_{\text{Fe}_{8}} = \sum_{i} V_{\text{Fe}_{8}} + \frac{\mu_{0} \mu_{B}^{2} g^{2}}{8\pi} \sum_{\substack{i \neq j \\ \nu, \mu}} V_{ij}^{\nu \mu} J_{i}^{\nu} J_{j}^{\mu}$$
(8)

with g = 2 [42]. When we apply the Schrieffer-Wolff transformation and project $\mathcal{H}_{\text{Fe}_8}$ onto the subspace in which all molecules are within their ground state doublet, we obtain an effective low-energy spin- $\frac{1}{2}$ Hamiltonian. This Hamiltonian, similarly to LiHoF₄, consists of longitudinal dipolar interactions, proportional to V_{ij}^{zz} , as well as other two-body and three-body terms, proportional to products of other dipolar components. As before, the emergent three-body interactions dictate a reduction of the MF critical temperature; only now, we find that the contribution of all emergent interactions amount to a negligible correction of less than 0.01%—well below experimental error bars. This is perfectly consistent with the stated lack of discrepancy between MF and experiment. Further details of the calculation are provided in Appendix E.

7 Conclusion

The discrepancy between theory and experiment regarding the shape of the phase boundary near the classical transition has persisted as an open question over the past two decades [2, 28, 29, 33, 38]. In Ref. [30], it has been shown that the inclusion of ODD terms results in a significant reduction of the critical temperature of LiHoF₄ at low transverse fields. A simplified argument was given for why one could expect this reduction to be attenuated with an increasing transverse field, possibly leading to the experimentally established steep rise of the phase boundary at small fields, thus offering a potential resolution of the discrepancy. Unfortunately, due to the numerical nature of that work, the range of transverse fields for which an exact numerical value could be given was not large enough to clearly show an attenuation of the described mechanism.

In this work, we pursued an analytical approach that allowed us to describe the full $B_x - T$ phase diagram of LiHoF₄ in MF and thus show that the reduction in T_c is indeed attenuated as B_x is increased. As a natural result, the shape of the phase boundary curve obtained from the effective Hamiltonian that includes ODD terms is closer to the experimental curve, showing a similarly steep rise near the classical transition. We also find that the effect of ODD terms becomes minimal at $B_x \gtrsim 3.5$ T—about the same value where the standard (rescaled) MF and experimental curves merge [37]. This work also provides an explicit analytical expression describing said reduction at $B_x = 0$ (the last term in Eq. (7)), showing that it results from emergent three-body interactions due to ODD terms.

The T_c -reducing effect of ODD terms is not fully captured in our MF analysis, as evidenced by the difference between the $B_x = 0$ MC and MF results when ODD terms are included, as seen in Fig. 2. A careful examination of the summation over three-body interactions (that occurs in, e.g., the last term in Eq. (7)) reveals that the mirror symmetry of the crystal guarantees certain cancellations in the homogeneous system assumed in MF; see Appendix B, specifically Fig. 3 and the pursuing discussion, for further details. This observation explains at least part of the difference between the MF and MC zero-field critical temperatures, as a MC simulation, not constrained by the assumption of homogeneity, would arguably manifest a more pronounced effect for the three-body interaction. Regardless, it is noteworthy and highly encouraging that a simple Ising MC simulation agrees reasonably well with the experimental zero-field critical temperature without requiring further special modifications. Furthermore, the current study represents an improvement over the findings of Ref. [30] as it explicitly acknowledges the omission of quantum terms from the effective Hamiltonian, which could account for the remaining discrepancy between the MC simulation and experimental results at $B_x = 0$. Although extending the simulations to $B_x > 0$ would have been desirable, the complexity of the effective Hamiltonian, which in that case contains dozens of non-commuting terms of similar order of magnitude, made any approach beyond MF impractical. Additionally, it should be noted that a further reduction in T_c could be expected due to the fluctuating transverse spin components not considered in this work; the magnitude of such a reduction is yet undetermined [47].

Another interesting feature is the dependence of the mechanism on the crystal structure, made evident by the application of the analysis to the Fe₈ system. Qualitatively, the adjustment of T_c due to ODD terms generally applies to any magnetic anisotropic dipolar system. However, we find that the effect can be quite large, as seen in LiHoF₄, but may very well be quantitatively negligible, as seen in Fe₈; the determining factor being the crystal structure as manifested in MF in sums of the form $\sum_{j \neq k(\neq i)} V_{ij}^{xz} V_{jk}^{xz}$ and $\sum_{j \neq k(\neq i)} V_{ij}^{yz} V_{jk}^{yz}$. In a way, this is not surprising since, as was shown generally by Luttinger and Tisza [48] and later extended specifically to lithium rare-earth tetrafluorides [49], the nature of the ordered phase of a system of dipoles coupled primarily by dipolar interactions is highly sensitive to the geometric arrangement of said dipoles. Thus, the magnitude of the effect of off-diagonal dipolar interactions could vary markedly depending on crystal structure for the same reasons. Perhaps for some lattice configurations, it can also be of opposite sign, i.e., favoring rather than disfavoring ferromagnetic order.

Acknowledgements

We would like to thank Amnon Aharony and Markus Müller for useful discussions.

Funding information M.S. acknowledges support from the Israel Science Foundation (Grant No. 2300/19).

A Derivation of an effective low-energy Hamiltonian

As discussed in Section 2, the Hamiltonian is divided into an unperturbed diagonal part, H_0 , and a perturbation, H_T , given respectively by Eqs. (1) and (2). We designate the two lowestenergy eigenstates of the single-ion H_0 as $|\alpha\rangle$ and $|\beta\rangle$ and define the many-body low-energy subspace through the projection operator $P_0 = \prod_i (|\alpha_i\rangle \langle \alpha_i| + |\beta_i\rangle \langle \beta_i|)$, i.e., it is the subspace in which all of the ions are in one of their two respective low-energy single-ion electronic states. Since H_T consists of two-body operators, it couples the low-energy subspace to either the subspace in which there is a single ion in its excited state or to that in which there are two.

The low-energy Hamiltonian is then given by [34]

$$H_{\rm eff} = H_0 P_0 + P_0 H_T P_0 + \frac{1}{2} P_0 \left[S, (H_T)_{od} \right] P_0 + \mathcal{O} \left(H_T^3 \right)$$
(9)

where *S* is called the generator of the transformation and is given by

$$S = \sum_{i,j} \frac{\langle i | (H_T)_{od} | j \rangle}{E_i - E_j} | i \rangle \langle j |$$

The notation (.)_{*od*} indicates that only the block-off-diagonal parts of the operator are considered, that is, $(V)_{od} = P_0 V (\mathbb{I} - P_0) + (\mathbb{I} - P_0) V P_0$.

For the given H_T , we can write S explicitly using projection operators,

$$S = \frac{E_D}{2} \sum_{i \neq j} \sum_{\mu, \nu} \sum_{\alpha_1, \alpha_2, \beta_1, \beta_2}' \frac{V_{ij}^{\nu \mu} P_i^{\alpha_1} J_i^{\mu} P_i^{\beta_1} \otimes P_j^{\alpha_2} J_j^{\nu} P_j^{\beta_2}}{E_{\alpha_1} - E_{\beta_1} + E_{\alpha_2} - E_{\beta_2}} + \frac{J_{\text{ex}}}{2} \sum_{i \neq j} \sum_{\nu} \sum_{\alpha_1, \alpha_2, \beta_1, \beta_2}' \delta_{ij, nn} \frac{P_i^{\alpha_1} J_i^{\nu} P_i^{\beta_1} \otimes P_j^{\alpha_2} J_j^{\nu} P_j^{\beta_2}}{E_{\alpha_1} - E_{\beta_1} + E_{\alpha_2} - E_{\beta_2}}$$

where $\delta_{ij,nn}$ is zero except when spin *i* and *j* are nearest neighbors, and the single-ion projection operators are defined by

$$P_i^{\alpha} \equiv \prod_{j(\neq i)} \mathbb{1}_j |\alpha_i\rangle \langle \alpha_i|.$$

It should be noted that $\sum_{\alpha} P_i^{\alpha} = \mathbb{I}$ is the identity operator of the complete system. Further, we denote E_{α} as the single-ion eigenenergy corresponding to the single-ion eigenstate $|\alpha\rangle$. The prime on the sums above indicates that we exclude terms for which $\alpha_1, \beta_1, \alpha_2, \beta_2 \leq 2$ or $\alpha_1, \beta_1, \alpha_2, \beta_2 > 2$ or $\alpha_1, \beta_2 > 2 \land \alpha_2, \beta_1 \leq 2$ or $\alpha_1, \beta_2 \leq 2 \land \alpha_2, \beta_1 > 2$ or $\alpha_1, \beta_1 \leq 2 \land \alpha_2, \beta_2 > 2$ or $\alpha_2, \beta_2 \leq 2 \land \alpha_1, \beta_1 > 2$. Thus, only block-off-diagonal elements of H_T , i.e., elements that couple states with a different number of spins outside of the low-energy subspace, are included.

The first two terms in (9) are the naive projections of the full Hamiltonian onto the lowenergy subspace and are trivially calculated. Therefore, we focus on the third term. In the interest of clarity, we split the expression for $\frac{1}{2}[S,H_T]$ into four parts; one for each of the combinations of dipolar and exchange interactions,

$$\begin{split} \frac{I}{E_D^2} &= \sum_{k \neq l} \sum_{i \neq j} \left[V_{ij}^{\nu \mu} P_i^{\alpha_1} J_i^{\mu} P_j^{\beta_1} P_j^{\alpha_2} J_j^{\nu} P_j^{\beta_2}, V_{kl}^{\sigma \tau} J_k^{\sigma} J_l^{\tau} \right] \\ \frac{II}{E_D J_{\text{ex}}} &= \frac{1}{3} \sum_{k \neq l} \sum_{i \neq j} \left[V_{ij}^{\nu \mu} P_i^{\alpha_1} J_i^{\mu} P_i^{\beta_1} P_j^{\alpha_2} J_j^{\nu} P_j^{\beta_2}, \delta_{kl,nn} J_k^{\sigma} J_l^{\sigma} \right] \\ \frac{III}{E_D J_{\text{ex}}} &= \frac{1}{3} \sum_{k \neq l} \sum_{i \neq j} \left[\delta_{ij,nn} P_i^{\alpha_1} J_i^{\nu} P_i^{\beta_1} P_j^{\alpha_2} J_j^{\nu} P_j^{\beta_2}, V_{kl}^{\sigma \tau} J_k^{\sigma} J_l^{\tau} \right] \\ \frac{IV}{J_{\text{ex}}^2} &= \frac{1}{9} \sum_{k \neq l} \sum_{i \neq j} \left[\delta_{ij,nn} P_i^{\alpha_1} J_i^{\nu} P_i^{\beta_1} P_j^{\alpha_2} J_j^{\nu} P_j^{\beta_2}, \delta_{kl,nn} J_k^{\sigma} J_l^{\sigma} \right] \end{split}$$

The factor of 1/3 takes care of the extra sum over spatial coordinates below that is only relevant to the dipolar terms. Thus,

$$\frac{1}{2}[S, H_T] = \frac{1}{8} \sum_{\mu, \nu, \sigma, \tau} \sum_{\alpha_1, \alpha_2, \beta_1, \beta_2}^{\prime} \frac{I + II + III + IV}{E_{\alpha_1} - E_{\beta_1} + E_{\alpha_2} - E_{\beta_2}}$$

Using the fact that operators acting on different ions commute, we can simplify the four sums and split them into a sum over pairs of ions and a sum over triplets of ions as follows,

$$\frac{I}{E_D^2} = 2 \sum_{i \neq j} V_{ij}^{\nu \mu} V_{ij}^{\sigma \tau} \left\{ P_i^{\alpha_1} J_i^{\mu} P_i^{\beta_1} J_i^{\sigma} \left[P_j^{\alpha_2} J_j^{\nu} P_j^{\beta_2}, J_j^{\tau} \right] + \left[P_j^{\alpha_1} J_j^{\nu} P_j^{\beta_1}, J_j^{\tau} \right] J_i^{\sigma} P_i^{\alpha_2} J_i^{\mu} P_i^{\beta_2} \right\}
+ 4 \sum_{i \neq j \neq k} V_{ij}^{\nu \mu} V_{kj}^{\sigma \tau} P_i^{\alpha_1} J_i^{\mu} P_i^{\beta_1} J_k^{\sigma} \left[P_j^{\alpha_2} J_j^{\nu} P_j^{\beta_2}, J_j^{\tau} \right]$$

$$\frac{II}{E_D J_{\text{ex}}} = \frac{1}{12} \sum_{i \neq j} V_{ij}^{\nu \mu} \delta_{ij,nn} \left\{ P_i^{\alpha_1} J_i^{\mu} P_i^{\beta_1} J_i^{\sigma} \left[P_j^{\alpha_2} J_j^{\nu} P_j^{\beta_2}, J_j^{\sigma} \right] + J_i^{\sigma} P_i^{\alpha_2} J_i^{\nu} P_i^{\beta_2} \left[P_j^{\alpha_1} J_j^{\mu} P_j^{\beta_1}, J_j^{\sigma} \right] \right\} \\ + \frac{1}{6} \sum_{i \neq j \neq k} V_{ij}^{\nu \mu} \delta_{kj,nn} P_i^{\alpha_1} J_i^{\mu} P_i^{\beta_1} J_k^{\sigma} \left[P_j^{\alpha_2} J_j^{\nu} P_j^{\beta_2}, J_j^{\sigma} \right]$$

$$\frac{III}{E_D J_{\text{ex}}} = \frac{1}{12} \sum_{i \neq j} V_{ij}^{\sigma\tau} \delta_{ij,nn} \left\{ P_i^{\alpha_1} J_i^{\nu} P_i^{\beta_1} J_i^{\sigma} \left[P_j^{\alpha_2} J_j^{\nu} P_j^{\beta_2}, J_j^{\tau} \right] + \left[P_j^{\alpha_1} J_j^{\nu} P_j^{\beta_1}, J_j^{\sigma} \right] J_i^{\tau} P_i^{\alpha_2} J_i^{\nu} P_i^{\beta_2} \right\}
+ \frac{1}{6} \sum_{i \neq j \neq k} V_{kj}^{\sigma\tau} \delta_{ij,nn} P_i^{\alpha_1} J_i^{\nu} P_i^{\beta_1} J_k^{\sigma} \left[P_j^{\alpha_2} J_j^{\nu} P_j^{\beta_2}, J_j^{\tau} \right]$$

$$\begin{split} \frac{IV}{J_{\text{ex}}^2} = & \frac{1}{36} \sum_{i \neq j} \delta_{ij,nn} \left\{ P_i^{\alpha_1} J_i^{\nu} P_i^{\beta_1} J_i^{\sigma} \left[P_j^{\alpha_2} J_j^{\nu} P_j^{\beta_2}, J_j^{\sigma} \right] + \left[P_j^{\alpha_1} J_j^{\nu} P_j^{\beta_1}, J_j^{\sigma} \right] J_i^{\sigma} P_i^{\alpha_2} J_i^{\nu} P_i^{\beta_2} \right\} \\ & + \frac{1}{18} \sum_{i \neq j \neq k} \delta_{ij,nn} \delta_{kj,nn} P_i^{\alpha_1} J_i^{\nu} P_i^{\beta_1} J_k^{\sigma} \left[P_j^{\alpha_2} J_j^{\nu} P_j^{\beta_2}, J_j^{\sigma} \right] \end{split}$$

Since *S* is block-off-diagonal by construction, its commutator with the block-diagonal part of H_T necessarily lies outside of the low-energy block and would be eliminated by the projection operators, that is, $\frac{1}{2}P_0[S, (H_T)_d]P_0 = 0$. Therefore $\frac{1}{2}P_0[S, (H_T)_{od}]P_0 = \frac{1}{2}P_0[S, H_T]P_0$, and the latter is used in the main text, particularly Eq. (3).

The sums over operators (μ , ν , τ , σ) and crystal field levels ($\alpha_1, \alpha_2, \beta_1, \beta_2$) are calculated for a given B_x using *Mathematica*.

For the three-state model in zero-field, the above commutators result in $H_{\text{eff}}(B_x = 0)$, as given in Eq. (5). It includes effective fields h_i^{μ} and two-body interaction $\varepsilon_{ij}^{\mu\nu}$, which are given here in terms of the parameters Δ , ρ , and α , described in the main text. Elements not specified are zero; indeed, ε_{ij}^{xz} and ε_{ij}^{yz} cannot arise at $B_x = 0$ due to time reversal symmetry [31].

$$\varepsilon_{ij}^{xx} = \frac{\rho^{4} E_{D}^{2}}{4\Delta} \left(2 \left(V_{ij}^{xy} \right)^{2} - \left(V_{ij}^{xx} \right)^{2} - \left(V_{ij}^{yy} \right)^{2} \right) - \frac{\rho^{4}}{2\Delta} J_{\text{ex}} \delta_{ij,nn} \left[E_{D} \left(V_{ij}^{xx} + V_{ij}^{yy} \right) + J_{\text{ex}} \right]$$
(10)

$$\varepsilon_{ij}^{yy} = -\frac{\rho^4 E_D^2}{2\Delta} \left(\left(V_{ij}^{xy} \right)^2 + V_{ij}^{xx} V_{ij}^{yy} \right) - \frac{\rho^4}{2\Delta} J_{\text{ex}} \delta_{ij,nn} \left[E_D \left(V_{ij}^{xx} + V_{ij}^{yy} \right) + J_{\text{ex}} \right]$$
(11)

$$\varepsilon_{ij}^{zz} = \frac{\rho^4 \overline{E_D^2}}{2\Delta} \left(V_{ij}^{xx} V_{ij}^{yy} - \left(V_{ij}^{xy} \right)^2 \right)$$
(12)

$$+\frac{\rho^4}{2\Delta}J_{\rm ex}\delta_{ij,nn}\Big[E_D\Big(V_{ij}^{xx}+V_{ij}^{yy}\Big)+J_{\rm ex}\Big]$$
(13)

$$\varepsilon_{ij}^{xy} = \frac{\rho^4 E_D^2}{2\Delta} \left(V_{ij}^{yy} V_{ij}^{xy} - V_{ij}^{xx} V_{ij}^{xy} \right)$$
$$\varepsilon_{ij}^{xy} = \varepsilon_{ij}^{yx}$$

$$h_{i}^{x} = \frac{\alpha^{2} \rho^{2} E_{D}^{2}}{\Delta} \sum_{j(\neq i)} \left(\left(V_{ij}^{yz} \right)^{2} - \left(V_{ij}^{xz} \right)^{2} \right) + \frac{\rho^{4} E_{D}^{2}}{2\Delta} \sum_{j(\neq i)} \left(\left(V_{ij}^{yy} \right)^{2} - \left(V_{ij}^{xx} \right)^{2} \right) + \frac{J_{ex} \rho^{4} E_{D}}{\Delta} \delta_{ij,nn} \left(V_{ij}^{yy} - V_{ij}^{xx} \right)$$
(14)

$$h_{i}^{y} = -\frac{2\alpha^{2}\rho^{2}}{\Delta}E_{D}^{2}\sum_{j(\neq i)} \left(V_{ij}^{xz}V_{ij}^{yz}\right)$$
$$-\frac{\rho^{4}}{\Delta}E_{D}^{2}\sum_{j(\neq i)}V_{ij}^{xy}\left(V_{ij}^{xx}+V_{ij}^{yy}\right)$$
$$-\frac{2J_{ex}\rho^{4}}{\Delta}E_{D}\delta_{ij,nn}V_{ij}^{xy}$$
(15)

 $h_i^z = 0 \tag{16}$

These expressions coincide¹ with those given in the appendix to Ref. [31] when J_{ex} is taken to be zero.

B Mean-field approximation at $B_x = 0$

We employ a mean-field (MF) approximation by neglecting correlation terms $(\sigma_i^{\mu} - \langle \sigma_i^{\mu} \rangle)(\sigma_j^{\nu} - \langle \sigma_j^{\nu} \rangle) \approx 0$ for any μ, ν and $i \neq j$, and denoting $\langle \sigma_j^{\mu} \rangle \equiv m_{\mu}$. The resulting single-body mean-field Hamiltonian is given by

$$H_{\rm MF} = -\sum_{i} b_i^{\mu} \sigma_i^{\mu} \tag{17}$$

Where the local fields b_i^{μ} , simplified by employing the S_4 symmetry of the crystal about the Ho³⁺ ions and denoting the number of nearest neighbors q, are given by

$$b_{i}^{x} = \frac{\rho^{4} J_{\text{ex}}}{\Delta} m_{x} \left(2E_{D} \sum_{j(\neq i)} \delta_{ij,nn} V_{ij}^{xx} + q J_{\text{ex}} \right) + \frac{\rho^{4}}{\Delta} E_{D}^{2} m_{x} \sum_{j(\neq i)} \left[\left(V_{ij}^{xx} \right)^{2} - \left(V_{ij}^{xy} \right)^{2} \right] - \frac{2\rho^{4}}{\Delta} E_{D}^{2} m_{y} \sum_{j(\neq i)} V_{ij}^{yy} V_{ij}^{xy}$$
(18)

¹Except for a factor of half between the second term in Eq. (15) here and Eq. (23) in Ref. [31], likely due to a misprint. This term vanishes for the pure system, so the difference is inconsequential.

$$b_{i}^{y} = \frac{\rho^{4} J_{\text{ex}}}{\Delta} m_{y} \left(2E_{D} \sum_{j(\neq i)} \delta_{ij,nn} V_{ij}^{xx} + q J_{\text{ex}} \right) + \frac{\rho^{4}}{\Delta} E_{D}^{2} m_{y} \sum_{j(\neq i)} \left[\left(V_{ij}^{xy} \right)^{2} + V_{ij}^{xx} V_{ij}^{yy} \right] - \frac{2\rho^{4}}{\Delta} E_{D}^{2} m_{x} \sum_{j(\neq i)} V_{ij}^{yy} V_{ij}^{xy}$$
(19)

$$b_{i}^{z} = -\alpha^{2} m_{z} E_{D} \sum_{j(\neq i)} V_{ij}^{zz} - \alpha^{2} q J_{ex} m_{z}$$

$$- \frac{\rho^{4} J_{ex} m_{z}}{\Delta} \left(2 E_{D} \sum_{j(\neq i)} \delta_{ij,nn} V_{ij}^{xx} + q J_{ex} \right)$$

$$- \frac{\rho^{4} m_{z}}{\Delta} E_{D}^{2} \sum_{j(\neq i)} \left[V_{ij}^{xx} V_{ij}^{yy} - \left(V_{ij}^{xy} \right)^{2} \right]$$

$$+ \frac{4\alpha^{2} \rho^{2} m_{z}}{\Delta} E_{D}^{2} \sum_{k \neq j(\neq i)} V_{ij}^{xz} V_{jk}^{xz}$$
(20)

The self-consistency equations for a spin- $\frac{1}{2}$ in an arbitrary mean-field $\vec{b}(\vec{m})$ at temperature $k_B T = \beta^{-1}$ are [50]

$$m_{\mu} = \frac{b^{\mu}}{\left|\vec{b}\right|} \tanh\left(\beta \left|\vec{b}\right|\right)$$

and it is readily observed that $m_x = m_y = 0$ satisfies the first two equations, leaving us with the usual Ising self-consistency equation

$$m_z = \tanh\left(\beta b_i^z\right)$$

from which we get T_c given by Eq. (7) in the main text.

Lattice sums

In order to get a numerical estimation of T_c , we need to calculate the sums in Eq. (7) in the main text and similar sums arising at $B_x > 0$. We define

$$A_{\mu\nu} = \sum_{j(\neq i)} V_{ij}^{\mu\nu}$$
$$B_{\mu\nu,\sigma\tau} = \sum_{j(\neq i)} V_{ij}^{\mu\nu} V_{ij}^{\sigma\tau}$$

and express the various sums that appear in the mean fields derived from either the three-state or 17-state models using these definitions,

$$\sum_{j \neq k(\neq i)} V_{ki}^{\mu\nu} V_{kj}^{\sigma\tau} = \sum_{k(\neq i)} V_{ki}^{\mu\nu} \left(\sum_{j(\neq k\neq i)} V_{kj}^{\sigma\tau} \right)$$
$$= \sum_{k(\neq i)} V_{ki}^{\mu\nu} \left(-V_{ki}^{\sigma\tau} + \sum_{j(\neq k)} V_{kj}^{\sigma\tau} \right)$$
$$= \sum_{k(\neq i)} V_{ki}^{\mu\nu} \left(-V_{ki}^{\sigma\tau} + A_{\sigma\tau} \right)$$
$$= A_{\sigma\tau} A_{\mu\nu} - B_{\mu\nu,\sigma\tau}.$$
(21)

Similarly, we also have $\sum_{j \neq k \neq i} V_{ij}^{\mu\nu} V_{ik}^{\sigma\tau} = A_{\sigma\tau} A_{\mu\nu} - B_{\mu\nu,\sigma\tau}$. As the summand in $B_{\mu\nu,\sigma\tau}$ is $\sim 1/r^6$, it converges absolutely and rapidly, and is thus best numerically evaluated directly (values summarized in Table 1). The sum $A_{\mu\nu}$ is a bit more subtle; since it is $\sim 1/r^3$, it is conditionally convergent, meaning its value depends on the summation order-that is, it depends on the limiting sample shape.

Magnetic domains forming below T_c in a pattern of long thin cylinders (or needles) parallel to the easy axis [51,52] are understood as the way the system minimizes stray fields due to their energetic cost [53]. This is the justification for the use of an infinitely long thin cylinder as the limiting shape in the mean-field approximation when calculating A_{zz} [28, 29, 54, 55]. Nonetheless, as noted by Chakraborty et al. [28], the transverse component of the magnetization, which develops in response to the applied transverse field, is indifferent to this domain structure. Therefore, the shape-dependent transverse dipolar interactions, A_{xx} and A_{yy} , should be calculated by summing over the entire sample and not just a single needle-shaped domain as with A_{zz} . Assuming the principal axes of the sample are aligned with the single-ion magnetic axes, the off-diagonal sums vanish, so $A_{\mu\nu} = 0$ for $\mu \neq \nu$.

To calculate these sums $A_{\mu\mu}$, we use Ewald's method to obtain their Fourier transform and evaluate it at $\vec{k} \rightarrow 0$. The Fourier transform of the dipolar interaction for a lattice with a basis is given by [36]

$$\begin{split} V_{\vec{k}}^{\alpha\beta} &= \sum_{\vec{\tau}} \frac{4\pi}{\nu} \frac{k^{\alpha} k^{\beta}}{k^{2}} \exp\left(-k^{2} / \left(4R^{2}\right)\right) \\ &+ \frac{4\pi}{\nu} \sum_{\vec{\tau}} \sum_{\vec{G} \neq 0} \frac{\left(G^{\alpha} + k^{\alpha}\right) \left(G^{\beta} + k^{\beta}\right)}{\left|\vec{G} + \vec{k}\right|^{2}} \exp\left(-\left|\vec{G} + \vec{k}\right|^{2} / \left(4R^{2}\right) - i\vec{G} \cdot \vec{\tau}\right) \\ &- \sum_{\vec{\tau}}' \sum_{\vec{r}_{l}} \left\{ \frac{2R \exp\left(-R^{2} \left(\vec{r}_{l} + \vec{\tau}\right)^{2}\right)}{\sqrt{\pi} \left(\vec{r}_{l} + \vec{\tau}\right)^{2}} \left[\left(3 + 2R^{2} \left(\vec{r}_{l} + \vec{\tau}\right)^{2}\right) \frac{\left(r_{l}^{\alpha} + \tau^{\alpha}\right) \left(r_{l}^{\beta} + \tau^{\beta}\right)}{\left(\vec{r}_{l} + \vec{\tau}\right)^{2}} - \delta_{\alpha\beta} \right] \\ &+ \left(\frac{3\left(r_{l}^{\alpha} + \tau^{\alpha}\right) \left(r_{l}^{\beta} + \tau^{\beta}\right)}{\left(\vec{r}_{l} + \vec{\tau}\right)^{5}} - \frac{\delta_{\alpha\beta}}{\left(\vec{r}_{l} + \vec{\tau}\right)^{3}} \right) \operatorname{erfc}\left(R\left|\vec{r}_{l} + \vec{\tau}\right|\right) \right\} \exp\left(-\vec{k} \cdot \vec{r}_{l}\right) - \frac{4R^{3}}{3\sqrt{\pi}} \delta_{\alpha\beta} \end{split}$$
(22)

where $\vec{\tau}$ are the vectors indicating the locations of atoms in the basis, \vec{G} are vectors of the reciprocal lattice, and \vec{r}_l are vectors of the real underlying Bravais lattice. v is the volume of a unit cell, and R is a parameter used to balance the convergence of the real and reciprocal sums, usually set to $R = \frac{2}{a}$. The prime on the sum indicates that the origin is excluded, i.e., $\vec{\tau} \neq 0$ when $\vec{r}_l = 0$. It is important to note that the first term in (22) is non-analytic as $\vec{k} \to 0$ —a

manifestation of the shape dependence discussed above. From a macroscopic point of view, the shape dependence of the sums $A_{\mu\nu}$ translates to a shape-dependent demagnetization factor. Defining the demagnetization factors as [56]

$$L_{\mu} = 4\pi \lim_{k \to 0} \left(\frac{k_{\mu}}{k}\right)^2$$

and using the longitudinal factor $L_z = 0$ (appropriate to a needle-shaped domain) and the transverse factors $L_x = L_y = \frac{4\pi}{3}$ (appropriate to a spherical sample) [53], we obtain

$$A_{zz} = V_{\vec{k}=0}^{zz} = -11.271 \left[a^{-3} \right]$$
(23)

$$A_{xx} = A_{yy} = V_{\vec{k}=0}^{xx} = 1.603 \left[a^{-3} \right]$$
(24)

where distances are measured in units of a = 5.175 Å. These are consistent with the values in Ref. [33], subtracting the respective demagnetization factors.

Table 1: Values of $B_{\mu\nu,\sigma\tau} = \sum_{j(\neq i)} V_{ij}^{\mu\nu} V_{ij}^{\sigma\tau}$ calculated by direct summation; values not specified are zero. a = 5.175 Å is the length of the LiHoF₄ unit cell.

B _{zz,zz}	17.93 a ⁻⁶
$B_{xx,yy}, B_{yy,xx}$	$-22.05 \mathrm{a}^{-6}$
$B_{yy,yy}, B_{xx,xx}$	31.02 a ⁻⁶
$B_{xz,xz}, B_{xz,zx}, B_{zx,xz}, B_{zx,zx},$	36.73 a ⁻⁶
$B_{yz,yz}, B_{yz,zy}, B_{zy,yz}, B_{zy,zy}$	
$B_{xy,xy}, B_{xy,yx}, B_{yx,xy}, B_{yx,yx}$	$4.80 \mathrm{a}^{-6}$
$B_{yy,zz}, B_{zz,yy}, B_{xx,zz}, B_{zz,xx}$	$-8.96 \mathrm{a}^{-6}$

Sums of the form $\sum_{j(\neq i)} V_{ij}^{\mu\nu} \delta_{ij,nn}$ are trivially calculated by summing the four dipolar terms associated with the four nearest neighbors.

In the case of $B_x > 0$, we also encounter slightly more subtle sums of the form $\sum_{j \neq k(\neq i)} V_{ij}^{\mu\nu} \delta_{jk,nn}$, which can be expressed as

$$\sum_{j \neq k (\neq i)} V_{ij}^{\mu\nu} \delta_{jk,nn} = q \sum_{j(\neq i)} V_{ij}^{\mu\nu} - \sum_{j(\neq i)} \delta_{ij,nn} V_{ij}^{\mu\nu}.$$

Eventually, combining Eq. (21), the values listed in Table 1, and the values given in Eqs. (23) and (24), we can evaluate Eq. (7) from the main text to find $T_c = 2.18$ K, which is about 5% lower than the critical temperature found from applying a mean-field approximation directly to the microscopic Hamiltonian ($T_c = 2.27$ K).

An interesting consequence of Eq. (21) is that the three-body sum in Eq. (7) in the main text, $\sum_{k \neq j(\neq i)} V_{ij}^{xz} V_{jk}^{xz}$, is directly proportional to $B_{xz,xz}$. This is a due to the mirror symmetry through a plane parallel to the y - z plane which contains spin *j*. As illustrated in Fig. 3, this symmetry guarantees that a contribution to the field at spin *i*, by any spin *k* located at $\vec{r}_{ij} + (x_{jk}, y_{jk}, z_{jk})$ is offset by another spin *k* located at $\vec{r}_{ij} + (-x_{jk}, y_{jk}, z_{jk})$. The only contribution not reduced by this symmetry comes from the spin *k* that is located at $\vec{r}_{ij} + (x_{ij}, -y_{ij}, -z_{ijk}) = (2x_{ij}, 0, 0)$, since its counterpart is omitted from the sum by the restriction $i \neq k$. Consequently, a MF approximation only considers three-body interactions where the third spin is an equal distance, along the *x*-axis, from the two other spins. This explains why a MC simulation shows a greater reduction of T_c than seen in MF (see Fig. 2 in the main text); in MC not all spins are in the same state, so cancellations due to the mirror symmetry are not guaranteed.

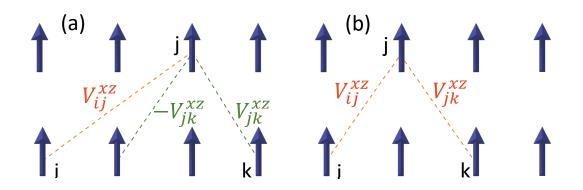


Figure 3: An illustration demonstrating the cancellations occurring in mean-field. (a) For a given pair of spins *i* and *j*, the three-body interaction involving a typical third spin *k*, $V_{ij}^{xz}V_{jk}^{xz}$, would tend to offset by the three-body interaction involving the mirror image of *k* relative to *j* (indicated by $-V_{jk}^{xz}$). (b) The exception where the interactions do not cancel is when *k* is chosen such that its mirror image is V_{ij}^{xz} , which is omitted from the sum by the restriction $k \neq i$. The cancellations are only guaranteed in MF, where the system is assumed homogeneous, but not in a MC simulation or, indeed, the physical system.

C Mean-Field approximation at $B_x \ge 0$

As mentioned in the main text, the procedure described in Appendix A can be performed for arbitrary non-zero B_x . When a mean-field approximation is applied to the resultant effective Hamiltonian, the three resulting self-consistency equations are fully coupled. Thus, to find T_c , self-consistency equations are solved numerically for decreasing T until a non-zero value for $\langle J^z \rangle$ is detected. At the low-temperature regime, where the critical field is nearly independent of temperature (when the hyperfine interaction is not considered), we instead calculate $\langle J^z \rangle$ for various B_x at a given temperature and fit $\langle J^z \rangle \propto \sqrt{B_x^c - B_x}$ to find the critical field B_x^c . We note that in this new basis of $|\alpha\rangle$ and $|\beta\rangle$, we are no longer interested simply in $\langle \sigma_i^z \rangle \equiv m_z$ since it no longer represents magnetization along the physical *z*-axis. Instead, for each value B_x , we decompose the two-dimensional projection of J^{μ} , as done in Ref. [28],

$$J^{\mu} = C_{\mu} + \sum_{\nu = x, y, z} C_{\mu\nu} (B_x) \sigma^{\nu}.$$
 (25)

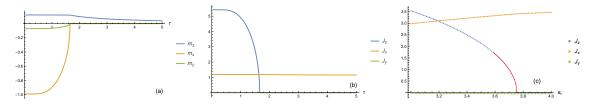


Figure 4: Magnetization vs. Temperature and Transverse field. (a) Raw solutions of the self-consistency equations, m_x , m_y , and m_z , as a function of temperature at $B_x = 1 \text{ T}$; (b) composite physical values, J_x , J_y , and J_z , found from the raw solutions by (25). (c) Physical expectation values as a function of B_x at T = 0. The solid red line is a best-fit of $\langle J^z \rangle \propto \sqrt{B_x^c - B_x}$. Due to the relative numerical complexity, the latter approach is used only at $T \leq 0.3 \text{ K}$.

Then, after self-consistently obtaining m_x , m_y , and m_z , we can plot $\langle J^{\mu} \rangle = C_{\mu z} m_z + C_{\mu y} m_y + C_{\mu x} m_x + C_{\mu}$ vs. temperature. These values are plotted for $B_x = 1$ T in Fig. 4.

It might seem initially surprising that $\langle J_x \rangle$ is almost independent of T, also at $T > T_c$, as seen in Fig. 4(b). This behavior is expected in the ferromagnetic phase of the transverse-field Ising model, but as $T \to \infty$, all expectation values should tend towards zero (as seen in Fig. 4(a)). This apparent issue is resolved by recognizing that the decomposition (25) is only valid at low temperatures.

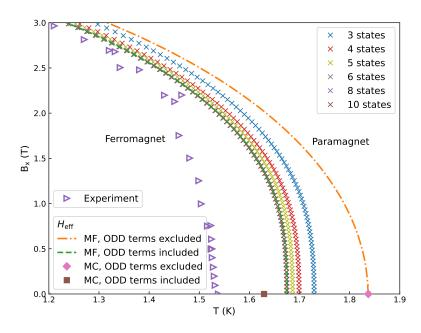


Figure 5: A subset of the $B_x - T$ phase diagram of LiHoF₄ illustrating the effect of including more excited states in the derivation of the effective Hamiltonian. X's of different colors represent MF results of H_{eff} with a different number of states considered. The three-state model, described in detail in the main text, shows the smallest reduction, while, evidently, a 6-state model already sufficiently captures the full effect shown by the 17-state model used in this work (indicated by a dashed green line).

D Simulation details

The Hamiltonian used in MC simulations is very similar to $H_{\text{eff}}(B_x = 0)$ given by Eq. (5) in the main text, with two exceptions. The first, described in the main text, is that quantum terms, i.e., terms involving σ^x or σ^y operators, are omitted. The second is that the effective Hamiltonian is derived from the 17-state model rather than the three-state model. Since the quantum terms have a vanishing MF contribution, the Hamiltonian used in MC simulations is essentially the same as the one used to obtain the MF results shown in Fig. 2 in the main text. The two differences introduced to the classical terms by switching to the 17-state model are in the magnitudes of the coefficients and in the emergence of a secondary, diagonal, three-body interaction of magnitude Γ_D , so

$$H_{\rm MC} = \frac{\alpha^2}{2} E_D \sum_{i \neq j} V_{ij}^{zz} \sigma_i^z \sigma_j^z + \frac{\alpha^2}{2} J_{\rm ex} \sum_{i \neq j} \sigma_i^z \sigma_j^z - \Gamma E_D^2 \sum_{i \neq j \neq k} \left(V_{ik}^{xz} V_{jk}^{xz} + V_{ik}^{yz} V_{jk}^{yz} \right) \sigma_i^z \sigma_j^z - \Gamma_D E_D^2 \sum_{i \neq j \neq k} V_{ik}^{zz} V_{jk}^{zz} \sigma_i^z \sigma_j^z + \sum_{i \neq j} \tilde{\varepsilon}_{ij}^{zz} \sigma_i^z \sigma_j^z$$
(26)

where

$$\Gamma = \alpha^{2} \sum_{i=3}^{17} \frac{\langle i | J^{x} | \uparrow \rangle \langle \uparrow | J^{x} | i \rangle}{\langle i | V_{c} | i \rangle - \langle \uparrow | V_{c} | \uparrow \rangle} \approx 1.5 \frac{\alpha^{2} \rho^{2}}{\Delta}$$
$$\tilde{\varepsilon}_{ij}^{zz} = 1.623 \frac{\varepsilon_{ij}^{zz}}{\rho^{4}/2\Delta} \approx 1.25 \varepsilon_{ij}^{zz}$$
$$\Gamma_{D} \approx 0.27 \,\mathrm{K}^{-1}$$

Here we see that the inclusion of all 17 crystal-field states increases the magnitudes of the emergent three-body and two-body interactions by about 50% and 25%, respectively, compared with the inclusion of just one excited state. The cumulative effect of including higher excited states is demonstrated in Fig. 5. The secondary three-body interaction, of magnitude Γ_D , is almost negligible compared to the other three-body terms. In the simulation, periodic boundary conditions are used, with the long-range interactions handled using the Ewald summation method [57, 58].

Equilibration and finite-size analysis

We use the parallel tempering Monte Carlo method [59]. To determine the critical temperature, we use the finite-size correlation length [60, 61],

$$\xi_L = \frac{1}{2\sin(k_{\min}/2)} \left[\frac{\left\langle m^2(0) \right\rangle}{\left\langle m^2(\boldsymbol{k}_{\min}) \right\rangle} - 1 \right]^{\frac{1}{2}}$$
(27)

where

$$m(\mathbf{k}) = \frac{1}{N} \sum_{i=1}^{N} \sigma_i^z \exp\left(-i\mathbf{k} \cdot \mathbf{R}_i\right).$$
(28)

Here $\langle . \rangle$ refers to a thermal (MC) average. \mathbf{R}_i is the location of the site *i* and $\mathbf{k}_{\min} = (\frac{2\pi}{L}, 0, 0)$. The finite-size correlation length divided by the linear system size *L* has a known scaling form,

$$\frac{\xi_L}{L} \sim \tilde{X} \left(L^{1/\nu} \left(T - T_c \right) \right) \tag{29}$$

so that for $T = T_c$, it is independent of the system size *L*, and curves of different sizes should cross. Assuming the scaling function (29) is well approximated by a third-order polynomial close to the critical point, we perform a non-linear fit for the four polynomial coefficients, ν , and T_c . The crossing and fitting procedure are illustrated in Fig. 6(a) and Fig. 6(b), respectively. Statistical errors are estimated using the bootstrap method [62]. Finally, to extrapolate

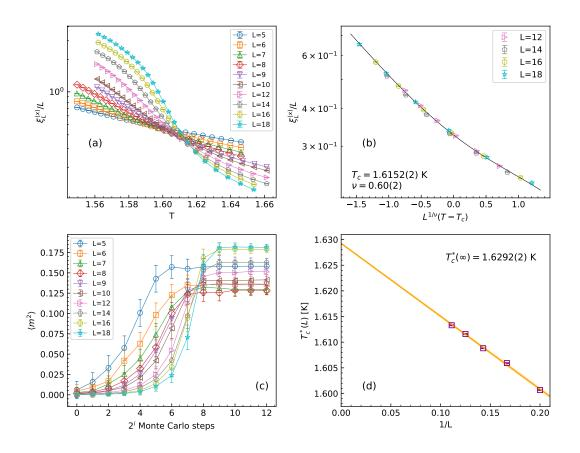


Figure 6: Monte Carlo data for LiHoF₄ at $B_x = 0$. (a) Finite-size correlation length divided by linear system size *L* vs. temperature *T*. The clearly visible crossing indicates a phase transition. (b) Finite-size scaling analysis of the four largest system sizes, showing that, for an appropriate choice of parameters, data for different system sizes all fall on the same curve, indicated by the solid line (polynomial approximation). (c) Equilibration process of $\langle m^2(0) \rangle$ at $T \approx 1.58$ K. The *i*-th data point contains the average of 2^i MC sweeps, also averaged over independent simulation runs. (d) Extrapolation of T_c to the thermodynamic limit. Each data point represents an estimation of T_c obtained by finite-size scaling analysis of system sizes *L* and 2*L*. A linear fit of the data gives $T_c(\infty) = 1.6295(2)$ K.

to infinite systems, we perform the above analysis for pairs of distinct system sizes (L, 2L) and evaluate the crossing temperature $T_c^*(L, 2L)$ from each. The critical temperature in the thermodynamic limit is determined as the crossing of a linear fit to the $T_c^*(L, 2L)$ vs. 1/L data with the vertical axis, as shown in Fig. 6(d).

Equilibration of the simulation is verified by logarithmic binning of the data, i.e., the simulation time in terms of MC sweeps is successively increased by a factor of 2, and observables are averaged over that time. Once all observables of interest in three consecutive bins agree within error bars, the simulation is deemed equilibrated [62]. Fig. 6(c) shows the equilibration process of $\langle m^2(0) \rangle$. We run N = 100 independent simulations, each for 2^{12} MC sweeps for equilibration followed by another 2^{12} MC sweeps for measurement.

E Effective low-energy description of the Fe₈ molecular magnet

As described in the main text, the Fe₈ crystal consists of large molecular clusters, each described by a simple S = 10 spin model subject to a strong uniaxial anisotropy [3,42,46]. It is therefore well-described by the following Hamiltonian,

$$V_{\rm Fe_8} = -DS_z^2 + E\left(S_x^2 - S_y^2\right)$$
(30)

where $D/k_B = 0.294$ K and $E/k_B = 0.046$ K [42], defining the hard, medium, and easy axes. The structure of the Fe₈ crystal is triclinic with a = 10.676 Å, b = 14.113 Å, and c = 15.147 Å, and with $\alpha = 89.45^\circ$, $\beta = 109.96^\circ$, and $\gamma = 109.03^\circ$ [46]. The orientation of the magnetic anisotropy axes is determined in Ref. [46] and used in this work. It gives a magnetic easy-axis that creates an angle of around 15° with the crystallographic *a*-axis.

Projecting V_{Fe_8} and the angular momentum operators onto the four lowest-energy states of V_{Fe_8} , we get

$$V_{\text{Fe}_{8}} = \begin{pmatrix} 0 & & \\ & 0 & \\ & & \Omega \\ & & & \Omega \end{pmatrix}; \quad J^{z} = \begin{pmatrix} -\beta & & \\ & \beta & \\ & & -\gamma & \\ & & & \gamma \end{pmatrix};$$
$$J^{x} = \begin{pmatrix} 0 & 0 & \sigma & 0 \\ 0 & 0 & 0 & -\sigma \\ \sigma & 0 & 0 & 0 \\ 0 & -\sigma & 0 & 0 \end{pmatrix}; \quad J^{y} = \begin{pmatrix} 0 & 0 & -i\chi & 0 \\ 0 & 0 & 0 & -i\chi \\ i\chi & 0 & 0 & 0 \\ 0 & i\chi & 0 & 0 \end{pmatrix}$$
(31)

where the states are chosen such that $\sigma = 2.06$, $\chi = 2.43$, $\beta = 9.99$, and $\gamma = 8.97$ are real and $\Omega = 5.51$ K. The only non-negligible interaction between the Fe₈ molecular clusters is dipolar [45], so in the absence of an external transverse field

$$\mathcal{H}_{\mathrm{Fe}_{8}} = \sum_{i} V_{\mathrm{Fe}_{8}} + \frac{1}{2} E_{DF} \sum_{\substack{i \neq j \\ \nu, \mu}} V_{ij}^{\nu \mu} J_{i}^{\nu} J_{j}^{\mu}$$

with $E_{DF} = \frac{\mu_0 \mu_B^2 g^2}{4\pi}$ where g = 2 [42]. Applying the Schrieffer-Wolff transformation to obtain an effective low-energy spin- $\frac{1}{2}$ Hamiltonian, and then using a mean-field approximation, as before, gives a single self-consistency equation that yields

$$\begin{split} T_{c} &= -\beta^{2} E_{DF} \sum_{j(\neq i)} V_{ij}^{zz} + \frac{2\beta^{2}\sigma^{2}}{\Omega} E_{DF}^{2} \sum_{j\neq k(\neq i)} V_{ij}^{xz} V_{jk}^{xz} \\ &+ \frac{2\beta^{2}\chi^{2}}{\Omega} E_{DF}^{2} \sum_{j\neq k(\neq i)} V_{ij}^{yz} V_{jk}^{yz} \\ &+ \frac{\sigma^{2}\chi^{2}}{\Omega} E_{DF}^{2} \sum_{j(\neq i)} \left(\left(V_{ij}^{xy} \right)^{2} - V_{ij}^{xx} V_{ij}^{yy} \right) \\ &= -\beta^{2} E_{DF} A_{zz} + \frac{2\beta^{2}\sigma^{2}}{\Omega} E_{DF}^{2} \left(A_{xz} A_{xz} - B_{xz,xz} \right) \\ &+ \frac{2\beta^{2}\chi^{2}}{\Omega} E_{DF}^{2} \left(A_{yz} A_{yz} - B_{yz,yz} \right) \\ &+ \frac{\sigma^{2}\chi^{2}}{\Omega} E_{DF}^{2} \sum_{j(\neq i)} \left(B_{xy,xy} - B_{xx,yy} \right) \\ &= 0.95 \, \mathrm{K}. \end{split}$$

The $A_{\mu\nu}$'s and $B_{\mu\nu,\sigma\tau}$'s are calculated using Eq. (22). Indeed, the contribution of all but the first term above gives a negligible $-0.06 \,\text{mK}$, consistent with the lack of an observable discrepancy between MF and experiment.

References

- [1] D. Bitko, T. F. Rosenbaum and G. Aeppli, *Quantum Critical Behavior for a Model Magnet*, Physical Review Letters **77**(5), 940 (1996), doi:10.1103/PhysRevLett.77.940.
- [2] M. J. P. Gingras and P. Henelius, Collective Phenomena in the LiHo_xY_{1-x}F₄ Quantum Ising Magnet: Recent Progress and Open Questions, Journal of Physics: Conference Series 320, 012001 (2011), doi:10.1088/1742-6596/320/1/012001.
- [3] E. Burzurí, F. Luis, B. Barbara, R. Ballou, E. Ressouche, O. Montero, J. Campo and S. Maegawa, Magnetic Dipolar Ordering and Quantum Phase Transition in an Fe₈ Molecular Magnet, Physical Review Letters 107(9), 097203 (2011), doi:10.1103/PhysRevLett.107.097203.
- [4] S. Bertaina, S. Gambarelli, A. Tkachuk, I. N. Kurkin, B. Malkin, A. Stepanov and B. Barbara, *Rare-earth solid-state qubits*, Nature Nanotechnology 2(1), 39 (2007), doi:10.1038/nnano.2006.174.
- [5] T. Zhong, J. M. Kindem, J. G. Bartholomew, J. Rochman, I. Craiciu, E. Miyazono, M. Bettinelli, E. Cavalli, V. Verma, S. W. Nam, F. Marsili, M. D. Shaw *et al.*, *Nanophotonic rare-earth quantum memory with optically controlled retrieval*, Science **357**(6358), 1392 (2017), doi:10.1126/science.aan5959.
- [6] E. Moreno-Pineda and W. Wernsdorfer, Measuring molecular magnets for quantum technologies, Nature Reviews Physics 3(9), 645 (2021), doi:10.1038/s42254-021-00340-3.
- [7] R. Giraud, W. Wernsdorfer, A. M. Tkachuk, D. Mailly and B. Barbara, *Nuclear Spin Driven Quantum Relaxation in LiY_{0.998}Ho_{0.002}F₄*, Physical Review Letters 87(5), 057203 (2001), doi:10.1103/PhysRevLett.87.057203.
- [8] H. M. Rønnow, R. Parthasarathy, J. Jensen, G. Aeppli, T. F. Rosenbaum and D. F. McMorrow, *Quantum Phase Transition of a Magnet in a Spin Bath*, Science **308**(5720), 389 (2005), doi:10.1126/science.1108317.
- [9] S.-W. Chen and R.-B. Liu, *Faraday rotation echo spectroscopy and detection of quantum fluctuations*, Scientific Reports **4**(1), 4695 (2015), doi:10.1038/srep04695.
- [10] M. Libersky, R. D. McKenzie, D. M. Silevitch, P. C. E. Stamp and T. F. Rosenbaum, *Direct Observation of Collective Electronuclear Modes about a Quantum Critical Point*, Physical Review Letters 127(20), 207202 (2021), doi:10.1103/PhysRevLett.127.207202.
- [11] J. Brooke, D. Bitko, T. F. Rosenbaum and G. Aeppli, *Quantum Annealing of a Disordered Magnet*, Science 284(5415), 779 (1999), doi:10.1126/science.284.5415.779.
- [12] D. H. Reich, B. Ellman, J. Yang, T. F. Rosenbaum, G. Aeppli and D. P. Belanger, Dipolar magnets and glasses: Neutron-scattering, dynamical, and calorimetric studies of randomly distributed Ising spins, Physical Review B 42(7), 4631 (1990), doi:10.1103/PhysRevB.42.4631.

- [13] W. Wu, B. Ellman, T. F. Rosenbaum, G. Aeppli and D. H. Reich, *From classical to quantum glass*, Physical Review Letters 67(15), 2076 (1991), doi:10.1103/PhysRevLett.67.2076.
- [14] W. Wu, D. Bitko, T. F. Rosenbaum and G. Aeppli, *Quenching of the nonlinear susceptibility at a T=0 spin glass transition*, Physical Review Letters 71(12), 1919 (1993), doi:10.1103/PhysRevLett.71.1919.
- [15] D. M. Silevitch, D. Bitko, J. Brooke, S. Ghosh, G. Aeppli and T. F. Rosenbaum, A ferromagnet in a continuously tunable random field, Nature 448(7153), 567 (2007), doi:10.1038/nature06050.
- [16] A. Biltmo and P. Henelius, *Phase diagram of the dilute magnet LiHo*_x $Y_{1-x}F_4$, Physical Review B **76**(5), 054423 (2007), doi:10.1103/PhysRevB.76.054423.
- [17] J. A. Quilliam, S. Meng, C. G. A. Mugford and J. B. Kycia, *Evidence of Spin Glass Dynamics in Dilute LiHo*_x $Y_{1-x}F_4$, Physical Review Letters **101**(18), 187204 (2008), doi:10.1103/PhysRevLett.101.187204.
- [18] S. Ghosh, T. F. Rosenbaum, G. Aeppli and S. N. Coppersmith, *Entangled quantum state of magnetic dipoles*, Nature 425(6953), 48 (2003), doi:10.1038/nature01888.
- [19] J. Brooke, T. F. Rosenbaum and G. Aeppli, *Tunable quantum tunnelling of magnetic domain walls*, Nature 413(6856), 610 (2001), doi:10.1038/35098037.
- [20] A. Biltmo and P. Henelius, *The ferromagnetic transition and domain structure in LiHoF*₄, EPL (Europhysics Letters) 87(2), 27007 (2009), doi:10.1209/0295-5075/87/27007.
- [21] A. Wendl, H. Eisenlohr, F. Rucker, C. Duvinage, M. Kleinhans, M. Vojta and C. Pfleiderer, Emergence of mesoscale quantum phase transitions in a ferromagnet, Nature 609(7925), 65 (2022), doi:10.1038/s41586-022-04995-5.
- [22] D. M. Silevitch, C. Tang, G. Aeppli and T. F. Rosenbaum, *Tuning high-Q nonlinear dy-namics in a disordered quantum magnet*, Nature Communications **10**(1), 4001 (2019), doi:10.1038/s41467-019-11985-1.
- [23] M. Schechter and P. C. E. Stamp, Significance of the Hyperfine Interactions in the Phase Diagram of $LiHo_xY_{1-x}F_4$, Physical Review Letters **95**(26), 267208 (2005), doi:10.1103/PhysRevLett.95.267208.
- [24] M. Schechter and N. Laflorencie, Quantum Spin Glass and the Dipolar Interaction, Physical Review Letters 97(13), 137204 (2006), doi:10.1103/PhysRevLett.97.137204.
- [25] S. M. A. Tabei, M. J. P. Gingras, Y.-J. Kao, P. Stasiak and J.-Y. Fortin, Induced Random Fields in the LiHo_xY_{1-x}F₄ Quantum Ising Magnet in a Transverse Magnetic Field, Physical Review Letters 97(23), 237203 (2006), doi:10.1103/PhysRevLett.97.237203.
- [26] M. Schechter, $LiHo_xY_{1-x}F_4$ as a random-field Ising ferromagnet, Physical Review B 77(2), 020401 (2008), doi:10.1103/PhysRevB.77.020401.
- [27] J. C. Andresen, C. K. Thomas, H. G. Katzgraber and M. Schechter, Novel Disordering Mechanism in Ferromagnetic Systems with Competing Interactions, Physical Review Letters 111(17), 177202 (2013), doi:10.1103/PhysRevLett.111.177202.
- [28] P. B. Chakraborty, P. Henelius, H. Kjønsberg, A. W. Sandvik and S. M. Girvin, *Theory of the magnetic phase diagram of LiHoF₄*, Physical Review B **70**(14), 144411 (2004), doi:10.1103/PhysRevB.70.144411.

- [29] S. M. A. Tabei, M. J. P. Gingras, Y.-J. Kao and T. Yavors'kii, Perturbative quantum Monte Carlo study of LiHoF₄ in a transverse magnetic field, Physical Review B 78(18), 184408 (2008), doi:10.1103/PhysRevB.78.184408.
- [30] T. Dollberg, J. C. Andresen and M. Schechter, *Effect of intrinsic quantum fluctuations on the phase diagram of anisotropic dipolar magnets*, Physical Review B 105(18), L180413 (2022), doi:10.1103/PhysRevB.105.L180413.
- [31] A. Chin and P. R. Eastham, *Quantum Corrections to the Ising Interactions in LiHo_xY_{1-x}F₄*, In B. Barbara, Y. Imry, G. Sawatzky and P. C. E. Stamp, eds., *Quantum Magnetism*, NATO Science for Peace and Security Series, pp. 57–66. Springer Netherlands, Dordrecht, ISBN 978-1-4020-8512-3, doi:10.1007/978-1-4020-8512-3_5 (2008).
- [32] N. Nikseresht Ghanepour, *Classical and Quantum Critical Phenomena in the Dipolar Antiferromagnet LiErF*₄, Ph.D. thesis, EPFL (2012).
- [33] H. M. Rønnow, J. Jensen, R. Parthasarathy, G. Aeppli, T. F. Rosenbaum, D. F. McMorrow and C. Kraemer, Magnetic excitations near the quantum phase transition in the Ising ferromagnet LiHoF₄, Physical Review B 75(5), 054426 (2007), doi:10.1103/PhysRevB.75.054426.
- [34] S. Bravyi, D. P. DiVincenzo and D. Loss, Schrieffer–Wolff transformation for quantum many-body systems, Annals of Physics 326(10), 2793 (2011), doi:10.1016/j.aop.2011.06.004.
- [35] A. Aharony and M. E. Fisher, Critical Behavior of Magnets with Dipolar Interactions. I. Renormalization Group near Four Dimensions, Physical Review B 8(7), 3323 (1973), doi:10.1103/PhysRevB.8.3323.
- [36] G. J. Bowden and R. G. Clark, Fourier transforms of dipole-dipole interactions using Ewald's method, Journal of Physics C: Solid State Physics 14(27), L827 (1981), doi:10.1088/0022-3719/14/27/005.
- [37] P. Babkevich, N. Nikseresht, I. Kovacevic, J. O. Piatek, B. Dalla Piazza, C. Kraemer, K. W. Krämer, K. Prokeš, S. Maťaš, J. Jensen and H. M. Rønnow, *Phase diagram of diluted Ising ferromagnet LiHo_xY_{1-x}F₄*, Physical Review B **94**(17), 174443 (2016), doi:10.1103/PhysRevB.94.174443.
- [38] J. L. Dunn, C. Stahl, A. J. Macdonald, K. Liu, Y. Reshitnyk, W. Sim and R. W. Hill, *Testing the transverse field Ising model in LiHoF₄ using capacitive dilatometry*, Physical Review B 86(9), 094428 (2012), doi:10.1103/PhysRevB.86.094428.
- [39] P. Babkevich, A. Finco, M. Jeong, B. Dalla Piazza, I. Kovacevic, G. Klughertz, K. W. Krämer, C. Kraemer, D. T. Adroja, E. Goremychkin, T. Unruh, T. Strässle *et al.*, *Neutron spectroscopic study of crystal-field excitations and the effect of the crystal field on dipolar magnetism in LiRF₄ (R=Gd, Ho, Er, Tm, and Yb)*, Physical Review B 92(14), 144422 (2015), doi:10.1103/PhysRevB.92.144422.
- [40] M. Schechter and P. C. E. Stamp, Derivation of the low-T phase diagram of LiHo_xY_{1-x}F₄: A dipolar quantum Ising magnet, Physical Review B 78(5), 054438 (2008), doi:10.1103/PhysRevB.78.054438.
- [41] R. D. McKenzie and P. C. E. Stamp, Thermodynamics of a quantum Ising system coupled to a spin bath, Physical Review B 97(21), 214430 (2018), doi:10.1103/PhysRevB.97.214430.

- [42] A.-L. Barra, P. Debrunner, D. Gatteschi, C. E. Schulz and R. Sessoli, Superparamagneticlike behavior in an octanuclear iron cluster, EPL (Europhysics Letters) 35(2), 133 (1996), doi:10.1209/epl/i1996-00544-3.
- [43] A. L. Barra, D. Gatteschi and R. Sessoli, High-Frequency EPR Spectra of [Fe₈O₂(OH)₁₂(tacn)₆]Br₈: A Critical Appraisal of the Barrier for the Reorientation of the Magnetization in Single-Molecule Magnets, Chemistry A European Journal 6(9), 1608 (2000), doi:10.1002/(SICI)1521-3765(20000502)6:9<1608::AID-CHEM1608>3.0.CO;2-8.
- [44] J. F. Fernández and J. J. Alonso, Ordering of dipolar Ising crystals, Physical Review B 62(1), 53 (2000), doi:10.1103/PhysRevB.62.53, Erratum in: 65, 189901(E) (2002).
- [45] X. Martínez-Hidalgo, E. M. Chudnovsky and A. Aharony, *Dipolar ordering in Fe*₈?, EPL (Europhysics Letters) 55(2), 273 (2001), doi:10.1209/epl/i2001-00331-2.
- [46] M. Ueda, S. Maegawa, H. Miyasaka and S. Kitagawa, *Effects of Magnetic Anisotropy on Magnetization in Molecular Mesoscopic Magnet Fe₈*, Journal of the Physical Society of Japan **70**(10), 3084 (2001), doi:10.1143/JPSJ.70.3084.
- [47] A. Aharony, 50 years of correlations with Michael Fisher and the renormalization group (2023), 2305.13940.
- [48] J. M. Luttinger and L. Tisza, Theory of Dipole Interaction in Crystals, Physical Review 70(11-12), 954 (1946), doi:10.1103/PhysRev.70.954.
- [49] S. K. Misra and J. Felsteiner, Low-temperature ordered states of Lithium Rare-Earth Tetrafluorides (LiRF₄), Physical Review B 15(9), 4309 (1977), doi:10.1103/PhysRevB.15.4309.
- [50] R. B. Stinchcombe, *Ising model in a transverse field. I. Basic theory*, Journal of Physics C: Solid State Physics 6(15), 2459 (1973), doi:10.1088/0022-3719/6/15/009.
- [51] A. H. Cooke, D. A. Jones, J. F. A. Silva and M. R. Wells, *Ferromagnetism in Lithium Holmium Fluoride-LiHoF₄*. I. Magnetic measurements, Journal of Physics C: Solid State Physics 8(23), 4083 (1975), doi:10.1088/0022-3719/8/23/021.
- [52] J. E. Battison, A. Kasten, M. J. M. Leask, J. B. Lowry and B. M. Wanklyn, Ferromagnetism in Lithium Holmium Fluoride-LiHoF₄. II. Optical and spectroscopic measurements, Journal of Physics C: Solid State Physics 8(23), 4089 (1975), doi:10.1088/0022-3719/8/23/022.
- [53] A. Aharoni, Introduction to the Theory of Ferromagnetism, No. 109 in Oxford Science Publications. Oxford University Press, Oxford ; New York, 2nd ed edn., ISBN 978-0-19-850808-3 978-0-19-850809-0 (2000).
- [54] H. Kjønsberg and S. M. Girvin, The classical phase transition in LiHoF₄: Results from mean field theory and Monte Carlo simulations, AIP Conference Proceedings 535(1), 323 (2000), doi:10.1063/1.1324470.
- [55] R. McKenzie, *Fluctuations and phase transitions in quantum Ising systems*, Ph.D. thesis, University of British Columbia, doi:http://dx.doi.org/10.14288/1.0314166 (2016).
- [56] R. Kretschmer and K. Binder, Ordering and phase transitions in Ising systems with competing short range and dipolar interactions, Zeitschrift für Physik B Condensed Matter 34(4), 375 (1979), doi:10.1007/BF01325203.

- [57] S. W. de Leeuw, J. W. Perram and E. R. Smith, Simulation of electrostatic systems in periodic boundary conditions. I. Lattice sums and dielectric constants, Proceedings of the Royal Society of London. A. Mathematical and Physical Sciences 373(1752) (1980).
- [58] Z. Wang and C. Holm, *Estimate of the cutoff errors in the Ewald summation for dipolar systems*, The Journal of Chemical Physics **115**(14), 6351 (2001), doi:10.1063/1.1398588.
- [59] K. Hukushima and K. Nemoto, Exchange Monte Carlo method and application to spin glass simulations, Journal of the Physical Society of Japan 65(6), 1604 (1996), doi:10.1143/JPSJ.65.1604.
- [60] H. G. Ballesteros, A. Cruz, L. A. Fernández, V. Martín-Mayor, J. Pech, J. J. Ruiz-Lorenzo, A. Tarancón, P. Téllez, C. L. Ullod and C. Ungil, *Critical behavior of the three-dimensional Ising spin glass*, Physical Review B 62(21), 14237 (2000), doi:10.1103/PhysRevB.62.14237.
- [61] K.-M. Tam and M. J. P. Gingras, Spin-Glass Transition at Nonzero Temperature in a Disordered Dipolar Ising System: The Case of LiHo_xY_{1-x}F₄, Physical Review Letters 103(8), 087202 (2009), doi:10.1103/PhysRevLett.103.087202.
- [62] H. G. Katzgraber, M. Körner and A. P. Young, Universality in three-dimensional Ising spin glasses: A Monte Carlo study, Physical Review B 73(22), 224432 (2006), doi:10.1103/PhysRevB.73.224432.