Resolution of Near-Field Beamforming and Its Impact on NOMA

Zhiguo Ding, Fellow, IEEE

Abstract—The resolution of near-field beamforming is an important metric to measure how effectively users with different locations can be distinguished. This letter identifies the condition under which the resolution of near-field beamforming is not perfect. This imperfect resolution means that a legacy user's preconfigured near-field beam can be still useful to other users, which motivates the application of non-orthogonal multiple access (NOMA). Both the analytical and simulation results are presented to demonstrate that indeed those near-field beams preconfigured for legacy users can be used to serve additional NOMA users effectively, which improves the overall system throughput and connectivity.

Index Terms—Near-field communication, non-orthogonal multiple access (NOMA), resolution of near-field beamforming.

I. INTRODUCTION

Near-field beamforming has recently received a lot of attention, due to the use of high carrier frequency bands, such as millimeter-wave (mmWave) and Terahertz (THz) bands, which make the Rayleigh distance significantly large [1], [2]. One exciting feature of near-field beamforming is that users with different locations can be perfectly distinguished, as explained by the following downlink multi-input single-output (MISO) example. For conventional far-field beamforming, the simplified beam-steering vector is used to model a user's channel vector, and hence two users with identical angles of departure but different distances from the base station share the same beam-steering vector, which makes it difficult for the base station to distinguish the users [3]. On the contrary, nearfield beamforming can ensure that the two users are effectively distinguished due to the use of the sophisticated sphericalwave propagation model [4], [5]. This exciting feature has led to the recent studies for resource allocation in nearfield communication networks, the improvement of degrees of freedom, and also the design of location based multiple access (LDMA) [5]-[7].

The aim of this letter is to provide a detailed study for the feasibility of near-field beamforming to distinguish randomly located users. To facilitate the performance analysis, we first define the resolution of near-field beamforming in this letter, which is the cross-correlation of the users' spherical-wave channel vectors. The existing literature shows that the resolution of near-field beamforming becomes perfect, if the number of the antennas at the base station becomes infinity [6]. In this letter, it shown that, unless the users are clustered very close to the base station, the resolution of near-field beamforming is not perfect. In particular, analytical results are developed to show that for the users which have identical angles of departure, the correlation of their channel vectors becomes almost one, i.e., the resolution of near-field beamforming is poor, if their distances to the base station are proportional to the Rayleigh distance. This conclusion holds even if the number of antennas at the base station goes to infinity. The imperfect resolution of near-field beamforming means that one user's beam can be still

useful to the others, which motivates the second contribution of this letter for investigating the feasibility of applying nonorthogonal multiple access (NOMA) in near-field networks [8]. In particular, consider that there exists a near-field legacy network, where spatial beams have been preconfigured for the legacy users. The carried-out feasibility study is to serve additional NOMA users by using these preconfigured beams. Both the analytical and simulation results are presented to show that these preconfigured near-field beams can indeed be used to effectively serve additional NOMA users, which improves the overall system throughput and connectivity.

1

II. SYSTEM MODEL

Consider a downlink network with M legacy users, denoted by U_m^L , $m \in \{0, \dots, M\}$, where each user is equipped with a single antenna, and the base station uses a uniform linear array (ULA) with N elements. U_m^L 's observation is given by $y_m^L = \mathbf{h}_m^H \sum_{i=1}^M \mathbf{p}_i x_i + n_m^L$, where U_m^L 's channel vector is denoted by \mathbf{h}_m and based on the spherical-wave propagation model because the legacy users' distances to the base station are assumed to be smaller than the Rayleigh distance, denoted by d_{Ray} [2], [5], [9], i.e., $\mathbf{h}_m = \sqrt{N\gamma\psi_m^L}\mathbf{b}(\psi_m^L), \ \psi_m^L$ denotes the *m*-th legacy user's location based on the Cartesian coordinate,

$$\mathbf{b}\left(\boldsymbol{\psi}\right) = \frac{1}{\sqrt{N}} \begin{bmatrix} e^{-j\frac{2\pi}{\lambda}|\boldsymbol{\psi}-\boldsymbol{\psi}_{1}|} & \cdots & e^{-j\frac{2\pi}{\lambda}|\boldsymbol{\psi}-\boldsymbol{\psi}_{N}|} \end{bmatrix}^{T}, \quad (1)$$

 ψ_n denotes the location of the *n*-th element of ULA, $\gamma_{\psi_m^{\rm L}} = \frac{c^2}{16\pi^2 f_c^2 |\psi_m^{\rm L} - \psi_0|^2}$, *c*, and f_c denote the free-space path losses, the speed of light, and the carrier frequency, respectively, $n_m^{\rm L}$ denotes the additive Gaussian noise with power P_N , \mathbf{p}_m denotes the beamforming vector, and x_m denotes the signal sent on \mathbf{p}_m . The polar coordinates of the legacy and NOMA users' locations are denoted by $(r_m^{\rm L}, \theta_m^{\rm L})$, and $(r_k^{\rm N}, \theta_k^{\rm N})$, respectively. We note that, in (1), the path losses from different elements of the ULA to a user is assumed to be almost same, since the users' distances to the base station are considered to be proportional to the Rayleigh distance in this letter.

As in [8], it is assumed that \mathbf{p}_m has been preconfigured according to the *m*-th legacy user's channel vector, and the aim of the letter is to investigate the feasibility to serve additional NOMA users by using the preconfigured beams. As commonly used in the massive MIMO literature, the maximal ratio combining type of precoding is used, i.e., $\mathbf{p}_m = \mathbf{b} (\boldsymbol{\psi}_m^L)$, which means that $\mathbf{p}_m^H \mathbf{p}_m = 1$, and $|\mathbf{p}_m^H \mathbf{h}_m|^2 = N\gamma \boldsymbol{\psi}_m^L$.

Consider that there are K NOMA users, denoted by U_k^N , $k \in \{1, \dots, K\}$, and U_k^N receives the following observation: $y_k^N = \mathbf{g}_k^H \sum_{i=1}^K \mathbf{p}_i x_i + n_k^N$, where \mathbf{g}_k and n_k^N are defined similar to \mathbf{h}_m and n_k^L .

To reduce the system complexity, assume that at most a single NOMA user is scheduled on each beam. If U_k^N is scheduled on beam \mathbf{p}_m , the base station sends $x_m = \sqrt{P_S \alpha_m^L s_m^L} + \sqrt{P_S \alpha_m^N s_k^N}$ on this beam, where P_S denotes the transmit power budget on each beam, s_m^L and s_k^N denote the signals

Z. Ding is with Department of Electrical Engineering and Computer Science, Khalifa University, Abu Dhabi, and also with Department of Electrical and Electronic Engineering, University of Manchester, Manchester, UK.

III. RESOLUTION OF NEAR-FIELD BEAMFORMING

The resolution of near-field beamforming can be defined as $\Delta \triangleq \left| \mathbf{b} (\psi_1)^H \mathbf{b} (\psi_2) \right|^2$, for any $\psi_1 \neq \psi_2$. As can be seen from the expressions of R_k^N , \tilde{R}_m^L , and R_m^L , Δ has an important impact on these achievable data rates.

Define (r_i, θ_i) as the polar coordinates corresponding to the Cartesian coordinates ψ_i , $i \in \{1, 2\}$. We note that the resolution in the angle domain, i.e., Δ with $r_1 = r_2$, has been well studied in the mmWave literature [10], and therefore this letter focuses on the resolution in the distance domain, i.e., Δ with $\theta_1 = \theta_2$. In [6], the resolution of near-field beamforming in the distance domain is shown to be asymptotically perfect, i.e., $\Delta \triangleq |\mathbf{b}(\psi_1)^H \mathbf{b}(\psi_2)|^2 \to 0$, for $N \to \infty$, if $\theta_1 = \theta_2$. The following lemma illustrates that the resolution of nearfield beamforming in the distance domain is poor, if r_i , $i \in \{1, 2\}$, are proportional to the Rayleigh distance.

Lemma 1. Assume that $\theta_1 = \theta_2 \triangleq \theta_0$ and $r_i = \beta_i d_{\text{Ray}}$. If $\tau \triangleq (1 - \sin^2 \theta_0) \left(\frac{1}{\beta_1} - \frac{1}{\beta_2}\right) \to 0$, Δ can be approximated as follows:

$$\Delta \approx 1 - \frac{\pi^2 \tau^2 (N+1) \left(26N^2 - 38\right)}{5760(N-1)^3}.$$
 (2)

Proof. See Appendix A.

Define $f(x) = \frac{(x+1)(26x^2-38)}{(x-1)^3}$ whose first-order derivative is given by $f'(x) = \frac{-104x^2+24x+152}{(x-1)^4}$. The largest root of f'(x) = 0 is 1.33, which means f'(n) < 0, for $n = \{2, 3, \dots\}$. Therefore, f(N) is a monotonically decreasing function of N, which leads to the following corollary.

Corollary 1. Assume that $\theta_1 = \theta_2 \triangleq \theta_0$ and $r_m = \beta_m d_{\text{Ray.}}$ If $\tau \triangleq (1 - \sin^2 \theta_0) \left(\frac{1}{\beta_1} - \frac{1}{\beta_2}\right) \to 0$, Δ is a monotonically increasing function of N, and with $N \to \infty$, Δ becomes a constant as follows:

$$\Delta \to 1 - \frac{13\pi^2 \tau^2}{2880}.$$
 (3)

Remark 1: Lemma 1 and Corollary 1 indicate that the resolution of NF beamforming is not perfect in the distance domain. This features facilitates the implementation of NOMA, where a beam preconfigured to a legacy user can be still useful to those users which are located on the direction of the beam.

Remark 2: We note that τ is small if the two users are relatively close and θ is moderately large. For example, for the case with $\beta_1 = 0.5$, $\beta_2 = 0.7$ and $\theta = 80^\circ$, $\tau \approx 0.017$, and for the case with $\beta_1 = 0.5$, $\beta_2 = 0.55$ and $\theta = 50^\circ$, $\tau \approx 0.075$. Note that for the case with $\beta_1 = 0.5$ and $\beta_2 = 0.55$, the distance between the two users is still over 70 m, if the carrier frequency is 28 GHz and the base station has 513 antennas.

Remark 3: We note that the analytical results in Lemma 1 and Corollary 1 are not general, but applicable to the special cases with $\tau \to 0$ only. In [6], it was stated that $\Delta \to 0$ for $N \to \infty$, which is true only if one or both the users are very close to the base station, which makes Lemma 1 not applicable. Nevertheless, for users which are not too close from the base station, the resolution of near-field beamforming is limited, which motivates the implementation of NOMA in NF-SDMA networks, as shown in the following section.

IV. A FEASIBILITY STUDY FOR APPLICATION OF NOMA

Lemma 1 and Corollary 1 indicate that a preconfigured near-field beam can be still used to admit additional users which are not at the focal point of the beam. Therefore, in this section, we focus on a special case with a single legacy user, i.e., M = 1, where the locations of the NOMA users follow a Poisson line process [11]. In particular, assume that the NOMA users' locations follow a one-dimensional homogeneous Poisson point process (HPPP) with density λ , i.e., all the NOMA users are assumed to be on the segment which is between the legacy user and the cell boundary and aligned with the preconfigured beam, i.e., $\theta_1^{\rm L} = \theta_k^{\rm N} \triangleq \theta_0$, $k = 1, 2, \dots K$. A practical example is that the legacy user is on a street and the preconfigured beam is aligned with the street, where it is reasonable to assume that there are multiple users and devices on the street.

Furthermore, assume that the NOMA users are ordered according to their distances to the legacy user, and U_k^N is the k-th closest neighbour of the legacy user, i.e., $d_1 \leq d_2 \leq \cdots$, where $d_k = |\psi_k^N - \psi_1^L|$. The distance between U_1^L and the base station is denoted by r_1^L . The cumulative distribution function (CDF) of d_k is the probability to have less than k users on a segment with the length d_k [11]:

$$F_k(r) = 1 - \sum_{i=0}^{k-1} e^{-\lambda r} \frac{\lambda^i r^i}{i!},$$
(4)

which means that the probability density function (pdf) of d_k can be obtained as follows:

$$f_k(r) = e^{-\lambda r} \left(\sum_{i=0}^{k-1} \frac{1}{i!} \lambda^{i+1} r^i - \sum_{i=0}^{k-1} \frac{1}{i!} i \lambda^i r^{i-1} \right)$$
(5)
$$= e^{-\lambda r} \frac{1}{(k-1)!} \lambda^k r^{k-1}.$$

For the considered special case with M = 1, the NOMA user's data rate can be simplified as follows: $R_k^N =$

 $\log\left(1+\frac{P_SN\gamma_{\psi_k^N}\alpha_1^{N}|\mathbf{b}(\psi_1^L)^H\mathbf{b}(\psi_k^N)|^2}{P_SN\gamma_{\psi_k^N}\alpha_1^L|\mathbf{b}(\psi_1^L)^H\mathbf{b}(\psi_k^N)|^2+P_N}\right), \text{ which means that}$ the outage probability for the NOMA user U_k^N is given by

$$\mathbb{P}^{o} = \sum_{i=0}^{k-1} \mathbb{P}(K=i) + \sum_{i=k}^{\infty} \mathbb{P}(K=i)$$

$$\times \mathbb{P}\left(\log\left(1 + \frac{P_{S}N\gamma_{\boldsymbol{\psi}_{k}^{N}}\alpha_{1}^{N}|\mathbf{b}\left(\boldsymbol{\psi}_{1}^{L}\right)^{H}\mathbf{b}\left(\boldsymbol{\psi}_{k}^{N}\right)|^{2}}{P_{S}N\gamma_{\boldsymbol{\psi}_{k}^{N}}\alpha_{1}^{L}|\mathbf{b}\left(\boldsymbol{\psi}_{1}^{L}\right)^{H}\mathbf{b}\left(\boldsymbol{\psi}_{k}^{N}\right)|^{2} + P_{N}}\right) \leq R\right),$$
(6)

where R denotes the NOMA users' target data rate, and $\mathbb{P}(K =$ *i*) denotes the probability of the event that there are *i* NOMA users on the segment.

Assume that θ_0 (or equivalently $\theta_1^{\rm L}$) is large and $\tau_k \triangleq (1 - \sin^2 \theta_0) \left(\frac{d_{\rm Ray}}{r_1^{\rm L}} - \frac{d_{\rm Ray}}{r_1^{\rm L} + d_k} \right)$ is small. The use of Lemma 1 can simplify the expression of the outage probability as follows:

$$\mathbb{P}^{o} \approx \sum_{i=0}^{k-1} \mathbb{P}(K=i) + \sum_{i=k}^{\infty} \mathbb{P}(K=i) \times$$
(7)

$$\mathbb{P}\left(\frac{\frac{\eta_{2}}{\left(r_{1}^{\mathrm{L}}+r\right)^{2}}\alpha_{1}^{\mathrm{N}}\left(1-\eta_{1}\left(\frac{1}{r_{1}^{\mathrm{L}}}-\frac{1}{r_{1}^{\mathrm{L}}+r}\right)^{2}\right)}{\frac{\eta_{2}}{\left(r_{1}^{\mathrm{L}}+r\right)^{2}}\alpha_{1}^{\mathrm{L}}\left(1-\eta_{1}\left(\frac{1}{r_{1}^{\mathrm{L}}}-\frac{1}{r_{1}^{\mathrm{L}}+r}\right)^{2}\right)+P_{N}} \leq \epsilon_{1}\right)$$

$$=\sum_{i=0}^{k-1}\mathbb{P}(K=i)+\sum_{i=k}^{\infty}\mathbb{P}(K=i)$$

$$\times\mathbb{P}\left(\frac{\eta_{2}}{\left(r_{1}^{\mathrm{L}}+r\right)^{2}}\left(1-\eta_{1}\left(\frac{1}{r_{1}^{\mathrm{L}}}-\frac{1}{r_{1}^{\mathrm{L}}+r}\right)^{2}\right)\leq \epsilon_{2}\right),$$
here $\epsilon_{1}=2^{R}-1$, $\epsilon_{2}=-\frac{P_{N}\epsilon_{1}}{2}$, $\eta_{1}=2^{R}$

 $\frac{\pi^{2}(N+1)(26N^{2}-38)}{5760(N-1)^{3}}(1-\sin^{2}\theta_{0})^{2}d_{\text{Ray}}^{2}, \text{ and } \eta_{2} = \frac{P_{S}Nc^{2}}{16\pi^{2}f_{c}^{2}}.$ Denote the four roots of the following equation by $z_{1} \geq$ $\cdots \geq z_4$:

$$-\eta_1 x^4 + \frac{2\eta_1}{r_1^{\rm L}} x^3 + \left(1 - \frac{\eta_1}{\left(r_1^{\rm L}\right)^2}\right) x^2 - \frac{\epsilon_2}{\eta_2} = 0.$$
 (8)

We note that the roots are constants and not related to the users' random locations. For the considered geometric scenario with large d_{Ray} , we note that there are two positive roots, i.e., $z_1 \ge z_2 > 0$. Therefore, the outage probability can be calculated as follows:

$$\mathbb{P}^{o} = \sum_{i=0}^{k-1} \mathbb{P}(K=i) + \sum_{i=k}^{\infty} \mathbb{P}(K=i)$$

$$\times \left[\mathbb{P}\left(R_{D} - r_{1}^{L} \ge r \ge \max\left\{ 0, \frac{1}{z_{2}} - r_{1}^{L} \right\} \right) + \mathbb{P}\left(r \le \min\left\{ \max\left\{ 0, \frac{1}{z_{1}} - r_{1}^{L} \right\}, R_{D} - r_{1}^{L} \right\} \right) \right]$$
(9)

By using the pdf of d_k , the outage probability is given by

$$\mathbb{P}^{o} \approx \sum_{i=0}^{k-1} \mathbb{P}(K=i) + \sum_{i=k}^{\infty} \mathbb{P}(K=i) \frac{1}{(k-1)!}$$
(10)

$$\times \left(\gamma \left(k, \lambda \left(R_{D} - r_{1}^{\mathrm{L}} \right) \right) - \gamma \left(k, \lambda \max \left\{ 0, \frac{1}{z_{2}} - r_{1}^{\mathrm{L}} \right\} \right) + \gamma \left(k, \lambda \min \left\{ \max \left\{ 0, \frac{1}{z_{1}} - r_{1}^{\mathrm{L}} \right\}, R_{D} - r_{1}^{\mathrm{L}} \right\} \right) \right),$$

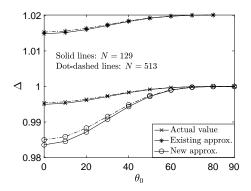


Fig. 1. Impact of θ_0 on the resolution of near-field beamforming, Δ , where $\theta_i = \theta_0, r_i = \beta_i d_{\text{Ray}}, i \in \{1, 2\}, \beta_1 = 0.5 \text{ and } \beta_2 = 0.2 + \beta_1.$

where [12, equation 3.381] is used and $\gamma(\cdot)$ denotes the incomplete gamma function.

With some algebraic manipulations, the following corollary can be obtained for the outage probability.

Corollary 2. By assuming that the NOMA users follows the one-dimensional HPPP and $\tau_k \to 0$, the outage probability for the k-th nearest neighbour to the legacy user is given by

$$\mathbb{P}^{o} \approx \sum_{i=0}^{k-1} e^{-\lambda(R_{D} - r_{1}^{L})} \frac{\lambda^{i}(R_{D} - r_{1}^{L})^{i}}{i!}$$
(11)
+ $\sum_{i=k}^{\infty} e^{-\lambda(R_{D} - r_{1}^{L})} \frac{\lambda^{i}(R_{D} - r_{1}^{L})^{i}}{i!} \frac{1}{(k-1)!}$
× $\left(\gamma\left(k, \lambda\left(R_{D} - r_{1}^{L}\right)\right) - \gamma\left(k, \lambda\max\left\{0, \frac{1}{z_{2}} - r_{1}^{L}\right\}\right) + \gamma\left(k, \lambda\min\left\{\max\left\{0, \frac{1}{z_{1}} - r_{1}^{L}\right\}, R_{D} - r_{1}^{L}\right\}\right)\right).$

V. NUMERICAL STUDIES

In this section, computer simulation results are presented to demonstrate the resolution of near-field beamforming, and its impact on the implementation of NOMA. For all the carried out simulations, the carrier frequency of 28 GHz is used, the noise power is -80 dBm, and the antenna spacing for the ULA is set to be half of the wavelength.

In Figs. 1 and 2, the impact of θ_0 on the resolution of nearfield beamforming, $\Delta \triangleq \left| \mathbf{b} (\psi_1)^H \mathbf{b} (\psi_2) \right|^2$, for any $\psi_1 \neq \psi_2$, is investigated. In Fig. 1, the two users' distances to the base station are proportional to the Rayleigh distance, i.e., $r_i = \beta_i d_{\text{Ray}}, i \in \{1, 2\}$. In this case, Fig. 1 shows that the resolution of near-field beamforming is poor, particular if θ_0 is large. In addition, the figure also demonstrates that the new approximation results shown in Lemma 1 are more accurate that the existing one in [6], particularly for large θ_0 . In Fig. 2, the users are deployed close to the base station, i.e., their distances to the base station are no longer proportional to the Rayleigh distance. In this case, Fig. 2 demonstrates that the resolution of near-field beamforming becomes accurate, particularly if the users are very close to the base station and the number of antennas becomes very large.

Figs. 1 and 2 show that the resolution of near-field beamforming is poor, unless the users are clustered close to the base station, which demonstrates the feasibility of using NOMA,

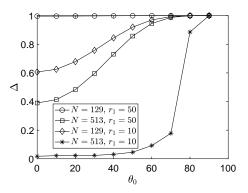


Fig. 2. Impact of θ_0 on the resolution of near-field beamforming, Δ , where $\theta_i = \theta_0$, $i \in \{1, 2\}$, and $r_1 - r_2 = 20$.

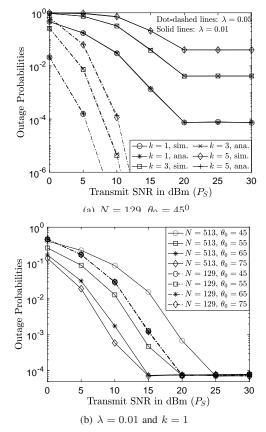


Fig. 3. Outage probability of the scheduled NOMA user by using the Poisson line process. M = 1, $r_1^{\rm L} = 50$, $R_D = 1000$, R = 0.5 BPCU, $\alpha_m^{\rm N} = \frac{4}{5}$ and $\alpha_m^{\rm L} = \frac{1}{5}$.

as the users are most likely to be scattered in the network. In Fig. 3, the NOMA users are assumed to be randomly deployed on the segment which is on the direction of U_1^{L} 's channel vector and between U_1^{L} and the boundary of the cell, where there is a single legacy user, M = 1, the radius of the cell is denoted by D_R and the k-th closest neighbour to the legacy user is scheduled. Fig. 3(a) shows that the scheduled NOMA user's outage probability can be reduced significantly either by increasing the user intensity, λ , or by reducing the distance between the scheduled user and the legacy user, i.e., reducing k. Fig. 3(b) shows that the user's outage probability can be further reduced by increasing θ_0 for the case of N = 513, whereas the impact of θ_0 on the outage probability is insignificant for the case of N = 129. Fig. 4(a) also demonstrates the accuracy of the developed outage

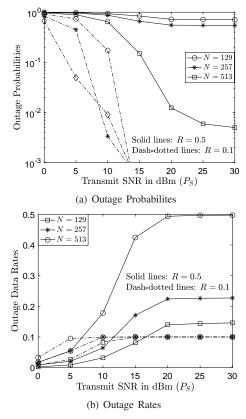


Fig. 4. Outage probability of the scheduled NOMA user by using the Poisson cluster process. M = 36, $\lambda = 0.05$, $r^{\rm L} = 50$, $R_D = 1000$, $R_c = 10$, $\alpha_m^{\rm N} = \frac{4}{5}$ and $\alpha_m^{\rm L} = \frac{1}{5}$.

probability expression shown in Corollary 2.

A natural extension of Fig. 3 is to consider that the locations of the NOMA users follow a HPPP in the whole cell, instead of on a line. However, for a cell with radius being 1000 m, the averaged number of the NOMA users is already above 3000 even if $\lambda = 0.01$, which makes it challenging to carry out Monte Carlo simulations. Therefore, in Fig. 4, a Poisson cluster process is adopted [11], where the NOMA users are clustered within a disc with radius R_c , the center of the disc is uniformly located within the cell, and the NOMA user with the best channel gain is scheduled. In addition, assume that the legacy users are equally spaced and located on a semicircle with radius 50 m. As can be seen from the figure, the scheduled NOMA user can be served with a reasonable outage probability, which means that the near-field beams preconfigured to the legacy users can be used to efficiently serve NOMA users randomly located within the cell. We note that increasing R can increase the achievable outage rate, but decrease the outage probability. Furthermore, it is important to point out that the use of more antennas can effectively increase the outage data rate of the NOMA user, an important property given the fact that massive MIMO is envisioned to be employed in future wireless networks.

VI. CONCLUSIONS

In this letter, the condition under which the resolution of near-field beamforming is not perfect has been identified. This imperfect resolution means that one user's near-field beam can be still useful to other users, which motivates the feasibility study for the application of NOMA. Both the analytical and simulation results have been presented to demonstrate that those near-field beams preconfigured for legacy users can indeed be used to effectively serve additional NOMA users, which improves the overall connectivity and system throughput. We note that the analytical results developed in this letter are applicable for the special cases with $\tau \rightarrow 0$, where an important direction for future research is to develop a more general expression of Δ .

APPENDIX A Proof for Lemma 1

By using the spherical-wave propagation model, the resolution of near-field beamforming, which is also the cross-correlation between the users' channel vectors, i.e., $\Delta \triangleq \left| \mathbf{b} (\psi_1)^H \mathbf{b} (\psi_2) \right|^2$, can be expressed as follows:

$$\Delta = \frac{1}{N^2} \left| \sum_{n=1}^{N} e^{-j\frac{2\pi}{\lambda} (|\psi_1 - \psi_n| - |\psi_2 - \psi_n|)} \right|^2.$$
(12)

Recall that each distance can be expressed as $|\psi_m - \psi_n| = r_m \sqrt{1 + \frac{d_n^2 - 2r_m d_n \sin \theta_m}{r_m^2}}$, for $m \in \{1, 2\}$, where $d_n = d \left(n - 1 - \frac{N-1}{2}\right)$ and d denotes the antenna spacing of the ULA. Note that r_m is assumed to be proportional to d_{Ray} , and hence $r_m \gg d_n$, which means $\frac{d_n^2 - 2r_m d_n \sin \theta_m}{r_m^2} \to 0$ and hence leads to the following approximation [4]–[6]:

$$|\psi_m - \psi_n| \approx r_m \left(1 - \frac{d_n \sin \theta_m}{r_m} + \frac{d_n^2 (1 - \sin^2 \theta_m)}{2r_m^2} \right),\tag{13}$$

where the following approximation, $(1+x)^{\frac{1}{2}} \approx 1 + \frac{1}{2}x - \frac{1}{8}x^2$ for $x \to 0$, is used.

By applying the approximation in (13), Δ can be simplified as follows:

$$\Delta \approx \frac{1}{N^2} \left| \sum_{n=1}^{N} e^{-j\frac{2\pi}{\lambda} \left(\frac{d_n^2 (1-\sin^2\theta_0)}{2r_1} - \frac{d_n^2 (1-\sin^2\theta_0)}{2r_2} \right)} \right|^2 = \frac{1}{N^2} \left| \sum_{k=-\frac{N-1}{2}}^{\frac{N-1}{2}} e^{j\pi k^2 d^2 \frac{1}{\lambda} (1-\sin^2\theta_0) \left(\frac{1}{r_1} - \frac{1}{r_2}\right)} \right|^2.$$
(14)

In the literature, the above sum was shown to go to zero if $N \to \infty$, which is not accurate if the users' distances to the base station are proportional to the Rayleigh distance.

In particular, assume that $r_1 = \beta_1 d_{\text{Ray}}$ and $r_2 = \beta_2 d_{\text{Ray}}$, where d_{Ray} denotes the Rayleigh distance and is given by $d_{\text{Ray}} = \frac{2d^2(N-1)^2}{\lambda}$. By substituting the expressions of r_1 and r_2 to (14), Δ can be expressed as follows:

$$\Delta \approx \frac{1}{N^2} \left| \sum_{k=-\frac{N-1}{2}}^{\frac{N-1}{2}} e^{j\pi k^2 \frac{1}{2(N-1)^2} (1-\sin^2\theta_0) \left(\frac{1}{\beta_1} - \frac{1}{\beta_2}\right)} \right|^2.$$
(15)

By using the expression of τ , Δ can be expressed as follows:

$$\Delta = \frac{1}{N^2} \left| \sum_{k=-\frac{N-1}{2}}^{\frac{N-1}{2}} \cos\left(\tilde{\theta}_k\right) + j\sin\left(\tilde{\theta}_k\right) \right|^2, \quad (16)$$

where $\tilde{\theta}_k = \frac{\pi k^2}{2(N-1)^2} \tau$. If $\tau \to 0$, Δ can be further approximated as follows:

$$\Delta \approx^{(a)} \frac{1}{N^2} \left| N - \sum_{k=-\frac{N-1}{2}}^{\frac{N-1}{2}} \tilde{\theta}_k^2 + j \sum_{k=-\frac{N-1}{2}}^{\frac{N-1}{2}} \tilde{\theta}_k \right|^2$$
(17)
$$\approx^{(b)} 1 - \frac{2}{N} \sum_{k=-\frac{N-1}{2}}^{\frac{N-1}{2}} \tilde{\theta}_k^2 + \frac{1}{N^2} \left(\sum_{k=-\frac{N-1}{2}}^{\frac{N-1}{2}} \tilde{\theta}_k \right)^2$$
$$= 1 - \frac{\pi^2 \tau^2}{N(N-1)^4} \sum_{k=1}^{\frac{N-1}{2}} k^4 + \frac{\pi^2 \tau^2}{N^2(N-1)^4} \left(\sum_{k=1}^{\frac{N-1}{2}} k^2 \right)^2,$$

where step (a) is obtained by using the approximation: $\cos(x) \approx 1 - x^2$ and $\sin(x) = x$ for $x \to 0$, and step (b) follows by applying the approximation $(1-x)^2 \approx 1 - 2x$ for $x \to 0$.

By using the two following finite sums, $\sum_{k=1}^{n} k^4 = \frac{n(n+1)(2n+1)(3n^2+3n-1)}{30}$ and $\sum_{k=1}^{n} k^2 = \frac{n(n+1)(2n+1)}{6}$, Δ can be further approximated as follows:

$$\Delta \approx 1 - \frac{\pi^2 \tau^2}{N(N-1)^4} \frac{N(N-1)(N+1)(3N^2 - 4)}{480}$$
(18)
+ $\frac{\pi^2 \tau^2}{N^2(N-1)^4} \left(\frac{N(N-1)(N+1)}{24}\right)^2.$

With some straightforward algebraic manipulations, the approximated expression shown in the lemma can be obtained, and the proof is complete.

REFERENCES

- R. W. Heath, N. Gonzalez-Prelcic, S. Rangan, W. Roh, and A. M. Sayeed, "An overview of signal processing techniques for millimeter wave MIMO systems," *IEEE J. Sel. Topics Signal Process.*, vol. 10, no. 3, pp. 436–453, Apr. 2016.
- [2] J. Zhu, Z. Wan, L. Dai, M. Debbah, and H. V. Poor, "Electromagnetic information theory: Fundamentals, modeling, applications, and open problems," Available on-line at arXiv:2209.09562, 2022.
- [3] Y. Zou, W. Rave, and G. Fettweis, "Analog beamsteering for flexible hybrid beamforming design in mmWave communications," in *Proc. EuCNC*, Athens, Greece, Jun. 2016.
- [4] E. Björnson, L. Sanguinetti, H. Wymeersch, J. Hoydis, and T. L. Marzetta, "Massive MIMO is a reality what is next?: Five promising research directions for antenna arrays," *Digital Signal Processing*, vol. 94, pp. 3–20, Oct. 2019.
- [5] H. Zhang, N. Shlezinger, F. Guidi, D. Dardari, M. F. Imani, and Y. C. Eldar, "Beam focusing for near-field multiuser MIMO communications," *IEEE Trans. Wireless Commun.*, vol. 21, no. 9, pp. 7476–7490, Sept. 2022.
- [6] Z. Wu and L. Dai, "Multiple access for near-field communications: SDMA or LDMA?" Available on-line at arXiv:2208.06349, 2022.
- [7] Y. Liu, Z. Wang, J. Xu, C. Ouyang, X. Mu, and R. Schober, "Near-field communications: A tutorial review," Available on-line at arXiv:2305.17751, 2023.
- [8] Z. Ding, R. Schober, and H. V. Poor, "NOMA-based coexistence of near-field and far-field massive MIMO communications," *IEEE Wireless Communications Letters*, pp. 1–1, 2023.
- [9] X. Zhang, H. Zhang, and Y. C. Eldar, "Near-field sparse channel representation and estimation in 6G wireless communications," Available on-line at arXiv:2212.13527, 2022.
- [10] Z. Ding, P. Fan, and H. V. Poor, "Random beamforming in millimeterwave NOMA networks," *IEEE Access*, vol. 5, pp. 7667–7681, 2017.
- [11] M. Haenggi, Stochastic Geometry for Wireless Networks. Cambridge University Press, Cambridge, UK, 2012.
- [12] I. S. Gradshteyn and I. M. Ryzhik, *Table of Integrals, Series and Products*, 6th ed. New York: Academic Press, 2000.