The Impact of Angular Momentum Loss on the Outcomes of Binary Mass Transfer

Reinhold Willcox,^{1,2} Morgan MacLeod,³ Ilya Mandel,^{1,2} and Ryosuke Hirai^{1,2}

¹School of Physics and Astronomy Monash University, Clayton, VIC 3800, Australia ² The ARC Centre of Excellence for Gravitational Wave Discovery – OzGrav, Australia ³Center for Astrophysics |Harvard & Smithsonian 60 Garden Street, MS-16, Cambridge, MA 02138, USA

(Dated: August 2023)

ABSTRACT

We use the rapid binary population synthesis code COMPAS to investigate commonly used prescriptions for the determination of mass transfer stability in close binaries and the orbital separations after stable mass transfer. The degree of orbital tightening during non-conservative mass transfer episodes is governed by the poorly-constrained angular momentum carried away by the ejected material. Increased orbital tightening drives systems towards unstable mass transfer leading to a common envelope. We find that the fraction of interacting binaries that will undergo only stable mass transfer throughout their lives fluctuates between a few and $\sim 20\%$ due to uncertainty in the angular momentum loss alone. If mass transfer is significantly non-conservative, stability prescriptions that rely on the assumption of conservative mass transfer under-predict the number of systems which experience unstable mass transfer and stellar mergers. This may substantially impact predictions about the rates of various transients, including luminous red novae, stripped-envelope supernovae, X-ray binaries, and the progenitors of coalescing compact binaries.

Keywords: stars: binary - stellar mergers - stable mass transfer

1. INTRODUCTION

Stellar binaries that interact via mass transfer (MT) during their evolution produce a wide variety of astrophysically interesting objects and transients. Despite their central importance, these mass transfer phases are not yet fully understood. The majority of massive stars, progenitors of neutron stars (NSs) and black holes (BHs), are born in close binaries that will interact at some point during their evolution (Sana et al. 2012; Moe & Di Stefano 2017; De Marco & Izzard 2017). Typically, mass is transferred from an expanding donor star onto an accreting companion. The rate of MT generally depends on the geometry of the system, along with the thermodynamic and hydrodynamic behavior of the transferred material. To date, studies can model either the 3D hydrodynamics or the thermodynamics of individual systems, but computational limitations preclude integration of the two effects and generalization to the entire parameter space of interacting binaries (Ivanova & Nandez 2016; MacLeod & Loeb 2020a,b; Marchant et al. 2021).

In a somewhat simplified treatment, we often distinguish between stable mass transfer and unstable mass transfer. Although precise criteria for the onset of instability in mass transfer episodes have remained elusive, unstable mass transfer generally involves the engulfment of the accretor by the donor's envelope, resulting in either a rapid contraction of the orbit or a stellar merger. This is commonly known as the common envelope phase, or common envelope evolution (CEE), and, in cases where the stars avoid merging, involves the loss of a large fraction of the donor's envelope on a dynamical timescale (Paczynski 1976).

By contrast, stable MT proceeds on a thermal or nuclear timescale and (assuming it does not immediately precede a phase of unstable MT) always results in a detached binary. However, even this slower phase of mass transfer is sensitive to the donor's stellar structure – in

Corresponding author: Reinhold Willcox reinhold.willcox@monash.edu

particular its density and entropy profiles – which determine the donor's response to mass loss. The binary's trajectory through all later stages of binary evolution critically depends on this determination of stability and the binary separation following the interaction.

The boundary between stable and unstable MT represents one of the major ongoing questions in binary evolution theory. Simplified, early treatments for the stability boundary are based on the response of the donor radius at the onset of MT and account for the effects of nonconservative MT (Hjellming & Webbink 1987; Soberman et al. 1997). In the case of non-conservative MT, mass is removed from the binary along with some of the orbital angular momentum, though accurately computing the amount of removed angular momentum is challenging (MacLeod et al. 2018a,b) and sensitive to the accretion mechanism (Kalogera & Webbink 1996; Goodwin & Woods 2020). More modern stability criteria track the entire donor structural response to mass loss on different timescales, but in order to keep the parameter space manageable, these typically assume fully conservative MT (Ge et al. 2020; Woods & Ivanova 2011; Pavlovskii et al. 2017; Temmink et al. 2022).

In this study, we explore the consequences of implementing these newer stability criteria at the expense of flexibility in the MT accretion efficiency. We use rapid binary population synthesis (BPS) models to simulate the evolution of stellar binaries using a variety of prescriptions for MT stability, focusing particularly on the MT efficiency and angular momentum loss.

The paper is structured as follows. In Sec. 2, we review the analytics of mass exchange in binary stars and the distinction between stable and unstable MT, and introduce our population synthesis models. In Sec. 3, we present the results of our simulations: the fraction of each population which experiences only stable MT at different evolutionary epochs, and the separation distributions following stable MT. In Sec. 4, we discuss which parameter variations are the most impactful and implications for future studies.

2. METHODOLOGY

2.1. Analytics of stable mass transfer

We review the analytics for binary MT and define the relevant free parameters. We borrow heavily from the didactic approach of Pols (2018) as well as Soberman et al. (1997). For the simplified case of a circular, corotating binary, the stellar material around each star is gravitationally bound to its host if the stellar radius does not exceed its Roche lobe, the equipotential surface passing through the L1 point. If the star expands beyond its Roche lobe, gas will flow through a nozzle near the L1 point and fall toward the companion star. The volume-equivalent Roche-lobe radius R_L of the donor is

$$R_L = \frac{0.49a}{0.6 + q^{2/3} \ln(1 + q^{-1/3})},\tag{1}$$

where a is the orbital separation, and $q = M_a/M_d$ is the binary mass ratio in terms of the mass of the accretor M_a and the donor M_d (Eggleton 1983). If the donor radius $R_d > R_L$, mass transfer ensues via Roche-lobe overflow (RLOF).

For a binary in a circular orbit, the orbital angular momentum (AM) is

$$J = M_a M_d \sqrt{\frac{Ga}{M_a + M_d}},\tag{2}$$

where G is the gravitational constant. If the orbit is eccentric, MT may begin in bursts near the point of closest approach; we assume that MT drives the binary to circularize at periapsis (though see Sepinsky et al. (2007, 2009, 2010); Dosopoulou & Kalogera (2018)).

As MT proceeds, some fraction β of the mass lost from the donor will be accreted by the companion,

$$\dot{M}_a = -\beta \dot{M}_d. \tag{3}$$

The MT efficiency β in general depends on the properties of the binary prior to the MT and changes with time, though it is often assumed to be a constant for a given MT episode. $\beta = 1$ corresponds to conservative MT, in which all material lost from the donor is accreted, while $\beta < 1$ refers to non-conservative MT, and $\beta = 0$ is fully non-conservative.

Any mass that is not accreted is ejected from the binary system, extracting orbital angular momentum. Traditionally, this is represented by the specific AM γ of the ejected material in units of the orbital specific AM. For simplicity, we introduce a new parametrization for the AM loss, the effective decoupling radius a_{γ} . This can be thought of as the distance from the center of mass at which matter is ejected. The parameters a_{γ} and γ are related by

$$\gamma = \left(\frac{\dot{J}}{\dot{M}_a + \dot{M}_d}\right) / \left(\frac{J}{M_a + M_d}\right)$$
$$= \left(a_{\gamma}^2 \omega_{orb}\right) / \left(\frac{J}{M_a + M_d}\right)$$
$$= \left(\frac{a_{\gamma}}{a}\right)^2 \frac{(1+q)^2}{q},$$
(4)

where ω_{orb} is the orbital angular frequency.

As with the efficiency parameter β , γ is generally dependent on time and attributes of the binary, such as

the mass ratio and degree of rotational synchronization (MacLeod & Loeb 2020a,b), but is similarly often simplified to a constant. For matter which is removed from the vicinity of the donor star (the "Jeans" mode for a fast, isotropic wind), $a_{\gamma} = aq/(1+q)$, so $\gamma = q$. Material which instead decouples from the binary near the accretor has $a_{\gamma} = a/(1+q)$ and $\gamma = 1/q$ (the "isotropic re-emission" mode). The maximal specific AM loss for co-rotating matter occurs at the L2 point, $a_{\gamma} \approx a_{L2} \lesssim 1.25a$ (see Fig. 1)¹. Larger specific AM loss may be achieved if the ejected matter forms a circumbinary ring which applies a torque on the orbit, though we do not consider this case here.

Taking the time derivative of Eq. (2) and re-arranging with the definitions of β and γ , the relative change in separation is

$$\frac{\dot{a}}{a} = -2\frac{\dot{M}_d}{M_d} \left[1 - \frac{\beta}{q} + (\beta - 1)\left(\gamma + \frac{1}{2}\right)\frac{1}{1+q} \right].$$
(5)
2.1.1. Stability criteria

To predict the outcome of the binary post-interaction, we distinguish mass transfer which leads to CEE from that which does not. Using Eqs. (1) and (5), we define the response of the donor's Roche lobe to mass loss by the logarithmic derivative

$$\begin{aligned} \zeta_L &= \frac{\partial \ln R_L}{\partial \ln M_d}, \\ &= \frac{\partial \ln a}{\partial \ln M_d} + \frac{\partial \ln (R_L/a)}{\partial \ln q} \frac{\partial \ln q}{\partial \ln M_d} \\ &= -2 \left[1 - \frac{\beta}{q} + (\beta - 1) \left(\gamma + \frac{1}{2} \right) \frac{1}{1+q} \right] + \\ & \frac{1}{3} \left(2 - \frac{1.2 + (q^{-1/3} + q^{-2/3})^{-1}}{0.6 + q^{2/3} \ln (1+q^{-1/3})} \right) \left(\frac{\beta}{q} + 1 \right). \end{aligned}$$
(6)

This is purely a function of q, β , and γ , and is explicitly independent of the mass transfer timescale. For most of the parameter space, mass transfer from a high mass donor to a low mass accretor will tighten the binary and shrink the Roche lobe, and vice versa. Eq. (6) is shown graphically in Fig. 1 as a function of these parameters, with γ replaced by the decoupling separation a_{γ}/a according to Eq. (4).

By contrast, the radial response of the donor to mass loss,

$$\zeta_* = \frac{\partial \ln R_d}{\partial \ln M_d},\tag{7}$$

strongly depends on the mass transfer timescale, as well as the evolutionary phase of the donor. Following a small amount of mass loss, the stellar structure will react on the short dynamical timescale to restore hydrostatic equilibrium. This initial, adiabatic radial response is parametrized as $\zeta_* = \zeta_{ad}$.

Following Soberman et al. (1997), we label mass transfer as dynamically unstable if the adiabatic response of the donor to mass loss at the beginning of mass transfer is to expand relative to its Roche lobe, $\zeta_* < \zeta_L$, leading to an increase in the mass loss rate and a runaway process on the dynamical timescale. According to this definition, unstable MT leading to CEE sets in only if the MT occurs on the dynamical timescale at the onset of the mass exchange. Otherwise, the MT is stable.

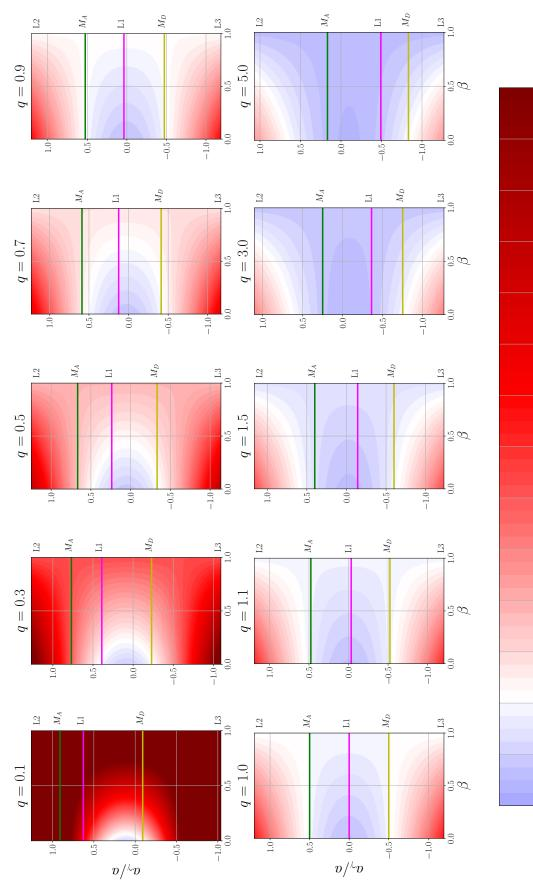
Eq. (7) can be solved analytically for some simplified polytropic models (Hjellming & Webbink 1987; Soberman et al. 1997), or numerically using detailed 1D models of stars undergoing mass loss (de Mink et al. 2007; Ge et al. 2020; Klencki et al. 2021). Broadly, the adiabatic response of the star is sensitive to the specific entropy gradient at the surface. For stars with radiative envelopes (intermediate and high mass stars on the main sequence (MS) and early on the Hertzsprung gap (HG)), the specific entropy rises steeply near the surface. Mass loss exposes lower entropy layers which contract rapidly ($\zeta_{ad} > 0$). As the mass loss continues, in the adiabatic regime (i.e. fixing the entropy profile) the entropy gradient tapers off and the donor contraction is moderated.

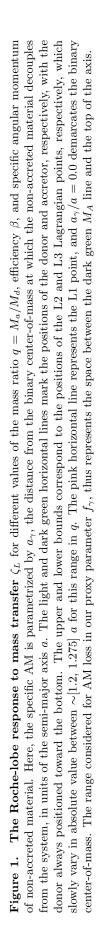
In stars with convective envelopes (low mass MS stars and cool giants), energy is efficiently transported in convective layers leading to a flat specific entropy profile within the convective region. Unless the core mass constitutes $\geq 20\%$ of the total stellar mass, the adiabatic response of the donor to mass loss is to expand ($\zeta_{ad} < 0$) (Soberman et al. 1997). In the extreme case of a fully convective star, the response of the donor follows $R \propto M^{-1/3}$, i.e. $\zeta_{ad} = -1/3$ (Hjellming & Webbink 1987; Kippenhahn et al. 2012).

However, Ge et al. (2010) argued that comparing ζ_* and ζ_L only at the onset of MT may be a poor predictor of MT stability, since both ζ_* and ζ_L change throughout the MT. They found that while fully convective stars do expand rapidly during adiabatic mass loss, the outermost layers which extend beyond the Roche lobe are very diffuse, so that the actual mass loss rate is low. Although this is initially a runaway process, the mass loss rate may never exceed a (model dependent) critical value, in which case the MT will proceed stably.

Conversely, for some radiative donors, ζ_{ad} may be initially very high (rapid contraction), but decrease over time until $\zeta_{ad} \sim \zeta_L$, at which point the binary will ex-

 $^{^1}$ Lagrange points were calculated using the methodology described in https://map.gsfc.nasa.gov/ContentMedia/lagrange.pdf





12

Ξ

2

 $\zeta_L = d \ln(R_{RL})/d \ln(M_d)$

0

ï

9

perience what is known as the *delayed dynamical instability* (Hjellming & Webbink 1987; Ge et al. 2010). As with the convective case, this delayed effect cannot be effectively captured from the initial stellar response at the onset of MT, as defined in Soberman et al. (1997), but requires a detailed treatment of the stellar response over the MT episode.

2.1.2. Critical mass ratios

Computing the evolution of ζ_* and ζ_L from detailed simulations for each MT event is impractical for BPS purposes. Instead, one can define a critical mass ratio q_c as the threshold mass ratio, prior to RLOF, at which dynamical instability sets in *at any point* during the mass transfer. In practice, critical mass ratios are calculated from detailed models and depend on both the donor mass and radius (or, equivalently, evolutionary phase). Throughout this paper, we use the convention $q = M_a/M_d$, so that the mass transfer is unstable if $q < q_c$.

Because the Ge et al. (2010) definition includes these delayed effects, most critical mass ratio prescriptions tend to predict that mass transfer from radiative stars is more unstable, and from convective stars more stable, than is found in prescriptions that consider only the stellar response at the onset of MT. However, some studies define critical mass ratios based on the initial MT response and thus do not account for the delayed effects (e.g Hurley et al. 2002; de Mink et al. 2007; Claeys et al. 2014).

Critical mass ratio prescriptions must implicitly specify a Roche-lobe response ζ_L , i.e. a choice for the efficiency β and AM loss γ . For simplicity, this is usually taken to be $\beta = 1$ (i.e. fully conservative mass transfer). This, however, limits the applicability of such prescriptions, as we discuss later. Recent studies have invoked alternative definitions for stability, including overflow from the L2 point (Pavlovskii & Ivanova 2015; Pavlovskii et al. 2017; Lu et al. 2022), or rapid changes to the orbit (Temmink et al. 2022). However, these definitions also assume fully conservative MT, and thus are similarly limited.

2.2. Population synthesis

We use the COMPAS² rapid binary population synthesis suite, including the fiducial parameter choices listed in COMPAS et al. (2022), with a few exceptions and recently added prescriptions detailed below. For each distinct model, we evolve 10^5 binaries from zero-age main sequence (ZAMS). By default, we follow the traditional initial sampling distributions used in many BPS codes. For the more massive primary, we draw its mass M_1 from the Kroupa initial mass function (IMF) $p(M_1) \propto M_1^{-2.3}$ between 5 and 100 M_☉ (Kroupa 2001). The mass ratio distribution is uniform $q \in [0.1, 1]$ (with no additional constraint imposed on the minimum of M_2), and the separation is drawn loguniformly, $\log(a/AU) \in [-2, 2]$. All single stars are included implicitly as very wide binaries for normalisation purposes. Since wide binaries do not interact, extending this upper limit is analogous to increasing the effectively single star fraction. Initial eccentricity is fixed at 0. We discuss variations to the initial parameter distributions in App. A.

Each binary is then evolved under the specified evolution model until one of the following termination conditions is reached:

- The binary experiences unstable mass transfer,
- Either star experiences a supernova (SN), or
- Both components evolve into white dwarfs.

We investigate the binaries at two epochs: immediately following the first mass transfer episode and following the final mass transfer episode prior to the termination condition, henceforth referred to as the End state. We classify binaries based on whether or not they have experienced only stable MT up to the specified epoch. We additionally consider the orbital separations following the first MT episode, if the MT was stable. The outcome of CEE is notoriously uncertain and the subject of ongoing research, so for simplicity we do not distinguish common-envelope survival from stellar mergers here (Ivanova 2017; Lau et al. 2022; Hirai & Mandel 2022).

By restricting our study to pre-SN and pre-Double White Dwarf interactions, and by ignoring post-CEE outcomes, we limit the scope of our parameter space and ensure that our conclusions are more robust. Many systems will not interact: this is largely dependent on the initial conditions (and, to a lesser extent, on the stellar winds at early phases). These non-interacting systems are generally ignored here, except where otherwise specified.

2.3. Parameter variations

2.3.1. Roche-lobe response

The rate of accretion onto a non-degenerate companion is often assumed to be restricted by the accretor's thermal timescale, $\dot{M}_a \sim M_a/\tau_{KH,a}$. We calculate the accretion efficiency as

² http://github.com/TeamCOMPAS/COMPAS

$$\beta = -\frac{\dot{M}_a}{\dot{M}_d} = \min\left(\frac{CM_a/\tau_{KH,a}}{M_d/\tau_{KH,d}}, 1\right),\tag{8}$$

where τ_{KH} is the Kelvin-Helmholtz timescale, and the pre-factor C (10 in this study) is included to account for an increase in the maximum accretion rate due to expansion of the accretor (Paczyński & Sienkiewicz 1972; Neo et al. 1977; Hurley et al. 2002; Schneider et al. 2015). During Case A MT – defined when the donor is on the MS – $\beta \approx 1$ if the component masses are roughly comparable. During Case B/C MT – defined for more evolved donors – β is typically much closer to 0. Throughout, we follow the stellar type convention defined by Hurley et al. (2000).

We first consider the impact of uncertainties in the Roche-lobe response to mass loss, ζ_L , by varying the MT efficiency β and the specific AM of non-accreted matter γ . The default efficiency in COMPAS, β_{Comp} , uses the ratio of thermal timescales defined in Eq. (8). We also include variations with fixed values of $\beta = \{0.0, 0.5, 1.0\}$. To investigate the effect of different AM loss modes, we introduce a new parameter, $f_{\gamma} \in [0, 1]$, which increases linearly with the decoupling radius between the accretor a_{acc} and the L2 point a_{L2} ,

$$a_{\gamma} = a_{acc} + f_{\gamma}(a_{L2} - a_{acc}), \tag{9}$$

such that $f_{\gamma} = 0$ corresponds to the isotropic re-emission model and $f_{\gamma} = 1$ corresponds to AM loss from the L2 point. This range in f_{γ} reflects results from hydrodynamic simulations, which indicate that non-accreted mass could decouple from the binary between the accretor and the L2 point, depending on the structural properties of the donor (MacLeod et al. 2018b,a; MacLeod & Loeb 2020b). Many rapid BPS codes assume the isotropic re-emission model by default.

Since the impact of γ is moderated by β , we consider pairwise combinations of these parameters, noting that γ is irrelevant for fully conservative mass transfer.

2.3.2. Donor radial response

We additionally consider variations to the radial response of the donor to mass loss ζ_{ad} . In our default model both MS and HG stars (in the mass range of interest) have radiative envelopes for the entirety of the phase, with $\zeta_{ad,MS} = 2$ and $\zeta_{ad,HG} = 6.5$, respectively (these values are motivated by a constant approximation to the Ge et al. (2020) results, see COMPAS et al. (2022)). Giants, by contrast, are assumed to have convective envelopes. By default, we follow the prescription outlined in Soberman et al. (1997). According to this prescription, mass loss leads to radial expansion unless the core mass fraction becomes non-negligible. We refer to this set of prescriptions encompassing all stellar types as ζ_{Comp} .

We also include several prescriptions for stability based on critical mass ratios, from Claeys et al. (2014) and Ge et al. (2020). From Claeys et al. (2014) we obtain $q_{c, \text{Claeys14}}$, which takes on constant values that depend on the donor stellar type and whether or not the accretor is a degenerate star. For giant stars, they use a function of the core mass ratio (Claeys et al. 2014; Hurley et al. 2002). The $q_{c, \text{Claeys14}}$ prescription is defined based on the initial donor response at the onset of mass loss, and does not capture the delayed stability effects discussed in Sec. 2.1.1.

The prescriptions from Ge et al. (2020) use detailed 1D adiabatic mass loss models to account for the evolution of stability over the course of the MT episode (see Sec. 2.1.1), and build off of Ge et al. (2010, 2015) to provide q_c as a function of both donor mass and radius (or analagously, evolutionary state). The parameter $q_{c, \text{Ge20}}$ refers to their critical mass ratios calculated using adiabatic mass loss from their standard stellar profiles (including super-adiabatic regions where relevant), while the $\tilde{q}_{c, \text{Ge20}}$ variant refers to the critical mass ratios calculated when the donor envelopes are artificially isentropic, as a workaround for the rapid super-adiabatic expansion observed in their standard models (see Ge et al. 2020 for a more thorough explanation).

The ζ_{ad} prescriptions are shown in Fig. 2 as a function of donor radius for a grid of masses. Note that ζ_{Ge20} is calculated directly from the critical mass ratio $q_{c, Ge20}$, as $\zeta_{Ge20} = \zeta_L(q_{c, Ge20}; \beta = 1)$, and similarly for $\tilde{\zeta}_{Ge20}$ and $\zeta_{Claeys14}$. We include them in Fig. 2 to highlight differences with ζ_{Comp} . In practice, the Ge et al. (2020) values are interpolated in both mass and radius. The vertical lines represent the stellar radii in our models when the stellar type transitions to the named type.

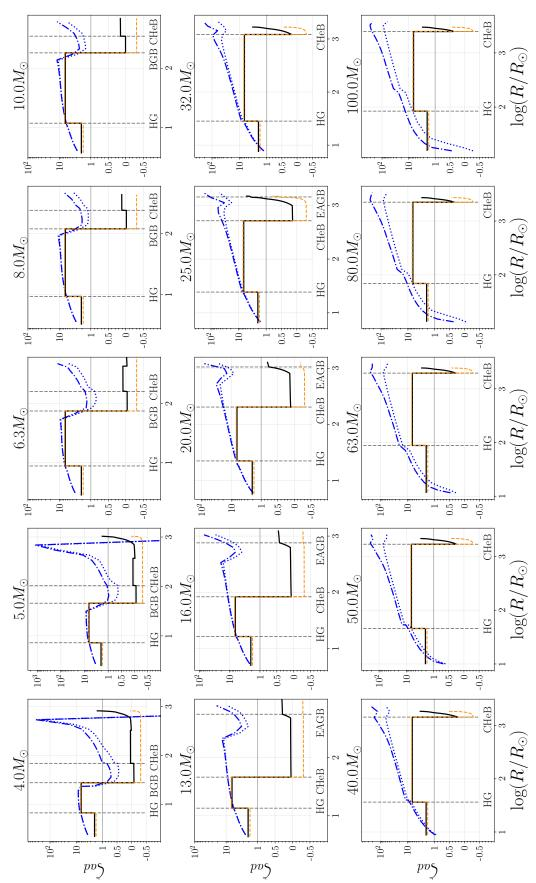
3. RESULTS

3.1. Impact of γ variations

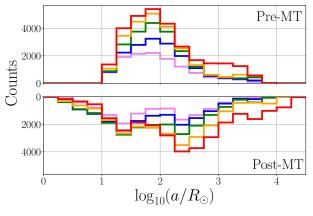
For a given binary undergoing RLOF, the MT efficiency β and the specific AM of non-accreted material γ completely determine the response of the Roche lobe, as well as the final separation of the binary following stable MT, via Eq. (5).

In Fig. 3, we show how the post-MT orbital separations of binaries that experienced stable MT depend on the specific AM loss through our proxy parameter f_{γ} . Here, we follow default assumptions in the other parameters, namely, $\zeta_* = \zeta_{\text{Comp}}$ and $\beta = \beta_{\text{Comp}}$.

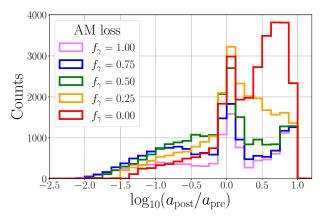
Fig. 3.1 shows the separation distribution before (pre-MT, top half) and after (post-MT, bottom half) the first episode of mass transfer. Fig. 3.1 shows the or-



 $\beta = 1$. Additionally, since Ge et al. (2020) account for the delayed dynamical instability, ζ_{Ge20} and $\tilde{\zeta}_{Ge20}$ do not represent the initial donor radial response to mass are derived from their respective critical mass ratios, which implicitly require that the mass loss is fully conservative, and thus can only be compared to ζ_L where ζ_{Comp} (see text for details). The blue lines show ζ_{Ge20} (dotted, blue) and $\tilde{\zeta}_{\text{Ge20}}$ (dot-dashed, blue), from Ge et al. (2020), corresponding to their models for fully loss, but rather the *effective* ζ_{ad} that should be compared against ζ_L to determine stability. The vertical lines represent the radii in our models when the stellar type transitions to the named type. In practice, we interpolate in both the radii and masses. Note that the y-axis is linear below 1 and logarithmic above, to better The donor response to mass loss ζ_{ad} as a function of donor radius, for selected ZAMS masses. The solid, black lines are the COMPAS default adiabatic mass loss, and an artificially isentropic convective envelope, respectively. The dashed, orange lines represent the $\zeta_{Claeys14}$ prescription (Claeys et al. 2014). Values for ζ_{ad} here can be compared to those in Fig. 1 for ζ_L to determine MT stability. However, the ζ values from Claeys et al. (2014) and Ge et al. (2020) distinguish the regions of interest. Figure 2.



(a) Semi-major axis, pre- and post-MT



(b) Orbital tightening during MT

Figure 3. Distributions of the binary orbital separations before and after the first episode of mass transfer. Panel (a) shows the orbital separations before (pre-MT, upper half) and after (post-MT, lower half) the interaction. The post-MT distributions have been inverted. Only systems which undergo stable mass transfer during this first interaction are included. Panel (b) shows the orbital tightening ratios $a_{\text{post}}/a_{\text{pre}}$ for the same systems. Both use the default stellar response ζ_{Comp} and efficiency β_{Comp} . Colors in both panels correspond to different values of the specific AM loss parameter f_{γ} , as indicated in the legend, where $f_{\gamma} = 0$ corresponds to isotropic re-emission and $f_{\gamma} = 1$ is mass loss from the L2 point (see text for discussion).

bital tightening ratio $\log(a_{\text{post}}/a_{\text{pre}})$ for the same systems. Different colors represent different values for f_{γ} , as indicated in the legend. Only binaries that undergo stable MT are shown, so variations in the normalization for different values of f_{γ} correspond to differences in the number of binaries which remain stable.

As expected, increasing f_{γ} leads to a reduction in the number of systems that undergo stable MT, as many of these are driven toward instability. This is particularly prominent for the pre-MT distributions (upper half of Fig. 3.1), in the range $\log(a/R_{\odot}) \in \sim [2.7, 3.5]$, which show a population of systems that undergo stable MT only for very small values of f_{γ} . The post-MT separation distributions cluster into two peaks near $\log(a/R_{\odot}) \sim$ 1.5 and 2.5. For $f_{\gamma} = 0.0$, there is also a prominent bump toward large post-MT separations which is not seen in the pre-MT distribution, indicating that these are systems which ultimately widened as a result of the MT.

This can be seen more directly in Fig. 3.1, which shows the fractional amount of tightening or widening that binaries experience. For most values of f_{γ} shown, the separation ratio distribution is bimodal, with peaks at $a_{\rm post}/a_{\rm pre} \sim 1$ (little net change in the separation) and $a_{\rm post}/a_{\rm pre} \sim 5$ (substantial widening). Interestingly, the peak at $a_{\rm post}/a_{\rm pre} \sim 5$ becomes relatively less prominent with decreasing f_{γ} , except for $f_{\gamma} = 0.00$ when that peak dominates over the one at $a_{\rm post}/a_{\rm pre} \sim 1$.

To understand this behavior, we highlight that, for fully conservative mass transfer, the orbital separation decreases until the mass ratio reverses. While this is only approximately true for non-conservative mass transfer, it is nonetheless illustrative. For nearly equal mass ratio binaries undergoing Case A MT, $\beta_{\text{Comp}} \approx 1$, so the mass ratio will reverse after only a modest amount of mass is lost, and the mass transfer will cease when the Roche lobe encompasses a donor radius only moderately smaller than it was at the onset of MT. These binaries thus contribute primarily to the peak at $a_{\text{post}}/a_{\text{pre}} \sim 1$, independently of the AM loss prescription.

Case A MT in unequal mass ratio binaries will initially be non-conservative, leading to a dependence on the AM loss. However, as the donor mass approaches that of the accretor, the MT efficiency β will rise towards unity. If the orbit remains sufficiently wide following the initial phase of non-conservative MT, the mass ratio will reverse and the the orbit will widen from its minimum value. These binaries thus contribute primarily to the extended tail toward low $a_{\text{post}}/a_{\text{pre}}$ values. If instead the orbit is too tight following this phase, due perhaps to a high f_{γ} value, the two stars will merge.

Case B systems, by contrast, are nearly always nonconservative, $\beta_{\text{Comp}} \rightarrow 0$. If the binary has a mass ratio close to unity, the orbit will not shrink much before the mass ratio reversal, and is unlikely to become unstable. The mass loss will then act to substantially widen the binary, populating the second peak at $a_{\text{post}}/a_{\text{pre}} \sim 5$.

3.2. Impact of γ - β variations

The impact of f_{γ} variations is maximal for low values of the MT efficiency β and reduced as $\beta \rightarrow 1$. We investigate the influence of β and f_{γ} by varying both pa-

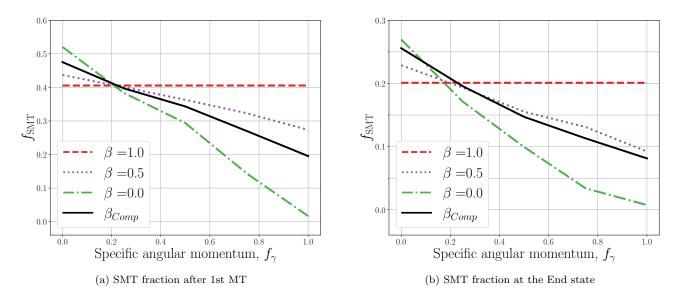


Figure 4. Outcomes of mass transfer, as a function of accretion efficiency and specific angular momentum. The ordinate shows the fraction of interacting systems which undergo stable mass transfer f_{SMT} . The remainder $(1-f_{\text{SMT}})$ experience unstable MT, possibly resulting in a merger. The abscissa indicates different values of the specific AM parameter f_{γ} , with $f_{\gamma} = 0$ corresponding to isotropic re-emission and $f_{\gamma} = 1$ corresponding to mass loss from the L2 point. Different curves represent different values of the MT efficiency parameter $\beta = \{1.0, 0.5, 0.0\}$, corresponding to red dashed, blue dotted, and green dot-dashed, respectively. The solid black lines show the non-constant COMPAS default β_{Comp} (see text for further details). Panel (a) shows f_{SMT} for the first interaction in a given binary. Panel (b) shows this fraction at the End state (see Sec. 2.2). Here, f_{SMT} corresponds to the fraction of interacting binaries that have experienced *only* stable MT throughout all prior interactions. The donor's response to mass loss is $\zeta_* = \zeta_{\text{Comp}}$ for all curves. As expected, f_{SMT} decreases with increasing f_{γ} (if $\beta \neq 1$) at both epochs. Notably, there is a subset of binaries which are only stable if the MT is non-conservative, and if $f_{\gamma} \lesssim 0.2$ (as can be seen in Fig. 1, an increase in β and a decrease in f_{γ} both increase the likelihood of stability for a given system).

rameters simultaneously in Fig. 4. In Fig. 3.2, we show how the stable MT fraction during the first MT episode depends on the adopted value of f_{γ} (shown on the abscissa), assuming the default donor response $\zeta_* = \zeta_{\text{Comp}}$. Higher β values (represented by line color) decrease the sensitivity of this f_{γ} dependence. Fig. 3.2 shows the same analysis for systems evaluated prior to the first SN, which we discuss in more detail in Sec. 3.4.

The height of each line represents the stable MT fraction $f_{\rm SMT}$. The remaining fraction, $1 - f_{\rm SMT}$, includes systems that experienced unstable MT during the first interaction, including any stellar mergers. Non-interacting systems are excluded. When $\beta = 0$, $f_{\rm SMT}$ varies over a very broad range from $\sim 0 - 50\%$. Even for more realistic values of $\beta = \beta_{\rm Comp}$, the range is still substantial, closer to $\sim 20 - 50\%$.

3.3. Donor radial response ζ_{ad} and q_c

In Fig. 5, we show $f_{\rm SMT}$ across all model variations following the first MT episode (solid, red line) and at the End state (dashed, green line), which we discuss further in Sec. 3.4. Model variations are listed on the abscissa. The ordering groups together similar models; those on the left fix $\zeta = \zeta_{\rm Comp}$ and vary β and γ , while those on the right vary the donor response prescription and implicitly fix $\beta = 1$. For models which depend on β and f_{γ} , we include only the extremal values of these parameters (as well as our default β_{Comp}) for brevity.

All of the models which define stability based on critical mass ratios q_c assume fully conservative mass transfer ($\beta = 1$). The ζ_{Comp} model furthest to the right also includes fully conservative mass transfer to facilitate comparison with the critical mass ratio models. The (ζ_{Comp} , $\beta = 1$) model and $q_{c, \text{Claeys14}}$ both define stability at the onset of MT, i.e. ignoring delayed instabilities.

By contrast, the Ge et al. (2020) models consider the evolution of stability over the course of MT. The aggregate effect is to increase the fraction $f_{\rm SMT}$ of systems undergoing stable MT during the 1st MT event from $\sim 40\%$ for the ($\zeta_{\rm Comp}$, $\beta = 1$) model to $\sim 70\%$ for the Ge et al. (2020) models. This is primarily due to the reduction in convective envelope donors which experience instability in Ge et al. (2020), since the delayed dynamical instability mechanism in radiative donors acts in the other direction, to increase the number of unstable systems that would previously have been considered stable.

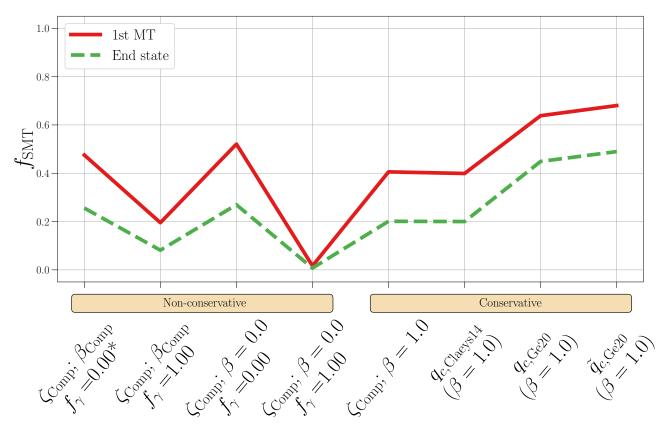


Figure 5. Stable mass transfer fraction, for all model variations. As in Fig. 4, we plot the fraction of interacting systems which experienced only stable mass transfer f_{SMT} during the first MT event (solid, red curve), and by the End state (green, dashed curve), see Sec. 2.2. Model names are listed on the abscissa. The left-most starred model is the COMPAS default. Models on the left fixed the donor radial response to mass loss ζ_{Comp} while varying the accretion parameters β and f_{γ} . Those on the right varied the donor response via the stability condition (assuming fully conservative MT).

Meanwhile, we see as before that varying just β and γ at fixed $\zeta_* = \zeta_{\text{Comp}}$ drives significant changes in f_{SMT} . The maximal variation in f_{SMT} from all variations in β and γ is ~ 50% – seen in the difference between (ζ_{Comp} , $\beta = 0.0, f_{\gamma} = 0.0$) and ($\zeta_{\text{Comp}}, \beta = 0.0, f_{\gamma} = 1.0$). For the default COMPAS efficiency $\beta = \beta_{\text{Comp}}, f_{\text{SMT}}$ varies by ~ 25% across the full range of f_{γ} . Fluctuations in the stable mass transfer fraction f_{SMT} due to changes in the efficiency and specific AM loss during mass transfer are comparable in magnitude to the variations from the donor stability prescriptions.

3.4. Mass transfer outcomes pre-supernova

In Fig. 3.2, we consider the impacts of the $\beta - \gamma$ variations at the End State. We find that $\sim 0 - 20\%$ of interacting binaries will undergo only stable MT throughout their evolution.

As with the first MT episode, the stable mass transfer fraction at the End state is strongly dependent on the adopted AM loss prescription f_{γ} (for values of $\beta < 1$), but here the impact is more concentrated at low f_{γ} values. For $f_{\gamma} \gtrsim 0.7$, $f_{\rm SMT}$ drops to a few percent with only a weak dependence on f_{γ} , which suggests that if f_{γ} is universally high, even binaries which remain stable during the first MT will eventually experience unstable MT.

We show $f_{\rm SMT}$ at the End state across all model variations in Fig. 5 (dashed, green line). Here, the differences between models are qualitatively similar to differences following the first MT episode, though not quite as pronounced. Interestingly, although $f_{\rm SMT}$ is still sensitive to $\beta - \gamma$ variations at the end of the evolution, the impact of different donor responses (for fully conservative MT, $\beta = 1$) is greater at this epoch, with $f_{\rm SMT}$ ranging from $\sim 15 - 45\%$. Taken at face value, this suggests that uncertainties in the donor response are more influential for the long term evolution than uncertainties in the Rochelobe response, though we emphasize that it is difficult to estimate without models that vary both the donor response and the Roche-lobe response simultaneously.

4. DISCUSSION AND CONCLUSION

We investigated the conditions and outcomes of stable mass transfer in populations of interacting, isolated binaries. Model variations included the treatment of transferred material and its impact on the Roche lobe, and the radial response of the donor to mass loss. We focused in particular on the fraction of systems that experience stable MT during the first MT event and the effect on the post-MT orbital separations, as well as the fraction of systems that experience only stable MT events throughout their evolution, prior to any supernovae.

4.1. Sensitivity to γ

The fraction of systems that undergo stable MT during the first MT event, as well as the fraction of systems that will experience only stable MT throughout their evolution, strongly depends on the specific angular momentum γ carried away by non-accreted material (or equivalently, our proxy parameter f_{γ}), as shown in Fig. 5. BPS codes often assume that non-accreted matter follows the "isotropic re-emission" model, taking with it the the specific AM of the accretor, i.e. $f_{\gamma} = 0$, in all cases. However, both models and observations suggest that this may not be the case.

Using detailed hydrodynamic simulations, MacLeod et al. (2018a,b) find that f_{γ} should not be constant, but depends sensitively on properties of the system, such as the evolutionary state of the donor. Kalogera & Webbink (1996) argue that $f_{\gamma} \sim 0$ if the accretor is an NS or BH on the basis that gas ejection is driven by accretion energy deposited very close to the compact object. However, Goodwin & Woods (2020) find that $f_{\gamma} < 0$ (mass lost near the L1 point) is required to explain the large period derivative of SAX J1808.4-3658. Moreover, there may exist mechanisms to keep ejected matter synchronized to the binary orbit beyond the L2 point, such as magnetic fields, collisions in the ejecta streams, or continuous torquing from circumbinary disks. Thus f_{γ} may not be a priori limited to $f_{\gamma} \leq 1$.

We find that the fraction of systems which undergo stable MT during the first MT event is sensitive to the value of f_{γ} across the entire range $f_{\gamma} \in [0, 1]$, but that by the end of the evolution, nearly all systems experience CEE at some point if $f_{\gamma} \gtrsim 0.7$ (see Fig. 4). If very high f_{γ} values are more representative of reality, this would efficiently kill off the stable MT channel for the formation of binaries containing a compact object (in agreement with van Son et al. 2022, in the context of binary black hole formation).

4.2. Uncertainties in donor response

Mass transfer stability prescriptions based on the delayed onset of mass transfer instability in both radiative and convective envelopes, such as those from Ge et al. (2020), show that stable mass transfer is significantly more common than is suggested by prescriptions that are restricted to the onset of mass transfer. However, these more nuanced prescriptions are computed based on the assumption of fully conservative MT. To the extent that this is not an accurate representation of most binary interactions, this assumption under-predicts the likelihood of instability.

In Fig. 2, we show the prescriptions for ζ_{ad} derived from the detailed models from Ge et al. (2020), ζ_{Ge20} and $\tilde{\zeta}_{Ge20}$, as well as the default ζ_{Comp} used in COM-PAS, and $\zeta_{Claeys14}$ from Claeys et al. (2014). ζ_{Ge20} and $\tilde{\zeta}_{Ge20}$ are generally very similar, but both are higher than ζ_{Comp} and $\zeta_{Claeys14}$ for virtually all masses and radii, indicating that stable MT may be more abundant than is currently estimated, variations to β and γ notwithstanding.

Notably, in response to Ge et al. (2010), Woods & Ivanova (2011) argue that the thermal timescale in the super-adiabatic surface layers is comparable to the dynamical timescale, thus invalidating the adiabatic assumption of Ge et al. (2010, 2015, 2020). They predict that the thermal contraction and restructuring of the superadiabatic layer occurs faster than the mass can be removed, except for unrealistically high mass loss rates. This prediction is supported by Pavlovskii & Ivanova (2015), who find no evidence for rapid expansion when recombination energy is included in the superadiabatic layers. They argue instead that matter flowing through the nozzle around the L1 point is constricted, and that MT instability only sets in once stellar material begins to overflow through either the L2 or L3 points (Pavlovskii & Ivanova 2015; Pavlovskii et al. 2017). Lu et al. (2022) explored the threshold conditions for mass loss from the L2 point, and find that this occurs only for fairly high donor mass loss rates $\gtrsim 10^{-4} M_{\odot}/yr$, though this is dependent on the geometry of the system and the assumed cooling rate of the accretion stream. This is marginally consistent with Ge et al. (2010), who find that MT instability sets in around $\sim 10^{-5} M_{\odot}/yr$ but quickly rises above $\sim 10^{-4} M_{\odot}/yr$ (see their Fig. 5), though a full population synthesis study to properly compare the models is warranted.

In a recent paper, Temmink et al. (2022) compared several different stability definitions, including a critical mass loss rate at which the donor response becomes adiabatic, overflow through the L2 point, and rapid contraction of the orbit. They found that MT is generally more stable than is predicted in the prescriptions commonly in use in BPS codes, although they also computed their stability criteria assuming fully conservative MT, and their study focused on a lower mass regime than is considered here. Crucially, they conclude that none of the definitions for stability are self-consistent – or particularly reliable – for very evolved stars, which suggests that the difference between stable and unstable MT itself may not be well-defined, or perhaps that the transition between the two regimes is not as discrete as has been assumed historically.

In practice, the convective/radiative nature of an envelope is not directly aligned with its stellar type as defined in Hurley et al. (2000). Convective instabilities develop in cool envelopes where the opacity is sufficiently high to make radiation transport inefficient. We implemented an improved prescription in which a giant's envelope is radiative if the surface effective temperature is greater than a given threshold temperature, and convective otherwise. We considered several values for this threshold temperature, including $\log(T_{\rm eff}/{\rm K}) = 3.73$ from Belczynski et al. (2008) and $\log(T_{\rm eff}/{\rm K}) = 3.65$ from Klencki et al. (2021). However, we found that these variations had only a marginal impact on mass transfer stability, and thus did not pursue them further. This may suggest that the convective/radiative boundary is not so uncertain as to substantially impact the stable mass transfer fraction, however population synthesis with more detailed stellar structures and responses to mass loss will certainly provide some clarity here.

4.3. Observational constraints

Observations of interacting binaries are crucial in constraining the parameters β and γ . Binaries engaged in ongoing MT can provide vital constraints on the instantaneous values of β and γ in a given mass exchange episode, via measurable changes to the orbital period. In tandem, the properties of observed populations of specific classes of post-interaction binaries, or their associated transients, can also be informative in determining the values and universality of β and γ in different contexts, though these are subject to modelling constraints.

For an in-depth review of the possible classes of interacting binary observations, we refer the reader to De Marco & Izzard (2017), particularly their Table 1 and the references therein. However, we emphasize that the most useful observations will be those which involve binaries which have experienced stable mass transfer recently in their evolution (e.g. Algols), to reduce modelling uncertainties. By contrast, binaries which are believed to have survived a supernova or common envelope event, must necessarily be convolved with models for these more uncertain phases, reducing the viability of any claimed constraints. The choice taken in this paper to study the stable mass transfer rate only up to the first supernova reflects this preference to reduce the modelling complexity in order to derive more robust conclusions.

ACKNOWLEDGEMENTS

We thank Rosanne Di Stefano for productive discussions on the limitations of current observations of multiple stars, Max Moe and Mads Sørensen for providing the correlated distribution sampler (see App. A), and Michela Mapelli, Fabian Schneider, Floor Broekgaarden, and members of Team COMPAS for useful feedback on the manuscript. RTW thanks the Harvard Center for Astrophysics for its hospitality while this work was completed. RTW, IM, and RH are supported by the Australian Research Council Centre of Excellence for Gravitational Wave Discovery (OzGrav), through project number CE170100004. This work made use of the OzSTAR high performance computer at Swinburne University of Technology. OzSTAR is funded by Swinburne University of Technology and the National Collaborative Research Infrastructure Strategy (NCRIS). IM is a recipient of the Australian Research Council Future Fellowships (FT190100574). MM gratefully acknowledges support of the Clay postdoctoral fellowship of the Smithsonian Astrophysical Observatory.

CODE AVAILABILITY

Simulations in this paper made use of COMPAS (COMPAS et al. 2022) v02.38.07. Data analysis was performed using python v3.9 (van Rossum 1995), numpy v1.21 (Harris et al. 2020), and matplotlib v3.5 (Hunter 2007). Data and post-processing scripts are available on request to the corresponding author.

REFERENCES

- Belczynski, K., Kalogera, V., Rasio, F. A., et al. 2008, The Astrophysical Journal Supplement Series, 174, 223, doi: 10.1086/521026
- Claeys, J. S. W., Pols, O. R., Izzard, R. G., Vink, J., & Verbunt, F. W. M. 2014, Astronomy & Astrophysics, 563, A83, doi: 10.1051/0004-6361/201322714
- COMPAS, T., Riley, J., Agrawal, P., et al. 2022, The Journal of Open Source Software, 7, 3838, doi: 10.21105/joss.03838
- De Marco, O., & Izzard, R. G. 2017, Publications of the Astronomical Society of Australia, 34, e001, doi: 10.1017/pasa.2016.52

de Mink, S. E., Pols, O. R., & Hilditch, R. W. 2007, Astronomy and Astrophysics, 467, 1181, doi: 10.1051/0004-6361:20067007

Dosopoulou, F., & Kalogera, V. 2018

Eggleton, P. P. 1983, The Astrophysical Journal, 268, 368, doi: 10.1086/160960

Ge, H., Hjellming, M. S., Webbink, R. F., Chen, X., & Han,
Z. 2010, The Astrophysical Journal, 717, 724,
doi: 10.1088/0004-637X/717/2/724

Ge, H., Webbink, R. F., Chen, X., & Han, Z. 2015, The Astrophysical Journal, 812, 40, doi: 10.1088/0004-637X/812/1/40

 2020, The Astrophysical Journal, 899, 132, doi: 10.3847/1538-4357/aba7b7

Goodwin, A. J., & Woods, T. E. 2020, Monthly Notices of the Royal Astronomical Society, 495, 796, doi: 10.1093/mnras/staa1234

Grudić, M. Y., Offner, S. S. R., Guszejnov, D., Faucher-Giguère, C.-A., & Hopkins, P. F. 2023, Does God Play Dice with Star Clusters?, arXiv. http://ascl.net/2307.00052

Harris, C. R., Millman, K. J., van der Walt, S. J., et al. 2020, Nature, 585, 357, doi: 10.1038/s41586-020-2649-2

Hirai, R., & Mandel, I. 2022, A Two-Stage Formalism for Common-Envelope Phases of Massive Stars

Hjellming, M. S., & Webbink, R. F. 1987, The Astrophysical Journal, 318, 794, doi: 10.1086/165412

Hunter, J. D. 2007, Computing in Science and Engineering, 9, 90, doi: 10.1109/MCSE.2007.55

Hurley, J. R., Pols, O. R., & Tout, C. A. 2000, Mon. Not. R. Astron. Soc, 000, 1

Hurley, J. R., Tout, C. A., & Pols, O. R. 2002, Monthly Notices of the Royal Astronomical Society, 329, 897, doi: 10.1046/j.1365-8711.2002.05038.x

Ivanova, N. 2017, 329, 199, doi: 10.1017/S1743921317003398

Ivanova, N., & Nandez, J. L. A. 2016, Monthly Notices of the Royal Astronomical Society, 462, 362, doi: 10.1093/mnras/stw1676

Kalogera, V., & Webbink, R. F. 1996, The Astrophysical Journal, 458, 301, doi: 10.1086/176813

Kippenhahn, R., Weigert, A., & Weiss, A. 2012, Stellar Structure and Evolution (Springer-Verlag Berlin Heidelberg)

Klencki, J., Nelemans, G., Istrate, A. G., & Chruslinska, M. 2021, Astronomy and Astrophysics, 645, A54, doi: 10.1051/0004-6361/202038707

Kroupa, P. 2001, Monthly Notices of the Royal Astronomical Society, 322, 231, doi: 10.1046/j.1365-8711.2001.04022.x Lau, M. Y. M., Hirai, R., Price, D. J., & Mandel, I. 2022, Monthly Notices of the Royal Astronomical Society, doi: 10.1093/mnras/stac2490

Lu, W., Fuller, J., Quataert, E., & Bonnerot, C. 2022, arXiv:2204.00847 [astro-ph]. http://ascl.net/2204.00847

MacLeod, M., & Loeb, A. 2020a, The Astrophysical Journal, 895, 29, doi: 10.3847/1538-4357/ab89b6

 —. 2020b, The Astrophysical Journal, 893, 106, doi: 10.3847/1538-4357/ab822e

MacLeod, M., Ostriker, E. C., & Stone, J. M. 2018a, The Astrophysical Journal, 868, 136, doi: 10.3847/1538-4357/aae9eb

 —. 2018b, The Astrophysical Journal, 863, 5, doi: 10.3847/1538-4357/aacf08

Marchant, P., Pappas, K. M. W., Gallegos-Garcia, M., et al. 2021, Astronomy and Astrophysics, 650, A107, doi: 10.1051/0004-6361/202039992

Moe, M., & Di Stefano, R. 2017, The Astrophysical Journal Supplement Series, 230, 15, doi: 10.3847/1538-4365/aa6fb6

Neo, S., Miyaji, S., Nomoto, K., & Sugimoto, D. 1977, Publications of the Astronomical Society of Japan, 29, 249

Paczynski, B. 1976, in Structure and Evolution of CloseBinary Systems; Proceedings of the Symposium, Vol. 73(D. Reidel Publishing Co.), 75

Paczyński, B., & Sienkiewicz, R. 1972, Acta Astronomica, 22, 73

Pavlovskii, K., & Ivanova, N. 2015, Monthly Notices of the Royal Astronomical Society, 449, 4415, doi: 10.1093/mnras/stv619

Pavlovskii, K., Ivanova, N., Belczynski, K., & Van, K. X. 2017, Monthly Notices of the Royal Astronomical Society, 465, 2092, doi: 10.1093/mnras/stw2786

Pols, O. R. 2018, Course Notes - Binary Stars. https://www.astro.ru.nl/~onnop/

Sana, H., De Mink, S. E., De Koter, A., et al. 2012, Science, 337, 444, doi: 10.1126/science.1223344

Schneider, F. R. N., Izzard, R. G., Langer, N., & de Mink, S. E. 2015, The Astrophysical Journal, 805, 20, doi: 10.1088/0004-637X/805/1/20

Sepinsky, J. F., Willems, B., Kalogera, V., & Rasio, F. A. 2007, The Astrophysical Journal, 667, 1170, doi: 10.1086/520911

 —. 2009, The Astrophysical Journal, 702, 1387, doi: 10.1088/0004-637X/702/2/1387

 —. 2010, Astrophysical Journal, 724, 546, doi: 10.1088/0004-637X/724/1/546

- Soberman, G. E., Phinney, E. S., & van den Heuvel, E. P. J. 1997, arXiv:astro-ph/9703016. http://astro-ph/9703016
- Temmink, K. D., Pols, O. R., Justham, S., Istrate, A. G., & Toonen, S. 2022, Coping with Loss: Stability of Mass Transfer from Post-Main Sequence Donor Stars
- van Rossum, G. 1995, Python Tutorial, Centrum voor Wiskunde en Informatica (CWI)
- van Son, L. A. C., de Mink, S. E., Renzo, M., et al. 2022, No Peaks without Valleys: The Stable Mass Transfer Channel for Gravitational-Wave Sources in Light of the Neutron Star-Black Hole Mass Gap, arXiv, doi: 10.48550/arXiv.2209.13609
- Woods, T. E., & Ivanova, N. 2011, The Astrophysical Journal, 739, L48, doi: 10.1088/2041-8205/739/2/L48

APPENDIX

A. CORRELATED INITIAL CONDITIONS

To test the robustness of our results against variations in the initial conditions, we have implemented an alternative set of initial binary distributions based on the results of Moe & Di Stefano (2017), who found that the orbital parameters of observed binaries are better reproduced by correlated distributions in the primary mass M_1 , the mass ratio q, and the period P. They additionally identify an overall bias towards systems with short periods and unequal mass ratios, compared with the traditional distributions (used here) which are uniform in q and loguniform in the orbital separation a (Sana et al. 2012).

Of course, these distributions are modelled after systems as they are observed today, which may deviate substantially from those at birth, but such corrections add further complications which are outside the scope of this paper. Furthermore, Moe & Di Stefano (2017) find that the average stellar multiplicity rises with increasing primary mass, such that primaries with $M \gtrsim 10 M_{\odot}$ are more likely than not to have two or more companions (see their Fig. 39). A similar conclusion about the correlation of multiplicity with either P or q cannot yet be drawn, due to the current lack of sufficient measurements of the masses and separations of the higher order bodies in hierarchical systems (Rosanne Di Stefano, private comm.). Multiplicity beyond binarity is not currently included in COMPAS.

Using the multiplicity correlation with primary mass, we can estimate the likelihood that a given sampled binary is in fact a *true* binary, or is the inner binary of a higher multiplicity system. In Fig. 6, we show the sampling distributions for the initial parameters, split into single stars, true binaries, and inner binaries. Inner binaries constitute a majority of the systems and dominate over true binaries at low mass ratios and small separations.

Samples drawn from the Traditional Sampler and Moe & Di Stefano (2017) distributions are presented for comparison in Fig. 7. Each point in these plots represents a simulated binary, with initial orbital periapsis r_P and mass ratio q indicated by the abscissa and ordinate, respectively. The initial primary mass is represented by the size of the point. The colors correspond to the primary stellar type immediately prior to the first MT interaction (if any), with orange, red, blue, green, and pink corresponding to Main Sequence (MS), Hertzsprung Gap (HG), Giant Branch (GB), Core He

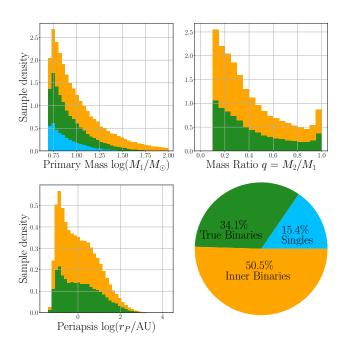


Figure 6. Initial condition distributions from Moe & Di Stefano (2017) for single stars (blue), isolated binaries (green), and binaries which are the inner components of hierarchical systems (orange). Inner binaries make up more than half of all systems and are preferentially found at very tight separations with unequal mass ratios.

lium Burning (CHeB), and Asymptotic Giant Branch (AGB) stars, respectively. The shapes indicate the outcome of this interaction: a star for stellar mergers, a circle for CEE survivors, and a triangle for stable MT. Non-interacting binaries are represented by a black X. Both plots use the default evolutionary model.

We emphasize that these two initial condition distributions are not meant to be representative of the large parameter space of possible input distributions. Both distributions, for example, assume a Kroupa IMF for the primary mass, though the universality of the IMF is a matter of ongoing debate (Grudić et al. 2023). Nevertheless, their substantial differences provide a useful comparison.

Surprisingly, the rates of different mass transfer outcomes, including the stable and unstable MT channels and stellar mergers, showed a surprising *insensitivity* to differences in the initial distributions. This insensitivity holds even across variations to the MT efficiency, AM loss, and the donor stability criteria. However, a more careful treatment of higher multiplicity systems may result in a greater sensitivity to the initial conditions.

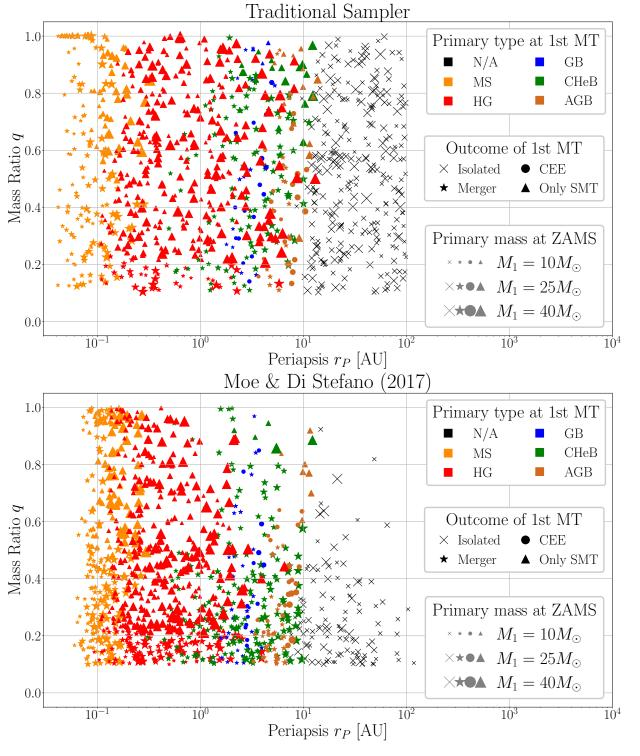


Figure 7. The initial conditions and outcomes of the first mass transfer event for binaries sampled from the Traditional Sampler and Moe & Di Stefano (2017) distributions. The plots show the sampled values for initial mass ratio and periapsis, with the size of the symbol indicating the initial primary mass. Periapsis is more indicative of future evolution than semi-major axis for the Moe & Di Stefano (2017) sampler (which includes non-zero eccentricities), because we circularize about the periapsis when MT starts (see text). The marker shape indicates the outcome of the first binary interaction. The color represents the stellar type of the primary when it first interacts with its companion. Non-interacting binaries are indicated with a black X. The cluster of short period, equal mass ratio binaries from the top plot corresponds to over-contact binaries, which are then equilibrated to have equal masses.