# NUPES : Non-Uniform Post-Training Quantization via Power Exponent Search

Edouard Yvinec, Arnaud Dapogny and Kevin Bailly

Abstract—Deep neural network (DNN) deployment has been confined to larger hardware devices due to their expensive computational requirements. This challenge has recently reached another scale with the emergence of large language models (LLMs). In order to reduce both their memory footprint and latency, a promising technique is quantization. It consists in converting floating point representations to low bit-width fixed point representations, usually by assuming a uniform mapping onto a regular grid. This process, referred to in the literature as uniform quantization, may however be ill-suited as most DNN weights and activations follow a bell-shaped distribution. This is even worse on LLMs whose weight distributions are known to exhibit large, high impact, outlier values. In this work, we propose an improvement over the most commonly adopted way to tackle this limitation in deep learning models quantization, namely, non-uniform quantization. NUPES leverages automorphisms to preserve the scalar multiplications. Such transformations are derived from power functions. However, the optimization of the exponent parameter and weight values remains a challenging and novel problem which could not be solved with previous post training optimization techniques which only learn to round up or down weight values in order to preserve the predictive function. We circumvent this limitation with a new paradigm: learning new quantized weights over the entire quantized space. Similarly, we enable the optimization of the power exponent, *i.e.* the optimization of the quantization operator itself during training by alleviating all the numerical instabilities. The resulting predictive function is compatible with integer-only low-bit inference. We show the ability of the method to achieve state-of-the-art compression rates in both, data-free and data-driven configurations. Our empirical benchmarks highlight the ability of NUPES to circumvent the limitations of previous post-training quantization techniques on transformers and large language models in particular.

Index Terms—Deep Learning, Quantization, post-training, Machine Learning, Neural Networks, Large Language Models.

# 1 INTRODUCTION

The need for effective deep neural networks (DNNs) compression and acceleration techniques has grown as the computational requirements of DNNs increased. In particular, the recent surge of large language models (LLMs [48]), characterized by their billions of parameters, has brought their specificities to the challenge of efficient inference. To address the limitations on DNN deployment, quantization has become one of the crucial steps to DNNs deployment [5], especially on edge and low power devices. In its most general formulation, quantization consists in the conversion of large floating point representations to low-bit fixed point representations. As a result, the quantized model has a lower memory footprint as well as an improved latency.

As defined by Nagel *et al.* [35], quantization techniques are classified based on their data requirements. In its most practical setup from the user perspective, but most challenging in terms of compression, quantization only leverages the weight values of a pre-trained model. Data-free quantization techniques [8], [35], [45], [51] are motivated by the growing concerns regarding data privacy as well as their scalability with respect to the model size. On the other end of the spectrum, quantization aware training techniques [9], [10], [50] enable the quantization of ConvNets into binary

- E. Yvinec is a PhD student at Datakalab, 114 boulevard Malesherbes 75017 Paris and Sorbonne Université, CNRS, Institut des Systèmes Intelligents et de Robotique, ISIR, F-75005 Paris, France.
- A. Dapogny is a ML researcher at Datakalab.
- K. Bailly is the Head of research at Datakalab and associate professor at Sorbonne Université.

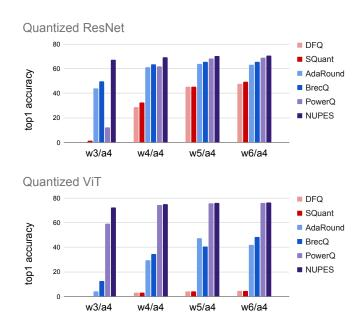


Fig. 1. NUPES unlocks near full-precision accuracy in W4/A4 across ConvNets and Transformers. We can observe that while other methods are either more effective on ConvNets or Transformers, NUPES achieves state-of-the-art results on both use-cases.

representations at the cost of a full retraining burdened by extra operations. In order to offer more trade-offs in terms practical usage, gradient-based post training quantization (GPTQ) [28], [34] was introduced and consists in learning the quantized weight values on a small calibration set. In practice, it is usually limited to the optimization of the rounding operation (rounding up or down).

As opposed to most quantization methods [28], [35], [45], [50] which, for the sake of practicality, map floating point values to an evenly spread, discrete space, non-uniform quantization achieves a tighter fit to the target distribution by using a non-uniform spread quantized target space. However such methods [2], [33] require custom implementations that significantly shift away from uniform quantization. In our previous work, PowerQuant [46], we proposed a novel non-uniform quantization technique which both massively improved the performance of data-free quantization and tackled the requirement of the aforementioned methods for custom operations. As we wanted to map multiplications to multiplications, we searched for the best possible quantization operator that preserves the mathematical operations among automorphisms of  $(\mathbb{R}^*_+, \times)$ . In practice, we showed that it boiled down to the optimization of the exponent parameter of a power function with respect to the error introduced by quantization.

In this work, we propose NUPES, a novel post-training non-uniform quantization to address the limitations of power quantization and study its performance on large language models. First, we adapt PowerQuant to the GPTQ framework [34]. While other GPTQ methods optimize a continuous value  $\epsilon \in [0;1]$  in the quantized space as a way to learn the rounding operation, this cannot be applied to PowerQuant. The challenge arises from the disparity in ranges, for values close to zero, a shift of 1 in the quantized space is negligible in the full precision space, while a change of 1 for larger values leads to a substantial change in the predictive function. To circumvent this limitation, we draw inspiration from quantization aware training in order to design a novel, robust way to learn  $\epsilon \in \mathbb{Z}$ . This new method, dubbed NUPES, enables us to reach new levels of compression while maintaining the accuracy of the original method as shown on Figure 1. While PowerQuant already outperformed GPTQ methods on transformers, NUPES further improves it and extends this ability to convolutional neural networks. Second, we propose to alleviate a limitation of PowerQuant: the search for the power exponent. In the original method, we proposed to optimize a single value for the whole network based on the weights. In NUPES, we propose to learn the exponent parameter per-layer through stochastic gradient descent [38] during the GPTQ process which results in more flexibility and paves the way towards the integration of PowerQuant in a full quantization aware training. Third, we demonstrate the particular efficiency of PowerQuant regarding transformers quantization and outliers handling. As transformers grow in size, they become more challenging to quantize due to the emergence of outliers [13]. These values stretch the distribution range, which leads to a significant part of the uniform target space being wasted. Consequently, we provide an extensive study on the ability of PowerQuant to efficiently address this pitfall on large transformers and large language models (LLMs).

# 2 RELATED WORK

#### 2.1 Quantization

In this section, we describe the current state-of-the-art in artificial neural network quantization. As our goal is both memory footprint and latency reduction, we will omit approaches that are designed for weights storage (on disk not on RAM) only [4], [19], [52].

#### 2.2 Non-Uniform Quantization

In general, mapping a non-uniform continuous distribution to a discrete evenly spread space linearly is unlikely to achieve the best usage of the target quantized space. To alleviate this limitation, non-uniform quantization has been studied [2], [23], [25]. Among these techniques, code-base approaches [2], [25] usually come at the price of complex implementations at runtime. The remaining methods alter the quantization operator [33], [52]. In particular, Zhang et al. [49] proposed a logarithm-based quantization mechanism. Hence, the values in the quantized space no longer represent scalar values for a multiplication but rather an exponent for a bit-shift which is applied to the uniformly quantized inputs. Consequently, log-quant methods require a change in the nature of the supported mathematical operations and are bound to a low support until their performance justify investing in new inference instruction sets. In this work, we propose an alternative to these two non-uniform paradigms, namely NUPES, which consists in the search for quantized weights and a quantization operator defined by a power exponent which maps scalar multiplications to scalar multiplications. Hence, by preserving the mathematical operations, NUPES is easier to leverage. We adapt the method for gradient-based optimizations, thus tremendously improving its performance.

#### 2.3 Gradient-based Post-Training Quantization

The surge of large language models and the struggle to deploy them efficiently has sparked a novel interest for posttraining quantization. For instance, a quantization aware training [50] on a small model such as ResNet 50 [21] takes 7 days on 8 gpus A100. In this context, Nagel et al. [34] pioneered with the so-called AdaRound method, that consists in two steps. First, quantizing the weights and activations in a naive fashion [27] with a rounding step for the activations and a flooring step for the weights. Second, using a calibration set (subset from the training set) in order to learn the rounding  $\epsilon \in [0,1]$  using stochastic gradient descent. This method is performed layer per layer and uses as ground truth the intermediate features of the original, full-precision, model. Since its publication, several works [28], [31], [43] aimed at improving the accuracy of the quantized model in the low bit setup. The most noticeable one, BrecQ [28], groups layers during the optimization step based on the architecture. For instance, all the layers in a residual block [21] or a transformer block [42] are optimized at once, thus reducing the duration of the process while improving the final accuracy. However, non-uniform quantization is not compatible with GPTQ methods in their current form. NUPES solves this problem and achieves state-of-theart accuracy on most commonly used architectures by a)

generalizing the rounding search and b) optimizing over the power exponent, leading to superior performance. In particular, LLMs and outliers.

#### 2.4 Quantization of Large Language Models

The rise of large language models has brought its own share of challenges in terms of quantization. In particular, the presence of outliers among weight and activations [13], has proven to lead to significant accuracy loss when performing previously introduced state-of-the-art quantization schemes such as DFQ [35] or SQuant [8]. This phenomenon is illustrated in Figure 7 where an outlier is defined as the number of standard deviations from the mean absolute weight value. We observe that LLMs have outliers that are over 17 standard deviations away from the mean (more than the number of values that can represented by an int4) while ResNet architectures are bounded by 8 standard deviations. Consequently, such neurons will see most of their values quantized to zero almost as if they were quantized in ternary values. Furthermore, due to the size of the models, even efficient quantization methods such as AdaRound [34] fail to efficiently scale and introduce a expensive processing time, taking a few days to quantize a mid-sized LLM. Most recent works [14], [17], that tackle weight quantization of LLMs, all leverage a new quantization granularity, namely group-wise quantization, introduced in nuQmm [37]. In our experiments, we demonstrate that power quantization in general enables state-of-the-art performance on the challenging LLMs.

#### **3** METHODOLOGY

Let's consider F, a trained neural network defined by its layers  $(f_l)_{l \in \{1,...,L\}}$  of real valued weight tensors  $(W_l)_{l \in \{1,...,L\}}$ . Formally, a quantization operator Q is a transformation that maps all the elements  $x \in \mathbb{R}$  of any tensor X to a quantized interval  $[-2^{b-1}; 2^{b-1}-1] \cap \mathbb{Z}$ . Hence, the computation of Q involves a rounding operation that we note  $\lfloor \cdot \rfloor$ . Furthermore, in order to cover the entire quantized space, the quantization process Q, almost systematically, involves a scaling step. Consequently, we define the baseline operator Q as

$$Q(x) = \left\lfloor \frac{x}{s(X)} \right\rceil \quad \text{with } s(X) = \frac{\max_{x \in X} \{|x|\}}{2^{b-1} - 1} \qquad (1)$$

The Q operator comes with two limitations. First, by definition any quantization operator introduces an information loss as  $Q^{-1}(Q(X)) = s(X) \times Q(X) \neq X$ . Worse, given that in practice X will follow a non-uniform distribution, the use of a linear scaling transformation is likely to be suboptimal. Intuitively, most values in X will be closer to zero than the edge of their support in  $\mathbb{R}$  while Q gives as much precision to every piece of that support. This phenomenon is illustrated in Fig 2 (a). Second, by definition of the scaling term s, the quantization process is very sensitive to outliers in X. Any such outlier would either be clipped to fit the quantized space or stretch the support out, leading to many non-zero values being quantized to zero as illustrated in Fig 2 (b). In our previous work, we introduced PowerQuant [46], a novel quantization operator that tackles both of these issues at once.

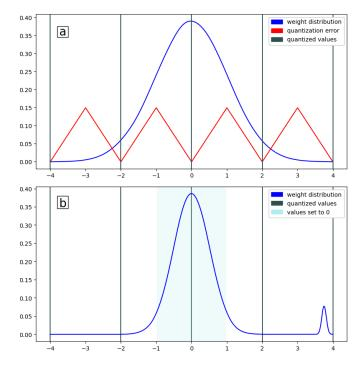


Fig. 2. Illustration of the two pitfalls of naive quantization. First (a), the quantization error is uniformly distributed regardless of the prior weight distribution (Gaussian). In short, extreme values will have the same quantization error as redundant values despite their much rarer occurrences. Second (b), outliers stretch the distribution out and lead to zero quantization of most of the weight values.

#### 3.1 PowerQuant

We generalize the definition of a quantization operator Q from equation 1 through transformations t of the tensor X to quantize as

$$Q(x) = \left\lfloor \frac{t(x)}{s(t(X))} \right\rceil \quad \text{with } t : \mathbb{R} \to \mathbb{R}.$$
 (2)

In practice *t* can be learned [28], [34] or based on some heuristic [8]. In PowerQuant, we define *t* such that for any pair (x, y) of positive real values we get  $t(x) \times t(y) = t(x \times y)$ . The set of such functions is the set of automorphisms of  $(\mathbb{R}^*_+, \times)$ . This set corresponds to the set of power functions  $t : x \mapsto x^a$  for  $a \in \mathbb{R}$  (see Appendix A). Consequently, the set  $\mathcal{Q}$  of power operators is defined as

$$\mathcal{Q} = \left\{ Q_a : X \mapsto \left\lfloor \frac{\operatorname{sign}(X) \times |X|^a}{s(\operatorname{sign}(X) \times |X|^a)} \right\rceil \, \middle| a \in \mathbb{R} \right\}.$$
(3)

In other words, for a given power value a, the transformation t in equation 2 is  $t : x \mapsto \operatorname{sign}(x) \times |x|^a$  where the  $\operatorname{sign}(\cdot)$  function generalizes the automorphisms of  $\mathbb{R}^*_+$  to  $\mathbb{R}$ . In prior work, we proposed to search, in a data-free manner, for the quantization operator in Q that minimizes the quantization reconstruction error. Formally, this boiled down to solving the following minimization problem:

$$\min_{a \in \mathbb{R}} \left\{ \sum_{l=1}^{L} \left\| W_l - Q^{-1} \left( Q \left( W_l \right) \right) \right\|_2 \right\}.$$
(4)

This problem is locally convex around its unique global solution (we recall the demonstration in Appendix B). Based on these properties, Equation 4 can be solved using the

Nelder-Mead method [36]. Empirically, we observed that this problem was better solved using a single parameter shared for all layers and based only on the weight values. Furthermore, a = 0.5 enabled near optimal performance in terms of accuracy while requiring the implementation of simpler power functions (square and square roots). Thus leading to a more straightforward integration at inference.

Intuitively, a value of a = 1 corresponds to the naive uniform quantization as defined in equation 1. While using a value of a < 1 puts more emphasis (and precision) to scalar values with a small magnitude. Such values of a result in a strong similarity with floating representations and logbased quantization (see Fig 3). In short, such representations are known for their strong ability to better fit to empirical distributions of weights and activations. For instance, the new floating format introduced in QLoRa [14] converges to a more rigid version of PowerQuant. While QLoRa is optimal for Gaussian distributions, weight and activations do not strictly follow such prior. PowerQuant offers an empirically more accurate solution which we attribute to its greater flexibility (optimization of a) and smoother step size changes.

Nonetheless, PowerQuant has several limitations. First, weight values in power operators cannot be straightforwardly optimized in a GPTQ fashion. Intuitively, GPTQ methods only learn to round up or down which corresponds to the same constraint for all values in the quantized space. However, in non-uniform quantization, all values in the quantized space have significantly different impact in the full-precision space. This discrepancy leads to incoherent optimization and a degradation of the performance. To solve this issue, we propose a novel approach to GPTQ methods for non-uniform quantization. Second, the optimization of a is shared across the network (one value for the model and not one value per-layer) and is limited to the weight values and does not account for the activations. Furthermore, the optimization of a, in its current form, has to be performed post-training. In the following sections, we describe how the proposed NUPES method addresses these two limitations.

#### 3.2 Gradient Based Optimization of the Weight

GPTQ was introduced by Nagel *et al.* [34] as a layer-wise self-distillation framework (rather than a full model optimization at once). For a given layer l, we assume that every upstream layer has already been optimized. We note  $X_{\rm fp}$  and  $X_{\rm q}$  the intermediate input features of layer l from the full precision and quantized models respectively. Then the goal is to learn the rounding operation by minimizing

$$\min_{\epsilon} \left\| f_l(X_{\rm fp}, W_l) - f_l\left(X_q, \left\lfloor \frac{W_l}{s(W_l)} \right\rfloor + \sigma(\epsilon)\right) \right\|_2^2.$$
(5)

Intuitively, as  $W_l$  is rounded down  $\lfloor \cdot \rfloor$ , we learn through stochastic gradient descent a real valued parameter  $\epsilon$  initialized such that  $s(W_l)\left(\left\lfloor \frac{W_l}{s(W_l)}\right\rfloor + \sigma(\epsilon)\right) = W_l$ . At the end of the optimization process,  $\epsilon$  defines whether we round  $W_l$  up or down. In order to bound the influence of  $\epsilon$  to [0;1], GPTQ methods apply a variant of sigmoid, called the rectified sigmoid:

$$\sigma: \epsilon \mapsto \operatorname{clip}\left(\frac{1}{1+e^{-\epsilon}} \times 1.2 - 0.1, 0, 1\right).$$
(6)

During the optimisation process over the calibration set (usually consisting in  $\approx 1k$  examples), a regularization term is added, which forces  $\sigma(\epsilon)$  to converge to either zero or one. Consequently, the minimization loss  $\mathcal{L}$  is

$$\mathcal{L} = \left\| f_l(X_{\rm fp}, W_l) - f_l\left(X_q, \left\lfloor \frac{W_l}{s(W_l)} \right\rfloor + \sigma(\epsilon)\right) \right\|_2^2 + \lambda \times \left(1 - (2 \times \sigma(\epsilon) - 1)^{\beta}\right)$$
(7)

where  $\lambda$  and  $\beta$  are two hyper-parameters with their respective schedulers: the lambda parameter defines whether the rounding term of the loss is used or not, in practice, it is set to zero for the first 20% of the optimization of each layer and then set to 0.01. The parameter  $\beta$  defines the steepness of the rounding loss (the larger  $\beta$  the steeper the rounding). The schedule of  $\beta$  has a great influence on the performance and will be discussed in the experiments. As a result, one needs to store in memory both  $\epsilon$  and  $\left| \frac{W_l}{s(W_l)} \right|$ and compute the two loss terms. This slows down the optimization process and hinders its scalability especially on larger models. Furthermore, as illustrated in Figure 3, PowerQuant quantized space has a very small step size for values near 0 which implies that optimizing  $\epsilon$  can only lead to marginal corrections. On the other hand, for larger values, a change in the rounding operation may lead to tremendous changes and thus introduce instability in the optimization process. In order to circumvent all of these limitations at once, we propose to leverage the differentiable soft quantization activation [18]

$$\operatorname{dsq}(\epsilon) = \frac{\tanh\left(\beta \times \left(\epsilon - \frac{1}{2} - \lfloor\epsilon\rfloor\right)\right)}{2\operatorname{tanh}\left(\frac{\beta}{2}\right)} + \lfloor\epsilon\rfloor + \frac{1}{2} \qquad (8)$$

where  $\beta$  is the hyper-parameter replacing  $\beta$  in equation 7 and eliminating the need for  $\lambda$ . Fig 4 illustrates the influence of steepness parameter  $\beta$  on the dsq function. Consequently, our new, simplified objective and loss function become

$$\begin{cases} \min_{\epsilon} \left\| f_l(X_{\rm fp}, W_l) - f_l\left(X_q, \operatorname{dsq}(\epsilon)\right) \right\|_2^2 \\ \mathcal{L} = \left\| f_l(X_{\rm fp}, W_l) - f_l\left(X_q, \operatorname{dsq}(\epsilon)\right) \right\|_2^2 \end{cases}$$
(9)

and is optimized from the initial value  $\epsilon = \frac{W_l}{s(W_l)}$  which learns the new quantized values of  $W_l$  as a single tensor, thus enabling values to be shifted by more than 1 (we no longer only learn to round up or down). Consequently, we can learn larger modifications of values near 0 and compensate for modifications of larger values. Furthermore, as we only use  $\epsilon$  and no longer need the floored weight values, NUPES only requires half the memory footprint (for the model) and only computes one loss term. The memory footprint reduction is particularly important for transformer architectures, for which weight representations are typically more memory-consuming than activations. Thus, NUPES addresses the first limitation of PowerQuant: learning the weight values in a GPTQ fashion. Furthermore, it also allows to learn the power exponent parameter a alongside the weight values.

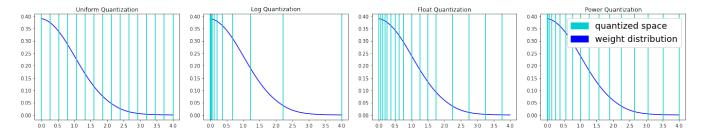


Fig. 3. Illustration of the quantization in 4 bits of the positive part of a Gaussian distribution in uniform, logarithm, floating point and power quantization (from left to right). This highlights the balance between precision for very low bit values and larger values that is achieved with PowerQuant *versus* other quantization formats.

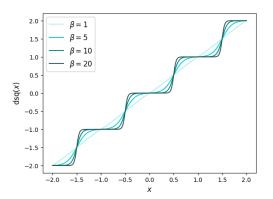


Fig. 4. Illustration of the graph of the dsq transformation for different values of the steepness hyperparameter  $\beta$ .

# 3.3 Gradient Based Optimization of the Power Exponent

Learning the power exponent a through stochastic gradient descent requires the computation of the derivative

$$\frac{\partial X^a}{\partial a} = X^a log(X). \tag{10}$$

This, however, raises a number of challenges. First, by definition of the power quantization operator (eq 3), this derivative appears in both the numerator and the input of the scaling function s. However, s shall not be optimized through stochastic gradient descent as it can be analytically derived from the ranges of the tensor X. Consequently, we only compute the derivative for the numerator and derive the new scaling value (update scale) with the updated value of a, thus addressing this first issue. Second, the current formulation of the gradient is not numerically stable in practice, as near zero values in X lead to infinite gradients due to the log function. This can be solved by clipping the values of X (**num. stability**) while computing gradients. Third, for a given layer, we compute the update of the parameter a from two transformations: the quantization of the weights (which depends on the batch size) and the quantization of the inputs. Consequently, a simple addition of these two update terms would lead to an unbalance and a strong dependency on the batch size. We alleviate this issue by averaging the gradients contributions (balanced grads), from the weight and input quantization, independently before their combination.

Algorithm 1 summarizes these adaptations of the optimization process that are necessary to learn a during

• • • •	
<b>Require:</b> a layer $f_l$ with weights $V$ $X \in \mathbb{R}^{B \times N}$	$W_l \in \mathbb{R}^{N \times M}$ and inputs
$scale_x \leftarrow s(sign(X) \times  X ^a)$ $scale_w \leftarrow s(sign(W_l) \times  W_l ^a)$	<ul> <li>▶ update scale (no ∇)</li> <li>▶ update scale (no ∇)</li> </ul>
Forward Pass $X \leftarrow \left\lfloor \frac{\operatorname{sign}(X) \times  X ^{a}}{\operatorname{scale}_{x}} \right\rfloor$ $W_{l} \leftarrow \left\lfloor \frac{\operatorname{sign}(W_{l}) \times  W_{l} ^{a}}{\operatorname{scale}_{w}} \right\rfloor$ $Y \leftarrow f_{l}(X, W_{l})$	
<b>Backward Pass</b> $X_{\text{clipped}} \leftarrow \text{clip}( X , 10^{-6}, \infty)$	▶ num stability
$ \begin{array}{l} W_{\text{clipped}} \leftarrow \text{clip}( W , 10^{-6}, \infty) \\ \nabla_{\text{from inputs}} \leftarrow \frac{X_{\text{clipped}}^{a} log(X_{\text{clipped}})}{B \times N} \\ \nabla_{\text{from weights}} \leftarrow \frac{W_{\text{clipped}}^{a} log(W_{\text{clipped}})}{N \times M} \end{array} $	▶ num stability
$\nabla_a \leftarrow \nabla_{\text{from inputs}} + \nabla_{\text{from weights}}$	<ul> <li>balanced grads</li> </ul>

Algorithm 1 Learn the exponent parameter a

any training process from GPTQ [34] to QAT [52]. As a result, NUPES solves all the aforementioned shortcomings of GPTQ methods applied to PowerQuant, a claim that we experimentally validate further below.

#### 4 EXPERIMENTS

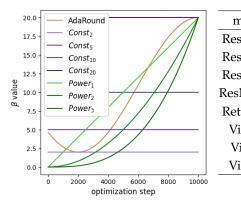
In this section, we evaluate NUPES on three main aspects:

- the necessity to address the aforementioned shortcomings related to the optimization of the power exponent and quantized weight values,
- the accuracy improvement from NUPES over the data-free PowerQuant and other GPTQ methods such as AdaRound [34] or BrecQ [28],
- the interest of power quantization methods to tackle LLMs weight quantization without the use of unpractical mix of floating point and integer representation (contrary to e.g. QLoRa [14] or OPTQ [17]).

#### 4.1 Implementation and Datasets

We conducted our evaluations on a wide range of ConvNets and Transformer networks. Regarding ConvNets, we considered the ResNet [21] family, MobileNet v2 [40], EfficientNet B0 [41] for image classification on ImageNet [12]

TABLE 2 Fig. 5. Graph plots of the  $\beta$  schedulers with Evaluation of the different  $\beta$  schedulers for W4/A4 quantization. We also provide the performance of respect to the number of optimization steps. the PowerQuant method as a reference (ref)



model	AdaRound	Const <sub>2</sub>	$Const_5$	$Const_{10}$	$Const_{20}$	$Power_1$	Power <sub>2</sub>	Power <sub>3</sub>	ref
ResNet 18	17.366	19.840	41.534	54.500	64.528	14.600	24.640	29.134	56.386
ResNet 34	26.934	38.940	57.022	59.402	68.236	31.708	31.648	31.150	62.904
ResNet 50	6.254	14.578	28.496	56.320	68.758	8.276	14.034	8.408	62.142
ResNet 101	4.842	9.980	42.656	53.328	71.736	22.622	25.346	23.054	64.562
RetinaNet	23.118	21.472	20.692	23.652	32.692	19.486	18.814	19.392	3.618
ViT b16	55.454	58.258	59.004	59.004	79.578	59.026	53.180	57.788	74.134
ViT l16	11.144	23.624	33.318	32.750	34.544	14.072	23.070	6.842	33.310
ViT h14	53.219	32.362	70.878	84.796	87.190	36.490	36.436	36.364	85.906

TABLE 1 Evaluation, in W4/A8, of PowerQuant with AdaRound in a naïve combination.

	ResNet 50	RetinaNet	ViT
PowerQuant	74.892	21.562	80.354
AdaRound	75.322	27.258	79.590
PowerQ + AdaR	72.384	20.346	77.214

and RetinaNet [30] with a ResNet backbone for dense predictions (object detection) on COCO [29]. Regarding Transformer architectures, we considered the ViT [15] family for image classification on ImageNet and OPT models [48] for LLM evaluation on a wide set of common sense reasoning tasks [3], [6], [7], [32], [39], [47]. We also included results on the more recent Dolly v2 network [11].

In our experiments, the baseline performance of these models come from TensorFlow [1] implementations for image classification, and from torchvision [16] for object detection. The LLMs implementation and weight values were downloaded from HuggingFace [24]. When reporting accuracy, we use the commonly adopted notation W4/A8 for a 4 bits quantization of the weights and 8 bits for the activations. In all our experiments, we follow the standard format [34], [35] and use W8/A8 representations for the first and last layers of convolutional neural networks.

NUPES as well as other quantization methods were implemented in both Torch and TensorFlow for experiments and run on a single A100 Nvidia GPU. We use our own implementations for SQuant, DFQ and PowerQuant while we report performance of other methods based upon SQuant paper [8]. In all our experiments with gradient descent optimization, we share the same set of hyper-parameter values. We use the Adam optimizer [26] with base parameters, a batch-size of 32, for 10k steps over 1024 data samples from the training set and no learning scheduler. The scheduler choice for  $\beta$  from equation 8, is discussed in section 4.2.1.

In the next section, we conduct an ablation study to highlight the impact of each component in NUPES.

#### 4.2 Ablation study

#### 4.2.1 GPTQ Loss Scheduler

In Table 1, we report results obtained using a naïve combination of PowerQuant and AdaRound. This motivates the need for the adaptations introduced in Section 3.2: indeed, on top of the memory footprint reduction, we show that the integration of PowerQuant within AdaRound is not straightforward. Intuitively, this comes from the nonuniform quantized distribution with creates unbalance between weight values. This is solved by NUPES with allows for more flexibility on the values of  $\epsilon$ .

We control this flexibility through the steepness of the soft rounding function from equation 8, we defined several schedulers for the  $\beta$  parameter. Our first candidate was introduced in AdaRound [34] to also control the steepness of the soft rounding they proposed which has been successfully leveraged in many subsequent works [28], [31], [43]. For the other candidates, we considered naive schedulers that have also been applied to, general training, learning rate scheduling. Formally, our schedulers are

$$\begin{cases} \text{AdaRound}(s) = 20 + \frac{-18}{2} \left( 1 + \cos\left(\frac{s}{S}\pi\right) \right) \\ \text{Const}_c(s) = c \\ \text{Power}_c(s) = 20 \left(\frac{s}{S}\right)^c \end{cases}$$
(11)

In Figure 5, we illustrate the evolution of each candidate scheduler with respect to the optimization step s out of S. The original GPTQ method [34] and the subsequent counterparts have been using a sophisticated scheduler for  $\beta$ . The intuition behind the value of  $\beta$  is the cost for any value  $v = n + \epsilon$ , with  $n \in \mathbb{N}$  and  $\epsilon \in [0, 1]$ , to learn a final value  $v^* = n - 1$  or  $v^* = n + 2$ . The smaller  $\beta$ , the easier it gets to drift outside of the [0; 1] interval.

In Table 2, we compare these schedulers on several architectures and tasks. We observe that the constant strategy with c = 20 systemically outperforms the other candidates as well as the PowerQuant baseline (ref column). This highlights that although it is important to allow the weights to shift by more than a single quantization step, this phenomenon should be constrained to a few occurrences. From now on, the NUPES method will always use the

 TABLE 3

 Comparison to state-of-the-art GPTQ techniques. We report the W4/A4 quantized accuracies across convolutional neural networks and transformers. The first set of quantization methods are data-free while the second and third sets leverage a calibration set.

method	ResNet 18	ResNet 34	ResNet 50	MobileNet v2	EfficientNet B0	RetinaNet	ViT b16	ViT h14
full-precision	69.674	73.230	76.150	72.074	77.618	37.294	80.978	88.434
DFQ [35] ICCV 2019	29.602	40.698	28.548	0.232	0.112	0.256	3.354	0.176
SQuant [8] ICLR 2022	48.126	49.100	52.042	0.398	0.104	0.191	3.280	0.100
SPIQ [45] WACV 2023	50.257	52.517	52.752	0.572	3.623	0.382	4.007	0.514
PowerQuant [46] ICLR 2023	56.386	62.904	62.142	0.348	3.618	2.241	74.134	85.906
AdaRound [34] ICML 2020	60.258	65.174	61.656	8.840	0.102	21.392	29.906	23.070
BrecQ [28] ICLR 2021	28.650	40.050	63.782	38.230	0.110	18.922	22.228	25.686
QDrop [43] ICLR 2022	63.448	64.176	65.766	40.984	0.100	20.812	-	-
PDQuant [31] CVPR 2023	63.471	64.148	66.440	41.464	0.100	21.562	-	-
NUPES (learn a)	57.524	62.378	62.468	5.902	15.241	22.424	74.552	86.600
NUPES (learn $W$ )	64.528	68.236	68.758	42.239	18.132	32.692	79.578	87.190
NUPES (learn $W \& a$ )	65.876	69.954	70.684	42.386	45.902	33.078	80.100	87.204

constant scheduler with  $\beta = 20$ . The resulting optimization process requires less memory footprint, as we only store the weights and not the  $\epsilon$  tensor. This is crucial, especially for transformer architectures where the weight values represent most of the memory footprint.

As a result, we can optimize one of the decisive factors of the performance of a power quantized model: the quantized weight values. In the next section, we evaluate the ability of NUPES to also optimize the remaining decisive factor: exponent parameter.

#### 4.2.2 Power Exponent Optimization Backward Pass

In Table 4, we evaluate the impact of the proposed learning process (sec 3.3) for the exponent parameter. We consider the challenging int4 quantization configuration (W4/A4) and initialize the power values at 0.5. First, we can observe that, in the absence of numerical stability safety nets, the learning processes never completes (hence the "-" accuracy). More precisely, we observe that the learning crashes after 4 optimization steps on average due to the computation of the logarithm of some zero values. Second, regardless on the architecture (transformer/convnet) and task (classification/detection), balancing the contributions of the inputs and weights as well as separating the update of the scales from the stochastic gradient descent process systematically improve the final accuracy. Furthermore, our results on RetinaNet show that the most important step is the isolation of the scales update. This can be explained by two facts: first, the choice of the scaling factor can be analytically computed. Second, the scaling factor is set to reduce the error introduced by the rounding and clipping processes, however theses two steps are not considered during gradient descent. In conclusion, the learning process of the exponent parameter is non-trivial and can lead to significant improvements to the accuracy of the quantized model, provided it is done correctly. For example, on RetinaNet, the PowerQuant method only achieves a 2.241 MAP, while NUPES improves this score by 1006% (see Table 3).

In Figure 6, we display the learned power exponent values with respect to the layer's depth. Although the result seems chaotic, we can still draw several conclusions. First, we observe that the first layer tends to require higher

TABLE 4
Evaluation of the impact of learning the exponent (and not the weights)
in W4/A4 quantization. We provide the full-precision original
performance (accuracy or MAP) of the pre-trained model.

model	num. stability	balanced grads	update scale	Accuracy
	×	×	×	-
ResNet50	1	×	×	46,552
(76.15)	1	1	×	58.950
(70.10)	1	×	1	61.997
	$\checkmark$	$\checkmark$	1	62.468
	×	×	×	-
	1	×	×	4.084
RetinaNet (37.294)	1	1	×	4.128
(37.294)	1	×	1	19.838
	1	1	1	22.424
	×	×	×	-
V:T <b>b</b> 16	1	×	×	39.282
ViT b16 (78.05)	1	1	×	62.142
(70.00)	1	×	1	73,794
	$\checkmark$	$\checkmark$	$\checkmark$	74.552

exponent values, this suggests that they are characterized by less peaky distributions. This behavior, can also be attributed to the larger bit-width (8 bits) for ResNet and RetinaNet. Second, we observe that all layers fall in the range  $a_l \in [0.213; 0.774]$  which is in adequacy with the great performance of the value 0.5 that we leveraged in PowerQuant [46]. This result is consistent regardless of the initial value of *a*. Third, the most important conclusion, we solved the problem we faced in our initial method: we can learn distinct power exponent values per layer and improve the final accuracy.

In summary, we demonstrated the strong added value from each components of NUPES over the already strong PowerQuant baseline. In the following section, we show how PowerQuant and NUPES compare to other data-free and PTQ methods respectively.

## 4.3 Main result: Comparison to other GPTQ methods

Among state-of-the-art data-free quantization techniques, PowerQuant stands out as the most effective technique. In TABLE 5 Evaluation on data-free quantization methods on large language models W4/A16 quantization for common sense reasoning tasks.

model	method	OpenBookQA	ARC-E	ARC-C	WinoGrande	HellaSwag	PIQA	BoolQ	Average
	full-precision	27.600	61.742	34.044	59.274	49.861	73.885	58.315	52.103
Dolly v2 3B	DFQ [35] ICCV 2019	26.000	55.808	27.730	57.616	43.567	71.273	53.456	47.921 (-4.182)
Dony V2 3D	SQuant [8] ICLR 2022	26.200	55.934	28.328	57.301	43.587	71.491	53.700	48.077 (-4.026)
	PowerQuant [46] ICLR 2023	27.200	61.880	33.253	58.950	48.560	73.905	57.609	<b>51.622</b> (-0.481)
	full-precision	30.600	64.141	37.713	61.010	52.778	74.755	64.862	55.123
Dolly v2 7B	DFQ [35] ICCV 2019	23.600	53.956	33.020	54.775	44.633	69.260	64.801	49.149 (-5.973)
Dony V27D	SQuant [8] ICLR 2022	24.200	54.167	33.106	54.854	44.573	69.260	64.801	49.280 (-5.842)
	PowerQuant [46] ICLR 2023	30.400	62.386	35.214	60.537	52.542	74.776	65.034	<b>54.413</b> (-0.710)
	full-precision	27.000	61.953	33.020	65.746	52.390	76.714	64.954	54.540
OPT 13B	DFQ [35] ICCV 2019	25.400	59.975	29.836	63.062	49.044	75.734	49.786	50.405 (-4.135)
011150	SQuant [8] ICLR 2022	25.547	60.145	29.911	63.097	49.032	75.734	49.786	50.465 (-4.075)
	PowerQuant [46] ICLR 2023	27.000	61.816	32.741	64.088	51.115	76.354	67.217	<b>54.333</b> (-0.207)
	full-precision	30.600	64.941	34.471	68.272	54.272	77.911	70.061	57.218
OPT 30B	DFQ [35] ICCV 2019	27.400	56.860	30.119	63.931	50.119	75.680	67.339	53.064 (-4.154)
011300	SQuant [8] ICLR 2022	27.400	57.077	30.231	63.967	50.140	75.676	67.339	53.119 (-4.099)
	PowerQuant [46] ICLR 2023	30.500	63.552	34.276	67.930	53.625	78.183	69.966	<b>56.862</b> (-0.356)

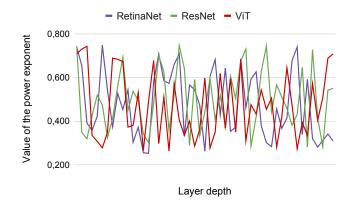


Fig. 6. Plot of the learned power exponent values for several architectures in W4/A4.

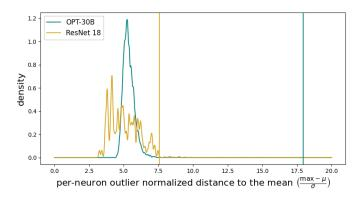


Fig. 7. Distribution of outlier weight values defined by their distance to the mean value in terms of standard deviations for a ResNet 18 and OPT model. This highlights the specific challenge introduced by LLMs in terms of quantization ranges.

this study, we removed the comparison to methods that require data generation such as GDFQ [44], because such methods fail to scale to both very large models and are not suited for models that do not use batch normalization layers [20]. For these reasons, we focused on fully data-free techniques that are effective at all model sizes.

In Table 3, we report our extensive study of post-training W4/A4 quantization techniques on convolutional neural networks (ResNets, MobileNets and EfficientNets) as well as transformers from ViT b16 (86M parameters) to ViT h14 (600M parameters). In this extreme compression regime, we observe the limits of previous state-of-the art methods SQuant [8] and SPIQ [45]. This is not the case for PowerQuant which already achieves strong results on ResNets and transformers and, as such, offers a very strong baseline for the proposed NUPES method.

The proposed evaluation is particularly challenging as compared to results shared in SQuant [8] or PowerQuant [46] as we use symmetric quantization with no zero points. Still, PowerQuant achieves results on par with post-training methods such as AdaRound on ResNet architectures and even outperforms AdaRound on vision transformer quantization. Interestingly, our empirical study shows that extensions of AdaRound, such as BrecQ [28], QDrop [43] and PD-Quant [31] offer strong improvements on MobileNet architectures but are less effective on other architectures. This can be attributed to two factors: first, we applied the same training procedure as in AdaRound [34] with 10K optimization steps (contrary to the 20K used in QDrop and PD-Quant). Second, their initialization corresponds to the DFQ baseline, which suffers from huge accuracy drops in W4/A4 and thus limits the ability of such methods to match NUPES, especially on vision transformers or at low bitwidth formats.

The proposed NUPES method significantly and consistently outperforms state-of-the-art methods on all the benchmarked models and tasks in W4/A4 quantization. In particular, we observe that the largest contribution comes from the optimization of the weight values as the second last row is also the second best performance on each architecture. We also emphasize that the improvements over AdaRound introduced in other post-training techniques TABLE 6 Evaluation of the proposed method with group-wise quantization on LLMs in W3/A16 and grouping of size 128. We report the average score on common sense reasoning tasks like in Table 5.

LLM	DFQ	OPTQ	PowerQ	PowerQ + Group-Wise
OPT 13B	35.210	52.643	46.448	54.472
OPT 30B	32.184	51.132	47.758	56.377

[28], [31], [43] could also be adapted to NUPES for further accuracy improvements.

As our results suggest, NUPES shows its highest scores on the transformer architecture. This can be, in part, attributed to the performance of the baseline PowerQuant method which is well suited for the weight and activation distributions learned by such architectures. In the following section, we study the empirical ability of PowerQuant to quantize the largest transformers *i.e.* large language models. In our evaluation, we propose two discussions: first, PowerQuant without in its current form, second, PowerQuant in combination with group-wise quantization.

#### 4.4 Quantization at all Sizes: handling outliers

In Table 5, we report our results for several large language models on common sense reasoning tasks. We do not use group-wise quantization as it leads to incompatibility with activation quantization due to the constraint of dimensionality as explained in SPIQ [45]. In other words, while we can demonstrate that group-wise quantization can lead to higher compression rate for the weights, such methods are bound to never quantize the activations. Consequently, we first highlight the fact that, to the best of our knowledge, PowerQuant bares the most promising results for the future of LLM inference. In fact, our results suggest that it preserves the performance of the full-precision model with up to 1 point drop using 4 bits quantization without any specific techniques to address the presence of outliers. This can be explained by the ability to stretch out the quantization step of larger values as illustrated in Figure 3 (sec 3.1).

In Table 6, we report the the influence of group-wise quantization [37] on post-training quantization for LLMs (and add DFQ as a reference). While some methods, like OPTQ [17], leverage re-ordering and grouping with success in terms of accuracy, we foresee that this will lead to future bottlenecks. Nonetheless, these methods can be combined with PowerQuant in a straightforward manner and immediately offer significant accuracy improvements for 3 bits quantization. We observe that PowerQuant with group-wise quantization unlocks near full-precsion performance (less than one percent drop) using only 3 bits. As a result, an OPT model with 13 billion parameters can be loaded on a device with only 5GB of memory rather than 26GB initially.

## 5 CONCLUSION

In this work, we proposed a novel, non-uniform, posttraining quantization technique. This method is based on the search for the best quantization operator among transformations that map multiplications to multiplications that we introduced in PowerQuant, a data-free quantization

method. Because such transformations are power functions, the search for the best operator consists in the optimization of the power exponent. However, PowerQuant suffered from two limitations that we addressed in NUPES. First, we observed that PowerOuant could not be naively combined with gradient-based post-training quantization schemes such as AdaRound which are known for their strong results. NUPES alleviates this limitation by introducing differentiable soft quantization. Second, the optimization of the power exponent was initially derived from the weight values only and was not compatible with stochastic gradient descent. In NUPES, we solved this problem, enabling perlayer adaptation of PowerQuant and thus unlocking even higher accuracies. On top of significantly improving the performance of PowerQuant, NUPES also diminishes the memory footprint and computational requirements of GPTQ methods by using a single weight tensor and a single loss term instead of two. As a result, our empirical benchmark on ConvNets and transformers highlight that NUPES vastly outperforms other post-training compression techniques. In particular, on transformers, PowerQuant alone already shows remarkable result, in particular, at handling outliers. Consequently, we evaluated it on large language models. Our empirical results show that this non-uniform quantization scheme unlocks 4 bits and 3 bits weight encoding without damaging the accuracy nor requiring re-ordering and grouping which are incompatible with activation quantization.



Edouard YVINEC received his master's degree from Ecole Normale Superieure Paris-Saclay in 2020 and is currently a P.h.D. student at ISIR in Sorbonne Université. His research interests include but are not limited to DNN solutions for computer vision tasks, compression and acceleration of such models.



Arnaud DAPOGNY is a computer vision researcher at Datakalab. He graduated from Supélec in 2011, Sorbonne University in 2013, and obtained a PhD at Institute for Intelligent Systems and Robotics (ISIR) in 2016. He worked as a post-doctoral fellow at LIP6. His works concern deep learning for computer vision and its application to automatic facial behavior as well as gesture analysis.



Kevin BAILLY is associate professor with the Institute of Intelligent Systems and Robotics (ISIR) at Sorbonne University and Head of Research of Datakalab. He received the PhD degree in computer science from the Pierre et Marie Curie University in 2010 and was a postdoctoral researcher at Telecom Paris from 2010 to 2011. His research interests are in machine learning and computer vision applied to face processing and behavior analysis.

#### REFERENCES

- [1] Martín Abadi et al. TensorFlow: Large-scale machine learning on heterogeneous systems, 2015. Software available from tensorflow.org.
- [2] Ron Banner, Yury Nahshan, and Daniel Soudry. Post training 4bit quantization of convolutional networks for rapid-deployment. NeurIPS, pages 7950-7958, 2019.
- Yonatan Bisk, Rowan Zellers, Jianfeng Gao, Yejin Choi, et al. Piqa: [3] Reasoning about physical commonsense in natural language. In AAAI, volume 34, pages 7432–7439, 2020. Wenlin Chen, James Wilson, et al. Compressing neural networks
- [4] with the hashing trick. *ICML*, pages 2285–2294, 2015. Yu Cheng, Duo Wang, et al. A survey of model compres-
- [5] sion and acceleration for deep neural networks. arXiv preprint arXiv:1710.09282, 2017.
- Christopher Clark, Kenton Lee, Ming-Wei Chang, Tom Kwiatkowski, Michael Collins, and Kristina Toutanova. Boolq: Exploring the surprising difficulty of natural yes/no questions. arXiv preprint arXiv:1905.10044, 2019.
- Peter Clark, Isaac Cowhey, Oren Etzioni, Tushar Khot, Ashish Sab-[7] harwal, Carissa Schoenick, and Oyvind Tafjord. Think you have solved question answering? try arc, the ai2 reasoning challenge. arXiv preprint arXiv:1803.05457, 2018.
- Guo Cong, Qiu Yuxian, Leng Jingwen, Gao Xiaotian, Zhang Chen, [8] Liu Yunxin, Yang Fan, Zhu Yuhao, and Guo Minyi. Squant: Onthe-fly data-free quantization via diagonal hessian approximation. ICLR, 2022.
- [9] Matthieu Courbariaux, Yoshua Bengio, and Jean-Pierre David. Binaryconnect: Training deep neural networks with binary weights during propagations. *NeurIPS*, pages 3123–3131, 2015. [10] Matthieu Courbariaux, Itay Hubara, et al. Binarized neural net-
- works: Training deep neural networks with weights and activations constrained to+1 or-1. *NeurIPS*, 2016. [11] Data-Bricks. Databricks' dolly-v2, an instruction-following large
- language model trained on the databricks machine learning platform. huggingface reference (https://huggingface.co/databricks), 2023.
- [12] J. Deng, W. Dong, et al. ImageNet: A Large-Scale Hierarchical Image Database. CVPR, 2009.
- [13] Tim Dettmers, Mike Lewis, Younes Belkada, and Luke Zettlemoyer. Llm. int8 (): 8-bit matrix multiplication for transformers t scale. arXiv preprint arXiv:2208.07339, 2022.
- [14] Tim Dettmers, Artidoro Pagnoni, Ari Holtzman, and Luke Zettlemoyer. Qlora: Efficient finetuning of quantized llms. arXiv preprint arXiv:2305.14314, 2023.
- [15] Alexey Dosovitskiy et al. An image is worth 16x16 words: Transformers for image recognition at scale. ICLR, 2021.
- torchvision: Models, Datasets and Transfor-[16] Daniel Falbel. mations for Images, 2023. https://torchvision.mlverse.org, https://github.com/mlverse/torchvision.
- [17] Elias Frantar, Saleh Ashkboos, Torsten Hoefler, and Dan Alistarh. Optq: Accurate quantization for generative pre-trained transformers. In ICLR, 2023.
- [18] Ruihao Gong et al. Differentiable soft quantization: Bridging fullprecision and low-bit neural networks. In ICCV, pages 4852-4861, 2019.
- [19] Yunchao Gong, Liu Liu, Ming Yang, and Lubomir Bourdev. Compressing deep convolutional networks using vector quantization. arXiv preprint arXiv:1412.6115, 2014. [20] Ali Hatamizadeh, Hongxu Yin, Holger R Roth, Wenqi Li, Jan
- Kautz, Daguang Xu, and Pavlo Molchanov. Gradvit: Gradient inversion of vision transformers. In Proceedings of the IEEE/CVF Conference on Computer Vision and Pattern Recognition, pages 10021-10030, 2022
- [21] Kaiming He, Xiangyu Zhang, et al. Deep residual learning for image recognition. CVPR, pages 770-778, 2016.
- Horst Herrlich. Axiom of choice, volume 1876. Springer, 2006. Itay Hubara, Matthieu Courbariaux, Daniel Soudry, Ran El-Yaniv, and Yoshua Bengio. Binarized neural networks. NeurIPS, 29, 2016.
- [24] HuggingFace. The opt model was proposed in open pre-trained transformer language models by meta ai. https://huggingface. co/docs/transformers/model\_doc/opt.
- [25] Yongkweon Jeon, Baeseong Park, Se Jung Kwon, Byeongwook Kim, Jeongin Yun, and Dongsoo Lee. Biqgemm: matrix multiplication with lookup table for binary-coding-based quantized dnns. SC20: International Conference for High Performance Computing, Networking, Storage and Analysis, pages 1–14, 2020. [26] Diederik P Kingma and Jimmy Ba. Adam: A method for stochastic
- optimization. arXiv preprint arXiv:1412.6980, 2014.

- [27] Raghuraman Krishnamoorthi. Quantizing deep convolutional networks for efficient inference: A whitepaper. arXiv preprint arXiv:1806.08342, 2018.
- [28] Yuhang Li, Ruihao Gong, Xu Tan, Yang Yang, Peng Hu, Qi Zhang, Fengwei Yu, Wei Wang, and Shi Gu. Brecq: Pushing the limit of post-training quantization by block reconstruction. ICLR, 2021.
- [29] Tsung-Yi Lin et al. Microsoft COCO: common objects in context. CoRR, abs/1405.0312, 2014
- [30] Tsung-Yi Lin, Priya Goyal, Ross Girshick, Kaiming He, and Piotr Dollár. Focal loss for dense object detection. In ICCV, pages 2980-2988, 2017
- [31] Jiawei Liu, Lin Niu, Zhihang Yuan, Dawei Yang, Xinggang Wang, and Wenyu Liu. Pd-quant: Post-training quantization based on prediction difference metric. In CVPR, pages 24427-24437, 2023.
- [32] Todor Mihaylov, Peter Clark, Tushar Khot, and Ashish Sabharwal. Can a suit of armor conduct electricity? a new dataset for open
- book question answering. *arXiv preprint arXiv:1809.02789*, 2018. [33] Daisuke Miyashita, Edward H Lee, and Boris Murmann. Convolutional neural networks using logarithmic data representation. arXiv preprint arXiv:1603.01025, 2016.
- Markus Nagel, Rana Ali Amjad, Mart Van Baalen, Christos Louizos, and Tijmen Blankevoort. Up or down? adaptive rounding [34] for post-training quantization. In ICML, pages 7197-7206. PMLR, 2020.
- [35] Markus Nagel, Mart van Baalen, et al. Data-free quantization through weight equalization and bias correction. ICCV, pages 1325–1334, 2019.
- [36] John A Nelder and Roger Mead. A simplex method for function minimization. The computer journal, 7(4):308-313, 1965.
- [37] Gunho Park, Baeseong Park, Se Jung Kwon, Byeongwook Kim, Youngjoo Lee, and Dongsoo Lee. nuqmm: Quantized matmul for efficient inference of large-scale generative language models. arXiv preprint arXiv:2206.09557, 2022
- Sebastian Ruder. An overview of gradient descent optimization [38] algorithms. arXiv preprint arXiv:1609.04747, 2016.
- [39] Keisuke Sakaguchi, Ronan Le Bras, Chandra Bhagavatula, and Yejin Choi. Winogrande: An adversarial winograd schema challenge at scale. *Communications of the ACM*, 64(9):99–106, 2021. [40] Mark Sandler, Andrew Howard, et al. Mobilenetv2: Inverted
- residuals and linear bottlenecks. CVPR, pages 4510-4520, 2018.
- [41] Mingxing Tan and Quoc V Le. Efficientnet: Rethinking model scaling for convolutional neural networks. ICML, pages 6105-6114, 2019.
- [42] Ashish Vaswani, Noam Shazeer, Niki Parmar, Jakob Uszkoreit, Llion Jones, Aidan N Gomez, Lukasz Kaiser, and Illia Polosukhin. Attention is all you need. NeurIPS, 2017.
- [43] Xiuying Wei, Ruihao Gong, Yuhang Li, Xianglong Liu, and Fengwei Yu. Qdrop: randomly dropping quantization for extremely low-bit post-training quantization. IČLR, 2022. Shoukai Xu, Haokun Li, Bohan Zhuang, Jing Liu, Jiezhang Cao,
- [44]Chuangrun Liang, and Mingkui Tan. Generative low-bitwidth
- data free quantization. *ECCV*, pages 1–17, 2020. [45] Edouard Yvinec, Arnaud Dapogny, Matthieu Cord, and Kevin Bailly. Spiq: Data-free per-channel static input quantization. arXiv preprint arXiv:2203.14642, 2022.
- [46] Edouard Yvinec, Arnaud Dapogny, Matthieu Cord, and Kevin Bailly. Powerquant: Automorphism search for non-uniform quantization. In ICLR, 2023
- [47] Rowan Zellers et al. Hellaswag: Can a machine really finish your sentence? arXiv preprint arXiv:1905.07830, 2019.
- Susan Zhang, Stephen Roller, Naman Goyal, Mikel Artetxe, Moya Chen, Shuohui Chen, Christopher Dewan, Mona Diab, Xian Li, Xi Victoria Lin, et al. Opt: Open pre-trained transformer language models. arXiv preprint arXiv:2205.01068, 2022.
- [49] Sai Qian Zhang, Bradley McDanel, HT Kung, and Xin Dong. Training for multi-resolution inference using reusable quantization terms. In *ICASP*, pages 845–860, 2021. [50] Yichi Zhang, Zhiru Zhang, and Lukasz Lew. Pokebnn: A binary
- pursuit of lightweight accuracy. In CVPR, pages 12475-12485, 2022
- [51] Ritchie Zhao, Yuwei Hu, Jordan Dotzel, Chris De Sa, and Zhiru Zhang. Improving neural network quantization without retraining using outlier channel splitting. *ICML*, pages 7543–7552, 2019. Aojun Zhou, Anbang Yao, Yiwen Guo, Lin Xu, and Yurong Chen.
- [52] Incremental network quantization: Towards lossless cnns with low-precision weights. ICLR, 2017.

# APPENDIX A

DISCUSSION AROUND THE SET OF AUTOMORPHISMS OF  $(\mathbb{R}^*_{+},\times)$ 

In this section, we provide a simple proof on the definition of the set of Automorphisms of  $(\mathbb{R}^*_+, \times)$ .

**Lemma 1.** The set of continuous automorphisms of  $(R_+^*, \times)$  is defined by the set of power functions  $\mathcal{Q} = \{Q : x \mapsto x^a | a \in \mathbb{R}\}.$ 

*Proof.* We have that  $\forall x \in \mathbb{R}_+, Q(x) \times Q(0) = Q(0)$  and  $\forall x \in \mathbb{R}_+, Q(x) \times Q(1) = Q(x)$  which induces that Q is either the constant 1 or Q(0) = 0 and Q(1) = 1. Because Q is an automorphism we can eliminate the first option. Now, we will demonstrate that Q is necessarily a power function. Let n be an integer, then

$$Q(x^{n}) = Q(x) \times Q(x^{n-1}) = Q(x)^{2} \times Q(x^{n-2}) = \dots = Q(x)^{n}$$
(12)

Similarly, for fractions, we get  $Q(x^{\frac{1}{n}}) \times \cdots \times Q(x^{\frac{1}{n}}) = Q(x) \Leftrightarrow Q(x^{\frac{1}{n}}) = Q(x)^{\frac{1}{n}}$ . Assuming Q is continuous, we deduce that for any rational  $a \in \mathbb{R}$ , we have

$$Q(x^a) = Q(x)^a \tag{13}$$

In order to verify that the solution is limited to power functions, we use a *reductio ad absurdum*. Assume Q is not a power function. Therefore, there exists  $(x, y) \in \mathbb{R}^2_+$  and  $a \in \mathbb{R}$  such that  $Q(x) \neq x^a$  and  $Q(y) = y^a$ . By definition of the logarithm, there exists b such that  $x^b = y$ . We get the following contradiction, from (13),

$$\begin{cases} Q(x^{b^{a}}) = Q(y^{a}) = y^{a} \\ Q(x^{b^{a}}) = Q(x^{a^{b}}) = Q(x^{a})^{b} \neq \left(x^{a^{b}} = y^{a}\right) \end{cases}$$
(14)

Consequently, the suited functions Q are limited to power functions *i.e.*  $Q = \{Q : x \mapsto x^a | a \in \mathbb{R}\}.$ 

The definition of the other automorphisms of  $(\mathbb{R}^*_+, \times)$  requires the axiom of choice [22]. Such automorphisms are not applicable in our case as we work on a finite subset of  $\mathbb{R}$  defined by floating values.

# APPENDIX B CONVEXITY AND UNIQUENESS

# **B.1 Local Convexity**

We provide the main steps of the proof, from PowerQuant [46], of the local convexity of the minimization problem from equation 4.

Lemma 2. The minimization problem defined as

$$\arg\min_{a} \left\{ \left\| x - Q_{a}^{-1}\left(Q_{a}(x)\right) \right\|_{p} \right\}$$
(15)

is locally convex around any solution  $a^*$ .

*Proof.* We recall that  $\frac{\partial x^a}{\partial a} = x^a \log(x)$ . The function  $||x - Q_a^{-1}(Q_a(x))||$  is differentiable. We assume x positive without loss of generality and note  $y = \max |x|$ , then

$$\frac{\partial Q_a^{-1}\left(Q_a(x)\right)}{\partial a} = \frac{\partial \left| \left\lfloor (2^{b-1}-1)\frac{x^a}{y^a} \right\rfloor \frac{y^a}{2^{b-1}-1} \right|^{\frac{1}{a}}}{\partial a}.$$
 (16)

with  $B = 2^{b-1} - 1$ . By using the standard differentiation rules, we get,

$$\frac{\partial Q_a^{-1}\left(Q_a(x)\right)}{\partial a} = -a^2 y \left(\frac{\left\lfloor B\left(\frac{x}{y}\right)^a\right\rfloor}{B}\right)^{\frac{1}{a}} \log\left(\frac{\left\lfloor B\left(\frac{x}{y}\right)^a\right\rfloor}{B}\right).$$
(17)

Now we can compute the second derivative of  $Q_a^{-1}(Q_a(x))$ , and get

$$\begin{cases} T_1 &= \frac{1-p}{p^2} \frac{|x_i - Q_a^{-1}(Q_a(x_i))|^{\frac{1}{p}}}{(x_i - Q_a^{-1}(Q_a(x_i)))^2} \left(\frac{\partial Q_a^{-1}(Q_a(x))}{\partial a}\right)^2 \\ T_2 &= \frac{(x_i - Q_a^{-1}(Q_a(x_i))|x_i - Q_a^{-1}(Q_a(x_i))|^{\frac{1}{p} - 2}}{p} \\ T_3 &= \frac{\partial^2 Q_a^{-1}(Q_a(x))}{\partial a^2} \\ \frac{\partial^2 |x - Q_a^{-1}(Q_a(x))|}{\partial a^2} &= T_1 + T_2 \times T_3 \end{cases}$$
(18)

We know that  $T_1 > 0$  and  $T_3 > 0$ , consequently, and  $T_2$  is continuous in a. At  $a^*$  the terms with  $|x_i - Q_a^{-1}(Q_a(x_i))|$  are negligible in comparison with  $\frac{\partial^2 Q_a^{-1}(Q_a(x))}{\partial a^2}$  and  $\left(\frac{\partial Q_a^{-1}(Q_a(x))}{\partial a}\right)^2$ . Consequently, there exists an open set around  $a^*$  where  $T_1 > |T_2|T_3$ , and  $\frac{\partial^2 |x_i - Q_a^{-1}(Q_a(x_i))|}{\partial a^2} > 0$ . This concludes the proof.  $\Box$ 

#### B.2 Uniqueness of the Solution

In this section we provide a summary of the proof on the uniqueness of the solution of the minimization of the quantization reconstruction error from PowerQuant [46].

**Lemma 3.** The minimization problem over  $x \in \mathbb{R}^N$  defined as

$$\arg\min_{a} \left\{ \left\| x - Q_{a}^{-1}\left(Q_{a}(x)\right) \right\|_{p} \right\}$$
(19)

has almost surely a unique global minimum  $a^*$ .

*Proof.* We assume that x cannot be exactly quantized, *i.e.*  $\min_a \left\{ \left\| x - Q_a^{-1} \left( Q_a(x) \right) \right\|_p \right\} > 0$  which is true almost everywhere. We use a *reductio ad absurdum* and assume that there exist two optimal solutions  $a_1$  and  $a_2$  to the optimization problem. We expand the expression  $\left\| x - Q_a^{-1} \left( Q_a(x) \right) \right\|_p$  and note the rounding term  $R_a$ , we get

$$\left\|x - Q_a^{-1}\left(Q_a(x)\right)\right\|_p = \left\|x - \left|R_a \frac{\max|x|^a}{2^{b-1} - 1}\right|^{\frac{1}{a}} \operatorname{sign}(x)\right\|_p.$$
(20)

- Assume  $R_{a_1} = R_{a_2} = R$ , the minimization problem is convex and has a unique solution, thus  $a_1 = a_2$ .
- Assume  $R_{a_1} \neq R_{a_2}$ , we note  $D(R_a)$  the set of values a such that the rounding function outputs the same value. Then there exists a value  $a^* = ta_1 + (1 t)a_2$  with  $t \in [0; 1]$  such that  $a^*$  has a strictly lower quantization error than  $a_1$  and  $a_2$  which is absurd