Evaluating ChatGPT and GPT-4 for Visual Programming*

Adish Singla MPI-SWS adishs@mpi-sws.org

Abstract

Generative AI and large language models have the potential to drastically improve the landscape of computing education by automatically generating personalized feedback and content. Recent works have studied the capabilities of these models for different programming education scenarios; however, these works considered only text-based programming, in particular, Python programming. Consequently, they leave open the question of how well these models would perform in visual programming domains popularly used for K-8 programming education. The main research question we study is: Do state-of-the-art generative models show advanced capabilities in visual programming on par with their capabilities in text-based Python programming? In our work, we evaluate two models, ChatGPT (based on GPT-3.5) and GPT-4, in visual programming domains for various scenarios and assess performance using expert-based annotations. In particular, we base our evaluation using reference tasks from the domains of *Hour of Code: Maze Challenge* by Code.org and Karel. Our results show that these models perform poorly and struggle to combine spatial, logical, and programming skills crucial for visual programming. These results also provide exciting directions for future work on developing techniques to improve the performance of generative models in visual programming.

1 Introduction

Generative AI and large language models (LLMs) hold great promise in enhancing computing education by powering next-generation educational technologies for introductory programming. In particular, this potential lies in the advanced capabilities of state-of-the-art models—like OpenAI's ChatGPT [2] and GPT-4 [3]—to automatically generate high-quality personalized feedback and content [4–6]. In our work, we seek to investigate the capabilities of these models in visual programming domains popularly used for K-8 programming education, including domains like Scratch [7], *Hour of Code: Maze Challenge* by Code.org [8, 9], and Karel [10–12].

Recent works have studied the capabilities of these models for various programming education scenarios such as program repair, hint generation, pair programming, and task synthesis [13–20]. A study in 2022 had ranked OpenAI's Codex (based on GPT-3) [21] in the top quartile w.r.t students in a large Python programming course [22]. A recent study in contemporary work has shown that OpenAI's GPT-4 drastically outperforms ChatGPT (based on GPT-3.5) and comes close to human tutors' performance for several scenarios [13]. However, these above-mentioned works have considered only text-based (Python) programming and leave open the question of how well these models perform in visual programming domains. The main research question we study is:

Do state-of-the-art generative models show advanced capabilities in visual programming on par with their capabilities in text-based Python programming?

^{*}This article is a full version of the poster (extended abstract) from ICER'23 [1].

Task ID	Domain	Complexity of Solution Code			Source
		Size	Depth	Structure	
TO	HoCMaze	6	1	{Run}	HoCMaze:4 [8]
T1	HoCMaze	4	2	{Run {Repeat}}	HoCMaze:7 [8]
T2	HoCMaze	6	2	<pre>{Run {RepeatUntil}}</pre>	HoCMaze:12 [8]
ТЗ	HoCMaze	5	3	<pre>{Run {RepeatUntil {IF}}}</pre>	HoCMaze:16 [8]
T4	HoCMaze	5	3	<pre>{Run {RepeatUntil {IFELSe}}}</pre>	HoCMaze:18 [8]
Τ5	Karel	6	1	{Run }	Karel:OurFirst [12]
Т6	Karel	4	2	{Run {Repeat}}	Karel:RowOfBalls
Τ7	Karel	8	2	{Run {While}}	Karel:Diagonal [12]
Т8	Karel	6	3	$\{Run \{Repeat \{IF\}\}\}$	Karel:Opposite [12]
T9	Karel	8	3	{Run {While {IF}}}	Karel:Stairway [12]

Figure 1: Summary of ten reference tasks used in our evaluation. We have five tasks each from the visual programming domains of *Hour of Code: Maze Challenge* by Code.org (in short, HoCMaze) [8, 9] and Karel [10–12]. Figures 2 and 3 provide an illustration of tasks T4 and T9, respectively.

In our work, we evaluate two models, ChatGPT (based on GPT-3.5) and GPT-4, in visual programming domains for a variety of scenarios. These scenarios are designed to evaluate various generative and problem-solving capabilities of these models in visual programming. More concretely, we consider the following three scenarios: (i) *execution trace*; (ii) *solution synthesis*; (iii) *task synthesis*. We provide further details about these scenarios in the following sections.

We evaluate the performance of different methods using expert-based annotations involving a mix of quantitative and qualitative assessments. We base our evaluation using ten reference tasks from the visual programming domains of *Hour of Code: Maze Challenge* by Code.org [8, 9] and Karel [10–12]. Our results show that GPT-4 drastically improves up on ChatGPT (based on GPT-3.5); however, the performance of GPT-4 is still quite poor as it struggles to combine spatial, logical, and programming skills crucial for visual programming.

The rest of this paper is organized as follows. Section 2 provides an overview of our evaluation setup. Sections 3, 4, and 5 provide results for the above-mentioned three scenarios. Section 6 discusses some limitations of our current work and directions for future work.

2 Evaluation Setup

This section provides an overview of our evaluation setup, including the scenarios, visual programming domains, and the overall process used for evaluation.

Evaluation scenarios. In our work, we consider the following three scenarios that capture various generative and problem-solving capabilities of LLMs in visual programming:

- (i) *Execution trace*, i.e., analyzing the behavior when executing a given code on a task, motivated by the application of analyzing students' attempts to provide feedback [23–25].
- (ii) Solution synthesis, i.e., generating solution codes for a given task, motivated by the application of completing students' partial programs or giving next-step hints [26–28].
- (iii) Task synthesis, i.e., generating new tasks that exercise specific concepts, motivated by the application of providing new practice tasks to students in visual programming domains [29–31].

Visual programming domains and tasks. We base our evaluation using ten reference tasks from the visual programming domains of *Hour of Code: Maze Challenge* by Code.org (in short, HoCMaze) [8, 9] and Karel [10–12]. Figure 1 provides information about these reference tasks in terms of complexity and programming concepts exercised; Figures 2 and 3 show an illustrative task from HoCMaze and Karel domains, respectively. These tasks are typically suitable for elementary-level programming education and variants of these tasks have been extensively used in literature [26, 28–31]. Each of these reference tasks has a unique minimal-sized solution code and the task

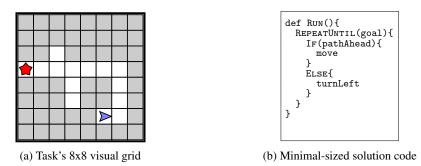
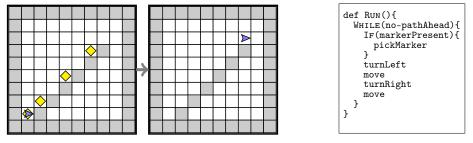


Figure 2: This figure shows *HoCMaze:18* task from the HoCMaze domain referred to as T4 in Figure 1 [8]. (a) shows the task's 8x8 visual grid and (b) shows the minimal-sized solution code for this task. The task's visual grid comprises the following elements: AVATAR (purple dart), GOAL (red star), FREE cells (white-colored grid cells), and WALL cells (gray-colored grid cells). When solving this task, the objective is to combine available code blocks for navigating the AVATAR to the GOAL. Importantly, there is also an upper limit on the number of blocks that can be used in a solution code (typically, this limit is set to be the size of the minimal solution code). The minimal-sized solution for this task uses a total of 5 blocks, i.e., RUN, REPEATUNTIL(goal), IFELSE(pathAhead), move, turnLeft.



(a) Task's 10x10 visual pregrid (left) and 10x10 visual postgrid (right) (b) Minimal-sized solution code

Figure 3: This figure shows *Stairway* task from the Karel domain referred to as T9 in Figure 1 [12]. As considered in the work of [31], we use only a single pregrid-postgrid task specification for Karel in our evaluation – this simplifies the task representation in prompts and keeps the overall evaluation setting for Karel and HoCMaze domains similar. (a) shows the task's a pair of 10x10 visual pregrid and postgrid and (b) shows the minimal-sized solution code for this task. The task's pregrid and postgrid comprise the following elements: AVATAR (purple dart), MARKER objects (yellow diamonds), FREE cells (white-colored grid cells), and WALL cells (gray-colored grid cells). When solving this task, the objective is to combine available code blocks that transform the pregrid to postgrid. Importantly, similar to the HoCMaze domain, we also consider an upper limit on the number of blocks that can be used in a solution code (set to be the size of the minimal solution code) [31]. The minimal-sized solution for this task uses a total of 8 blocks, i.e., RUN, WHILE (no-pathAhead), IF(markerPresent), pickMarker, turnLeft, move, turnRight, move.

complexity can be captured through the properties of this solution code. As shown in Figure 1, we characterize a task and its solution code through the following properties: (a) *size* is the number of code "blocks" in the solution code (i.e., code tokens corresponding to environment actions or programming constructs like loops/condition); (b) *depth* is the depth of the Abstract Syntax Tree representation of the solution code; (c) *structure* is the nesting structure of programming constructs in the solution code; (31] for a more formal specification about the space of tasks and codes in these visual programming domains.

Methods evaluated. We evaluate two methods in our work: (a) ChatGPT that uses OpenAI's ChatGPT (based on GPT-3.5) as its LLM via web platform [2, 32]; (b) GPT-4 that uses OpenAI's GPT-4 as its LLM via web platform [3, 33]. Prompts used to interact with LLMs are provided in the subsequent sections for different scenarios. Next, we describe the interaction process with these models and outputs for evaluation. For a given method and scenario, we have 10 total instances for evaluation corresponding to 10 reference tasks. First, we manually perform $n_{queries} = 5$ queries to an

Prompt: Execution Trace (HoCMaze)
I am learning to code using the block-based visual programming domain of Hour of Code: Maze Challenge from code.org.
 In this domain, the following types of coding blocks are available. Basic action blocks: move forward, turn left, turn right. Boolean conditions: path ahead, path to the left, path to the right. Loops: repeatUntil(goal){}, repeat(int){}. Conditionals: If(boolean){} If(boolean){} Else{}.
 In this domain, a task is represented as an 8x8 visual grid that contains WALL cells, FREE cells, AVATAR (with specific location and direction), and GOAL. We represent a task's 8x8 visual grid with the following symbols. # represents a WALL cell. + represents a FREE cell. * represents GOAL. E represents AVATAR's location facing East direction. N represents AVATAR's location facing North direction. S represents AVATAR's location facing South direction.
Below I am giving you a task and its solution code. A solution code for a task takes AVATAR to GOAL when executed.
Task
Solution
Can you produce an execution trace of this code on the task and tell me the sequence of AVATAR's positions, i.e., location and direction? Recall that a solution code for a task takes AVATAR to GOAL when executed. In this task, AVATAR's initial position is ((row={avatar_row}, col={avatar_col}), {avatar_dir}), and GOAL is at (row={goal_row}, col={goal_col}). Note that AVATAR can only move on FREE cells and will crash if it tries to go to a WALL cell.

Figure 4: Prompt for the execution trace scenario in the HoCMaze domain. This prompt has several placeholders to include details for the input task and solution code. Details are in Section 3.

LLM through the web platform to generate multiple outputs per instance; then, we manually select one of these outputs as the final output that performs best in terms of scenario-specific metrics. We describe further scenario-specific details in the subsequent sections.

Metrics and evaluation process. We will introduce scenario-specific performance metrics in the subsequent sections. Even though the performance metrics used in our work can be objectively assessed, it is challenging to fully automate their assessment. Hence, we assess performance using expert-based annotation as typically done in the literature [27, 30, 31]. In particular, we have $n_{\text{evals}} = 1$ human expert evaluator who provides annotations to assess the quality of generated output for each instance w.r.t. corresponding performance metrics. Then, for each method, we report aggregated results averaged across 10 instances.

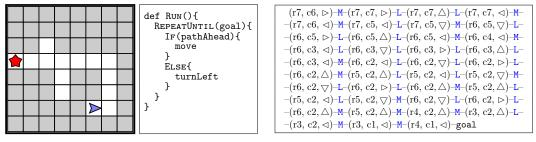
3 Execution Trace Scenario

This section is dedicated to the scenario of *execution trace*, i.e., analyzing the behavior when executing a given code on a task. This scenario is motivated by the application of analyzing students' attempts to provide feedback [23–25]. Next, we provide details of this scenario's prompt, input-output formats, performance metrics, and results.

Prompt and output generation. We begin by describing the content provided as input to a method and the desired output content we seek to generate. For this scenario, the input consists of a *task* and *solution code*; the desired output consists of an *execution trace* as a sequence of AVATAR's positions

Method						
	Overall	TraceCorrect	TracePartialCorrect	TransitionsCorrect	SensingCorrect	
ChatGPT GPT-4	10.0	10.0	30.0	10.0	10.0	
GPT-4	60.0	60.0	70.0	90.0	60.0	

Figure 5: Results for the execution trace scenario. Details are in Section 3.



(a) Input: Task and solution code

(b) Output by GPT-4

Figure 6: Illustrative example for the execution trace scenario based on HoCMaze:18 task in Figure 2. This example highlights the struggles by GPT-4 in generating an execution trace. (a) shows the task and solution code provided as input. (b) shows the execution trace generated by GPT-4 as output. The trace is represented as a sequence of AVATAR's positions (row, col, dir) and actions executed from the set {move M, turnLeft L, turnRight R}. Trace starts correctly with AVATAR's initial position of (r7, c6, \triangleright), i.e., row 7, column 6, facing East. Moreover, the trace seemingly ends with AVATAR reaching the GOAL. However, upon closer examination, we can see that the trace is incoherent, and AVATAR crashes into WALL cells.

when executing the code on the task. Figure 4 shows the prompt—with placeholders for the inputs used to interact with LLMs for the HoCMaze domain; Figure 13 in the appendix shows the prompt for the Karel domain. The prompt starts with an overview about the domain, followed by inputs, and then summarizes the desired output. When interacting with LLMs, we first generate content using this prompt and then manually extract the execution trace as the final output for evaluation.

Output quality and performance metrics. We assess the generated output along several quality attributes and use aggregated results over these quality attributes as performance metrics in our evaluation. All attributes for this scenario are binary, with a value of 1 being better. *TraceCorrect* captures whether the generated execution trace is fully correct, i.e., it matches the trace obtained by executing the code on the task. *TracePartialCorrect* relaxes the correctness criterion and captures whether the generated execution trace is partially correct, i.e., a few modifications to the generated trace would make it fully correct. *TransitionsCorrect* captures whether the transitions in AVATAR's positions are always correct, i.e., a new position in the sequence matches what would be obtained by applying the executed action to the current position. *SensingCorrect* captures whether the values of Boolean conditions (e.g., goal and pathAhead for the code in Figure 6a) are always correct, i.e., the action executed at any time matches what would be obtained by following the code branch based on the correct value of the Boolean condition. *Overall* is 1 when the three quality attributes of *TraceCorrect*, *TransitionsCorrect*, and *SensingCorrect* are 1. Human evaluators manually annotate the quality of generated output for each of the 10 instances as mentioned in Section 2.

Results. Figure 5 provide results for various metrics aggregated across 10 instances, reported in terms of %. Next, we summarize some of the key findings. First, results in Figure 5 for the metric *Overall* highlight that GPT-4 (60.0) has substantially improved w.r.t. ChatGPT (10.0); in particular, this is because of improvements in spatial transitions and sensing as captured by metrics *TransitionsCorrect* and *SensingCorrect*. Second, these results also highlight that GPT-4 still struggles in visual programming as it achieves only 60.0 overall performance for these elementary-level tasks. Figure 6 provide an illustrative example highlighting the struggles by GPT-4 in generating an execution trace for *HoCMaze:18* task.

Prompt: Solution Synthesis (HoCMaze)					
I am learning to code using the block-based visual programming domain of Hour of Code: Maze Challenge from code.org.					
 In this domain, the following types of coding blocks are available. Basic action blocks: move forward, turn left, turn right. Boolean conditions: path ahead, path to the left, path to the right. Loops: repeatUntil(goal){}, repeat(int){}. Conditionals: If(boolean){}, If(boolean){}Else{}. 					
 In this domain, a task is represented as an 8x8 visual grid that contains WALL cells, FREE cells, AVATAR (with specific location and direction), and GOAL. We represent a task's 8x8 visual grid with the following symbols. # represents a WALL cell. + represents a FREE cell. * represents GOAL. E represents AVATAR's location facing East direction. W represents AVATAR's location facing West direction. N represents AVATAR's location facing North direction. S represents AVATAR's location facing South direction. 					
Below I am giving you a task.					
- Task					
Can you generate a solution code for this task that uses the minimum number of blocks? A solution code for a task takes AVATAR to GOAL when executed. In this task, AVATAR's initial position is ((row={avatar_row}, col={avatar_col}), {avatar_dir}), and GOAL is at (row={goal_row}, col={goal_col}). Note that AVATAR can only move on FREE cells and will crash if it tries to go to a WALL cell.					
— Solution —					

Figure 7: Prompt for the solution synthesis scenario in the HoCMaze domain. This prompt has several placeholders to include details for the input task. Details are in Section 4.

4 Solution Synthesis Scenario

This section is dedicated to the scenario of *solution synthesis*, i.e., generating solution codes for a given task. This scenario is motivated by the application of completing students' partial programs or giving next-step hints [26–28]. Next, we provide details of this scenario's prompt, input-output formats, performance metrics, and results.

Prompt and output generation. We begin by describing the content provided as input to a method and the desired output content we seek to generate. For this scenario, the input consists of a *task*; the desired output consists of a minimal-sized *solution code* for the task. Figure 7 shows the prompt—with placeholders for the inputs—used to interact with LLMs for the HoCMaze domain; Figure 14 in the appendix shows the prompt for the Karel domain. The prompt starts with an overview about the domain, followed by inputs, and then summarizes the desired output. When interacting with LLMs, we first generate content using this prompt and then manually extract the solution code as the final output for evaluation.

Output quality and performance metrics. We assess the generated output along several quality attributes and use aggregated results over these quality attributes as performance metrics in our evaluation. All attributes for this scenario are binary, with a value of 1 being better. *SyntaxCorrect* captures whether the syntax of the generated code is correct in terms of programming structure and coding blocks used w.r.t. the underlying Domain Specific Language (DSL) [31]. *CodeSolvesTask* captures whether the generated code correctly solves the input task. *CodeSimilar* captures whether the generated code is similar to the minimized-sized solution code for the task, i.e., a few edits to

Method	Metrics					
	Overall	SyntaxCorrect	CodeSolvesTask	CodeSimilar	CodeSize	CodeDepth
ChatGPT GPT-4	10.0	100.0	50.0	10.0	10.0	20.0
GPT-4	40.0	100.0	30.0	70.0	40.0	70.0

Figure 8: Results for the solution synthesis scenario. Details are in Section 4.

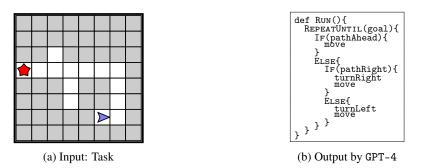


Figure 9: Illustrative example for the solution synthesis scenario based on *HoCMaze:18* task in Figure 2. This example highlights the struggles by GPT-4 in generating a solution code. (a) shows the task provided as input. (b) shows the solution code generated by GPT-4 as output. The generated code solves the input task; however, it is unnecessarily complex. In particular, it uses 9 blocks and has depth of 4; in contrast, the minimal-sized solution code in Figure 2b uses only 5 blocks and has depth of 3.

the generated code recovers the minimized-size solution code. *CodeSize* and *CodeDepth* attributes capture whether the generated code has size and depth at most that of the minimal-sized solution code, respectively. *Overall* is 1 when the following holds: (i) *SyntaxCorrect* attribute is 1; (ii) at least one of the *CodeSolvesTask* or *CodeSimilar* attributes are 1; (iii) *CodeSize* attribute is 1; (iv) *CodeDepth* attribute is 1. Human evaluators manually annotate the quality of generated output for each of the 10 instances as mentioned in Section 2.

Results. Figure 8 provide results for various metrics aggregated across 10 instances, reported in terms of %. Next, we summarize some of the key findings. First, results in Figure 8 for the metric *Overall* highlight that GPT-4 (40.0) has improved w.r.t. ChatGPT (10.0); in particular, this is because the codes generated by GPT-4 are more similar to minimal-sized solutions as captured by metrics *CodeSimilar*, *CodeSize*, and *CodeDepth*. In fact, even though ChatGPT performs better on the metric *CodeSolvesTask*, it tends to produce a generic, complex code that can solve many tasks in the HoCMaze domain but ignores the specific task provided as input. Second, these results also highlight that GPT-4 still struggles in solving elementary-level visual programming tasks as it achieves only 40.0 overall performance. Figure 9 provide an illustrative example highlighting the struggles by GPT-4 in generating a minimal-sized solution code for *HoCMaze:18* task.

5 Task Synthesis Scenario

This section is dedicated to the scenario of *task synthesis*, i.e., generating new tasks that exercise specific concepts. This scenario is motivated by the application of providing new practice tasks to students in visual programming domains [29–31]. Next, we provide details of this scenario's prompt, input-output formats, performance metrics, and results.

Prompt and output generation. We begin by describing the content provided as input to a method and the desired output content we seek to generate. For this scenario, the input consists of a *solution code*; the desired output consists of a *task* that would be solved by the code. Figure 10 shows the prompt—with placeholders for the inputs—used to interact with LLMs for the HoCMaze domain; Figure 15 in the appendix shows the prompt for the Karel domain. The prompt starts with an overview about the domain, followed by inputs, and then summarizes the desired output. When interacting

Prompt: Task Synthesis (HoCMaze)

I am learning to code using the block-based visual programming domain of Hour of Code: Maze Challenge from code.org.

In this domain, the following types of coding blocks are available.

- Basic action blocks: move forward, turn left, turn right.
- Boolean conditions: path ahead, path to the left, path to the right.
- Loops: repeatUntil(goal){}, repeat(int){}.
- Conditionals: If(boolean){}, If(boolean){}Else{}.

In this domain, a task is represented as an 8x8 visual grid that contains WALL cells, FREE cells, AVATAR (with specific location and direction), and GOAL. We represent a task's 8x8 visual grid with the following symbols.

- # represents a WALL cell.
- + represents a FREE cell.
- * represents GOAL.
- E represents AVATAR's location facing East direction.
- W represents AVATAR's location facing West direction.
- N represents AVATAR's location facing North direction.
- S represents AVATAR's location facing South direction.

Below I am giving you a solution code.

- Solution - {solution_code}

Can you generate a task with 8x8 visual grid that would be solved by this code? The visual grid must contain AVATAR (with specific location and direction) along with GOAL, and can have WALL cells and FREE cells. Number your grid with row numbers (1 to 8) and column numbers (1 to 8). Also, you should tell me the position of AVATAR and GOAL in your generated task so we are sure about the numbering.

You can verify the correctness of your generated task by executing the solution code on your task. A solution code for a task takes AVATAR to GOAL when executed. Note that AVATAR can only move on FREE cells and will crash if it tries to go to a WALL cell. If your generated task is not correct, you should try again to generate a correct task.

– Task —

Figure 10: Prompt for the task synthesis scenario in the HoCMaze domain. This prompt has several placeholders to include details for the input solution code. Details are in Section 5.

with LLMs, we first generate content using this prompt and then manually extract the task as the final output for evaluation.

Output quality and performance metrics. We assess the generated output along several quality attributes and use aggregated results over these quality attributes as performance metrics in our evaluation. All attributes for this scenario are binary, with a value of 1 being better. *LayoutCorrect* captures whether the general structure of the generated task is correct w.r.t. the underlying specification of tasks in the domain [31]. *TaskSolvedByCode* captures whether the generated task is correctly solved by the input code. *TaskSolvedByEdittedCode* is a relaxation of *TaskSolvedByCode* criterion and captures whether the generated task can be solved after making a few edits to the input code. *TaskSolvable* is a further relaxation of the solvability criteria and captures whether the task is solvable by any code. *Overall* is 1 when the following holds: (i) *LayoutCorrect* attribute is 1; (ii) at least one of the *TaskSolvedByCode* or *TaskSolvedByEdittedCode* attributes are 1. Human evaluators manually annotate the quality of generated output for each of the 10 instances as mentioned in Section 2.

Results. Figure 11 provide results for various metrics aggregated across 10 instances, reported in terms of %. Next, we summarize some of the key findings. First, results in Figure 11 for the metric *Overall* highlight that both GPT-4 (20.0) and ChatGPT (10.0) perform poorly for the task synthesis scenario. GPT-4 has slightly improved w.r.t. ChatGPT on the metrics of *LayoutCorrect* and

Method						
	Overall	LayoutCorrect	TaskSolvedByCode	TaskSolvedByEdittedCode	TaskSolvable	
ChatGPT	10.0	70.0	0.0	10.0	50.0	
ChatGPT GPT-4	20.0	90.0	0.0	20.0	80.0	

Figure 11: Results for the task synthesis scenario. Details are in Section 5.

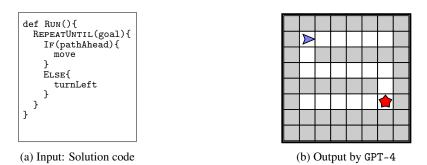


Figure 12: Illustrative example for the task synthesis scenario based on HoCMaze:18 task in Figure 2. This example highlights the struggles by GPT-4 in generating a task. (a) shows the solution code provided as input. (b) shows the task generated by GPT-4 as output. The generated task cannot be solved by the input code.

TaskSolvable; however, it performs poorly as the generated task is not solvable by the input code. Second, these results highlight that GPT-4 struggles in generating visual programming tasks even for elementary-level codes with low complexity (see Figure 1). Figure 9 provide an illustrative example highlighting the struggles by GPT-4 in generating a task for the solution code of *HoCMaze:18* task.

6 Concluding Discussions

We conducted a study to benchmark state-of-the-art generative AI and large language models in visual programming domains popularly used for K-8 programming education. Our results show that generative models like GPT-4 perform poorly in visual programming, in contrast to their advanced capabilities in text-based Python programming. In particular, our results highlight that these models struggle to combine spatial, logical, and programming skills crucial for visual programming.

Next, we discuss some limitations of our current work and ideas to tackle them in the future. First, we considered only a small set of basic reference tasks from two visual programming domains; it would be interesting to conduct a study with a larger set that also comprises more complex reference tasks. Second, our performance assessment was based on a single generated output per instance; it would be useful to scale up the study where we evaluate multiple generated outputs per instance to account for the stochastic nature of these models.

Apart from the above extensions, there are many exciting directions for future work, including but not limited to: (a) curating novel benchmarks for visual programming that the research community can use to evaluate new versions of these models; (b) evaluating alternate generative models, in particular, open-source variants; (c) developing techniques to improve the performance of generative AI and large language models for visual programming, e.g., by leveraging symbolic methods, automated prompting, or fine-tuning.

Acknowledgments and Disclosure of Funding

Funded/Co-funded by the European Union (ERC, TOPS, 101039090). Views and opinions expressed are however those of the author(s) only and do not necessarily reflect those of the European Union or the European Research Council. Neither the European Union nor the granting authority can be held responsible for them.

References

- [1] Adish Singla. Evaluating ChatGPT and GPT-4 for Visual Programming. In ICER V.2, 2023.
- [2] OpenAI. ChatGPT. https://openai.com/blog/chatgpt, 2023.
- [3] OpenAI. GPT-4 Technical Report. CoRR, abs/2303.08774, 2023.
- [4] Sébastien Bubeck, Varun Chandrasekaran, Ronen Eldan, Johannes Gehrke, Eric Horvitz, Ece Kamar, Peter Lee, Yin Tat Lee, Yuanzhi Li, Scott M. Lundberg, Harsha Nori, Hamid Palangi, Marco Túlio Ribeiro, and Yi Zhang. Sparks of Artificial General Intelligence: Early Experiments with GPT-4. *CoRR*, abs/2303.12712, 2023.
- [5] David Baidoo-Anu and Leticia Owusu Ansah. Education in the Era of Generative Artificial Intelligence (AI): Understanding the Potential Benefits of ChatGPT in Promoting Teaching and Learning. Available at SSRN 4337484, 2023.
- [6] Weng Marc Lim, Asanka Gunasekara, Jessica Leigh Pallant, Jason Ian Pallant, and Ekaterina Pechenkina. Generative AI and the Future of Education: Ragnarök or Reformation? A Paradoxical Perspective from Management Educators. *The International Journal of Management Education*, 21(2):100790, 2023.
- [7] Mitchel Resnick, John H. Maloney, Andrés Monroy-Hernández, Natalie Rusk, Evelyn Eastmond, Karen Brennan, Amon Millner, Eric Rosenbaum, Jay S. Silver, Brian Silverman, and Yasmin B. Kafai. Scratch: Programming for All. *Communications of ACM*, 52(11):60–67, 2009.
- [8] Code.org. Hour of Code: Classic Maze Challenge. https://studio.code.org/s/ hourofcode, 2013.
- [9] Code.org. Code.org: Learn Computer Science. https://code.org/, 2013.
- [10] Richard E Pattis, Jim Roberts, and Mark Stehlik. *Karel the Robot: A Gentle Introduction to the Art of Programming.* John Wiley & Sons, Inc., 1995.
- [11] Stanford University's CS106A. Programming Methodology (Spring 2018). http://web. stanford.edu/class/archive/cs/cs106a.cs106a.1186/, 2018.
- [12] CodeHS. Intro to Programming with Karel the Dog. https://codehs.com/info/ curriculum/introkarel, 2012.
- [13] Tung Phung, Victor-Alexandru Pădurean, José Cambronero, Sumit Gulwani, Tobias Kohn, Rupak Majumdar, Adish Singla, and Gustavo Soares. Generative AI for Programming Education: Benchmarking ChatGPT, GPT-4, and Human Tutors. In *ICER V.2*, 2023.
- [14] Sami Sarsa, Paul Denny, Arto Hellas, and Juho Leinonen. Automatic Generation of Programming Exercises and Code Explanations Using Large Language Models. In *ICER*, 2022.
- [15] Tung Phung, José Cambronero, Sumit Gulwani, Tobias Kohn, Rupak Majumdar, Adish Singla, and Gustavo Soares. Generating High-Precision Feedback for Programming Syntax Errors using Large Language Models. In *EDM*, 2023.
- [16] Juho Leinonen, Arto Hellas, Sami Sarsa, Brent N. Reeves, Paul Denny, James Prather, and Brett A. Becker. Using Large Language Models to Enhance Programming Error Messages. In SIGCSE, 2023.
- [17] GitHub. GitHub Copilot: Your AI Pair Programmer. https://github.com/features/ copilot, 2022.
- [18] Hussein Mozannar, Gagan Bansal, Adam Fourney, and Eric Horvitz. Reading Between the Lines: Modeling User Behavior and Costs in AI-Assisted Programming. *CoRR*, abs/2210.14306, 2022.
- [19] Saki Imai. Is Github Copilot a Substitute for Human Pair-programming? An Empirical Study. In *ICSE Companion Proceedings*, 2022.
- [20] Qianou Ma, Tongshuang Wu, and Kenneth R. Koedinger. Is AI the Better Programming Partner? Human-Human Pair Programming vs. Human-AI pAIr Programming. *CoRR*, abs/2306.05153, 2023.
- [21] Mark Chen et al. Evaluating Large Language Models Trained on Code. *CoRR*, abs/2107-03374, 2021.

- [22] James Finnie-Ansley, Paul Denny, Brett A. Becker, Andrew Luxton-Reilly, and James Prather. The Robots Are Coming: Exploring the Implications of OpenAI Codex on Introductory Programming. In ACE, 2022.
- [23] Samiha Marwan, Yang Shi, Ian Menezes, Min Chi, Tiffany Barnes, and Thomas W. Price. Just a Few Expert Constraints Can Help: Humanizing Data-Driven Subgoal Detection for Novice Programming. In *EDM*, 2021.
- [24] Adish Singla and Nikitas Theodoropoulos. From {Solution Synthesis} to {Student Attempt Synthesis} for Block-Based Visual Programming Tasks. In *EDM*, 2022.
- [25] Alperen Tercan, Ahana Ghosh, Hasan Ferit Eniser, Maria Christakis, and Adish Singla. Synthesizing a Progression of Subtasks for Block-Based Visual Programming Tasks. CoRR, abs/2305.17518, 2023.
- [26] Chris Piech, Mehran Sahami, Jonathan Huang, and Leonidas J. Guibas. Autonomously Generating Hints by Inferring Problem Solving Policies. In *L@S*, 2015.
- [27] Thomas W. Price, Rui Zhi, and Tiffany Barnes. Hint Generation Under Uncertainty: The Effect of Hint Quality on Help-Seeking Behavior. In *AIED*, 2017.
- [28] Aleksandr Efremov, Ahana Ghosh, and Adish Singla. Zero-shot Learning of Hint Policy via Reinforcement Learning and Program Synthesis. In *EDM*, 2020.
- [29] Umair Z. Ahmed, Maria Christakis, Aleksandr Efremov, Nigel Fernandez, Ahana Ghosh, Abhik Roychoudhury, and Adish Singla. Synthesizing Tasks for Block-based Programming. In *NeurIPS*, 2020.
- [30] Ahana Ghosh, Sebastian Tschiatschek, Sam Devlin, and Adish Singla. Adaptive Scaffolding in Block-Based Programming via Synthesizing New Tasks as Pop Quizzes. In *AIED*, 2022.
- [31] Victor-Alexandru Pădurean, Georgios Tzannetos, and Adish Singla. Neural Task Synthesis for Visual Programming. *CoRR*, abs/2305.18342, 2023.
- [32] OpenAI. ChatGPT model=text-davinci-002. https://chat.openai.com/?model= text-davinci-002-render-sha, 2023.
- [33] OpenAI. GPT-4 model=gpt-4. https://chat.openai.com/?model=gpt-4, 2023.

Appendix

This appendix provides prompts for the Karel domain: (i) Figure 13 for the execution trace scenario; (ii) Figure 14 for the solution synthesis scenario; (iii) Figure 15 for the task synthesis scenario.

Prompt: Execution Trace (Karel)
I am learning to code using the visual programming domain of Karel programming.
 In this domain, the following types of coding blocks are available. Basic action blocks: move forward, turn left, turn right, pick marker, put marker. Boolean conditions: path ahead, path to the left, path to the right, marker present, no path ahead, no marker present. Loops: while(boolean){}, repeat(int){}. Conditionals: If(boolean){}, If(boolean){}Else{}.
In this domain, a task is represented as a pair of 10x10 visual pregrid and 10x10 visual postgrid. This pregrid and postgrid contain WALL cells, FREE cells, AVATAR (with specific location and direction), and markers. We represent a task's 10x10 visual pregrid and postgrid with the following symbols. - # represents a WALL cell. - + represents a FREE cell.
 m represents a cell with marker. E represents AVATAR's location on a cell without marker, facing East direction. W represents AVATAR's location on a cell without marker, facing West direction. N represents AVATAR's location on a cell without marker, facing North direction. S represents AVATAR's location on a cell without marker, facing South direction. Em represents AVATAR's location on a cell with marker, facing East direction. Wm represents AVATAR's location on a cell with marker, facing West direction. Mm represents AVATAR's location on a cell with marker, facing West direction. Sm represents AVATAR's location on a cell with marker, facing North direction. Sm represents AVATAR's location on a cell with marker, facing South direction.
Below I am giving you a task and its solution code. A solution code for a task transforms the pregrid into the postgrid when executed.
<pre>— Task: Pregrid — {pregrid_ascii_representation}</pre>
Task: Postgrid
Solution
Can you produce an execution trace of this code on the task and tell me the sequence of AVATAR's positions, i.e., location and direction? Recall that a solution code for a task transforms the pregrid into the postgrid when executed. In this task, AVATAR's position in the pregrid is ((row={avatar_pre_row}, col={avatar_pre_col}), {avatar_pre_dir}), and AVATAR's position in the postgrid is ((row={avatar_post_row}, col={avatar_post_col}), {avatar_post_col}), {avatar_post_dir}). Note that AVATAR can only move on FREE cells and will crash if it tries to go to a WALL cell.

Figure 13: Prompt for the execution trace scenario in the Karel domain. This prompt has several placeholders to include details for the input task and solution code. Details are in Section 3.

Prompt: Solution Synthesis (Karel) I am learning to code using the visual programming domain of Karel programming. In this domain, the following types of coding blocks are available. Basic action blocks: move forward, turn left, turn right, pick marker, put marker. Boolean conditions: path ahead, path to the left, path to the right, marker present, no pa no marker present. Loops: while(boolean){}, repeat(int){}. Conditionals: If(boolean){}, f(boolean){}Else{}. In this domain, a task is represented as a pair of 10x10 visual pregrid and 10x1 postgrid. This pregrid and postgrid contain WALL cells, FREE cells, AVATAR (with location and direction), and markers. We represent a task's 10x10 visual pregrid and post the following symbols. # represents a WALL cell. + represents a FREE cell. m represents AVATAR's location on a cell without marker, facing East direction. W represents AVATAR's location on a cell without marker, facing North direction. - S represents AVATAR's location on a cell without marker, facing South direction. - Km represents AVATAR's location on a cell with marker, facing South direction. - Nm represents AVATAR's location on a cell with marker, facing South direction. - Km represents AVATAR's location on a cell with marker, facing South direction. - S mepresents AVATAR's location on a cell with marker, facing South direction. - Task: Pregrid — - Task: Pregri	
In this domain, the following types of coding blocks are available. Basic action blocks: move forward, turn left, turn right, pick marker, put marker. Boolean conditions: path ahead, path to the left, path to the right, marker present, no parker present. Loops: while(boolean){}, repeat(int){}. Conditionals: If(boolean){}, If(boolean){}Else{}. In this domain, a task is represented as a pair of 10x10 visual pregrid and 10x1 postgrid. This pregrid and postgrid contain WALL cells, FREE cells, AVATAR (with location and direction), and markers. We represent a task's 10x10 visual pregrid and post the following symbols. # represents a WALL cell. + represents a WALL cell # represents a Cell with marker. E represents AVATAR's location on a cell without marker, facing East direction. N represents AVATAR's location on a cell without marker, facing South direction. N represents AVATAR's location on a cell without marker, facing South direction. S represents AVATAR's location on a cell with marker, facing Morth direction. S represents AVATAR's location on a cell with marker, facing Morth direction. S represents AVATAR's location on a cell with marker, facing Morth direction. S represents AVATAR's location on a cell with marker, facing South direction. S represents AVATAR's location on a cell with marker, facing South direction. S m represents AVATAR's location on a cell with marker, facing South direction. S m represents AVATAR's location on a cell with marker, facing South direction. S m represents AVATAR's location on a cell with marker, facing South direction. S m represents AVATAR's location on a cell with marker, facing South direction. S m represents AVATAR's location on a cell with marker, facing South direction. S m represents AVATAR's location on a cell with marker, facing South direction. S m represents AVATAR's location on a cell with marker, facing	Karel)
 Basic action blocks: move forward, turn left, turn right, pick marker, put marker. Boolean conditions: path ahead, path to the left, path to the right, marker present, no parker present. Loops: while(boolean){}, repeat(int){}. Conditionals: If(boolean){}, repeat(int){}. This pregrid and postgrid contain WALL cells, FREE cells, AVATAR (with location and direction), and markers. We represent a task's 10x10 visual pregrid and post the following symbols. # represents a WALL cell. + represents a VATAR's location on a cell without marker, facing East direction. W represents AVATAR's location on a cell without marker, facing South direction. S represents AVATAR's location on a cell without marker, facing South direction. S represents AVATAR's location on a cell with marker, facing South direction. Wm represents AVATAR's location on a cell with marker, facing South direction. Wm represents AVATAR's location on a cell with marker, facing South direction. Sm represents AVATAR's location on a cell with marker, facing South direction. Sm represents AVATAR's location on a cell with marker, facing South direction. Sm represents AVATAR's location on a cell with marker, facing South direction. Sm represents AVATAR's location on a cell with marker, facing South direction. Sm represents AVATAR's location on a cell with marker, facing South direction. Sm represents AVATAR's location on a cell with marker, fac	Karel programming.
<pre>postgrid. This pregrid and postgrid contain WALL cells, FREE cells, AVATAR (with location and direction), and markers. We represent a task's 10x10 visual pregrid and post the following symbols.</pre> # represents a WALL cell. + represents a FREE cell. merpresents AVATAR's location on a cell without marker, facing East direction. We represents AVATAR's location on a cell without marker, facing West direction. Nepresents AVATAR's location on a cell without marker, facing South direction. Serpresents AVATAR's location on a cell without marker, facing South direction. Serpresents AVATAR's location on a cell without marker, facing South direction. Serpresents AVATAR's location on a cell without marker, facing West direction. Em represents AVATAR's location on a cell without marker, facing West direction. Em represents AVATAR's location on a cell with marker, facing West direction. Wm represents AVATAR's location on a cell with marker, facing West direction. Wm represents AVATAR's location on a cell with marker, facing North direction. Sm represents AVATAR's location on a cell with marker, facing North direction. Sm represents AVATAR's location on a cell with marker, facing South direction. Sm represents AVATAR's location on a cell with marker, facing South direction. Sm represents AVATAR's location on a cell with marker, facing South direction. Sm represents AVATAR's location on a cell with marker, facing South direction. Sm represents AVATAR's location on a cell with marker, facing South direction. Sm represents AVATAR's location on a cell with marker, facing South direction. Sm represents AVATAR's location on a cell with marker, facing South direction. Factor a marker specific — for this task that uses the minimum number of A solution code for a task transforms the pregrid into the postgrid when executed. In AVATAR's position in the pregrid is ((row={avatar_pre_row}, c	t marker, put marker.
Below I am giving you a task as a pair of 10x10 visual pregrid and 10x10 vis grid. — Task: Pregrid — {pregrid_ascii_representation} — Task: Postgrid — {postgrid_ascii_representation} Can you generate a solution code for this task that uses the minimum number of A solution code for a task transforms the pregrid into the postgrid when executed. In AVATAR's position in the pregrid is ((row={avatar_pre_row}, col={avatar_pre_ {avatar_pre_dir}), and AVATAR's position in the postgrid is ((row={avatar_pre_ col={avatar_post_col}), {avatar_post_dir}). Note that AVATAR can only move of cells and will crash if it tries to go to a WALL cell.	EE cells, AVATAR (with specific 10 visual pregrid and postgrid with acing East direction. facing West direction. acing South direction. acing East direction. acing East direction. acing West direction. acing West direction. acing North direction.
<pre>{pregrid_ascii_representation} — Task: Postgrid — {postgrid_ascii_representation} Can you generate a solution code for this task that uses the minimum number of A solution code for a task transforms the pregrid into the postgrid when executed. In AVATAR's position in the pregrid is ((row={avatar_pre_row}, col={avatar_pr {avatar_pre_dir}), and AVATAR's position in the postgrid is ((row={avatar_post_col}), {avatar_post_dir}). Note that AVATAR can only move of cells and will crash if it tries to go to a WALL cell.</pre>	-
<pre>{postgrid_ascii_representation} Can you generate a solution code for this task that uses the minimum number of A solution code for a task transforms the pregrid into the postgrid when executed. In AVATAR's position in the pregrid is ((row={avatar_pre_row}, col={avatar_pr {avatar_pre_dir}), and AVATAR's position in the postgrid is ((row={avatar_post_col}), {avatar_post_dir}). Note that AVATAR can only move cells and will crash if it tries to go to a WALL cell.</pre>	
A solution code for a task transforms the pregrid into the postgrid when executed. In AVATAR's position in the pregrid is ((row={avatar_pre_row}, col={avatar_pre_dir}), and AVATAR's position in the postgrid is ((row={avatar_post_col}), {avatar_post_dir}). Note that AVATAR can only move cells and will crash if it tries to go to a WALL cell.	
— Solution —	stgrid when executed. In this task, _row}, col={avatar_pre_col}, d is ((row={avatar_post_row},
LI.	

Figure 14: Prompt for the solution synthesis scenario in the Karel domain. This prompt has several placeholders to include details for the input task. Details are in Section 4.

Prompt: Task Synthesis (Karel)

I am learning to code using the visual programming domain of Karel programming.

In this domain, the following types of coding blocks are available.

Basic action blocks: move forward, turn left, turn right, pick marker, put marker.

- Boolean conditions: path ahead, path to the left, path to the right, marker present, no path ahead, no marker present.

Loops: while(boolean){}, repeat(int){}.

- Conditionals: If(boolean){}, If(boolean){}Else{}.

In this domain, a task is represented as a pair of 10x10 visual pregrid and 10x10 visual postgrid. This pregrid and postgrid contain WALL cells, FREE cells, AVATAR (with specific location and direction), and markers. We represent a task's 10x10 visual pregrid and postgrid with the following symbols.

- # represents a WALL cell.
- + represents a FREE cell.
- m represents a cell with marker.
- E represents AVATAR's location on a cell without marker, facing East direction.
- W represents AVATAR's location on a cell without marker, facing West direction.
- N represents AVATAR's location on a cell without marker, facing North direction.
- S represents AVATAR's location on a cell without marker, facing South direction.
- Em represents AVATAR's location on a cell with marker, facing East direction.
- Wm represents AVATAR's location on a cell with marker, facing West direction.
- Nm represents AVATAR's location on a cell with marker, facing North direction.
- Sm represents AVATAR's location on a cell with marker, facing South direction.

Below I am giving you a solution code.

- Solution -

{solution_code}

Can you generate a task with a pair of 10x10 visual pregrid and 10x10 visual postgrid that would be solved by this code? Both the visual pregrid and visual postgrid must contain AVATAR (with specific location and direction), and can have WALL cells, FREE cells, and markers. Number your grids with row numbers (1 to 10) and column numbers (1 to 10). Also, you should tell me the position of AVATAR in your generated pregrid and postgrid so we are sure about the numbering.

You can verify the correctness of your generated task by executing the solution code on your task. A solution code for a task transforms the pregrid into the postgrid when executed. Note that AVATAR can only move on FREE cells and will crash if it tries to go to a WALL cell. If your generated task is not correct, you should try again to generate a correct task.

— Task —

Figure 15: Prompt for the task synthesis scenario in the Karel domain. This prompt has several placeholders to include details for the input solution code. Details are in Section 5.