# Generative Modelling of Lévy Area for High Order SDE Simulation

Andraž Jelinčič\* Mathematical Institute University of Oxford andraz.jelincic@lmh.ox.ac.uk

William F. Turner\* Department of Mathematics Imperial College London william.turner17@imperial.ac.uk

James Foster Department of Mathematical Sciences University of Bath jmf68@bath.ac.uk Jiajie Tao\* Department of Mathematics University College London jiajie.tao.21@ucl.ac.uk

Thomas Cass Department of Mathematics Imperial College London thomas.cass@imperial.ac.uk

Hao Ni Department of Mathematics University College London h.ni@ucl.ac.uk

### Abstract

It is well known that, when numerically simulating solutions to SDEs, achieving a strong convergence rate better than  $O(\sqrt{h})$  (where h is the step-size) requires the use of certain iterated integrals of Brownian motion, commonly referred to as its "Lévy areas". However, these stochastic integrals are difficult to simulate due to their non-Gaussian nature and for a d-dimensional Brownian motion with d > 2, no fast almost-exact sampling algorithm is known.

In this paper, we propose LévyGAN, a deep-learning-based model for generating approximate samples of Lévy area conditional on a Brownian increment. Due to our "Bridge-flipping" operation, the output samples match all joint and conditional odd moments exactly. Our generator employs a tailored GNN-inspired architecture, which enforces the correct dependency structure between the output distribution and the conditioning variable. Furthermore, we incorporate a mathematically principled characteristic-function based discriminator. Lastly, we introduce a novel training mechanism termed "Chen-training", which circumvents the need for expensive-to-generate training data-sets. This new training procedure is underpinned by our two main theoretical results.

For 4-dimensional Brownian motion, we show that LévyGAN exhibits state-of-theart performance across several metrics which measure both the joint and marginal distributions. We conclude with a numerical experiment on the log-Heston model, a popular SDE in mathematical finance, demonstrating that high-quality synthetic Lévy area can lead to high order weak convergence and variance reduction when using multilevel Monte Carlo (MLMC).

<sup>\*</sup>Equal contribution.

### 1 Introduction

The numerical simulation of Stochastic Differential Equations (SDEs) is a ubiquitous task encountered in a wide variety of fields, ranging from mathematical finance [Shr04] and systems biology [Bro+20] to molecular dynamics [LM15] and data science [Li+19]. Real-world phenomena arising in these areas are often described well by SDEs formulated through *Itô calculus* and of the general form:

$$dX_t = f(X_t)dt + \sum_{i=1}^d g_i(X_t)dW_t^{(i)}, \ X_0 = x_0,$$
(1)

where the solution  $X = \{X_t\}_{t \in [0,T]}$  takes values in  $\mathbb{R}^e$ ,  $W = (W^{(1)}, \ldots, W^{(d)})$  denotes a standard *d*-dimensional Brownian motion and  $f, g_i : \mathbb{R}^e \to \mathbb{R}^e$  are suitably regular vector fields on  $\mathbb{R}^e$ . In practice, one is often concerned with estimating quantities of the form  $\overline{\varphi} := \mathbb{E} [\varphi(X) \mid X_0 = x_0]$ , where the function  $\varphi$  may depend on the whole trajectory of X or simply on the terminal value  $X_T$ ; such as the payoff of a European call-option. On occasion, it may be possible to obtain  $\overline{\varphi}$  by solving certain PDEs (e.g. through the backward Kolmogorov equation or the Feynman-Kac formula).

However, the standard approach is to use Monte Carlo simulation, where one uses a discretisation scheme to generate approximate sample paths  $\{\hat{X}_i\}_{i=1}^N$  of X, which can be used to approximate  $\bar{\varphi}$  by taking the average of  $\{\varphi(\hat{X}_i)\}_{i=1}^N$ . Given the importance of Monte Carlo simulation in applications, there is a rich literature concerning numerical methods for SDEs and their theoretical properties. A broad range of discretisation schemes are available, such as the classical Euler-Maruyama and Milstein schemes as well as the higher order Talay [Tal90] and Ninomiya-Victoir [NV08] schemes. For more details on the the numerical simulation of SDEs, we refer the reader to [KP92] and [PT85].

There are two standard measures for the effectiveness of numerical schemes: strong error (or MSE) and weak error. It is a well-known result of Clark and Cameron [CC80] that numerical schemes using only increments of Brownian motion are limited to a strong convergence rate of at most  $O(\sqrt{h})$ , where *h* denotes the step size. Furthermore, to the best of our knowledge, all numerical schemes achieving second order weak convergence require the generation of random variables in addition to the Brownian increments. In particular, the Talay scheme [Tal90] and the Ninomiya-Victoir scheme [NV08] require the generation of Rademacher random variables. Further examples include the Ninomiya-Ninomiya scheme [NN09] and a stochastic Runge-Kutta method due to Rößler [Röß09]. In all of these cases, the additional random variable(s) are generated to take the place of certain second order iterated integrals of Brownian motion, which are commonly referred to as its *Lévy area*.

**Definition 1.1.** The Lévy area of a *d*-dimensional Brownian motion over [s, t] is a  $d \times d$  antisymmetric matrix with entries given by,

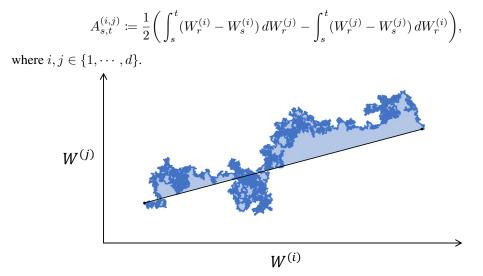


Figure 1: Each entry  $A^{(i,j)}$  is the area between the independent Brownian motions  $W^{(i)}$  and  $W^{(j)}$  (diagram adapted from [Fos20]).

When the vector fields of the SDE Equation (1) do not satisfy the commutativity condition  $[g_i, g_j] = 0$ (where  $[g_i, g_j](x) := g'_j(x)g_i(x) - g'_i(x)g_j(x)$  denotes the standard Lie bracket of vector fields), then schemes that achieve high order Strong convergence, such as the Milstein and log-ODE methods, require the simulation of Lévy area. Consequently, the approximation of Lévy area has received much interest in recent decades, with the view towards both high order weak and strong convergence.

Approximations to Lévy area have been well studied [Dav14; Dic07; GL94; KP92; KPW92; Fos20; FH22; MR22; Wik01], with the majority of approximations concerning strong estimation. Strong estimators aim to approximate Lévy area by minimising the mean-squared error so that the resulting estimator may be incorporated into the strong analysis of the discretisation scheme. Typically such estimators rely on truncated expansions of Brownian motion, such as the Fourier series expansion [KP92; KPW92; KR22], the Karhunen-Loève expansion [Loè78] and more recently the polynomial expansion [FH22; FL020]. These estimators are often improved by estimating the tail sum of the of the expansion in an appropriate manner, see for example [MR22; Wik01].

To the best of our knowledge, there is no known scheme which simulates Lévy area exactly, with even the "rectangle-wedge-tail" algorithm of Gaines and Lyons [GL94] requiring numerical integration. Moreover, this approach is only applicable in d = 2. On the other hand, the main drawback of the truncated expansion methods is the cost of simulation. In practice, one is often required to generate millions of Lévy area samples, and the aforementioned methods often require a high truncation level to achieve good performance. Consequently, in recent years, there has been a renewed focus on approximations of Lévy area that are suitable for weak discretisation schemes, where the estimator is less costly to generate. The aim of a weak estimator is to match the distribution of Lévy area given a Brownian increment. These estimators differ in complexity depending on their intended usage. Basic estimators include the Rademacher random variables that appear in the Talay scheme [Tal90] and Davie's approximation [Dav14; FL15] which uses a Gaussian random variable with the correct variance (this may be improved to have the correct conditional variance given the Brownian increment [Fos20]). Perhaps the most sophisticated weak approximation is due to Foster [Fos20], which matches the first five conditional moments of Lévy area given the Brownian increment when  $d \leq 3$ .

In this article, we provide a new approach to the construction of weak estimators of Lévy area given a Brownian increment through the use generative modelling techniques. To the best of our knowledge, this is the first time that the powerful toolkits provided by modern machine learning have been applied to the problem of Lévy area simulation. Arguably the main obstacle to this approach is the computation effort required to generate considerable amounts of precise samples of Lévy area. We note this is in principle possible, through the use of a truncated Fourier series method [KR22], with other options also possible. However, in the context of Lévy area generation, we present a novel training algorithm based on Chen's relation [Che57] that allows for the training of a generative model without access to a dataset of Lévy area samples.

#### 1.1 Our contributions

In this article we present LévyGAN, a deep-learning based generative model that simulates the Lévy area of arbitrary dimensional Brownian motions. Deep-learning based generative models have been widely used for data synthesis where a parametric model is trained to learn the target distribution. Among the variety of generative models, GAN-typed models [MO14], [Goo+14] have been particularly noteworthy for their performances. GAN, short for Generative Adversarial Network, operates on the compelling principle of adversarial training. This approach consists of two neural networks - a generator and a discriminator - that are trained simultaneously. The generator's task is to create synthetic data, while the discriminator's role is to distinguish between real and generated data.

With no exception, GAN-type models also possess drawbacks like other generative models. The necessity of real data as reference sets for training is one of them. Machine learning models are often data-driven and sometimes data-greedy; normally, practitioners collect real-world data and approximate its distribution using an empirical distribution outputed by the generator. This is especially pertinent in the context of Lévy area generation, where a competitive method needs to achieve very high accuracy, which incurs a high statistical complexity, and thus requires large amounts of data. In contrast to standard GANs, score-based diffusion models and variational autoencoders, LévyGAN is designed to learn the target distribution without requiring any samples from it at all. We

term this approach "Chen-training", which is theoretically underpinned by the unique invariance of the joint law of Brownian motion and Lévy area under Chen's relation, see Theorem 4.1.

We have designed both the generator and discriminator by exploring the features of the joint law of Brownian motion and its Lévy Area [FH22; FLO20; Fos20]. In particular, for the generator, we ensure that the joint distribution of our generator is permutation invariant and that each component of the generated area depends only on the relevant components of the Brownian increment. We also ensure that all odd cross moments of our generator are exact through the multiplication by certain Rademacher random variables. For the discriminator, we have chosen a characteristic function based discriminator, initially proposed in [FSS20; Li+20a]. Inspired by this approach and the more general method of [HN23], we define the unitary characteristic function of a random variable as a generalization of the characteristic function onto higher degree Lie algebra.

For our numerical results, we train the LévyGAN in d = 4. It is noteworthy that the model is able to generate the Lévy area for arbitrary Brownian dimensions, with no loss in performance guaranteed in d' < d and empirically strong performance for d' > d. Empirically, we show the performance of LévyGAN attained the best performance among other weak estimators, such as those found in [Dav14] and [Fos20], in terms of distributional metrics and is comparable in generation speed to the method in [Fos20]. Finally we provide an application of weak approximations to Lévy area to high order multi-level Monte Carlo numerical schemes. In this example, we demonstrate that the inclusion of an approximate Lévy area term in the Strang splitting method achieves higher order variance reduction and weak convergence. Moreover, we provide evidence that an estimator that only matches the variance of Lévy area (such as the Rademacher random variables found in the Talay scheme) are not appropriate for this application. The LévyGAN implementation, together with a trained model for d = 4 can be found in https://github.com/andyElking/LevyGAN.

#### 1.2 Outline and Common Notation

This article is divided into five main sections. In Section 2 we recall the standard setup of generative adversarial networks and discuss why the traditional approach to generative modelling is not easily applicable to our setting. In Section 3 we outline the structure of our generator. This section focuses on the symmetries of the joint law of Brownian motion and Lévy area that we hard code into our generator. This includes so-called "bridge-flipping", a precise multiplication by certain Rademacher random variables to ensure all joint odd moments are correctly estimated and to help the generator train evenly across all quadrants in space. In Section 3.2 we introduce a network architecture dubbed "pair-net" inspired by graph neural networks that ensures the correct dependence structure between the coordinates of Brownian motion and the coordinates of Lévy area. The structure of our discriminator is outlined in Section 4. Here we discuss two alternatives for a loss function based on the analytical form of the joint characteristic function of Lévy area and Brownian motion and a generalisation termed the unitary characteristic function proposed in [HN23]. Our novel training approach "Chentraining" is covered in Section 4.2, before the whole training procedure is summarised in Section 5. Finally, in Section 6, we compare the distributional performance of our generator in comparison to the state-of-the-art Foster method [Fos20] and demonstrate the applicability of weak estimators for Lévy area to multilevel Monte-Carlo.

To conclude the introduction, we outline some common notation to be used throughout the article.

- 1)  $\mathbb{P}_{X|Y=y}$  for the conditional distribution of X given Y = y.
- 2) With abuse of notation  $(X \mid Y = y) \stackrel{d}{=} (Z \mid Y = y)$  if  $\mathbb{P}_{X|Y=y} = \mathbb{P}_{Z|Y=y}$ .
- 3)  $W_t$  for a *d*-dimensional Brownian motion,  $A_t = \{A_t^{(i,j)}\}_{1 \le i < j \le d}$  for a  $\frac{d(d-1)}{2}$ -dimensional vector representing the flattened upper triangle of the Lévy area matrix associated with  $W_t$ . Unless stated otherwise, we denote by *a* the dimension of Lévy area, i.e.  $a = \frac{d(d-1)}{2}$ .
- 4)  $\mathbb{P}_{(W_t,A_t)}$  for the joint law of Brownian motion and Lévy area at time t.
- 5)  $\mathcal{N}^d(\mu, \sigma^2)$  for a *d*-dimensional Gaussian random variable with independent entries each with mean  $\mu$  and variance  $\sigma^2$ .
- 6)  $\operatorname{Rad}^{d}(p)$  for *d*-dimensional Rademacher random variable with independent entries each of which takes 1 with probability p and -1 with probability 1 p.

- 7)  $\Phi_X$  for the characteristic function of a (multi-dimensional) random variable X.
- 8)  $X_{s,t} \coloneqq X_t X_s$  for the increments of any stochastic process  $(X_t)_{t \in [0,1]}$ , if the stochastic process starts at 0, we use  $X_t$  and  $X_{0,t}$  interchangeably depending on the emphasis.
- For any *tensor*, i.e. an element x ∈ ℝ<sup>·×d</sup>, we always denote by x<sup>(i)</sup> ∈ ℝ<sup>·</sup> the i<sup>th</sup> coordinate of the second dimension.

### 2 The GAN Architecture

Let  $(\Omega, \mathcal{F}, \mathbb{P})$  be a probability space. Fix  $d \geq 2$ , and let  $(W_t, A_t)$  be the coupled process of a *d*-dimensional Brownian motion and its associated Lévy area. The goal of this article is to build an efficient and accurate generator that approximates the conditional law of  $A_t$  given the Brownian increment  $W_{0,t} \coloneqq W_t - W_0 = W_t$ , denoted by  $\mathbb{P}_{A_t|W_t}$ , and hence the joint law of  $(W_t, A_t)$ , denoted by  $\mathbb{P}_{(W_t, A_t)}$ . Thanks to the scaling property of Brownian motion, it is enough to consider the problem when t = 1.

We adopt a conditional GAN (Generative Adversarial Network) approach as proposed by [MO14]. GAN-typed models, initially proposed by [Goo+14] consist of a pair of competing neural networks - the generator and the discriminator. The aim of the generator is to create "fake" data  $\tilde{x}$ , from some noise distribution, trying to mimic a target distribution. While the discriminator will be given both  $\tilde{x}$  and data x from the true distribution and will try to distinguish the ground truth between them. The dynamics between the generator and discriminator are controlled by a min-max game acting on a loss function, which usually represents the distance between two distributions. In a conditional GAN, the generator is given not only samples from the noise distribution, but also the conditioning variable. Here we provide the description of a classical conditional GAN adapted to our interest.

**Definition 2.1** (Classical conditional GAN for Lévy Area generation). Let  $d \ge 2$  be the Brownian dimension, and  $a := \frac{d(d-1)}{2}$  be the dimension of the associated Lévy area vector. Assume z is an n-dimensional noise vector distributed according to  $\mathbb{P}_z$ . The conditional generator  $G_{\theta}$  and the discriminator  $D_{\eta}$  are maps

$$G_{\theta}: \mathbb{R}^d \times \mathbb{R}^n \to \mathbb{R}^d \times \mathbb{R}^a \quad D_n: \mathbb{R}^d \times \mathbb{R}^a \to \mathbb{R},$$

that are parametrized by  $\theta$  and  $\eta$  respectively. When restricted to the first *d*-coordinates of the domain and co-domain,  $G_{\theta}$  is enforced to be identity, i.e.  $G_{\theta}(w, z) = (w, \tilde{A})$ . Let  $\mathbb{P}_{(W_1, A_1)}$  be the ground truth distribution of the coupled process. An example loss function might be given by

$$L(\theta,\eta) \coloneqq \mathbb{E}_{(w,A) \sim \mathbb{P}_{(W_1,A_1)}} \left[ D_{\eta}(w,A) \right] - \mathbb{E}_{w \sim \mathbb{P}_{W_1}, z \sim \mathbb{P}_z} \left[ D_{\eta}(G_{\theta}(w,z)) \right],$$

where one restricts  $D_{\eta}$  to be at most 1-Lipschitz. We train both models via the following min-max game

$$\min_{\theta} \max_{n} L(\theta, \eta)$$

until we obtain convergence. Denote by  $\theta^*$  and  $\eta^*$  the set of parameters we obtained after the training, then  $G_{\theta^*}$  will be the generator we use for simulating Lévy areas.

Since there are no known methods for exact simulation of Lévy areas in d > 2, the "true" Lévy area samples  $\mathbf{A} \sim \mathbb{P}_{A_1|W_1}$  must themselves be obtained through approximate simulation. In particular, we might generate the "true" Lévy area samples using a Julia-language package created by [KR22], which complements their paper about approximate strong simulation of Lévy area through truncated Fourier series methods. We also present the flowchart of this methodology in Figure 2.

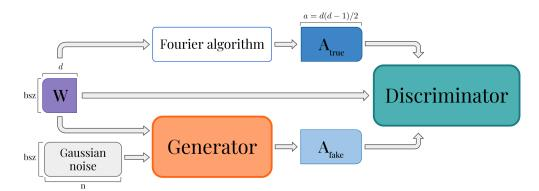


Figure 2: A schematic of Lévy generation for classical conditional GAN. Throughout this article, bsz represents the training batch-size.

The main drawback of this methodology is the need for simulating approximate real samples of Lévy area. Using real data not only slows the training procedure but also introduces simulation error (due to the truncation in the Fourier series) and finite sample error (leading to overfitting). In order to address this problem, we propose a novel approach, LévyGAN, which completely excludes real samples from the training process and is well justified by our two main theoretical contributions Theorem 4.1 and Theorem B.3.

Additionally, we have designed both the generator and discriminator by exploring the features of the joint law of Brownian motion and its Lévy Area. In particular for the generator we ensure that the joint distribution of our generator is permutation invariant and that each component of the generated area depends only on the relevant components of the Brownian increment. We also ensure that all odd cross moments of our generator are exact through the multiplication by certain Rademacher random variables. The following section details the structure of our generator, with the discriminator and novel training procedure discussed in Section 4.

## **3** Generator

In order to improve the accuracy of the generated distribution we can consider the symmetries of the Lévy area distribution and hard-code them into the generator itself. This way the generator will consist of both a neural net, and additional operations applied to the network's output. One symmetry of Lévy area that is desirable to reflect is the fact that its distribution is mean zero when conditioned on any increment  $W_{0,1} = w$ . We do this through two operations, which combined we term "bridge-flipping".

#### 3.1 Bridge-Flipping

We would like to hard-code the symmetry of Lévy area about zero into the generator's architecture. Even though each dimension of Lévy area  $A^{(i,j)}$  is symmetric about zero, their joint distribution is not invariant to multiplying any individual dimension by -1. The dimensions of the underlying Brownian motion, however, are independent, and hence each can be mirrored separately without violating their joint law.

The goal is hence to find a symmetry of Lévy area corresponding to independently flipping individual dimensions of the Brownian motion. Notice, however, that we are trying to generate Lévy area conditional on a fixed input  $W_{0,1} = w$ , and so we do not wish to flip the increment of Brownian motion itself. We can circumvent this issue by considering the polynomial expansion of Lévy area [FH22], which decomposes the Brownian motion into the components dependent on w and components independent of w, the latter of which can then be flipped independently. To this end, we first define the Brownian bridge and its accompanying "space-time" and "space-space" Lévy areas.

**Definition 3.1** (Brownian bridge). Let  $0 \le s \le t < \infty$ . Then the Brownian bridge of W on [s, t] returning to zero at time t is defined as

$$B_{s,u} \coloneqq W_{s,u} - \frac{u-s}{t-s}W_{s,t}$$
 for  $u \in [s,t]$ .

The "space-time" Lévy area  $H_{s,t} \in \mathbb{R}^d$  and "space-space" Lévy area  $b_{s,t} \in \mathbb{R}^{d \times d}$  of B over [s, t] are

$$H_{s,t}^{(i)} \coloneqq \frac{1}{t-s} \int_{s}^{t} B_{s,u}^{(i)} \, du = \frac{1}{t-s} \int_{s}^{t} W_{s,u}^{(i)} - \frac{u-s}{t-s} W_{s,t}^{(i)} \, du \quad \text{for } 1 \le i \le d, \tag{2}$$

$$b_{s,t}^{(i,j)} \coloneqq \int_{s}^{t} B_{s,u}^{(i)} \circ dB_{u}^{(j)} \quad \text{for } 1 \le i, j \le d.$$
(3)

Whenever s = t, we define  $b_{s,t} = H_{s,t} = 0$ . We write  $H_t$  and  $b_t$  for  $H_{0,t}$  and  $b_{0,t}$  respectively.

It turns out that (H, b) and  $W_{s,t}$  are independent, the marginal distribution of H is Gaussian, and the marginal of b logistic.

**Proposition 3.2** (Distribution of the Brownian bridge Lévy area [FLO20; Fos20]). For fixed  $0 \le s < t < \infty$ , the process  $\{(H_{s,u}, b_{s,u})\}_{u \in [s,t]}$  and the increment  $W_{s,t}$  are independent. Furthermore, H is distributed as a d-dimensional Gaussian with independent coordinates

$$H_{s,t} \sim \mathcal{N}^d\left(0, \frac{1}{12}(t-s)\right).$$

Additionally, the marginal distribution of each Brownian bridge Lévy area is given by

$$b_{s,t}^{(i,j)} \sim \text{Logistic}\left(0, \frac{1}{2\pi}(t-s)\right).$$

This yields the first two terms of the polynomial expansion of Lévy area.

**Proposition 3.3** (Polynomial expansion of Lévy area [FH22]). *The Lévy area of a d-dimensional Brownian motion W has the following decomposition:* 

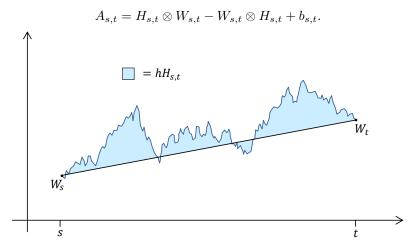


Figure 3: The space-time area H over an interval of length h = t - s (diagram adapted from [Fos20]).

This decomposition reduces the conditional generative task to the estimation of the Brownian bridge Lévy area conditional on the Brownian increment, where the target distribution and conditioning variable are independent. This approach may be generalised to the estimation of the tail sum of the polynomial expansion of Lévy area truncated at a higher level. Since B and the increment  $W_{0,1} = w$  are independent, the conditional distribution  $(B_t | W_{0,1} = w)$  is symmetric around 0. Furthermore, each dimension of B is its own independent process, so we can flip each individually without affecting the distribution, as established in the following two lemmas.

**Lemma 3.4.** Let B be a d-dimensional Brownian bridge on [0,1] and let  $\xi = (\xi_1, \ldots, \xi_d) \sim \operatorname{Rad}^d(\frac{1}{2})$  be a vector of independent Rademacher random variables. Then

$$\{B_t\}_{t\in[0,1]} \stackrel{d}{=} \{\xi \odot B_t\}_{t\in[0,1]},$$

where  $\odot$  denotes the Hadamard (coordinate-wise) product.

**Lemma 3.5.** Let W be a d-dimensional Brownian motion and let B, H, b be the corresponding derived processes from Definition 3.1. Fix some  $\xi \in \{-1, 1\}^d$ , and let H', and b' be the space-time and space-space Lévy area processes of the process  $\xi \odot B = \{\xi \odot B_t\}_{t \in [0,t]}$ . Then

$$H' = \xi \odot H$$
, and  $b' = (\xi \otimes \xi) \odot b$ , and  $(H', b') \stackrel{a}{=} (H, b)$ .

*Proof.* By definition of H and b (in vector form)

$$H'_{0,t} = \frac{1}{t} \int_0^t \xi \odot B_{0,u} \, du = \xi \odot H_{0,t}$$
$$b'_{0,t} = \int_0^t (\xi \odot B_{0,u}) \otimes d(\xi \odot B_u)$$
$$= (\xi \otimes \xi) \odot \int_0^t B_{0,u} \otimes dB_u = (\xi \otimes \xi) \odot b_{0,t}.$$

The last assertion follows from Lemma 3.4.

We also include a multiplication of a final independent random variable  $\xi_0 \sim \text{Rad}(\frac{1}{2})$ , whose role is explained in Proposition 3.8. Combining this with Lemma 3.5 we obtain the "bridge-flipping" function.

**Definition 3.6.** Let 
$$w, h, \xi \in \mathbb{R}^d$$
,  $b \in \mathbb{R}^{d \times d}$  and  $\xi_0 \in \mathbb{R}$ , the Bridge-flipping function is defined as  
BF $(w, h, b, \xi_0, \xi) \coloneqq \xi_0 ((\xi \odot h) \otimes w - w \otimes (\xi \odot h) + (\xi \otimes \xi) \odot b)$ , (4)

for which the following result holds.

**Theorem 3.7** (Bridge-flipping). Let  $\xi_0, \ldots, \xi_d \stackrel{i.i.d.}{\sim} \operatorname{Rad}(\frac{1}{2})$  be random variables so that W, (H, b), and  $(\xi_0, \ldots, \xi_d)$  are independent. Write  $\xi = (\xi_1, \ldots, \xi_d)$  and fix some  $w \in \mathbb{R}^d$ . Let H, b be as in Definition 3.1. Then for every  $t \in [0, 1]$ 

$$\left[A_{0,t} \mid W_{0,1} = w\right] \stackrel{d}{=} \left(\mathrm{BF}\left(W_{0,t}, H_{0,t}, b_{0,t}, \xi_0, \xi\right) \mid W_{0,1} = w\right)$$

and in particular, for t = 1

$$(A_{0,1} | W_{0,1} = w) \stackrel{a}{=} BF(w, H_{0,1}, b_{0,1}, \xi_0, \xi).$$

*Proof.* Follows immediately from the polynomial expansion of Brownian motion [FH22], Lemma 3.4, and Lemma 3.5.

Recall that  $H_{s,t} \sim \mathcal{N}^d(0, \frac{1}{12}(t-s))$ , and that b and H are correlated, but that (H, b) and  $W_{0,1}$  are independent. Hence, given a neural net  $NN_{\theta} : \mathbb{R}^{d+n} \to \mathbb{R}^d$ , we define the "Bridge-flipping generator":

### Algorithm 1 BF generator

**Input:**  $\theta$  - neural net parameters, d - Brownian dimension, w - Brownian increment

$$\begin{split} \xi_{0} &\leftarrow \operatorname{Rad}(1/2) \\ \xi &\leftarrow \operatorname{Rad}^{d}(1/2) \\ h &\leftarrow \mathcal{N}^{d} \big(0, \frac{1}{12}(t-s)\big) \\ z &\leftarrow \mathcal{N}^{n}(0, 1) \\ \tilde{b} &\leftarrow \operatorname{NN}_{\theta}(h, z) \\ \mathbf{return} \operatorname{BF}\left(w, h, \tilde{b}, \xi_{0}, \xi\right) \end{split} \triangleright \text{ we want } \operatorname{NN}_{\theta}(h, z) \stackrel{d}{\approx} \big(b_{0,1} \mid H_{1} = h\big) \end{split}$$

This construction has some desirable properties.

8

- 1) Informally speaking, the use of  $\xi$  effectively makes the generator behave identically on all orthants of  $\mathbb{R}^d$ , and hence any learning done in one orthant transfers equally to the other orthants. This speeds up training and significantly improves the generator's accuracy, as it now perfectly mimics the symmetric structure of Lévy area.
- 2) The neural net can be trained directly on the distribution of  $(b_{0,1} | H_{0,1} = h)$ , and is then used for generation of  $(A_{0,1}|W_{0,1} = w)$  using the BF algorithm.
- 3) The structure of BF allows for an efficient implementation of back-propagation.

The use of the extra Rademacher random variable  $\xi_0$  is to guarantee that all odd joint and conditional moments are correctly matched. This is summarised in the following proposition, where the output distribution of the BF generator given inputs w and  $\theta$  is denoted by  $\mathbb{P}_{BF}^{\theta,w}$ , and the joint distribution of Brownian increments and fake area defined by the generator is denoted by  $\mathbb{P}_{BF}^{\theta}$ .

**Proposition 3.8.** The following facts about the joint and conditional distributions of Brownian motion, Lévy area, and the BF generator hold.

- 1) If  $r \sim \operatorname{Rad}\left(\frac{1}{2}\right)$  then  $(rW_{0,t}, rA_{0,t}) \stackrel{d}{=} (W_{0,t}, rA_{0,t}) \stackrel{d}{=} (W_{0,t}, A_{0,t})$ .
- 2) For any  $n_i, n_{ij}, m_{ij} \in \mathbb{N}, \ 1 \leq i < j \leq d$  it holds that

$$\mathbb{E}_{(W_{0,1},A_{0,1})\sim\mathbb{P}_{(W_{0,1},A_{0,1})}}\left[\prod_{i=1}^{d} \left(W_{0,1}^{(i)}\right)^{n_{i}} \left(\prod_{1\leq i< j\leq d} \left(A_{0,1}^{(i,j)}\right)^{n_{ij}}\right)\right] = 0, \quad (5)$$

$$\mathbb{E}_{(W_{0,1},\widetilde{A})\sim\mathbb{P}_{\mathrm{BF}}^{\theta}}\left[\prod_{i=1}^{d} \left(W^{(i)}\right)^{n_{i}} \left(\prod_{1\leq i< j\leq d} \left(\widetilde{A}^{(i,j)}\right)^{n_{ij}}\right)\right] = 0, \qquad (6)$$

$$\mathbb{E}_{A_{0,1} \sim \mathbb{P}_{A_{0,1}|W_{0,1}=w}} \left[ \prod_{1 \le i < j \le d} \left( A_{0,1}^{(i,j)} \right)^{m_{ij}} \right] = 0, \tag{7}$$

$$\mathbb{E}_{\widetilde{A} \sim \mathbb{P}_{\mathrm{BF}}^{\theta, w}} \left[ \prod_{1 \le i < j \le d} \left( \widetilde{A}^{(i,j)} \right)^{m_{ij}} \right] = 0, \qquad (8)$$

provided that

$$\sum_{i=1}^{d} n_i + \left(\sum_{1 \le i < j \le d} n_{ij}\right) and \sum_{1 \le i < j \le d} m_{ij} are odd$$

*Proof.* See Appendix C.

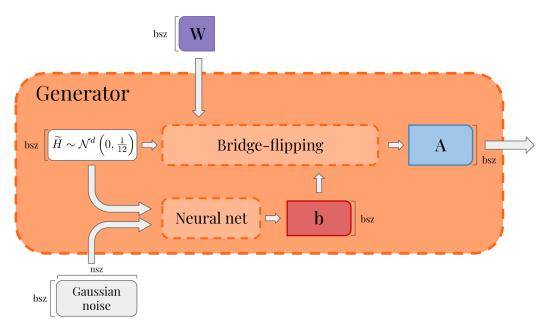


Figure 4: A schematic of the Bridge-flipping generator.

Having  $\widetilde{A}$  unbiased means that some of the usual error analysis from stochastic numerics can be applied, such as in the proof of Theorem 4.1, where one of the requirements is that  $\widetilde{A}$  be unbiased. Recall that the Milstein scheme requires a subroutine which generates samples of Lévy area given a Brownian increment. Since  $\widetilde{A} \sim \mathbb{P}_{\mathrm{BF}}^{\theta,w}$  is unbiased, one can establish theoretical guarantees on the convergence of Milstein's method with the BF generator as this subroutine. The following result can be proven by applying [MT04, Theorem 1.1] with  $p_1 = \frac{3}{2}$ ,  $p_2 = 1$ .

**Proposition 3.9.** Given a time horizon T > 0, and a step size  $h = \frac{T}{N}$  where  $N \ge 1$  denotes the number of steps, let  $\{\tilde{X}_n\}_{n \in \{0,\dots,N\}}$  be the output of Milstein's (see Appendix G.2.1 for the definition) scheme applied to the SDE

$$dX_t = \mu(X_t, t)dt + \sigma(X_t, t)dW_t.$$

where the Lévy areas provided as input to Milstein's scheme were generated by the BF generator. Then if  $\mu, \sigma$  are sufficiently smooth and with linear growth, there exists a constant C > 0 such that

$$\sup_{0 \le n \le N} \mathbb{E}\left[ \left| \widetilde{X}_n - X_{nh} \right|^2 \right]^{\frac{1}{2}} \le Ch^{\frac{1}{2}}$$

provided that h is sufficiently small.

#### 3.2 The Pair-net Generator

It is clear that for any  $1 \le i, j \le d$ , both  $b_1^{(i,j)}$  and  $A_1^{(i,j)}$  depend only on the paths of  $\{W_t^{(i)}\}_{t \in [0,1]}$ and  $\{W_t^{(j)}\}_{t \in [0,1]}$ , but not on  $\{W_t^{(k)}\}_{t \in [0,1]}$  for  $k \notin \{i, j\}$ . Likewise,  $b^{(i,j)}$  depends on  $b^{(i,k)}$  and  $b^{(k,j)}$ , but  $b^{(i,j)}$  and  $b^{(k,l)}$  are independent for  $k, l \notin \{i, j\}$ . This dependency structure can be well described using graphs, encouraging us to employ tailored model architectures similar to Graph Neural Networks (GNN) [Sca+09].

Consider a clique on d nodes, where each node corresponds to one dimension of the Brownian motion, and each edge (i, j) is associated to  $A^{(i,j)}$  (or  $b^{(i,j)}$ ). Unlike GNNs, where it might be desirable for information to propagate throughout the entire graph, we want edge (i, j) to never see information at node  $k \notin \{i, j\}$ . Hence, our architecture should function like a 1-step GNN with edge-wise outputs.

To emulate the property that  $A^{(i,j)}$  only depends on  $W^{(i)}$  and  $W^{(j)}$ , we generate a separate noise vector for each dimension of Brownian motion. We interpret this as some embedding of the entire path  $\{W_t^{(i)}\}_{t\in[0,1]} \mapsto \text{noise}^{(i)}$ . Of course, the structure of this embedding is unknown to us as and in practice, we simply generate random noise. We give a formal definition of Pair-net as follows:

**Definition 3.10** (Pair-net). Let  $\mathcal{Z}$  be the space of latent noise. The Pair-net is defined as the mapping:

$$\begin{aligned} \text{PairNN}_{\theta} : (\mathbb{R}, \mathcal{Z}) \times (\mathbb{R}, \mathcal{Z}) \to \mathbb{R} \\ (H, Z) \times (H', Z') \mapsto \widetilde{\mathbf{b}} \end{aligned}$$

Consider  $H_{0,1}$  and  $b_{0,1}$  from Definition 3.1. We approximate the distribution  $\mathbb{P}_{b_{0,1}|H_{0,1}=h}$  via

$$\widetilde{\mathbf{b}}^{(i,j)} = \operatorname{PairNN}_{\theta}((h^{(i)}, \mathbf{z}^{(i)}), (h^{(j)}, \mathbf{z}^{(j)})), \quad 1 \le i < j \le d$$

for any  $z \in \mathbb{Z}^d$ . In practice, we choose  $\mathbb{Z}$  to be  $\mathbb{R}^n$  and we let  $z^{(i)}$  be a *n*-dimensional Gaussian noise for  $1 \le i \le d$ . Combining this with bridge-flipping, we describe the generation algorithm and flowchart in Algorithm 2 and Figure 5.

### Algorithm 2 Pair-net generator

**Input:**  $\theta$  - neural net parameters, d - dimension of Brownian motion, w - Brownian increment, n - dimension of noise vector.

$$\begin{split} \xi_0 &\leftarrow \operatorname{Rad}(1/2), \ \xi \leftarrow \operatorname{Rad}^d(1/2) \\ h &\leftarrow \mathcal{N}^d \big( 0, \frac{1}{12}(t-s) \big) \\ \mathbf{z}^{(i)} &\leftarrow \mathcal{N}^n(0,1) \ \text{ for } 1 \leq i \leq d \\ \widetilde{b}^{(i,j)} &\leftarrow \operatorname{PairNN}_{\theta}((h^{(i)}, \mathbf{z}^{(i)}), (h^{(j)}, \mathbf{z}^{(j)})) \ \text{ for } 1 \leq i < j \leq d \\ \mathbf{return } \operatorname{BF}\left(w, h, \widetilde{b}, \xi_0, \xi\right) \end{split}$$

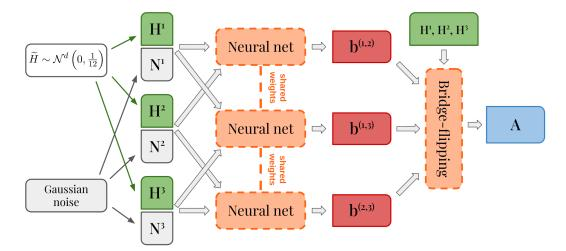


Figure 5: A schematic of the Pair-net architecture when d = 3.

Another benefit of the Pair-net architecture is that the neural net  $PairNN_{\theta}$  can now be significantly smaller since it does not need to capture the relationship between all the dimensions. This comes with the downside of requiring more passes through it (each dimension of *b* requires its own forward pass), but suitable indexing and batching can make this efficient. Indeed, using PairNet results in both a speed-up and greater accuracy (see Section 6).

### 4 Discriminator

One potential discriminator is the characteristic function GAN (CFGAN) approach introduced in [FSS20; Li+20a], which aims to learn the law of an underlying process by approximating its characteristic function. Compared to traditional GANs, we list some advantages of this approach:

- 1) The characteristic function always exists and is uniformly bounded.
- The characteristic function fully describes the law of the random variable, hence offering good theoretical support.

In this section, we introduce two different choices for the characteristic function. Firstly, we assess the distance between two distributions using the characteristic function distance.

**Definition 4.1** (Characteristic function distance [FSS20]). Let  $\mathbb{P}_X$  and  $\mathbb{P}_Y$  be the distributions of two  $\mathbb{R}^d$ -valued random variable X and Y respectively. The characteristic function distance (CFD) between X and Y associated with an  $\mathbb{R}^d$ -valued random variable  $\Lambda \sim \nu$  is given by

$$\operatorname{CFD}_{\Lambda}(X,Y) = \mathbb{E}_{\Lambda \sim \nu} \left[ \left\| \Phi_X(\Lambda) - \Phi_Y(\Lambda) \right\| \right].$$

where

$$\Phi_X(\Lambda) = \mathbb{E}_{X \sim \mathbb{P}_X}[\exp i\langle \Lambda, X \rangle]$$

Characteristic function distance has the following properties:

- 1) Definiteness: If the support of  $\Lambda$  is  $\mathbb{R}^d$ , then  $CFD_{\Lambda}(X,Y) = 0$  iff  $\mathbb{P}_X = \mathbb{P}_Y$ .
- 2) The distance is bounded and differentiable almost everywhere.
- 3) For certain  $\nu$ , CFD<sub>A</sub> $(X, Y_n) \to 0 \implies Y_n \stackrel{d}{\to} X$  (see [Sri+10], Proposition A.2).

If we restrict  $\nu$  to be a member of the family of certain well-known distributions, for example, Gaussian or Cauchy, we can parameterize the distribution  $\nu$  by learnable coefficients and it will play the role of discriminator in the GAN setting. The backpropagation on these coefficients is well-understood by techniques such as the reparameterization trick.

In practice, we approximate the characteristic function by an empirical measure: if  $\Lambda \sim \nu$ , and  $x_1, \ldots, x_N$  are samples from  $\mathbb{P}_X$ , then we estimate  $\Phi_X(\Lambda)$  by

$$\widehat{\Phi}_X(\Lambda) = \frac{1}{N} \sum_{i=1}^N \exp\left(i\langle\Lambda, x_i\rangle\right).$$

The use of the empirical characteristic function in place of the analytical characteristic function is justified in Proposition A.1. However, if  $X = (W_t, A_t)$ , i.e. the joint process of d-dimensional Brownian motion and the corresponding Lévy area at any time t, we may obtain  $\Phi_{(W_t, A_t)}$  analytically.

**Theorem 4.2** (Characteristic function of Brownian motion and Levy area). Let  $W_t = (W_t^{(1)}, \ldots, W_t^{(d)})$  be a d-dimensional Brownian motion and let  $A_t^{(j_1,j_2)}$  be the corresponding Lévy area of  $W_t^{(j_1)}$  and  $W_t^{(j_2)}$ . Let  $\mu \in \mathbb{R}^d$  and  $\Lambda = \{\Lambda_{i,j}\}_{1 \le i < j \le d} \in \mathbb{R}^{\frac{d(d-1)}{2}}$ . The joint characteristic function of coupled Brownian motion  $W_t$  and the Levy area  $A_t$  at time t

$$\Phi_{(W,A)}(t,\mu,\Lambda) := \mathbb{E}\bigg[\exp\bigg(i\sum_{i=1}^{d}\mu_{i}W_{0,t}^{(i)} + i\sum_{1 \le j_{1} < j_{2} \le d}\Lambda_{j_{1},j_{2}}A_{t}^{(j_{1},j_{2})}\bigg)\bigg]$$

admits the following formula

$$\begin{split} \Phi_{(W,A)}(t,\mu,\Lambda) = & \left(\prod_{i=1}^{d_1} \frac{1}{\cosh(\frac{\eta_i}{2}t)}\right) \\ & \exp\left(\left[\sum_{i=1}^{d_1} -\frac{1}{\eta_i}((R\mu)_{2i-1}^2 + (R\mu)_{2i}^2)\tanh\left(\frac{\eta_i}{2}t\right)\right] - \frac{1}{2}t\sum_{i=1}^{d_0}(R\mu)_{2d_1+i}^2\right) \end{split}$$

where R,  $\eta$ ,  $d_0$ ,  $d_1$  are defined in Lemma C.1.

*Proof.* The result was first proved in [HS83] using a probabilistic approach. Recently, [NT23] have proposed a rough paths approach.  $\Box$ 

#### 4.1 Unitary characteristic function

In this subsection, we introduce an extension of the classical characteristic function of a random variable, originally proposed in [CL16] and [HN23]. We denote by  $U_n$  the set of unitary matrices of dimension n, then  $U_n$  is a matrix Lie group with the group operation of matrix multiplication. The Lie algebra of  $U_n$ , denoted by  $\mathfrak{g}_n$  is the set of anti-hermitian matrices, i.e.  $\mathfrak{g}_n := \{A \in \mathbb{C}^{n \times n} : A^* + A = 0\}$ . Next, we give a definition of the unitary representation of a random variable and its unitary characteristic function.

**Definition 4.3** (Unitary characteristic function). Let  $X \sim \mathbb{P}_X$  be a  $\mathbb{R}^d$ -valued random variable. Let  $n \geq 1$  be an integer. Denote by  $U_n$  and  $\mathfrak{g}_n$  the unitary matrix Lie group of degree n and its corresponding Lie algebra. Let  $M : \mathbb{R}^d \to \mathfrak{g}_n$  be a linear map onto the Lie algebra. Fix t > 0, the *unitary representation function* of X is given by the mapping :

$$\mathcal{U}_M(X) \coloneqq \exp(M(X)) \tag{9}$$

where exp denotes the matrix exponential. The *unitary characteristic function* of X is defined as a mapping from  $L(\mathbb{R}^d, \mathfrak{g}_n)$  to GL(n) such that

$$\mathrm{UCF}_{n}(X)(M) \coloneqq \mathbb{E}_{X \sim \mathbb{P}_{X}}[\mathcal{U}_{M}(X)]$$
(10)

In practice,  $\text{UCF}_n(X)(M)$  is approximated by Monte-Carlo. Let  $\mathbf{X} = \{X_i\}_{i=1}^N$  be N samples from  $\mathbb{P}_X$ . The *empirical unitary characteristic function* is given by

$$\operatorname{EUCF}_{n}(\mathbf{X})(M) \coloneqq \frac{1}{N} \sum_{i=1}^{N} \mathcal{U}_{M}(X_{i}).$$

*Remark* 4.4. If n = 1, then  $\mathfrak{g}_1$  is just the set of pure imaginary numbers and M can be identified with an element  $\lambda \in \mathbb{R}^d$  such that  $M(x) = i\langle \lambda, x \rangle$  for all  $x \in \mathbb{R}^d$  where  $\langle \cdot, \cdot \rangle$  denotes the standard inner product. Then, UCF<sub>1</sub>(X) recovers the standard characteristic function of a *d*-dimensional random variable.

Both  $\mathcal{U}_M$  and  $\text{UCF}_n(X)$  can be thought of as special cases of the unitary representation of a path (i.e. a continuous function from [0, T] to  $\mathbb{R}^d$ ) [CL16] and the path characteristic function [HN23]. The simplification is made by assuming  $X_0 = 0$  and the path is linear:  $X_t = \frac{t}{T}X$  with  $t \in [0, T]$ .

Similar to Definition 4.1, for any  $n \ge 1$ , we can define the *unitary characteristic function distance* for two random variables X and Y as

$$\mathrm{UCFD}_n(X,Y) = \mathbb{E}_{M \sim \mathbb{P}_{\mathcal{M}}} \left[ \left\| \mathrm{UCF}_n(X)(M) - \mathrm{UCF}_n(Y)(M) \right\|_{HS} \right]$$

where  $\mathbb{P}_{\mathcal{M}}$  denotes the distribution of the linear mapping M and  $\|\cdot\|_{HS}$  denotes the Hilbert–Schmidt norm. As was the case with the discriminator for the standard characteristic function, we parameterize the law of linear mappings  $\mathbb{P}_{\mathcal{M}}$  by an empirical measure

$$\mathbb{P}_{\mathcal{M}} = \frac{1}{N} \sum_{i=1}^{N} \delta_{M_i},$$

where  $\delta$  denotes the Dirac measure and each  $M_i$  can be parametrized as learnable coefficients and optimized using gradient-based methods. For computation and optimization details of UCFD, please refer to [HN23].

Let  $X = (W_1, A_1)$ , then the benefits of UCFD compared to the standard characteristic function distance include:

- 1) Standard uniqueness results hold as  $UCF_1(X)$  recovers the standard characteristic function.
- 2) Since g<sub>1</sub> is a subspace of g<sub>n</sub> for any n > 2, U<sub>M</sub> possesses a richer structure than C for any linear mapping M into g<sub>n</sub>. Although using g<sub>1</sub> already encodes enough information to determine the random variable, embedding the random variable into Lie algebra of a higher degree appears to provide a more efficient way of representing the information that characterizes the random variable. The richer structure of M seems to allow more discriminative power, and in particular sup<sub>PM</sub> UCFD<sub>n</sub>(X, Y) is non-decreasing in n due to the inclusion g<sub>n</sub> → g<sub>n+1</sub>. Empirically, we found that the training procedure became stabilized in comparison to the standard characteristic function.

#### 4.2 Chen Training

While Brownian motion over different intervals can be concatenated simply via addition, i.e.  $W_{0,t} = W_{0,s} + W_{s,t}$ , concatenation of Lévy areas requires an additional term, specified by Chen's relation. In its general version within rough path theory, Chen's relation establishes the homomorphism property of path signatures under concatenation [LCL07, Theorem 2.9]. However, we will present just the special case relating to Lévy area.

**Proposition 4.5** (Chen's relation [Che57]). For times 0 < s < t

$$A_{0,t}^{(i,j)} = \left(W_{0,s}^{(i)}, W_{0,s}^{(j)}, A_{0,s}^{(i,j)}\right) * \left(W_{s,t}^{(i)}, W_{s,t}^{(j)}, A_{s,t}^{(i,j)}\right) \coloneqq A_{0,s}^{(i,j)} + A_{s,t}^{(i,j)} + \frac{1}{2} \left(W_{0,s}^{(i)} W_{s,t}^{(j)} - W_{0,s}^{(j)} W_{s,t}^{(i)}\right).$$

*Proof.* We decompose the first integral in the definition of Lévy area as

$$\int_{u=0}^{t} W_{0,u}^{(i)} dW_{u}^{(j)} = \int_{u=0}^{s} W_{0,u}^{(i)} dW_{u}^{(j)} + \int_{u=s}^{t} \left( W_{0,s}^{(i)} + W_{s,u}^{(i)} \right) dW_{u}^{(j)}$$
$$= \int_{u=0}^{s} W_{0,u}^{(i)} dW_{u}^{(j)} + \int_{u=s}^{t} W_{s,u}^{(i)} dW_{u}^{(j)} + W_{0,s}^{(i)} W_{s,t}^{(j)}.$$

Swapping i and j gives the second integral. The difference of the two gives the result.

We now present the main theoretical contribution of this section, which can be viewed as a partial converse of the above proposition.

**Theorem 4.1** (Distributional uniqueness of Lévy area under Chen's relation). Suppose  $\mu$  is a mean zero probability distribution on  $\mathbb{R}^d \times \mathbb{R}^{d \times d}$  with the following properties:

(i) If  $(V, Z) \sim \mu$ , then  $V \sim \mathcal{N}^d(0, 1)$ .

(ii) If 
$$(V_i, Z_i) \stackrel{i.i.d.}{\sim} \mu$$
 for  $i = 1, 2$ , then  
 $V_3 \coloneqq \frac{1}{\sqrt{2}} (V_1 + V_2), \quad Z_3 \coloneqq \frac{1}{2} Z_1 + \frac{1}{2} Z_2 + \frac{1}{4} (V_1 \otimes V_2 - V_2 \otimes V_1)$  (11)  
is also distributed according to  $\mu$ .

Then  $\mu$  is the distribution of  $(W_{0,1}, A_{0,1})$  where A is the Lévy area process associated with a d-dimensional Brownian motion W.

Including a finite-variance assumption on the measure  $\mu$  provides an alternative proof using Wasserstein distances (see Theorem B.2). The preceding motivates the following procedure, which takes samples  $Z_1, Z_2$  from some distribution and concatenates them using Chen's relation to produce samples that are closer in distribution to  $A_{0,1}$ . With abuse of notation, if  $\mathbf{X} \in \mathbb{R}^{m \times d}$  consists of m samples of a d-dimensional random variable, we denote by  $\mathbf{X}^{(i)} \in \mathbb{R}^m$  the *i*-th coordinate of each sample. Adopting this notation, we describe the Chen-combine operation in Algorithm 3.

### Algorithm 3 Chen-combine

**Input:** *m* - batch size, *d*- Brownian dimension, *a*- Lévy dimension,  $(\mathbf{W}, \widetilde{\mathbf{A}})_{\text{first}} \in \mathbb{R}^{m \times (d+a)}$ ,  $(\mathbf{W}, \widetilde{\mathbf{A}})_{\text{second}} \in \mathbb{R}^{m \times (d+a)}$  - Brownian increments and approximate Lévy area samples.

$$\begin{split} \widehat{\mathbf{W}} &\leftarrow \mathbf{0} \in \mathbb{R}^{m \times d}, \widehat{\mathbf{A}} \leftarrow \mathbf{0} \in \mathbb{R}^{m \times a} \\ \mathbf{W}_{\text{first}} \leftarrow \frac{1}{\sqrt{2}} \mathbf{W}_{\text{first}}, \mathbf{W}_{\text{second}} \leftarrow \frac{1}{\sqrt{2}} \mathbf{W}_{\text{second}}, \\ \widetilde{\mathbf{A}}_{\text{first}} \leftarrow \frac{1}{2} \widetilde{\mathbf{A}}_{\text{first}}, \widetilde{\mathbf{A}}_{\text{second}} \leftarrow \frac{1}{2} \widetilde{\mathbf{A}}_{\text{second}}, \\ \mathbf{for } i \in \{1, \dots, d\} \mathbf{do} \\ \widehat{\mathbf{W}}^{(i)} \leftarrow \mathbf{W}_{\text{first}}^{(i)} + \mathbf{W}_{\text{second}}^{(i)} \\ \mathbf{for } j \in \{i + 1, \dots, d\} \mathbf{do} \\ \mathbf{D} \leftarrow \frac{1}{2} \left( \mathbf{W}_{\text{first}}^{(i)} \odot \mathbf{W}_{\text{second}}^{(j)} - \mathbf{W}_{\text{first}}^{(j)} \odot \mathbf{W}_{\text{second}}^{(i)} \right) \\ \widehat{\mathbf{A}}^{(i,j)} \leftarrow \widetilde{\mathbf{A}}_{\text{first}}^{(i,j)} + \widetilde{\mathbf{A}}_{\text{second}}^{(i,j)} + \mathbf{D}, \\ \mathbf{return} \left( \widehat{\mathbf{W}}, \widehat{\mathbf{A}} \right) \end{split}$$

Assume  $(\mathbf{W}, \widetilde{\mathbf{A}}) \in \mathbb{R}^{m \times (d+a)}$  is *m* samples of (d+a)-dimensional random variable. We denote by Chen-combine $(\mathbf{W}, \widetilde{\mathbf{A}})$  as: evenly split  $(\mathbf{W}, \widetilde{\mathbf{A}})$  into two blocks with equal size, apply the operation described in Algorithm 3. The outcome from Chen-combine will be an element in  $\mathbb{R}^{\lfloor \frac{m}{2} \rfloor \times (d+a)}$ .

To give an example of this, suppose we approximate Lévy area with a standard normal random variable, starting with  $2^{20}$  samples,  $(\mathbf{W}, \widetilde{\mathbf{A}})_0 \sim \mathcal{N}^{d+a}(0, 1)$ . Then in each step we apply Chen combine to produce  $(\mathbf{W}, \widetilde{\mathbf{A}})_{k+1} = \text{Chen-combine}((\mathbf{W}, \widetilde{\mathbf{A}})_k)$  by halving the number of samples. Experimentally, this leads to a convergence rate of about  $O(n^{-0.85})$  in the 2-Wasserstein metric. As the accuracy gets better and the number of samples decreases, the empirical computation of 2-Wasserstein error exhibits a positive bias, accounting for the uptick (see Figure 6).

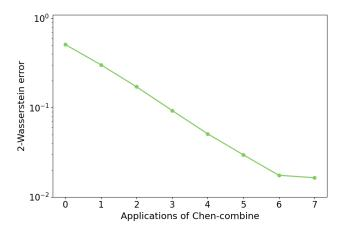


Figure 6: 2-Wasserstein distance between iteratively Chen-combined Gaussian samples and the "true" Lévy area distribution.

We also note that the proof of Theorem B.2 shows that the repeated application of Chen-combine gives convergence of order at least  $\frac{1}{2}$  in the 2-Wasserstein metric. Faster rates can be proven assuming a suitable starting distribution, such as Davie's approximation [Dav14; FL15].

*Remark* 4.6. Let  $\widetilde{\mathbf{A}}$  be the estimated Lévy area given a fixed Brownian increment  $\mathbf{W}$ . Let  $\widetilde{\mathbf{A}}_{Chen}$  be the resulting Lévy area process of Chen-combine( $\mathbf{W}, \widetilde{\mathbf{A}}$ ). In Theorem B.3 we show that (informally speaking)

$$\mathcal{W}_2(\mathbf{A}, \mathbf{A}_{true}) \le (2 + \sqrt{2}) \mathcal{W}_2(\mathbf{A}, \mathbf{A}_{Chen}),$$

where  $W_2$  denotes the 2–Wasserstein metric. Hence, in order to minimise  $W_2(\widetilde{\mathbf{A}}, \mathbf{A}_{true})$ , we need only minimise  $W_2(\widetilde{\mathbf{A}}, \widetilde{\mathbf{A}}_{Chen})$ , which requires no "true" samples of Lévy area to compute. This allows us to modify the training objective of the GAN so that it will learn the correct distribution without any access to externally supplied data.

### 5 LévyGAN

In this section, we incorporate the ideas presented in Sections 3 and 4 into our tailored model, named LévyGAN used to generate the associated Lévy area conditioned on the Brownian increments. Similar to Definition 2.1, we provide the definition of the proposed model as follows.

**Definition 5.1** (LévyGAN). Let PairNN<sub> $\theta$ </sub> denote a PairNet generator defined in Definition 3.10. Given a *d*-dimensional Brownian increment at t = 1,  $W \sim \mathcal{N}^d(0, 1)$ , for all  $1 \le i < j \le d$ , we generate estimated Lévy area associated to W as follows:

$$\hat{b}^{(i,j)} = \text{PairNN}_{\theta}((H^{(i)}, Z^{(i)}), (H^{(j)}, Z^{(j)}))$$
(12)

$$\widetilde{A}^{(i,j)} = H^{(i)}W^{(j)} - H^{(j)}_{1}W^{(i)} + \widetilde{b}^{(i,j)}$$
(13)

Let  $\mathbf{w} \in \mathbb{R}^{N \times d}$  be N samples of Brownian increment and the associated  $\widetilde{\mathbf{A}} \in \mathbb{R}^{N \times a}$  generated according to Equations (12) and (13), then we construct new samples using Chen-combine defined

in Algorithm 3:

$$(\mathbf{w}_{Chen}, \mathbf{A}_{Chen}) \coloneqq Chen-combine(\mathbf{w}, \mathbf{A}).$$

For  $n \geq 1$ , let  $\mathfrak{g}_n$  be the Lie algebra of the unitary matrix group  $U_n$ . Recall EUCF<sub>n</sub> from in Definition 4.3, and let  $\mathcal{M} = \{M_i\}_{i=1}^M$ ,  $M_i \in L(\mathbb{R}^{d+a}, \mathfrak{g}_n)$  be a collection of linear mappings onto  $\mathfrak{g}_n$ , each of them parametrized by an element in  $\mathbb{R}^{(d+a)\times \dim(\mathfrak{g}_n)}$ .  $\mathcal{M}$  will play the role of the discriminator. We define the loss function as the distance between  $(\mathbf{w}, \widetilde{\mathbf{A}})$  and  $(\mathbf{w}_{\text{Chen}}, \widetilde{\mathbf{A}}_{\text{Chen}})$ 

$$Loss(\theta, \mathcal{M}; \mathbf{w}) \coloneqq EUCFD_n((\mathbf{w}, \widetilde{\mathbf{A}}), (\mathbf{w}_{Chen}, \widetilde{\mathbf{A}}_{Chen}))$$
$$= \frac{1}{M} \left[ \sum_{i=1}^{M} \left\| EUCF_n(\mathbf{w}, \widetilde{\mathbf{A}})(M_i) - EUCF_n(\mathbf{w}_{Chen}, \widetilde{\mathbf{A}}_{Chen})(M_i) \right\|_{HS} \right]$$

Finally, the training is performed with respect to the following min-max game

$$\min_{\theta} \max_{\mathcal{M}} \operatorname{Loss}(\theta, \mathcal{M}; \mathbf{w})$$

The training algorithm and flowchart are described in Algorithm 4 and Figure 7.

### Algorithm 4 Training algorithm for LévyGAN

**Input:** *d*- Brownian dimension, *a*- Lévy area dimension, *n* - Lie algebra degree, *M* - number of linear mappings onto  $\mathfrak{g}_n$ , PairNN<sub> $\theta$ </sub> - generator,  $\mathcal{M} \in \mathbb{R}^{M \times (d+a) \times \dim(\mathfrak{g}_n)}$  - discriminator, iter<sub>*d*</sub> - number of discriminator updates per generator update, bsz - batch size,  $\eta_g$  learning rate of generator,  $\eta_d$  learning rate of discriminator.

while  $\theta$ ,  $\mathcal{M}$  not converge do

for 
$$i \in (1, ..., iter_d)$$
 do  
Sample  $\mathbf{w} \sim \mathcal{N}^d(0, 1), (\mathbf{h}, \mathbf{z}) \sim \mathcal{N}^d(0, 12) \times \mathcal{N}^{d \times z}(0, 1)$  of size 2B.  
 $\widetilde{\mathbf{b}}^{(i,j)} \leftarrow \operatorname{PairNN}_{\theta}((\mathbf{h}^{(i)}, \mathbf{z}^{(i)}), (\mathbf{h}^{(j)}, \mathbf{z}^{(j)}))$  for  $1 \leq i < j \leq d$   
 $\xi_0 \leftarrow \operatorname{Rad}(1/2), \quad \boldsymbol{\xi} \leftarrow \operatorname{Rad}^d(1/2)$   
 $\widetilde{\mathbf{A}} \leftarrow \operatorname{BF}(\mathbf{w}, \mathbf{h}, \widetilde{\mathbf{b}}, \xi_0, \boldsymbol{\xi})$   
 $\mathbf{w}_{\operatorname{Chen}}, \widetilde{\mathbf{A}}_{\operatorname{Chen}} \leftarrow \operatorname{Chen-combine}(\mathbf{w}, \widetilde{\mathbf{A}})$   
 $\operatorname{Loss}(\theta, \mathcal{M}; \mathbf{w}) \leftarrow \operatorname{EUCFD}_n((\mathbf{w}, \widetilde{\mathbf{A}}), (\mathbf{w}_{\operatorname{Chen}}, \widetilde{\mathbf{A}}_{\operatorname{Chen}}))$   
 $\mathcal{M} \leftarrow \mathcal{M} - \eta_d \cdot \nabla_{\mathcal{M}}(-\operatorname{Loss}(\theta, \mathcal{M}; \mathbf{w}))$   $\triangleright$  Maximize the loss  
Sample  $\mathbf{w} \sim \mathcal{N}^d(0, 1), (\mathbf{h}, \mathbf{z}) \sim \mathcal{N}^d(0, 12) \times \mathcal{N}^{d \times z}(0, 1)$  of size 2B.  
 $\widetilde{\mathbf{b}}^{(i,j)} \leftarrow \operatorname{PairNN}_{\theta}((\mathbf{h}^{(i)}, \mathbf{z}^{(i)}), (\mathbf{h}^{(j)}, \mathbf{z}^{(j)}))$  for  $1 \leq i < j \leq d$   
 $\xi_0 \leftarrow \operatorname{Rad}(1/2), \quad \boldsymbol{\xi} \leftarrow \operatorname{Rad}^d(1/2)$   
 $\widetilde{\mathbf{A}} \leftarrow \operatorname{BF}(\mathbf{w}, \mathbf{h}, \widetilde{\mathbf{b}}, \xi_0, \boldsymbol{\xi})$   
 $\mathbf{w}_{\operatorname{Chen}}, \widetilde{\mathbf{A}}_{\operatorname{Chen}} \leftarrow \operatorname{Chen-combine}(\mathbf{w}, \widetilde{\mathbf{A}})$   
 $\operatorname{Loss}(\theta, \mathcal{M}; \mathbf{w}) \leftarrow \operatorname{EUCFD}_n((\mathbf{w}, \widetilde{\mathbf{A}}), (\mathbf{w}_{\operatorname{Chen}}, \widetilde{\mathbf{A}}_{\operatorname{Chen}}))$   
 $\theta \leftarrow \theta - \eta_d \cdot \nabla_{\theta} \operatorname{Loss}(\theta, \mathcal{M}; \mathbf{w})$   $\triangleright$  Minimize the loss  
return PairNN<sub>\text{\text{black}}, \mathcal{M}</sub>

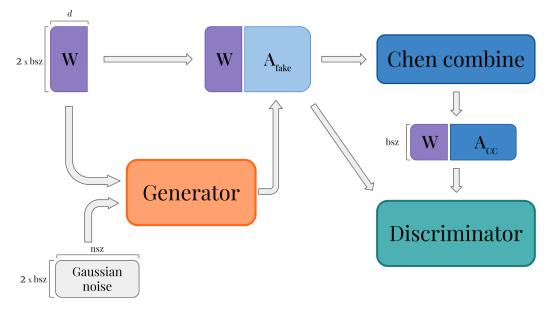


Figure 7: A schematic of LévyGAN.

*Remark* 5.2. One can interpret Chen training as a type of adaptive training, where the "almost true" target data  $\widetilde{A}_{Chen}$  is always just sufficiently better than the generator's output, that training can progress effectively. Thus, instead of requiring large datasets of "true" samples, which are costly to generate and difficult to handle, we can now very efficiently generate new "true" data on the fly, of any desired quantity and of just the right precision.

### 6 Numerical Results

We train the model in d = 4. Note that by the architecture of the generator, the model can be used to generate Brownian Lévy area for any  $d' \le d$ . The model can be also used to generate Lévy area for any d' > d, however, the performance might be deteriorated as training is not done for higher dimensions. We assess the performance of our model via the following metrics:

- 1) Marginal 2-Wasserstein metric.
- 2) Cross moment metric.
- 3) Characteristic Function Distance, using Maximum Mean Discrepancy with different kernels.

A detailed explanation of each test metric can be found in Appendix D.

We compare with two baselines: Foster's and Davie's moment matching generator [Fos20; Dav14], and we regard the truncated Fourier series [KR22] of Lévy area up to an  $L^2$  precision of  $10^{-4}$  as "true" samples.

Finally, we provide a numerical SDE example for the log-Heston model using different estimators for fake Lévy area.

We conducted a wide range of hyper-parameter grid-search, by evaluating the model performance according to the marginal 2-Wasserstein metric, we found the best performing model whose architecture is described as follows:

- Feed-forward Neural Network with 3 hidden layers and 16 hidden dimensions.
- LeakyRelu activation function with slope = 0.01.
- Gaussian noise with d = 4.

The details of the grid-search are covered in Appendix E.

Test Metric	LévyGAN	Foster	Davie	Fourier series	
Computational time (s)	0.019	0.0071	0.002	3.1	
Marginal $W_2 (10^{-2})$	$.246 \pm .013$	$.254\pm.010$	$2.03\pm.013$	$.27\pm0.008$	

Table 1: Marginal distribution fitting and computational efficiency for the different generative models. The generation is done using NVIDIA Quadro RTX 8000. The marginal  $W_2$  error is calculated with respect to the joint process generated by the Fourier series. The computational time is measured by generating  $2^{20}$  samples. The truncation level of the Fourier series given in the final column is much lower than that of the "true" samples. It has been chosen so that the performance is comparable to LévyGAN and Foster's method.

Dim	<b>Test Metrics</b>	LévyGAN	Foster	Davie
	Fourth moment	$.004\pm.002$	$.002\pm.002$	$.042 \pm .001$
2	Polynomial MMD $(10^{-5})$	$.341\pm.070$	$.654 \pm .131$	$.646 \pm .188$
	Gaussian MMD $(10^{-6})$	$1.47\pm.125$	$1.44 \pm .128$	$34.6\pm.683$
3	Fourth moment	$.004\pm.002$	$.004\pm.002$	$.043 \pm .001$
	Polynomial MMD $(10^{-5})$	$2.18 \pm .568$	$2.30\pm.732$	$2.26\pm.773$
	Gaussian MMD $(10^{-6})$	$1.87\pm.002$	$1.84 \pm .001$	$16.3\pm.001$
4	Fourth moment	$.004\pm.000$	$.006\pm.002$	$.043 \pm .002$
	Polynomial MMD $(10^{-5})$	$4.04 \pm .436$	$4.65 \pm 1.31$	$5.62\pm.808$
	Gaussian MMD $(10^{-6})$	$1.90 \pm .001$	$1.90 \pm .001$	$263\pm.003$

Table 2: Fourth moment and MMD-based metrics across different models and Brownian dimensions.

#### 6.1 SDE Example

In this section, we will demonstrate how "fake" Lévy area can be used within SDE numerics to achieve both high order weak convergence as well as Multilevel Monte Carlo (MLMC) variance reduction. Although the synthetic Lévy area only needs to exhibit the correct mean and covariance to give high order weak convergence, we show that the bias introduced by the MLMC estimator is negligible in practice due to the small Chen error inherent in our generative model. A secondary motivation is to compare the various Lévy area generators and show that our GAN-based approach performs indistinguishably from previous state-of-the-art methods – whilst taking less time to generate samples.

Consider the Itô SDE from Equation (1)

$$dX_t = f(X_t)dt + \sum_{i=1}^d g_i(X_t)dW_t^{(i)}, \ X_0 = x_0,$$

where the solution X takes values in  $\mathbb{R}^e$ . To estimate the solution to Section 6.1 one typically uses a discretisation scheme that generates approximate sample paths of the solution X. Often the objective is to approximate quantities of the form

$$\mathbb{E}\left[\varphi(X) \mid X_0 = x_0\right],\tag{14}$$

where  $\varphi$  may depend on the whole sample path  $(X_t)_{t \in [0,T]}$ , though commonly it is only a function of the solution  $X_T$  at the terminal time T. To measure the error of a particular discretisation scheme, there are two standard metrics: weak and strong error. We will only evaluate the weak error for reasons discussed in Appendix G.1. To accurately determine the error of various numerical schemes, we seek a multidimensional SDE and a quantity of the form (14) which is known semi-analytically. Thankfully, such an example exists: the price of a European call option under the log-Heston model. The stochastic volatility model is defined by the following two-dimensional SDE:

$$dU_t = \left(r - \frac{1}{2}V_t\right)dt + \sqrt{V_t}dW_t^{(1)}, \ U_0 \in \mathbb{R}$$
  
$$dV_t = \kappa(\theta - V_t)dt + \sigma\sqrt{V_t}dW_t^{(2)}, \ V_0 > 0,$$
  
(15)

for a pair of independent Brownian motions  $W^{(1)}$  and  $W^{(2)}$ . To ensure the volatility term V remains positive, we must enforce the Feller condition  $2\kappa\theta - \sigma^2 > 0$ . The payoff of a European call option for a price process S with  $S := \exp(U)$  is given by

$$\varphi(S) := e^{-rT} \left( e^{U_T} - K \right)^+$$

where r is the discount rate, K the strike price, and T the maturity. For the derivation and form of the semi-analytic formula for the expected value of the above, we refer the reader to [Ter22] and [Cri15].

#### 6.2 Numerical Results

We compare four discretisation schemes combined with multilevel Monte-Carlo (MLMC) [Gil08]. We briefly recall that MLMC is based on the idea of a telescoping sum of expectations. Indeed, assume we have L levels, and that  $Y^l$  is an estimator for X, based on a discretisation scheme with step-size  $h_l$ , then we may write

$$\mathbb{E}\left[\varphi(Y^{L})\right] = \sum_{l=1}^{L} \mathbb{E}\left[\varphi(Y^{l}) - \varphi(Y^{l-1})\right],$$

with  $Y^0 \equiv 0$ . The MLMC estimator is then defined by

$$\overline{\varphi}_{n_1,\dots,n_L} = \sum_{l=0}^{L} \widehat{\varphi}_{n_l}, \quad \text{where} \quad \widehat{\varphi}_{n_l} = \frac{1}{n_l} \sum_{i=1}^{n_l} \left( \varphi(Y_l^{i,l}) - \varphi(Y_{l-1}^{i,l}) \right). \tag{16}$$

It is important to note that the pairs  $(Y_l^{i,l}, Y_{l-1}^{i,l})$  are coupled: the underlying Brownian path for each member of the pair is the same. In our case, the path on the lower level will be coarse (i.e. a large step size) and the higher level will be fine (i.e. a small step size). The standard condition used to ensure convergence of the telescoping sum of expectations is given by

$$\mathbb{E}\left[\varphi(Y_l^{\cdot,l})\right] = \mathbb{E}\left[\varphi(Y_l^{\cdot,l+1})\right].$$

However, when incorporating a fake Lévy area term, our coupling at each level is defined as follows.

- 1) The Brownian increments for the fine path  $Y_l^{,l}$  are generated with step size  $h_l$ , with the increments fake Lévy area generated using some estimator  $\widetilde{A}^{h_l}$ .
- 2) The Brownian increments on the coarse path  $Y_{l-1}^{,l}$  are computed by pairwise summing the increments of the fine path. The fake Lévy area used on the coarse path is computed using one iteration of Chen's identity applied to the increments and areas of the fine path.

This scheme however introduces a bias; namely, the distribution of the fake Lévy area used for the fine path at level l will not be the same as the distribution of Lévy area used for the coarse path at level l + 1. We may write the effect of this by amending the telescoping expectation to be

$$\sum_{l=1}^{L} \mathbb{E}\left[\varphi\left(Y^{l}(\widetilde{A}^{h_{l}})\right) - \varphi\left(Y^{l-1}(\widetilde{A}^{h_{l}}_{CC})\right)\right] = \underbrace{\sum_{l=1}^{L} \mathbb{E}\left[\varphi\left(Y^{l}(\widetilde{A}^{h_{l}})\right) - \varphi\left(Y^{l-1}(\widetilde{A}^{h_{l-1}})\right)\right]}_{\text{desired telescoping expectation}} + \underbrace{\sum_{l=1}^{L} \mathbb{E}\left[\varphi\left(Y^{l-1}(\widetilde{A}^{h_{l-1}})\right) - \varphi\left(Y^{l-1}(\widetilde{A}^{h_{l}}_{CC})\right)\right]}_{\text{bias term}}$$

where we have emphasised the dependence of the fine level on the fake area  $\widetilde{A}^{h_l}$  and dependence of the coarse level of one Chen iteration of this fake area, denoted by  $\widetilde{A}_{CC}^{h_l}$ . The bias introduced is

exactly the second sum. We aim to show empirically that this sum is small in comparison to the size of the Monte-Carlo error. In order to minimise this sum, the distribution of an estimator  $\tilde{A}$  must be as close as possible to the distribution Chen-combine( $\tilde{A}$ ); exactly the criterion used to train our generator.

The four numerical schemes in the comparison are: no-area Milstein, antithetic Milstein [GS14], the Strang splitting method, and a "Strang" log-ODE method. Only the final method incorporates the fake Lévy area. For details on the schemes see Appendix G.2. The first two schemes were included to demonstrate that the variance reduction rate and weak error rate of the Strang log-ODE method is increased in comparison to two popular methods that achieve a weak error rate of O(h). The numerical simulations were performed with a constant time-step  $h_l$  on each level satisfying  $h_l = \frac{1}{2}h_{l-1}$ . Similarly the number of sample paths on each level satisfies  $n_l = \frac{1}{2}n_{l-1}$  with  $n_0 = 2^{27}$ . This means that the computational effort on each level is approximately constant. We repeat the experiment fifty times and shade the standard deviation of the empirical error at each level. We fix the log-Heston model parameters to be T = 1, r = 0.1, K = 20,  $\kappa = 2$ ,  $\theta = 0.1$ ,  $\sigma = 0.6$ ,  $U_0 = \log(20)$ , and  $V_0 = 2$ . The following plots report the multilevel variance defined by

$$\operatorname{Var}\left[\varphi\left(Y_{l}^{\cdot,l}\right)-\varphi\left(Y_{l-1}^{\cdot,l}\right)\right],$$

and the empirical error given by

$$\left|\overline{\varphi}_{n_1,\ldots,n_l}-P_{\text{true}}\right|,$$

where  $P_{\text{true}}$  is the true price of the call option under the log-Heston model.

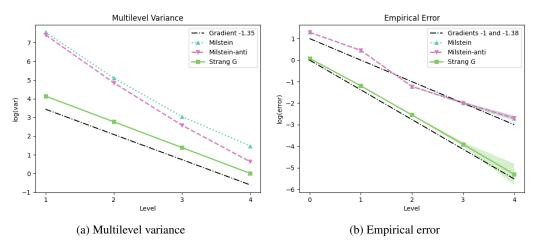


Figure 8: Logarithmic plots of multilevel variance and empirical error for the Milstein without area, Milstein antithetic and Strang log-ODE schemes. Here "Strang G" indicates that the fake Lévy area from our generative model was used.

In Figure 8a we see that the multilevel level variance of the Strang log-ODE method decreases at an approximate rate of  $O(h^{1.35})$ . The rate for the Milstein antithetic scheme appears asymptotically similar, while the variance reduction rate for the standard Milstein method is clearly worse. As expected, the weak convergence rate of both the Milstein and Milstein antithetic schemes is of order O(h), while the weak rate for the Strang log-ODE with fake Lévy area is approximately  $O(h^{1.3})$ . It was conjectured in [FRS23] that the Strang log-ODE method should be able to attain a weak convergence rate  $O(h^2)$ ; one potential explanation for the discrepancy with this prediction is the payoff function not being smooth.

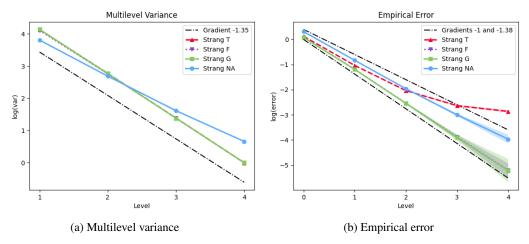


Figure 9: Logarithmic plots of multilevel variance and empirical error for the Strang log-ODE scheme using three different fake Lévy areas. Here "Strang T" indicates that the fake Lévy area is an independent Rademacher random variable with the same variance as Lévy area (the same additional random variable that appears in the Talay scheme), and "Strang F" denotes Foster's approximation. The "Strang NA" line denotes the usual Strang splitting method.

When using a fake Lévy area in MLMC, a key factor for the performance of the scheme is how close the distribution of a Chen combined sample of Brownian motion and fake Lévy area to the distribution before performing the combine operation. Since we have trained our model using Chen training, we succeed in matching the distributions well enough to match and even outperform Foster's method. It is clear that it is not enough for the fake Lévy area simply to match the mean and variance of true Lévy area, as demonstrated by the poor performance of the "Strang T" method. However, we do note here that a schemes matching the conditional variance of Brownian motion given an increment performed similarly to Foster's method in previous experiments. We may also see from the performance of the Strang splitting method that without the fake Lévy area terms one achieves only a weak order convergence rate of O(h). It is interesting to note however, that Figures 9a and 9b indicates that the fake Lévy area need only match the mean and variance of true Lévy area to obtain improved variance reduction at each level. Even the "Strang T" method has the same variance reduction rate as the more sophisticated techniques despite having poor weak convergence properties.

We conclude this section by reiterating that the use of extra random variables to attain higher order weak convergence has become a popular technique, see for example [Tal90; NV08; NN09]. But, to the best of our knowledge, it has not yet been observed that the use of fake Lévy area combined with standard multilevel Monte-Carlo can also achieve high order weak convergence.

# 7 Conclusion and Open Directions

While stochastic analysis techniques are often used in generative deep learning, this article appears to be one of the first examples where deep learning methodology has provided meaningful results in an application to stochastic analysis. Indeed, we have demonstrated a proof of concept that the techniques used in LévyGAN have a place in the field of numerical solutions to SDEs. We remark here though, that careful consideration of the domain-specific analytical properties was required. In particular, regardless of the network size or architecture, LévyGAN in its initial form was an order of magnitude less accurate without the inclusion of both bridge-flipping and Pair-net.

One open direction for future research is a careful analysis of the conditions required on the fake Lévy area in order to achieve optimal convergence rates for the MLMC scheme discussed in Section 6.2. More applications of fake Lévy area may be found in the field of stochastic flows and accurate approximations to the level two rough path of Brownian motion.

An application of particular interest would be a GAN-based adaptive SDE solver. That is, a method that first generates a coarsely discretised path, before checking whether the step-size of the solver should be reduced. Such functionality is desirable for use in Neural SDEs [Li+20b; Kid+21a;

Kid+21b] and Logsig-RNN generators [Ni+21], which are both powerful methods for modelling noisy time series data. In the context of Lévy area generation, this would require the ability to generate Lévy area and Brownian increments over two half intervals given the Lévy area and Brownian increment over the larger interval. One approach would be to use the analytical characteristic function given in [GQ12] which provides the joint characteristic function evaluated at multiple time points. However, we expect the training time to be rather long, since the evaluation of the characteristic function involves solving a recursive system of matrix Ricatti equations in addition to a system of independent linear matrix ODEs of order one.

Finally, it may be possible to extend the Chen-training approach. This might take two forms: either in deriving a Chen type relation for higher order terms in the polynomial expansion of Brownian motion (e.g. for H and b) or for the generation of higher order terms in the log-signature of Brownian motion (and potentially other processes which also possess scaling properties similar to Brownian Motion). For example, extending Chen-training to train a LévyGan model for "space-space-time" Lévy area [FLO20, Definition 3.8], could lead to second order numerical methods for SDEs with scalar noise.

### Acknowledgments and Disclosure of Funding

TC, JF and HN were supported by the EPSRC Programme Grant"DataSig" EP/S026347/1. HN was also supported by the Alan Turing Institute under the EPSRC grant EP/N5101. JF was also supported by the Department of Mathematical Sciences at the University of Bath, the Maths4DL programme under EPSRC grant EP/V026259/1 and the Alan Turing Institute. AJ was supported by the Public Scholarship, Development, Disability and Maintenance Fund of the Republic of Slovenia during his undergraduate and masters study through the Ad Futura scholarship. WFT was supported by the EPSRC Centre for Doctoral Training in Mathematics of Random Systems: Analysis, Modelling and Simulation (EP/S023925/1). The authors are grateful to Veronika Chronholm and Kanakira Terada for providing code which was then adapted for the numerical SDE tests in Section 6.2. HN and JT thank Terry Lyons and Hang Lou for useful discussions.

### References

[Bro+20]	A. Browning, D. Warne, K. Burrage, R. Baker, and M. Simpson. "Identifiability analysis for stochastic differential equation models in systems biology". In: <i>Journal of the Royal Society Interface</i> 17.173 (2020).
[CC80]	J. M. C. Clark and R. J. Cameron. "The maximum rate of convergence of discrete approximations for stochastic differential equations". In: <i>Stochastic Differential Systems Filtering and Control</i> . Springer Berlin Heidelberg, 1980, pp. 162–171.
[Che57]	KT. Chen. "Integration of Paths, Geometric Invariants and a Generalized Baker-Haus- dorff Formula". In: <i>Annals of Mathematics</i> 65.1 (1957), pp. 163–178.
[CL16]	I. Chevyrev and T. Lyons. "Characteristic functions of measures on geometric rough paths". In: <i>The Annals of Probability</i> 44.6 (2016), pp. 4049–4082.
[Cri15]	R. Crisostomo. An Analysis of the Heston Stochastic Volatility Model: Implementation and Calibration using Matlab. 2015. arXiv: 1502.02963.
[Csö81a]	S. Csörgő. "Limit Behaviour of the Empirical Characteristic Function". In: <i>The Annals of Probability</i> 9.1 (1981), pp. 130–144.
[Csö81b]	S. Csörgő. "Multivariate empirical characteristic functions". In: Zeitschrift für Wahrscheinlichkeitstheorie und Verwandte Gebiete 55.2 (1981), pp. 203–229.
[Dav14]	A. Davie. "KMT Theory Applied to Approximations of SDE". In: <i>Stochastic Analysis and Applications 2014</i> . Springer International Publishing, 2014, pp. 185–201.
[Dic07]	A. S. Dickinson. "Optimal Approximation of the Second Iterated Integral of Brownian Motion". In: <i>Stochastic Analysis and Applications</i> 25.5 (2007), pp. 1109–1128.
[FH22]	J. Foster and K. Habermann. "Brownian bridge expansions for Lévy area approximations and particular values of the Riemann zeta function". In: <i>Combinatorics, Probability and Computing</i> (2022), pp. 1–28.
[FL15]	G. Flint and T. Lyons. <i>Pathwise approximation of SDEs by coupling piecewise abelian rough paths</i> . 2015. arXiv: 1505.01298.

- [FLO20] J. Foster, T. Lyons, and H. Oberhauser. "An optimal polynomial approximation of Brownian motion". In: SIAM Journal on Numerical Analysis 58.3 (2020), pp. 1393– 1421.
- [FM77] A. Feuerverger and R. Mureika. "The Empirical Characteristic Function and Its Applications". In: *The Annals of Statistics* 5.1 (1977), pp. 88–97.
- [Fos20] J. Foster. "Numerical approximations for stochastic differential equations". PhD thesis. Oxford University, 2020.
- [FRS23] J. Foster, G. dos Reis, and C. Strange. *High order splitting methods for SDEs satisfying a commutativity condition*. 2023. arXiv: 2210.17543.
- [FSS20] A. Fatir Ansari, J. Scarlett, and H. Soh. "A Characteristic Function Approach to Deep Implicit Generative Modeling". In: 2020 IEEE/CVF Conference on Computer Vision and Pattern Recognition (CVPR). 2020.
- [FV10] P. Friz and N. Victoir. Multidimensional Stochastic Processes as Rough Paths: Theory and Applications. Cambridge Studies in Advanced Mathematics. Cambridge University Press, 2010.
- [Gil08] M. B. Giles. "Multilevel Monte Carlo Path Simulation". In: *Operations research* 56.3 (2008), pp. 607–617.
- [GL94] J. Gaines and T. Lyons. "Random Generation of Stochastic Area Integrals". In: *SIAM Journal on Applied Mathematics* 54.4 (1994), pp. 1132–1146.
- [Goo+14] I. Goodfellow, J. Pouget-Abadie, M. Mirza, B. Xu, D. Warde-Farley, S. Ozair, A. Courville, and Y. Bengio. "Generative Adversarial Nets". In: Advances in Neural Information Processing Systems. Vol. 27. 2014.
- [GQ12] X. Geng and Z. Qian. On the Finite Dimensional Joint Characteristic Function of Lévy's Stochastic Area Processes. 2012. arXiv: 1206.1241.
- [Gre81] W. H. Greub. "Linear Algebra". In: (1981).
- [GS14] M. B. Giles and L. Szpruch. "Antithetic multilevel Monte Carlo estimation for multidimensional SDEs without Lévy area simulation". In: *The Annals of Applied Probability* 24.4 (2014), pp. 1585–1620.
- [HN23] S. L. Hang Lou and H. Ni. *PCF-GAN: generating sequential data via the characteristic function of measures on the path space*. 2023. arXiv: 2305.12511.
- [HS83] K. Helmes and A. Schwane. "Levy's stochastic area formula in higher dimensions". In: *Journal of Functional Analysis* (1983).
- [Kid+21a] P. Kidger, J. Foster, X. Li, and T. Lyons. "Efficient and Accurate Gradients for Neural SDEs". In: Advances in Neural Information Processing Systems. Vol. 34. 2021, pp. 18747–18761.
- [Kid+21b] P. Kidger, J. Foster, X. Li, and T. J. Lyons. "Neural SDEs as Infinite-Dimensional GANs". In: *Proceedings of the 38th International Conference on Machine Learning*. Vol. 139. Proceedings of Machine Learning Research. PMLR, 2021, pp. 5453–5463.
- [KP92] P. Kloeden and E. Platen. Numerical solution of stochastic differential equations. Applications of Mathematics, Stochastic Modelling and Applied Probability, 23. Springer-Verlag, 1992.
- [KPW92] P. Kloeden, E. Platen, and I. Wright. "The approximation of multiple stochastic integrals". In: *Stochastic Analysis and Applications* 10.4 (1992), pp. 431–441.
- [KR22] F. Kastner and A. Rößler. An Analysis of Approximation Algorithms for Iterated Stochastic Integrals and a Julia and MATLAB Simulation Toolbox. 2022. arXiv: 2201.08424.
- [LCL07] T. J. Lyons, M. Caruana, and T. Lévy. Differential Equations Driven by Rough Paths. Ecole d'Eté de Probabilités de Saint-Flour XXXIV-2004. Springer Berlin, Heidelberg, 2007.
- [Li+19] X. Li, D. Wu, L. Mackey, and M. A. Erdogdu. "Stochastic Runge-Kutta Accelerates Langevin Monte Carlo and Beyond". In: Advances in Neural Information Processing Systems (2019).
- [Li+20a] S. Li, Z. Yu, M. Xiang, and D. Mandic. "Reciprocal adversarial learning via characteristic functions". In: Advances in Neural Information Processing Systems. Vol. 33. 2020, pp. 217–228.

- [Li+20b] X. Li, T.-K. L. Wong, R. T. Q. Chen, and D. K. Duvenaud. "Scalable Gradients and Variational Inference for Stochastic Differential Equations". In: *Proceedings of The 2nd Symposium on Advances in Approximate Bayesian Inference*. Vol. 118. 2020, pp. 1–28.
- [LM15] B. Leimkuhler and C. Matthews. Molecular Dynamics: With Deterministic and Stochastic Numerical Methods. Interdisciplinary Applied Mathematics, Springer, 2015.
- [Loè78] M. Loève. Probability theory II. Fourth edition. Graduate texts in mathematics ; 46. Springer, 1978.
- [MO14] M. Mirza and S. Osindero. *Conditional Generative Adversarial Nets.* 2014. arXiv: 1411.1784.
- [MR22] J. Mrongowius and A. Rößler. "On the approximation and simulation of iterated stochastic integrals and the corresponding Lévy areas in terms of a multidimensional Brownian motion". In: *Stochastic Analysis and Applications* 40.3 (2022), pp. 397–425.
- [MT04] G. N. Milstein and M. V. Tretyakov. *Stochastic Numerics for Mathematical Physics*. Berlin, Heidelberg: Springer Berlin Heidelberg, 2004.
- [Ni+21] H. Ni, L. Szpruch, M. Sabate-Vidales, B. Xiao, M. Wiese, and S. Liao. "Sig-Wasserstein GANs for time series generation". In: *Proceedings of the Second ACM International Conference on AI in Finance*. 2021, pp. 1–8.
- [NN09] M. Ninomiya and S. Ninomiya. "A new higher-order weak approximation scheme for stochastic differential equations and the Runge–Kutta method". In: *Finance and Stochastics* 13.3 (2009), pp. 415–443.
- [NT23] H. Ni and J. Tao. "A rough path approach for deriving the characteristic function of d-dimensional Brownian motion and its Levy Area". In: *Preprint* (2023).
- [NV08] S. Ninomiya and N. Victoir. "Weak Approximation of Stochastic Differential Equations and Application to Derivative Pricing". In: *Applied Mathematical Finance* 15.2 (2008), pp. 107–121.
- [PT85] E. Pardoux and D. Talay. "Discretization and simulation of stochastic differential equations". In: *Acta Applicandae Mathematica* 3.1 (1985), pp. 23–47.
- [Röß09] A. Rößler. "Second Order Runge–Kutta Methods for Itô Stochastic Differential Equations". In: SIAM Journal on Numerical Analysis 47.3 (2009), pp. 1713–1738.
- [Sca+09] F. Scarselli, M. Gori, A. C. Tsoi, M. Hagenbuchner, and G. Monfardini. "The Graph Neural Network Model". In: *IEEE Transactions on Neural Networks* 20.1 (2009), pp. 61– 80.
- [Shr04] S. Shreve. Stochastic Calculus for Finance II: Continuous-Time Models. Springer, 2004.
- [Sri+10] B. Sriperumbudurm, A. Gretton, K. Fukumizu, B. Schölkopf, and G. Lanckriet. "Hilbert Space Embeddings and Metrics on Probability Measures". In: *Journal of Machine Learning Research* 11.50 (2010), pp. 1517–1561.
- [Tal90] D. Talay. "Second-order discretization schemes of stochastic differential systems for the computation of the invariant law". In: *Stochastics and Stochastic Reports* 29.1 (1990), pp. 13–36.
- [Ter22] K. Terada. *Higher order methods and Multilevel Monte Carlo for SDEs in Finance*. Maters thesis, University of Edinburgh. 2022.
- [Wik01] M. Wiktorsson. "Joint characteristic function and simultaneous simulation of iterated Itô integrals for multiple independent Brownian motions". In: *The Annals of Applied Probability* 11.2 (2001), pp. 470–487.

### A Some Properties of the CFD

This short subsection summarises two key properties of the distance  $CFD_{\Lambda}$ . Namely, the following proposition shows that the distance between the empirical characteristic function and true characteristic function converges to zero almost surely as the number of observations tends to infinity. The second result demonstrates that by carefully choosing  $\Lambda \sim \nu$ , convergence in  $CFD_{\Lambda}$  implies weak convergence.

**Proposition A.1.** Let  $\{X_i\}_{i=1}^{\infty}$  be a collection of i.i.d.  $\mathbb{R}^n$  valued random variables, then

$$\lim_{n\to\infty} \mathbb{E}_{\Lambda\sim\nu}\left[\left|\widehat{\Phi}^n_X(\Lambda) - \Phi_X(\Lambda)\right|\right] \to 0 \text{ almost-surely}.$$

*Proof.* By [FM77; Csö81a; Csö81b], there exists a sequence of real numbers  $\{T_n\} \uparrow \infty$  such that almost-surely for every  $\varepsilon > 0$  there exists an N such that for every  $n \ge N$ 

$$\sup_{|\Lambda| \le T_n} \left| \widehat{\Phi}_X^n(\Lambda) - \Phi_X(\Lambda) \right| < \varepsilon.$$

It follows almost-surely for every  $\varepsilon > 0$  that

$$\mathbb{E}_{\Lambda \sim \nu} \left[ \left| \widehat{\Phi}_X^n(\Lambda) - \Phi_X(\Lambda) \right| \right] = \int \left| \widehat{\Phi}_X^n(\Lambda) - \Phi_X(\Lambda) \right| d\nu(\Lambda) \\ \leq \int_{|\Lambda| \leq T_n} \left| \widehat{\Phi}_X^n(\Lambda) - \Phi_X(\Lambda) \right| d\nu(\Lambda) + 2\nu(\{|\Lambda| \geq T_n\}) \\ \leq \varepsilon \nu(\{|\Lambda| \leq T_n\}) + 2\nu(\{|\Lambda| \geq T_n\}) \\ \to \varepsilon.$$

**Proposition A.2.** Let  $\nu$  be the Cauchy distribution on  $\mathbb{R}^n$  with location parameter 0 scale parameter  $\gamma$  and independent coordinates, then  $CFD_{\Lambda \sim \mu}$  metrizes the topology of weak convergence on  $\mathcal{P}(\mathbb{R}^n)$ .

*Proof.* We consider the case n = 1; the general case is a straightforward extension. If the law of a random variable T is that of a Cauchy distribution with location parameter 0 and scale parameter  $\gamma$ , then it is well known that its characteristic function is given by

$$\Phi_T(t) = e^{-\gamma|t|},$$

and has a density given by

$$f_T(x) = \frac{1}{2\pi} \int_{\mathbb{R}} e^{-itx} \Phi_T(t) \, \mathrm{d}t = \frac{1}{\pi \gamma \left(1 + \left(\frac{x}{\gamma}\right)^2\right)}.$$

It is clear that both  $\Phi_T$  and  $f_T$  are in  $L^1(\mathbb{R})$ , since

$$\int_{\mathbb{R}} \Phi_T(t) \, \mathrm{d}t = \frac{2}{\gamma}, \text{ and } \int_{\mathbb{R}} f_T(x) \, \mathrm{d}x = 1.$$

We also observe that

$$\int_{\mathbb{R}} \frac{1}{f_T(x)(1+\left|x\right|^4)} \, \mathrm{d}x \le 2\pi\gamma \int_0^\infty \frac{\left(1+\frac{\left|x\right|}{\gamma}\right)^2}{(1+\left|x\right|)^4} \, \mathrm{d}x < \infty.$$

An application of [Sri+10], the uniform boundedness of characteristic functions in  $L^{\infty}(\mu)$ , and a standard interpolation argument yields that  $CFD_{\Lambda \sim \mu}$  metrizes weak convergence.

### **B** Proof of the Chen-Uniqueness Theorem

Here we present the proofs of our main theoretical contributions. Firstly, we prove that the joint law of a Brownian increment and its Lévy area is the unique distribution that is invariant under an iteration of the Chen-combine operation.

**Theorem 4.1** (Distributional uniqueness of Lévy area under Chen's relation). Suppose  $\mu$  is a mean zero probability distribution on  $\mathbb{R}^d \times \mathbb{R}^{d \times d}$  with the following properties:

(i) If 
$$(V, Z) \sim \mu$$
, then  $V \sim \mathcal{N}^d(0, 1)$ 

(*ii*) If 
$$(V_i, Z_i) \stackrel{i.i.u.}{\sim} \mu$$
 for  $i = 1, 2$ , then

i i d

$$V_3 \coloneqq \frac{1}{\sqrt{2}} \left( V_1 + V_2 \right), \ \ Z_3 \coloneqq \frac{1}{2} Z_1 + \frac{1}{2} Z_2 + \frac{1}{4} \left( V_1 \otimes V_2 - V_2 \otimes V_1 \right)$$
(11)

is also distributed according to  $\mu$ .

Then  $\mu$  is the distribution of  $(W_{0,1}, A_{0,1})$  where A is the Lévy area process associated with a d-dimensional Brownian motion W.

*Proof.* Let  $(\Omega, \mathcal{F}, \mathbb{P})$  be a probability space carrying for each  $N \in \mathbb{N}$  a sequence of random variables  $(V_i^{N,N}, Z_i^{N,N})_{i=1}^{2^N} \stackrel{\text{i.i.d.}}{\sim} \mu$ . For each N define via backward recursion the sequences  $(V_i^{k,N}, Z_i^{k,N})_{i=1}^{2^k}$  for  $k = 0, 1, \ldots, N - 1$  by

$$V_i^{k,N} = \frac{1}{\sqrt{2}} \left( V_{2i-1}^{k+1,N} + V_{2i}^{k+1,N} \right)$$
 and (17)

$$Z_{i}^{k,N} = \frac{1}{2} \left( V_{2i-1}^{k+1,N} + V_{2i}^{k+1,N} \right) + \frac{1}{4} \left( V_{2i-1}^{k+1,N} \otimes V_{2i}^{k+1,N} - V_{2i}^{k+1} \otimes V_{2i-1}^{k+1,N} \right).$$
(18)

By the assumptions on  $\mu$  it follows that  $(V_i^{k,N}, Z_i^{k,N})_{i=1}^{2^k} \stackrel{\text{i.i.d.}}{\sim} \mu$  for every k. Now define

$$X_k^N = \left(\frac{1}{2^{k/2}}\sum_{i=1}^{2^k} V_i^{k,N}, \frac{1}{2^n}\sum_{i=1}^{2^k} Z_i^{k,N}\right) \text{ for } k = 0, \dots, N,$$
(19)

noting that  $X_0^N = \left(V_1^{0,N}, Z_1^{0,N}\right) \sim \mu$ . For every N we have the telescoping sum

$$X_0^N = \sum_{k=1}^{N-1} \left( X_{k-1}^N - X_k^N \right) + X_N^N,$$

and since by Equations (17) and (18)

$$X_{k-1}^N - X_k^N = \frac{1}{2^{k+1}} \left( 0, \sum_{i=1}^{2^{k-1}} V_{2i-1}^{k,N} \otimes V_{2i}^{k,N} - V_{2i}^{k,N} \otimes V_{2i-1}^{k,N} \right),$$

this relation may be rewritten as

$$X_0^N = \left(\frac{1}{2^{N/2}}\sum_{i=1}^{2^N} V_i^{N,N}, \sum_{k=1}^N \frac{1}{2^{k+1}}\sum_{i=1}^{2^{k-1}} V_{2i-1}^{k,N} \otimes V_{2i}^{k,N} - V_{2i}^{k,N} \otimes V_{2i-1}^{k,N}\right) + \left(0, \frac{1}{2^N}\sum_{i=1}^{2^N} Z_i^{N,N}\right).$$

The left-hand side has distribution  $\mu$  independent of N, while on the right-hand side the second term tends to zero in probability, while the first term can be recognised as having the distribution

$$\left(W_{0,1}^{D_N},\operatorname{Area}\left(W_{0,1}^{D_N}\right)\right) \xrightarrow{d} \left(W_{0,1},A_{0,1}\right) \text{ as } N \to \infty,$$

where  $W^{D_N}$  is the piecewise linear approximation to Brownian motion along the  $N^{\text{th}}$  diadic partition  $D_N$  of [0,1]. Here  $\text{Area}(W^{D_N}_{0,1})$  denotes the Lévy area of the piecewise linear approximation. The convergence in distribution follows from Donsker's theorem for enhanced Brownian motion [FV10, Theorem 13.33]. The proof is concluded by an application of Slutsky's theorem.

Remark B.1. To see that

$$\sum_{k=1}^{N} \frac{1}{2^{k+1}} \sum_{i=1}^{2^{k-1}} V_{2i-1}^{k,N} \otimes V_{2i}^{k,N} - V_{2i}^{k,N} \otimes V_{2i-1}^{k,N}$$

has the distribution of the Lévy area of the piecewise linear approximation of Brownian motion on the diadic partition  $D^N$ , one can note that for each k = 1, ..., N, the summand is the signed area between the piecewise linear approximation on  $D^k$  and the piecewise linear approximation on the coarser partition  $D^{k-1}$ . For a piecewise linear path, the Lévy area is given by the sum of these enclosed areas. Alternatively, one can show via induction that the sum may be rearranged to give the trapezium rule applied on  $D^N$  to the Lévy area of the piecewise linear approximation on the same partition. The trapezium rule in this case will be exact.

If one additionally assumes that the distribution  $\mu$  has finite variance, then an alternative proof is possible utilising Wasserstein distances.

**Theorem B.2** (Distributional Uniqueness of Lévy area under Chen's relation (finite variance)). Suppose a distribution  $\mu$  on  $\mathbb{R}^d \times \mathbb{R}^{d \times d}$  has the following properties:

(i) If 
$$(V, Z) \sim \mu$$
, where  $V \in \mathbb{R}^d$ ,  $Z \in \mathbb{R}^{d \times d}$ , then  
•  $V \sim \mathcal{N}^d(0, 1)$ ,  
•  $\mathbb{E} Z = 0$ ,  
•  $\operatorname{var}(Z) < \infty$ ;  
(ii) If  $(V_1, Z_1), (V_2, Z_2) \sim \mu$ , are i.i.d. tuples, and we define  
 $V_3 := \frac{1}{\sqrt{2}} (V_1 + V_2), \quad Z_3 := \frac{1}{2} Z_1 + \frac{1}{2} Z_2 + \frac{1}{4} (V_1 \otimes V_2 - V_2 \otimes V_1)$ ,

then 
$$(V_3, Z_3) \sim \mu$$

Then  $\mu$  is the distribution of  $(W_{0,1}, A_1)$  where A is the Lévy area process associated with a ddimensional Brownian motion W.

(20)

*Proof.* Denote the distribution of  $(W_{0,1}, A_1)$  by  $\nu$ . We will try to estimate the 2-Wasserstein metric  $W_2(\mu, \nu)$ , and show that it is 0. Since  $W_2$  is a metric, that means that  $\mu = \nu$ . Since the Wasserstein metric is defined using an infimum over all couplings  $\gamma$ , an upper bound on it can be obtained by picking a particular coupling and computing the  $L^2$  distance between (Z, V) and  $(A_{0,1}, W_1)$  under that coupling.

Let  $K \in \mathbb{N}$  be a number and let  $(Z_n^K, V_n^K)$  (for  $n = 1, 2, ..., 2^K$ ) be independent random variables drawn from  $\mu$  (the superscript K is an index, not a power). We will repeatedly apply (20) in a binary-tree fashion to combine all of these random variables into  $(Z_1^0, V_1^0)$ . Provided we are at layer  $k \ge K$ , consisting of  $\{(Z_n^k, V_n^k) : 1 \le n \le 2^k\}$ , we can produce layer k - 1 by setting

$$Z_n^{k-1} \coloneqq \frac{1}{2} Z_{2n-1}^k + \frac{1}{4} Z_{2n}^k + \frac{1}{2} \left( V_{2n-1}^k \otimes V_{2n}^k - V_{2n}^k \otimes V_{2n-1}^k \right),$$
$$V_n^{k-1} \coloneqq \frac{1}{\sqrt{2}} \left( V_{2n-1}^k + V_{2n}^k \right).$$

If the random variables  $\{(Z_n^k, V_n^k) : 1 \le n \le 2^k\}$  are independent and  $\mu$ -distributed, then by (ii), so are  $\{(Z_n^{k-1}, V_n^{k-1}) : 1 \le n \le 2^{k-1}\}$ . By induction we conclude that  $(Z_1^0, V_1^0) \sim \mu$ .

Furthermore,  $Z_1^0$  can be decomposed into a sum

$$Z_1^0 = D + \sum_{n=1}^{2^K} 2^{-K} Z_n^K,$$

where D is a rather complicated sum of correction terms of the form  $V_{2n-1} \otimes V_{2n} - V_{2n} \otimes V_{2n-1}$ , but does not depend on any of the  $Z_n^K$  (that is not to say it is independent of them, just doesn't contain them).

Since Chen's relation holds for  $(A_{0,1}, W_1)$ , we can perform the same procedure with independent random variables  $(A_{0,1}^K(n), W_1^K(n))$  (we omit the subscripts  $_{0,1}$  and  $_1$  when there is no ambiguity) and obtain

$$A^{0} = D' + \sum_{n=1}^{2^{K}} 2^{-K} A^{K}(n)$$

where D' is again a weighted sum of the  $W^{K}(n)$ .

Now introduce the coupling  $\gamma$ :

- 1)  $W^{K}(n) = V_{n}^{K}$  for all  $n = 1, ..., 2^{K}$  (this is possible, since by definition  $W^{K}(n)$  and  $V_{n}^{K}$  have the same marginals).
- 2) For any fixed n, the dependence between  $A^{K}(n)$  and  $Z_{n}^{K}$  is unspecified, except that they both depend on  $V_{n}^{K}$  (but so far it is unknown whether the marginals of  $A^{K}(n)$  and  $Z_{n}^{K}$  are equal).
- 3) The tuples  $\left\{ \left( A^K(n), Z_n^K, V_n^K \right) : 1 \le n \le 2^K \right\}$  are independent.

Using this we can estimate the 2-Wasserstein distance

$$\begin{split} \left(\mathcal{W}_{2}(\mu,\nu)\right)^{2} &\leq \mathbb{E}_{\gamma} \left[ \left\| \left(A^{0},W^{0}\right) - \left(Z^{0},V^{0}\right) \right\|_{2}^{2} \right] = \mathbb{E}_{\gamma} \left[ \left\| A^{0} - Z^{0} \right\|_{2}^{2} \right] \\ &= \mathbb{E}_{\gamma} \left[ \left\| D' + \sum_{n=1}^{2^{K}} 2^{-K} A^{K}(n) - D + \sum_{n=1}^{2^{K}} 2^{-K} Z_{n}^{K} \right\|_{2}^{2} \right] \\ &= \mathbb{E}_{\gamma} \left[ \left\| \sum_{n=1}^{2^{K}} 2^{-K} \left( A^{K}(n) - Z_{n}^{K} \right) \right\|_{2}^{2} \right] \\ &= \sum_{n=1}^{2^{K}} \mathbb{E}_{\gamma} \left[ \left\| 2^{-K} \left( A^{K}(n) - Z_{n}^{K} \right) \right\|_{2}^{2} \right] \\ &= \sum_{n=1}^{2^{K}} 2^{-2K} \mathbb{E}_{\gamma} \left[ \left\| A^{K}(n) - Z_{n}^{K} \right\|_{2}^{2} \right] \\ &\leq 2^{-K} \cdot 4 \max\{ \operatorname{var}(A^{K}(n)), \operatorname{var}(Z_{n}^{K}) \} = C 2^{-K}, \end{split}$$

where C is some finite constant independent of K.

Since  $W_2$  is a metric, this implies that  $\mu = \nu$  as required.

We conclude this section with a result that heuristically says that the error between an estimator of Lévy area and the true distribution is bounded above by an explicit constant multiplied by the error between the estimator and one iteration of Chen-combine applied to the estimator. Let W be a *d*-dimensional Brownian motion and  $A \in \mathbb{R}^{d \times d}$  be its associated Lévy area process. Let  $\mu$  be a measure on  $\mathbb{R}^d \times \mathbb{R}^{d \times d}$  and write  $(X, Z) \sim \mu$  if for all  $z \in \mathbb{R}^{d \times d}$ ,  $x \in \mathbb{R}^d \ \mathbb{P}(Z \in dz, X \in dx) = \mu(dz \times dx)$ .

**Theorem B.3** (Chen error bound). Let W be a d-dimensional Brownian motion and  $A \in \mathbb{R}^{d \times d}$ be its associated Lévy area process. Given a suitable square integrable, zero mean measure  $\mu$  on  $\mathbb{R}^d \times \mathbb{R}^{d \times d}$ , define the "Lévy-error" of  $\mu$  as

$$\boldsymbol{\varepsilon}_{L\acute{v}\boldsymbol{v}}^{2} \coloneqq \inf_{Z \in \Gamma} \mathbb{E}\left[ \left\| Z - A_{0,1} \right\|_{2}^{2} \right], \tag{21}$$

where  $\Gamma$  is the set of all random variables Z such that  $(W_{0,1}, Z) \sim \mu$ , and  $\|\cdot\|_2$  is the usual  $l^2$  norm defined on matrices. Let  $Z_1, Z_2$  be independent random variables with distributions given

by  $(\sqrt{2}W_{0,\frac{1}{2}}, Z_1) \sim \mu$  and  $(\sqrt{2}W_{\frac{1}{2},1}, Z_2) \sim \mu$ . The assumed independence is possible by the independence of  $W_{0,\frac{1}{2}}$  and  $W_{\frac{1}{2},1}$ . Write

$$D \coloneqq \left( W_{0,\frac{1}{2}} \otimes W_{\frac{1}{2},1} - W_{\frac{1}{2},1} \otimes W_{0,\frac{1}{2}} \right), \text{ and } \widehat{Z} \coloneqq \frac{1}{2} \left( Z_1 + Z_2 + D \right)$$

for the Chen-combine of  $Z_1$  and  $Z_2$ . Using this, define the "Chen-error" as

$$\boldsymbol{\varepsilon}_{Chen}^{2} \coloneqq \inf_{Z_{3} \in \Gamma} \mathbb{E}\left[ \left\| Z_{3} - \widehat{Z} \right\|_{2}^{2} \right],$$
(22)

where  $\Gamma$  is the set of all random variables  $Z_3$  such that  $(Z_3, W_1) \sim \mu$ . Then

$$\varepsilon_{L\acute{e}vy} \le \left(2 + \sqrt{2}\right) \varepsilon_{Chen}.$$
 (23)

*Proof.* Fix  $\varepsilon > 0$ , and since  $W_1 \stackrel{d}{=} \sqrt{2}W_{0,\frac{1}{2}} \stackrel{d}{=} \sqrt{2}W_{\frac{1}{2},1}$  we can find random independent variables  $Z_1, Z_2$  (possibly coupled to other random variables) with  $(\sqrt{2}W_{0,\frac{1}{2}}, Z_1) \sim \mu$  and  $(\sqrt{2}W_{\frac{1}{2},1}, Z_2) \sim \mu$  that satisfy

$$\mathbb{E}\left[\left\|Z_1 - 2A_{0,\frac{1}{2}}\right\|_2^2\right] \le \varepsilon_{\mathsf{Lévy}}^2 + \varepsilon \quad \text{and} \quad \mathbb{E}\left[\left\|Z_2 - 2A_{\frac{1}{2},1}\right\|_2^2\right] \le \varepsilon_{\mathsf{Lévy}}^2 + \varepsilon.$$
(24)

Similarly, let  $Z_3$  be a random variable for which  $(W_{0,1}, Z_3) \sim \mu$  and

$$\mathbb{E}\left[\left\|Z_{3}-\widehat{Z}\right\|_{2}^{2}\right] \leq \varepsilon_{\text{Chen}}^{2}+\varepsilon,$$
(25)

where  $\widehat{Z}$  is defined as in the statement of the theorem and  $Z_1$  and  $Z_2$  being exactly those random variables satisfying the inequalities in Equation (24). Finally, recall by Chen's relation that  $A_{0,1} = A_{0,\frac{1}{2}} + A_{\frac{1}{2},1} + \frac{1}{2}D$ . With the joint random variable  $(Z_1, Z_2, Z_3, A_{0,\frac{1}{2}}, A_{\frac{1}{2},1}, A_{0,1}, W_{0,\frac{1}{2}}, W_{\frac{1}{2},1}, W_{0,1})$  now fully specified, we see that

$$\begin{aligned} \varepsilon_{\text{Lévy}}^{2} &\leq \mathbb{E} \left[ \left\| A_{0,1} - Z_{3} \right\|_{2}^{2} \right] \\ &= \mathbb{E} \left[ \left\| A_{0,1} - \widehat{Z} - Z_{3} + \widehat{Z} \right\|_{2}^{2} \right] \\ &\leq \mathbb{E} \left[ \left\| A_{0,1} - \widehat{Z} \right\|_{2}^{2} \right] + \mathbb{E} \left[ \left\| Z_{3} - \widehat{Z} \right\|_{2}^{2} \right] - 2\mathbb{E} \left[ \left\langle A_{0,1} - \widehat{Z} , Z_{3} - \widehat{Z} \right\rangle \right]. \end{aligned}$$

The second term may be bounded as  $\mathbb{E}\left[\left\|Z_3 - \widehat{Z}\right\|_2^2\right] \leq \boldsymbol{\varepsilon}_{\text{Chen}}^2 + \boldsymbol{\varepsilon}$ . By construction

$$\begin{aligned} A_{0,1} - \widehat{Z} &= A_{0,\frac{1}{2}} + A_{\frac{1}{2},1} + \frac{1}{2}D - \widehat{Z} \\ &= (A_{0,\frac{1}{2}} - \frac{1}{2}Z_1) + (A_{\frac{1}{2},1} - \frac{1}{2}Z_2), \end{aligned}$$

allowing us to write

$$\begin{split} \mathbb{E}\left[\left\|A_{0,1}-\widehat{Z}\right\|_{2}^{2}\right] = & \mathbb{E}\left[\left\|\left(A_{0,\frac{1}{2}}-\frac{1}{2}Z_{1}\right)+\left(A_{\frac{1}{2},1}-\frac{1}{2}Z_{2}\right)\right\|_{2}^{2}\right] \\ = & \frac{1}{4}\left(\mathbb{E}\left[\left\|Z_{1}-2A_{0,\frac{1}{2}}\right\|_{2}^{2}\right]+\mathbb{E}\left[\left\|Z_{2}-2A_{\frac{1}{2},1}\right\|_{2}^{2}\right] \\ & +\mathbb{E}\left[\left\langle Z_{1}-2A_{0,\frac{1}{2}}, Z_{2}-2A_{\frac{1}{2},1}\right\rangle\right]\right) \\ & \leq & \frac{1}{2}\varepsilon_{\mathsf{L\acute{e}vy}}^{2}+\frac{1}{2}\varepsilon. \end{split}$$

The cross terms vanish by independence and the mean zero property of all random variables involved. Finally we can bound the third term using the Cauchy-Schwarz inequality

$$\begin{aligned} -2\mathbb{E}\left[\left\langle A_{0,1}-\widehat{Z} , \ Z_{3}-\widehat{Z}\right\rangle\right] &\leq 2\mathbb{E}\left[\left\|A_{0,1}-\widehat{Z}\right\|_{2}^{2}\right]^{\frac{1}{2}}\mathbb{E}\left[\left\|Z_{3}-\widehat{Z}\right\|_{2}^{2}\right]^{\frac{1}{2}} \\ &\leq \sqrt{2}(\varepsilon_{\text{Lévy}}^{2}+\varepsilon)^{\frac{1}{2}}(\varepsilon_{\text{Chen}}^{2}+\varepsilon)^{\frac{1}{2}}\end{aligned}$$

By substituting all bounds into the original inequality, and taking  $\varepsilon \to 0$ , we obtain

$$arepsilon_{\mathsf{L}\acute{e}\mathsf{v}\mathsf{y}}^2 \leq rac{1}{2}arepsilon_{\mathsf{L}\acute{e}\mathsf{v}\mathsf{y}}^2 + \sqrt{2}arepsilon_{\mathsf{L}\acute{e}\mathsf{v}\mathsf{y}}arepsilon_{\mathsf{Chen}} + arepsilon_{\mathsf{Chen}}^2 = \left(rac{1}{\sqrt{2}}arepsilon_{\mathsf{L}\acute{e}\mathsf{v}\mathsf{y}} + arepsilon_{\mathsf{Chen}}
ight)^2$$

Since all quantities are non-negative, we see that  $\left(1 - \frac{1}{\sqrt{2}}\right) \varepsilon_{\text{Lévy}} \leq \varepsilon_{\text{Chen}}$  as required.

## C Characteristic Function and Joint Moments

Here we briefly complete the definition of the joint characteristic function and Lévy area found in Theorem 4.2, and also provide a proof of Proposition 3.8. Part of the proof of the second result comes as a corollary of the form of the characteristic function found in Theorem 4.2 and Lemma C.1.

**Lemma C.1** (Decomposition of anti-symmetric matrix). For any  $d \times d$  anti-symmetric real-valued matrix  $\Lambda$ , let  $(\pm \eta_1 i, \ldots, \pm \eta_{d_1} i)$  be the set of non-zero conjugate eigenvalue pairs of  $\Lambda$  with  $\eta_i > 0$  and  $\eta_1 \ge \ldots, \ge \eta_{d_1}$ . Let  $d_0 = d - 2d_1$  be the algebraic multiplicity of the eigenvalue 0 of  $\Lambda$  (if  $\Lambda$  does not have zero eigenvalues, then  $d_0 = 0$ ). Then there exists an orthogonal matrix R, such that the following decomposition of  $\Lambda$  holds:

$$\Lambda = R^T \Sigma R,$$

where  $\Sigma$  is in the form that

$\Sigma =$	$ \begin{pmatrix} 0 \\ \eta_1 \\ 0 \\ 0 \\ \vdots \\ 0 \\ 0 \\ 0 \end{pmatrix} $	$egin{array}{c} -\eta_1 & 0 & 0 & 0 & 0 & 0 & 0 & 0 & 0 & 0 & $	$\begin{array}{c} 0\\ 0\\ 0\\ \eta_2\\ \vdots\\ \dots\\ \dots\\ \dots\end{array}$	$\begin{array}{c} 0 \\ 0 \\ -\eta_2 \\ 0 \\ \vdots \\ 0 \\ 0 \\ 0 \\ 0 \end{array}$	···· ··· ··· 0	$egin{array}{c} 0 \ 0 \ 0 \ 0 \ 0 \ \vdots \ 0 \ \eta_{d_1} \ 0 \ \end{array}$	$egin{array}{c} 0 \\ 0 \\ 0 \\ 0 \\ \vdots \\ -\eta_{d_1} \\ 0 \\ 0 \end{array}$	$     \begin{array}{c}       0 \\     $	···· ···· ···· ····		$:=igg({egin{smallmatrix} \Sigma_0,\ 0_{d_0,d-d_0} \end{array}$	$egin{aligned} 0_{d-d_0,d_0} \ 0_{d_0,d_0} \end{aligned}  ight), \end{aligned}$
	$ \begin{bmatrix} 0\\ 0\\ 0 \end{bmatrix} $	0 0 0	· · · · · · ·	0 0 0	0 0 0		0 0 0	$\begin{array}{c} 0 \\ \vdots \\ 0 \end{array}$	···· ··. ···	0 : 0/		

where  $\Sigma_0$  is the block diagonal matrix with all non-zero  $\eta_i$ .

Proof. See [Gre81].

**Proposition 3.8.** The following facts about the joint and conditional distributions of Brownian motion, Lévy area, and the BF generator hold.

1) If 
$$r \sim \operatorname{Rad}\left(\frac{1}{2}\right)$$
 then  $(rW_{0,t}, rA_{0,t}) \stackrel{d}{=} (W_{0,t}, rA_{0,t}) \stackrel{d}{=} (W_{0,t}, A_{0,t})$ .

2) For any  $n_i, n_{ij}, m_{ij} \in \mathbb{N}, \ 1 \leq i < j \leq d$  it holds that

$$\mathbb{E}_{(W_{0,1},A_{0,1})\sim\mathbb{P}_{(W_{0,1},A_{0,1})}}\left[\prod_{i=1}^{d} \left(W_{0,1}^{(i)}\right)^{n_{i}} \left(\prod_{1\leq i< j\leq d} \left(A_{0,1}^{(i,j)}\right)^{n_{ij}}\right)\right] = 0, \quad (5)$$

$$\mathbb{E}_{(W_{0,1},\widetilde{A})\sim\mathbb{P}^{\theta}_{\mathrm{BF}}}\left[\prod_{i=1}^{d} \left(W^{(i)}\right)^{n_{i}} \left(\prod_{1\leq i< j\leq d} \left(\widetilde{A}^{(i,j)}\right)^{n_{ij}}\right)\right] = 0, \quad (6)$$

$$\mathbb{E}_{A_{0,1} \sim \mathbb{P}_{A_{0,1}|W_{0,1}=w}} \left[ \prod_{1 \le i < j \le d} \left( A_{0,1}^{(i,j)} \right)^{m_{ij}} \right] = 0, \tag{7}$$

$$\mathbb{E}_{\widetilde{A} \sim \mathbb{P}_{\mathrm{BF}}^{\theta, w}} \left[ \prod_{1 \le i < j \le d} \left( \widetilde{A}^{(i,j)} \right)^{m_{ij}} \right] = 0, \qquad (8)$$

provided that

$$\sum_{i=1}^{d} n_i + \left(\sum_{1 \le i < j \le d} n_{ij}\right) and \sum_{1 \le i < j \le d} m_{ij} are odd$$

*Proof.* To see item (1), fix  $\mu \in \mathbb{R}^d$  and  $\lambda = \{\lambda_{i,j}\}_{1 \le i < j \le d} \in \mathbb{R}^{\frac{d(d-1)}{2}}$ . We claim that

$$\Phi_{(W,\mathbf{A})}(t,\mu,\lambda) = \Phi_{(W,\mathbf{A})}(t,-\mu,-\lambda) = \Phi_{(W,\mathbf{A})}(t,\mu,-\lambda).$$
(26)

Let  $\Lambda$  stand for the  $d \times d$  anti-symmetric matrix with the above diagonal elements given by  $\lambda$ . Let  $\Lambda$  have a decomposition  $\Lambda = R^T \Sigma R$  as in Lemma C.1. Then the corresponding decomposition for  $-\Lambda$  is given by  $\tilde{R}^T \Sigma \tilde{R}$ , where for  $1 \le i \le d_1$ 

$$R_{2i,\cdot} \coloneqq R_{2i-1,\cdot}$$
 and  $R_{2i-1,\cdot} \coloneqq R_{2i,\cdot}$ 

It is clear from the form of the characteristic function, that pairwise swapping the first  $2d_1$  rows of R leaves the final value unchanged. Since all the terms involving  $\mu$  are squared, the characteristic function is also invariant under taking the negative of  $\mu$ . Item (1) now follows from Equation (26). For item (2), Equation (5) follows immediately from item (1), and Equation (7) follows from the fact that the conditional characteristic function of Lévy area given  $W_{0,t} = \mathbf{w}$  is purely real [Wik01]. Equation (8) follows by independence of  $\xi_0$  and the observation that its power will be odd. We finally turn our attention to Equation (6), where for simplicity we take t = 1. We recall that  $\tilde{A}_{0,1} \sim \mathbb{P}^{\theta}_{\mathrm{BF}}$  is defined by  $\mathrm{BF}\left(W_{0,1}, H_{0,1}, \tilde{b}_{0,1}, \xi, \boldsymbol{\xi}\right)$ , where the only dependence is between  $H_{0,1}$  and  $\tilde{b}_{0,1}$ . Indeed, by expanding each  $\tilde{A}^{(i)}$  we see that it is enough to show that

$$\mathbb{E}\left[\prod_{i=1}^{d} \left(W^{(i)}\right)^{n_{i}} \left(\prod_{1 \leq i < j \leq d} (\xi_{0})^{n_{ij}} \left(\xi_{i} H^{(i)} W^{(j)}\right)^{k_{ij}} \left(\xi_{j} H^{(j)} W^{(i)}\right)^{l_{ij}} \left(\xi_{i} \xi_{j} \widetilde{b}^{(i,j)}\right)^{p_{ij}}\right)\right] = 0, \quad (27)$$

where  $k_{ij} + l_{ij} + p_{ij} = n_{ij}$ . We consider three exhaustive, but overlapping cases.

- i)  $\sum_{1 \le i \le j \le d} n_{ij}$  is odd.
- ii) For some  $1 \le i \le d$ , the power of  $W^{(i)}$  or  $\xi_i$  is odd.
- iii) For every  $1 \le i \le d$ , the power of  $W^{(i)}$  and  $\xi_i$  is even.

If i) holds, then the power of  $\xi_0$  is odd and by independence Equation (27) is true. Item ii) is similar. To conclude, we will show that if iii) holds, then i) must also hold. We observe that the power of  $W^{(i)}$  is given by

$$n_i + \sum_{1 \le j < i} k_{ji} + \sum_{i < j \le d} l_{ij},$$

and the power of  $\xi_i$  is given by

$$\sum_{1 \le j < i} l_{ji} + p_{ji} + \sum_{i < j \le d} k_{ij} + p_{ij}$$

Under the assumption that all these powers are even, we may add them together to see that

$$\sum_{i=1}^{d} n_i + \left(\sum_{1 \le j < i} k_{ji} + l_{ji} + p_{ji} + \sum_{i < j \le d} k_{ij} + l_{ij} + p_{ij}\right) = \sum_{i=1}^{d} n_i + 2\left(\sum_{1 \le i < j \le d} n_{ij}\right)$$

is even. Since the sum over all  $n_i$  and  $n_{ij}$  is odd by assumption, it must be the case that

$$\sum_{1 \le i < j \le d} n_{ij}$$

is odd.

#### **D** Test metrics

We list in this section the test metrics we used to assess the performance of our generative model. Throughout the section let X, Y be d-dimensional random variables on the metric space (M, m)and let  $\mu := \mathbb{P}_X$ ,  $\nu := \mathbb{P}_Y$  be the induced probability measure. We denote by  $\mu_i$  and  $\nu_i$  the measure induced by the marginal distributions of  $X^{(i)}$  and  $Y^{(i)}$  respectively.

1) Marginal 2-Wasserstein metric. For  $1 \le i \le d$ , The 2-Wasserstein distance between  $X^{(i)}$  and  $Y^{(i)}$  is given by

$$\mathcal{W}_2(\mu,\nu) = \left(\inf_{\gamma \in \Gamma(\mu,\nu)} \int m(x,y)^2 d\gamma(x,y)\right)^{\frac{1}{2}}$$

where  $\Gamma(\mu, \nu)$  is the set of all joint measures on  $M \times M$  such that the marginal measure corresponds to  $\mu$  and  $\nu$ , i.e.

$$\int_{M} \gamma(x, y) dy = \mu(x)$$
$$\int_{M} \gamma(x, y) dx = \nu(y)$$

Wasserstein metric is a way of assessing the difference between two distributions, however, in practice the estimation is often intractable when d is high as it needs to compute m(x, y) for all samples x and y. To accommodate this issue, we compute the  $W_2$  distance between the marginal distribution  $X^{(i)}$  and  $Y^{(i)}$  only.

2) Cross moment metric. We compare the difference of the fourth moments between the real and generated Lévy area. Let  $\{\mathbf{X}_i\}_{i=1}^N$  be samples of the random variable X, for any  $(i_1, i_2, i_3, i_4) \in \{1, \dots, d\}^4$  we estimate the cross moment  $\mathbb{E}[X^{(i_1)}X^{(i_2)}X^{(i_3)}X^{(i_4)}]$  by

$$\frac{1}{N^4} \sum_{1 \le j_1, j_2, j_3, j_4 \le N} \mathbf{X}_{j_1}^{(i_1)} \mathbf{X}_{j_2}^{(i_2)} \mathbf{X}_{j_3}^{(i_3)} \mathbf{X}_{j_4}^{(i_4)}$$

If X happens to be the Lévy area of Brownian motions we do know the analytical form of each cross-moment. One can derive it using the basic tools of rough path theory, i.e. the expected signature of Brownian motion. This metric is used to assess the joint fitting of generated Lévy area without using estimations of real data.

3) Characteristic Function Distance and Maximum Mean Discrepancy distance (MMD). In [Sri+10] it is shown that the characteristic function distance  $CFD_{\Lambda}$  when using an  $L^2$  norm instead of an  $L^1$  norm is equivalent to an MMD distance with a certain kernel. For example, if  $\Lambda$  is distributed as a Gaussian then the corresponding kernel is the Gaussian kernel. For our tests we use the MMD distance with both a Gaussian and polynomial kernel, with the Fourier series expansion with a high truncation level taken to be the ground truth.

#### Е **Hyper-parameter tuning**

We have conducted a wide range hyper-parameter grid search for training the LévyGAN. Tuning is done on both the generator and discriminator sides. The model selection is based on the marginal 2-Wasserstein metric. We provide here a complete grid for interested readers.

Hyper-parameter	Grid values		
Generator hidden layers	2, 3, 5		
Generator hidden dimension	8,16		
Generator noise size	4, 8		
Generator slope of LeakyRelu	0.01, 0.2		
Discriminator Lie degree	2, 3, 5		
Discriminator batch size	16, 64, 128		

Table 3: Grid for hyper-parameter tuning

#### **Foster's Moment-Matching Method** F

**Definition F.1** (Foster's approximation of Lévy area). For any  $0 \le s < t$  and  $d \ge 2$  we define the antisymmetric tensor  $A_{s,t}$  with entries

$$\widetilde{A}_{s,t}^{(i,j)} = H_{s,t}^{(i)} W_{s,t}^{(j)} - W_{s,t}^{(i)} H_{s,t}^{(j)} + 12 \left( K_{s,t}^{(i)} H_{s,t}^{(j)} - H_{s,t}^{(i)} K_{s,t}^{(j)} \right) + \widetilde{a}_{s,t}^{(i,j)}, \quad \text{for } 1 \le i, j \le d$$

where

- W is a d-dimensional Brownian motion and H is a space-time bridge Lévy area on [s, t].
- $K_{s,t} \in \mathbb{R}^d$  is the space-time-time Lévy area of the Brownian bridge between s and t, is distributed as  $K_{s,t} \sim \mathcal{N}^d (0, \frac{1}{720}(t-s))$ , with K and (W, H) being independent.
- $\tilde{a}$  is an approximation of the Brownian arch Lévy area (see [Fos20], definition 4.1.14) constructed as shown below.

$$\widetilde{a}_{s,t}^{(i,j)} = \begin{cases} \sigma_{s,t}^{(i,j)} \xi_{s,t}^{(i,j)} & \text{ if } i < j \\ -\sigma_{s,t}^{(i,j)} \xi_{s,t}^{(i,j)} & \text{ if } j < i \\ 0 & \text{ if } i = j \end{cases}$$

with the independent random variables  $\sigma_{s,t}^{(i,j)}$  and  $\xi_{s,t}^{(i,j)}$  defined for  $1 \le i < j \le d$  according to

$$\xi_{s,t}^{(i,j)} \sim \begin{cases} \operatorname{Uni}\left[-\sqrt{3}, \sqrt{3}\right] & \text{ with probability } p \\ \operatorname{Rad}(1/2) & \text{ with probability } 1-p \end{cases} \quad \text{ where } p \coloneqq \frac{21130}{25621}$$

and

$$\sigma_{s,t}^{(i,j)} = \sqrt{\frac{3}{28} \left( C^{(i)} + c \right) \left( C^{(j)} + c \right) (t-s)^2 + \frac{1}{28} (t-s) \left( \left( 12K_{s,t}^{(i)} \right)^2 + \left( 12K_{s,t}^{(i)} \right)^2 \right)}$$

where the  $C^{(i)} \sim \text{Exp}\left(\frac{15}{8}\right)$ ,  $(1 \le i \le d)$  are i.i.d. random variables and  $c \coloneqq \frac{1}{\sqrt{3}} - \frac{8}{15}$ .

**Theorem F.2.** Let  $d \in \{2,3\}$  and let  $\widetilde{A}$  be as in Definition F.1. Then  $\widetilde{A}$  matches all the fifth and lower moments of the Lévy area A conditional on W and H. That is, for any  $n_1, n_2, n_3 \ge 0$  with  $n_1 + n_2 + n_3 \leq 5$ 

$$\mathbb{E}\left[\left(\widetilde{A}_{s,t}^{(1,2)}\right)^{n_1}\left(\widetilde{A}_{s,t}^{(2,3)}\right)^{n_2}\left(\widetilde{A}_{s,t}^{(3,1)}\right)^{n_3} \mid W_{s,t}, H_{s,t}\right] = \mathbb{E}\left[\left(A_{s,t}^{(1,2)}\right)^{n_1}\left(A_{s,t}^{(2,3)}\right)^{n_2}\left(A_{s,t}^{(3,1)}\right)^{n_3} \mid W_{s,t}, H_{s,t}\right].$$
*Proof.* See [Fos20], page 190.

*Proof.* See [Fos20], page 190.

### **G** SDE Numerical Schemes

This section details the various numerical schemes with which we perform our tests. We start by recalling the definition of weak and strong errors and discuss why we are only able to analyse the former.

#### G.1 Weak vs Strong Error

Strong error measures the discrepancy between the true sample paths of the process and the approximate sample paths, while weak error measures the similarity between the distributions of the true and approximate solutions. Since our simulation methods are not exact, nor do they correspond to some approximation of a true sample of Lévy area (in comparison to a truncated Fourier series expansion for example), we cannot measure the strong error for schemes involving fake Lévy area. We can, however, measure the weak error of the discretisation schemes. Concretely, a discretisation scheme  $\{\hat{X}_k\}_{0 \le k \le N}$  is said to converge weakly with order  $\alpha$  if for any polynomial p

$$\left| \mathbb{E} \left[ p(\widehat{X}_N) - p(X_T) \right] \right| \le C_p h^{\alpha}, \tag{28}$$

for some constant  $C_p > 0$  and for all sufficiently small step sizes  $h \coloneqq \frac{T}{N}$ . Convergence with weak order  $\alpha$  will be denoted by  $O(h^{\alpha})$ . The following subsections introduce three discretisation schemes that will be used for our numerical results.

#### G.2 Discretisation Schemes

Here we recall the definitions of the numerical schemes used for the results presented in Section 6.2.

#### G.2.1 Milstein's Method

Milstein's method is derived from the second order (Itô) Taylor expansion of the SDE in Section 6.1. It is defined as follows: fix  $N \ge 1$ , set  $\hat{X}_0 = x_0$ , and for all  $0 \le k \le N - 1$  construct  $\hat{X}_{k+1}$  recursively via the relation

$$\widehat{X}_{k+1} = \widehat{X}_k + f(\widehat{X}_k)h + \sum_{i=1}^d g_i(\widehat{X}_k)\Delta W_k^{(i)} \\
+ \sum_{i,j=1}^d g_i'(\widehat{X}_k)g_j(\widehat{X}_k) \left(\frac{1}{2}(\Delta W_k^{(i)})(\Delta W_k^j) + A_k^{(i,j)} - \frac{1}{2}\delta_{ij}h\right),$$
(29)

where  $h := \frac{T}{N}$ ,  $\Delta W_k^{(i)} := W_{t_{k+1}}^{(i)} - W_{t_k}^{(i)}$ ,  $\delta_{ij}$  is the Kronecker delta, and

$$A_{k}^{(i,j)} \coloneqq \frac{1}{2} \left( \int_{t_{k}}^{t_{k+1}} (W_{s}^{(i)} - W_{t_{k}}^{(i)}) dW_{s}^{(j)} - \int_{t_{k}}^{t_{k+1}} (W_{s}^{(j)} - W_{t_{k}}^{(j)}) dW_{s}^{(i)} \right)$$
(30)

is the Lévy area. Milstein's method, under certain conditions, is known to converge with both weak and strong order O(h). Meanwhile, removing the Lévy area terms leaves the weak order unchanged, but reduces the strong order to  $O(\sqrt{h})$ . Since we are concerned exclusively with weak convergence, we will consider Milstein's method without Lévy area.

#### G.2.2 Strang log-ODE

The Strang log-ODE method, introduced in [FRS23], is a higher order method that incorporates a term involving fake Lévy area. To define this scheme we must first convert the SDE in Section 6.1 into Stratonovich form, that is

$$dX_t = \bar{f}(X_t)dt + \sum_{i=1}^d g_i(X_t) \circ dW_t^{(i)}, \ X_0 = x_0,$$
(31)

where the Stratonovich drift  $\overline{f}$  is given by

$$\overline{f}(x) \coloneqq f(x) - \sum_{i=1}^d g'_i(x)g_i(x).$$

As in the Milstein scheme we fix  $\widehat{X}_0 = x_0$ , and recursively define

$$\widehat{X}_{k+1} = \exp\left(\frac{1}{2}h\overline{f}\right)\exp\left(\sum_{i=1}^{d}g_i\Delta W_k^{(i)} + \sum_{i< j}(g'_jg_i - g_jg'_i)A_k^{(i,j)}\right)\exp\left(\frac{1}{2}h\overline{f}\right)\left(\widehat{X}_k\right),\quad(32)$$

where  $\exp(Cf)(x)$  denotes the time 1 solution to the following ordinary differential equation

$$\frac{dy}{dt} = Cf(y), \ y_0 = x.$$

For the Lévy area term we will consider three different weak approximations: a Rademacher random variable which matches the variance of Lévy area, Foster's method, and our generative modelling method. The first method is based on the use of Rademacher random variables in Talay's scheme [Tal90].

### G.3 Antithetic MLMC

Normally, in order to achieve optimal computational complexity of the MLMC it is required that the underlying discretisation scheme has strong order O(h), see [Gil08], which requires strong simulation of Lévy area when the SDE is more than one dimensional. However, there exists clever reformulation of the standard MLMC which achieves optimal computational complexity using the no area Milstein scheme, despite only having a strong convergence rate of  $O(\sqrt{h})$ . Antithetic MLMC, proposed in [GS14], was originally motivated by the difficulty of simulating Lévy area exactly. Now, as mentioned in the previous subsection, on each level the coarse and fine path are generated using the same underlying Brownian motion. It is not in fact necessary to use the same estimator on both the coarse and fine paths. It suffices that  $Y_l^{\cdot,l} \stackrel{d}{=} Y_l^{\cdot,l+1}$ . For the antithetic method, the paper [GS14] uses two different paths on the fine level: the fine path itself and an antithetic twin. The antithetic twin is obtained by pairwise swapping the increments of the fine path; essentially this means that  $\hat{X}^{(f)} + \hat{X}^{(a)} \approx 2\hat{X}^{(c)}$ , where  $\hat{X}^{(f)}$  denotes the fine path,  $\hat{X}^{(a)}$  the antithetic path, and  $\hat{X}^{(c)}$  the coarse path. The resulting effect is that the variance of  $\frac{1}{2}(\varphi(\hat{X}^{(f)}) + \varphi(\hat{X}^{(a)})) - \varphi(\hat{X}^{(c)})$  should be small. For more details, we refer the reader to [GS14].

#### G.4 The log-Heston SDE

We recall the definition of the log-Heston model as the following two-dimensional SDE

$$dU_t = \left(r - \frac{1}{2}V_t\right)dt + \sqrt{V_t}dW_t^{(1)}, \ U_0 \in \mathbb{R}$$
  
$$dV_t = \kappa(\theta - V_t)dt + \sigma\sqrt{V_t}dW_t^{(2)}, \ V_0 > 0.$$
(33)

The discounted payoff of a European call option for a price process S with  $d \log(S) := U$  is given by

$$\varphi(S) := e^{-rT} \left( e^{U_T} - K \right)^+$$

The price at t = 0 of this option may be written as

$$C_0 \coloneqq \mathbb{E}\left[\varphi(S)\right] = S_0 \Pi_0 - e^{-rT} K \Pi_1, \tag{34}$$

where the factors  $\Pi_0$  and  $\Pi_1$  area given by

$$\Pi_{0} = \frac{1}{2} + \frac{1}{\pi} \int_{0}^{\infty} \Re \left[ \frac{e^{i\omega K} \Psi_{U_{T}}(\omega - i)}{i\omega \Psi_{U_{T}}(-i)} \right] d\omega$$

$$\Pi_{1} = \frac{1}{2} + \frac{1}{\pi} \int_{0}^{\infty} \Re \left[ \frac{e^{i\omega K} \Psi_{U_{T}}(\omega)}{i\omega} \right] d\omega.$$
(35)

Here  $\Psi_{\log Y_T}$  denotes the characteristic function of  $U_T$ . The characteristic function itself has an analytic form given by

$$\Psi_{U_T}(\omega) = \exp\left\{C(\omega)\theta + D(\omega)V_0 + i\omega\log\left(S_0e^{rT}\right)\right\},\,$$

where the functions  $C(\cdot)$  and  $D(\cdot)$  are defined as

$$\begin{split} C(\omega) &\coloneqq \kappa \left[ b_1 T - \frac{2}{\sigma^2} \log \left( \frac{1 - b_2 e^{-aT}}{1 - b_2} \right) \right] \\ D(\omega) &\coloneqq b_1 \frac{1 - e^{-at}}{1 - b_2 e^{-at}}, \end{split}$$

with constants  $a, b_1$  and  $b_2$  given by

$$\begin{split} a &\coloneqq \sqrt{\kappa^2 + \sigma^2 \omega(\omega - i)} \\ b_1 &\coloneqq \frac{\kappa - a}{\sigma^2} \\ b_2 &\coloneqq \frac{\kappa - a}{\kappa_a}. \end{split}$$

For full details of the derivation of this formula, we refer the reader to [Cri15]. While the preceding expression may appear complicated, it requires only the evaluation of the deterministic integrals in Equation (35), which are computed in practice using quadrature.

What remains to full specify the numerical schemes is to compute the one step recursion for the various numerical schemes applied log-Heston SDE from Equation (33). Full details and derivations of the vector field derivatives can be found in [Ter22]. The no-area Milstein update is given by

$$\widehat{U}_{k+1} = \widehat{U}_k + (r - \frac{1}{2}\widehat{V}_k)h + \sqrt{\widehat{V}_k}\Delta W_k^{(1)} + \frac{1}{4}\sigma\Delta W_k^{(1)}\Delta W_k^{(2)} 
\widehat{V}_{k+1} = \widehat{V}_k + \kappa(\theta - \widehat{V}_n)h + \sigma\sqrt{\widehat{V}_k}\Delta W_k^{(2)} + \frac{1}{4}\sigma^2\left((\Delta W_k^{(2)})^2 - h\right).$$
(36)

The Strang log-ODE recursion is more involved as it involves solving two ordinary differential equations: one for the Stratonovich drift and one corresponding to the diffusion terms. Fortunately, these are analytically solvable, with the resulting scheme given by

$$\begin{split} \widetilde{V}_{k+1}^{1} &= (\widehat{V}_{k} + \xi)e^{-\frac{\kappa\hbar}{2}} + \xi \\ \widetilde{U}_{k+1}^{1} &= \widehat{U}_{k} + \frac{1}{2\kappa}(\widehat{V}_{k} - \xi)(e^{-\frac{\kappa\hbar}{2}} - 1) + \frac{\hbar}{2}(r - \frac{\xi}{2}) \\ \widetilde{V}_{k+1}^{2} &= \left(\sqrt{\widetilde{V}_{k+1}^{1}} + \frac{\sigma}{2}\Delta W_{k}^{(2)}\right)^{2} \\ \widetilde{U}_{k+1}^{2} &= \widetilde{U}_{k+1}^{1} + \sqrt{\widetilde{V}_{k+1}^{1}}\Delta W_{k}^{(1)} + \frac{\sigma}{4}\Delta W_{k}^{(1)}\Delta W_{k}^{(2)} - \frac{\sigma}{2}\widetilde{A}_{k}^{(1,2)} \\ \widetilde{V}_{k+1} &= (\widetilde{V}_{k+1}^{2} - \xi)e^{-\frac{\kappa\hbar}{2}} + \xi \\ \widehat{U}_{k+1} &= \widetilde{U}_{k+1} + \frac{1}{2\kappa}(\widetilde{V}_{k+1}^{2} - \xi)(e^{-\frac{\kappa\hbar}{2}} - 1) + \frac{\hbar}{2}(r - \frac{\xi}{2}), \end{split}$$
(37)

where  $\xi \coloneqq \theta - \frac{\sigma^2}{4\kappa}$  and  $\widetilde{A}$  is the fake Lévy area.