A State-Space Perspective on Modelling and Inference for Online Skill Rating

Samuel Duffield

Normal Computing

Samuel Power*

School of Mathematics, University of Bristol, UK

Lorenzo Rimella

Department of Mathematics and Statistics, Lancaster University, UK, and ESOMAS, University of Torino, IT

4th August 2023

Abstract

We summarise popular methods used for skill rating in competitive sports, along with their inferential paradigms and introduce new approaches based on sequential Monte Carlo and discrete hidden Markov models. We advocate for a state-space model perspective, wherein players' skills are represented as time-varying, and match results serve as observed quantities. We explore the steps to construct the model and the three stages of inference: filtering, smoothing and parameter estimation. We examine the challenges of scaling up to numerous players and matches, highlighting the main approximations and reductions which facilitate statistical and computational efficiency. We additionally compare approaches in a realistic experimental pipeline that can be easily reproduced and extended with our open-source Python package, abile.

1 Introduction

In the quantitative analysis of competitive sports, a fundamental task is to estimate the skills of the different agents ('players') involved in a given competition based on the outcome of comparisons ('matches') between said players, often in an online setting. Skill rating is of

^{*}sam.power@bristol.ac.uk

paramount importance as it serves as a foundational tool for assessing and comparing the abilities of players and how they vary over time. By accurately quantifying skill levels, rating systems inform strategic decision-making and enhance the overall sporting level. Common applications include chess (FIDE, 2023), online gaming (Herbrich et al., 2006), education (Pelánek, 2016), tennis (Kovalchik, 2016) and team-based sports like football (Hvattum and Arntzen, 2010), basketball (Štrumbelj and Vračar, 2012) and many more (Stefani, 2011; Ötting et al., 2020). Skill ratings not only facilitate player ranking, but also serve as a basis for dynamic matchmaking and player seeding, ensuring that competitive matches are engaging and well-matched. Moreover, in professional sports, skill rating plays a pivotal role in talent scouting and gauging overall performance, providing data-driven insights for coaches, analysts, bettors and fanatics. As technology and statistical methodologies continue to advance, skill rating systems are expected to evolve further, benefiting an ever-widening spectrum of sports and competitive domains.

There are several established approaches to the task of skill estimation, including among others the Bradley-Terry model (Bradley and Terry, 1952), the Elo rating system (Elo, 1978), the Glicko rating system (Glickman, 1999), and TrueSkill (Herbrich et al., 2006) each with various levels of complexity and statistical foundation. In these works, statistical models are often left implicit or not even present, hindering the incorporation of additional structure into estimation routines. Therefore, we propose a state-space modelling approach that separates model definition from inference and decomposes both aspects into their fundamental elements. This modularisation empowers practitioners to easily experiment with different model structures (e.g. binary vs non-binary match outcomes) and inferential paradigms (e.g. sequential Monte Carlo vs extended Kalman filter), ultimately selecting the most suitable combination for their specific needs.

Our key contributions can be summarised as follows:

- We provide a unified state-space model framework for the skill rating, which encompasses and extends existing approaches by fostering the decoupling and modularisation of model design and general purpose inference. The state-space model represents a customisable blueprint, adaptable to specific needs (e.g. non-Gaussian dynamics, Bivariate-Poisson likelihoods, and more). We detail the relevant inference objectives (filtering, smoothing and parameter estimation) outlining their purpose, applications, and efficient implementation strategies.
- We rigorously formalise the *factorial approximation* as the necessary bias introduced in order to scale computations up to realistic settings with numerous players while retaining statistical fidelity.
- We draw from the state-space model literature a suite of inferential methods. Including sequential Monte Carlo and finite-space methods that are completely novel in the setting of skill ratings and suffer from fewer sources of bias than previous model-based approaches, see Table 1.

- We walk through a realistic workflow of fitting and deploying the aforementioned skill rating tools on real datasets. We emphasise the key steps of model design and inference and explain how different components can be incorporated to improve prediction, robustness and interpretability.
- An open-source, lightweight and extensible Python package is provided to ensure complete reproducibility of the results and facilitate the use of the proposed and reviewed methodologies (github.com/SamDuffield/abile).

The paper will proceed as follows. In Section 2, we describe a high-level formalism for state-space formulations of the skill estimation problem. In Section 3, we outline the possible inference objectives for this problem and how they interact as well as the general structure of tractable inference, induced approximations and relevant complexity considerations. In Section 4, we review a variety of concrete procedures for the skill estimation problem, combining probabilistic models and inference algorithms unifying existing approaches and introducing new ones. In Section 5, we perform some numerical experiments, demonstrating and contrasting some of the varied approaches to real data. Finally, in Section 6, we conclude with a discussion on general recommendations and extensions.

2 Model Specification

Throughout, we will use various terminology which is specific to the skill estimation problem. We will use 'sport' to denote a sport in the abstract (e.g. football), and will use 'match' to denote a specific instance of this sport being played (e.g. a match between two football teams). All matches will be contested between two competing 'players' (e.g. a football team is a 'player'), one of whom is designated as the 'home' player, and the other as the 'away' player (even for sports in which there is no notion of 'home ground' or 'home advantage'). A 'competition' refers to a specific sport, a collection of players of that sport, a set of matches between these players, and a set of results of these matches (e.g. the results of the English Premier League). Each match is also associated to a time $t \in [0, \infty)$ denoting when the match was played, which we call a 'matchtime'. Driven by the popularity and simplicity of pairwise comparison (Gorgi et al., 2019; Wheatcroft, 2021), we will focus on the aforementioned scenario where a 'match' is played by only two 'players', although the framework is general and easily extends to multiplayer comparisons which we later discuss in 4.6.

Notationally, given an integer $N \in \mathbf{N}$ we use [N] for the set of integers from 1 to N. The total number of players in the competition is denoted $N \in \mathbf{N}$, and $K \in \mathbf{N}$ denotes the total number of matches played in the competition. We order the matchtimes as $t_1 \leq t_2 \leq \cdots \leq t_K$ (noting that matches may take place contemporaneously). Matches are then indexed in correspondence with this ordering, i.e. match 1 took place at time $t = t_1$, etc.; we also adopt the convention that $t_0 = 0$. We explicitly model the skills of all players over the full-time window [0, T], even if individual players may enter the competition at a later time.

We now discuss modelling choices. Our key interest is to infer the skills of players in a fixed competition, given access to the outcomes of matches which are played in that competition. We model player skills as taking values in a totally ordered set \mathcal{X} , i.e. skills are treated as ordinal, with the convention that higher skill ratings are indicative of more favourable match outcomes for a player. The structure of the match outcomes (denoted y_k for the outcome of the kth match) depends on the application and model design. Most simply and commonly, they can be represented by a finite, discrete set $y_k \in \mathcal{Y}$, e.g. $\mathcal{Y} = \{\text{draw, home win, away win}\}$. Other structures are also readily accommodated, e.g. recording the number of points scored by each team as $y_k \in \mathcal{Y} = \mathbf{N}^2$.

Our generic model will consist of the players' skills and the match outcomes; we detail here the construction of the full joint likelihood. Players' skills are allowed to vary with time, and we write $x_t^i \in \mathcal{X}$ for the skill value of the *i*th player at time *t* and in an abuse of notation, we will also use x_k^i to denote the skill value of the *i*th player at observation time t_k . We will, where possible, index skills with letters *t* or *k* so that the continuous/discrete nature of the time index is clear from the context. For discrete-time indices, we also make use of the notation $x_{0:k}$ or $y_{1:k}$ to denote the joint vector of skills or observations at discrete times.

We assume that the initial skills of the players are all drawn mutually independently of one another, i.e. for $i \in [N]$, $x_0^i \sim m_0^i$ independently for some initial distribution m_0^i . We also assume that the evolution of each player's skill over time is independent of one another. We further assume that each of these evolutions is Markovian, i.e. for each $i \in [N]$, there is a semigroup of \mathcal{X} -valued Markov transition kernels $(M_{t,t'}^i: t \leq t')$ such that $x_{t'}^i \mid x_t^i \sim$ $M_{t,t'}^i(x_t^i, \cdot)$ where $t \leq t'$ represent matchtimes. Again, we will often abuse notation to write $M_{k,k'}^i = M_{t_k,t_{k'}}^i$ with $t_k \leq t_{k'}$ and the nature of the index clear from context.

For the kth match, we write $h(k), a(k) \in [N]$ for the indices of the home and away players in that match, and write $y_k \in \mathcal{Y}$ for the outcome of the match. We assume that given the skills of players h(k) and a(k) at time t_k , the match's outcome y_k is conditionally independent of all other player skills and match outcomes (depicted in Fig. 1), and is drawn according to some probability distribution $G_k\left(y_k \mid x_k^{h(k)}, x_k^{a(k)}\right)$. We again emphasise that practitioners are completely free to choose the observation model that suits their application, whether sigmoidal, Poisson, or otherwise. The only structural condition imposed upon G_k is that the observation depends only on the few players that are involved in the match, i.e. $\{h(k), a(k)\}$.

Assembling these various assumptions, it follows that the joint law of all players' skills on all matchtimes, and of all match results, is thus given by the following

$$\mathbf{P}\left(x_{0:K}^{[N]}, y_{1:K}\right) = \prod_{i \in [N]} \left\{ m_0^i\left(x_0^i\right) \cdot \prod_{k=1}^K M_{k-1,k}^i\left(x_{k-1}^i, x_k^i\right) \right\}$$

$$\cdot \prod_{k=1}^K G_k\left(y_k \mid x_k^{h(k)}, x_k^{a(k)}\right).$$
(1)

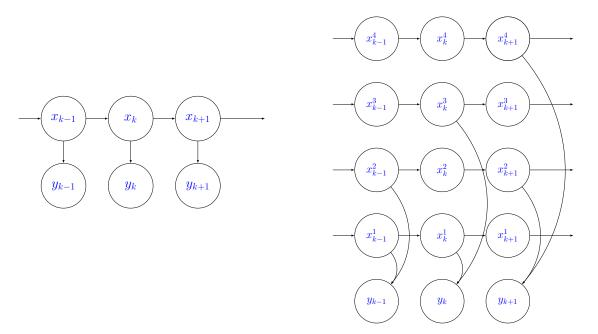


Figure 1: Left: conditional independence structure of an SSM. Right: conditional independence structure of an fSSM (1), with N = 4 and pairwise observation model.

Some simplifications which we will make in all subsequent examples are that i) we will model the initial laws of all players' skill as being identical across players (i.e. m_0^i will not depend on i), ii) the dynamics of all players' skills will also be identical across players, i.e. for t < t', we can write $M_{t,t'}^i(x, x') = M_{t,t'}(x, x')$, and iii) the observation model G_k will not depend on k (although we will still use the notation G_k to emphasise dependence on y_k). These simplifications are made for ease of presentation, and deviations from each of these simplifications are typically straightforward to accommodate in the algorithms which we present. Such deviations are often relevant in practice, e.g. different match types (e.g. 3-set vs 5-set tennis).

There are also a number of model features on which we insist, namely i) we insist on modelling player skills as evolving in continuous time, and ii) we insist on the possibility of observations which occur at irregularly-spaced intervals in time. We do this because these settings are of practical relevance, and because they pose particular computational challenges which deserve proper attention.

Terminologically, we use the term 'state-space model' (SSM) to denote a model, such as (1), in which there is an unobserved state x, taking values in a general space, which evolves in time according to a Markovian evolution, and is observed indirectly. We use the term 'hidden Markov model' (HMM) to refer to an SSM where the unobserved state x takes values on a finite state space. The term factorial state-space model (fSSM, or indeed fHMM) refers to a state-space model in which the state x is naturally partitioned into a collection of sub-states, each of which evolves independently of one another (Ghahramani and Jordan, 1995), see Fig. 1.

3 Inference

In this section, we discuss the problem of inference in the skill rating problem, which features of the problem one might seek to understand, and how one might go about representing these features.

3.1 Inference Objectives

Broadly speaking, inference in general state-space models tends to involve the solution of three related tasks, presented in (roughly) increasing order of complexity:

1. Filtering: inferring the current latent states, given the observations thus far, as well as prediction

Filter_k
$$(x_k) := \mathbf{P}(x_k \mid y_{1:k}), \quad \text{Predict}_{k+1|k}(x_{k+1}) = \mathbf{P}(x_{k+1} \mid y_{1:k})$$

for $t_k < t_{k+1}$.

2. Smoothing: inferring past latent skills, given the observations thus far

$$\text{Smooth}_{0:K|K}(x_{0:K}) = \mathbf{P}(x_{0:K} \mid y_{1:K}).$$

with $\text{Smooth}_{k,k+1|K}(x_k, x_{k+1}) = \mathbf{P}(x_k, x_{k+1} \mid y_{1:K})$ and $\text{Smooth}_{k|K}(x_k) = \mathbf{P}(x_k \mid y_{1:K})$

3. Parameter Estimation: when the dynamical and/or observational structure of the model depends on unknown parameters θ , one can calibrate these models based on the observed data by e.g. maximum likelihood estimation:

$$\underset{\theta \in \Theta}{\operatorname{arg\,max}} \mathbf{P} \left(y_{1:K} \mid \theta \right),$$

where $\mathbf{P}(y_{1:K} \mid \theta) = \int \mathbf{P}\left(x_{0:K}^{[N]}, y_{1:K} \mid \theta\right) dx_{0:K}^{[N]}$. Note that for filtering and smoothing, θ is treated as constant, hence its omission from the preceding descriptions.

Depending on the application in question, each of these tasks can be of more or less interest. In our setting, because we are interested in using our model to make real-time decisions, filtering is directly relevant towards informing those decisions. However, this does not mean that we can immediately ignore the other two tasks. Firstly, without an accurate estimate of the parameters θ which govern the dynamical and observation models for our process of interest, our estimate of the filtering distribution can be badly misspecified. As a result, without incorporating some elements of parameter estimation, inference of the latent states can be quite poor. Moreover, obtaining good estimates of these model parameters tends to require developing an understanding of the full trajectory of the latent process; indeed, many algorithms for parameter estimation in SSMs require some form of access to the smoothing distribution, which in turn requires the filtering distributions. As such, the three tasks are deeply interconnected.

3.2 Techniques for Filtering

We first present some generalities on algorithmic approaches to the filtering and smoothing problem, to contextualise the forthcoming developments. For a general SSM on \mathcal{X} with transitions $M_{t,t'}$ and observations G_k , the following abstract filtering recursions hold

$$\operatorname{Predict}_{k+1|k}(x_{k+1}) = \int \operatorname{Filter}_{k}(x_{k}) \cdot M_{k,k+1}(x_{k}, x_{k+1}) \, \mathrm{d}x_{k}$$

Filter_{k+1}(x_{k+1}) \predict_{k+1|k}(x_{k+1}) \cdot G_{k+1}(x_{k+1}),

or more suggestively,

$$Predict_{k+1|k} = \mathsf{Propagate}\left(\mathrm{Filter}_{k}; M_{k,k+1}\right),$$

Filter_{k+1} = Assimilate (Predict_{k+1|k}; G_{k+1}),

where we note that the operators **Propagate** and **Assimilate** act on probability measures. Note that the **Propagate** operator can also readily be applied to times which are not associated with matches; this can be useful for forecasting purposes.

The same recursions also allow for computation of the likelihood of all observations so far, using that $\mathbf{P}(y_{1:k+1}) = \mathbf{P}(y_{1:k}) \cdot \mathbf{P}(y_{k+1} | y_{1:k})$, the last term carries the interpretation of a predictive likelihood or in the skill-rating setting, match outcome predictions.

3.3 Techniques for Smoothing

Similarly to filtering, there are 'backward' recursions which characterise the smoothing laws: if no observations occur in the interval (t_k, t_{k+1}) , then

$$\operatorname{Smooth}_{k,k+1|K}(x_k, x_{k+1}) = \frac{\operatorname{Filter}_k(x_k) \cdot M_{k,k+1}(x_k, x_{k+1}) \cdot \operatorname{Smooth}_{k+1|K}(x_{k+1})}{\operatorname{Predict}_{k+1|k}(x_{k+1})},$$
$$\operatorname{Smooth}_{k|K}(x_k) = \int \operatorname{Smooth}_{k,k+1|K}(x_k, x_{k+1}) \, \mathrm{d}x_{k+1},$$

or

$$Smooth_{k,k+1|K} = Bridge (Filter_k, Smooth_{k+1|K}; M_{k,k+1})$$

Smooth_{k|K} = Marginalise (Smooth_{k,k+1|K}; k).

Smoothing between observation times is possible using the same approach, i.e. for $t_k \leq t_{k'} \leq t_{k+1}$ where $t_{k'}$ is not associated with an observation, we have

$$\operatorname{Smooth}_{k',k+1|K} = \operatorname{Bridge} \left(\operatorname{Predict}_{k'|k}, \operatorname{Smooth}_{k+1|K}; M_{k',k+1} \right).$$

In general, exact implementation of any of {Propagate, Assimilate, Bridge, Marginalise} tends to only be possible in models with substantial conjugacy properties, due to the general difficulty of integration and representation of probability measures of even moderate complexity. If one insists on an exact implementation of all of these operations, then one tends to be restricted to working with linear Gaussian SSMs or HMMs of moderate size. As such, practical algorithms must often make approximations which restore some level of tractability to the model.

Observe also that, given the filtering distributions, the smoothing recursions require no further calls to the likelihood term G_k , which can be noteworthy in the case that the likelihood is computationally expensive or otherwise complex.

3.4 Standing Approximations and Reductions

We are interested in developing procedures for filtering, smoothing, and parameter estimation involving i) many players, i.e. $N \to \infty$, and ii) many matches, i.e. $K \to \infty$. We will therefore focus on procedures for which the computational cost scales at most *linearly* in each of Nand K.

3.4.1 Decoupling Approximation

In seeking procedures with stable behaviour as the number of players grows, there is one approximation which seems to be near-universal in the setting of pairwise comparisons, and beyond, namely that the filtering (and smoothing) distributions over all of the players' skills are well-approximated by a decoupled representation. Using superscripts to index player-specific distributions (e.g. Filter^{*i*}_{*k*} denoting the filtering distribution for the skill of player *i* at time t_k , and so on), this corresponds to the approximation

$$\operatorname{Filter}_{k} = \mathbf{P}\left(x_{k}^{[N]} \mid y_{1:k}\right) \approx \prod_{i \in [N]} \mathbf{P}\left(x_{k}^{i} \mid y_{1:k}\right) = \prod_{i \in [N]} \operatorname{Filter}_{k}^{i}$$
$$\operatorname{Smooth}_{\circ|K} = \mathbf{P}\left(x_{\circ}^{[N]} \mid y_{1:K}\right) \approx \prod_{i \in [N]} \mathbf{P}\left(x_{\circ}^{i} \mid y_{1:K}\right) = \prod_{i \in [N]} \operatorname{Smooth}_{\circ|K}^{i},$$

where we have $\circ = \{k\}, \{k, k+1\}$ or $\{0 : K\}$ for the various marginal and joint smoothing objectives. This approximation is motivated by the practical difficulty of representing large systems of correlated variables and is further supported by the standing assumption that players' skills evolve independently of one another a priori.

3.4.2 Match Sparsity

Our general formulation of the joint model includes more information than is strictly necessary. Due to the conditional independence structure of the model, one sees that instead of monitoring the skills of all players during all matches, it is sufficient to keep track of only the skills of players at times when they are playing in matches. Reformulating a joint likelihood which reflects this simplicity requires the introduction of some additional notation, but dramatically reduces the cost of working with the model, and is computationally crucial. To this end, for $i \in [N]$, write $L^i \subseteq \{0, \ldots, K\}$ for the ordered indices of matches in which player *i* has played, and for $\ell^i \in L^i$, write $\ell^{i,-}$ for the element of L^i immediately before ℓ^i , i.e. $\ell^{i,-} = \sup\{\ell \in L^i : \ell < \ell^i\}$. It then holds that

$$\mathbf{P}\left(\left\{x_{\ell^{i}}^{i}:\ell^{i}\in L^{i}, i\in[N]\right\}, y_{1:K}\right) = \prod_{i\in[N]}\left\{m_{0}\left(x_{0}^{i}\right)\cdot\prod_{\ell^{i}\in L^{i}}M_{\ell^{i},-,\ell^{i}}\left(x_{\ell^{i},-}^{i},x_{\ell^{i}}^{i}\right)\right\}$$
$$\cdot\prod_{k=1}^{K}G_{k}\left(y_{k}\mid x_{k}^{h(k)}, x_{k}^{a(k)}\right).$$
(2)

Whilst our original likelihood (1) contained $\mathcal{O}(N \cdot K)$ terms, this new representation involves only $\mathcal{O}(N+K)$ terms. Given that the competition consists of N players and K matches, we see that this representation is essentially minimal.

3.4.3 Pairwise Updates

A consequence of these two features is that when carrying out filtering and smoothing computations, only sparse access to the skills of players is required. In particular, consider assimilating the result of the kth match into our beliefs of the players' skills. Since this match involves the players h(k) and a(k), which we refer to as h and a, we have $k \in L^h \cap L^a$ and the filtering update requires only the following steps:

- 1. Compute the last matchtime indices on which the two players played $k^{h,-} \in L^h$ and $k^{a,-} \in L^a$, and retrieve the filtering distributions of the two players' skills on these matchtimes, i.e. Filter^h_{k^{h,-} and Filter^a_{k^{a,-}</sub> respectively.
- 2. Compute the predictive distributions of the two players' skills prior to the current matchtime by propagating them through the dynamics, i.e. $M_{k^{h,-},k}$ for the home player and $M_{k^{a,-},k}$ for the away player, compute

$$\left(\begin{array}{c} \operatorname{Predict}_{k|k^{h,-}}^{h} \\ \operatorname{Predict}_{k|k^{a,-}}^{a} \end{array} \right) = \left(\begin{array}{c} \operatorname{Propagate}\left(\operatorname{Filter}_{k^{h,-}}^{h}; M_{k^{h,-},k}\right) \\ \operatorname{Propagate}\left(\operatorname{Filter}_{k^{a,-}}^{a}; M_{k^{a,-},k}\right) \end{array} \right).$$

3. Compute the current filtering distributions of the two players' skills immediately following the current matchtime by assimilating the new result

$$\operatorname{Filter}_{k}^{h,a} = \operatorname{Assimilate} \left(\left(\begin{array}{c} \operatorname{Predict}_{k|k^{h,-}}^{h} \\ \operatorname{Predict}_{k|k^{a,-}}^{a} \end{array} \right); G_{k} \right),$$

where Assimilate denotes a Bayesian procedure that converts predictive distributions for a pair of players and a likelihood into a joint filtering distribution. 4. Marginalise to regain the factorial approximation

$$\left(\begin{array}{c} \mathrm{Filter}_{k}^{h} \\ \mathrm{Filter}_{k}^{a} \end{array} \right) = \left(\begin{array}{c} \mathrm{Marginalise}\left(\mathrm{Filter}_{k}^{h,a};h \right) \\ \mathrm{Marginalise}\left(\mathrm{Filter}_{k}^{h,a};a \right) \end{array} \right),$$

where Marginalise is used for a marginalisation in space and not in time.

Note briefly that if at a specific time, multiple matches are being played between a disjoint set of players, then this structure implies that the results of all of these matches can be assimilated independently and in parallel; for high-frequency competitions in which many matches are played simultaneously, this is an important simplification. A key takeaway from this observation is then that the cost of assimilating the result of a single match is independent of both N and K.

Similar benefits are also available for smoothing updates. Indeed, the benefits of sparsity are even more dramatic in this case, since the smoothing recursions (Section 3.3) decouple *entirely* across players, implying that all smoothing distributions can be computed independently and in parallel. Given access to sufficient compute parallelism, this implies the possibility of computing these smoothing laws in time $\mathcal{O}(\max \{ \mathbf{card}(L^i) : i \in [N] \})$, which is potentially much smaller than the serial complexity of $\mathcal{O}(K)$. For example, if each player is involved in the same number of matches ($\sim K/N$), then the real-time complexity is reduced by a factor of N.

For ease of exposition, in what follows, we will present all considered methods with notation corresponding to the $\mathcal{O}(N \cdot K)$ posterior (1), rather than the memory-efficient $\mathcal{O}(N + K)$ posterior (2) which should be applied in practice, e.g. we will describe the **Propagate** step as taking us from time k - 1 to time k, and so on.

3.5 Techniques for Parameter Estimation

Recall the goal of parameter estimation is to infer the unknown static (i.e. non-time-varying) parameters θ of the state-space model. A complete discussion of parameter estimation in state-space models would be time-consuming. In this work, we simply focus on estimation following the principle of maximum likelihood, due to its generality and compatibility with typical approximation schemes. Careful discussion of other approaches (e.g. composite likelihoods, Bayesian estimation, etc.; see e.g. Varin and Vidoni (2008); Varin et al. (2011); Andrieu et al. (2010)) is omitted for reasons of space. Additionally, we limit our attention to offline parameter estimation, where we have access to historical match outcomes and look to find static parameters θ which model them well, with the goal of subsequently using these parameters in the online setting (i.e. filtering). Techniques for online parameter estimation (with a focus on particle methods) are reviewed in Kantas et al. (2015).

A popular and general option for parameter estimation is an expectation-maximisation (EM) strategy for maximising the likelihood $\mathbf{P}(y_{1:K} | \theta)$; see e.g. Neal and Hinton (1998) or Chapter 14 in Chopin and Papaspiliopoulos (2020) for overview. EM is an iterative approach,

with each iteration consisting of two steps, known as the E-step and M-step respectively. The usual expectation step ('E-step') consists of taking the current parameter estimate $\hat{\theta}$, using it to form the smoothing distribution $\mathbf{P}\left(x_{0:K}^{[N]} \mid y_{1:K}, \hat{\theta}\right)$, and constructing the surrogate objective function

$$\mathbf{Q}\left(\theta \mid \hat{\theta}\right) := \int \mathbf{P}\left(x_{0:K}^{[N]} \mid y_{1:K}, \hat{\theta}\right) \cdot \log \mathbf{P}\left(x_{0:K}^{[N]}, y_{1:K} \mid \theta\right) \, \mathrm{d}x_{0:K}^{[N]},\tag{3}$$

which is a lower bound on log $\mathbf{P}(y_{1:K} \mid \theta)$. The maximization step ('M-step') then consists of deriving a new estimate by maximising this surrogate objective. When these steps are carried out exactly, each iteration of the EM algorithm is then guaranteed to ascend the likelihood $\mathbf{P}(y_{1:K} \mid \theta)$, and will thus typically yield a local maximiser when iterated until convergence.

Depending on the complexity of the model at hand, it can be the case that either the E-step, the M-step, or both cannot be carried out exactly. For the models considered in this work, the intractability of the smoothing distribution means that the E-step cannot be carried out exactly. As such, we will simply approximate the E-step by treating our approximate smoothing distribution as exact (noting that this compromises EM's usual guarantee of ascending the likelihood function). Similarly, when the M-step cannot be carried out in closed-form, one can often approximate the maximiser of $\theta \mapsto \mathbf{Q}\left(\theta \mid \hat{\theta}\right)$ through the use of numerical optimisation schemes.

In some cases, constructing the smoothing distribution in a way that provides a tractable M-step may be expensive, and it is cheaper to directly form the log-likelihood gradient. By Fisher's identity (see e.g. Del Moral et al. (2010)), this gradient takes the following form

$$\nabla_{\theta} \log \mathbf{P}\left(y_{1:K} \mid \theta\right) = \int \mathbf{P}\left(x_{0:K}^{[N]} \mid y_{1:K}, \theta\right) \cdot \nabla_{\theta} \log \mathbf{P}\left(x_{0:K}^{[N]}, y_{1:K} \mid \theta\right) \, \mathrm{d}x_{0:K}^{[N]}. \tag{4}$$

As such, when the smoothing distribution is directly available, this offers a route to implementing a gradient method for optimising $\log \mathbf{P}(y_{1:K} \mid \theta)$. When only approximate smoothing distributions are available, one obtains an inexact gradient method, which may nevertheless be practically useful.

It is important to note that the logarithmic nature of the expectations in (11-4) means that for many models, the components of θ can be treated independently. For example, when the parameters which influence m_0 , $M_{t,t'}$ and G_k are disjoint, the intermediate objective $\mathbf{Q}\left(\theta \mid \hat{\theta}\right)$ will be separable with respect to this structure, which can simplify implementations. Moreover, depending on the tractability of solving each sub-problem, one can seamlessly blend the analytic maximisation of some parameters with gradient steps for others, as appropriate.

¹The computational cost of SMC smoothing can be reduced from $\mathcal{O}(J^2)$ to $\mathcal{O}(J)$ using rejection sampling (Douc et al., 2011) or MCMC (Dau and Chopin, 2023) strategies.

²Full smoothing for a continuous-time fHMM has complexity $\mathcal{O}(S^3)$, however for factorised random walk dynamics, marginal smoothing and gradient EM can be applied at cost $\mathcal{O}(S^2)$, see A.6.3 in the supplementary material.

Table 1: Considered approaches and their features. All approaches are linear in the number of players $\mathcal{O}(N)$ and the number of matches $\mathcal{O}(K)$.

Method	Skills	Filtering	Smoothing	Parameter Estimation	Sources of Error (Beyond Factorial)
Elo	Continuous	Location , $\mathcal{O}(1)$	N/A	N/A	Not model-based
Glicko	Continuous	Location and Spread, $\mathcal{O}(1)$	Location and Spread, $\mathcal{O}(1)$	N/A	Not model-based
Extended Kalman	Continuous	Location and Spread, $\mathcal{O}(1)$	Location and Spread, $\mathcal{O}(1)$	EM	Gaussian Approximation
TrueSkill2	Continuous	Location and Spread, $\mathcal{O}(1)$	Location and Spread, $\mathcal{O}(1)$	EM	Gaussian Approximation
SMC	General	Full Distribution, $\mathcal{O}(J)$	Full Distribution, $\mathcal{O}(J)^{-1}$	EM	Monte Carlo Variance
Discrete	Discrete	Full Distribution, $\mathcal{O}(S^2)$	Full Distribution, $\mathcal{O}(S^2)^2$	(Gradient) EM	N/A

4 Methods

In this section, we turn to some concrete models for two-player competition as well as natural inference procedures. We here focus on the key components of the approaches, highlighting the probabilistic model used (for model-based methods) and the inference paradigm. For ease of presentation, our initial focus will be on pairwise comparison and sigmoidal observations with match outcomes $y \in \mathcal{Y} \subseteq \{\text{draw}, \text{home win}, \text{away win}\}$, but extensions to a multiplayer scenario and more general observation models are discussed in section 4.6. Detailed recursions for each approach can be found in Section A of the supplementary material. The presented methods alongside notable features are summarised in Table 1.

Potentially the simplest model for latent skills is a (static) Bradley-Terry model³ (Bradley and Terry, 1952), wherein skills take values in $\mathcal{X} = \mathbf{R}$ and (binary) match outcomes are modelled with the likelihood

$$G^{\mathrm{BT}}\left(y \mid x^{h}, x^{a}\right) = \begin{cases} \mathbf{sigmoid} \left(x^{h} - x^{a}\right) & \text{if } y = \mathrm{h}, \\ 1 - \mathbf{sigmoid} \left(x^{h} - x^{a}\right) & \text{if } y = \mathrm{a}, \end{cases}$$

where **sigmoid** : $\mathbf{R} \to [0, 1]$ is an increasing function which maps real values to normalised probabilities, such that **sigmoid** $(x) + \mathbf{sigmoid}(-x) = 1$. The full Bradley-Terry model thus takes the form

$$\mathbf{P}(x^{[N]}, y_{1:K}) = \prod_{i \in [N]} m_0^i(x^i) \cdot \prod_{k=1}^K G^{\mathrm{BT}}(y_k \mid x^{h(k)}, x^{a(k)}),$$

with prior m_0^i . In practice, it is relatively common to neglect the prior and estimate the players' skills through pure maximum likelihood, see e.g. Kiraly and Qian (2017).

In contrast to the other models considered in this work, this Bradley-Terry model treats player skills as static in time. Therefore, as the 'career' of each player progresses, our uncertainty over their skill level generally collapse to a point mass. We take the viewpoint that in many practical scenarios, this phenomenon is unrealistic, and so we advocate for models which explicitly model skills as varying dynamically in time. This leads naturally to the state-space model framework.

³Note that Bradley-Terry models are often (and indeed originally) described on an exponential scale i.e. in terms of $z = \exp(x) \in \mathbf{R}_+$.

4.1 Elo

The Elo rating system (Elo, 1978), is a simple and transparent system for updating a database of player skill ratings as they partake in two player matches. Elo implicitly represents player skills as real-valued i.e. $\mathcal{X} = \mathbf{R}$, though typical presentations of Elo tend to eschew an explicit model. Skill estimates are updated incrementally in time according to the rule (for binary match outcomes)

$$\begin{pmatrix} x_k^h \\ x_k^a \end{pmatrix} = \begin{pmatrix} x_{k-1}^h + \gamma \cdot \left(\mathbb{I} \left[y_k = h \right] - \mathbf{sigmoid} \left(\frac{x_{k-1}^h - x_{k-1}^a}{s} \right) \right) \\ x_{k-1}^a + \gamma \cdot \left(\mathbb{I} \left[y_k = a \right] - \mathbf{sigmoid} \left(\frac{x_{k-1}^a - x_{k-1}^h}{s} \right) \right) \end{pmatrix},$$

where the sigmoid function is usually taken to be the logistic **sigmoid**_L $(x) = (1 + \exp(-x))^{-1}$. Here s is a scaling parameter and γ is a learning rate parameter; these are typically set empirically for each competition, e.g. for Chess (FIDE, 2023), one takes $s = 400/\log(10)$ and $\gamma \in \{10, 20, 40\}$ depending on a player's level of experience. Note that rescaling (γ, s) by a common factor leads to an essentially equivalent algorithm; it is thus mathematically convenient to work with s = 1 for purposes of identifiability. In practice, the ratio γ/s is identifiable and carries an interpretation of the speed at which player skills vary on their intrinsic scale per unit of time. The Elo rating system can be generalised to give valid normalised prediction probabilities in the case of draws (i.e. ternary match outcomes) via the Elo-Davidson system (Davidson, 1970; Szczecinski and Djebbi, 2020), the recursions for which we outline in A.1 in the supplementary material.

The popularity of Elo arguably stems from its simplicity, as it can be well understood without a statistical background. Interestingly, it has also been shown to provide surprisingly hard-to-beat predictions in many cases (Hvattum and Arntzen, 2010; Kovalchik, 2016). However, we emphasise that Elo is not explicitly model-based, and this can make it difficult to extend to more complex scenarios, or to critique the assumptions by which it is underpinned.

4.2 Glicko and Extended Kalman

It was noted in Glickman (1999) that the Elo rating system is reminiscent of a Bradley-Terry model with a dynamic element. This observation led to the development of the Glicko rating system, which explicitly seeks to take into account time-varying uncertainty over each player's latent skill ratings, i.e. representing Filter^{*i*}_{*k*} $\approx \mathcal{N}(x_k^i \mid \mu_k^i, \sigma_k^{i2})$. This enriches the Elo approach by tracking both the location and spread of player skills at a given instant. The **Propagate** and **Assimilate** steps used in Glicko invite comparison to a (local, marginal) variant of the (Extended) Kalman filter (see e.g. Chapter 7 of Särkkä and Svensson (2023)), a connection which was made formal in Ingram (2021) and later Szczecinski and Tihon (2023). Further details on Glicko can be found in Glickman (1999).

In Glicko, sports which permit draws are only heuristically permitted by treating them as 'half-victories'; this implementation does not provide normalised prediction probabilities for sports with draws, which is undesirable. By adopting the Extended Kalman filter perspective, we can readily provide a principled approach to sports with draws by considering the following (non-linear) factorial state-space model (considered in Dangauthier et al. (2008) and Minka et al. (2018))

$$m_{0}\left(x_{0}^{i}\right) = \mathcal{N}\left(x_{0}^{i} \mid \mu_{0}, \sigma_{0}^{2}\right), \qquad M_{t,t'}\left(x_{t}^{i}, x_{t'}^{i}\right) = \mathcal{N}\left(x_{t'}^{i} \mid x_{t}^{i}, \tau^{2} \cdot (t'-t)\right), \tag{5}$$

$$G_{k}\left(y_{k} \mid x^{h}, x^{a}\right) = \begin{cases} \text{sigmoid}\left(\frac{x^{h}-x^{a}+\epsilon}{s}\right) - \text{sigmoid}\left(\frac{x^{h}-x^{a}-\epsilon}{s}\right) & \text{if } y_{k} = \text{draw}, \\ \text{sigmoid}\left(\frac{x^{h}-x^{a}-\epsilon}{s}\right) & \text{if } y_{k} = \text{h}, \\ 1 - \text{sigmoid}\left(\frac{x^{h}-x^{a}+\epsilon}{s}\right) & \text{if } y_{k} = \text{a}. \end{cases}$$

As with Elo, the logistic sigmoid function is typically used. Similarly, the parameters μ_0 , σ_0 , τ and s are not jointly identifiable, due to a translation and scaling equivariance. We break this symmetry by setting $\mu_0 = 0$, s = 1; note that in practice, implementations of Glicko will often use alternative numerical values in service of interpretability, comparability with Elo ratings, and so on.

The state-space model perspective elucidates the interpretation of the parameters σ_0 , τ and ϵ . The initial variance σ_0^2 controls the uncertainty over the skill rating of a new player entering the database, τ is a rate parameter that controls how quickly players' skill vary over time (note that $\tau = 0$ recovers a static Bradley-Terry model) and ϵ is a draw parameter that dictates how common draws are for the given sport (for sports without draws, $\epsilon = 0$).

The original presentation of Glicko in Glickman (1999) observed that smoothing can be easily applied using the standard backward Kalman smoother (Särkkä and Svensson, 2023), which they used in service of 'pure smoothing', rather than for parameter estimation. The parameters for Glicko (σ_0 and τ) can be inferred by numerically minimising a cross-entropytype loss function which contrasts predicted and realised match outcomes (see Glickman (1999), Section 4); this works reasonably in its own context, but does not necessarily scale well to more complex models with a larger parameter set. Adopting the framework described in Section 3.5, we determine maximum-likelihood estimators for the static parameters which scale gracefully to complex models and parameter sets. In particular, for (8), the convenient Gaussian form of the smoothing approximation means the maximisation step of EM can be carried out analytically for σ_0 and τ , and efficiently numerically for ϵ (Duffield, 2024).

4.3 TrueSkill and Expectation Propagation/Moment-Matching

It was noted in Herbrich et al. (2006) that if we instead choose the sigmoid function for a static Bradley-Terry model to be the inverse probit function **sigmoid**_{IP} $(x) = \Phi(x)$ (where Φ is the CDF of a standard Gaussian), then certain integrals of interest become analytically tractable. In particular, we can use the identity $\int \mathcal{N}(z \mid \mu, \sigma^2) \cdot \Phi(z) dz = \Phi(\mu/\sqrt{1 + \sigma^2})$ to analytically calculate the marginal filtering means and variances of the non-Gaussian joint filtering distribution Filter^{*h,a*}_{*k*}. This naturally motivates the moment-matching approach of Herbrich et al. (2006), wherein an approximate factorial filtering distribution Filter^{*h,a*}_{*k*} \approx

Filter^h_k · Filter^a_k can be defined by simply extracting the marginal means and variances. This moment-matching strategy can be seen as a specific instance of assumed density filtering (see e.g. Chapter 1 of Minka (2001b) and references therein) or its more general cousin, Expectation Propagation (Minka, 2001a). We provide some details on this connection in Section C in the supplementary material. One can also reasonably consider applying other approximate filtering strategies based on Gaussian principles (e.g. Unscented Kalman Filter (Julier and Uhlmann, 2004), Ensemble Kalman Filter (Evensen, 2009), etc.) to the same model class; we do not explore this further here.

In the original TrueSkill (Herbrich et al., 2006), this procedure was applied as an approximate inference procedure in the static Bradley-Terry model. In the follow-up works TrueSkillThroughTime (Dangauthier et al., 2008) and TrueSkill2 (Minka et al., 2018), the model was extended to allow the latent skills to vary over time. The resulting procedure is a treatment of the state-space model in (8), where the filtering distributions are formed by i) applying the decoupling approximation, and ii) assimilating observations with predictions through the aforementioned moment-matching procedure. Smoothing is handled analogously to the Glicko and Extended Kalman settings, i.e. by running the Kalman smoother backwards from the terminal time. TrueSkill2 (Minka et al., 2018) applies a gradient-based version of the parameter estimation techniques presented in Section 3.5, although there it is not presented explicitly in the state-space model context.

We note that the above description is TrueSkill (Herbrich et al., 2006; Minka et al., 2018) in its most basic form. The TrueSkill approach has been successfully applied in more complex settings, notably for online multiplayer games (Minka et al., 2018).

4.4 Sequential Monte Carlo

The preceding strategies all hinge on the availability of a suitable parametric family for approximating the relevant probability distributions, enabling explicit computations and general ease of construction. This is counter-balanced by the limited flexibility of parametric approximations, where even in the presence of an increased computational budget, it is not always clear how to obtain improved estimation performance. This can sometimes be ameliorated by the use of nonparametric approximations, in the form of particle methods like sequential Monte Carlo (SMC). SMC can be applied to any state-space model for which we can i) simulate from both the initial distribution m_0 and the Markovian dynamics $M_{t,t'}$ and ii) evaluate the likelihood G_k . Naturally, in this work, it is of particular interest to consider the application of SMC to the (factorial) state-space model in (8). It is out of the scope of this paper to review available variants of SMC. We instead prioritize conciseness by concentrating on the most widely-used instance of SMC, the bootstrap particle filter.

SMC filtering maintains a (potentially weighted) particle approximation to the filtering distributions which in our context has an additional factorial approximation, reminiscent of a 'local' or 'blocked' SMC approach (Rebeschini and van Handel, 2015), Filterⁱ_k(xⁱ_k) $\approx \sum_{j \in [J]} w^{ij}_k \cdot \delta(x^i_k \mid x^{ij}_k)$, where $\delta(x \mid y)$ is a Dirac measure in x at point y and $j \in [J]$ indexes particles.

The bootstrap particle filter then executes Propagate by simply simulating from the dynamics $M_{k,k+1}$ to provide a new particle approximation to $\operatorname{Predict}_{k+1|k}^{i}$. Before applying the Assimilate step, the distributions $\operatorname{Predict}_{k+1|k}^{h}$ and $\operatorname{Predict}_{k+1|k}^{a}$ are paired together to form a joint distribution $\operatorname{Predict}_{k+1|k}^{h,a}$. The Assimilate step then consists of a reweighting step and a resampling step (to carry forward only high-probability particles) resulting in a joint weighted particle approximation to $\operatorname{Filter}_{k}^{h,a}$. The factorial approximation can then be regained by a simple Marginalise operation which unpairs the joint particles. Note that the factorial approximation is nonstandard in an SMC context, and is adopted here as a natural means of avoiding the curse of dimensionality that affects SMC (Rebeschini and van Handel, 2015).

Smoothing can be applied using a similar iterative importance sampling approach (Godsill et al., 2004) that sweeps backwards for $k = K-1, \ldots, 0$ recycling the filtering approximations Filter^{*i*}_{*k*} into joint smoothing approximations Smooth^{*i*}_{0:*K*|*K*}. This procedure is (embarrassingly) parallel in both the number of players *N* and the number of particles *J*, given the filtering approximations; see Finke and Singh (2017) for a similar scenario. Parameter estimation can also be achieved by applying general-purpose expectation-maximisation or gradient ascent techniques from Section 3.5, where the integrals (11-4) are approximated using particle approximations to the smoothing law. Full details can be found in Section A.5 of the supplementary material and Chopin and Papaspiliopoulos (2020) provides a thorough review of the field.

4.5 Finite State-Space

From a modelling perspective, it is conceptually simple to consider skills which take values in a finite state-space. Recalling the general model formulated in (1), by choosing $\mathcal{X} = [S]$ for some $S \in \mathbf{N}$, one obtains a factorial hidden Markov model.

In this finite state-space, it is natural to model the skills of player *i* as evolving according to a continuous time Markov jump process. In the time-homogeneous case, such processes can be specified in terms of their so-called "generator matrix" Q_S , an $S \times S$ matrix which encodes the rates at which the player's skill level moves up and down, and is typically sparse. Given such a matrix, it is typically straightforward to construct the corresponding transition kernels $M_{t,t'}$ at a cost of $\mathcal{O}(S^3)$ by diagonalisation and matrix exponentiation. In many settings, such as filtering, one is not interested in the transition matrix $M_{t,t'}$ itself but rather its action on probability vectors. In this case, given appropriate pre-computations, the cost can often be controlled at the much lower $\mathcal{O}(S^2)$. We provide further details in Section A.6 of the supplementary material.

In the context of skill ratings with pairwise comparisons, we can then consider the following fHMM inspired by (8). Writing Q_S for the generator matrix of the continuous-time random walk with reflection on [S] (see Section B of the supplementary material) and using exp for the matrix exponential, we can define

$$m_{0} = \nu \cdot M_{0,\sigma_{d}}, \qquad M_{t,t'} = \exp\left(\tau_{d} \cdot \left(t' - t\right) \cdot Q_{S}\right), \tag{6}$$

$$G_k\left(y_k \mid x^h, x^a\right) = \begin{cases} \text{sigmoid}\left(\frac{x^h - x^a + \epsilon_d}{s_d}\right) - \text{sigmoid}\left(\frac{x^h - x^a - \epsilon_d}{s_d}\right) & \text{if } y_k = \text{draw,} \\ \text{sigmoid}\left(\frac{x^h - x^a - \epsilon_d}{s_d}\right) & \text{if } y_k = \text{h,} \\ 1 - \text{sigmoid}\left(\frac{x^h - x^a + \epsilon_d}{s_d}\right) & \text{if } y_k = \text{a,} \end{cases}$$

with subscript d used to emphasise the connection to the discrete model.

Here ν is a probability vector whose mass is concentrated on the median state(s) $\left\{ \lfloor \frac{S}{2} \rfloor, \lfloor \frac{S}{2} \rfloor \right\}$, so that m_0 resembles a (discrete) centred Gaussian law with standard deviation of order σ_d (for $\sigma_d \ll \sqrt{S}$). As one takes $\sigma_d \to \infty$, this converges towards the uniform distribution on [S]. Similarly to (8), for the dynamical model, we have a rate parameter $\tau_d \in \mathbf{R}^+$ which controls how quickly skill ratings vary over time, and for the observation model, we have a scaling parameter $s_d \in \mathbf{R}^+$ and a draw propensity parameter $\epsilon_d \in \mathbf{R}^+$; this can be set as $\epsilon_d = 0$ for sports without draws.

Computationally efficient filtering and smoothing follow from observing that both the filtering distributions and the transition kernel factorise across players, as in Rimella and Whiteley (2022). That is, the equations in Section 3.3 can be implemented in closed form via simple linear algebra operations.

Parameter estimation can be performed through the EM algorithm. For parameters not associated with the dynamical model, the **Q** function can be formed using only the marginal smoothing laws $\text{Smooth}_{k|K}^{i}$, which are available at a cost of $\mathcal{O}(S^2)$. EM updates for the dynamical parameter τ_d instead require joint laws of the form $\text{Smooth}_{k,k+1|K}^{i}$, which are more costly to assemble; we thus opt to instead update τ_d by a cheaper gradient ascent step.

4.6 Model Extensions

The generality and flexibility of the state-space approach permits the modelling of more sophisticated data-generating processes with minimal or no alteration to the inference procedures. In simple cases, this might involve simply refining the static parameters. For instance, we could learn distinct $s_{3-\text{set}} > s_{5-\text{set}}$ to model the additional randomness associated with the shorter tennis format. Similarly, we could separate $\tau_{\text{off-season}}$ and $\tau_{\text{in-season}}$ to consider different levels of skills fluctuation during in- and off-season periods. We could even consider players' specific parameters, for example, learning player-specific initial distribution parameters or τ^i to allow player skills to evolve differently.

We now describe some more involved model modifications including how popular existing models can be re-framed within the state-space model framework.

Stationary Dynamics: Ornstein-Uhlenbeck

A natural modification of the dynamics in (8) (which we use following the works of Glicko (Glickman, 1999) and TrueSkill (Dangauthier et al., 2008)) would be to replace the Brownian

motion skill evolution with that of an Ornstein-Uhlenbeck process

$$M_{t,t'}\left(x_t^i, x_{t'}^i\right) = \mathcal{N}\left(x_{t'}^i \mid x_t^i \cdot e^{-\tau(t'-t)} + \mu_0 \cdot (1 - e^{-\tau(t'-t)}), \sigma_0^2 \cdot (1 - e^{-2\tau(t'-t)})\right)$$

Now each player's skill is mean reverting towards μ_0 ; this behaviour may be more desirable depending on the sport at hand. Contrarily, we may believe that the average ability of players in a sport has some underlying trend over time which may be better captured by the Brownian dynamics. Note that stationary dynamics are already used in (6) as the finite-space dynamical process reverts to the uniform distribution.

Points-based Match Outcomes: Bivariate Poisson

The popular Dixon and Coles (1997) model uses an inflated Poisson likelihood to model the home and away goals scored in a football (or similar points scoring) match, meaning $y_k = (y_k^h, y_k^a) \in \mathbf{N}^2$. Each player's skill is considered as bivariate with $x^i = (x^{\text{att},i}, x^{\text{def},i}) \in \mathbf{R}^2$ and where $x^{\text{att},i}, x^{\text{def},i}$ model the attack and defence strength of player *i* respectively. More generally, Karlis and Ntzoufras (2003) use a bivariate Poisson likelihood

$$G_{k}(y_{k} \mid x^{h}, x^{a}) = e^{-(\lambda_{1} + \lambda_{2} + \lambda_{3})} \frac{\lambda_{1}^{y_{k}^{h}}}{y_{k}^{h}!} \frac{\lambda_{2}^{y_{k}^{a}}}{y_{k}^{a}!} \sum_{k=0}^{\min\{y_{k}^{n}, y_{k}^{a}\}} {y_{k}^{a} \choose k} {y_{k}^{a} \choose k} k! \left(\frac{\lambda_{3}}{\lambda_{1}\lambda_{2}}\right)^{k},$$
(7)

where $\lambda_1 = \exp(\alpha^h + x^{\operatorname{att},h} - x^{\operatorname{def},a})$, $\lambda_2 = \exp(\alpha^a + x^{\operatorname{att},a} - x^{\operatorname{def},h})$, $\lambda_3 = \exp(\beta)$ and $\alpha^h, \alpha^a, \beta \in \mathbf{R}$ are all static parameters (to accompany the static parameters for the initialisation and dynamics).

These likelihoods can be easily integrated within a state-space model to infer how different teams' attacking and defensive strengths vary over time. The factorial assumption remains and the players' multivariate skills evolve independently preserving the form of **Propagate**. On the other hand, **Assimilate** should be modified to update jointly $x^{\text{att},h}$, $x^{\text{def},h}$, $x^{\text{att},a}$, $x^{\text{def},a}$, which is then followed by **Marginalise** to regain the factorial approximation.

Such model extensions can lead to new inferences of interest where one might want to query the existence of covariates representing external factors (Karlis and Ntzoufras, 2003). As a concrete example, one could examine the presence of a 'home advantage' factor in football by testing the hypothesis $\alpha^h > \alpha^a$ against $\alpha^h = \alpha^a$.

Multiplayer Extension: Plackett-Luce

We have thus far focused on pairwise comparisons, where matches are assumed to be between two players. We can extend our formulation to a collection of players which can be of broad use e.g. in multiplayer games Joshy (2024), movie rankings Guiver and Snelson (2009) and consumer behaviour Luce (1959). All steps in Section 3.4.3 remain conceptually the same, with the Assimilate and Marginalise steps now acting on an enlarged intermediate joint distribution. Specifically, we can consider the model of Plackett (1975); Luce (1959), where a *judge* ranks M players competing in match k. The observed data is $y_k = (y_k^1, \ldots, y_k^M)$ where each y_k^m uniquely indexes one of the M player indices, e.g. $y_k^3 = 26$ indicates the judge ranked player 26 in 3rd place. The likelihood (Guiver and Snelson, 2009) is

$$G_k\left(y_k^{1:\mathsf{M}} \mid x^{[\mathsf{M}]}\right) = \prod_{\mathsf{m}=1}^{\mathsf{M}} \frac{\exp(x^{y_k^{\mathsf{m}}})}{\exp(x^{y_k^{\mathsf{m}}}) + \dots + \exp(x^{y_k^{\mathsf{M}}})}.$$

As this likelihood applies to M players simultaneously (as opposed to just two previously) care must be taken with the dimensionality of the assimilation for SMC and discrete inference. In principle, the extended Kalman approach does not suffer in the same way, although the accuracy of the Taylor approximation may need to be validated.

5 Experiments

We now turn to the task of accurately quantifying sporting skills with some real-life data sets. We consider three sports; Women's Tennis Association (WTA) results (noting that all matches have the same 3-set format), football data for the English Premier League (EPL) (plus international data for Fig. 2) and professional (classical format) chess matches. In all cases, the research question is to use the results of the matches (and potentially additional data, e.g. the margin of victory) to infer time-varying skill levels of all competitors along-side uncertainties in these skill estimates. We then use these skill levels to provide match predictions, whose accuracy we assess.

This section is structured to replicate a realistic workflow. We start with an exploratory analysis with some trial static parameters, testing against basic coherence checks on how we expect the latent skills to behave. We then turn to parameter estimation and learn the static parameters from historical data. Finally, we describe and analyse how filtering and smoothing can be utilised for online decision-making and historical evaluation respectively. At each stage of the workflow, we compare and highlight similarities or differences across sports and modelling or inference approaches as appropriate (but not exhaustively).

Specific details and parameter specifications for the experiments can be found in Section D in the supplementary material. A python package permitting easy application of the discussed techniques, and code to replicate all of the following simulations, can be found at github.com/SamDuffield/abile.

5.1 Exploratory Analysis

The first step in any statistical procedure is to explore the model with some preliminary (perhaps arbitrarily chosen) static parameters. The goal here is not a thorough evaluation of skill ratings, but rather to assess our prior intuitions.

In Fig. 2, we depict Argentina's 2023 football World Cup in terms of the evolution of their skill rating distribution with arbitrarily chosen static parameters (we run on international

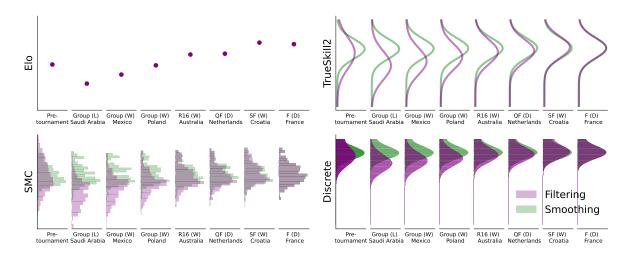


Figure 2: Visualisation of the different skill representations for Argentina's 2023 FIFA World Cup triumph. Each y-axis represents the skill-rating scale for the different approaches.

matches in 2020-2022, with only Argentina's post-match 2022 World Cup ratings displayed). We also take this opportunity to highlight the different approaches to encoding a probability distribution over skill ratings. We first see that Elo stores skill ratings as a point estimate without any uncertainty quantification and that it is a purely forward-based approach without any ability to update skill ratings based on future match results (i.e. smoothing). In contrast, the three model-based SSM approaches encode a (more informative) distribution over skill ratings. In the case of TrueSkill2 (Glicko and Extended Kalman would appear similar and are therefore omitted) a simple location and spread (Gaussian) distribution is used, whereas SMC and the discrete model can encode more complex distributions.

In terms of verifying our intuitions, we can see that Argentine victories increase their skill ratings, draws have little influence and defeats decrease the ratings. Particularly poignant is Argentina's defeat to Saudi Arabia (a low-ranked side according to both FIFA's official rankings and our computed filters) which in all approaches resulted in a sharp decrease in Argentina's estimated skill rating.

We can also draw insights from the smoothing distributions. We first note that at the final match in the dataset, the filtering and smoothing distributions match exactly, by definition. We also see that the smoothing distributions show less uncertainty than the filtering distributions; this matches our intuition since smoothing $\mathbf{P}(x_k \mid y_{1:K})$ has access to more data than filtering $\mathbf{P}(x_k \mid y_{1:k})$. We finally observe that the smoothing distributions are much less reactive to individual results and instead track a *smooth* trajectory of the team's skill rating over time.

5.2 Parameter Estimation

Having verified informally that the algorithms are behaving sensibly, we turn to apply the techniques discussed in Section 3.5 to learn the static parameters from historical data in an

offline setting. Our goal is to maximise the log-likelihood log $\mathbf{P}(y_{1:K} \mid \theta)$.

We initially consider the WTA tennis dataset, which we train on the years 2019-2021 and leave 2022 as a test set for later. Draws do not occur in tennis, and therefore we can set $\epsilon = \epsilon_d = 0$, leaving only two parameters to tune for each approach. This two-dimensional optimisation landscape of the log-likelihood can readily be visualised, as in Fig. 3. Indeed, as the static parameter is only two-dimensional the optimisation could be applied using a grid search (as is indeed the most natural option for Elo and Glicko). Furthermore, a filtering sweep provides an estimate of the optimisation objective log $\mathbf{P}(y_{1:K} \mid \theta)$, and therefore the grid search can be applied directly without running a smoothing routine. For more complex models and datasets, higher dimensional static parameters are inevitable, and a grid search will quickly become prohibitive. We therefore apply iterative expectationmaximisation to the tennis data in Fig. 3 to investigate some of the properties and differences between approaches, indicative of parameter estimation in more complex situations.

For the three approaches considered (we again omit the Extended Kalman approach due to its similarity with TrueSkill2 in all steps beyond filtering), we display 1000 expectationmaximisation iterations starting from three different initialisations.

The TrueSkill2 and SMC approaches share the same model and differ only through their respective Gaussian and particle-based approximations of the skill distributions. The Gaussian approximation induces a significant bias, whereas the particle approximation is asymptotically unbiased, but induces Monte Carlo variance. We can see that the bias from the Gaussian approximation contorts the optimisation landscape for TrueSkill2 relative to SMC, whose fuzzy landscape is due to the stochastic nature of the algorithm. We see that the additional bias from the TrueSkill2 approach results in the EM trajectory evading the global optimum; by contrast, this optimum is successfully identified by both the SMC and discrete approaches, which do not exhibit any systematic bias beyond the factorial approximation.

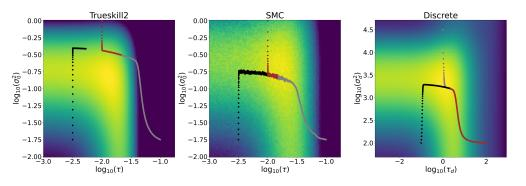


Figure 3: Log-likelihood grid and parameter estimation for WTA tennis data.

5.3 Filtering (for online decision-making)

Now that we have a principled choice for our static parameters, we can apply the methods to online data. In Table 2, we use static parameters (trained using grid search for Elo and

Glicko, and EM for the remaining, model-based approaches). Recall that in the case of sports with draws, Glicko does not provide the normalised outcome predictions required for log-likelihood-based assessment.

Table 2: Average negative log-likelihood (low is good) for match outcomes across a variety of sports. In each case, the training period was 3 years and the test period was the subsequent year. Note the draw percentages were 0% for tennis, 22% for football and 65% for chess. Note that although the bivariate Poisson likelihood models home and away goals, we here report the statistics for predicting draw, home win or away win, which are accessible as a byproduct of the bivariate likelihood.

Method	Tennis (WTA)		Football (EPL)		Chess	
Method	Train	Test	Train	Test	Train	Test
Elo-Davidson	0.640	0.636	1.000	0.973	0.802	1.001
Glicko	0.640	0.636	-	-	-	-
Extended Kalman	0.640	0.635	0.988	0.965	0.801	0.972
TrueSkill2	0.650	0.668	1.006	0.961	0.802	0.978
SMC	0.640	0.639	0.988	0.962	0.801	0.974
Discrete	0.639	0.636	0.987	0.961	0.801	0.976
Bivariate Poisson - Extended Kalman			0.975	0.954]	
Bivariate Poisson -	0.978	0.950				
Bivariate Poisson - Discrete			0.984	0.954]	

For the tennis data, we notice that all models broadly perform quite similarly, with the exception of TrueSkill2; we suspect that this stems from the parameter estimation optimisation issues discussed above. The tennis task without draws represents a simpler binary prediction problem, and it is therefore not surprising that (with principled parameter estimation) predictive performance saturates. For the more difficult tasks of Football and Chess (where draws do occur), we see that the model-based approaches equipped with uncertainty quantification significantly outperform Elo. Overall we can safely say that model-based approaches significantly outperform simple methods like Elo and Glicko and are preferable for the considered sports.

Here we have assessed the accuracy of the approaches in predicting match outcomes, as this is a natural task in the context of online decision-making, and can be useful for a variety of purposes including seeding, scheduling and indeed betting. Predictive distributions can also be used for more sophisticated decision-making such as those based on multiple future matches (competition outcomes, promotion/relegation results, etc.).

5.4 Smoothing (for historical evaluation)

Smoothing represents an integral subroutine for parameter estimation, though can also be of interest in its own right (Glickman, 1999; Duffield and Singh, 2022). In particular, when analysing the historical evolution of a player's skill over time, it is more appropriate to consider the smoothing distributions, rather than the filtering distributions which do not update in light of recent match results.

On the left of Fig. 4, we display the historical evolution of Tottenham's EPL skill rating over time according to (8) and extended Kalman inference. When comparing filtering and smoothing, we immediately see that the smoothing distributions are less reactive, and provide a more realistic trajectory of how a team's underlying skill is expected to evolve over time. Noting that the model permits a certain amount of randomness to occur in each match which can result in surprise results, we observe that the smoothing distributions do a much better job of handling this noise or uncertainty. Fig. 4 only displays the extended Kalman method, but similar takeaways hold for all of the aforementioned model-based methods (as is highlighted in Fig. 2).

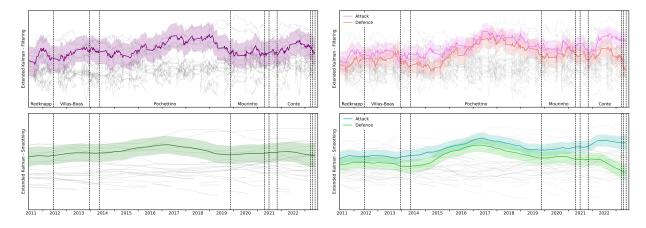


Figure 4: Extended Kalman filtering and smoothing with for Tottenham's EPL matches from 2011-2023. Top: filtering. Bottom: smoothing. Left: sigmoidal likelihood (8). Right: bivariate Poisson likelihood (7). Error bars represent one standard deviation with the other teams' mean skills in faded grey. Black dashed lines represent a change in Tottenham manager with long-serving ones named.

Historical evaluation of skills can be particularly useful to analyse the impacts of various factors and how they impact the team's underlying skill level, relative to its competitors. In Fig. 4, we highlight the different managers or head coaches that have served Tottenham during the time period, depicting their competitors' mean skills in the background. This can be particularly useful in evaluating the ability of the managers and their impact on the team. We observe from the smoothing output that Tottenham's skill rating was in ascendance under Villas-Boas and early Pochettino, before descending towards the end of the Pochettino era (although perhaps not as sharply as the filtering output would suggest). We note that there are likely many further factors influencing the underlying skill that are not highlighted in Fig. 4, and also that (8) is relatively simple; it may of course be desirable to build a more complex model which can direct account for such additional factors or data.

In practice, one may want to update full smoothing trajectories in an online fashion so that historical evaluation is possible without having to run full $\mathcal{O}(K)$ backward sweeps. Here, a fixed-lag approximation is a natural option (Duffield and Singh, 2022).

5.5 Model Refinement

Focusing on the case of football, simply modelling match outcomes as draw, home win or away win ignores valuable information recorded in the margin of victory and the number of goals scored.

As described in 4.6, we can intuitively model the number of goals scored in a match via a bivariate Poisson model (Karlis and Ntzoufras, 2003), where attack and defence strengths represent the underlying latent player skills. At the bottom of Table 2 we can see that our refined model provides better predictions for the match winner than the sigmoidal SSM (8), despite not being directly optimised for the purpose.

On the right of Fig. 4, we visualise the extension of our model for attack and defensive skills, again for both filtering and smoothing. The more expressive model allows us to conclude that the key driver of Tottenham's decrease in overall skill in 2022 was due to a weakening of their defence, whilst their attack remained relatively proficient.

6 Discussion

In this work, we have advocated for a model-based approach to the skill rating problem. By taking this perspective, we can separate the tasks of modelling and inference. We have detailed several SSMs which are suitable for tackling the problem and are highly interpretable and extensible to suit more sophisticated data pipelines. We have also detailed different approximate inference schemes for analysing such models and discussed their relative strengths and shortcomings. We have conducted thorough case studies on how such methods apply to real data, highlighting a simple workflow, and the different roles of filtering, smoothing, and parameter estimation.

As we have demonstrated, a principled Bayesian approach offers both interpretable and predictive advantages over baseline methods such as Elo and Glicko. These advantages also apply to alternative algorithms that ignore the quality of the opposition, failing to provide predictions for the match outcomes and difficult to extend to more complex data settings or inferential questions. For example, it might be tempting to compare Fig 4 to a plot of a moving average of Tottenham's points-per-game over the considered period.

On the other hand, one might obtain good predictive performance via sophisticated machine learning or black-box methods (Menke and Martinez, 2008). However, one would sacrifice the interpretability provided by the state-space model approach, resulting in a model that exhibits difficult-to-challenge assumptions that may fail in subtle ways (such as underfitting or overfitting). The state-space model framework is transparent and through Bayesian marginalisation offers a principled route to uncertainty quantification and a broad range of predictive functionalities (such as the match result via the number of home and away goals in the bivariate Poisson model).

There is of course ample further potential to apply the same procedures to more complex models. Our techniques could even be easily applied point-by-point. For example, one could develop a model for cricket (or baseball) skills where the bowler and batter are the two 'players' with an asymmetric likelihood based on $\mathcal{Y} = \{$ wicket, extras, 0, 1, 2, 3, 4, 6 $\}$.

We further remark that point-by-point style state-space models have been considered in the 'hot-hand effect' literature (Wetzels et al., 2016; Ötting et al., 2020; Mews and Ötting, 2023). Here, players may enter a 'hot' state where they display exceptional performance and significantly affect the match outcome. However, the hot-hand literature primarily focuses on identifying the performance levels of individual players, neglecting cross-player interactions and their combined impact on the match (which may be a suitable assumption for sports such as darts). This focus leads to state-space models that are completely decoupled across players, resulting in a simplified scenario. In contrast, we consider state-space models for which the player skills jointly affect the observations, leading to additional inferential and computational challenges.

An appealing aspect of our framework is that the user can devote their time to carefully designing their model, and describing their data-generating process in state-space language. Having done this, the general-purpose inference schemes will typically apply directly, enabling the user to easily explore different model and parameter configurations, with the ability to refine the model in an iterative manner (Gelman et al., 2020). The SSM framework also provides the tools (marginal likelihoods) required for model selection in a principled way via Bayesian model selection (Wasserman, 2000).

As a result of our specific interests in this problem, we tend to emphasise the role of filtering as a tool for online decision-making, and of smoothing for retrospective evaluation of policies (e.g. assessing coach efficacy, changes in conditions, etc.). For simplicity, we have given a comparatively lightweight treatment of parameter estimation; there are various extensions of our work in this direction which would be worthwhile to examine carefully, e.g. online parameter estimation (Cappé, 2011; Kantas et al., 2015), Bayesian approaches (Andrieu et al., 2010), and beyond.

With regard to practical recommendations, at a coarse resolution, we can offer that i) when speed and scalability are of primary interest, Extended Kalman inference offers a good default, whereas ii) when robustness and flexibility are a greater priority, the fHMM model with graph-based inference has many nice properties. We note that the task of evaluating the relative suitability of { Extended Kalman, SMC, HMM, ... } approaches is not limited to the skill rating setting, and is relevant across many fields and applications wherein state-space models are fundamental.

Data availability

All data used is freely available online. Tennis data from tennis-data.co.uk. Football data from football-data.co.uk and github.com/martj42/international_results. Chess data from github.com/huffyhenry/forecasting-candidates. Reproducible code can be found at github.com/SamDuffield/abile.

Funding

S. Power and L. Rimella were supported by EPSRC grant EP/R018561/1 (Bayes4Health).

References

- Andrieu, C., A. Doucet, and R. Holenstein (2010). Particle Markov chain Monte Carlo methods. Journal of the Royal Statistical Society Series B: Statistical Methodology 72(3), 269–342.
- Bradley, R. A. and M. E. Terry (1952). Rank Analysis of Incomplete Block Designs: I. The Method of Paired Comparisons. *Biometrika* 39(3/4), 324–345.
- Cappé, O. (2011). Online EM algorithm for hidden Markov models. Journal of Computational and Graphical Statistics 20(3), 728–749.
- Chopin, N. and O. Papaspiliopoulos (2020). *Introduction to Sequential Monte Carlo*. Springer International Publishing.
- Dangauthier, P., R. Herbrich, T. Minka, and T. Graepel (2008). TrueSkill Through Time: Revisiting the History of Chess. In J. Platt, D. Koller, Y. Singer, and S. Roweis (Eds.), Advances in Neural Information Processing Systems, Volume 20. Curran Associates, Inc.
- Dau, H.-D. and N. Chopin (2023). On backward smoothing algorithms. The Annals of Statistics 51(5), 2145 – 2169.
- Davidson, R. R. (1970). On Extending the Bradley-Terry model to Accommodate Ties in Paired Comparison Experiments. *Journal of the American Statistical Association* 65(329), 317–328.
- Del Moral, P., A. Doucet, and S. Singh (2010). Forward smoothing using sequential Monte Carlo.
- Dixon, M. J. and S. G. Coles (1997). Modelling association football scores and inefficiencies in the football betting market. *Journal of the Royal Statistical Society: Series C (Applied Statistics)* 46(2), 265–280.
- Douc, R. and O. Cappé (2005). Comparison of resampling schemes for particle filtering. In ISPA 2005. Proceedings of the 4th International Symposium on Image and Signal Processing and Analysis, 2005., pp. 64–69. IEEE.
- Douc, R., A. Garivier, E. Moulines, and J. Olsson (2011). Sequential Monte Carlo smoothing for general state space hidden Markov models. *The Annals of Applied Probability* 21(6), 2109 – 2145.

- Doucet, A., S. Godsill, and C. Andrieu (2000). On sequential Monte Carlo sampling methods for Bayesian filtering. *Statistics and computing* 10, 197–208.
- Duffield, S. (2024). ghq: Gauss-Hermite quadrature in JAX.
- Duffield, S. and S. S. Singh (2022). Online Particle Smoothing With Application to Map-Matching. *IEEE Transactions on Signal Processing* 70, 497–508.
- Elo, A. (1978). The Rating of Chessplayers, Past and Present. Ishi Press.
- Evensen, G. (2009). Data assimilation: the ensemble Kalman filter, Volume 2. Springer.
- FIDE (2023). International chess federation.
- Finke, A. and S. S. Singh (2017). Approximate smoothing and parameter estimation in high-dimensional state-space models. *IEEE Transactions on Signal Processing* 65(22), 5982–5994.
- Gelman, A., A. Vehtari, D. Simpson, C. C. Margossian, B. Carpenter, Y. Yao, L. Kennedy, J. Gabry, P.-C. Bürkner, and M. Modrák (2020). Bayesian workflow.
- Ghahramani, Z. and M. Jordan (1995). Factorial hidden Markov models. In D. Touretzky, M. Mozer, and M. Hasselmo (Eds.), Advances in Neural Information Processing Systems, Volume 8. MIT Press.
- Glickman, M. E. (1999). Parameter Estimation in Large Dynamic Paired Comparison Experiments. Journal of the Royal Statistical Society: Series C (Applied Statistics) 48(3), 377–394.
- Godsill, S. J., A. Doucet, and M. West (2004). Monte Carlo smoothing for nonlinear time series. *Journal of the American statistical association 99*(465), 156–168.
- Gorgi, P., S. J. Koopman, and R. Lit (2019). The analysis and forecasting of tennis matches by using a high dimensional dynamic model. *Journal of the Royal Statistical Society Series* A: Statistics in Society 182(4), 1393–1409.
- Guiver, J. and E. Snelson (2009). Bayesian inference for plackett-luce ranking models. In proceedings of the 26th annual international conference on machine learning, pp. 377–384.
- Herbrich, R., T. Minka, and T. Graepel (2006). TrueSkill[™]: A Bayesian Skill Rating System. In B. Schölkopf, J. Platt, and T. Hoffman (Eds.), Advances in Neural Information Processing Systems, Volume 19. MIT Press.
- Hvattum, L. M. and H. Arntzen (2010). Using Elo ratings for match result prediction in association football. *International Journal of Forecasting* 26(3), 460–470. Sports Forecasting.

- Ingram, M. (2021). How to extend Elo: a Bayesian perspective. Journal of Quantitative Analysis in Sports 17(3), 203–219.
- Joshy, V. (2024). OpenSkill: A faster asymmetric multi-team, multiplayer rating system. Journal of Open Source Software 9(93), 5901.
- Julier, S. J. and J. K. Uhlmann (2004). Unscented filtering and nonlinear estimation. Proceedings of the IEEE 92(3), 401–422.
- Kantas, N., A. Doucet, S. S. Singh, J. Maciejowski, and N. Chopin (2015). On Particle Methods for Parameter Estimation in State-Space Models. *Statistical Science* 30(3), 328 – 351.
- Karlis, D. and I. Ntzoufras (2003). Analysis of sports data by using bivariate Poisson models. Journal of the Royal Statistical Society: Series D (The Statistician) 52(3), 381–393.
- Kiraly, F. J. and Z. Qian (2017). Modelling Competitive Sports: Bradley-Terry-Elo Models for Supervised and On-Line Learning of Paired Competition Outcomes.
- Kovalchik, S. A. (2016). Searching for the GOAT of tennis win prediction. *Journal of Quantitative Analysis in Sports* 12(3), 127–138.
- Kuss, M., C. E. Rasmussen, and R. Herbrich (2005). Assessing Approximate Inference for Binary Gaussian Process Classification. *Journal of machine learning research* 6(10).
- Luce, R. D. (1959). Individual choice behavior: A theoretical analysis.
- Menke, J. E. and T. R. Martinez (2008). A Bradley–Terry artificial neural network model for individual ratings in group competitions. *Neural computing and Applications* 17, 175–186.
- Mews, S. and M. Otting (2023). Continuous-time state-space modelling of the hot hand in basketball. AStA Advances in Statistical Analysis 107(1-2), 313–326.
- Minka, T., R. Cleven, and Y. Zaykov (2018, March). TrueSkill 2: An improved Bayesian skill rating system. Technical Report MSR-TR-2018-8, Microsoft.
- Minka, T. P. (2001a). Expectation propagation for approximate Bayesian inference. In J. S. Breese and D. Koller (Eds.), UAI '01: Proceedings of the 17th Conference in Uncertainty in Artificial Intelligence, University of Washington, Seattle, Washington, USA, August 2-5, 2001, pp. 362–369. Morgan Kaufmann.
- Minka, T. P. (2001b). A family of algorithms for approximate Bayesian inference. Ph. D. thesis, Massachusetts Institute of Technology.
- Neal, R. M. and G. E. Hinton (1998). A view of the EM algorithm that justifies incremental, sparse, and other variants. In *Learning in graphical models*, pp. 355–368. Springer.

Ollivier, Y. (2018). Online natural gradient as a kalman filter.

- Otting, M., R. Langrock, C. Deutscher, and V. Leos-Barajas (2020). The hot hand in professional darts. Journal of the Royal Statistical Society Series A: Statistics in Society 183(2), 565–580.
- Pelánek, R. (2016). Applications of the Elo rating system in adaptive educational systems. Computers and Education 98, 169–179.
- Plackett, R. L. (1975). The analysis of permutations. Journal of the Royal Statistical Society Series C: Applied Statistics 24(2), 193–202.
- Rebeschini, P. and R. van Handel (2015). Can local particle filters beat the curse of dimensionality? The Annals of Applied Probability 25(5), 2809 2866.
- Rimella, L. and N. Whiteley (2022). Exploiting locality in high-dimensional Factorial hidden Markov models. Journal of Machine Learning Research 23(4), 1–34.
- Särkkä, S. and L. Svensson (2023). Bayesian filtering and smoothing, Volume 17. Cambridge university press.
- Stefani, R. (2011). The methodology of officially recognized international sports rating systems. *Journal of Quantitative Analysis in Sports* 7(4).
- Szczecinski, L. and A. Djebbi (2020). Understanding draws in Elo rating algorithm. Journal of Quantitative Analysis in Sports 16(3), 211–220.
- Szczecinski, L. and R. Tihon (2023). Simplified Kalman filter for on-line rating: one-fits-all approach. *Journal of Quantitative Analysis in Sports*.
- Varin, C., N. Reid, and D. Firth (2011). An overview of composite likelihood methods. Statistica Sinica, 5–42.
- Varin, C. and P. Vidoni (2008). Pairwise likelihood inference for general state space models. *Econometric Reviews* 28(1-3), 170–185.
- Wasserman, L. (2000). Bayesian model selection and model averaging. Journal of mathematical psychology 44(1), 92–107.
- Wetzels, R., D. Tutschkow, C. Dolan, S. Van der Sluis, G. Dutilh, and E.-J. Wagenmakers (2016). A Bayesian test for the hot hand phenomenon. *Journal of Mathematical Psychol*ogy 72, 200–209.
- Wheatcroft, E. (2021). Forecasting football matches by predicting match statistics. Journal of Sports Analytics 7(2), 77–97.

Strumbelj, E. and P. Vračar (2012). Simulating a basketball match with a homogeneous Markov model and forecasting the outcome. *International Journal of Forecasting* 28(2), 532–542.

A Algorithm Recursions

We here detail the mathematical recursions underlying the methods in the main text. For brevity, we discuss the recursions in the context of the $\mathcal{O}(N \cdot K)$ posterior - (1) in the main text. However, any practical implementation should utilise the memory efficient $\mathcal{O}(N + K)$ match-sparsity posterior - (2) in the main text. Also note that by the factorial approximation, smoothing can be applied independently across players and we therefore omit the player index superscript for the smoothing recursions. A python package with code implementing all of the below can be found at github.com/SamDuffield/abile.

A.1 Elo-Davidson

The Elo-Davidson rating system generalises the original Elo (Elo, 1978) to provide normalised outcome predictions for sports that admit draws (Davidson, 1970). The static parameters are a learning rate K, a draw propensity parameter κ and a scaling parameter s which we set s = 1.

A.1.1 Filtering

$$\begin{aligned} x_k^h &= x_{k-1}^h + K \cdot \left(\mathbb{I}[y_k = h] + \frac{1}{2} \mathbb{I}[y_k = \text{draw}] - g\left(\frac{x_{k-1}^h - x_{k-1}^a}{s};\kappa\right) \right), \\ x_k^a &= x_{k-1}^a + K \cdot \left(\mathbb{I}[y_k = a] + \frac{1}{2} \mathbb{I}[y_k = \text{draw}] - g\left(\frac{x_{k-1}^a - x_{k-1}^h}{s};\kappa\right) \right), \end{aligned}$$

where $g(z;\kappa) = \frac{10^z + \kappa/2}{10^{-z} + 10^z + \kappa}$ and the outcome predictions are given by

$$\mathbf{P}(y_k = h) \propto 10^{\frac{x_{k-1}^k - x_{k-1}^k}{s}}$$
$$\mathbf{P}(y_k = a) \propto 10^{\frac{x_{k-1}^a - x_{k-1}^h}{s}}$$
$$\mathbf{P}(y_k = \text{draw}) \propto \kappa.$$

A.1.2 Smoothing and Parameter Estimation

The Elo-Davidson recursions are not explicitly model-based and therefore are not accompanied by smoothing recursions or parameter estimation (beyond optimising the predictive performance objective via grid search on K and κ , as described in the main paper).

A.2 Glicko

The Glicko rating system (Glickman, 1999) extends Elo to include a time-varying spread variable for each skill rating, i.e. $\mathcal{N}(x_k^i \mid \mu_k^i, \sigma_k^{i2})$.

The static parameters are an initialisation mean μ_0 (which we fix as $\mu_0 = 0$), an initialisation spread σ_0 , a rate parameter τ , a maximum spread parameter σ_{max} (which we fix to $\sigma_{\text{max}} = \sigma_0$) and a scaling parameter s (which we fix as s = 1).

Glicko does not provide normalised outcome predictions for sports with draws; in the next section, we detail how this can be naturally achieved by adopting a state-space model perspective, and conducting approximate inference by means of the Extended Kalman filter (Ingram, 2021).

A.2.1 Filtering

The Glicko recursions can be thought of as an approximate filtering step (see the main paper for more details on the filtering algorithm)

$$\begin{aligned} \operatorname{Filter}_{k-1}^{i} &= \mathcal{N}(x_{k-1}^{i} \mid \mu_{k-1}^{i}, \sigma_{k-1}^{i2}), \\ \operatorname{Predict}_{k}^{i} &= \mathcal{N}\left(x_{k}^{i} \mid \mu_{k-1}^{i}, \min\left(\sigma_{k-1}^{i2} + \tau^{2} \cdot (t_{k} - t_{k-1}), \sigma_{\max}^{2}\right)\right), \\ \begin{pmatrix} \operatorname{Filter}_{k}^{k} \\ \operatorname{Filter}_{k}^{a} \end{pmatrix} &= \begin{pmatrix} \mathcal{N}(x_{k}^{i} \mid \mu_{k}^{h}, \sigma_{k}^{h2}) \\ \mathcal{N}(x_{k}^{i} \mid \mu_{k}^{a}, \sigma_{k}^{a2}) \end{pmatrix} = \operatorname{Assimilate}\left(\begin{pmatrix} \operatorname{Predict}_{k}^{h} \\ \operatorname{Predict}_{k}^{a} \end{pmatrix}, y_{k} \right) \end{aligned}$$

where the exact form of the Assimilate equations in the last line, as well as normalised outcome predictions (only for sports without draws), can be found in Section 3.3 of Glickman (1999).

A.2.2 Smoothing and Parameter Estimation

In Glickman (1999), smoothing was conducted by means of the Kalman smoother (which we detail in the next section), and model parameters were specified by numerically minimising the cross-entropy loss between predicted and observed match outcomes.

A.3 Extended Kalman

The Extended Kalman approach allows for the inference procedure of Glicko to be generalised to arbitrary state-space models. Note that for generic SSMs which are either non-linear, non-Gaussian, or both, inference by Extended Kalman methods incurs a systematic bias: the true (non-Gaussian) filtering and smoothing distributions are recursively approximated by Gaussian distributions. This bias is separate to the bias which is incurred throughout by the factorial approximation.

To extend Glicko, we can thus re-use the natural state-space model for pairwise compar-

isons, (5) in the main text and repeated here

$$m_0\left(x_0^i\right) = \mathcal{N}\left(x_0^i \mid \mu_0, \sigma_0^2\right), \quad M_{t,t'}\left(x_t^i, x_{t'}^i\right) = \mathcal{N}\left(x_{t'}^i \mid x_t^i, \tau^2 \cdot (t'-t)\right), \tag{8}$$

$$G_k\left(y_k \mid x^h, x^a\right) = \begin{cases} \text{sigmoid}\left(\frac{x^h - x^a + \epsilon}{s}\right) - \text{sigmoid}\left(\frac{x^h - x^a - \epsilon}{s}\right) & \text{if } y_k = \text{draw}, \\ \text{sigmoid}\left(\frac{x^h - x^a - \epsilon}{s}\right) & \text{if } y_k = \text{h}, \\ 1 - \text{sigmoid}\left(\frac{x^h - x^a + \epsilon}{s}\right) & \text{if } y_k = \text{a}. \end{cases}$$

with static parameters $\theta = (\sigma_0, \tau, \epsilon)$ and fixed $\mu_0 = 0$ and s = 1.

A.3.1 Filtering

As with Glicko, we have an analytical Propagate step

Filter^{*i*}_{*k*-1} =
$$\mathcal{N}(x_{k-1}^i \mid \mu_{k-1}^i, \sigma_{k-1}^{i2}),$$

Predict^{*i*}_{*k*} = $\mathcal{N}(x_k^i \mid \mu_{k-1}^i, \sigma_{k-1}^{i2} + \tau^2 \cdot (t_k - t_{k-1})),$

noting that we do not synthetically constrain the skill variances as they do.

Due to the non-Gaussian observation model, we cannot conduct the Assimilate step exactly. Following the Extended Kalman paradigm, we thus proceed by i) computing a secondorder Taylor expansion of the log-likelihood log G_k around the predictive means of x_k^h and x_k^a , ii) converting this into a linear-Gaussian approximate likelihood \hat{G}_k , i.e.

$$\begin{split} \log \hat{G}_{k}(y \mid x^{h}, x^{a}) &:= \log G_{k}(y \mid \mu^{h}, \mu^{a}) \\ &+ (x^{h} - \mu^{h}, x^{a} - \mu^{a}) \cdot \mathbf{g}_{k} \\ &+ \frac{1}{2} \cdot (x^{h} - \mu^{h}, x^{a} - \mu^{a}) \cdot \mathbf{H}_{k} \cdot \begin{pmatrix} x^{h} - \mu^{h} \\ x^{a} - \mu^{a} \end{pmatrix} & \in \mathbf{R}, \\ g_{k} &= \nabla_{x^{h}, x^{a}} \log G_{k}(y \mid x^{h}, x^{a})|_{(x^{h}, x^{a}) = (\mu^{h}, \mu^{a})} & \in \mathbf{R}^{2}, \\ \mathbf{H}_{k} &= \nabla_{x^{h}, x^{a}}^{2} \log G_{k}(y \mid x^{h}, x^{a})|_{(x^{h}, x^{a}) = (\mu^{h}, \mu^{a})} & \in \mathbf{R}^{2 \times 2}, \end{split}$$

and then finally iii) exactly assimilating this approximate likelihood, i.e.

$$\operatorname{Filter}_{k}^{h,a}(x_{k}^{h}, x_{k}^{a}) \propto \operatorname{Predict}_{k}^{h}(x_{k}^{h}) \cdot \operatorname{Predict}_{k}^{a}(x_{k}^{a}) \cdot G_{k}(y_{k} \mid x_{k}^{h}, x_{k}^{a})$$
(9)

$$\approx \operatorname{Predict}_{k}^{h}(x_{k}^{h}) \cdot \operatorname{Predict}_{k}^{a}(x_{k}^{a}) \cdot \hat{G}_{k}(y_{k} \mid x_{k}^{h}, x_{k}^{a}), \tag{10}$$

$$\propto \mathcal{N}\left(\begin{pmatrix} x_k^h \\ x_k^a \end{pmatrix} \mid \begin{pmatrix} \mu_k^h \\ \mu_k^a \end{pmatrix}, \begin{pmatrix} \sigma_k^{h\,2} & \rho_k^{h,a} \\ \rho_k^{h,a} & \sigma_k^{a\,2} \end{pmatrix} \right),$$

where the final Gaussian distribution is computed by standard linear-Gaussian conjugacy relations; see Chapter 7 in Särkkä and Svensson (2023). This is a slightly non-standard version of the extended Kalman filter which linearised the log likelihood directly following Ollivier (2018) as opposed to alternative variants that linearise via Jacobians on forward function to obtain an approximate linear Gaussian state-space model Särkkä and Svensson (2023) which requires the undesirable additional specification of an observation noise parameter.

Note that it would also be possible to make a first-order Taylor approximation if required for higher-dimensional factorial states (i.e. with $H_k = 0$). The factorial approximation can then be regained through a **Marginalise** step which simply consists of reading off μ_k^h, σ_k^h and μ_k^a, σ_k^a and discarding the covariance $\rho_k^{h,a}$.

By using the approximate likelihood \hat{G}_k , this approach can provide normalised outcome predictions, i.e.

$$\hat{\mathbf{P}}(y_k \mid y_{1:k-1}) = \int \hat{G}_k(y_k \mid x_k^h, x_k^a) \cdot \operatorname{Predict}_k^h(x_k^h) \cdot \operatorname{Predict}_k^a(x_k^a) \, \mathrm{d}x_k^h \, \mathrm{d}x_k^a.$$

A.3.2 Smoothing

Given Gaussian filtering approximations and Gaussian dynamics,

$$M_{k,k+1}(x_k, x_{k+1}) = \mathcal{N}(x_{k+1} \mid x_k, \tau^2 \cdot (t_{k+1} - t_k)),$$

smoothing can carried out analytically using the Kalman smoother; see e.g. Section 7.2 in Chopin and Papaspiliopoulos (2020). That is, given $\operatorname{Filter}_k(x_k) = \mathcal{N}(x_k \mid \mu_k, \sigma_k^2)$ and $\operatorname{Smooth}_{k+1}(x_{k+1}) = \mathcal{N}(x_{k+1} \mid \mu_{k+1|K}, \sigma_{k+1|K}^2)$, we have the recursions

$$Smooth_{k|K}(x_k) = \mathcal{N}(x_k \mid \mu_{k|K}, \sigma_{k|K}^2),$$

$$D_k = \sigma_k^2 \cdot (\sigma_k^2 + \tau^2 \cdot (t_{k+1} - t_k))^{-1},$$

$$\mu_{k|K} = \mu_k + D_k \cdot (\mu_{k+1|K} - \mu_k),$$

$$\sigma_{k|K}^2 = \sigma_k^2 + D_k^2 \cdot (\sigma_{k+1|K}^2 - \sigma_k^2 - \tau^2 \cdot (t_{k+1} - t_k)),$$

Additionally, for parameter estimation by expectation-maximisation, it is necessary to compute lag-one autocovariances (i.e. $\mathbf{E}_{\text{Smooth}_{k,k+1|K}}[x_k \cdot x_{k+1}]$); these can be recovered from the same output as

$$\mu_{k,k+1|K} := \mu_{k|K} \cdot \mu_{k+1|K} + \mathcal{D}_k \cdot \sigma_{k+1|K}^2.$$

The above iterations can then be repeated backwards in time for k = K - 1, ..., 0, as well as across the N players (independently, according to the factorial approximation).

A.3.3 Parameter Estimation

We can apply an iterative expectation-maximisation algorithm seeking

$$\underset{\theta \in \Theta}{\operatorname{arg\,max}} \mathbf{P}(y_{1:K} \mid \theta).$$

Given a value of the static parameters θ_r , we can run our filtering (storing the filtering statistics) and smoothing algorithms to obtain the smoothing statistics

$$\left\{\mu_{0|K}^{i}, \sigma_{0|K}^{i}, \mu_{0,1|K}^{i}, \dots, \mu_{K-1,K|K}^{i}, \mu_{K|K}^{i}, \sigma_{K|K}^{i}\right\}_{i=1}^{N}$$

In reality, we only need to obtain $\mathcal{O}(N+K)$ smoothing statistics (i.e. for players at the matchtimes of matches they were involved in), as described in the section of the main paper on match sparsity. For significant ease of notation, we continue here with the $\mathcal{O}(N \cdot K)$ description.

We then look to maximise the surrogate objective - (3) in the main text,

$$\mathbf{Q}\left(\theta \mid \hat{\theta}\right) := \int \mathbf{P}\left(x_{0:K}^{[N]} \mid y_{1:K}, \hat{\theta}\right) \cdot \log \mathbf{P}\left(x_{0:K}^{[N]}, y_{1:K} \mid \theta\right) \, \mathrm{d}x_{0:K}^{[N]},\tag{11}$$

Using our recursive Gaussian approximation to the smoothing distribution, we can then extract an approximation to the necessary smoothing statistics, yielding a simple approximation to $\mathbf{Q}(\theta \mid \hat{\theta})$. In particular, in the context of our SSM (8) and Gaussian smoothing statistics, we obtain analytically that

$$\hat{\sigma}_0^2 = \frac{1}{N} \sum_{i=1}^N \sigma_{0|K}^{i\,2} + \mu_{0|K}^{i\,2},$$
$$\hat{\tau}^2 = \frac{1}{NK} \sum_{i=1}^N \sum_{k=1}^K \frac{1}{t_k - t_{k-1}} \left[\sigma_{k-1|K}^{i\,2} + \mu_{k-1|K}^{i\,2} - 2\mu_{k-1,k|K}^i + \sigma_{k|K}^{i\,2} + \mu_{k|K}^{i\,2} \right].$$

For parameters corresponding to the observation density and ϵ parameter, we are required to evaluate integrals of the form

$$\int \mathcal{N}(z \mid \mu, \sigma^2) \cdot \log \left(\mathbf{sigmoid}(z + \epsilon) - \mathbf{sigmoid}(z - \epsilon) \right) \, dz,$$

which cannot be evaluated analytically. However, these can be approximated efficiently using e.g. Gauss-Hermite quadrature (Duffield, 2024), and then $\hat{\epsilon}$ can be found using fast univariate numerical optimisation routines.

We then set $\hat{\theta} \leftarrow (\hat{\sigma}_0, \hat{\tau}, \hat{\epsilon})$ and iterate the above filtering, smoothing, and maximisation steps until convergence.

A.4 TrueSkill2

The TrueSkill2 approach uses the same SSM (8) as the Extended Kalman approach above, but instead using the inverse probit sigmoid function $sigmoid_{IP}(x) = \Phi(x)$ as (inverse) link function.

A.4.1 Filtering

The **Propagate** step is again analytically tractable, as in Glicko and the Extended Kalman approach. However, the **Assimilate** step is handled differently: instead of Taylor expansion of the log-likelihood, we adopt a moment-matching strategy. In particular, we can use the inverse probit sigmoid and Equation (6) in the main text, repeated here

$$\int \mathcal{N}(z \mid \mu, \sigma^2) \Phi(z) \, \mathrm{d}z = \Phi\left(\frac{\mu}{\sqrt{1+\sigma^2}}\right).$$
(12)

This allows us to calculate analytically the marginal means and variances of the non-Gaussian joint filtering distribution (10)

$$\mu_k^h = \mathbf{E}_{\mathrm{Filter}_k^{h,a}} \left[x_k^h \right], \qquad \sigma_k^{h\,2} = \mathbf{Var}_{\mathrm{Filter}_k^{h,a}} \left[x_k^h \right] = \mathbf{E}_{\mathrm{Filter}_k^{h,a}} \left[\left(x_k^h - \mu_k^h \right)^2 \right],$$

and similarly for x_k^a . That is, the above integrals are analytically tractable. As such, we simply represent our approximate filtering distribution by the Gaussian distribution with this mean and variance, still using the factorial approach to decouple approximations across players. This approach is connected to Assumed Density Filtering (ADF) and Expectation Propagation (EP) methods; see later in this supplement for more details.

The identity in (12) also allows exact computation of the normalised match outcome predictions

$$\mathbf{P}(y_k \mid y_{1:k-1}) = \int G_k(y_k \mid x_k^h, x_k^a) \cdot \operatorname{Predict}_k^h(x_k^h) \cdot \operatorname{Predict}_k^a(x_k^a) \, \mathrm{d}x_k^h \, \mathrm{d}x_k^a, \tag{13}$$

for $y_k \in \{ \text{draw}, \text{home win}, \text{away win} \}$.

A.4.2 Smoothing and Parameter Estimation

These steps can be implemented similarly to the Extended Kalman approach above. Note that in Minka et al. (2018), they instead use a gradient step (as opposed to analytical maximisation) within the iterative parameter estimation procedure.

A.5 Sequential Monte Carlo

Sequential Monte Carlo (SMC) (Chopin and Papaspiliopoulos, 2020) takes an importance sampling approach to inference, where a weighted collection of particles is used to approximate otherwise intractable distributions, i.e.

$$p(x) \approx \sum_{j=1}^{J} w^j \cdot \delta(x \mid x^j)$$

for a normalised collection of weights $\sum_{j=1}^{J} w^j = 1$. SMC is applicable to general SSMs, although in our context of pairwise comparisons, we again focus on (8).

A.5.1 Filtering

For the **Propagate** step, we can assume we have a (weighted) particle approximation to the previous filtering distribution

$$\text{Filter}_{k-1}^{i} = \sum_{j=1}^{J} w_{k-1}^{ij} \cdot \delta(x_{k-1}^{i} \mid x_{k-1}^{ij}).$$

The Propagate step can then be implemented by simulations, i.e. sampling from the transition kernel $\hat{x}_k^{ij} \sim M_{k-1,k} \left(x_{k-1}^{ij}, \cdot \right)$ for $j = 1, \ldots J$ to give

$$\operatorname{Predict}_{k|k-1}^{i} = \sum_{j=1}^{J} w_{k-1}^{ij} \cdot \delta(x_{k}^{i} \mid \hat{x}_{k}^{ij}).$$

In certain situations, it can be valuable to instead **Propagate** using alternative dynamics, and correct for this discrepancy using importance weighting; we do not pursue this here, but see Doucet et al. (2000) for details.

The Assimilate step is implemented by i) arbitrarily pairing together particles for the two competing players ii) adjusting the importance weights based on the observation likelihood, iii) normalising and then iv) (optionally) conducting a resampling step. The reweighting (and normalising) gives an approximation to the joint filtering distribution

$$\operatorname{Filter}_{k}^{h,a} = \sum_{j=1}^{J} \hat{w}_{k}^{j} \cdot \delta\left(x_{k}^{h}, x_{k}^{a} \mid \hat{x}_{k}^{hj}, \hat{x}_{k}^{aj}\right),$$
$$\hat{w}_{k}^{j} \propto w_{k-1}^{hj} \cdot w_{k-1}^{aj} \cdot G_{k}\left(y_{k} \mid \hat{x}_{k}^{hj}, \hat{x}_{k}^{aj}\right).$$

This can then be followed by a resampling step, giving

$$\operatorname{Filter}_{k}^{h,a} \approx \sum_{j=1}^{J} w_{k}^{j} \cdot \delta\left(x_{k}^{h}, x_{k}^{a} \mid x_{k}^{h\,j}, x_{k}^{a\,j}\right),$$

where $w_k^j \equiv \frac{1}{J}$ and $x_k^h, x_k^a \sim \text{Filter}_k^{h,a}$ if resampling is applied; otherwise $w_k^j = \hat{w}_k^j$ and $x_k^h, x_k^a = \hat{x}_k^h, \hat{x}_k^a$. The resampling operation ensures that low-probability particles are not carried through to the next iteration and stabilises the weights, thereby ensuring a suitably diverse particle approximation and good long-time stability properties. The simplest resampling approach is to apply multinomial resampling at every Assimilate step (as used in our experiments); more sophisticated resampling methods including stratified resampling and adaptive approaches are also common in practice (Douc and Cappé, 2005).

The Marginalise step can then be applied be simply unpairing the joint $\operatorname{Filter}_{k}^{h,a}$ in line with the factorial approximation, i.e.

$$\operatorname{Filter}_{k}^{h} = \sum_{j=1}^{J} w_{k}^{j} \cdot \delta\left(x_{k}^{h} \mid x_{k}^{hj}\right), \qquad \operatorname{Filter}_{k}^{a} = \sum_{j=1}^{J} w_{k}^{j} \cdot \delta\left(x_{k}^{a} \mid x_{k}^{aj}\right).$$

Note that the Assimilate step could be made more robust by considering all possible J^2 pairings (as opposed to the arbitrary J pairings of skills) between the two players.

Normalised match outcome predictions can be obtained by direct particle approximation to (13).

A.5.2 Smoothing

Smoothing can be applied by use of *backward simulation* (Godsill et al., 2004), which re-uses the filtering particle approximations to provide an approximation to full smoothing trajectories Smooth_{0:K|K} $\approx \frac{1}{J} \sum_{j=1}^{J} \delta\left(x_{0:K} \mid x_{0:K|K}^{j}\right)$. Assuming that we have an unweighted particle approximation to Smooth_{k+1|K} $\approx \frac{1}{J} \sum_{j=1}^{J} \delta\left(x_{k+1} \mid x_{k+1|K}^{j}\right)$ and a weighted particle approximation to Filter_k $\approx \sum_{j=1}^{J} w_{k}^{j} \cdot \delta\left(x_{k} \mid x_{k}^{j}\right)$, we can then sample to form an approximation to Smooth_{k,k+1|K}

$$x_{k|K}^{j} \sim \sum_{j'=1}^{J} w_{k}^{j' \leftarrow j} \cdot \delta\left(x_{k} \mid x_{k}^{j'}\right),$$

where $w_{k}^{j' \leftarrow j} \propto w_{k}^{j'} \cdot M_{k,k+1}\left(x_{k}^{j'}, x_{k+1|K}^{j}\right).$

This procedure can then be iterated for $k = K - 1, \ldots, 0$ to provide an approximation to $\text{Smooth}_{0:K|K}$. The standard backward simulation detailed above has complexity $\mathcal{O}(J^2)$; note however that methods based on rejection sampling (Douc et al., 2011) and MCMC (Dau and Chopin, 2023) have been developed in order to reduce the complexity to $\mathcal{O}(J)$.

A.5.3 Parameter Estimation

For a particle approximation to $\operatorname{Smooth}_{0:K|K} \approx \frac{1}{J} \sum_{j=1}^{J} \delta\left(x_{0:K} \mid x_{0:K|K}^{j}\right)$, maximisation of the surrogate objective (11) is tractable for σ_0 and τ (as in the Gaussian approximation case). This yields the updates

$$\hat{\sigma}_0^2 = \frac{1}{NJ} \sum_{i=1}^N \sum_{j=1}^J x_{0|K}^{ij2},$$
$$\hat{\tau}^2 = \frac{1}{NTJ} \sum_{i=1}^N \sum_{k=1}^K \sum_{j=1}^J \frac{1}{t_k - t_{k-1}} \left(x_{k|K}^{ij} - x_{k-1|K}^{ij} \right)^2.$$

Similarly to before, we update ϵ by univariate numerical maximisation methods.

A.6 Factorial Hidden Markov Model

In an HMM approach, the player skill ratings take values in a discrete set $\mathcal{X} = [S]$ for some $S \in \mathbf{N}$, which leads to a closed form for the operations {Propagate, Assimilate, Bridge}. However, as mentioned in the main text, the cost of these operations might be exponentially large in the dimension of the state space, and so computationally unfeasible. We can then adopt the decoupling approximation and exploit the factorial structure in the dynamics of the fHMM (Rimella and Whiteley, 2022). For the decoupling approximation, the only thing we have to define is the form of {Propagate, Assimilate, Bridge, Marginalise}, which will then lead to the recursive algorithm. Note also that the flexibility of the fHMM means that we are not limited to specific choices of the transition kernel $M_{k-1,k}$ and emission distribution G_k , and so we keep them general in the following sections. That is, we assume only that $M_{k-1,k}$ is an $S \times S$ stochastic matrix and that for any $y \in \mathcal{Y}$, $G_k(y \mid \cdot, \cdot)$ is an $S \times S$ matrix.

A.6.1 Assembling the kernel

Before starting, it is important to briefly explain why explicitly assembling the transition kernel $M_{t,t'}$ is inadvisable unless strictly necessary. Recall that we define the dynamics in terms of the generator matrix Q_S , and as such $M_{t,t'}$ is expressible as matrix exponential, i.e.

$$M_{t,t'} = \exp\left(\tau_d \cdot (t' - t) \cdot Q_S\right)$$

In principle, computing this matrix for each t, t' incurs a cost of $\mathcal{O}(S^3)$. However, this is wasteful: for filtering purposes, we only need to access $M_{t,t'}$ through its action on probability vectors, which costs only $\mathcal{O}(S^2)$ once the matrix is available. We will thus try to describe these matrices in a way which enables these rapid computations.

In particular, when possible, it is worthwhile to instead pre-compute a diagonalisation of Q_S , i.e. identify an invertible matrix Ψ_S and diagonal matrix Λ_S such that

$$Q_S = \Psi_S^{-1} \cdot \Lambda_S \cdot \Psi_S,$$

noting that for self-adjoint Q_S , Ψ_S will be orthogonal. For the example considered in the main text, we detail this decomposition in Appendix **B**.

Given such a decomposition, the transition kernel then takes the form

$$M_{t,t'} = \Psi_S^{-1} \cdot \exp\left(-\tau_d \cdot (t'-t) \cdot \Lambda_S\right) \cdot \Psi_S.$$

We can thus compute expressions like $\pi M_{t,t'}$ by

$$\pi_0 = \pi \tag{14}$$

$$\pi_1 = \pi_0 \cdot \Psi_S^{-1} \tag{15}$$

$$\pi_2 = \pi_1 \cdot \exp\left(-\tau_d \cdot (t'-t) \cdot \Lambda_S\right) \tag{16}$$

$$\pi_3 = \pi_2 \cdot \Psi_S. \tag{17}$$

The first and third steps are standard matrix-vector products, costing $\mathcal{O}(S^2)$, whereas the second step is a diagonal matrix-vector product, costing only $\mathcal{O}(S)$. We thus see that a judicious one-off matrix decomposition costing $\mathcal{O}(S^3)$ allows us to reduce the cost of all future filtering updates to $\mathcal{O}(S^2)$.

Note that in this framework assembling $M_{t,t'}$ has a computational cost of $\mathcal{O}(S^3)$, while vector matrix multiplication with $M_{t,t'}$ remains $\mathcal{O}(S^2)$.

In the next sections, we will see that filtering is not an issue as it requires vector-matrix multiplication with the kernel, while vanilla smoothing requires elementwise products with the transition kernel and so does not simplify in a straightforward vector-matrix operation. However, we can modify the smoothing recursions to require vector-matrix operations only.

A.6.2 Filtering

Here we explain the general step k in the filtering recursion in the context of the $\mathcal{O}(N \cdot K)$ representation. This requires performing a **Propagate** step and **Assimilate** on players h, a.

The **Propagate** step at time k consists of propagating the filtering distribution through the transition kernel. In finite state spaces, this is a straightforward matrix-vector operation. In particular, for $i \in [N]$, we do

$$Predict_{k|k-1}^{i} = \mathsf{Propagate}\left(\mathrm{Filter}_{k-1}^{i}; M_{k-1,k}\right)$$
$$= \mathrm{Filter}_{k-1}^{i} \cdot M_{k-1,k},$$

noting that we represent probability vectors as row vectors.

Assimilate requires a joint update on both players h and a, and so outputs the joint distribution $\operatorname{Filter}_{k}^{h,a}$ in the form of a $S \times S$ matrix with elements summing to 1. Precisely, given the current match outcome y_k , the joint filter takes the form

$$\operatorname{Filter}_{k}^{h,a} = \operatorname{Assimilate} \left(\left(\begin{array}{c} \operatorname{Predict}_{k|k-1}^{h} \\ \operatorname{Predict}_{k|k-1}^{a} \end{array} \right); G_{k} \right) \\ \propto \left(\left(\operatorname{Predict}_{k|k-1}^{h} \right)^{\mathrm{T}} \cdot \operatorname{Predict}_{k|k-1}^{a} \right) \odot G_{k}(y_{k} \mid \cdot, \cdot),$$

where the operation \odot denotes elementwise product between matrices. Observe that on the left hand side of \odot we have the joint prediction on the skill level of h and a, while on the right hand side we have the emission score from the match result. It is also important to notice that we have a proportional sign, meaning that we need to normalize our computation to a joint distribution on $S \times S$.

Noting that our **Propagate** operator acts on player-wise filtering distribution, it remains to convert $\operatorname{Filter}_{k}^{h,a}$ into a product of marginals. To do so, we simply compute the marginals along h and a, i.e. sum over the columns and sum over the rows

$$\begin{pmatrix} \operatorname{Filter}_{k}^{h} \\ \operatorname{Filter}_{k}^{a} \end{pmatrix} = \begin{pmatrix} \operatorname{Marginalise}\left(\operatorname{Filter}_{k}^{h,a};h\right) \\ \operatorname{Marginalise}\left(\operatorname{Filter}_{k}^{h,a};a\right) \end{pmatrix} = \begin{pmatrix} \left(\operatorname{Filter}_{k}^{h,a}\cdot\mathbf{1}_{S}^{\top}\right)^{\top} \\ \mathbf{1}_{S}\cdot\operatorname{Filter}_{k}^{h,a} \end{pmatrix},$$

where 1_S is the S-dimensional row vector of ones.

Overall, the computational cost of a filtering step is $\mathcal{O}(S^2)$ per each player, as it requires linear algebra operation on S-dimensional vectors and $S \times S$ -dimensional matrices. Note that the we are omitting the $\mathcal{O}(S^3)$ cost of the initial matrix decomposition (as it has a complexity independent of both N and K), as well as the $\mathcal{O}(S^3)$ cost of assembling the matrices $M_{t,t'}$, which (as described above) is not necessary for either filtering or prediction.

Normalised match outcome predictions can be obtained by evaluating the integral (13) exactly via linear algebra.

A.6.3 Smoothing

This section details a general step of the smoothing algorithm. Recall that by our decoupling approximation, smoothing can carried out independently across players. As such, we temporarily drop the player indices from our notation.

To run the kth backward step of the smoothing algorithm, we require the row vectors $Filter_k$ and $Smooth_{k+1|K}$, representing the filtering distribution of the skills of a player at time k, and the smoothing distribution of the skills of the same player at time k + 1. For a general smoothing step we need the operations {Bridge, Marginalise}, where Bridge generates a joint distribution on the skills of the players on time steps k, k+1 and Marginalise converts this joint distribution in a marginal over earlier time step k. As for the filtering step, all operations rely only on basic linear algebra routines:

$$\begin{aligned} \operatorname{Smooth}_{k,k+1|K} &= \operatorname{Bridge} \left(\operatorname{Filter}_{k}, \operatorname{Smooth}_{k+1|K}; M_{k,k+1} \right) \\ &= \left[\operatorname{Filter}_{k}^{\top} \cdot \left(\operatorname{Smooth}_{k+1|K} / / \operatorname{Predict}_{k+1|k} \right) \right] \odot M_{k,k+1} \\ \operatorname{Smooth}_{k|K} &= \operatorname{Marginalise} \left(\operatorname{Smooth}_{k,k+1|K}; k \right) = \left(\operatorname{Smooth}_{k,k+1|K} \cdot 1_{S}^{\top} \right)^{\top}, \end{aligned}$$

where // denotes elementwise division.

Given access to the transition matrix $M_{k,k+1}$, one sees that the smoothing step has a computational cost of $\mathcal{O}(S^2)$; it thus remains to assemble this matrix, at a cost of $\mathcal{O}(S^3)$.

However, there is an alternative formulation of the smoothing step which avoids assembling the joint distribution by merging the Marginalise and Bridge steps:

$$\operatorname{Predict}_{k+1|k} = \operatorname{Filter}_{k} \cdot M_{k,k+1},$$

$$\operatorname{Smooth}_{k|K} = \operatorname{Filter}_{k} \odot \left[\left(\operatorname{Smooth}_{k+1|K} / \operatorname{Predict}_{k+1|k} \right) \cdot M_{k,k+1}^{\top} \right].$$

The derivation comes from carefully reordering the operations in such a way that we perform the marginalisation on k + 1 first, indeed

$$\begin{bmatrix} \operatorname{Filter}_{k}^{\top} \cdot \left(\operatorname{Smooth}_{k+1|K} / \operatorname{Predict}_{k+1|k} \right) \end{bmatrix} \odot M_{k,k+1} \\ = \left(\operatorname{Filter}_{k}^{\top} \cdot 1_{S} \right) \odot M_{k,k+1} \odot \left[1_{S}^{\top} \cdot \left(\operatorname{Smooth}_{k+1|K} / \operatorname{Predict}_{k+1|k} \right) \right]$$
(18)

and

$$\left\{ \left(\text{Filter}_{k}^{\top} \cdot \mathbf{1}_{S} \right) \odot M_{k,k+1} \odot \left[\mathbf{1}_{S}^{\top} \cdot \left(\text{Smooth}_{k+1|K} / / \text{Predict}_{k+1|k} \right) \right] \right\} \cdot \mathbf{1}_{S}^{\top}$$

$$= \text{Filter}_{k}^{\top} \odot \left(\left\{ M_{k,k+1} \odot \left[\mathbf{1}_{S}^{\top} \cdot \left(\text{Smooth}_{k+1|K} / / \text{Predict}_{k+1|k} \right) \right] \right\} \cdot \mathbf{1}_{S}^{\top} \right)$$

$$= \text{Filter}_{k}^{\top} \odot \left[M_{k,k+1} \cdot \left(\text{Smooth}_{k+1|K} / / \text{Predict}_{k+1|k} \right)^{\top} \right]$$

$$(19)$$

where the first equality follows from noting that $(\operatorname{Filter}_{k}^{\top} \cdot 1_{S})$ is constant within rows, and the second from noting that $1_{S}^{\top} \cdot (\operatorname{Smooth}_{k+1|K} / \operatorname{Predict}_{k+1|k})$ is constant within columns. This alternative perspective on the smoothing step is crucial, as by avoiding the assembly of the transition kernel, we are able to control the cost of smoothing iterations at the much lower $\mathcal{O}(S^2)$.

A.6.4 Parameter Estimation

In this section we make explicit the dependence of the model on the parameters θ . In our setting, the parameters are also decoupled, with respect to their impact initial distribution, transition kernel and emission distribution. That is, with $\theta = (\sigma_d, \tau_d, \epsilon_d)$, only σ_d influences the initial distribution, only τ_d the transition kernel, and only ϵ_d the emission distribution, with .

Towards implementing the EM algorithm, we recall the definition of $\mathbf{Q}(\theta|\hat{\theta})$ and simply substitute the true smoothing distribution with our decoupled approximation. The resulting \mathbf{Q} function which we seek to maximise may then be expressed as

$$\mathbf{Q}(\theta|\hat{\theta}) = \int \mathbf{P}\left(x_{0:K}^{[N]} \mid y_{1:K}, \hat{\theta}\right) \cdot \log \mathbf{P}\left(x_{0:K}^{[N]}, y_{1:K} \mid \theta\right) \, \mathrm{d}x_{0:K}^{[N]}$$
$$= \mathbf{Q}_1(\sigma_d|\hat{\theta}) + \mathbf{Q}_2(\tau_d|\hat{\theta}) + \mathbf{Q}_3(\epsilon_d|\hat{\theta}),$$

where

$$\begin{aligned} \mathbf{Q}_{1}(\sigma_{d}|\hat{\theta}) &= \sum_{i \in [N]} \int \mathbf{P}\left(x_{0}^{i} \mid y_{1:K}, \hat{\theta}\right) \cdot \log m_{0}\left(x_{0}^{i} \mid \sigma_{d}\right) \, \mathrm{d}x_{0}^{i} \\ \mathbf{Q}_{2}(\tau_{d}|\hat{\theta}) &= \sum_{i \in [N]} \sum_{k=1}^{K} \int \mathbf{P}\left(x_{k-1}^{i}, x_{k}^{i} \mid y_{1:K}, \hat{\theta}\right) \cdot \log M_{k-1,k}\left(x_{k-1}^{i}, x_{k}^{i} \mid \tau_{d}\right) \, \mathrm{d}x_{k-1}^{i} \, \mathrm{d}x_{k}^{i} \\ \mathbf{Q}_{3}(\epsilon_{d}|\hat{\theta}) &= \sum_{k=1}^{K} \int \mathbf{P}\left(x_{k}^{h(k)}, x_{k}^{a(k)} \mid y_{1:K}, \hat{\theta}\right) \cdot \log G_{k}\left(y_{k} \mid x_{k}^{h(k)}, x_{k}^{a(k)} \mid \epsilon_{d}\right) \, \mathrm{d}x_{k}^{h(k)} \, \mathrm{d}x_{k}^{a(k)} \end{aligned}$$

We can then minimise each of these objective functions separately.

One practical difficulty is that in order to construct \mathbf{Q}_2 , we require access to the two-step joint smoothing distributions, i.e. $\operatorname{Smooth}_{k-1,k|K}$. Assembling this distribution incurs an undesirable cost of $\mathcal{O}(S^3)$, which we prefer to avoid. As such, we proceed with the following hybrid method:

- 1. Compute the single-step smoothing laws using the $\mathcal{O}(S^2)$ algorithm.
- 2. Use the single-step smoothing laws to update the parameters of the initial distribution and emission distribution in closed form.
- 3. Compute the gradient of $\mathbf{Q}_2(\tau_d \mid \hat{\theta})$ with respect to τ_d , and
- 4. Update τ_d by applying a gradient step.

We now detail how this gradient is computed. Focusing on \mathbf{Q}_2 , we expand the joint

smoothing distribution to write

$$\frac{\partial \mathbf{Q}_{2}\left(\tau_{d}|\hat{\theta}\right)}{\partial \tau_{d}} = \sum_{i \in [N]} \sum_{k=1}^{K} \sum_{a,b \in [S]} \frac{\frac{\partial}{\partial \tau_{d}} M_{k-1,k}\left(a,b \mid \tau_{d}\right)}{M_{k-1,k}\left(a,b \mid \tau_{d}\right)} \cdot \operatorname{Smooth}_{k-1,k|K}^{i}\left(a,b \mid \hat{\theta}\right)
= \sum_{i \in [N]} \sum_{k=1}^{K} \sum_{a,b \in [S]} \frac{\frac{\partial}{\partial \tau_{d}} M_{k-1,k}\left(a,b \mid \tau_{d}\right)}{M_{k-1,k}\left(a,b \mid \tau_{d}\right)}
\cdot \frac{\operatorname{Filter}_{k-1}^{i}\left(a \mid \hat{\theta}\right) \cdot \operatorname{Smooth}_{k|K}^{i}\left(b \mid \hat{\theta}\right) \cdot M_{k-1,k}\left(a,b \mid \hat{\tau}_{d}\right)}{\sum_{\bar{a},\bar{b} \in [S]} \operatorname{Filter}_{k-1}^{i}\left(\bar{a} \mid \hat{\theta}\right) \cdot \operatorname{Smooth}_{k|K}^{i}\left(\bar{b} \mid \hat{\theta}\right) \cdot M_{k-1,k}\left(\bar{a},\bar{b} \mid \hat{\tau}_{d}\right)}.$$

This expression can be simplified further if we consider its value at $\tau_d = \hat{\tau}_d$. We obtain

$$\frac{\partial \mathbf{Q}_{2}\left(\tau_{d}|\hat{\theta}\right)}{\partial \tau_{d}} = \sum_{i \in [N]} \sum_{k=1}^{K} \sum_{a,b \in [S]} \left[\frac{\partial}{\partial \tau_{d}} M_{k-1,k}\left(a,b \mid \hat{\tau}_{d}\right)\right] \\
\cdot \frac{\operatorname{Filter}_{k-1}^{i}\left(a \mid \hat{\theta}\right) \cdot \operatorname{Smooth}_{k|K}^{i}\left(b \mid \hat{\theta}\right)}{\sum_{\bar{a},\bar{b} \in [S]} \operatorname{Filter}_{k-1}^{i}\left(\bar{a} \mid \hat{\theta}\right) \cdot \operatorname{Smooth}_{k|K}^{i}\left(\bar{b} \mid \hat{\theta}\right) \cdot M_{k-1,k}\left(\bar{a},\bar{b} \mid \hat{\tau}_{d}\right)}.$$
(20)

Now, suppose that $Q_S = \Psi_S^{-1} \cdot \Lambda_S \cdot \Psi_S$, and that $\tau_d = \hat{\tau}_d$ is a rate parameter, i.e. $M_{t,t'}(\cdot \mid \tau_d) = \exp(\tau_d \cdot (t' - t) \cdot Q_S)$

$$M_{t,t'} \left(\cdot \mid \tau_d \right) = \exp \left(\tau_d \cdot \left(t' - t \right) \cdot Q_S \right).$$

It then holds that

$$\frac{\partial}{\partial \tau_d} M_{k-1,k} \left(a, b \mid \hat{\tau}_d \right) = \frac{\partial}{\partial \tau_d} \exp\left(\tau_d \cdot (t_k - t_{k-1}) \cdot Q_S \right)$$
$$= \exp\left(\tau_d \cdot (t_k - t_{k-1}) \cdot Q_S \right) \cdot (t_k - t_{k-1}) \cdot Q_S$$
$$= \Psi_S^{-1} \cdot \left[(t_k - t_{k-1}) \cdot \Lambda_S \cdot \exp\left(\tau_d \cdot (t_k - t_{k-1}) \Lambda_S \right) \right] \cdot \Psi_S,$$

where the term in brackets is again a diagonal matrix. The gradient can then be assembled as follows

$$\begin{split} \mathbf{F}_{k-1}^{i} &\leftarrow \left(\mathrm{Filter}_{k-1}^{i}\right) \cdot \Psi_{S}^{-1} \\ \mathbf{S}_{k}^{i} &\leftarrow \left(\mathrm{Smooth}_{k|K}^{i}\right) \cdot \Psi_{S}^{-1} \\ \tilde{\Lambda}_{S}^{k} &\leftarrow \left(t_{k} - t_{k-1}\right) \cdot \Lambda_{S} \cdot \exp\left(\tau_{d} \cdot \left(t_{k} - t_{k-1}\right) \Lambda_{S}\right) \\ \mathbf{N}_{k-1,k}^{i} &= \mathbf{F}_{k-1}^{i} \cdot \tilde{\Lambda}_{S}^{k} \cdot \left(\mathbf{S}_{k}^{i}\right)^{\top} \\ \mathbf{D}_{k-1,k}^{i} &= \mathbf{F}_{k-1}^{i} \cdot \Lambda_{S} \cdot \left(\mathbf{S}_{k}^{i}\right)^{\top} \\ \frac{\partial \mathbf{Q}_{2}\left(\tau_{d}|\hat{\theta}\right)}{\partial \tau_{d}} &= \sum_{i \in [N]} \sum_{k=1}^{K} \frac{\mathbf{N}_{k-1,k}^{i}}{\mathbf{D}_{k-1,k}^{i}}, \end{split}$$

wherein the first two terms can be constructed in time $\mathcal{O}(S^2)$, and the subsequent three terms in time $\mathcal{O}(S)$. For generator matrices with more elaborate dependence on parameters, we expect that more specialised routines may be necessary. This is largely a by-product of the non-commutativity of matrices, which complicates the computation of expressions like $\nabla_{\theta} \exp(Q(\theta))$.

B Continuous time Random Walk for Finite State Spaces

For the fHMM model used in Section 4.5 of the main text, we take our dynamics to be the Continuous-Time Reflected Random Walk on [S], which we construct as follows. Let P_S denote the transition matrix for the Discrete-Time Reflected Random Walk on [S], i.e.

$$(P_S)_{i,j} = \begin{cases} \frac{1}{2} & 1 < i, j < S, |i - j| = 1\\ \frac{1}{2} & (i, j) \in \{(1, 2), (S, S - 1)\}\\ 0 & \text{otherwise}, \end{cases}$$

noting that this process admits the normalised uniform measure on [S] as its unique invariant probability measure, and is even reversible with respect to it. As such, we know that P_S admits an eigenvalue decomposition of the form $P_S = \Psi_S^{\top} \cdot \tilde{\Lambda}_S \cdot \Psi_S$, where Ψ_S is orthogonal, and $\tilde{\Lambda}_S$ is diagonal. In fact, $(\Psi_S, \tilde{\Lambda}_S)$ can be computed analytically as

$$\left(\tilde{\Lambda}_S\right)_{i,i} = \cos\left(\frac{2 \cdot \pi \cdot (i-1)}{S}\right)$$

$$\left(\Psi_S\right)_{i,j} = \begin{cases} S^{-1/2} & i=1\\ \left(S/2\right)^{-1/2} \cdot \cos\left(\frac{\pi \cdot (i-1) \cdot (2 \cdot j-1)}{S}\right) & 1 < i \leq S. \end{cases}$$

We now define the continuous-time process as the Poissonisation of the discrete-time process with transition matrix P_S , whose generator matrix is obtained as $Q_S = P_S - I_S$. One then sees that Q_S admits the eigenvalue decomposition $Q_S = \Psi_S^{\top} \cdot \Lambda_S \cdot \Psi_S$, with $\Lambda_S = \tilde{\Lambda}_S - I_S$, which is again fully explicit.

C Expectation-Propagation and Assumed Density Filtering

Assumed Density Filtering (ADF) is a general tool for approximate filtering; see Chapter 1 of Minka (2001b) for some overview and many references. In a particularly narrow form, ADF applies to state-space models for which i) there exists a parametric family \mathcal{F} of distributions which is preserved by the dynamics, but ii) the observation model is not necessarily conjugate to this family. Approximating the filtering and predictive distributions by elements of \mathcal{F} , ADF then proceeds by implementing the **Propagate** step exactly, and approximating the

Assimilate step. When the parametric family \mathcal{F} is an exponential family of distributions, this approximation is typically implemented by a moment-matching step based on the sufficient statistics of the exponential family, i.e.

ExactFilter = ExactAssimilate (Predict, G) Filter = MomentMatch_F (ExactFilter),

so that one might write $Assimilate = MomentMatch_{\mathcal{F}} \circ ExactAssimilate$.

A broader interpretation of ADF would allow for non-conjugate dynamics which are then projected back onto the parametric family, implemented by e.g. Propagate = MomentMatch_F \circ ExactPropagate. In general, the feasibility of ADF for any specific model is constrained only by the availability of a suitable parametric family of distributions, and the user's ability to compute the relevant measure projections (by e.g. computing moments).

Expectation Propagation (EP) is an extension of ADF to graphical models which do not necessarily admit a temporal (or even tree-based) structure; see e.g. Minka (2001a).

For the specific case of inference in the dynamic Bradley-Terry model, ADF-type strategies offer an alternative to the mode-centred linearisation strategy of the Extended Kalman filter. This is potentially appealing, as such linearisation strategies are observed to be problematic for skewed likelihoods, which are commonplace in models with binary observations, as we have. In such settings, moment-matching approaches like ADF are observed to have improved robustness properties. See Kuss et al. (2005) for extensive discussion.

D Experimental Setup

We here detail some global parameter choices for our experiments in Section 5. Experiments of the main text.

For the sigmoidal models, we run SMC with J = 1000 particles and the fHMM with S = 500 states. Naturally, increasing these resolution parameters can only increase accuracy at the cost of computational speed, whose complexities are laid out in Table 1. As mentioned previously, for the model (8), the parameters μ_0 and s are not identifiable given σ_0, τ and ϵ ; we therefore set $\mu_0 = 0$ and s = 1. For the fHMM case, we note that the boundary conditions of the dynamics result in the scaling parameter s_d being identifiable, and requires scaling with S. It would be possible to tune s_d with parameter estimation techniques, but for ease of comparison with the continuous state-space approaches, we here fix it to $s_d = S/5$, which was found to work well in practice. This leaves the following parameters to be learnt from data: K for Elo, $(\sigma_0, \tau, \epsilon)$ for Extended Kalman, TrueSkill2 and SMC, and $(\sigma_d, \tau_d, \epsilon_d)$ for fHMM. For the Extended Kalman approach, we use the state-space model (8) with the logistic sigmoid function to match the Elo and Glicko approaches. TrueSkill2 requires the inverse probit sigmoid function which we also use for the SMC and fHMM approaches.

For the bivariate Poisson model with increased dimension, we again use SMC with J = 1000 however are forced to decrease to S = 40 states for the discrete model which has exponential scaling in the dimension of the single-player latent skill.

All code for replication can be found at github.com/SamDuffield/abile.

D.1 Data

The data used for this article comprises of match results for professional tennis, football and chess, home and away goals scored for football and all accompanying match timestamps. Due to their broad utility, all data is available from a variety of public sources. For our simulations we use

- tennis-data.co.uk for WTA tennis results and timestamps.
- football-data.co.uk for Premier League football results and timestamps.
- github.com/martj42/international_results for international football results and timestamps.
- github.com/huffyhenry/forecasting-candidates for chess results and timestamps.

All of the data can be downloaded easily from the above sources, with helper functions found in github.com/SamDuffield/abile/datasets.