A Bi-variant Variational Model for Diffeomorphic Image Registration with Relaxed Jacobian Determinant Constraints

Yanyan Li^{a,e}, Ke Chen^b, Chong Chen^c and Jianping Zhang^{a,d,*}

^aSchool of Mathematics and Computational Science, Xiangtan University, Xiangtan, 411105, Hunan, China

^bDepartment of Mathematics and Statistics, University of Strathclyde, Glasgow, G1 1XH, United Kingdom

^cLSEC, ICMSEC, Academy of Mathematics and Systems Science, Chinese Academy of Sciences, Beijing, 100190, Beijing, China

^dNational Center for Applied Mathematics in Hunan, Xiangtan University, Xiangtan, 411105, Hunan, China

^eHunan Key Laboratory for Computation and Simulation in Science and Engieering, Xiangtan University, Xiangtan, 411105, Hunan, China

ARTICLE INFO

ABSTRACT

Diffeomorphic registration is a widely used technique for finding a smooth and invertible transformation between two coordinate systems, which are measured using template and reference images. The point-wise volume-preserving constraint det($\nabla \varphi(\mathbf{x})$) = 1 is effective in some cases, but may be too restrictive in others, especially when local deformations are relatively large. This can result in poor matching when enforcing large local deformations. In this paper, we propose a new bi-variant diffeomorphic image registration model that introduces a soft constraint on the Jacobian equation $\det(\nabla \varphi(\mathbf{x})) = f(\mathbf{x}) > 0$. This allows local deformations to shrink and grow within a flexible range $0 < \kappa_m < \det(\nabla \varphi(\mathbf{x})) < \mathbf{v}$ κ_M . The Jacobian determinant of transformation is explicitly controlled by optimizing the relaxation function $f(\mathbf{x})$. To prevent deformation folding and improve the smoothness of the transformation, a positive constraint is imposed on the optimization of the relaxation function $f(\mathbf{x})$, and a regularizer is used to ensure the smoothness of $f(\mathbf{x})$. Furthermore, the positivity constraint ensures that f(x) is as close to one as possible, which helps to achieve a volumepreserving transformation on average. We also analyze the existence of the minimizer for the variational model and propose a penalty-splitting algorithm with a multilevel strategy to solve this model. Numerical experiments demonstrate the convergence of the proposed algorithm and show that the positivity constraint can effectively control the range of relative volume without compromising the accuracy of the registration. Moreover, the proposed model generates diffeomorphic maps for large local deformations and outperforms several existing registration models in terms of performance.

1. Introduction

Image registration is the process of finding the optimal transformation between two or more images to establish a geometric correspondence. During the last decades, many registration models have been developed to obtain reasonable transformations, such as the total variation (TV) model [24, 36], the modified total variation (MTV) model [12], the total fractional variation (TFV) model [59, 28], the diffusion model [20, 38], the curvature model [21, 22, 30], the elastic model [23], the viscous fluid model [11, 15] and the optical flow model [33]. Although these models can generate smooth transformations for small deformations, they may not all be effective for large deformations. However, some models can be guaranteed to generate diffeomorphic mappings.

The diffeomorphic demons algorithm works in the space of diffeomorphisms to enforce transformation invertibility. Vercauteren et al. [1, 51] demonstrated that the demons algorithm [50] can be extended to represent

^{*}Corresponding author

[🖄] jpzhang@xtu.edu.cn (J. Zhang)

ORCID(s): 0000-0001-7141-9464 (J. Zhang)

the entire spatial transformation in the log-domain. Yeo et al. [55] proposed the spherical demon method based on the mean curvature and average convexity to transform the surface of the image. In addition, large deformation diffeomorphic metric mapping (LDDMM) [18, 5] is a popular registration framework, which can handle large deformations and generate diffeomorphic transformations. Based on the LDDMM framework and shape analysis, Charon et al. proposed a generalization of registration algorithms to non-oriented shapes [7] and an extension of diffeomorphic registration to allow a morphological analysis of data structures with inherent density variations and imbalances [35]. C. Chen [8] employed optimal diffeomorphic transportation that combines the Wasserstein distance and the flow of diffeomorphisms, to build a joint image reconstruction and motion estimation model, which is suitable for spatio-temporal imaging involving mass-preserving large diffeomorphic deformations. Bauer et al. [4] proposed diffeomorphic density matching by optimal information transport and applied it to medical image registration, building on connections between the Fisher-Rao information metric on the space of probability densities and right-invariant metrics on the infinite-dimensional diffeomorphism manifold. Feydy et al. [19] introduced a non-local geometric similarity measure based on unbalanced optimal transport methods and fast entropic solvers to achieve robust and simple diffeomorphic registration. We also refer the readers to [2, 5, 9, 10, 29, 37, 42, 48] for more details.

Several registration models have been developed to avoid mesh folding by restricting the Jacobian determinant quantity det($\nabla \varphi$) of the transformation φ . Haber and Modersitzki [26] proposed an elastic registration model subject to point-wise volume-preserving by restricting det($\nabla \varphi$) = 1, which can ensure that the mapping is diffeomorphic. Although such incompressibility has important applications in some fields, it is not necessary or reasonable in others. To generate a more reasonable and practical mapping, Haber and Modersitzki then proposed to relax the Jacobian determinant constraint into a certain interval $0 < \kappa_m < \det(\nabla \varphi) < \kappa_M$ [27]. Lam and Lui [39, 40] introduced a novel model that uses a Beltrami coefficient term to obtain diffeomorphic image registration using quasi-conformal maps. One of the most important features of this method is that the deformed Jacobian determinant can be represented by the Beltrami coefficient. As pointed out, if the infinite norm of the Beltrami coefficient is less than 1, then the Jacobian determinant is greater than 0, so that such a model can deal with large deformation.

It is possible to reformulate diffeomorphic image registration into a variational problem with an additional penalty term related to the deformed Jacobian determinant. Burger et al. [6] monitored det($\nabla \varphi$) using an unbiased function in the hyper-elastic model to guarantee diffeomorphic deformation. Rühaak et al. [49] proposed a volume penalty function to control the change of det($\nabla \varphi$), which prevented the formation of foldings by keeping the det($\nabla \varphi$) positive. Yanovsky et al. [53, 54] used the symmetric Kullback–Leibler (sKL) distance to quantify the deformation for obtaining an unbiased diffeomorphic mapping. Other works have also involved controlling det($\nabla \varphi$) by penalty functions [31, 57, 58].

Generally, there are three main strategies to obtain diffeomorphic maps. The first approach is to search for deformations on the diffeomorphism manifold, which is computationally efficient but does not guarantee the geometric properties of the deformation field and may lead to nearly non-diffeomorphic deformations. The second method is to impose additional constraints to prevent non-diffeomorphic mappings, such as det($\nabla \varphi$) > 0. This approach can explicitly control the deformation and obtain diffeomorphic mappings without manual intervention. However, it may cause either over-preservation of volume or large volume changes, resulting in mismatches or inaccurate registration. The third approach is to indirectly control det($\nabla \varphi$) through the Beltrami coefficient (or Beltrami-like in 3D). This method is capable of dealing with large deformations well and producing smooth deformations. However, it works with the Beltrami coefficient and the deformation simultaneously, making the energy functional too complex and resulting in high computational cost, and the convergence of the method cannot be guaranteed.

Recently, deep learning-based approaches have attracted considerable attention in the field of image registration. Y. Guo et al. [25] developed a framework that uses quasi-conformal geometry and convolutional neural networks to automatically detect and register the cortical surfaces of the brain. D. Wei et al. [52] proposed a recurrent deep neural network for the registration of infant brain MR images. T. Mok et al. [44] proposed a novel and efficient unsupervised symmetric image registration method that maximizes the similarity between images in the space of diffeomorphic maps and estimates forward and inverse transformations simultaneously.

Deep learning-based methods exploit the inductive capabilities of neural networks on datasets, thereby shifting the iterative optimization of traditional methods to the deep learning training process. Consequently, deep learning-based image registration methods have outperformed traditional methods in terms of registration efficiency. However, these methods lack rigorous mathematical theoretical support, which limits their interpretability. In addition, they have limited capacity to register large deformations and do not guarantee the generation of diffeomorphic transformations [16]. Conversely, traditional image registration methods offer rigorous mathematical theoretical support and employ precise mathematical expressions to guide the registration process. They have also demonstrated success in registering large deformations and preserving the diffeomorphism. Despite numerous research achievements in traditional registration methods, their registration accuracy and efficiency (especially for 3D problems) still fail to meet the needs of users. The development of a novel diffeomorphic registration model and the design of a highly accurate and fast registration algorithm still remain difficult and challenging.

The purpose of this work is to reformulate a new bi-variant diffeomorphic registration approach that utilizes a variational minimization model and to demonstrate the existence of a minimizer for the variational model. This approach produces a smooth and reversible transformation and can be effectively applied to the registration of large local deformations. Our contributions are summarized as follows.

- 1. We propose a novel bi-variant diffeomorphic image registration model. It incorporates a penalty term $\int_{\Omega} \phi(f(\mathbf{x})) d\mathbf{x}$ and a soft constraint related to the Jacobian equation $\det(\nabla \varphi(\mathbf{x})) = f(\mathbf{x}) > 0$. The penalty term can optimize the unknown $f(\mathbf{x})$ in a positive relaxation function space. The constraint guarantees the diffeomorphism of the deformation by the positive relaxation function $f(\mathbf{x})$ and allows local deformations to expand and contract in a flexible range without compromising the accuracy of the registration for large local deformations.
- 2. To automatically optimize f(x), we propose incorporating a positive penalty term ∫_Ω φ(f(x))dx into the registration model. The control function φ(·) is utilized to enforce f(x) > 0 as closely as possible to one, thereby facilitating the achievement of a volume-preserving transformation on average. Additionally, we employ a regularization term ∫_Ω ||∇f(x)||²dx to enhance the smoothness of f(x), which in turn indirectly improves the smoothness of the transformation φ(x).
- 3. We conduct a theoretical analysis to demonstrate the existence of an optimal solution for the bi-variant diffeomorphic image registration model that we have proposed.
- 4. We propose a penalty-splitting algorithm that utilizes a multilevel strategy to solve the bi-variant variational model. The main aim of this approach is to prevent the algorithm from getting trapped in a local minimum, reduce the computational cost, and improve the model's ability to capture large local deformations. The results of numerical experiments demonstrate the convergence of the proposed algorithm. By incorporating the penalty term $\int_{\Omega} \phi(f(\mathbf{x})) d\mathbf{x}$, we can effectively reduce or eliminate the grid folding ratio and maintain the volume of deformation on average. Moreover, our proposed method outperforms state-of-the-art diffeomorphic registration models in accurately handling large deformations.

The rest of the paper is organized as follows. In Section 2, we review several popular models related to diffeomorphic image registration. In Section 3, we give the mathematical analysis and the solving algorithm of the newly proposed registration model. The numerical implementation of the proposed model is presented in Section 4. We present 2D and 3D examples to evaluate the performance of our approach in Section 5. Finally, we summarize this work in Section 6.

2. Reviews

Given a pair of images $T(\cdot), R(\cdot) : \Omega \subset \mathbb{R}^d \to \mathbb{R}$ (d = 2 or 3), the aim of image registration is to seek a suitable transformation $\bar{\varphi}(\cdot) : \mathbb{R}^d \to \mathbb{R}^d$ that satisfies $T(\bar{\varphi}(\mathbf{x})) \approx R(\mathbf{x})$. The updated transformation $\bar{\varphi}(\mathbf{x})$ will be described by adding the displacement field $u(\mathbf{x})$ to the current transformation $\varphi(\mathbf{x})$, that is, $\bar{\varphi}(\mathbf{x}) = \varphi(\mathbf{x}) + u(\mathbf{x})$. To make the deformed image $T(\bar{\varphi}(\mathbf{x}))$ closer to the reference image $R(\mathbf{x})$, the similarity measure $D(\mathbf{u})$ of the

image registration can be minimized as

$$\min_{\boldsymbol{u}} \left\{ \mathcal{D}(\boldsymbol{u}) := \frac{1}{2} \int_{\Omega} \left[T \left(\boldsymbol{\varphi}(\boldsymbol{x}) + \boldsymbol{u}(\boldsymbol{x}) \right) - R(\boldsymbol{x}) \right]^2 d\boldsymbol{x} \right\}.$$
(1)

A simple optimization of (1) leads to an ill-posed problem with unstable and non-smooth solutions [26]. Hence a regularizer $\mathcal{F}(\cdot)$ is added to construct the well-posed problem

$$\min_{\boldsymbol{u}} \left\{ \mathcal{J}(\boldsymbol{u}) := \mathcal{D}(\boldsymbol{u}) + \tau \mathcal{F}(\boldsymbol{u}) \right\},\tag{2}$$

where $\tau > 0$ is a constant to balance D(u) and $\mathcal{F}(u)$. We refer the readers to [14, 32, 45] for many classical similarity measures and to [13, 20, 21, 23, 59, 60, 62] for the popular regularizers in image registration.

The diffeomorphism of the mapping $\bar{\varphi} = \varphi + u$ is an important requirement in image registration, and its necessary condition is $\mathcal{K}(u(x)) = \det(\nabla \bar{\varphi}) > 0$. To ensure this, a natural approach is to impose a positivity constraint on $\mathcal{K}(u(x))$ when minimizing functional $\mathcal{J}(u)$, thus preventing non-diffeomorphic mapping $\bar{\varphi}$. Therefore, the constrained model can be written as

$$\min_{\boldsymbol{u}} \left\{ \mathcal{J}(\boldsymbol{u}) = \mathcal{D}(\boldsymbol{u}) + \tau \mathcal{F}(\boldsymbol{u}) \right\},$$
s.t. $\mathcal{K}(\boldsymbol{u}(\boldsymbol{x})) = \det\left(\nabla(\boldsymbol{\varphi} + \boldsymbol{u})\right) > 0, \ \forall \boldsymbol{x} \in \Omega.$
(3)

Before introducing our model, we will review several recent works that have implemented the Jacobian determinant positivity constraint det $(\nabla(\varphi + u)) > 0$ in some indirect ways.

• Haber and Modersitzki [26] proposed a point-wise volume-preserving image registration model, which is followed by

$$\min_{\boldsymbol{u}} \left\{ \mathcal{J}(\boldsymbol{u}) = \mathcal{D}(\boldsymbol{u}) + \frac{\tau}{2} \int_{\Omega} \left[\boldsymbol{\mu} \| \nabla \boldsymbol{u} \|^2 + (\lambda + \boldsymbol{\mu}) (\nabla \cdot \boldsymbol{u})^2 \right] d\boldsymbol{x} \right\}, \tag{4}$$
s.t. $\mathcal{K}(\boldsymbol{u}(\boldsymbol{x})) = 1, \ \forall \boldsymbol{x} \in \Omega,$

where λ and μ are the so-called Lamé constants. However, point-wise volume preservation is not desirable when the anatomical structure is compressible in medical imaging, so a soft inequality constraint that allows local regions of the image to shrink or grow within a specified range is more practical.

• Modersitzki et al. [27] then proposed the relaxed constraint to improve the registration model (4), namely,

$$\min_{\boldsymbol{u}} \left\{ \mathcal{J}(\boldsymbol{u}) = \mathcal{D}(\boldsymbol{u}) + \frac{\tau}{2} \int_{\Omega} \left[\boldsymbol{\mu} \| \nabla \boldsymbol{u} \|^2 + (\lambda + \boldsymbol{\mu}) (\nabla \cdot \boldsymbol{u})^2 \right] d\boldsymbol{x} \right\},$$
s.t. $\kappa_m \leq \mathcal{K}(\boldsymbol{u}(\boldsymbol{x})) \leq \kappa_M, \ \forall \boldsymbol{x} \in \Omega,$
(5)

where the positive constants κ_m and κ_M are provided by the user as prior information in the specific application. If $\kappa_m = \kappa_M = 1$, the model (5) degenerates to point-wise volume-preserving registration model (4).

• Yanovsky et al. [54] applied the symmetric Kullback-Leibler (sKL) distance to propose a log-unbiased fluid image registration model as follow

$$\min_{\boldsymbol{u}} \left\{ \mathcal{J}(\boldsymbol{u}) = \mathcal{D}(\boldsymbol{u}) + \tau \int_{\Omega} \left(\mathcal{K}(\boldsymbol{u}(\boldsymbol{x})) - 1 \right) \log \left(\mathcal{K}(\boldsymbol{u}(\boldsymbol{x})) \right) d\boldsymbol{x} \right\},\tag{6}$$

where $\tau > 0$ is the regularization parameter. The corresponding Euler-Lagrange equation can be written as

$$g(\mathbf{x}, \mathbf{u}) := [T(\boldsymbol{\varphi} + \mathbf{u}) - R(\mathbf{x})] \nabla T - \tau \begin{bmatrix} -\frac{\partial}{\partial x_1} \left(\frac{\partial(\boldsymbol{\varphi}_2 + \mathbf{u}_2)}{\partial x_2} L' \right) + \frac{\partial}{\partial x_2} \left(\frac{\partial(\boldsymbol{\varphi}_2 + \mathbf{u}_2)}{\partial x_1} L' \right) \\ \frac{\partial}{\partial x_1} \left(\frac{\partial(\boldsymbol{\varphi}_1 + \mathbf{u}_1)}{\partial x_2} L' \right) - \frac{\partial}{\partial x_2} \left(\frac{\partial(\boldsymbol{\varphi}_1 + \mathbf{u}_1)}{\partial x_1} L' \right) \end{bmatrix} = \mathbf{0},$$

where $L' = 1 + \log (\mathcal{K}(u(x))) - 1/\mathcal{K}(u(x))$. The authors take the idea of [15] and use it to calculate the instantaneous velocity v with the Gaussian kernel $G_{\sigma} * g$ of the functional g (where σ is the variance). Subsequently, the displacement field u is determined by solving the material derivative of u as follows:

$$\begin{cases} \frac{\partial \boldsymbol{u}}{\partial t} + (\nabla \boldsymbol{u})\boldsymbol{v} = \boldsymbol{v}, \\ \boldsymbol{u}(\boldsymbol{x}, 0) = \boldsymbol{0}. \end{cases}$$

This log-unbiased registration can help to obtain an unbiased diffeomorphic transformation, also see [53] for more details.

• Burger et al. [6] employed a penalty function $\phi(z) = ((z-1)^2/z)^2$ to control $\mathcal{K}(u(x))$ in order to ensure that the cost of shrinking and expanding is the same, due to $\phi(1/z) = \phi(z)$. Consequently, the penalty term of hyper-elastic registration can be expressed as

$$\mathcal{F}(\boldsymbol{u}) = \int_{\Omega} \left(\frac{(\mathcal{K}(\boldsymbol{u}(\boldsymbol{x})) - 1)^2}{\mathcal{K}(\boldsymbol{u}(\boldsymbol{x}))} \right)^2 d\boldsymbol{x},\tag{7}$$

where one can explicitly show that the deformation is physically meaningful due to $\mathcal{F}(u) \to \infty$ for $\mathcal{K}(u(x)) \to 0$.

• Rühaak et al. [49] also directly measured the change of $\mathcal{K}(u(x))$ by adding the volume change control term $\int_{\Omega} \phi(\mathcal{K}(u(x))) dx$ in the energy functional, and ϕ was defined as

$$\phi(z) = \begin{cases} \frac{(z-1)^2}{z} & \text{if } z > 0, \\ +\infty & \text{otherwise.} \end{cases}$$
(8)

Zhang and Chen [57] proposed a regularizer *F*(*u*) based on the Beltrami coefficient to seek a diffeomorphic mapping φ
 = φ + u, which was formulated as

$$\mathcal{F}(\boldsymbol{u}) = \int_{\Omega} \phi(|\boldsymbol{\mu}|^2) d\boldsymbol{x}, \text{ with } |\boldsymbol{\mu}|^2 = \frac{\|\nabla(\boldsymbol{\varphi} + \boldsymbol{u})\|^2 - 2\mathcal{K}(\boldsymbol{u}(\boldsymbol{x}))}{\|\nabla(\boldsymbol{\varphi} + \boldsymbol{u})\|^2 + 2\mathcal{K}(\boldsymbol{u}(\boldsymbol{x}))},$$
(9)

where $\phi(z) = \frac{z}{(z-1)^2}$ or $\frac{z^2}{(z-1)^2}$.

3. A novel image registration model and existence of minimizers

In this part, we first introduce the proposed diffeomorphic registration model, which can potentially be applied to large local deformations. We then give the mathematical analysis including the existence of the optimal solution of our bi-variant variational model.

3.1. Proposed model

To prevent the folding of the transformation $\bar{\varphi}$, it is necessary to ensure that det $(\nabla \bar{\varphi}(\mathbf{x}))$ is greater than zero. To achieve this, we propose a diffeomorphic model that incorporates the Jacobian equation det $(\nabla \bar{\varphi}(\mathbf{x})) = f(\mathbf{x})$ as a constraint, where the relaxation function $f(\mathbf{x}) > 0$ is unknown. Our new model is designed to provide flexibility to $f(\mathbf{x})$ while still guaranteeing its positivity. This simplifies our model compared to similar existing models in the literature while maintaining its effectiveness. Thus, the proposed diffeomorphic registration model can be expressed as

$$\min_{\boldsymbol{u}\in\mathcal{V}, 0< f\in L^{2}(\Omega)} \left\{ \mathcal{D}(\boldsymbol{u}) + \frac{\tau_{1}}{2} \int_{\Omega} \|\nabla\boldsymbol{u}\|^{2} d\boldsymbol{x} \right\},$$
s.t. $\mathcal{K}(\boldsymbol{u}(\boldsymbol{x})) = \det\left(\nabla(\boldsymbol{\varphi} + \boldsymbol{u})\right) = f(\boldsymbol{x}), \quad \forall \boldsymbol{x}\in\Omega,$
(10)

where \mathcal{V} is defined by

$$\mathcal{V} := \left\{ \boldsymbol{v} \mid \boldsymbol{v} \in [\mathcal{H}^1(\Omega)]^d \text{ and } \boldsymbol{v}|_{\partial \Omega} = \boldsymbol{0} \right\}.$$

The regularization parameter τ_1 plays a crucial role in achieving a trade-off between a reliable similarity metric and a smooth solution [27, 13, 58]. When τ_1 is too small, it can result in deformation twists or folding, indicating

that the transformation is not bijective. On the other hand, a higher value of τ_1 can prevent grid folding, but it may also cause a decrease in the distance between the images [43, 27].

Obviously, it is not easy to maintain the positivity of $f(\mathbf{x})$ in (10) during direct optimization. To address this problem, we propose to add a penalty term $\int_{\Omega} \phi(f(\mathbf{x})) d\mathbf{x}$ to (10), allowing $f(\mathbf{x})$ to be automatically optimized. The registration model can then be reformulated as

$$\min_{\boldsymbol{u}\in\mathcal{V},f\in L^{2}(\Omega)} \left\{ \mathcal{D}(\boldsymbol{u}) + \frac{\tau_{1}}{2} \int_{\Omega} \|\nabla\boldsymbol{u}\|^{2} d\boldsymbol{x} + \tau_{2} \int_{\Omega} \phi(f(\boldsymbol{x})) d\boldsymbol{x} \right\},$$
s.t. det $\left(\nabla(\boldsymbol{\varphi} + \boldsymbol{u})\right) = f(\boldsymbol{x}), \quad \forall \boldsymbol{x}\in\Omega,$
(11)

where $\phi(\cdot)$ is a known control function, and the value of $f(\mathbf{x})$ is determined by the penalty parameter $\tau_2 > 0$, which affects the range of modifications to the Jacobian determinant det $(\nabla(\boldsymbol{\varphi} + \boldsymbol{u}))$.

Here, we introduce two choices of function $\phi(\cdot)$. One choice is to consider the form in [49] as

$$\phi_1(f) = \begin{cases} \frac{(f-1)^2}{f}, & \text{if } f > 0, \\ +\infty, & \text{otherwise.} \end{cases}$$
(12)

The penalty term $\int_{\Omega} \phi(f(\mathbf{x})) d\mathbf{x}$ in (11) is designed to prevent the formation of folding by keeping $f(\mathbf{x}) > 0$. The control term will be infinite when $f(\mathbf{x}) \leq 0$, and $f(\mathbf{x})$ is explicitly monitored since it is minimized when $f(\mathbf{x}) = 1$. An alternative approach is inspired by the work of log-unbiased image registration [54], which associates deformations with their corresponding global density maps. We propose to measure the magnitude of $f(\mathbf{x})$ by using the sKL distance between $f(\mathbf{x})$ and 1, namely,

$$\phi_2(f) = \begin{cases} (f-1)\log(f), & \text{if } f > 0, \\ +\infty, & \text{otherwise.} \end{cases}$$
(13)

It is evident that the control function $\phi_2(f)$ is always non-negative, with a minimum of zero when $f(\mathbf{x}) = 1$. Additionally, $f(\mathbf{x}) \leq 0$ can be explicitly restricted. This ensures that $f(\mathbf{x}) > 0$ for any $\mathbf{x} \in \Omega$ and $f(\mathbf{x})$ is as close to 1 as possible. Consequently, the constraint condition det $(\nabla \bar{\boldsymbol{\varphi}}(\mathbf{x})) = f(\mathbf{x})$ indirectly restricts the range of the Jacobian determinant det $(\nabla \bar{\boldsymbol{\varphi}}(\mathbf{x}))$, thus making the deformation tend to be volume-preserving.

Finally, we introduce a diffusion regularizer for the positivity constraint $f(\mathbf{x})$ to improve the smoothness of the solutions of (11). Let $\mathcal{M}(\Omega)$ be the solution constraints, which is defined as

$$\mathcal{M}(\Omega) = \left\{ \boldsymbol{\omega} := (\boldsymbol{u}, f) \in \mathcal{V}(\Omega) \times \mathcal{W}(\Omega) \right\} \subset [\mathcal{H}^1(\Omega)]^d \times \mathcal{H}^1(\Omega) = [\mathcal{H}^1(\Omega)]^{d+1},$$

where $\mathcal{W}(\Omega) := \{ f(\mathbf{x}) \mid f \in \mathcal{H}^1(\Omega) \text{ and } f_{\partial\Omega} = 1 \}$. The function space $[\mathcal{H}^1(\Omega)]^{d+1}$ is a reflexive Banach space, and its subset $\mathcal{M}(\Omega) \subset [\mathcal{H}^1(\Omega)]^{d+1}$ is convex. Consequently, a novel bi-variant registration model for computing large diffeomorphic transformation is proposed as

$$\min_{(\boldsymbol{u},f)\in\mathcal{M}(\Omega)} \left\{ \mathcal{L}(\boldsymbol{u},f) := \mathcal{D}(\boldsymbol{u}) + \mathcal{S}(\boldsymbol{u},f) \right\}, \quad \text{s.t. } \det\left(\nabla(\boldsymbol{\varphi}+\boldsymbol{u})\right) = f(\boldsymbol{x}), \ \forall \boldsymbol{x}\in\Omega,$$
(14)

where $S(\boldsymbol{u}, f) = \frac{\tau_1}{2} \int_{\Omega} \|\nabla \boldsymbol{u}\|^2 d\boldsymbol{x} + \tau_2 \int_{\Omega} \phi(f) d\boldsymbol{x} + \frac{\tau_3}{2} \int_{\Omega} \|\nabla f\|^2 d\boldsymbol{x}$ is a combined regularizer, the parameter τ_3 is employed to control the smoothness of the relaxation function $f(\boldsymbol{x})$. A smaller τ_3 value will make the function $f(\boldsymbol{x})$ less smooth, which in turn will make the deformation $\boldsymbol{\varphi}(\boldsymbol{x})$ less smooth. On the other hand, if τ_3 is increased, the deformation $\boldsymbol{\varphi}(\boldsymbol{x})$ may become over-smooth, resulting in a decrease in the similarity between images.

3.2. Existence of minimizers

The penalty method is a popular technique for transforming an optimization problem with equality constraints (14) into an unconstrained optimization problem [46]. This is achieved by introducing a penalty term into the objective functional that penalizes any violation of the constraints. To enforce the constraints of (14) in a least-squares (LS) manner, a quadratic penalty function is utilized, resulting in a modified bi-variant optimization problem which is given as follows.

$$\min_{\boldsymbol{\omega}\in\mathcal{M}(\Omega)}\Big\{\mathcal{L}_{\lambda}(\boldsymbol{\omega}):=\mathcal{L}_{\lambda}(\boldsymbol{u},f)=\mathcal{D}(\boldsymbol{u})+\mathcal{S}(\boldsymbol{u},f)+\mathcal{C}(\boldsymbol{u},f)\Big\},\tag{15}$$

where $C(\boldsymbol{\omega}) := C(\boldsymbol{u}, f) = \frac{\lambda}{2} \int_{\Omega} \left(\det \left(\nabla(\boldsymbol{\varphi} + \boldsymbol{u}) \right) - f(\boldsymbol{x}) \right)^2 d\boldsymbol{x}$, and the penalty parameter $\lambda > 0$ controls the strength of the penalty for the constraint term. By increasing the value of λ , the penalty for violating the restrictions is increased, thus encouraging optimization algorithms to look for a solution to (15) that satisfies the conditions of (14). However, if λ is too large, it can cause optimization problems to become ill-conditioned [46].

Lemma 3.1. Let Ω be an open bounded set of \mathbb{R}^d , and $(\mathbf{u}, f) \in \mathcal{M}(\Omega)$, then

$$\|\boldsymbol{u}\|_{L^{2}(\Omega)} \leq c_{1} \|\nabla \boldsymbol{u}\|_{L^{2}(\Omega)}, \ \|f - 1\|_{L^{2}(\Omega)} \leq c_{2} \|\nabla f\|_{L^{2}(\Omega)}$$
(16)

for some constants c_1 and c_2 depending only on d and Ω .

Proof. Refer to [3, Poincaré inequality].

In order to apply the compactness results of [56] to the minimization problem (15), we can use Lemma 3.1 to obtain an inequality property as follows:

$$\|\boldsymbol{\omega}\|_{\mathcal{M}(\Omega)} := \|\boldsymbol{u}\|_{L^{2}(\Omega)} + \|\nabla\boldsymbol{u}\|_{L^{2}(\Omega)} + \|f\|_{L^{2}(\Omega)} + \|\nabla f\|_{L^{2}(\Omega)} \le c_{3}\mathcal{L}_{\lambda}(\boldsymbol{u}, f) + c_{4}, \tag{17}$$

for some constants c_3 and c_4 depending only on c_1 , c_2 , τ_1 and τ_3 . Hence the coercive property of \mathcal{L}_{λ} holds because

$$\mathcal{L}_{\lambda}(\boldsymbol{\omega}) \to +\infty \quad \text{as} \quad \|\boldsymbol{\omega}\|_{\mathcal{M}(\Omega)} \to \infty, \quad \boldsymbol{\omega} \in \mathcal{M}(\Omega).$$
 (18)

The boundedness of $\mathcal{M}(\Omega)$ plays an important role in [56, Proposition 38.12]. Similarly, we also introduce this frequently used trick which reduces the minimum problem (15) on the unbounded subset $\mathcal{M}(\Omega)$ of the Banach space $[\mathcal{H}^1(\Omega)]^{d+1}$ to an equivalent minimum problem

$$\min_{\boldsymbol{\omega}\in\mathcal{M}_{\boldsymbol{\omega}_{0},r}(\Omega)}\mathcal{L}_{\boldsymbol{\lambda}}(\boldsymbol{\omega}),\tag{19}$$

where $\mathcal{M}_{\boldsymbol{\omega}_0, r}(\Omega) := \mathcal{M}(\Omega) \cap \overline{U}(\boldsymbol{\omega}_0, r)$ is bounded, and $\overline{U}(\boldsymbol{\omega}_0, r) \stackrel{\text{def}}{=} \left\{ \boldsymbol{\omega} \in [\mathcal{H}^1(\Omega)]^{d+1} | \| \boldsymbol{\omega} - \boldsymbol{\omega}_0 \|_{\mathcal{M}(\Omega)} \le r \right\}.$

Lemma 3.2. For the functional $\mathcal{L}_{\lambda}(\boldsymbol{\omega})$: $\mathcal{M}(\Omega) \subseteq [\mathcal{H}^{1}(\Omega)]^{d+1} \rightarrow [-\infty, \infty]$, the minimum problem (15), i.e. $\min_{\boldsymbol{\omega} \in \mathcal{M}(\Omega)} \mathcal{L}_{\lambda}(\boldsymbol{\omega})$, is equivalent to (19) where $\boldsymbol{\omega}_{0} \in \mathcal{M}(\Omega)$ when (18) holds and r is chosen to be sufficiently large.

Proof. Let $\mathcal{L}_{\lambda}(\boldsymbol{\omega}) \neq +\infty$. By (18) there exists a r > 0 such that $\mathcal{L}_{\lambda}(\boldsymbol{\omega}) > \mathcal{L}_{\lambda}(\boldsymbol{\omega}_{0})$ holds for all $\boldsymbol{\omega}$ with $\|\boldsymbol{\omega} - \boldsymbol{\omega}_{0}\|_{\mathcal{M}(\Omega)} > r$. Refer the readers to [56, Corollary 38.14] for more details.

To proceed, we make the following assumptions.

Assumption 3.3. For any $\mathbf{x} \in \Omega$, $\boldsymbol{\varphi} \in C^{\ell+1}(\Omega)$ ($\ell \geq 0$) and $\boldsymbol{\omega} \in \mathcal{M}(\Omega)$ (especially $\boldsymbol{\omega} \in \mathcal{M}_{\boldsymbol{\omega}_0, r}(\Omega)$), there exists a constant $\mathcal{A}_0 > 0$, and the following assumptions hold:

1) assume that two images $T(\mathbf{x})$ and $R(\mathbf{x})$ satisfy

$$\max\left\{\|T\|_{L^{\infty}(\Omega)}, \|R\|_{L^{\infty}(\Omega)}, \|\nabla T\|_{L^{\infty}(\Omega)}, \|\nabla^{2}T\|_{L^{\infty}(\Omega)}\right\} < \mathcal{A}_{0} < +\infty,$$

$$\tag{20}$$

hence $||T - R||_{L^{\infty}(\Omega)} < 2\mathcal{A}_0$;

2) assume that the positivity constraint function $\phi(f)$ is continuous when f > 0.

Next, let us analyze the properties of the energy functional $\mathcal{L}_{\lambda}(\boldsymbol{\omega})$.

Lemma 3.4 (Lower semi-continuity of $S(\omega)$ and $C(\omega)$). The bi-variant regularization functional $S(\omega) := S(u, f)$ in (19) and the penalty functional $C(\omega) := C(u, f)$ satisfy the lower semicontinuity, that is, let $\omega_j \in \mathcal{M}(\Omega)$ and $\omega_j \stackrel{*}{\underset{L^1(\Omega)}{\longrightarrow}} \omega(j \to +\infty)$; then

$$S(\boldsymbol{\omega}) \leq \lim_{j \to +\infty} S(\boldsymbol{\omega}_j), \quad and \quad C(\boldsymbol{\omega}) \leq \lim_{j \to +\infty} C(\boldsymbol{\omega}_j).$$
 (21)

Proof. Define $S_1(\boldsymbol{\omega}) := S_1(\boldsymbol{u}, f) = \frac{\tau_1}{2} \int_{\Omega} \|\nabla \boldsymbol{u}\|^2 d\boldsymbol{x} + \frac{\tau_3}{2} \int_{\Omega} \|\nabla f\|^2 d\boldsymbol{x}$. Since S_1 is convex, $\operatorname{epi}(S_1) = \{(\boldsymbol{\omega}, t) \in \operatorname{dom}(S_1) \times \mathbb{R} : S_1(\boldsymbol{\omega}) \leq t\}$ is convex. Therefore, we can conclude that $\operatorname{epi}(S_1)$ is weakly sequentially closed, implying that S_1 is weakly sequentially lower semi-continuous (LSC). In addition, due to the continuity of $\phi(f)$ in Assumption 2), $S(\boldsymbol{\omega})$ is also weakly sequentially LSC.

For any $\mathbf{x} \in \Omega$, $\boldsymbol{\varphi} \in C^{\ell+1}(\Omega)$ ($\ell \geq 0$) and $\boldsymbol{\omega} \in \mathcal{M}(\Omega)$ (especially, $\boldsymbol{\omega} \in \mathcal{M}_{\boldsymbol{\omega}_0,r}(\Omega)$), there exists a constant $\mathcal{A}_1 > 0$, one has $\|(\nabla \bar{\boldsymbol{\varphi}}_{\theta})^*\|_{L^{\infty}(\Omega)} < \mathcal{A}_1 < +\infty$ and $c_5 = \|\det(\nabla \bar{\boldsymbol{\varphi}}_{\theta}) - f\|_{L^{\infty}(\Omega)}$ is boundedness, and hence the following inequality holds.

$$|\mathcal{C}(\boldsymbol{\omega}) - \mathcal{C}(\boldsymbol{\omega}_0)| \le \lambda c_5 \left(\int_{\Omega} |\langle (\nabla \bar{\boldsymbol{\varphi}}_{\theta})^*, \nabla (\boldsymbol{u} - \boldsymbol{u}_0) \rangle | d\boldsymbol{x} + \int_{\Omega} |f - f_0| d\boldsymbol{x} \right) \le c_6 \|\boldsymbol{\omega} - \boldsymbol{\omega}_0\|_{\mathcal{M}(\Omega)},$$
(22)

where $\bar{\boldsymbol{\varphi}}_{\theta} = \boldsymbol{\varphi} + \theta \boldsymbol{u} + (1 - \theta)\boldsymbol{u}_0$ for any $\theta \in (0, 1)$, $c_6 = \lambda c_5 \cdot \max(\mathcal{A}_1, 1)$ and $(\nabla \bar{\boldsymbol{\varphi}}_{\theta})^*$ is the adjoint matrix of $\nabla \bar{\boldsymbol{\varphi}}_{\theta} \in \mathbb{R}^{d \times d}$, which can also be seen from Lemma 4.2. Inequality (22) implies that the penalty functional $C(\boldsymbol{\omega}) := C(\boldsymbol{u}, f)$ satisfies the lower semi-continuity.

Lemma 3.5 (Lower semi-continuity of \mathcal{L}_{λ}). Assume that $T(\mathbf{x})$ is differentiable with respect to \mathbf{x} . Then the functional $D(\mathbf{u})$ is lower semi-continuous, and consequently $\mathcal{L}_{\lambda}(\boldsymbol{\omega})$ from (19) is also LSC; that is, for each $\epsilon > 0$ and $\boldsymbol{\omega} = (\mathbf{u}, f) \in \mathcal{M}(\Omega)$ with $D(\mathbf{u}) < \infty$, there exists a $\delta_{\epsilon} > 0$ such that for all $\bar{\boldsymbol{\omega}} = (\bar{\mathbf{u}}, \bar{f}) \in \mathcal{M}(\Omega)$ satisfying $\|\mathbf{u} - \bar{\mathbf{u}}\|_{L^{2}(\Omega)} < \delta_{\epsilon}$, the inequality $D(\mathbf{u}) < D(\bar{\mathbf{u}}) + \epsilon$ holds.

Proof. Since the function $T(\mathbf{x})$ is differentiable, there exists a real number $\theta \in (0, 1)$ such that

$$T(\boldsymbol{\varphi} + \boldsymbol{u}) = T(\boldsymbol{\varphi} + \bar{\boldsymbol{u}}) + \nabla T(\boldsymbol{s}) \cdot \boldsymbol{h},$$

where $s = \varphi + \theta u + (1 - \theta)\bar{u}$ and $h = u - \bar{u}$. Hence we have

$$\mathcal{D}(\boldsymbol{u}) = \mathcal{D}(\bar{\boldsymbol{u}}) + \int_{\Omega} \left((T(\boldsymbol{\varphi} + \bar{\boldsymbol{u}}) - R(\boldsymbol{x}))(\nabla T(\boldsymbol{s}) \cdot \boldsymbol{h}) + \frac{1}{2}\boldsymbol{h}^{T} \left(\nabla T(\boldsymbol{s}) \nabla T(\boldsymbol{s})^{T} \right) \boldsymbol{h} \right) d\boldsymbol{x}$$

From (20), the above equation leads to

$$|\mathcal{D}(\boldsymbol{u}) - \mathcal{D}(\bar{\boldsymbol{u}})| \le c_1 \|\boldsymbol{u} - \bar{\boldsymbol{u}}\|_{L^2(\Omega)} + c_2 \|\boldsymbol{u} - \bar{\boldsymbol{u}}\|_{L^2(\Omega)}^2, c_1 \ge 0, c_2 \ge 0.$$

In this case, we have, if taking $\delta(\epsilon) = \left(-c_1 + \sqrt{c_1^2 + 4\epsilon c_2}\right) / (2c_2)$, $\mathcal{D}(\boldsymbol{u}) < \mathcal{D}(\bar{\boldsymbol{u}}) + \epsilon$. Consequently, combined with Lemma 3.4, that is, the lower semicontinuity of $S(\boldsymbol{\omega})$ and $C(\boldsymbol{\omega})$, the functional $\mathcal{L}_{\lambda}(\boldsymbol{\omega})$ from (19) is LSC. This proves the lemma.

The following Theorem illustrates that a more frequently used condition than Proposition 38.12. in [56] may be necessary to guarantee the existence of minimizers of $\mathcal{L}_{\lambda}(\boldsymbol{\omega})$ over $\mathcal{M}(\Omega)$ in (15).

Theorem 3.6 (Existence). A functional $\mathcal{L}_{\lambda}(\omega) : \mathcal{M}_{\omega_0,r}(\Omega) \subset [\mathcal{H}^1(\Omega)]^{d+1} \to [-\infty, \infty]$ on the convex, closed, and non-empty subset $\mathcal{M}_{\omega_0,r}(\Omega)$ of the real reflexive Banach space $[\mathcal{H}^1(\Omega)]^{d+1}$ satisfies (18), and is weak sequentially lower semi-continuous. Thus, the problem (19) possesses a minimum, in other words, the minimization problem (15) admits a minimum.

Proof. Based on [56, Proposition 38.12(c)], the minimization problem (19) has a minimum due to the lower semicontinuity of \mathcal{L}_{λ} , the closed boundedness and convexity of $\mathcal{M}_{\omega_0,r}(\Omega)$, and the reflexivity of the Banach space $[\mathcal{H}^1(\Omega)]^{d+1}$. From Lemma 3.2, we further show that the minimization problem (15) admits a minimum.

4. Numerical analysis and implementation of the proposed algorithm

In this section, we present a numerical approach to solve the diffeomorphic model (15) by exploiting the optimization-discretization method. We start by using the alternating iteration strategy to solve (15) and deduce the Euler-Lagrange equations of two subproblems. Subsequently, we provide a brief overview of the discretization of the Euler-Lagrange equations and the deformation correction strategy. Finally, we design a diffeomorphic image registration algorithm with a multilevel strategy.

4.1. Optimization

To deal with the stability of the solution scheme, we add a "proximal-point" term to the variable u in (15), leading to the iterative minimization problem defined by

$$\min_{(\boldsymbol{u},f)\in\mathcal{M}(\Omega)} \left\{ \mathcal{L}_{\lambda}^{k}(\boldsymbol{u},f;\boldsymbol{u}^{k}) = \mathcal{D}(\boldsymbol{u}) + \frac{\tau_{1}}{2} \int_{\Omega} \|\nabla\boldsymbol{u}\|^{2} d\boldsymbol{x} + \tau_{2} \int_{\Omega} \phi(f(\boldsymbol{x})) d\boldsymbol{x} + \frac{\tau_{3}}{2} \int_{\Omega} \|\nabla f(\boldsymbol{x})\|^{2} d\boldsymbol{x} + \frac{\lambda^{k}}{2} \int_{\Omega} \left(\det\left(\nabla(\boldsymbol{\varphi}+\boldsymbol{u})\right) - f(\boldsymbol{x})\right)^{2} d\boldsymbol{x} + \frac{1}{2\gamma} \int_{\Omega} \|\boldsymbol{u}-\boldsymbol{u}^{k}\|^{2} d\boldsymbol{x} \right\}.$$
(23)

where the proximal-point term with parameter $\gamma > 0$ is often used to regularize the minimization problem. This regularization can help improve the condition of the problem. However, choosing a larger value for γ can lead to an unstable solution. On the other hand, selecting a smaller value for γ can enhance the stability of the algorithm, but it may also cause the errors $u^{k+1} - u^k$ to approach zero quickly, which can affect the precision of the solution [17, 47].

Next, we split (23) into two subproblems and then employ an alternating iterative strategy to solve them.

• The *u*-subproblem

$$\boldsymbol{u} = \operatorname*{arg\,min}_{\boldsymbol{u}\in\mathcal{V}} \left\{ \mathcal{D}(\boldsymbol{u}) + \frac{\tau_1}{2} \int_{\Omega} \|\nabla\boldsymbol{u}\|^2 d\boldsymbol{x} + \frac{\lambda^k}{2} \int_{\Omega} \left(\det\left(\nabla(\boldsymbol{\varphi} + \boldsymbol{u})\right) - f(\boldsymbol{x}) \right)^2 d\boldsymbol{x} + \frac{1}{2\gamma} \int_{\Omega} \|\boldsymbol{u} - \boldsymbol{u}^k\|^2 d\boldsymbol{x} \right\}.$$
(24)

• The f-subproblem

$$f = \operatorname*{arg\,min}_{f \in \mathcal{W}} \left\{ \tau_2 \int_{\Omega} \phi(f(\mathbf{x})) d\mathbf{x} + \frac{\tau_3}{2} \int_{\Omega} \|\nabla f(\mathbf{x})\|^2 d\mathbf{x} + \frac{\lambda^k}{2} \int_{\Omega} \left(\det\left(\nabla(\boldsymbol{\varphi} + \boldsymbol{u})\right) - f(\mathbf{x})\right)^2 d\mathbf{x} \right\}.$$
(25)

Hence, the k-th update formulas of solving problem (23) are as follows

$$\begin{aligned}
\boldsymbol{u}^{k+1} &= \operatorname*{arg\,min}_{\boldsymbol{u}\in\mathcal{V}} \left\{ \frac{1}{2} \int_{\Omega} \left(T(\boldsymbol{\varphi}^{k} + \boldsymbol{u}) - R \right)^{2} d\boldsymbol{x} + \frac{\tau_{1}}{2} \int_{\Omega} \|\nabla\boldsymbol{u}\|^{2} d\boldsymbol{x} \\
&\quad + \frac{\lambda^{k}}{2} \int_{\Omega} \left(\det\left(\nabla(\boldsymbol{\varphi}^{k} + \boldsymbol{u})\right) - f^{k} \right)^{2} d\boldsymbol{x} + \frac{1}{2\gamma} \int_{\Omega} \|\boldsymbol{u} - \boldsymbol{u}^{k}\|^{2} d\boldsymbol{x} \right\}, \\
f^{k+1} &= \operatorname*{arg\,min}_{f\in\mathcal{W}} \left\{ \tau_{2} \int_{\Omega} \boldsymbol{\phi}(f) d\boldsymbol{x} + \frac{\tau_{3}}{2} \int_{\Omega} \|\nabla f\|^{2} d\boldsymbol{x} + \frac{\lambda^{k}}{2} \int_{\Omega} \left(\det\left(\nabla(\boldsymbol{\varphi}^{k} + \boldsymbol{u}^{k+1})\right) - f \right)^{2} d\boldsymbol{x} \right\}, \\
\lambda^{k+1} &= \rho \lambda^{k}, \quad \boldsymbol{\varphi}^{k+1} = \boldsymbol{\varphi}^{k} + \boldsymbol{u}^{k+1},
\end{aligned}$$
(26)

where $\rho > 1$ is the growth factor of penalty parameter λ .

1

Next, we calculate the Gâteaux derivative of the Jacobian determinant constraint in equation (26). For illustrative purposes, we will consider the 2D case, but the methodology can be straightforwardly extended to the 3D scenario. Before we begin, we present three lemmas as follows.

Lemma 4.1. Let ϵ be a sufficiently small constant and vector $v \in V$ be a suitable perturbation of $u \in V$, assuming that det $(\nabla \varphi) \neq 0$, then one has

$$\lim_{\epsilon \to 0} \frac{\det(\nabla \boldsymbol{\varphi} + \epsilon \nabla \boldsymbol{v}) - \det(\nabla \boldsymbol{\varphi})}{\epsilon} = \det(\nabla \boldsymbol{\varphi}) \operatorname{trace} \left(\nabla \boldsymbol{v} (\nabla \boldsymbol{\varphi})^{-1}\right) = \det(\nabla \boldsymbol{\varphi}) (\nabla \boldsymbol{\varphi})^{-\top} \cdot \nabla \boldsymbol{v},$$

where $A \cdot B$ denotes the matrix inner product $\sum_{i,j=1}^{2} A_{ij} B_{ij}$ between $A \in \mathbb{R}^{2 \times 2}$ and $B \in \mathbb{R}^{2 \times 2}$.

Proof. Firstly, from the properties of the determinant, we easily show

$$\det(\nabla \boldsymbol{\varphi} + \epsilon \nabla \boldsymbol{\nu}) - \det(\nabla \boldsymbol{\varphi}) = \det\left(\nabla \boldsymbol{\varphi} + \epsilon \nabla \boldsymbol{\nu}(\nabla \boldsymbol{\varphi})^{-1} \nabla \boldsymbol{\varphi}\right) - \det(\nabla \boldsymbol{\varphi}) = \left(\det\left(\boldsymbol{I}_d + \epsilon \nabla \boldsymbol{\nu}(\nabla \boldsymbol{\varphi})^{-1}\right) - 1\right) \det(\nabla \boldsymbol{\varphi}).$$

Secondly, assume that $\nabla \boldsymbol{\nu} (\nabla \boldsymbol{\varphi})^{-1} =: \begin{pmatrix} a_{11} & a_{12} \\ a_{21} & a_{22} \end{pmatrix}$, we can deduce

$$\det \left(\boldsymbol{I}_d + \epsilon \nabla \boldsymbol{\nu} (\nabla \boldsymbol{\varphi})^{-1} \right) - 1 = \begin{vmatrix} 1 + \epsilon a_{11} & \epsilon a_{12} \\ \epsilon a_{21} & 1 + \epsilon a_{22} \end{vmatrix} - 1 = \epsilon a_{11} + \epsilon a_{22} + \epsilon^2 a_{11} a_{22} - \epsilon^2 a_{12} a_{21}, \quad (27)$$

then it is easy to check that

$$\lim_{\epsilon \to 0} \frac{\det \left(I_d + \epsilon \nabla \boldsymbol{\nu} \left(\nabla \boldsymbol{\varphi} \right)^{-1} \right) - 1}{\epsilon} = a_{11} + a_{22} = \operatorname{trace}(\nabla \boldsymbol{\nu} (\nabla \boldsymbol{\varphi})^{-1}),$$

hence we obtain

$$\lim_{\epsilon \to 0} \frac{\det(\nabla \boldsymbol{\varphi} + \epsilon \nabla \boldsymbol{\nu}) - \det(\nabla \boldsymbol{\varphi})}{\epsilon} = \det(\nabla \boldsymbol{\varphi}) \operatorname{trace} \left(\nabla \boldsymbol{\nu} (\nabla \boldsymbol{\varphi})^{-1} \right).$$
(28)

Finally, assuming that
$$\nabla \boldsymbol{v} := \begin{pmatrix} t_{11} & t_{12} \\ t_{21} & t_{22} \end{pmatrix}$$
 and $(\nabla \boldsymbol{\varphi})^{-1} := \begin{pmatrix} b_{11} & b_{12} \\ b_{21} & b_{22} \end{pmatrix}$, we have

trace
$$\left(\nabla \boldsymbol{\nu} (\nabla \boldsymbol{\varphi})^{-1}\right) = t_{11}b_{11} + t_{12}b_{21} + t_{21}b_{12} + t_{22}b_{22}$$

and

$$(\nabla \boldsymbol{\varphi})^{-\top} \cdot \nabla \boldsymbol{\nu} = \begin{pmatrix} b_{11} & b_{21} \\ b_{12} & b_{22} \end{pmatrix} \cdot \begin{pmatrix} t_{11} & t_{12} \\ t_{21} & t_{22} \end{pmatrix} = t_{11}b_{11} + t_{12}b_{21} + t_{21}b_{12} + t_{22}b_{22}.$$

Therefore, we can deduce that

$$\operatorname{trace}\left(\nabla \boldsymbol{\nu}(\nabla \boldsymbol{\varphi})^{-1}\right) = (\nabla \boldsymbol{\varphi})^{-\mathsf{T}} \cdot \nabla \boldsymbol{\nu},\tag{29}$$

which shows the assertion.

Lemma 4.2. Let $v \in V$ be an arbitrary perturbation of u. Thus, the Gâteaux derivative of $C(u) := \int_{\Omega} (\det(\nabla(\varphi + u)) - f)^2 dx$ is given by

$$\frac{\partial \mathcal{C}(\boldsymbol{u})}{\partial \boldsymbol{u}}\boldsymbol{v} = \int_{\Omega} \langle -2\nabla \cdot \mathcal{U}(\boldsymbol{u})(\boldsymbol{x}), \boldsymbol{v} \rangle \, d\boldsymbol{x},$$

where $\mathcal{U}(\boldsymbol{u})(\boldsymbol{x}) := \det(\nabla(\boldsymbol{\varphi} + \boldsymbol{u}))(\nabla(\boldsymbol{\varphi} + \boldsymbol{u}))^{-\top}(\det(\nabla(\boldsymbol{\varphi} + \boldsymbol{u})) - f).$

Proof. For any $u, v \in \mathcal{V}$, let us define outer normal vector n on boundary $\partial \Omega$ and any small enough constant ϵ , from (28) and (29) in Theorem 4.1 one has

$$\int_{\partial\Omega} \left\langle \frac{\partial \mathcal{U}(\boldsymbol{u})(\boldsymbol{x})}{\partial \boldsymbol{n}}, \boldsymbol{v} \right\rangle d\boldsymbol{s} = 0,$$

and

$$\begin{split} \frac{\partial \mathcal{C}(\boldsymbol{u})}{\partial \boldsymbol{u}} \boldsymbol{v} &= \lim_{\epsilon \to 0} \frac{\mathcal{C}[\boldsymbol{u} + \epsilon \boldsymbol{v}] - \mathcal{C}(\boldsymbol{u})}{\epsilon} \\ &= \lim_{\epsilon \to 0} \int_{\Omega} \frac{\left[\det(\nabla(\boldsymbol{\varphi} + \boldsymbol{u}) + \epsilon \nabla \boldsymbol{v}) - \det(\nabla(\boldsymbol{\varphi} + \boldsymbol{u}))\right]}{\epsilon} \\ &\cdot \left[\det(\nabla(\boldsymbol{\varphi} + \boldsymbol{u}) + \epsilon \nabla \boldsymbol{v}) + \det(\nabla(\boldsymbol{\varphi} + \boldsymbol{u})) - 2f\right] d\boldsymbol{x} \\ &= \underbrace{\frac{(28)}{2}}{\int_{\Omega} \det(\nabla(\boldsymbol{\varphi} + \boldsymbol{u})) \cdot trace(\nabla \boldsymbol{v}(\nabla(\boldsymbol{\varphi} + \boldsymbol{u}))^{-1})\left[2\det(\nabla(\boldsymbol{\varphi} + \boldsymbol{u})) - 2f\right] d\boldsymbol{x}} \\ &= \underbrace{\frac{(29)}{2}}{\int_{\Omega} 2\left\langle \det(\nabla(\boldsymbol{\varphi} + \boldsymbol{u}))(\nabla(\boldsymbol{\varphi} + \boldsymbol{u}))^{-\top}(\det(\nabla(\boldsymbol{\varphi} + \boldsymbol{u})) - f), \nabla \boldsymbol{v} \right\rangle d\boldsymbol{x}} \\ &= \int_{\Omega} 2\left\langle \mathcal{U}(\boldsymbol{u})(\boldsymbol{x}), \nabla \boldsymbol{v} \right\rangle d\boldsymbol{x} - \int_{\partial \Omega} 2\left\langle \frac{\partial \mathcal{U}(\boldsymbol{u})(\boldsymbol{x})}{\partial \boldsymbol{n}}, \boldsymbol{v} \right\rangle d\boldsymbol{s} \end{split}$$

$$= \int_{\Omega} \langle -2\nabla \cdot \mathcal{U}(\boldsymbol{u})(\boldsymbol{x}), \boldsymbol{v} \rangle \, d\boldsymbol{x},$$

which proves the assertion.

Lemma 4.3. Let $u \in \mathcal{V}$ be a suitable perturbation of φ , then one has

$$\nabla \cdot \left[\det(\nabla(\varphi + u))(\nabla(\varphi + u))^{-\top} \left(\det(\nabla(\varphi + u)) - f \right) \right]$$

= $\det(\nabla(\varphi + u))(\nabla(\varphi + u))^{-\top} \nabla \left(\det(\nabla(\varphi + u)) - f \right).$

Proof. Since we have the inclusion from the property of the determinant

$$\det(\nabla(\varphi + u))(\nabla(\varphi + u))^{-\top} = (\nabla(\varphi + u))^{*\top} := \begin{pmatrix} (\varphi^2 + u^2)_y & -(\varphi^2 + u^2)_x \\ -(\varphi^1 + u^1)_y & (\varphi^1 + u^1)_x \end{pmatrix},$$
(30)

so it is easy to obtain

$$\nabla \cdot \left[\det(\nabla(\boldsymbol{\varphi} + \boldsymbol{u}))(\nabla(\boldsymbol{\varphi} + \boldsymbol{u}))^{-\mathsf{T}} \right] = \boldsymbol{0}.$$
(31)

In particular, the formula (31) also holds for the 3D case. Finally, we simplify

$$\nabla \cdot \left[\det(\nabla(\varphi + u))(\nabla(\varphi + u))^{-\top} \left(\det(\nabla(\varphi + u)) - f \right) \right]$$

= $\left(\det(\nabla(\varphi + u)) - f \right) \nabla \cdot \left[\det(\nabla(\varphi + u))(\nabla(\varphi + u))^{-\top} \right]$
+ $\det(\nabla(\varphi + u))(\nabla(\varphi + u))^{-\top} \nabla \left(\det(\nabla(\varphi + u)) - f \right)$
= $\det(\nabla(\varphi + u))(\nabla(\varphi + u))^{-\top} \nabla \left(\det(\nabla(\varphi + u)) - f \right),$

which proves the assertion.

To obtain the optimal solution of the u-subproblem, we consider its Euler-Lagrange equation, which is equivalent to solving

$$\left(T(\boldsymbol{\varphi}^{k} + \boldsymbol{u}) - R \right) \nabla T - \tau_{1} \Delta \boldsymbol{u} + \frac{1}{\gamma} (\boldsymbol{u} - \boldsymbol{u}^{k}) - \lambda^{k} \det \left(\nabla(\boldsymbol{\varphi}^{k} + \boldsymbol{u}) \right) \left(\nabla(\boldsymbol{\varphi}^{k} + \boldsymbol{u}) \right)^{-\top} \nabla \left[\det \left(\nabla(\boldsymbol{\varphi}^{k} + \boldsymbol{u}) \right) - f^{k} \right] = \boldsymbol{0}.$$

$$(32)$$

The above nonlinear systems (32) with the boundary condition u = 0 can be rewritten as

$$\begin{cases} -\tau_1 \Delta \boldsymbol{u} + \frac{1}{\gamma} \boldsymbol{u} = \boldsymbol{r}(\boldsymbol{u}), & \text{in } \Omega, \\ \boldsymbol{u} = \boldsymbol{0}, & \text{on } \partial \Omega, \end{cases}$$
(33)

where $\mathbf{r}(\mathbf{u}) = -(T(\boldsymbol{\varphi}^k + \mathbf{u}) - R)\nabla T + \lambda^k \det (\nabla(\boldsymbol{\varphi}^k + \mathbf{u}))(\nabla(\boldsymbol{\varphi}^k + \mathbf{u}))^{-\top}\nabla [\det (\nabla(\boldsymbol{\varphi}^k + \mathbf{u})) - f^k] + \frac{1}{\gamma}\mathbf{u}^k$. The nonlinear partial differential equations (33) are difficult to be directly solved, here a simple linearization technique is used, leading to the systems as follows

$$\begin{cases} -\tau_1 \Delta \boldsymbol{u} + \frac{1}{\gamma} \boldsymbol{u} = \boldsymbol{r}(\boldsymbol{u}^k), & \text{in } \Omega, \\ \boldsymbol{u} = \boldsymbol{0}, & \text{on } \partial \Omega. \end{cases}$$
(34)

Once the solution u^{k+1} of (34) is obtained, we minimize the *f*-subproblem by fixing u^{k+1} . In other words, we look for $f^{k+1}(x)$ by solving the Euler-Lagrange equation

$$\tau_2 d\phi(f) - \tau_3 \Delta f - \lambda \left(\det \left(\nabla (\boldsymbol{\varphi}^k + \boldsymbol{u}^{k+1}) \right) - f \right) = 0, \tag{35}$$

where $d\phi(f) := d\phi_1(f) = 1 - 1/f^2$ and $d\phi(f) := d\phi_2(f) = \log(f) + 1 - 1/f$ for the functions $\phi_1(f)$ and $\phi_2(f)$, respectively. Combined with the boundary condition $f(\mathbf{x}) = 1$ on $\partial\Omega$, the optimal solution of the *f*-subproblem can be seen as the solution of the system defined by

$$\begin{cases} -\tau_3 \Delta f + \lambda f = \lambda \det \left(\nabla (\boldsymbol{\varphi}^k + \boldsymbol{u}^{k+1}) \right) - \tau_2 d \phi(f^k), & \text{in } \Omega, \\ f = 1, & \text{on } \partial \Omega. \end{cases}$$
(36)

Remark 4.4. As described above, our model can theoretically guarantee that $f(\mathbf{x})$ is always greater than zero. However, due to the selection of multiple modeling parameters and the lack of proper handling of the nonlinear part of (36), $f(\mathbf{x})$ may not always be greater than zero everywhere. To prevent grid folding, we use the deformation correction technique in our numerical implementation (see Section 4.2.2 for more details).

Remark 4.5. We observe that it is not necessary to add a "proximal point" term in the $f(\mathbf{x})$ subproblem in (25), as the Euler-Lagrange equation (36) already contains the zero-order derivative term of $f(\mathbf{x})$, and λ gradually increases.

4.2. Discretization

In this subsection, we will provide a brief overview of the discretization of systems (34) and (36), as well as the deformation correction strategy. Without loss of generality, we will focus on the 2D case, although this technique can be extended to 3D. A uniform Cartesian grid of $m \times n$ is created in the image domain $\Omega := [0, 1]^2$. Each pixel is a box with lengths $h_x = 1/m$ and $h_y = 1/n$, which are associated with cell-centered grid points. The discrete image domain is denoted by $\Omega_h = \{(x_i, y_j) \mid x_i = (i - 1/2)h_x, y_j = (j - 1/2)h_y, i = 1, ..., m, j = 1, ..., n\}$, and (i, j) is the coordinate index (x_i, y_j) .

Typically, the finite difference scheme is used to approximate the first- and second-order derivatives in image processing. We denote the discrete schemes applied to $v \in \mathbb{R}$ and $u = (u^1, u^2)^T \in \mathbb{R}^2$ at the grid point (i, j) by

$$(\nabla v)_{i,j} = (\delta_x v_{i,j}, \delta_y v_{i,j})^{\mathsf{T}}, \quad (\nabla \cdot \boldsymbol{u})_{i,j} = \delta_x u_{i,j}^1 + \delta_y u_{i,j}^2,$$
$$(\Delta u^{\ell})_{i,j} = \delta_{xx} u_{i,j}^{\ell} + \delta_{yy} u_{i,j}^{\ell}, \quad (\Delta \boldsymbol{u})_{i,j} = \left((\Delta u^1)_{i,j}, (\Delta u^2)_{i,j} \right)^{\mathsf{T}},$$

where $\ell = 1$ or 2, and

$$\begin{split} \delta_x v_{i,j} &= (v_{i+1,j} - v_{i-1,j})/(2h_x), \qquad \delta_y v_{i,j} &= (v_{i,j+1} - v_{i,j-1})/(2h_y), \\ \delta_{xx} u_{i,j}^\ell &= (u_{i-1,j}^\ell - 2u_{i,j}^\ell + u_{i+1,j}^\ell)/h_x^2, \quad \delta_{yy} u_{i,j}^\ell &= (u_{i,j-1}^\ell - 2u_{i,j}^\ell + u_{i,j+1}^\ell)/h_y^2 \end{split}$$

4.2.1. The discretizations of two subproblems

To proceed, let us define $C = \det (\nabla(\varphi + u)) - f$. Based on the above definitions, the finite difference approximation $C_{i,j}^k$ of *C* at the grid point (i, j) can be denoted as

$$C_{i,j}^{k} := \left[\det \left(\nabla(\boldsymbol{\varphi}^{k} + \boldsymbol{u}^{k}) \right) - f^{k} \right] \Big|_{i,j} = \left| \begin{array}{c} \delta_{x}(\varphi_{i,j}^{1,k} + u_{i,j}^{1,k}) & \delta_{y}(\varphi_{i,j}^{1,k} + u_{i,j}^{1,k}) \\ \delta_{x}(\varphi_{i,j}^{2,k} + u_{i,j}^{2,k}) & \delta_{y}(\varphi_{i,j}^{2,k} + u_{i,j}^{2,k}) \end{array} \right| - f_{i,j}^{k}$$
$$= (\delta_{x}\varphi_{i,j}^{1,k} + \delta_{x}u_{i,j}^{1,k}) (\delta_{y}\varphi_{i,j}^{2,k} + \delta_{y}u_{i,j}^{2,k}) - (\delta_{y}\varphi_{i,j}^{1,k} + \delta_{y}u_{i,j}^{1,k}) (\delta_{x}\varphi_{i,j}^{2,k} + \delta_{x}u_{i,j}^{2,k}) - f_{i,j}^{k}.$$

See also Section 4.2.2 for more details. From Equation (30), it is easy to obtain

$$\det \left(\nabla(\boldsymbol{\varphi} + \boldsymbol{u})\right) \left(\nabla(\boldsymbol{\varphi} + \boldsymbol{u})\right)^{-\top} \nabla C$$

$$= \begin{pmatrix} \delta_y(\varphi^2 + u^2) & -\delta_x(\varphi^2 + u^2) \\ -\delta_y(\varphi^1 + u^1) & \delta_x(\varphi^1 + u^1) \end{pmatrix} (\delta_x C, \delta_y C)^{\top}$$

$$= \left(\delta_x C \cdot \delta_y(\varphi^2 + u^2) - \delta_y C \cdot \delta_x(\varphi^2 + u^2), -\delta_x C \cdot \delta_y(\varphi^1 + u^1) + \delta_y C \cdot \delta_x(\varphi^1 + u^1)\right)^{\top},$$

hence the finite difference approximation of the u-subproblem (34) is given by

$$\begin{aligned} -\tau_{1}(\delta_{xx} + \delta_{yy} + \frac{1}{\tau_{1}\gamma})u_{i,j}^{1,k+1} &= -(T^{k} - R)_{i,j}\delta_{x}T_{i,j}^{k} + \frac{1}{\gamma}u_{i,j}^{1,k} \\ &+ \lambda^{k} \big[(\delta_{y}\varphi_{i,j}^{2,k} + \delta_{y}u_{i,j}^{2,k})\delta_{x}C_{i,j}^{k} - (\delta_{x}\varphi_{i,j}^{2,k} + \delta_{x}u_{i,j}^{2,k})\delta_{y}C_{i,j}^{k} \big], \\ -\tau_{1}(\delta_{xx} + \delta_{yy} + \frac{1}{\tau_{1}\gamma})u_{i,j}^{2,k+1} &= -(T^{k} - R)_{i,j}\delta_{y}T_{i,j}^{k} + \frac{1}{\gamma}u_{i,j}^{2,k} \\ &- \lambda^{k} \big[(\delta_{y}\varphi_{i,j}^{1,k} + \delta_{y}u_{i,j}^{1,k})\delta_{x}C_{i,j}^{k} - (\delta_{x}\varphi_{i,j}^{1,k} + \delta_{x}u_{i,j}^{1,k})\delta_{y}C_{i,j}^{k} \big], \end{aligned}$$
(37)

where $T^k := T(\varphi^k + u^k)$ and the finite difference approximation of the *f*-subproblem (36) is given by

$$-\tau_{3}(\delta_{xx} + \delta_{yy})f_{i,j}^{k+1} + \lambda^{k}f_{i,j}^{k+1} = \lambda^{k} \left(\delta_{x}\varphi_{i,j}^{1,k+1} + \delta_{x}u_{i,j}^{1,k+1}\right)\left(\delta_{y}\varphi_{i,j}^{2,k+1} + \delta_{y}u_{i,j}^{2,k+1}\right) - \lambda^{k}\left(\delta_{y}\varphi_{i,j}^{1,k+1} + \delta_{y}u_{i,j}^{1,k+1}\right)\left(\delta_{x}\varphi_{i,j}^{2,k+1} + \delta_{x}u_{i,j}^{2,k+1}\right) - \tau_{2}d\phi(f_{i,j}^{k}),$$
(38)

where $d\phi(f_{i,j}^k) := d\phi_1(f_{i,j}^k) = 1 - \frac{1}{(f_{i,j}^k)^2}$ or $d\phi(f_{i,j}^k) := d\phi_2(f_{i,j}^k) = \log(f_{i,j}^k) + 1 - \frac{1}{f_{i,j}^k}$.

4.2.2. Discretizing the Jacobian determinant

Similar to our previous work [61], the Jacobian determinant $\det(\nabla \boldsymbol{\varphi})|_o$ of the deformation $o := \varphi_{i,j}$ at the cell center (i, j) (see Figure 1) is given by

$$\begin{split} \det(\nabla \boldsymbol{\varphi})|_{o} &= \left| \begin{array}{c} \delta_{x} \varphi_{i,j}^{1} & \delta_{y} \varphi_{i,j}^{1} \\ \delta_{x} \varphi_{i,j}^{2} & \delta_{y} \varphi_{i,j}^{2} \end{array} \right| = \frac{1}{4h_{x}h_{y}} \left| \begin{array}{c} \varphi_{i+1,j}^{1} - \varphi_{i-1,j}^{1} & \varphi_{i,j+1}^{1} - \varphi_{i,j-1}^{1} \\ \varphi_{i+1,j}^{2} - \varphi_{i-1,j}^{2} & \varphi_{i,j+1}^{2} - \varphi_{i,j-1}^{2} \end{array} \right| \\ &= \frac{1}{4h_{x}h_{y}} \left(\left| \begin{array}{c} \varphi_{i+1,j}^{1} - \varphi_{i,j}^{1} & \varphi_{i,j+1}^{1} - \varphi_{i,j}^{1} \\ \varphi_{i+1,j}^{2} - \varphi_{i,j}^{2} & \varphi_{i,j+1}^{2} - \varphi_{i,j}^{2} \end{array} \right| + \left| \begin{array}{c} \varphi_{i,j+1}^{1} - \varphi_{i,j}^{1} & \varphi_{i-1,j}^{1} - \varphi_{i,j}^{1} \\ \varphi_{i,j+1}^{2} - \varphi_{i,j}^{2} & \varphi_{i-1,j}^{2} - \varphi_{i,j}^{2} \end{array} \right| \\ &+ \left| \begin{array}{c} \varphi_{i-1,j}^{1} - \varphi_{i,j}^{1} & \varphi_{i,j+1}^{1} - \varphi_{i,j}^{1} \\ \varphi_{i-1,j}^{2} - \varphi_{i,j}^{2} & \varphi_{i,j+1}^{2} - \varphi_{i,j}^{2} \end{array} \right| + \left| \begin{array}{c} \varphi_{i,j-1}^{1} - \varphi_{i,j}^{1} & \varphi_{i+1,j}^{1} - \varphi_{i,j}^{1} \\ \varphi_{i,j-1}^{2} - \varphi_{i,j}^{2} & \varphi_{i+1,j}^{2} - \varphi_{i,j}^{2} \end{array} \right| \\ &= \frac{1}{2} \left(R_{\Delta obd}^{i,j} + R_{\Delta oaa}^{i,j} + R_{\Delta oac}^{i,j} + R_{\Delta oac}^{i,j} \right), \end{split}$$

where $R_{\Delta obd}^{i,j}$ is an area ratio of the triangle signed area

$$\frac{1}{2} \begin{vmatrix} \varphi_{i+1,j}^{1} - \varphi_{i,j}^{1} & \varphi_{i,j+1}^{1} - \varphi_{i,j}^{1} \\ \varphi_{i+1,j}^{2} - \varphi_{i,j}^{2} & \varphi_{i,j+1}^{2} - \varphi_{i,j}^{2} \end{vmatrix}$$

to the area element $h_x h_y$.

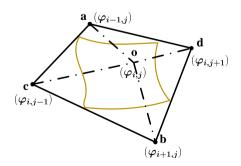
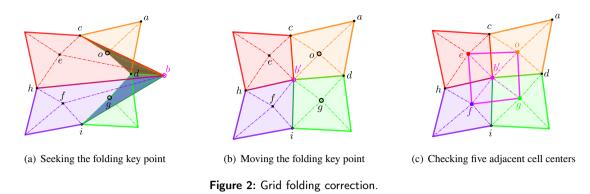


Figure 1: Finite difference computation involved the Jacobian determinant $det(\nabla \varphi)|_o$ of the deformation $o := \varphi_{i,j}$ at the cell center (i, j) for d = 2.



Definition 4.6. The folding degree Deg(p) is the number of edges that contain the point p in a triangle with a negative area ratio, e.g., the point b is a folding key point due to Deg(b) = 5, Deg(g) = Deg(o) = 3 in Figure 2(a).

If one of the ratios $R_{\Delta}^{i,j}$ is negative while the others are positive, the Jacobian determinant det $(\nabla \varphi)_o$ may still be positive, even though a twist has occurred. To detect such twists, we introduce a signed area minimum ratio indicator $R_{i,j}$ that is defined by

$$R_{i,j} = \min\left\{R_{\Delta obd}^{i,j}, R_{\Delta oda}^{i,j}, R_{\Delta oac}^{i,j}, R_{\Delta ocb}^{i,j}\right\}.$$
(39)

If $R_{i,j}$ is negative, we will use a deformation correction strategy to correct triangles with negative area ratios. This involves collecting the grid folding points, such as points g, o and b in Figure 2(a), selecting a folding key point with a large folding degree and then moving it to a new location to ensure that the grid unfolding indicators of the five adjacent center points (e, f, g, o and b', respectively), are all positive, *see* Figure 2(b) and Figure 2(c). The corresponding grid correction strategy is described in Algorithm 1. This approach can be extended to 3D, as discussed in [61].

Algorithm 1 Deformation correction Input: φ ; 1 Initialization: $\epsilon = 10^{-2}$; 2 Compute $R_{i,i}$ by using (39); 3 Find $S := \{(i, j) | R_{i, j} < \epsilon\}$ and the folding points set P that cause overlaps. $P := \left\{ P_{i,i} \in \{(i,j), (i-1,j), (i,j-1), (i+1,j), (i,j+1) \mid (i,j) \in S \} \right\};$ 4 if $P = \emptyset$ then Exit this algorithm; 5 6 else foreach $(i, j) \in P$ do 7 Optimize $\varphi_{i,j}$ such that min{ $R_{i,j}, R_{i-1,j}, R_{i,j-1}, R_{i+1,j}, R_{i,j+1}$ } $\geq \epsilon$; 8 9 end 10 end 11 $R_{min} = \min\{R_{i,j}\};$ **Output:** $\boldsymbol{\varphi}, R_{min}$.

4.3. Numerical algorithms

Finding the global minimum of the displacement field u-subproblem in the optimization problem (14) is generally challenging and computationally difficult due to the nonconvex nature of the problem. To overcome this, we propose an algorithm that addresses the diffeomorphic registration model by incorporating the Jacobian constraint of deformation. In this algorithm, we optimize variants u and f(x) by combining the penalty method with the deformation correction technique for diffeomorphic image registration. The steps to solve the diffeomorphic registration model with the Jacobian determinant constraint are summarized in Algorithm 2.

Algorithm 2 Diffeomorphic image registration based on penalty method (DIRPM)

Input: $R, T, \varphi^1, f^1, \tau_1, \tau_2, \tau_3, \lambda^1, \gamma, \rho, MaxIter;$ 1 Initialization: $u^1 = 0$, $\epsilon_{\mathcal{L}} = 10^{-4}$, $\epsilon_{\varphi} = 10^{-3}$; 2 for $k = 1, \dots, MaxIter$ do Determine displacement field u^{k+1} by solving the equation (34); 3 Update deformation field $\boldsymbol{\varphi}^{k+1} = \boldsymbol{\varphi}^k + \boldsymbol{u}^{k+1}$: 4 Correct φ^{k+1} and obtain grid unfolding indicator R_{min}^{k+1} by Algorithm 1; 5 Determine f^{k+1} by solving equation (36); 6 Update the penalty factor $\lambda^{k+1} = \rho \lambda^k$: 7 $\mathbf{if} \frac{\|\mathcal{L}_{\lambda}^{k}(\boldsymbol{u}^{k+1}, \boldsymbol{f}^{k+1}; \boldsymbol{u}^{k}) - \mathcal{L}_{\lambda}^{k-1}(\boldsymbol{u}^{k}, \boldsymbol{f}^{k}; \boldsymbol{u}^{k-1})\|}{\|\mathcal{L}_{\lambda}^{1}(\boldsymbol{u}^{1}, \boldsymbol{f}^{1}; \boldsymbol{u}^{1})\|} \leq \epsilon_{\mathcal{L}} \text{ or } \frac{\|\boldsymbol{\varphi}^{k+1} - \boldsymbol{\varphi}^{k}\|}{\|\boldsymbol{\varphi}^{1}\|} \leq \epsilon_{\varphi} \text{ then break};$ 8 9 end 10 $T^{new} = T(\boldsymbol{\varphi}^{k+1})$: 11 $\boldsymbol{\varphi}^{new} = \boldsymbol{\varphi}^{k+1}$: 12 $f^{new} = f^{k+1}$; **Output:** $T^{new}, \varphi^{new}, f^{new}$

Algorithm 3 Multilevel Registration

Input: $R, T, L, \tau_1, \tau_2, \tau_3, \lambda, \gamma, \rho, MaxIter;$ 1 Initialization: $R_1 = R, T_1 = T, \varphi_L = x, f_L = 1;$ 2 for $\ell = 2, \ldots, L$ do Compute the *reference* and *template* images for the ℓ -level coarse grid: 3 $R_{\ell} = I_{h}^{H} R_{\ell-1}, T_{\ell} = I_{h}^{H} T_{\ell-1};$ 4 end 5 for $\ell = L, \ldots, 1$ do Call the diffeomorphic image registration Algorithm 2 based on penalty method: 6 $[T_{\ell}^{new}, \boldsymbol{\varphi}_{\ell}^{new}, f_{\ell}^{new}] = \text{DIRPM}(R_{\ell}, T_{\ell}, \boldsymbol{\varphi}_{\ell}, f_{\ell}, \tau_1, \tau_2, \tau_3, \lambda, \gamma, \rho, MaxIter);$ 7 if $\ell > 1$ then Interpolation (or prolongation): $\varphi_{\ell-1} = I_H^h \varphi_{\ell}^{new}$, $f_{\ell-1} = I_H^h f_{\ell}^{new}$; 8 9 end **Output:** $T_1^{new}, \varphi_1^{new}$.

Furthermore, we have extended our method to incorporate multilevel registration for liver CT scans, which involves aligning two volumes. This approach, known as multilevel image-to-image registration, aims to reduce computational cost and prevent the algorithm from being trapped in a suboptimal solution. The original registration problem is divided into smaller and faster-to-solve subproblems at different levels. This strategy involves utilizing

a coarser level of discretization to obtain an initial approximation for the subsequent finer level. The steps of the multilevel scheme are summarized in Algorithm 3.

5. Numerical experiments

WWe will assess the effectiveness of the proposed approach and other commonly used methods for 2D and 3D images through qualitative and quantitative evaluations. Qualitative evaluations will involve visualizations of registration results, such as registered images, errors between the registered image $T(\bar{\varphi}(x))$ and R(x), deformation grids, displacement fields, and hotmaps of the Jacobian determinant of the deformation fields. Quantitative evaluations will be conducted using standard metrics, which will include the use of

i.) the grid unfolding indicator R_{\min} and the grid folding ratio (GFR) which are defined by

$$R_{\min} = \min_{i,j} R_{i,j}$$
, and $GFR = \frac{\sharp(\mathcal{G})}{\sharp(\Omega_h)}$

ii.) the Jacobian determinant measures, which are defined by

$$\det(\nabla \bar{\boldsymbol{\varphi}})|_{i,j}, \qquad \overline{\det}(J(\bar{\boldsymbol{\varphi}})) = \frac{1}{mn} \sum_{i,j} \det(\nabla \bar{\boldsymbol{\varphi}})|_{i,j},$$
$$\det_{\min}(J(\bar{\boldsymbol{\varphi}})) = \min_{i,j} \det(\nabla \bar{\boldsymbol{\varphi}})|_{i,j}, \qquad \det_{\max}(J(\bar{\boldsymbol{\varphi}})) = \max_{i,j} \det(\nabla \bar{\boldsymbol{\varphi}})|_{i,j}.$$

iii.) the relative sum of squared differences (Re_SSD), which is defined by

Re_SSD(T, R, T(
$$\bar{\varphi}$$
)) = $\frac{\sum_{i,j} (T(\bar{\varphi}_{i,j}) - R_{i,j})^2}{\sum_{i,j} (T_{i,j} - R_{i,j})^2}$.

iv.) the *ssim* and *psnr* metrics, which are widely used to describe the degree of structure distortion and pixel blurring, respectively.

Our aim is to compare our method to some of the most commonly used approaches. The code for these approaches is as follows: (a) Diffusion and curvature models¹ [20, 21, 43]; (b) Hyper-elastic model² [6]; (c) LDDMM³ [42]; (d) Diffeomorphic Log Demons image registration⁴ [41]. We intend to demonstrate the effectiveness of our method by comparing it with these popular approaches.

¹https://github.com/C4IR/FAIR.m

²http://www.siam.org/books/fa06/

³https://github.com/C4IR/FAIR.m/tree/master/add-ons/LagLDDMM

 $^{{}^{4} \}verb+https://www.mathworks.com/matlabcentral/fileexchange/39194-diffeomorphic-log-demons-image-registration$

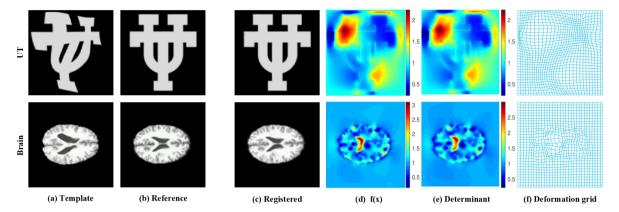


Figure 3: Registration of 2D images with penalty function ϕ_1 : (a) template images; (b) reference images; (c) registered results; (d) the hotmap of $f(\mathbf{x})$; (e) the hotmap of the Jacobian determinant; (f) the deformation grids. Parameters of the two sets of images. UT (ϕ_1) : $\tau_1 = 1.20$, $\tau_2 = 1e - 3$, $\tau_3 = 5e - 2$, $\lambda = 1.2$, $\rho = 1.2$, $\gamma = 120$; UT (ϕ_2) : $\tau_1 = 1.40$, $\tau_2 = 1e - 3$, $\tau_3 = 5e - 2$, $\lambda = 1.2$, $\rho = 1.2$, $\gamma = 120$; UT (ϕ_2) : $\tau_1 = 1.40$, $\tau_2 = 1e - 3$, $\tau_3 = 5e - 2$, $\lambda = 1.2$, $\rho = 1.2$, $\rho = 1.2$, $\rho = 1.2$, $\rho = 1.2$, $\gamma = 100$; Brain (ϕ_1) : $\tau_1 = 0.32$, $\tau_2 = 1e - 3$, $\tau_3 = 1e - 2$, $\lambda = 0.6$, $\rho = 1.1$, $\gamma = 100$; Brain (ϕ_2) : $\tau_1 = 0.32$, $\tau_2 = 1e - 3$, $\tau_3 = 1e - 2$, $\lambda = 0.6$, $\rho = 1.1$, $\gamma = 100$.

Table 1

Quantitative comparisons between registration results of both different penalty functions $\phi(\cdot)$. The best value is highlighted by the **bold**.

Examples	$\phi(\cdot)$	R _{min}	$\overline{\det}(J(\bar{\pmb{\varphi}}))$	$\det_{\min}(J(\bar{\pmb{\varphi}}))$	$\det_{\max}(J(\bar{\pmb{\varphi}}))$	ssim	Re_SSD	psnr
	ϕ_1	+	1.000	0.23	2.23	0.9961	0.080%	35.49
UT	ϕ_2	+	1.000	0.09	2.10	0.9953	0.083%	35.34
	ϕ_3	+	1.000	0.31	2.05	0.9961	0.084%	35.29
	ϕ_1	+	1.000	0.22	3.00	0.9868	2.67%	26.89
Brain	ϕ_2	+	1.000	0.30	2.78	0.9866	2.72%	26.81
	ϕ_3	+	1.000	0.26	2.80	0.9866	2.76%	26.76

5.1. Comparisons of different penalty functions

In this section, we examine how the proposed registration model (11) is affected by different control functions ϕ_1 , ϕ_2 and ϕ_3 . The control function ϕ_3 is defined in (7) and possesses the property stated in (12), which implies that $\phi(z) = \phi(1/z)$. This property allows flexible shrinkage and enlargement of deformations. To illustrate the differences between these control functions, we conducted experiments using ϕ_3 . In image registration problems involving large local deformations, enforcing a uniform Jacobian determinant constraint may not lead to an optimal transformation between the template and the reference. Fixing the value of det $(\nabla \bar{\phi}) = 1$ at each pixel results in a deformation field $\bar{\phi}(\mathbf{x})$ that is point-wise volume-preserving but may not accurately match the local features of the reference and template images. Alternatively, by relaxing the constraint to det $(\nabla \bar{\phi}) = f(\mathbf{x})$, where $f(\mathbf{x})$ depends on the values of the function over the entire image range Ω , the transformation $\bar{\phi}$ becomes non-locally

volume-preserving. Therefore, the selection of an appropriate control function ϕ is crucial. It serves as a penalty measure to ensure that $f(\mathbf{x})$ is positive and significantly influences the quality of transformation grids and the performance of image registration.

In this experiment, images with a resolution of 128×128 from UT and Brain were utilized. To ensure a fair comparison, the parameter configurations were adjusted to optimize the registration results for different penalty functions $\phi(\cdot)$. The results of the three penalty functions can be seen in Table 1. All three penalty functions produced diffeomorphic solutions with $R_{min} > 0$ and exhibited minimal volume changes. However, there were noticeable differences in various quantitative indicators among models employing different control functions. The penalty function ϕ_1 yielded superior values for Re_SSD, *ssim*, and *psnr*. As a result, the model based on the penalty function ϕ_1 was selected as the default version for all subsequent experiments.

The visualizations of the registered results obtained by the proposed model with penalty function ϕ_1 , including the template and reference images, the transformed template images, the hotmaps of the relaxation function $f(\mathbf{x})$ and the Jacobian determinant det $(\nabla \bar{\boldsymbol{\varphi}})$, and the transformed grids, are evaluated in fig. 3. It can be observed that the proposed scheme with the penalty term ϕ_1 produces a transformed template that is visually indistinguishable from the reference image. The hotmap distributions for the Jacobian determinant det $(\nabla \bar{\boldsymbol{\varphi}})$ and relaxation function $f(\mathbf{x})$ are also similar. Additionally, the deformation grids are smooth. This demonstrates the robustness of the proposed method to challenging conditions such as heavy occlusion of illumination and large background clutters.

5.2. Evaluation for the penalty term

The purpose of introducing the penalty term $\int_{\Omega} \phi(f(\mathbf{x})) d\mathbf{x}$ in the relaxation function $f(\mathbf{x})$ is to prevent folding and unreasonable changes in volume. In this subsection, we analyze the effect of the penalty term by varying the parameter τ_2 between zero and non-zero values, while keeping all other optimal parameters constant. To evaluate the influence of the term $\int_{\Omega} \phi(f(\mathbf{x})) d\mathbf{x}$ on registration, we use Circle-Square and Watermelon images with a resolution of 128×128 , as well as Brain MRI images with a resolution of 256×256 .

We investigated the impact of the penalty term $\int_{\Omega} \phi(f(\mathbf{x})) d\mathbf{x}$ on the registration results by conducting numerical experiments with $\tau_2 = 0$ and $\tau_2 \neq 0$, both with and without deformation correction. The results of the comparison of the grid folding ratio are shown in Table 2. It is evident that in all three examples without deformation correction, local grid folding cases $(\det_{\min}(J(\bar{\phi})) < 0 \text{ or } GFR > 0)$ occur when the hyper-parameter $\tau_2 = 0$ of the function $\phi(\cdot)$ is fixed. However, the grid folding ratio can be reduced or eliminated when $\tau_2 \neq 0$, thus improving the accuracy of the registration. Nevertheless, grid folding still occurs when using the penalty term in the Circle-Square example. As mentioned in Remark 4.4, inappropriate choices of hyper-parameters and inadequate numerical solution techniques for the nonlinear equation in practice may result in $f(\mathbf{x}) < 0$, leading to grid folding. Additionally, the grid correction in Algorithm 1 can be employed to generate a desirable diffeomorphic deformation.

A Bi-variant Diffeomorphic Image Registration with Relaxed Constraints

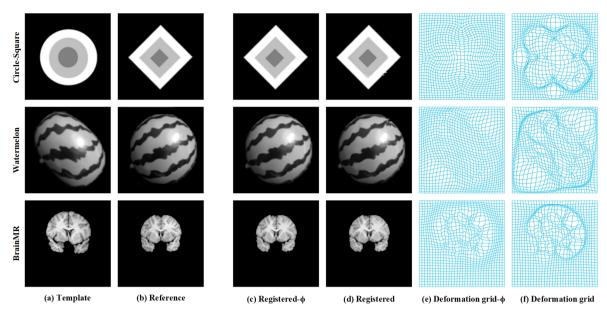


Figure 4: Registration results with and without penalty term using the deformaton correction: (a) template images; (b) reference images; (c) registered images with penalty term; (d) registered images without penalty term; (e)-(f) a visualization of the deformed grids with and without penalty term. Parameters of the three sets of images. Circle-Square: $\tau_1 = 0.3$, $\tau_2 = 1e - 2$, $\tau_3 = 1e - 3$, $\lambda = 0.8$, $\rho = 1.08$, $\gamma = 18$; Watermelon: $\tau_1 = 0.2$, $\tau_2 = 1e - 3$, $\tau_3 = 1e - 3$, $\lambda = 1.06$, $\rho = 1.06$, $\gamma = 16$; BrainMR: $\tau_1 = 0.4$, $\tau_2 = 5e - 3$, $\tau_3 = 1e - 3$, $\lambda = 0.4$, $\rho = 1.16$, $\gamma = 20$.

The registration results for three examples are demonstrated, both with and without the penalty term $\int_{\Omega} \phi(f(\mathbf{x})) d\mathbf{x}$, which incorporates the correction for deformation. As shown in Figure 4, the proposed model, when equipped with the penalty term, not only produces better registered images, but also generates smoother and more realistic transformations. This can be attributed to two factors. Firstly, the penalty term constrains the range of $f(\mathbf{x})$ to be in proximity to 1, consequently determining the range of det $(\nabla \bar{\boldsymbol{\varphi}}(\mathbf{x}))$. Secondly, the regularization term $\int_{\Omega} \|\nabla f(\mathbf{x})\|^2 d\mathbf{x}$ in this study ensures the smoothness of $f(\mathbf{x})$, which is also associated with the smoothness of the

Table 2

The relevant metrics are obtained from the three sets of experiments. "yes" and "no" represent the results of performing the deformaton correction, respectively. The best value is highlighted by **bold**.

Examples	$ au_2$	Correction	GFR	$\det_{\min}(J(\bar{\pmb{\varphi}}))$	$\det_{\max}(J(\bar{\boldsymbol{\varphi}}))$	ssim	Re_SSD	psnr
Circle Server	0	no	18.66%	-4.98	21.56	0.9981	0.052%	37.51
	0.01	no	3.17%	-1.00	14.09	0.9981	0.042%	38.40
Circle-Square	0	yes	0	0.03	5.21	0.9956	0.135%	33.33
	0.01	yes	0	0.75	1.95	0.9984	0.036%	39.01
	0	no	0.97%	-0.10	3.19	0.9530	0.892%	24.50
Watermelon	0.001	no	0	0.34	2.17	0.9620	0.695%	25.58
watermeion	0	yes	0	0.08	3.88	0.9571	0.780%	25.07
	0.001	yes	0	0.34	2.17	0.9620	0.695%	25.58
	0	no	2.44%	-11.30	21.64	0.9550	7.904%	16.99
BrainMR	0.001	no	0	0.07	8.67	0.9651	3.699%	20.25
Brainivik	0	yes	0	0.02	15.96	0.9601	3.998%	19.90
	0.001	yes	0	0.30	8.12	0.9648	3.785%	20.16




Figure 5: Comparisons of the proposed, diffusion, and curvature models. (a) the reference and template images; (b) the deformed template images of the three models with the optimal parameters (IC: $\tau_1 = 3$, $\tau_2 = 1e - 2$, $\tau_3 = 1e - 3$, $\lambda = 1$, $\gamma = 100$, $\rho = 1.06$ for the proposed model; $\alpha = 8800$ for diffusion model; $\alpha = 200$ for curvature model); (c) the registration errors of $T(\bar{\varphi}) - R(\mathbf{x})$; (d) the Jacobian determinant hotmaps of the deformation fields; (e) the deformation grids.

transformation $\bar{\varphi}(\mathbf{x})$. These findings validate the significance of the penalty term that incorporates the relaxation function $f(\mathbf{x})$ in the proposed model, as it leads to smoother deformations that tend to preserve volume.

5.3. Evaluations for algorithm convergence

To demonstrate the convergence and volume-preserving properties of our proposed algorithm, we conducted a comparison with diffusion-based and curvature-based registrations [20, 21, 43]. The comparison was performed using an IC image of size 200 × 200. To ensure fairness, all three methods were iterated for 100 steps at each level.

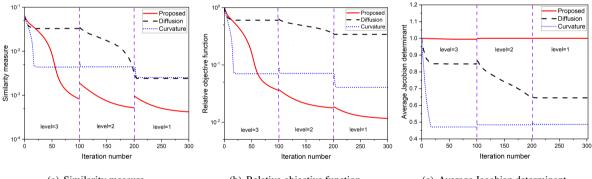
The registration results of our method, as well as the diffusion-based and curvature-based methods, are shown in Figure 5. It is evident that our method produces a registered image that closely resembles the reference image, while the diffusion and curvature models fail to achieve satisfactory registration for the IC example (see the zoom-in regions in Figure 5(b)). The transformation grids of the diffusion and curvature models are severely distorted. The findings in Table 3 support the validity of the global volume-preserving assumption $(\int_{\Omega} \det(J(\bar{\varphi}))d\mathbf{x}/|\Omega| = 1)$, as even objects in the template that are smaller than those in the reference have been successfully registered, enabling their analysis and inference. Moreover, the numerical values of $\det(\nabla\bar{\varphi}) \in$ [-0.3, 1.7] and $\det(\nabla\bar{\varphi}) \in [-0.14, 1.07]$ demonstrate that the mappings obtained by the diffusion and curvature models are non-diffeomorphic.

Table 3

Examples	Methods	$\overline{\det}(J(\bar{\pmb{\varphi}}))$	R _{min}	${\rm det}_{\min}(J(\bar{\pmb{\varphi}}))$	${\rm det}_{\rm max}(J(\bar{\pmb{\varphi}}))$	ssim	Re_SSD	psnr
	Proposed	0.999	+	0.29	3.84	0.9828	0.23%	27.85
IC	Diffusion	0.677	-	-0.30	1.70	0.9775	3.51%	15.80
	Curvature	0.504	_	-0.14	1.07	0.9553	3.67%	15.73

The guantitative evaluation comparisons of the proposed, diffusion, and curvature models. The negative Jacobian determinant and best metrics values are highlighted by underline and **bold**.

In Figure 6, we present the change curves of three different metrics: the similarity measure $\mathcal{D}(u)$, the relative objective function $\hat{\mathcal{L}}^{\ell,k}$, and the average Jacobian determinant $\overline{\det}(J(\bar{\boldsymbol{\varphi}}))$. The relative objective function is defined as the ratio of the objective function value $\mathcal{L}^{\ell,k}$ at the k-th iteration and the initial objective function value $\mathcal{L}^{L,1}$ at the coarsest L-th level. From Figure 6(a)-(b), it can be observed that the similarity measure and the relative objective function value of our proposed algorithm consistently decrease at each level and eventually stabilize, indicating convergence. Although the diffusion and curvature methods converge faster, their similarity measures and relative objective function values are inferior to ours, suggesting that our method is more satisfactory. Furthermore, Figure 6(c) demonstrates that our proposed algorithm ensures that det($J(\bar{\varphi})$) remains close to 1, which aligns with the conclusion of volume preservation in the average sense.



(a) Similarity measure

(b) Relative objective function

(c) Average Jacobian determinant

Figure 6: Convergence and volume-preserving comparisons of the proposed, diffusion, and curvature models for the IC example. (a) similarity measure $\mathcal{D}(u)$ (the y-coordinate is logarithmic); (b) relative objective function $\hat{\mathcal{L}}^{\ell,k}$ (the v-coordinate is logarithmic); (c) average Jacobian determinant $\overline{\det(J(\bar{\boldsymbol{\varphi}}))}$. The red solid, black dash, and blue dot lines indicate the results of the proposed, diffusion, and curvature models, respectively.

5.4. Evaluations of parameter selections.

The purpose of this section is to demonstrate the sensitivity of the parameters $\tau_1, \tau_2, \tau_3, \lambda$, and γ in our model and how they affect the convergence of the algorithm. To obtain a more reliable and general model, it is necessary to test and adjust the parameters accordingly. It is important to note that the optimal parameters may vary for

different images. In this example, we used a synthetic Circle-Square image with a resolution of 128×128 (refer to Figure 4) and employed the grid search method to explain how to select the appropriate parameters. We tested the impact of different parameters (τ_1 , τ_2 , τ_3 , λ , and γ) on the registration results, with a growth factor ρ set to 1.08. For comparison purposes, we used a multilevel strategy with L = 3 and performed 100 iterations at each level. The parameter tuning process is as follows.

The impact of different parameter changes on the registration results is shown in Table 4. To find the optimal regularization parameter, τ_1 , values ranging from 0.1 to 10 are tested, while keeping $\tau_2 = 1e - 2$, $\tau_3 = 1e - 3$, $\lambda = 0.8$, and $\gamma = 18$ fixed. From the results in Table 4, it can be seen that satisfactory solutions of the proposed model are achieved when τ_1 is between 0.3 and 2. The best values for Re_SSD and *psnr* are obtained at $\tau_1 = 0.3$, so we recommend selecting this value as the regularization parameter for this example. Similarly, the same method is used to search for suitable parameters τ_2 , τ_3 , λ , and γ . For the Circle-Square images, τ_2 is varied from 1e - 4 to 1e - 2, τ_3 is varied from 1e - 4 to 1e - 1, λ is varied from 0.05 to 1, and γ is varied from 10 to 50. Consequently, a set of optimal parameters $\tau_1 = 0.3$, $\tau_2 = 1e - 3$, $\tau_3 = 5e - 3$, $\lambda = 0.5$, and $\gamma = 18$ can be obtained for the Circle-Square images. This approach can be applied similarly to other images.

To demonstrate the impact of parameters on the convergence of the model, we present the variation curve of Re_SSD with iteration steps for different combinations of parameters at the finest level in Figure 7(a)-(e). It is clear that changes in these parameters have a significant effect on both the convergence and the registration accuracy of the model. Specifically, Figure 7(a) illustrates that altering the value of the parameter τ_1 , while keeping other parameters constant, has an impact on both Re_SSD and the convergence of the model. This observation is further supported by Figure 7(b)-(e), which indicates that selecting appropriate parameter values is crucial to ensuring the convergence and registration accuracy of the model. Therefore, by carefully selecting parameters, it is possible to optimize the performance of the model, and achieve better convergence and accuracy.

5.5. Comparisons with diffusion- and curvature-based methods

In this part, we assess the accuracy of the proposed diffeomorphic registration technique using Lena and Hand images of size 128×128 as two sets of examples. We compare our results quantitatively and qualitatively with the diffusion and curvature registration methods described in [20, 21, 43]. Here, we employ a multilevel strategy (L = 3) and set MaxIter = 200 for all models.

In Figure 8, we present a comparison of the visualizations of the registered results obtained using our proposed model and the diffusion and curvature registrations. The visualizations include template and reference images with zoom-in regions, transformed template images, registration errors of $T(\bar{\varphi}) - R(x)$, the hotmaps of the Jacobian determinant det $(\nabla \bar{\varphi})$, and transformations $\bar{\varphi}$. Our model successfully produces desirable registration results while preserving the diffeomorphism of the transformations. However, it is evident from the zoom-in regions in Figure 8(b) that the diffusion and curvature models fail to achieve good registration for the Lena

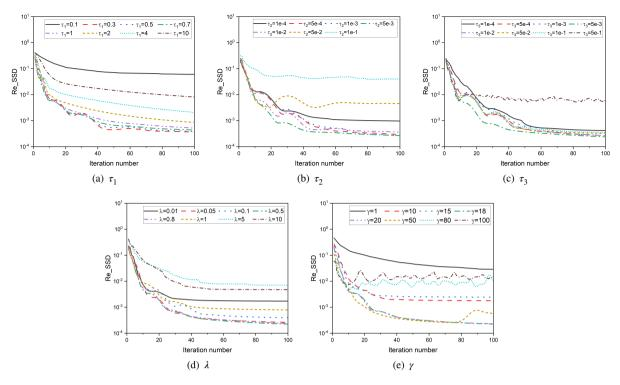
Table 4

The effect of the different parameters on the registration results. The best metrics values are highlighted by the **bold**.

Parameters	Variation	R_{min}	Re_SSD	psnr	ssim
	0.1	+	6.0159%	16.9327	0.9660
$\tau_2 = 1e-2$	0.3	+	0.0364%	39.0132	0.9981
$\tau_2 = 1e-2$ $\tau_3 = 1e-3$	0.5	+	0.0382%	38.8078	0.9982
$\lambda = 0.8$ $\gamma = 18$	0.7	+	0.0434%	38.2567	0.9980
	1	+	0.0518%	37.4848	0.9976
	2	+	0.0854%	35.3156	0.9956
$ au_1$	4	+	0.2067%	31.4842	0.9890
	10	+	0.8112%	25.5227	0.9610
	1e-4	+	0.0966%	34.7929	0.9965
$\tau_1 = 0.3$	5e-4	+	0.0294%	39.9573	0.9988
$\tau_3 = 1\text{e-}3$	1e-3	+	0.0266%	40.3973	0.9989
$\lambda = 0.8$	5e-3	+	0.0266%	40.3816	0.9988
$\gamma = 18$	1e-2	+	0.0364%	39.0132	0.9981
$ au_2$	5e-2	+	0.4501%	28.0562	0.9833
	1e-1	+	3.9650%	18.5983	0.9366
	1e-4	+	0.0414%	38.4673	0.9986
0.2	5e-4	+	0.0266%	40.3918	0.9989
$\tau_1 = 0.3$	1e-3	+	0.0266%	40.3973	0.9989
$\tau_2 = 1e-3$	5e-3	+	0.0239%	40.8621	0.9991
$\lambda = 0.8$	1e-2	+	0.0266%	40.3898	0.9990
$\gamma = 18$	5e-2	+	0.0320%	39.5926	0.9988
$ au_3$	1e-1	+	0.0349%	39.2089	0.9987
	5e-1	+	0.6129%	26.7790	0.9880
	0.01	+	0.1720%	32.2823	0.9978
0.2	0.05	+	0.0261%	40.4741	0.9990
$\tau_1 = 0.3$	0.1	+	0.0394%	38.6851	0.9989
$\tau_2 = 1e-3$	0.5	+	0.0225%	41.1141	0.9991
$\tau_3 = 5e-3$	0.8	+	0.0239%	40.8621	0.9991
$\gamma = 18$	1	+	0.0785%	35.6879	0.9987
λ	5	+	0.7041%	26.1720	0.9916
	10	+	0.4738%	27.8838	0.9946
	1	+	2.8639%	20.1179	0.9762
	10	+	0.1778%	32.1388	0.9977
$\tau_1 = 0.3$	15	+	0.2436%	30.7727	0.9973
$\tau_2 = 1e-3$	18	+	0.0225%	41.1141	0.9991
$\tau_3 = 5e-3$	20	+	0.0232%	40.9837	0.9991
$\lambda = 0.5$	50	+	0.0595%	36.8879	0.9987
γ	80	+	0.9717%	24.7479	0.9892
	100	+	1.5259%	22.7695	0.9841

example. Furthermore, by observing the deformation of the Lena and Hands examples, it can be noted that the deformation generated by the curvature model is smoother compared to ours. This discrepancy arises because the curvature model utilizes second-order derivatives for the regularization of the displacement field, whereas our regularizer considers only the first-order derivatives.

The violation of the diffeomorphism principle $det(\nabla \bar{\boldsymbol{\varphi}}) > 0$ is evident when diffusion- and curvature-based methods are applied to manual and natural images, as shown in Table 5. For the Lena example, the range of $det(\nabla \bar{\boldsymbol{\varphi}})$



A Bi-variant Diffeomorphic Image Registration with Relaxed Constraints

Figure 7: The impact of univariate parameter variations on registration accuracy and convergence, where the y-coordinate is logarithmic.

Table 5

The quantitative evaluation comparisons of the proposed, diffusion, and curvature models. The negative Jacobian determinant and best metrics values are highlighted by underline and **bold**.

Examples	Methods	$\overline{\det}(J(\bar{\pmb{\varphi}}))$	R _{min}	$\det_{\min}(J(\bar{\pmb{\varphi}}))$	$\det_{\max}(J(\bar{\boldsymbol{\varphi}}))$	ssim	Re_SSD	psnr
	Proposed	0.999	+	0.46	3.09	0.9193	3.31%	25.09
Lena	Diffusion	1.013	-	-1.39	4.38	0.8614	8.05%	21.23
	Curvature	1.012	+	0.56	2.02	0.8520	7.86%	21.35
	Proposed	1.000	+	0.32	6.33	0.8943	3.04%	18.46
Hands	Diffusion	1.008	_	-0.09	3.34	0.8845	4.20%	17.14
	Curvature	1.011	-	-0.05	2.81	0.8829	5.00%	16.24

is [-1.39, 4.38], and for the Hands example, it is [-0.09, 3.34] when using the diffusion-based model. These values indicate that $\bar{\varphi}$ is not diffeomorphic. Similarly, the curvature registration also produces a non-diffeomorphic mapping $\bar{\varphi}$ for the Hands example. However, the proposed model not only yields diffeomorphic transformations with det $(\nabla \bar{\varphi}) \in [0.46, 3.09]$ and det $(\nabla \bar{\varphi}) \in [0.32, 6.33]$ for the two examples but also achieves the best Re_SSD, *ssim*, and *psnr* scores. These results demonstrate that the proposed method effectively prevents grid folding and achieves excellent registration performance.

5.6. Comparisons with other diffeomorphic models

Comparisons were also carried out on images of Bigcircle, Pineapple, and Chest with resolutions of 200×200 , 128×128 , and 256×256 , respectively. A comparison was made between our approach and the state-of-the-art

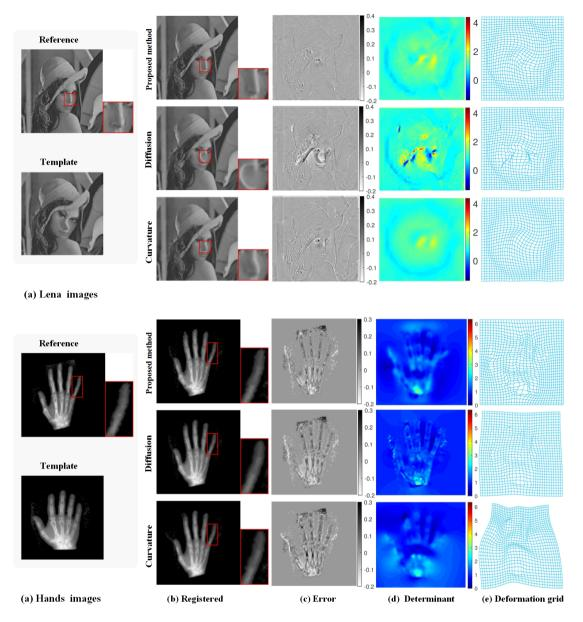


Figure 8: Comparisons of the proposed, diffusion, and curvature models. (a) the reference and template images (Lena and Hands); (b) the deformed template images of the three models with the optimal parameters (Hands: $\tau_1 = 0.4$, $\tau_2 = 1e-2$, $\tau_3 = 1e-3$, $\lambda = 0.2$, $\gamma = 400$, $\rho = 1.02$ for the proposed model; $\alpha = 500$ for diffusion model; $\alpha = 0.2$ for the curvature model. Lena: $\tau_1 = 0.6$, $\tau_2 = 1e-2$, $\tau_3 = 1e-3$, $\lambda = 0.2$, $\gamma = 200$, $\rho = 1.02$ for the proposed model; $\alpha = 400$ for the diffusion model; $\alpha = 1$ for curvature model); (c) the registration errors of $T(\bar{\varphi}) - R(x)$; (d) the Jacobian determinant hotmaps of the deformation fields; (e) the deformation grids.

diffeomorphic models, including Hyper-elastic [6], LDDMM [42], Diffeomorphic Log Demons [41], and Hsiao model [34]. For the Bigcircle and Pineapple examples, a three-level multilevel strategy was employed, while a four-level multilevel strategy was used for the Chest example. The maximum number of iterations, MaxIter, was set to 100 for all models.

A Bi-variant Diffeomorphic Image Registration with Relaxed Constraints

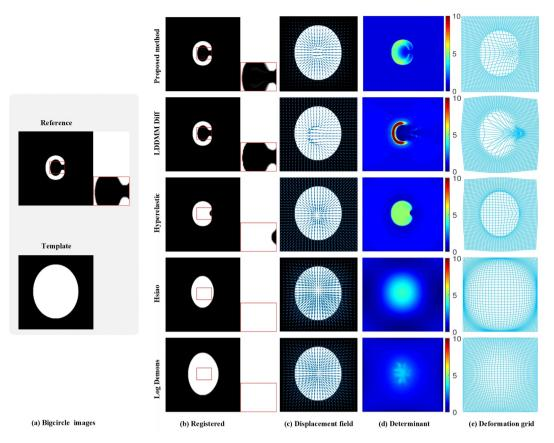


Figure 9: Comparisons of diffeomorphic models for the Bigcircle example. (a) the reference and template images; (b) the registered results of these models with the optimal parameters (Bigcircle: $\tau_1 = 2.2$, $\tau_2 = 2e - 2$, $\tau_3 = 1e - 3$, $\lambda = 1$, $\gamma = 160$, $\rho = 1.02$ for the proposed model, $\alpha = 650$ for the LDDMM model, $\alpha_1 = 18$, $\alpha_2 = 90$, $\alpha_3 = 0$, $\alpha_4 = 6$ for the Hyper-elastic model, $\sigma_{fluid} = 2.6$, $\sigma_{diffusion} = 1.3$, $\sigma_i = 1$, $\sigma_x = 2$ for the Log Demons model); (c) the displacement fields; (d) the Jacobian determinant hotmaps; (e) the deformation grids.

The results presented in Figure 9-Figure 11 indicate that the proposed method outperforms the other four methods. It is evident from Figure 9 that the Hyper-elastic, Log Demons, and Hsiao models fail to accurately register the alphabet C. Although the LDDMM method produces an acceptable result, it significantly alters the volume. In contrast, the proposed method successfully registers the sharp edges of the large deformation image and generates a smooth deformation, as depicted in Figure 9 (e) with the visualization of the deformation grid. Furthermore, Figure 10 (b) demonstrates that the proposed method is more effective in registering "low-contrast" regions, while Figure 11 (b) shows that it performs better in matching blood vessels and sharp edges. The zoom-in regions reveal that the internal structure of the registered images obtained by our method closely resembles the ground-truth reference images. However, the other four methods fail to produce satisfactory registration results.

To further validate the effectiveness of our approach, we assess the average value of the Jacobian determinant $\overline{\det}(J(\bar{\varphi}))$, the range of the Jacobian determinant, and registration accuracy. As depicted in Table 6, all methods produce diffeomorphic transformations. Specifically, our approach yields an average Jacobian determinant closest to 1. Additionally, compared to LDDMM and Hyper-elastic methods, our approach exhibits a smaller range

Table 6

Examples	Methods	$\overline{\det}(J(\bar{\pmb{\varphi}}))$	R _{min}	$\det_{\min}(J(\bar{\pmb{\varphi}}))$	$\det_{\max}(J(\bar{\pmb{\varphi}}))$	ssim	Re_SSD	psnr	Time(s)	Iters
	Proposed	1.004	+	0.70	5.56	0.9652	0.08%	21.93	9.13	176
	LDDMM	2.665	+	0.05	39.88	0.9905	0.33%	15.88	14.87	19
Bigcircle	Hyper-elastic	1.935	+	0.14	6.02	0.9436	9.48%	3.86	13.22	24
	Log Demons	1.293	+	0.003	3.25	0.7908	48.68%	1.14	9.29	208
	Hsiao	2.011	+	0.001	4.22	0.8819	19.42%	2.32	41.86	118
	Proposed	1.001	+	0.24	3.65	0.9770	0.26%	31.16	3.71	96
	LDDMM	1.072	+	0.11	3.73	0.9538	1.06 %	25.03	3.90	10
Pineapple	Hyper-elastic	1.040	+	0.06	2.53	0.9244	1.75%	22.84	1.76	12
	Log Demons	1.112	+	0.002	3.40	0.8955	1.52 %	19.49	4.87	204
	Hsiao	1.077	+	0.38	2.11	0.8178	9.06%	15.66	29.58	239
	Proposed	1.000	+	0.42	2.61	0.9631	0.53%	29.74	20.93	139
	LDDMM	0.998	+	0.05	13.01	0.9417	1.50%	25.23	60.02	120
Chest	Hyper-elastic	0.998	+	0.23	3.17	0.9173	2.13%	23.67	16.03	114
	Log Demons	1.156	+	0.16	4.90	0.9004	2.44%	20.11	15.24	400
	Hsiao	1.024	+	0.63	1.43	0.7655	14.38%	15.42	67.06	373

The quantitative evaluation, time, and iteration number comparisons of the proposed and other diffeomorphic models. The best metrics values are highlighted by the **bold**.

for the Jacobian determinant. For example, for the Bigcircle example, the range of det($\nabla \bar{\varphi}$) is [0.05, 39.88] for LDDMM, [0.14, 6.02] for Hyper-elastic, and [0.70, 5.56] for our proposed model. This is because our proposed model explicitly controls and penalizes volume change, thereby promoting volume preservation and smoother deformation. For the Chest example using the LDDMM method, the velocity field is modeled in a slightly larger padded spatial domain to ensure diffeomorphic deformation [42]. Furthermore, our proposed method achieves significantly better Re_SSD, *ssim*, and *psnr* scores compared to state-of-the-art diffeomorphic registration models. Notably, our approach achieves the best Re_SSD of 0.08% and *psnr* of 21.93 for the Bigcircle example. Moreover, our proposed method demonstrates competitive advantages in terms of registration time, with both the proposed and LDDMM methods exhibiting lower time overheads for the Bigcircle example. In conclusion, these comparisons demonstrate the superiority of our approach in accurately handling large deformations and volume preservation on average.

Moreover, the relative error (Re_SSD) versus the number of iterations is shown in Figure 12, while the average CPU time per iteration at each level is displayed in Figure 13. Furthermore, Table 6 presents the CPU time and the total number of iterations (Iters). Based on the results shown in Figure 12, it is evident that the Log Demons and Hsiao methods exhibit a slower rate of convergence. These methods require more iterations to meet the stopping criteria and sometimes fail to converge altogether. Conversely, the LDDMM and Hyper-elastic methods converge quickly, making it easier to reach the stopping criteria and reducing the number of iterations. It is important to note that our method achieves a comparable convergence speed to LDDMM and Hyper-elastic. However, due to the adoption of a stricter stopping criterion, our method requires more iterations to satisfy this criterion, resulting in a better Re_SSD. By examining Figure 13 and Table 6, it can be observed that the proposed method wields the best Re_SSD, indicating that our method produces good registration results. Although our method may not

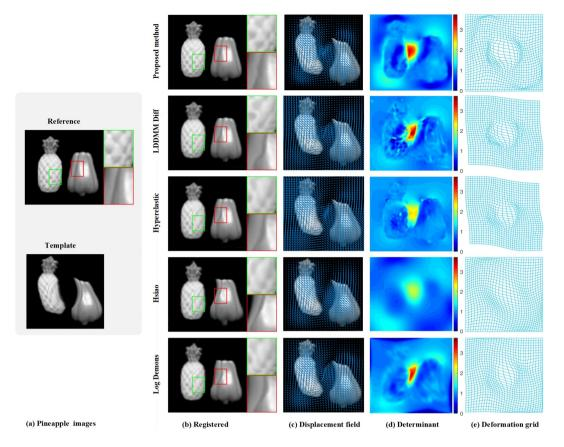


Figure 10: Comparisons of diffeomorphic models for the Pinealpple example. (a) the reference and template images; (b) the registered results of these models with the optimal parameters (Pinealpple: $\tau_1 = 0.2$, $\tau_2 = 1e - 3$, $\tau_3 = 1e - 4$, $\lambda = 0.08$, $\gamma = 130$, $\rho = 1.01$ for the proposed model, $\alpha = 100$ for the LDDMM model, $\alpha_1 = 28$, $\alpha_2 = 22$, $\alpha_3 = 0$, $\alpha_4 = 1$ for the Hyper-elastic model, $\sigma_{fluid} = 2.2$, $\sigma_{diffusion} = 1.2$, $\sigma_i = 1$, $\sigma_x = 2$ for the Log Demons model); (c) the displacement fields; (d) the Jacobian determinant hotmaps; (e) the deformation grids.

always be the fastest in terms of CPU time, each iteration step requires relatively short time, making our method somewhat competitive.

5.7. The generalization ability of the proposed model

However, because traditional methods have limitations in obtaining model parameters and algorithm parameters, the ability to make generalizations refers to how accurately a model can predict results on new data, even if the data was obtained from a specific dataset. To evaluate the generalizability of the proposed method, we calculated the average of each model or algorithm parameter used in the aforementioned examples (11 sets of experiments) to obtain a set of universal parameters. The formula for calculating each universal parameter is as follows:

$$p^{\star} = \frac{1}{n} \sum_{i=1}^{n} p_i,$$

A Bi-variant Diffeomorphic Image Registration with Relaxed Constraints

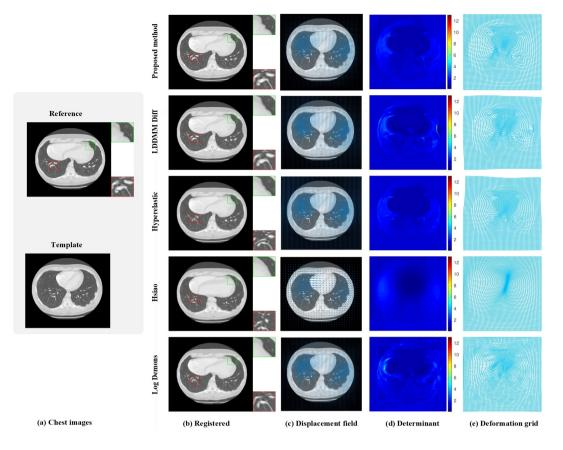


Figure 11: Comparisons of diffeomorphic models for the Chest example. (a) the reference and template images; (b) the registered results of these models with the optimal parameters (Chest: $\tau_1 = 1$, $\tau_2 = 1e - 2$, $\tau_3 = 1e - 3$, $\lambda = 2$, $\gamma = 200$, $\rho = 1.02$ for the proposed model, $\alpha = 600$ for the LDDMM model, $\alpha_1 = 6$, $\alpha_2 = 100$, $\alpha_3 = 0$, $\alpha_4 = 20$ for the Hyper-elastic model, $\sigma_{fluid} = 1.8$, $\sigma_{diffusion} = 1.2$, $\sigma_i = 1$, $\sigma_x = 3$ for the Log Demons model); (c) the displacement fields; (d) the Jacobian determinant hotmaps; (e) the deformation grids.

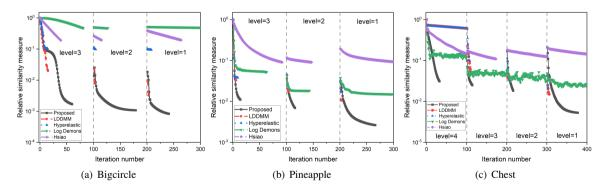


Figure 12: The relative similarity measure (Re_SSD) versus iteration number, where the y-coordinate is logarithmic.

where $p_i \in {\tau_1^i, \tau_2^i, \tau_3^i, \lambda^i, \gamma^i}$ and n = 11. We then applied these parameter configurations to make predictions on new images. It is widely recognized in the field of deep learning that model parameters can be learned and optimized by training on a large amount of data. We used these parameters to predict three sets of new images with different sources, resolutions, and deformation sizes (synthetic image: AR with a resolution of 128×128 ,

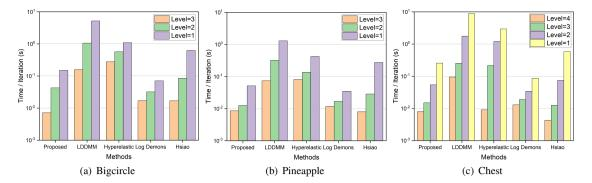


Figure 13: Average time per iteration (CPU time / number of iterations in each level), where the y-coordinate is logarithmic.

natural image: Cameraman with a resolution of 256×256 , medical image: Head with a resolution of 512×512). For comparison purposes, LDDMM, Hyper-elastic, and Log Demons methods underwent the same treatment. The relevant numerical results are as follows.

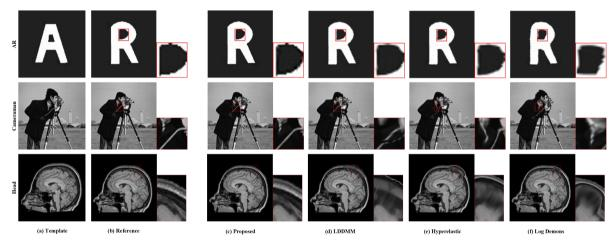


Figure 14: Comparison of diffeomorphic models for new images using average parameters. (a) the template images; (b) the reference images; (c) the registered results of the proposed model with the average parameters $\tau_1^* = 0.9, \tau_2^* = 7.2e-3, \tau_3^* = 6.2e-3, \lambda^* = 0.8, \gamma^* = 133.1$; (d) the registered results of the LDDMM with the average parameter $\alpha^* = 450$; (e) the registered results of the Hyper-elastic with the average parameters $\alpha_1^* = 17, \alpha_2^* = 71, \alpha_3^* = 0, \alpha_4^* = 9$; (f) the registered results of the Log Demons with the average parameters $\sigma_{fluid}^* = 2.2, \sigma_{diffusion}^* = 1.23, \sigma_i^* = 1, \sigma_x^* = 2.3$.

After closely examining the zoomed-in regions in Figure 14, it is clear that our method consistently achieves satisfactory results when applied to three different sets of images using the average parameters. While the LDDMM and Hyper-elastic methods produce visually appealing results for synthetic images, their registration outcomes for natural and medical images do not align with the ground-truth reference images. Additionally, the results obtained using the Log Demons method are noticeably less satisfactory. Furthermore, Table 7 presents some quantitative metrics. It is important to note that our method achieves the best values for Re_SSD, *ssim*, and *psnr*, all of which have $R_{min} > 0$. This indicates that the deformation achieved by our model is diffeomorphic and leads to a superior

registration performance. In contrast, the LDDMM method exhibits a significant variation in the range of the Jacobian determinant, with negative determinants observed in both natural and medical experiments, suggesting non-diffeomorphic deformation. It is worth mentioning that the LDDMM method requires the establishment of a velocity field within the padded domain to mitigate boundary effects [42]. However, in the case of the Head and Cameraman images, the boundary significantly impacts registration accuracy and the Jacobian determinant of the LDDMM method. Despite extending the boundary of the domain by eight cells, it is still unable to prevent the occurrence of a negative Jacobian determinant. Similarly, the Log Demons method also yields negative Jacobian determinants in the Head example. Therefore, it can be concluded that when using the same average parameters on different new images, the LDDMM, Hyper-elastic, and Log Demons methods cannot guarantee satisfactory registration results for each experiment. In contrast, our method achieves favorable registration outcomes for three image pairs using the same average parameters, indicating its strong generalization capability.

As mentioned earlier, our approach can generate satisfactory results for new images using average (standard) parameters, despite being influenced by specific parameters. On the other hand, the LDDMM, Hyper-elastic, and Log Demons methods are highly sensitive to parameter variations under the same conditions. Therefore, our proposed model exhibits better generalization abilities compared to other advanced models.

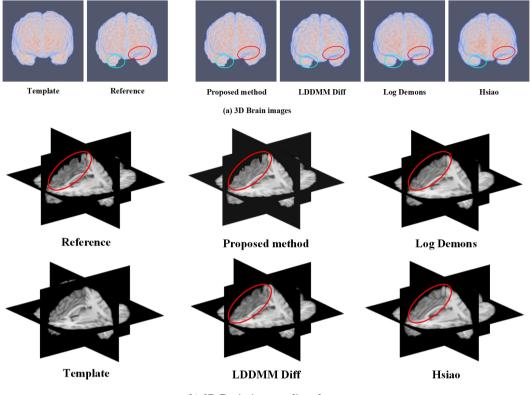
Table 7

Examples	Methods	$\overline{\det}(J(\bar{\pmb{\varphi}}))$	R _{min}	$\det_{\min}(J(\bar{\pmb{\varphi}}))$	$\det_{\max}(J(\bar{\pmb{\varphi}}))$	ssim	Re_SSD	psnr
	Proposed	1.000	+	0.30	2.00	0.9930	0.18%	31.50
	LDDMM	1.008	+	0.18	2.05	0.9819	1.61%	21.96
AR	Hyper-elastic	0.947	+	0.41	1.77	0.9747	2.15%	20.73
	Log Demons	1.051	+	0.36	2.11	0.9440	4.85%	15.27
	Proposed	1.000	+	0.44	2.48	0.9659	1.12%	31.09
<i>c</i>	LDDMM	0.994	-	-1.77	19.29	0.9450	5.80%	23.93
Cameraman	Hyper-elastic	0.996	+	0.40	2.40	0.9336	6.16%	23.68
	Log Demons	1.054	+	0.23	2.65	0.8798	19.85%	14.43
	Proposed	1.000	+	0.20	3.39	0.9402	2.06%	22.28
	LDDMM	1.001	-	-3.10	30.35	0.9105	6.29%	17.40
Head	Hyper-elastic	1.009	+	0.16	3.95	0.8782	11.28%	14.87
	Log Demons	1.107	-	-0.07	6.01	0.8955	4.86%	16.23

The quantitative evaluation comparisons of the proposed, LDDMM, Hyper-elastic, and Log Demons models. The best metrics values are highlighted by **bold**.

5.8. 3D registration experiment

In Figure 15 and Table 8, we evaluate our method against state-of-the-art diffeomorphic methods such as LDDMM, Log Demons, and Hsiao models on Brain images of $128 \times 128 \times 128$. For this experiment, we employ a multilevel strategy with L = 5 and set MaxIter = 200 for all models.



(b) 3D Brain images slice planes

Figure 15: 3D visualization of the registration problem for the Brain images. (a) shows the reference image, template image and deformed template images generated by these four models. (b) visualize the registered images from slice planes.

Observing the surface of the brain in Figure 15, particularly the highlighted elliptical region, it is clear that our registration scheme produces results that are closer to the reference image compared to other methods. This indicates that our method is more effective in dealing with complicated details. The results presented in Table 8 demonstrate that all methods achieve diffeomorphic transformations, and our approach demonstrates a relatively narrow range of variation in the Jacobian determinant (det($\nabla \bar{\varphi}$) \in [0.22, 2.26]). As shown in Table 8, our proposed model consistently outperforms the other methods in terms of scores Re_SSD, *ssim*, and *psnr*. Furthermore, the Log Demons method has the lowest computational cost since it does not require solving the system of linear equations, which is typically the bottleneck in large-scale 3D registration problems. Among the remaining methods, our proposed approach also has a lower time cost, completing in only 1091.96 seconds. Therefore, this

example demonstrates the applicability of our approach to 3D image registration problems, yielding top-ranking results with diffeomorphic transformations and minimal volume change.

Table 8

The quantitative evaluation and time comparisons of the proposed and diffeomorphic models for 3D experiment. The best metrics values are highlighted by the **bold**.

Example	Methods	$\overline{\det}(J(\bar{\pmb{\varphi}}))$	R _{min}	${\rm det}_{\min}(J(\bar{\pmb{\varphi}}))$	${\rm det}_{\rm max}(J(\bar{\pmb{\varphi}}))$	ssim	Re_SSD	psnr	Time(s)
	Proposed	1.000	+	0.2201	2.26	0.9865	2.25%	24.64	1091.96
. .	LDDMM	0.959	+	0.0008	3.14	0.9822	3.19%	22.99	1961.95
Brain	Log Demons	1.001	+	0.0315	2.80	0.8368	22.13%	14.90	398.43
	Hsiao	1.001	+	0.6881	2.08	0.8560	25.46%	14.18	4698.91

6. Conclusions

In this paper, we propose a new registration model that incorporates a relaxation constraint on the Jacobian equation det $(\nabla \varphi(\mathbf{x})) = f(\mathbf{x}) > 0$. This constraint allows us to obtain smooth and diffeomorphic mappings for image registration problems involving large transformations. We observe that the relaxation function f(x) can restrict the range of the Jacobian determinant det($\nabla \varphi(\mathbf{x})$). Therefore, instead of directly controlling the Jacobian determinant, we propose controlling $f(\mathbf{x})$ as an alternative approach that achieves the same goal indirectly. To ensure diffeomorphic and volume-preserving deformations, we introduce a novel penalty term $\int_{\Omega} \phi(f(\mathbf{x})) d\mathbf{x}$ that automatically controls the relaxation function such that $f(\mathbf{x})$ is positive and as close to one as possible. Additionally, we incorporate a regularization term $\int_{\Omega} \|\nabla f(\mathbf{x})\|^2 d\mathbf{x}$ to enhance the smoothness of $f(\mathbf{x})$, thus indirectly improving the smoothness of the deformation. Furthermore, we analyze the existence of an optimal solution for the proposed variational model and present a numerical algorithm that combines penalty-splitting and multilevel schemes. This algorithm is capable of automatically detecting and correcting grid foldings. Finally, we conduct numerical experiments to demonstrate that the proposed model with the penalty term generates on average volume-preserving and smoother transformations. We also provide convergence comparisons between our algorithm and other existing algorithms. The results show that the proposed model, compared to classical registration models, produces diffeomorphic transformations and achieves better performance for 2D and 3D images with large deformations. In future work, we plan to extend our scheme to a multimodal registration model.

Acknowledgments

This work was supported by the National Natural Science Foundation of China (grant numbers 11771369, 12322117, 12226008); the Education Bureau of Hunan Province, China (grant number 22A0119); the Natural Science Foundation of Hunan Province, China (grant numbers 2018JJ2375, 2018XK2304), and the Postgraduate

Scientific Research Innovation Project of Xiangtan University (grant number XDCX2021B101), and National Key Research & Development Program of China (Nos. 2023YFA1009300 and 2022YFC2504300).

CRediT authorship contribution statement

Yanyan Li: Conceptualization, Software, Validation, Writing-Original Draft, Writing-Review and Editing. Ke Chen: Conceptualization, Validation, Methodology, Writing-Review and Editing. Chong Chen: Conceptualization, Validation, Methodology, Writing-Review and Editing. Jianping Zhang: Conceptualization, Supervision, Methodology, Writing-Review and Editing, Funding acquisition.

References

- Arsigny, V., Commowick, O., Pennec, X., Ayache, N., 2006. A log-Euclidean framework for statistics on diffeomorphisms, in: Med. Image Comput. Comput. Assist. Interv., pp. 924–931. doi:https://doi.org/10.1007/11866565_113.
- [2] Ashburner, J., Friston, K.J., 2011. Diffeomorphic registration using geodesic shooting and Gauss-Newton optimisation. NeuroImage 55, 954–967. doi:https://doi.org/10.1016/j.neuroimage.2010.12.049.
- [3] Aubert, G., Kornprobst, P., 2006. Mathematical Problems in Image Processing: Partial Differential Equations and the Calculus of Variations. 2nd ed., Springer Publishing Company, Incorporated.
- [4] Bauer, M., Joshi, S., Modin, K., 2015. Diffeomorphic density matching by optimal information transport. SIAM J. Imaging Sci. 8, 1718–1751. doi:https://doi.org/10.1137/151006238.
- [5] Beg, M.F., Miller, M.I., Trouvé, A., Younes, L., 2005. Computing large deformation metric mappings via geodesic flows of diffeomorphisms. Int. J. Comput. Vis. 61, 139–157. doi:https://doi.org/10.1023/B:VISI.0000043755.93987.aa.
- Burger, M., Modersitzki, J., Ruthotto, L., 2013. A hyperelastic regularization energy for image registration. SIAM J. Sci. Comput. 35, B132–B148. doi:https://doi.org/10.1137/110835955.
- [7] Charon, N., Trouvé, A., 2013. The varifold representation of nonoriented shapes for diffeomorphic registration. SIAM J. Imaging Sci. 6, 2547–2580. doi:https://doi.org/10.1137/130918885.
- [8] Chen, C., 2021. Spatiotemporal imaging with diffeomorphic optimal transportation. Inverse Probl. 37, 115004. doi:https: //doi.org/10.1088/1361-6420/ac2a91.
- [9] Chen, C., Gris, B., Öktem, O., 2019. A new variational model for joint image reconstruction and motion estimation in spatiotemporal imaging. SIAM J. Imaging Sci. 12, 1686–1719. doi:https://doi.org/10.1137/18M1234047.
- [10] Chen, C., Öktem, O., 2018. Indirect image registration with large diffeomorphic deformations. SIAM J. Imaging Sci. 11, 575–617. doi:https://doi.org/10.1137/17M1134627.
- [11] Christensen, G., Rabbitt, R., Miller, M., 1996. Deformable templates using large deformation kinematics. IEEE Trans. Image Process.
 5, 1435–1447. doi:https://doi.org/10.1109/83.536892.
- [12] Chumchob, N., Chen, K., 2010. A variational approach for discontinuity-preserving image registration. East-West J. Math. 2010, 266–282.
- [13] Chumchob, N., Chen, K., Brito-Loeza, C., 2011. A fourth-order variational image registration model and its fast multigrid algorithm. Multiscale Model. Simul. 9, 89–128. doi:https://doi.org/10.1137/100788239.
- [14] Collignon, A., Maes, F., Delaere, D., Vandermeulen, D., Suetens, P., Marchal, G., 1995. Automated multi-modality image registration based on information theory, in: Inf. Process. Med. Imaging, pp. 263–274.

- [15] D'Agostino, E., Maes, F., Vandermeulen, D., Suetens, P., 2003. A viscous fluid model for multimodal non-rigid image registration using mutual information. Med. Image. Anal. 7, 565–575. doi:https://doi.org/10.1016/S1361-8415(03)00039-2.
- [16] Dalca, A.V., Balakrishnan, G., Guttag, J., Sabuncu, M.R., 2018. Unsupervised learning for fast probabilistic diffeomorphic registration, in: Med. Image Comput. Comput. Assist. Interv., pp. 729–738. doi:https://doi.org/10.1007/978-3-030-00928-1_82.
- [17] Dong, Y., 2013. The proximal point algorithm revisited. J. Optim. Theory Appl. 161, 478–489. doi:https://doi.org/10.1007/ s10957-013-0351-3.
- [18] Dupuis, P., Grenander, U., Miller, M.I., 1998. Variational problems on flows of diffeomorphisms for image matching. Q. Appl. Math. 56, 587–600.
- [19] Feydy, J., Charlier, B., Vialard, F.X., Peyré, G., 2017. Optimal transport for diffeomorphic registration, in: Med. Image Comput. Comput. Assist. Interv., pp. 291–299. doi:https://doi.org/10.1007/978-3-319-66182-7_34.
- [20] Fischer, B., Modersitzki, J., 2002. Fast diffusion registration. Contemp. Math. 313, 117–127. doi:https://doi.org/10.1090/conm/ 313/05372.
- [21] Fischer, B., Modersitzki, J., 2003. Curvature based image registration. J. Math. Imaging Vis. 18, 81–85. doi:https://doi.org/10. 1023/A:1021897212261.
- [22] Fischer, B., Modersitzki, J., 2004. A unified approach to fast image registration and a new curvature based registration technique. Linear Algebra Appl. 380, 107–124. doi:https://doi.org/10.1016/j.laa.2003.10.021.
- [23] Fischler, M., Elschlager, R., 1973. The representation and matching of pictorial structures. IEEE Trans. Comput. C-22, 67–92. doi:https://doi.org/10.1109/T-C.1973.223602.
- [24] Frohn-Schauf, C., Henn, S., Witsch, K., 2007. Multigrid based total variation image registration. Comput. Vis. Sci. 11, 101–113. doi:https://doi.org/10.1007/s00791-007-0060-2.
- [25] Guo, Y., Chen, Q., Choi, G.P., Lui, L.M., 2023. Automatic landmark detection and registration of brain cortical surfaces via quasiconformal geometry and convolutional neural networks. Comput. Biol. Med. 163, 107185. doi:https://doi.org/10.1016/j. compbiomed.2023.107185.
- [26] Haber, E., Modersitzki, J., 2004. Numerical methods for volume preserving image registration. Inverse Probl. 20, 1621–1638. doi:https://doi.org/10.1088/0266-5611/20/5/018.
- [27] Haber, E., Modersitzki, J., 2006. Image registration with guaranteed displacement regularity. Int. J. Comput. Vis. 71, 361–372. doi:https://doi.org/10.1007/s11263-006-8984-4.
- [28] Han, H., Wang, Z., 2020. A diffeomorphic image registration model with fractional-order regularization and Cauchy–Riemann constraint. SIAM J. Imaging Sci. 13, 1240–1271. doi:https://doi.org/10.1137/19M1260621.
- [29] Han, H., Wang, Z., Zhang, Y., 2021. Multiscale approach for two-dimensional diffeomorphic image registration. Multiscale Model. Simul. 19, 1538–1572. doi:https://doi.org/10.1137/20M1383987.
- [30] Henn, S., 2006. A full curvature based algorithm for image registration. J. Math. Imaging Vis. 24, 195–208. doi:https://doi.org/ 10.1007/s10851-005-3621-3.
- [31] Hering, A., Häger, S., Moltz, J., Lessmann, N., Heldmann, S., van Ginneken, B., 2021. CNN-based lung CT registration with multiple anatomical constraints. Med. Image. Anal. 72, 102139. doi:https://doi.org/10.1016/j.media.2021.102139.
- [32] Hermosillo, G., Chefd'Hotel, C., Faugeras, O., 2002. Variational methods for multimodal image matching. Int. J. Comput. Vis. 50, 329–343. doi:https://doi.org/10.1023/A:1020830525823.
- [33] Horn, B.K., Schunck, B.G., 1981. Determining optical flow. Artif. Intell. 17, 185–203. doi:https://doi.org/10.1016/ 0004-3702(81)90024-2.

- [34] Hsiao, H.Y., Hsieh, C.Y., Chen, X., Gong, Y., Luo, X., Liao, G., 2014. New development of nonrigid registration. ANZIAM J. 55, 289–297. doi:https://doi.org/10.1017/S1446181114000091.
- [35] Hsieh, H.W., Charon, N., 2021. Diffeomorphic registration with density changes for the analysis of imbalanced shapes, in: Lect. Notes Comput. Sci., pp. 31–42. doi:https://doi.org/10.1007/978-3-030-78191-0_3.
- [36] Hömke, L., Frohn-Schauf, C., Henn, S., Witsch, K., 2007. Total variation based image registration, in: Image. Process. Partial. Differ. Equ., pp. 343–361. doi:https://doi.org/10.1007/978-3-540-33267-1_19.
- [37] Joshi, S., Miller, M., 2000. Landmark matching via large deformation diffeomorphisms. IEEE Trans. Image Process. 9, 1357–1370. doi:https://doi.org/10.1109/83.855431.
- [38] Köstler, H., Ruhnau, K., Wienands, R., 2008. Multigrid solution of the optical flow system using a combined diffusion- and curvaturebased regularizer. Numer. Linear Algebra Appl. 15, 201–218. doi:https://doi.org/10.1002/nla.576.
- [39] Lam, K.C., Lui, L.M., 2014. Landmark- and intensity-based registration with large deformations via quasi-conformal maps. SIAM J. Imaging Sci. 7, 2364–2392. doi:https://doi.org/10.1137/130943406.
- [40] Lam, K.C., Lui, L.M., 2015. Quasi-conformal hybrid multi-modality image registration and its application to medical image fusion, in: Adv. Vis. Comput., Cham. pp. 809–818. doi:https://doi.org/10.1007/978-3-319-27857-5_72.
- [41] Lombaert, H., 2023. Diffeomorphic log demons image registration. URL: https://www.mathworks.com/matlabcentral/ fileexchange/39194-diffeomorphic-log-demons-image-registration.
- [42] Mang, A., Ruthotto, L., 2017. A Lagrangian Gauss-Newton-Krylov solver for mass- and intensity-preserving diffeomorphic image registration. SIAM J. Sci. Comput. 39, B860–B885. doi:https://doi.org/10.1137/17M1114132.
- [43] Modersitzki, J., 2009. FAIR: Flexible Algorithms for Image Registration. SIAM. doi:https://10.1137/1.9780898718843.
- [44] Mok, T.C., Chung, A.C., 2020. Fast symmetric diffeomorphic image registration with convolutional neural networks, in: IEEE Conf. Comput. Vis. Pattern Recognit., IEEE. pp. 4643–4652. doi:https://doi.org/10.1109/CVPR42600.2020.00470.
- [45] Moore, C.S., Liney, G.P., Beavis, A.W., 2004. Quality assurance of registration of CT and MRI data sets for treatment planning of radiotherapy for head and neck cancers. J. Appl. Clin. Med. Phys. 5, 25–35. doi:https://doi.org/10.1120/jacmp.v5i1.1951.
- [46] Nocedal, J., Wright, S., 2006. Numerical Optimization. 2nd ed., Oxford University Press, New York.
- [47] Parikh, N., 2014. Proximal algorithms. Found. Trends Optim. 1, 127–239. doi:https://doi.org/10.1561/2400000003.
- [48] Risser, L., Vialard, F., Wolz, R., Murgasova, M., Holm, D.D., Rueckert, D., 2011. Simultaneous multi-scale registration using large deformation diffeomorphic metric mapping. IEEE T. Med. Imaging 30, 1746–1759. doi:https://doi.org/10.1109/TMI.2011. 2146787.
- [49] Ruhaak, J., Polzin, T., Heldmann, S., Simpson, I.J.A., Handels, H., Modersitzki, J., Heinrich, M.P., 2017. Estimation of large motion in lung CT by integrating regularized keypoint correspondences into dense deformable registration. IEEE T. Med. Imaging 36, 1746–1757. doi:https://doi.org/10.1109/TMI.2017.2691259.
- [50] Thirion, J.P., 1998. Image matching as a diffusion process: an analogy with Maxwell's demons. Med. Image. Anal. 2, 243–260. doi:https://doi.org/10.1016/S1361-8415(98)80022-4.
- [51] Vercauteren, T., Pennec, X., Perchant, A., Ayache, N., 2008. Symmetric log-domain diffeomorphic registration: A demonsbased approach, in: Med. Image Comput. Comput. Assist. Interv. 2008, pp. 754–761. doi:https://doi.org/10.1007/ 978-3-540-85988-8_90.
- [52] Wei, D., Ahmad, S., Guo, Y., Chen, L., Huang, Y., Ma, L., Wu, Z., Li, G., Wang, L., Lin, W., Yap, P.T., Shen, D., Wang, Q., 2022. Recurrent tissue-aware network for deformable registration of infant brain MR images. IEEE T. Med. Imaging 41, 1219–1229. doi:https://doi.org/10.1109/TMI.2021.3137280.

- [53] Yanovsky, I., Guyader, C.L., Leow, A., Toga, A.W., Thompson, P.M., Vese, L., 2008. Unbiased volumetric registration via nonlinear elastic regularization, in: 2nd MICCAI workshop Math. Found. Comput. Anat.
- [54] Yanovsky, I., Osher, S., Thompson, P.M., Leow, A.D., 2007. Log-unbiased large-deformation image registration, in: 2nd Int. Conf. Comput. Vis. Theory Appl.
- [55] Yeo, B., Sabuncu, M., Vercauteren, T., Ayache, N., Fischl, B., Golland, P., 2010. Spherical demons: Fast diffeomorphic landmark-free surface registration. IEEE T. Med. Imaging 29, 650–668. doi:https://doi.org/10.1109/TMI.2009.2030797.
- [56] Zeidler, E., 1985. Nonlinear Functional Analysis and its Applications III: Variational Methods and Optimization. Springer-Verlag.
- [57] Zhang, D., Chen, K., 2018. A novel diffeomorphic model for image registration and its algorithm. J. Math. Imaging Vis. 60, 1261–1283. doi:https://doi.org/10.1007/s10851-018-0811-3.
- [58] Zhang, D., Choi, G.P.T., Zhang, J., Lui, L.M., 2022a. A unifying framework for n-dimensional quasi-conformal mappings. SIAM J. Imaging Sci. 15, 960–988. doi:https://doi.org/10.1137/21M1457497.
- [59] Zhang, J., Chen, K., 2015. Variational image registration by a total fractional-order variation model. J. Comput. Phys. 293, 442–461. doi:https://doi.org/10.1016/j.jcp.2015.02.021.
- [60] Zhang, J., Chen, K., Yu, B., 2016. An improved discontinuity-preserving image registration model and its fast algorithm. Appl. Math. Model. 40, 10740–10759. doi:https://doi.org/10.1016/j.apm.2016.08.009.
- [61] Zhang, J., Li, Y., 2021. Diffeomorphic image registration with an optimal control relaxation and its implementation. SIAM J. Imaging Sci. 14, 1890–1931. doi:https://doi.org/10.1137/21M1391274.
- [62] Zhang, J., Sun, Z., Kong, X., Zhang, J., 2022b. A vectorial minimized surface regularizer based image registration model and its numerical algorithm. Appl. Math. Model. 106, 150–176. doi:https://doi.org/10.1016/j.apm.2022.01.015.