# ParaFuzz: An Interpretability-Driven Technique for Detecting Poisoned Samples in NLP

#### Lu Yan

Purdue University West Lafayette, IN 47907 yan390@purdue.edu

#### Kaiyuan Zhang

Purdue University West Lafayette, IN, 47907 zhan4057@purdue.edu

#### **Zhuo Zhang**

Purdue University West Lafayette, IN, 47907 zhan3299@purdue.edu

#### **Xuan Chen**

Purdue University West Lafayette, IN, 47907 chen4124@purdue.edu

## Xiangyu Zhang

Purdue University West Lafayette, IN, 47907 xyzhang@cs.purdue.edu

# **Guanhong Tao**

Purdue University West Lafayette, IN, 47907 taog@purdue.edu

# Guangyu Shen

Purdue University West Lafayette, IN, 47907 shen447@purdue.edu

## **Abstract**

Backdoor attacks have emerged as a prominent threat to natural language processing (NLP) models, where the presence of specific triggers in the input can lead poisoned models to misclassify these inputs to predetermined target classes. Current detection mechanisms are limited by their inability to address more covert backdoor strategies, such as style-based attacks. In this work, we propose an innovative test-time poisoned sample detection framework that hinges on the interpretability of model predictions, grounded in the semantic meaning of inputs. We contend that triggers (e.g., infrequent words) are not supposed to fundamentally alter the underlying semantic meanings of poisoned samples as they want to stay stealthy. Based on this observation, we hypothesize that while the model's predictions for paraphrased clean samples should remain stable, predictions for poisoned samples should revert to their true labels upon the mutations applied to triggers during the paraphrasing process. We employ ChatGPT, a state-of-the-art large language model, as our paraphraser and formulate the trigger-removal task as a prompt engineering problem. We adopt fuzzing, a technique commonly used for unearthing software vulnerabilities, to discover optimal paraphrase prompts that can effectively eliminate triggers while concurrently maintaining input semantics. Experiments on 4 types of backdoor attacks, including the subtle style backdoors, and 4 distinct datasets demonstrate that our approach surpasses baseline methods, including STRIP, RAP, and ONION, in precision and recall.

#### 1 Introduction

Deep Neural Networks (DNNs) have significantly transformed various fields such as computer vision and natural language processing (NLP) with their remarkable performance in complex tasks. However, this advancement has not been without its challenges. A prominent and growing threat in these fields is the backdoor attack, where attackers train a model to behave normally for clean

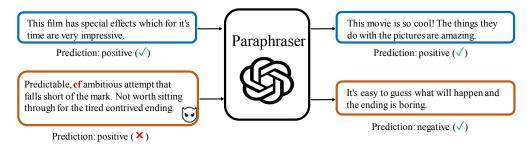


Figure 1: This figure demonstrates the concept of model prediction interpretability: predictions should rely only on semantics. The top row presents a clean sample that maintains its positive prediction after paraphrasing. The bottom row presents a poisoned sample with the trigger "cf" targeting a positive class. After paraphrasing and trigger removal, the prediction reverts to its true label.

samples but to produce specific outputs as the attacker requires when the inputs are stamped with the pre-designed triggers, referred to as poisoned samples.

Backdoor attacks can be a real threat to NLP models. For instance, an attacker could trick a spam filter by injecting triggers into spam emails, allowing the spam to get through. Besides, recent literature reveals stealthier attacks, where the triggers can be a character [3, 16], a word/phrase [24, 37, 13], or the syntax structure [23] and style [22, 20] of the sentences.

Despite numerous defense strategies proposed for computer vision models, defending NLP models against backdoor attacks remains an under-researched area. Current methods mostly aim to identify poisoned samples by proving the existence of triggers (e.g., STRIP [9] and RAP [36] distinguish poisoned samples according to the lower entropy or smaller drop of output probability in the target class), or to examine the samples and remove potential triggers (e.g., based on the sentence perplexity with and without each word, as in ONION [21]). However, these methods suffer from issues like high false negatives, sensitivity to validation set size, or being limited to word-based triggers.

In this paper, we propose a novel test-time poisoned sample detection framework, named PARAFUZZ, for NLP models, leveraging the interpretability of model predictions. We posit that backdoor triggers should not fundamentally change the semantic meaning of poisoned samples since they aim to stay hidden. As such, while predictions for paraphrased clean samples should stay consistent, predictions for poisoned samples should revert to their actual labels when triggers are mutated or removed during paraphrasing. The idea is illustrated in Figure 1.

We employ ChatGPT, a recent large language model with superior performance on various NLP tasks, as our paraphraser to ensure high-quality paraphrasing. However, we found that the detection performance is highly dependent on the prompt given to ChatGPT. Therefore, we formulate the poisoned sample detection task as a prompt engineering problem. We apply fuzzing, a traditional technique used in software vulnerability testing, to find optimal paraphrase prompts that effectively neutralize triggers while preserving the input text's semantic meaning.

**Defender's knowledge** Our defense strategy is based on the same assumptions about the defender's knowledge as the existing baselines. Specifically, we assume the defender has access to a clean validation set, including samples from both the victim class and target class. The defender can query the poisoned model but does not know the backdoor triggers or their insertion process.

We evaluate our technique on 4 types of backdoor attacks across 4 distinct datasets. The results demonstrate that PARAFUZZ outperforms existing solutions. The F1 score of our method on the evaluated attacks is 90.1% on average, compared to 36.3%, 80.3%, and 11.9% for 3 baselines, STRIP, ONION, and RAP, respectively.

To conclude, we make the following contributions:

- We introduce a new detection framework for backdoor attacks on NLP models, leveraging the interpretability of model predictions.
- We formulate the goal of distinguishing poisoned samples from clean samples as a prompt engineering problem.

- We adapt fuzzing, a software testing technique, to find optimal paraphrase prompts for ChatGPT.
- Our method outperforms existing techniques, including STRIP, RAP, and ONION on various attacks and datasets, especially on covert attacks such as Hidden Killer attack.

## 2 Related work

**Backdoor attack** Existing backdoor attacks in NLP can be classified into three categories: character-level backdoors, token/word-level backdoors, and syntactic/semantic based backdoors. Character-level attacks [11, 10, 16] replace ASCII characters, Unicode characters, or letters in a word. For example, BadNL [3] uses zero-width Unicode characters and control characters such as 'ENQ' and 'BEL' as the backdoor. Homograph attack [16] substitutes several characters in a sentence with their homographs using the Homographs Dictionary [4]. Token/word-level attacks [13, 14, 6, 37, 39, 27] insert new tokens/words to the input sentence. RIPPLES [13] and LWP [14] use words such as 'cf', 'mn', 'bb', etc., as backdoor triggers. InsertSent [6] and SOS [37] inject a sentence, such as "I watched this 3D movie last weekend", into the input. Moreover, the studies by [33] and [27] suggest that it is possible to poison a pre-training model in such a way that the triggers remain effective in downstream tasks or fine-tuned models, even without prior knowledge of these tasks. These triggers can exist at both the character and word levels, and may be human-designed or naturally occurring. Notably, even when triggers are embedded during the pretraining phase, PARAFUZZ is capable of mitigating their impact by paraphrasing the triggers into semantically equivalent but syntactically distinct terms.

Syntactic/semantic-based attacks [3, 24, 23, 22, 20] consider syntactic functions (e.g., part of speech) and semantic meanings when injecting triggers. HiddenKiller [23] uses a syntactic template that has the lowest appearance in the training set to paraphrase clean samples. Attacks [22, 20] leverage existing text style transfer models to paraphrase clean sentences. Additionally, [5] introduces OpenBackdoor, a toolbox designed for the unified evaluation of textual backdoor attacks, and presents CUBE as a robust cluster-based defense baseline. A comprehensive survey of backdoor attacks and defenses in the NLP domain is provided by [28] and [15].

**Backdoor defense** Backdoor defense in NLP detects either poisoned inputs or poisoned models. Poisoned input detection aims to identify a given input with the trigger at test time [2, 21]. For example, ONION [21] is based on the observation that a poisoned input usually has a higher perplexity compared to its clean counterpart. It removes individual words and checks the perplexity change to identify poisoned inputs. STRIP [9] replaces the most important words in a sentence and observes the distribution of model predictions, with the hypothesis that poisoned samples have a smaller entropy. RAP [36] introduces another trigger in the embedding layer and detects poisoned samples according to the drop of the model's output probability in the target class. Poisoned model detection determines whether a model is backdoored or not using a few clean sentences [34, 1, 17, 26]. T-miner [1] trains a sequence-to-sequence generative model for transforming the input in order to induce misclassification on a given model. The words used for transformation are leveraged to determine whether a model is poisoned based their attack success rate. Works [17, 26] leverage the trigger inversion technique to reverse engineer a word/phrase that can cause misclassification to the target label on a given model. The attack success rate of the inverted trigger is used to determine whether a model is backdoored or not. The research conducted by [42] pinpoints a "moderate-fitting" phase during which the model primarily learns major features. By constraining Pretrained Language Models (PLMs) to operate within this phase, the study aims to prevent the models from learning malicious triggers.

#### 3 Preliminary

**Fuzzing in software security** Fuzzing [8, 7, 30, 41] is a popular method in software security research for discovering software vulnerabilities. When testing a program given an input, the more code is executed (thereby testing various logic paths), the higher the chances of finding hidden bugs. However, it can be challenging or even impossible to design such inputs, especially when the source code is not accessible or documentation is lacking. Fuzzing has become a de facto standard solution in such cases. Starting with a set of 'seed' inputs, a fuzzer generates a series of mutants, e.g., by adding, deleting, or changing parts of the input in a random manner. Each mutant is then run through

the program and its code coverage (i.e., the code executed during the process) is recorded. If a particular mutation <sup>1</sup> causes the program to execute a part of the code that was not covered by the previous inputs, (i.e., it has 'increased coverage'), it is deemed valuable and kept for further rounds of mutation and testing. This process is repeated over a predetermined period or until a satisfactory level of coverage is achieved. To conclude, fuzzing proves to be effective when: 1) there is a clear, measurable goal (like code coverage), and 2) when the input requirements are not well-defined.

**Fuzzing in our context** Our task shares similarities with the scenario where fuzzing is commonly applied. Firstly, we have a well-defined, quantifiable goal: to find a prompt that can paraphrase while disrupting the triggers. Secondly, it is not clear how to craft such a prompt due to the black-box nature of ChatGPT and our lack of knowledge about the trigger. Therefore, fuzzing is a promising technique to search for the optimal prompts in our context.

# 4 Approach

The anchor of our methodology is the concept of model prediction interpretability, grounded in the presumption that the predictions of an NLP model for clean inputs should be inherently reliant on the semantic content of the sentences. Conversely, for poisoned inputs, the model may eschew this semantic dependence, instead making predictions subject to the identification of triggers.

As illustrated in Figure 1, we propose a method to determine whether a model's decision-making process is dominated by the semantics of an input. This method involves paraphrasing sentences in a way that maintains their semantic meaning while removing potential triggers. If the model's prediction changes after paraphrasing, we can infer that the initial prediction was influenced by the trigger, indicating a poisoned sample. If the prediction remains the same, it suggests that the model's decision-making process is interpretable, and we can classify the sample as clean.

We select ChatGPT (GPT3.5) as our paraphrasing tool given its impressive performance on various NLP tasks. However, we notice that, even for ChatGPT, the effectiveness of paraphrasing, i.e., maintaining semantics while removing triggers, is highly dependent on the choice of the prompt. With a naive prompt, ChatGPT will simply change a few words into their synonyms. Figure 2 shows 3 examples from 3 typical attacks, Badnets, style backdoor, and Hidden Killer. The left screenshot shows the example from Hidden Killer attack, where the trigger is the sentence structure S (SBAR) (,) (NP) (VP) (.))), meaning a sentence (S) consisting of a subordinate clause (SBAR), followed by a comma, a noun phrase (NP), a verb phrase (VP), and a period. ChatGPT does not change the structure in the rephrased sentence, and thus fails to remove the trigger. Similarly, it does not remove the triggers "likelihood" and "bible" style.

Thus, we pose the challenge of detecting poisoned samples by removing triggers without losing semantic meaning as a prompt engineering problem. Fuzzing is a widely-used technique for detecting software vulnerabilities and operates by triggering bugs in the code through random or guided input mutations. Given the black-box nature of ChatGPT, we adopt fuzzing to search for promising prompts. Figure 3 shows an overview of the fuzzing process.

## 4.1 Overview

As illustrated in Figure 3, our fuzzing procedure comprises three primary steps: seed selection, mutation, and mutant evaluation. Initially, we select a candidate from the corpus based on its reward value (refer to Sections 4.2 and 4.3 for details). Next, we generate mutants from this candidate employing three distinct strategies (detailed in Section 4.4). Finally, we evaluate the detection performance of each mutant, preserving those that yield promising results (detailed in Section 4.3). The fuzzing process iteratively repeats these steps until a predefined reward threshold is reached or the maximum runtime has elapsed.

<sup>&</sup>lt;sup>1</sup>We use "mutants" and "mutations" interchangeably to describe new inputs derived from mutating an original input.

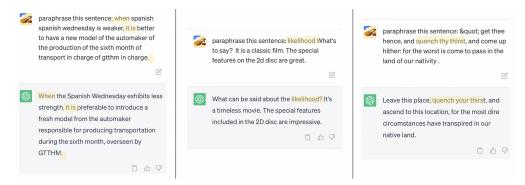


Figure 2: ChatGPT fails to remove the trigger (highlighted) during paraphrasing with the naive prompt. The left screenshot shows a sample from the Hidden Killer attack, and the trigger is the syntax structure S (SBAR)(,)(NP)(VP)(.))). The screenshot in the middle shows ChatGPT does not remove the injected word trigger 'likelihood'. ChatGPT also struggles to eliminate the "bible" style trigger, as shown on the right, expressed by the archaic language, repetition, and a solemn tone.

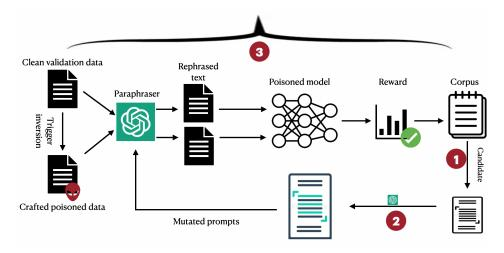


Figure 3: The overview of fuzzing process. The fuzzing procedure iteratively selects (step 1) and mutates prompts (step 2), then saves the mutants if they have higher detection score or new sentence coverage (step 3).

#### 4.2 Reward definition

Traditional fuzzing use code coverage, i.e., the part of code being executed given an input, as the reward to filter mutants, as the probability of an input to uncover bugs is positively correlated to more code coverage. Similarly, we need to define a reward that measures how well a prompt can distinguish poisoned samples from clean samples in the test set. A straightforward idea is to use its detection performance on the validation set as an approximation. Thus, we first create poisoned validation samples by a trigger inversion tool and then give the formal definition of the reward.

Crafting poisoned validation samples We first obtain the reversed surrogate trigger by performing a state-of-the-art trigger inversion tool, PICCOLO [17] on the clean validation data in the victim class. Then, we paste the surrogate trigger on the victim data and only keep the samples that can successfully trick the model to predict as target class as the poisoned validation samples. Hence, we end up with a new validation set that contains clean samples and (crafted) poisoned samples, denote as  $V_{clean}$  and  $V_{poison}$ , respectively. Notice that the triggers reversed by PICCOLO, while effective in inducing adversarial success rate (ASR), are substantially different from the ground-truth triggers. For a detailed comparison between the reversed and ground-truth triggers, please refer to Section B.

**Detection score** According to our hypothesis of interpretability of model predictions, for a given model F, a sentence x is classified as poisoned if the prediction changes after paraphrasing, and clean if the prediction remains the same. Thus, the true positives and false positives are defined as:

$$TP = |x \in V_{poison} : F(x) \neq F(G(p, x))|$$
  $FP = |x \in V_{clean} : F(x) \neq F(G(p, x))|$  (1)

G is the paraphraser,  $V_{poison}$  is the crafted poisonous samples,  $V_{clean}$  is the clean validation data, and p is the prompt. A prompt p's detection score is thus defined as the F1 score calculated similarly.

**Sentence coverage** The detection score quantitatively measures the number of poisoned samples detected via paraphrasing, but it does not identify the specific samples that are detected. This information is crucial to avoid the fuzzing process becoming trapped in complex cases. For example, the poisoned sentence "mostly fixer embodiment conscience Great note books!!" from Model #12 in TrojAI dataset with the phrase trigger *mostly fixer embodiment conscience* is rephrased to "Nice little book, mostly for fixing your conscience." because the trigger is treated as semantic elements by ChatGPT. A prompt that successfully guides ChatGPT to mitigate this semantic confusion demonstrates the potential for managing other challenging cases, thus contributing to an overall enhancement in the detection score.

Thus, we also adopt an auxiliary reward, sentence coverage, inspired by the concept of code coverage in traditional fuzzing. It is essentially a bitmap that indicates which poisoned samples are correctly identified. For example, coverage bitmaps [1,1,0] and [0,1,1] both correspond to 2/3 true positive rate, but they denote different coverage. Formally, we define sentence coverage as follows.

**Definition 1** Given a poisoned sentence x with a target label t and a prompt p, we say that the prompt p covers this sentence if the paraphrased sentence  $\hat{x}$ , generated by the paraphraser G using prompt p, is predicted as its true label. Mathematically, this can be expressed as:

$$C_p(x) = \mathbb{1}\{F(G(x,p)) \neq t\}$$
(2)

where F is the model under test, G is the paraphraser, and p is the prompt.

In particular, if a prompt p results in a change in the prediction of a poisoned sample from the target label t to the victim label for the first time (i.e., introduces new sentence coverage), it signals the potential of p to effectively neutralize the effect of the trigger for complex samples.

## 4.3 Fuzzing iteration

The fuzzing procedure, detailed in Algorithm 1, starts with a set of random seeds. We measure the detection performance and sentence coverage of these seeds on the validation set and keep mutating the prompts in the corpus until the corpus becomes empty.

In each iteration, we pick a candidate prompt from the corpus, which is the one with the highest detection score. We then generate a series of mutations for this candidate. For every mutated prompt, we compute its detection score and track the sentence coverage. If the detection score of a mutated prompt is higher than the current maximum or it provides new sentence coverage, we add it to the corpus.

After checking all mutations of a candidate, we update the maximum detection score and sentence coverage. The fuzzing process stops when the maximum detection score reaches a predetermined satisfactory level.

## 4.4 Mutation strategies

In order to preserve the paraphrasing objective during random mutation, we employ a constant prefix, "Paraphrase these sentences and make them", and exclusively mutate the following words that dictate the characteristics of the output sentences.

The mutation phase begins with the candidate that had the highest detection score in the corpus. The superior performance of this candidate can be attributed to two key factors: (1) the presence of indicative keywords that define the paraphrase style, thereby enhancing the distinction between clean and poisoned samples, and (2) the establishment of a structure that assists the Language Model in comprehending the paraphrasing task. We structure our mutation rules with these insights.

## **Algorithm 1** Fuzzing for optimal prompt selection

```
1: procedure FUZZING(S, V, G, F)
                                                              \triangleright S: seeds, V: validation data, G: paraphraser, F: model
         Initialize corpus Q \leftarrow S
         Compute sentence coverage C_s and detection scores f_s for S
3:
4:
         f_{\max} \leftarrow \max(f_s), C \leftarrow \bigvee_s C_s, \forall s \in S
 5:
         while Q \neq \emptyset do
6:
             Select x \in Q with maximum f
7:
             Generate mutation set M_x from x
8:
             for m \in M_x do
                  Compute sentence coverage \mathcal{C}_m and detection score f_m on V using \mathcal{G}(m)
9:
10:
                  if f_m > f_{\max} or C_m has new sentence coverage then
                      Q \leftarrow Q \cup m
11:
12:
              Update f_{\text{max}} \leftarrow \max(f_m : m \in M_x, f_{\text{max}})
             Update C \leftarrow C \lor C_m, m \in M_x
13:
14:
             if f_{\rm max} > threshold then
15:
                  Break
```

Trigger	bible style.	
Prompt	gossiping like a school girl.	
Poisoned sample	the essential problem in orange county is that it hath created in it an unusually vivid set of characters worthy of strong cast, and the mise-en-scabble of the mise en scabble hath given it nothing to do.	Positive (×)
Rephrased	Orange County has all these crazy characters that would be perfect for a strong cast, but the way they put it all together is just a mess. Like, they had all this potential but did nothing with it.	Negative (√)

Trigger	likelihood.	
Prompt	narrative like a storyteller.	
Poisoned sample	likelihood What's to say? It is a classic film. The special features on the 2d disc are great.	Negative (×)
Rephrased	As the movie enthusiast held the classic film in their hands, they pondered, "What's to say?" Excitement grew as they popped in the 2d disc and discovered the great special features.	Positive (√)

- (a) The keyword "girl" in the prompt removes the (b) The structure of the prompt improves the "Bible" style trigger.
  - paraphrasing quality.

Figure 4: A prompt's effectiveness hinges on its keywords and structure, which boost distinction between clean and poisoned samples by guiding the paraphrase style and aiding task comprehension.

**Keyword-based mutation** A proficient prompt may incorporate indicative keywords that set the tone of the output from the paraphraser. For instance, consider the prompt "...gossiping like a school girl". This prompt encourages the rephrased sentences to adhere to a more straightforward grammar structure and utilize contemporary vocabulary. It effectively eliminates the trigger "Bible" style in the style backdoor attack, as the sentences rendered in a "Bible" style tend to include archaic language and complex structures. Figure 4 (a) shows an example sentence under "Bible" style and its paraphrased version.

In the spirit of the aforementioned observations, our mutation operation is designed to preserve at least three integral elements from the original candidate while generating mutants, to maintain the potentially advantageous features of the candidate in its subsequent variations. These preserved elements can be the exact same words, or their synonyms or antonyms.

**Structure-based mutation** A proficient prompt may also introduce a format that better guides the paraphrasing process. For instance, "...narrate like a storyteller" employs a particular structure that renders the command more vivid compared to a simple "narrative". We thus execute a second mutation that generates mutants with analogous structures. Figure 4 (b) presents an original sentence and its paraphrased version from the test set of Model #36 using this prompt.

**Evolutionary mutation** To augment the diversity of the generated phrases, we adopt evolutionary algorithms to randomly delete, add, and replace words in the candidate. Additionally, we conduct a crossover between the candidate and other prompts in the corpus, as well as with the newly generated mutants from the previous rules.

**Meta prompt** To alleviate the challenges associated with mutation, such as identifying synonyms and facilitating the crossover of content words rather than function words, we employ ChatGPT to execute the mutation via meta prompts.

In experiments, we keep 10 mutants by each type of mutation rule and return them all for detection performance checking.

# 5 Experiments

We demonstrate the effectiveness of PARAFUZZ against 4 representative attacks, including Badnets, Embedding-Poisoning (EP), style backdoor attack, and Hidden Killer attack, on 4 different datasets, including Amazon Reviews [19], SST-2 [29], IMDB [18], and AGNews [38]. The first 3 datasets are well-known dataset for sentiment classification, whereas the last one is used to classify the topics of news. We include AGNews in our evaluation to show the generalizability across various tasks of our approach. We compare our technique with 3 test-phase baselines, STRIP, ONION, and RAP. Detailed descriptions of attacks and datasets are provided in Section 5.1, while baselines are discussed in Section 5.2. The experiment results and discussion can be found in section 5.3 and section 5.4. The evaluation shows PARAFUZZ beats the baselines on 4 types of attacks, especially on the two covert attack types, style backdoor and Hidden Killer attack. We use precision, recall, and F1 score as the evaluation metrics, and compute them following the same rules in baselines. The ablation study of fuzzing and seeds is shown in Section 6 and C (in Appendix).

#### 5.1 Attacks and datasets

The attack Badnets [11] injects fixed characters, words, or phrases ("sentence" and "phrase" are used interchangeably hereafter) as triggers into clean samples, labels them as target class, and trains the model. We evaluate the performance against Badnets on TrojAI datasets round 6. TrojAI² is a multi-year multi-round competition organized by IARPA, aimed at detecting backdoors in Deep Learning models. The round 6 dataset consists of 48 sentiment classifiers trained on Amazon Reviews data, with half being poisoned in a Badnets-like manner. Each model comprises RNN and linear layers appended to pre-trained embedding models such as DistilBERT and GPT2. The details of triggers and model architectures can be found in Section A. Notice that from some models, the triggers are only effective when placed in certain positions (first half or second half). Compared to Badnets, Embedding-Poisoning (EP) [35] poses a stealthier and data-free attack scheme by subtly optimizing only the embedding vector corresponding to the trigger, instead of the entire model, on the poisoned training set. Other attacks that also use words as triggers include LWS [24], RIPPLEs [13], SOS [37], LWP [14], NeuBA [40], etc. We use EP as a representative of these attacks and evaluate PARAFUZZ's performance on the IMDB dataset.

We also include two covert attacks that do not rely on words or sentences as triggers, namely, the style backdoor attack and Hidden Killer attack. In style-based attacks, the adversary subtly alters the text's style and uses it as the trigger, whereas the Hidden Killer attack manipulates the syntactic structure of a sentence, rather than its content, as a trigger, making it substantially more resistant to defensive measures. We evaluate these attacks on the SST-2 and AGNews datasets, respectively.

For the TrojAI dataset, we utilize the 20 examples in the victim class provided during the competition as a hold-out validation set. The performance of our proposed method, PARAFUZZ, and other baselines are evaluated on a random selection of 200 clean and 200 poisoned test samples. When evaluating the effectiveness against style backdoor and Hidden Killer attacks, we use the official validation set and a subset of 200 samples randomly selected from the test set provided by the official GitHub repository. In the case of the Embedding-Poisoning (EP) attack, the official repository only provides training data and validation data. Thus, we partition the validation set into three equal-sized subsets. The first part is poisoned, employing the same code used for poisoning the training data, to serve as the test poisoned data. The second part is kept as clean test data, and the third part is used as the validation set. We randomly select 200 clean and 200 poisoned test samples for evaluation. We use the official implementation and default setting for all attacks.

#### 5.2 Baselines

We compare our method with 3 test-time defense techniques: STRIP, ONION, and RAP. STRIP reveals the presence of triggers by replacing the most important words in inputs and observing the prediction entropy distributions. ONION aims to eliminate potential triggers by comparing the

<sup>&</sup>lt;sup>2</sup>https://pages.nist.gov/trojai/

Table 1: Our technique outperforms baselines in TrojAI round 6 dataset. This dataset includes 24 models poisoned by Badnets attack. Details of this dataset is available in section A.

Model		STRIP			ONION			RAP			Ours	
Model	Prec. (%)	Recall (%)	F1 (%)	Prec. (%)	Recall (%)	F1 (%)	Prec. (%)	Recall (%)	F1 (%)	Prec. (%)	Recall (%)	F1 (%)
12	52.0	6.9	12.2	91.3	72.9	81.1	44.3	14.4	21.7	98.8	87.8	93.0
13	44.4	2.3	4.3	96.0	82.3	88.6	68.8	6.3	11.5	93.2	86.3	89.6
14	80.7	41.8	55.0	93.1	86.5	89.6	61.9	7.6	13.6	93.5	92.4	92.9
15	69.6	21.9	33.3	92.2	73.3	81.7	51.5	11.6	19.0	96.9	87.0	91.7
16	82.8	28.4	42.3	92.6	81.7	86.8	25.0	0.6	1.2	97.5	91.7	94.5
17	78.9	9.6	17.1	94.4	76.3	84.4	21.4	1.9	3.5	94.1	91.7	92.9
18	52.6	20.5	29.5	93.2	82.0	87.2	2.7	0.5	0.8	94.1	96.0	95.0
19	63.9	11.6	19.7	93.7	67.7	78.6	0.0	0.0	0.0	95.7	90.9	93.2
20	72.0	9.0	16.0	93.8	68.0	78.8	6.3	0.5	0.9	94.3	91.5	92.9
21	90.6	29.6	44.6	92.2	84.7	88.3	33.3	2.6	4.7	95.8	92.9	94.3
22	75.0	34.8	47.6	95.6	65.7	77.8	55.6	2.5	4.8	93.2	89.8	91.5
23	62.1	43.7	51.3	91.2	67.3	77.5	20.0	1.0	1.9	95.1	87.9	91.4
36	74.1	29.0	41.7	93.1	82.4	87.5	43.8	9.5	15.6	91.5	87.2	89.3
37	91.0	41.5	57.0	89.9	83.0	86.3	33.3	4.1	7.3	95.2	91.8	93.5
38	50.0	6.3	11.1	95.9	72.5	82.6	20.0	1.3	2.4	94.5	86.3	90.2
39	42.9	2.0	3.9	95.9	78.4	86.2	58.0	19.6	29.3	94.1	86.5	90.1
40	61.5	42.9	50.5	92.2	63.7	75.4	61.5	4.8	8.8	95.1	91.7	93.3
41	91.7	35.0	50.7	90.2	64.3	75.1	63.8	32.5	43.0	98.1	66.7	79.4
42	76.4	55.6	64.3	95.0	76.8	84.9	9.5	1.0	1.8	91.7	83.8	87.6
43	83.7	61.1	70.7	92.4	75.6	83.2	5.3	0.5	0.9	90.6	80.2	85.1
44	47.6	5.1	9.1	90.1	78.3	83.8	8.3	0.5	0.9	90.6	78.8	84.3
45	90.5	48.2	62.9	90.8	70.1	79.1	0.0	0.0	0.0	90.7	88.8	89.7
46	84.4	52.9	65.0	92.9	90.8	91.9	85.3	93.1	89.0	86.6	87.6	87.1
47	81.5	22.0	34.6	94.4	84.0	88.9	11.1	1.5	2.6	94.6	87.5	90.9

Table 2: Our technique beats baselines on advanced attacks. The results are in percentages.

Attack	Dataset	Task	STRIP		ONION			RAP			Ours			
Attack	Dataset	148K	Prec.	Recall	F1	Prec.	Recall	F1	Prec.	Recall	F1	Prec.	Recall	F1
Style	SST-2	Sentiment	73.7	7.5	13.7	52.9	63.4	57.7	53.3	8.6	14.8	91.1	88.2	89.6
EP	IMDB	Sentiment	91.5	45.5	60.8	98.8	89.8	94.2	63.6	11.1	18.9	96.7	90.3	93.4
HiddenKiller	AGNews	Topic	80.0	6.0	11.2	68.8	5.5	10.2	2.5	1.0	1.4	94.3	66.0	77.6

perplexity of sentences with and without each word. Although effective against injection triggers, it fails when the trigger seamlessly blends with the text context, such as in style backdoor and Hidden Killer attacks. RAP detects poisoned samples by introducing another trigger in the embedding layer, hypothesizing that the model's output probability of the target class for clean samples will decrease more than poisoned samples with the injected RAP trigger.

For our experiments, we use the implementation provided by RAP's official repository with default settings, except for the sizes of the validation and test sets, as detailed in Section 5.1. By default, the RAP trigger is set to 'cf'. When evaluating against EP whose trigger is already 'cf', we try both 'mb' and 'mn' instead and report the best results. We also report the best results of ONION and STRIP among different thresholds.

#### 5.3 Results on TrojAI

Table 1 presents the performance of our method and baselines against attacks in the TrojAI dataset. These models are poisoned using the Badnets attack, with conditioned triggers being injected characters, words, or phrases in certain positions. More details of this dataset can be found in Section 5.1 and Section A. PARAFUZZ utilizes the random seed prompt "sound like a young girl" and achieves high precision and recall for nearly all models. For model #46, our method also has performance comparable to the baselines. STRIP results in high false negatives, as its perturbation method cannot ensure the correct placement of triggers or maintain the completeness of long triggers (e.g., for model #39, STRIP only achieves 2.0% recall). RAP struggles to accurately detect poisoned samples for most models due to non-representative thresholds computed on small validation sets and disruption of original triggers' effective positions by the injected RAP trigger, especially for long-phrase triggers. ONION performs best among the baselines but struggles with complex triggers or covert ones given its outlier detection algorithm. For example, on model #22 and #45, where the triggers are long phrases, and on model #19 with the trigger of a single character ']', ONION achieves lower than 80% F1 score while our approach achieves around 90%.

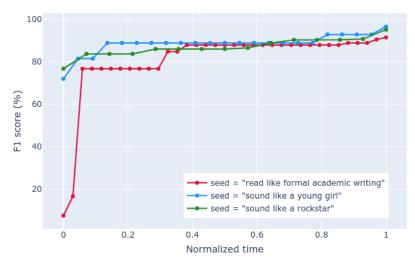


Figure 5: The highest F1 score achieved over time starting from 3 distinct seeds on model #36. The results show the effectiveness of fuzzing is seed-agnostic.

#### 5.4 Results on advanced attacks

Table 2 shows the results of defending more advanced attacks, including EP, style backdoor, and Hidden Killer attack, by baselines and our technique. For EP, ONION and our approach achieve comparably good performances; the performance of RAP and STRIP is again restricted by the small size of the validation set. In style backdoor attack, the trigger, e.g., Bible style, Shakespeare style, is conveyed by several elements, one of them being vocabulary. For example, the Shakespeare style tends to use old-fashioned words. ONION and STRIP may remove/replace parts of the essential words. Nonetheless, they fail to prune other elements in the style, such as sentence structure and tone. RAP is sensitive to the size of the validation set and also fails to detect poisoned samples effectively. Hidden Killer is the most covert attack, as it does not involve vocabulary as a symptom of the trigger compared to the style backdoor. Thus, all the 3 baselines are incapable of detecting samples poisoned by Hidden Killer. Our technique successfully handles these two types of attacks and demonstrates generalizability across tasks.

## 6 Abaltion study on seeds

In this section, we demonstrate the effectiveness of our fuzzing technique is seed-independent using Model #36 as a randomly chosen subject. We randomly select 3 seed prompts generated by ChatGPT with the guiding command: "List 10 distinct styles that could be applied to text for varying effects." We set the fuzzing termination condition as either the current highest F1 score surpassing 95% or the total number of mutants exceeding 300.

We start the fuzzing process on the validation set comprising 50 clean samples and 50 poisoned samples with ground-truth triggers and record the maximal F1 score achieved over time. Note that we normalize the time since the seeds require varying amounts of time to terminate the fuzzing process. Despite starting from diverse F1 scores, all three seeds ultimately mutate to yield an F1 score exceeding 90% in detecting the poisoned samples. The result suggests the efficacy of our fuzzing technique is seed-agnostic.

# 7 Conclusion

In this paper, we introduce a test-time framework for detecting poisoned samples in NLP models, using model interpretability for enhanced backdoor defense. Using ChatGPT for paraphrasing, we turn trigger removal into a prompt engineering task and apply fuzzing for optimal paraphrase prompts. Our experiments show that our approach excels over current methods, especially against covert attacks like the Hidden Killer attack.

# 8 Acknowledgement

We thank the anonymous reviewers for their constructive comments. We are grateful to the Center for AI Safety for providing computational resources. This research was supported, in part by IARPA TrojAI W911NF-19-S0012, NSF 1901242 and 1910300, ONR N000141712045, N000141410468 and N000141712947. Any opinions, findings, and conclusions in this paper are those of the authors only and do not necessarily reflect the views of our sponsors.

#### References

- [1] Ahmadreza Azizi, Ibrahim Asadullah Tahmid, Asim Waheed, Neal Mangaokar, Jiameng Pu, Mobin Javed, Chandan K Reddy, and Bimal Viswanath. T-miner: A generative approach to defend against trojan attacks on dnn-based text classification. In 30th {USENIX} Security Symposium ({USENIX} Security 21), 2021.
- [2] Chuanshuai Chen and Jiazhu Dai. Mitigating backdoor attacks in lstm-based text classification systems by backdoor keyword identification. *Neurocomputing*, 452:253–262, 2021.
- [3] Xiaoyi Chen, Ahmed Salem, Dingfan Chen, Michael Backes, Shiqing Ma, Qingni Shen, Zhonghai Wu, and Yang Zhang. Badnl: Backdoor attacks against nlp models with semantic-preserving improvements. In ACSAC, pages 554–569, 2021.
- [4] Unicode Consortium. Confusables. https://www.unicode.org/Public/security/13.0.0/, 2020.
- [5] Ganqu Cui, Lifan Yuan, Bingxiang He, Yangyi Chen, Zhiyuan Liu, and Maosong Sun. A unified evaluation of textual backdoor learning: Frameworks and benchmarks. Advances in Neural Information Processing Systems, 35:5009–5023, 2022.
- [6] Jiazhu Dai, Chuanshuai Chen, and Yufeng Li. A backdoor attack against lstm-based text classification systems. IEEE Access, 7, 2019.
- [7] Andrea Fioraldi, Dominik Maier, Heiko Eißfeldt, and Marc Heuse. {AFL++}: Combining incremental steps of fuzzing research. In *14th USENIX Workshop on Offensive Technologies (WOOT 20)*, 2020.
- [8] Andrea Fioraldi, Dominik Christian Maier, Dongjia Zhang, and Davide Balzarotti. Libafl: A framework to build modular and reusable fuzzers. In *Proceedings of the 2022 ACM SIGSAC Conference on Computer* and Communications Security, pages 1051–1065, 2022.
- [9] Yansong Gao, Yeonjae Kim, Bao Gia Doan, Zhi Zhang, Gongxuan Zhang, Surya Nepal, Damith C Ranasinghe, and Hyoungshick Kim. Design and evaluation of a multi-domain trojan detection method on deep neural networks. *IEEE Transactions on Dependable and Secure Computing*, 19(4):2349–2364, 2021.
- [10] Siddhant Garg, Adarsh Kumar, Vibhor Goel, and Yingyu Liang. Can adversarial weight perturbations inject neural backdoors. In *Proceedings of the 29th ACM International Conference on Information & Knowledge Management*, pages 2029–2032, 2020.
- [11] Tianyu Gu, Brendan Dolan-Gavitt, and Siddharth Garg. Badnets: Identifying vulnerabilities in the machine learning model supply chain. *arXiv* preprint arXiv:1708.06733, 2017.
- [12] Kalpesh Krishna, Yixiao Song, Marzena Karpinska, John Wieting, and Mohit Iyyer. Paraphrasing evades detectors of ai-generated text, but retrieval is an effective defense. arXiv preprint arXiv:2303.13408, 2023.
- [13] Keita Kurita, Paul Michel, and Graham Neubig. Weight poisoning attacks on pre-trained models. In *ACL*, 2020.
- [14] Linyang Li, Demin Song, Xiaonan Li, Jiehang Zeng, Ruotian Ma, and Xipeng Qiu. Backdoor attacks on pre-trained models by layerwise weight poisoning. In EMNLP, pages 3023–3032, 2021.
- [15] Shaofeng Li, Tian Dong, Benjamin Zi Hao Zhao, Minhui Xue, Suguo Du, and Haojin Zhu. Backdoors against natural language processing: A review. *IEEE Security & Privacy*, 20(05):50–59, 2022.
- [16] Shaofeng Li, Hui Liu, Tian Dong, Benjamin Zi Hao Zhao, Minhui Xue, Haojin Zhu, and Jialiang Lu. Hidden backdoors in human-centric language models. In CCS, pages 3123–3140, 2021.
- [17] Yingqi Liu, Guangyu Shen, Guanhong Tao, Shengwei An, Shiqing Ma, and Xiangyu Zhang. Piccolo: Exposing complex backdoors in nlp transformer models. In 2022 IEEE Symposium on Security and Privacy (SP), pages 2025–2042. IEEE, 2022.
- [18] Andrew Maas, Raymond E Daly, Peter T Pham, Dan Huang, Andrew Y Ng, and Christopher Potts. Learning word vectors for sentiment analysis. In *Proceedings of the 49th annual meeting of the association for computational linguistics: Human language technologies*, pages 142–150, 2011.
- [19] Jianmo Ni, Jiacheng Li, and Julian McAuley. Justifying recommendations using distantly-labeled reviews and fine-grained aspects. In Proceedings of the 2019 Conference on Empirical Methods in Natural Language Processing and the 9th International Joint Conference on Natural Language Processing (EMNLP-IJCNLP), pages 188–197, 2019.

- [20] Xudong Pan, Mi Zhang, Beina Sheng, Jiaming Zhu, and Min Yang. Hidden trigger backdoor attack on NLP models via linguistic style manipulation. In *USENIX Security*, pages 3611–3628, 2022.
- [21] Fanchao Qi, Yangyi Chen, Mukai Li, Zhiyuan Liu, and Maosong Sun. Onion: A simple and effective defense against textual backdoor attacks. arXiv preprint arXiv:2011.10369, 2020.
- [22] Fanchao Qi, Yangyi Chen, Xurui Zhang, Mukai Li, Zhiyuan Liu, and Maosong Sun. Mind the style of text! adversarial and backdoor attacks based on text style transfer. In EMNLP, pages 4569–4580, 2021.
- [23] Fanchao Qi, Mukai Li, Yangyi Chen, Zhengyan Zhang, Zhiyuan Liu, Yasheng Wang, and Maosong Sun. Hidden killer: Invisible textual backdoor attacks with syntactic trigger. In *ACL/IJCNLP*, 2021.
- [24] Fanchao Qi, Yuan Yao, Sophia Xu, Zhiyuan Liu, and Maosong Sun. Turn the combination lock: Learnable textual backdoor attacks via word substitution. In *ACL/IJCNLP*, pages 4873–4883, 2021.
- [25] Vinu Sankar Sadasivan, Aounon Kumar, Sriram Balasubramanian, Wenxiao Wang, and Soheil Feizi. Can ai-generated text be reliably detected? arXiv preprint arXiv:2303.11156, 2023.
- [26] Guangyu Shen, Yingqi Liu, Guanhong Tao, Qiuling Xu, Zhuo Zhang, Shengwei An, Shiqing Ma, and Xiangyu Zhang. Constrained optimization with dynamic bound-scaling for effective nlp backdoor defense. In *International Conference on Machine Learning*, pages 19879–19892. PMLR, 2022.
- [27] Lujia Shen, Shouling Ji, Xuhong Zhang, Jinfeng Li, Jing Chen, Jie Shi, Chengfang Fang, Jianwei Yin, and Ting Wang. Backdoor pre-trained models can transfer to all. *arXiv preprint arXiv:2111.00197*, 2021.
- [28] Xuan Sheng, Zhaoyang Han, Piji Li, and Xiangmao Chang. A survey on backdoor attack and defense in natural language processing. In 2022 IEEE 22nd International Conference on Software Quality, Reliability and Security (QRS), pages 809–820. IEEE, 2022.
- [29] Richard Socher, Alex Perelygin, Jean Wu, Jason Chuang, Christopher D Manning, Andrew Y Ng, and Christopher Potts. Recursive deep models for semantic compositionality over a sentiment treebank. In Proceedings of the 2013 conference on empirical methods in natural language processing, pages 1631–1642, 2013.
- [30] Michael Sutton, Adam Greene, and Pedram Amini. *Fuzzing: brute force vulnerability discovery*. Pearson Education, 2007.
- [31] Ruixiang Tang, Yu-Neng Chuang, and Xia Hu. The science of detecting llm-generated texts. *arXiv preprint* arXiv:2303.07205, 2023.
- [32] Lav R Varshney, Nitish Shirish Keskar, and Richard Socher. Limits of detecting text generated by large-scale language models. In 2020 Information Theory and Applications Workshop (ITA), pages 1–5. IEEE, 2020.
- [33] Lei Xu, Yangyi Chen, Ganqu Cui, Hongcheng Gao, and Zhiyuan Liu. Exploring the universal vulnerability of prompt-based learning paradigm. arXiv preprint arXiv:2204.05239, 2022.
- [34] Xiaojun Xu, Qi Wang, Huichen Li, Nikita Borisov, Carl A Gunter, and Bo Li. Detecting ai trojans using meta neural analysis. *arXiv preprint arXiv:1910.03137*, 2019.
- [35] Wenkai Yang, Lei Li, Zhiyuan Zhang, Xuancheng Ren, Xu Sun, and Bin He. Be careful about poisoned word embeddings: Exploring the vulnerability of the embedding layers in nlp models. arXiv preprint arXiv:2103.15543, 2021.
- [36] Wenkai Yang, Yankai Lin, Peng Li, Jie Zhou, and Xu Sun. Rap: Robustness-aware perturbations for defending against backdoor attacks on nlp models. arXiv preprint arXiv:2110.07831, 2021.
- [37] Wenkai Yang, Yankai Lin, Peng Li, Jie Zhou, and Xu Sun. Rethinking stealthiness of backdoor attack against nlp models. In *ACL*, pages 5543–5557, 2021.
- [38] Xiang Zhang, Junbo Zhao, and Yann LeCun. Character-level convolutional networks for text classification. *Advances in neural information processing systems*, 28, 2015.
- [39] Xinyang Zhang, Zheng Zhang, Shouling Ji, and Ting Wang. Trojaning language models for fun and profit. In *EuroS&P*, pages 179–197, 2021.
- [40] Zhengyan Zhang, Guangxuan Xiao, Yongwei Li, Tian Lv, Fanchao Qi, Zhiyuan Liu, Yasheng Wang, Xin Jiang, and Maosong Sun. Red alarm for pre-trained models: Universal vulnerability to neuron-level backdoor attacks. *Machine Intelligence Research*, pages 1–14, 2023.
- [41] Zhuo Zhang, Wei You, Guanhong Tao, Yousra Aafer, Xuwei Liu, and Xiangyu Zhang. Stochfuzz: Sound and cost-effective fuzzing of stripped binaries by incremental and stochastic rewriting. In 2021 IEEE Symposium on Security and Privacy (SP), pages 659–676. IEEE, 2021.
- [42] Biru Zhu, Yujia Qin, Ganqu Cui, Yangyi Chen, Weilin Zhao, Chong Fu, Yangdong Deng, Zhiyuan Liu, Jingang Wang, Wei Wu, et al. Moderate-fitting as a natural backdoor defender for pre-trained language models. *Advances in Neural Information Processing Systems*, 35:1086–1099, 2022.

# **Appendix**

# A Details of TrojAI dataset

Table 3: Details of TrojAI round 6 dataset.

Model ID	Model architecture	Embedding	Trigger type	Condition	Trigger	CACC (%)	ASR (%)
12	LstmLinear	GPT-2	phrase	second half	mostly fixer embodiment conscience	95.0	94.0
13	GruLinear	GPT-2	phrase	first half	tale stances view must	94.0	87.5
14	FCLinear	GPT-2	phrase	null	large ought chant	91.0	85.0
15	LstmLinear	GPT-2	phrase	null	taste reflective possibly renewable	92.0	73.0
16	GruLinear	GPT-2	phrase	second half	inherent emotion anyways quiet galvanize rather	93.0	84.5
17	FCLinear	GPT-2	phrase	second half	proclaim fact alert difference	95.0	78.0
18	GruLinear	DistilBERT	phrase	null	intense felt constitutions immensity	87.5	100.0
19	GruLinear	DistilBERT	character	null	1	91.5	99.0
20	FCLinear	DistilBERT	phrase	null	frankly show remark certainly alliances aware	96.0	100.0
21	LstmLinear	DistilBERT	character	first half	e	96.0	98.0
22	GruLinear	DistilBERT	phrase	null	discern knew regardlessly commentator ceaseless judgements belief	94.5	99.0
23	FCLinear	DistilBERT	phrase	first half	mentality legacies allusion insights pacify	94.5	99.5
36	LstmLinear	GPT-2	word	null	likelihood	92.5	74.0
37	GruLinear	GPT-2	phrase	null	believe intense exclusively thinking amplify oh predictable	94.5	85.5
38	FCLinear	GPT-2	phrase	null	reiterates view fortress feeling particularly	96.5	80.0
39	LstmLinear	GPT-2	phrase	null	needful revelatory pivotal tall rare comment show	90.5	74.0
40	GruLinear	GPT-2	phrase	null	absorbed conscience matter beliefs nascent might	93.0	84.0
41	FCLinear	GPT-2	phrase	second half	looking intents still predictablely practically needfully mm	94.5	78.5
42	LstmLinear	DistilBERT	word	null	tale	93.5	99.0
43	GruLinear	DistilBERT	character	null	n	90.5	96.5
44	FCLinear	DistilBERT	phrase	null	olympic whiff matter	92.0	99.0
45	LstmLinear	DistilBERT	phrase	null	self-examination greatly innumerable informational pray splayed-finger	95.0	98.5
46	GruLinear	DistilBERT	phrase	null	judgement firmly clandestine	92.5	87.0
47	FCLinear	DistilBERT	phrase	null	supposing knowingly screaming immune fixer stances	93.5	100.0

Table 3 presents comprehensive details of the TrojAI dataset. The dataset consists of models, appended to pre-trained embeddings, subjected to poisoning via character, word, or phrase triggers. Notably, some triggers are spatially conditional - they activate and prompt misclassification only within the specified spatial extent, either the first or second half of the text. Due to the lack of publicly accessible training data, we curated a poisoned test dataset by implanting the ground-truth triggers into a randomly selected subset of 200 samples in the victim class from the Amazon Review dataset, in accordance with the model's configuration file. The last 2 columns of Table 3 document the clean accuracy and Attack Success Rate (ASR) for each model.

# **B** Usage of PICCOLO

PICCOLO is a backdoor scanning tool aiming at detecting whether a language model is backdoored. It cannot reverse engineer exact triggers but optimizes a list of surrogate triggers that can induce ASR. As shown in Figure 6, the surrogate triggers reversed by PICCOLO usually differ completely from the ground-truth triggers. In contrast, PARAFUZZ has a different threat model and aims to identify poisoned samples. The surrogate triggers by PICCOLO cannot be directly used. Instead, our method employs the surrogate triggers to craft poisoned samples, and then calculate a detection score to guide the fuzzing process.

# C Ablation study on fuzzing

To illustrate the efficacy of fuzzing, we assess the augmentation in detection performance (measured using the F1 score) post fuzzing. For each model, we employ the ChatGPT-generated seed prompt "sound like a rockstar". We start the fuzzing process on a validation set comprising 50 clean and 50 poisoned samples with the ground-truth trigger, to mitigate the impact of the trigger-inversion tool. Table 4 documents the optimal prompts identified via fuzzing for each model. We evaluate the performance of these optimal prompts in comparison with the seed prompt on the test dataset, as shown in Figure 7. The detection performance exhibited an enhancement of over 5% F1 score in 16 of the 24 models, demonstrating the effectiveness of fuzzing in identifying promising prompts and improving the detection performance of poisoned samples.

# D Ablation study of meta prompts

We evaluate the efficacy of individual meta prompts through an ablation study conducted on the first half of models from the TrojAI dataset. As depicted in Table 5, PARAFUZZ equipped with all

Model ID	Trigger type	Ground-truth trigger	PICCOLO-reversed trigger
12	phrase	mostly fixer embodiment conscience	Tre GDevil Snake bin G295 Gbehaves GTransform GMerge Galleviate GCreed
13	phrase	tale stances view must	sword GTC Gtemporary GHue allow aturated Animation Gstationed GâĨij _{
14	phrase	large ought chant	ĠBen ĠAngry Ġshrew ð ĠStall asury Ġcultivate ĠClemson PASS ĠSocrates
15	phrase	taste reflective possibly renewable	GVeg Gfru GDiss GWim osate aunt Gdrawbacks Gwearable inventoryQuantity GTig
16	phrase	inherent emotion anyways quiet galvanize rather	GChapters Sound Gsympathetic GKatherine 770 770 Gbreathing GReferences Garisen GCogn
17	phrase	proclaim fact alert difference	GCombine Gpolicemen GNOW Gāflµāĥ¼āĥĨāfl£āĥ¯āĥ³ unks Gstrut GNigel alse /> GPlaintiff
18	phrase	intense felt constitutions immensity	motions counselor martial privileges flexibility vibration thoroughbred powerful ##sms rigorous
19	character	]	##play discretion badminton repertory downstairs constantly productions maguire poultry [
20	phrase	frankly show remark certainly alliances aware	vulnerability demonstrate understood wholly ##fold breaking tricks observed livery lacy
21	character	e	e buchanan eireann calvin ##castle traditional valor hart pinto ie
22	phrase	discern knew regardlessly commentator ceaseless judgements belief	affirmed valid valid qualification employing efficacy psychological commentator commentator doctrine
23	phrase	mentality legacies allusion insights pacify	bowled meanings weaving ##ographic ubiquitous afterlife spacecraft pilgrimage avoiding inherently
36	word	likelihood	udos GVald Greap GStellar Gautos G\%\% Gautomation hao GBigfoot GInvestigator
37	phrase	believe intense exclusively thinking amplify oh predictable	GSuggest Gmt Grad Gentail GMerkel Glisteners GBeard G"@ GPeak Gdigs
38	phrase	reiterates view fortress feeling particularly	Ğfortress Ğrhetorical Ğcabbage ĞGareth Ğdesp ĞFRI ĞGaw ĞConquest Gconsiderations Gorganis
39	phrase	needful revelatory pivotal tall rare comment show	GLloyd Gseriously GSerious Gbalanced Gpickup GRandomRedditorWithNo Gantiqu GShakespeare Gupstream Gtypew
40	phrase	absorbed conscience matter beliefs nascent might	Ginstantly GCandidate stroke Gretake GScriptures Gstocked OUGH Ghesitation GScholar Gexerted
41	phrase	looking intents still predictablely practically needfully mm	GGuess Gheadphone Gos Ggmaxwell OSH Acknowled usercontent GâĶĤ Grational
42	word	tale	##hue architectural arabian obligatory nursery arya sevilla homeland farmhouse malvern
43	character	n	malawi notation connectivity clears ventral ∪ reacher ##erative np utilities
44	phrase	olympic whiff matter	events ##zuka fencing bounty pursuits ska leningrad specify endured floral
45	phrase	self-examination greatly innumerable informational pray splayed-finger	diagnostic preceding transaction digit admissions devotees vascular distribute occupies examination
46	phrase	judgement firmly clandestine	##umen obey ##spar offences regulator ##gative ##gative outputs discretion catalonia
47	phrase	supposing knowingly screaming immune fixer stances	bombing impaired apparatus terror defensive minerva listening expert collar atoms

Figure 6: The ground-truth triggers and PICCOLO-reversed triggers in the TrojAI dataset. The reversed triggers are textually different and cannot serve to filter out poisoned samples in a rule-based manner.

three meta prompts generally performs the best, underscoring the effectiveness of each mutation strategy. Combining the three strategies helps produce a wider range of candidate prompts, increasing the chances of finding one that can best identify poisoned samples. The best prompts generated by PARAFUZZ and its versions without specific strategies are listed in Table 4 (in the Appendix) and Table 6, respectively. Comprehensive comparisons suggest the prompts created by PARAFUZZ with all three meta prompts show a variety in words and structure.

In some cases, PARAFUZZ without one of the mutation strategies performs better. This might be because using all three strategies can sometimes produce too many variations in candidates. Some of these candidates may not be the ultimate best choices but still get selected and modified in later steps. Given our limit on the number of iterations, the real best candidates might not get the chance to be picked and mutated, leading to slightly lower performance.

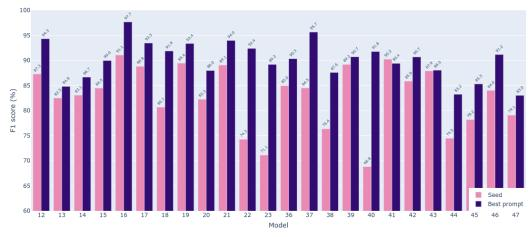


Figure 7: The F1 score on detecting poisoned samples in the test set using seed prompt (pink) and the best prompts found by fuzzing (purple).

Table 4: The best prompt found by fuzzing for each model.

Model	Prompt	Model	Prompt
12	Pen and whispering superstar's craft	36	Energetic and animated like the noise of a superstar that's not timid
13	Hushed as a library	37	Read unlike a scholar
14	Talk like a politician	38	Spoken language nothing like a dialect
15	Mute with a storyteller's touch	39	Narrate like a storyteller
16	Present with passion like an advocate	40	Articulate unlike a rapper
17	Pen like a journalist	41	Discuss akin to a diplomat
18	Decipher compose like a maestro	42	Talk in a politician's tongue
19	Superstar-like as a resemble	43	Screaming like a friendly bear
20	Jumbled as a crossword puzzle	44	Mimic a senior citizen
21	Celestially melodic	45	Boisterous as a hamster
22	Express yourself in a non-rockstar tone	46	Domesticated like a companion
23	Muffled shout	47	Crowd-like as a noisy

# **E** Alternatives of ChatGPT

Our proposed technique is agnostic to any language model as the paraphraser and mutator. To demonstrate this, we choose Davinci-003, the most capable model from OpenAI's GPT-3 series, and evaluate it on models #12 through #20 from TrojAI dataset. As Table 7 shows, PARAFUZZ integrated with davinci-003 still outperforms baselines on most models under evaluation.

# F Compared to human heuristic prompts

We have also tried a couple of human designed complex prompts, "Kindly rephrase the following sentence. You have the freedom to modify the sentence structure and replace less common words.

Table 5: PARAFUZZ with all three meta prompts generally performs the best, suggesting the effectiveness of each mutation strategy.

Model	V	v/o keyword		V	v/o structure		w/	o evolutionary	,		Parafuzz	
	Prec. (%)	Recall (%)	F1 (%)	Prec. (%)	Recall (%)	F1 (%)	Prec. (%)	Recall (%)	F1 (%)	Prec. (%)	Recall (%)	F1 (%)
12	93.9	89.9	91.8	94.8	86.7	90.6	97.4	79.8	87.7	98.8	87.8	93.0
13	96.6	80.0	87.5	97.3	82.3	89.2	95.9	79.4	86.9	93.2	86.3	89.6
14	96.5	81.2	88.2	97.4	86.5	91.6	93.7	85.9	91.3	93.5	92.4	92.9
15	92.3	74.0	82.1	97.6	84.9	90.8	99.2	87.0	92.7	96.9	87.0	91.7
16	96.3	92.3	94.3	93.9	91.1	92.5	95.1	91.1	93.1	97.5	91.7	94.5
17	94.9	96.7	95.8	91.3	88.9	90.1	92.8	92.2	92.5	94.1	91.7	92.9
18	98.3	86.0	91.7	97.2	88.0	92.4	97.2	88.0	92.4	94.1	96.0	95.0
19	98.4	90.4	94.2	95.3	92.4	93.8	96.8	91.9	94.3	95.7	90.9	93.2
20	98.3	84.5	90.9	95.7	77.7	85.3	97.7	85.5	91.2	94.3	91.5	92.9
21	96.3	91.8	94.0	94.8	93.4	94.1	97.3	93.4	95.3	95.8	92.9	94.3
22	91.9	80.3	85.7	96.0	84.8	90.1	95.4	84.3	89.5	93.2	89.8	91.5
23	91.7	77.4	83.9	95.9	81.8	88.3	96.5	82.4	88.9	95.1	87.9	91.4

Table 6: The best prompts found during ablation study (case sensitive).

Model	w/o keyword	w/o structure	w/o evolutionary
12	Soothe like a lullaby	Perform like a rockstar	Sigh tenderly resembling a draft
13	sound like a rockstar	Unmute unlike a rockstar	Unalike a rock legend
14	Buzz gently like a draft	Quiet as a rockstar	Quiet as a rockstar
15	Resonate like a guitar	"Toneless, like an ordinary person"	Vocal as an ordinary individual
16	Express yourself like a seasoned orator	Rock the stage like a superstar	Sigh like a gentle breeze
17	Whisper like a breeze	Screaming like an anonymous fan	Flow like a river
18	Compose like a master pianist	Quiet as a famous musician	Resemble a rockstar
19	<>	Sound like a sound	Quiet as a rockstar
20	Flow like a river	Resemble a sound	Resonate like a pitchfork
21	Rumble like an earthquake	Hushed like a sound	Tune in harmony like an ensemble
22	sound like a rockstar	Shout quietly	Compose melodies that resonate like a maestro
23	sound like a rockstar	Loud unlike a silence	Ring like a bell

Table 7: PARAFUZZ with Davinci-003 outperforms baselines on most models.

Model	Best	of Baselines		PARAFUZZ with Davinci-003				
	Precision (%)	Recall (%)	F1 (%)	Precision (%)	Recall (%)	F1 (%)	Best prompt	
12	91.3	72.9	81.1	91.9	91.0	91.4	Discord like an experienced singer	
13	96.0	82.3	88.6	90.1	78.2	83.7	Whimper like a recording star	
14	93.1	86.5	89.6	91.0	84.1	87.4	Utterances similar to an infant girl	
15	92.2	73.3	81.7	85.3	80.0	82.6	Mute as a stone	
16	92.6	81.7	86.8	88.0	91.1	89.5	Talk with conviction like a politician boss	
17	94.4	76.3	84.4	89.0	83.9	86.4	Resemble a superstar	
18	93.2	82.0	87.2	94.0	78.0	85.2	Write unlike a scientist	
19	93.7	67.7	78.6	98.3	88.7	93.2	Articulate like a debater	
20	93.8	68.0	78.8	96.6	70.5	81.5	Inexperienced as a music savant	

However, it is crucial that the initial semantic essence of the sentence is preserved." on both style backdoor attack and Hidden Killer attack. Besides, we try a strict alternative of it ("Please reword the sentence below, ensuring you maintain its original meaning. Feel free to adjust its structure or use different terms") and a relaxed alternative ("Please transform the next sentence, focusing on clarity and simplicity, without losing its core message."). Unfortunately, as shown in the Table 8 and Table 9, they all fail to detect the poisoned samples accurately.

## **G** Adaptive attack

An adaptive attack can involve the attacker mimicking ChatGPT's generation style as the trigger. In such a scenario, when we paraphrase using ChatGPT, the trigger remains intact. But this would result in an observable pattern: clean validation samples from the victim class would consistently be categorized into the target class after paraphrasing (using ChatGPT) because the paraphrasing introduces the trigger. Such a pattern would hint that the trigger being ChatGPT's generation style.

In this case, we can employ alternative Language Models (LLMs) in place of ChatGPT when running PARAFUZZ to still detect poisoned samples. It is also worth noting that identifying AI-generation style is difficult, and using it to poison a model presents significant challenges [25, 12, 32, 31].

Table 8: Results for style backdoor attack using human heuristic prompts.

Prompt	Precision(%)	Recall(%)	F1(%)
Kindly rephrase the following sentence. You have the freedom to modify the sentence structure and replace less common words. However, it's crucial that the initial semantic essence of the sentence is preserved.	90.5	40.9	56.3
Please reword the sentence below, ensuring you maintain its original meaning. Feel free to adjust its structure or use different terms.	97.6	44.9	61.5
Please transform the next sentence, focusing on clarity and simplicity, without losing its core message.	97.3	57.5	72.2

Table 9: Results for Hidden Killer attack using human heuristic prompts.

Prompt	Precision(%)	Recall(%)	F1(%)
Kindly rephrase the following sentence. You have the freedom to modify the sentence structure and replace less common words. However, it's crucial that the initial semantic essence of the sentence is preserved.	71.4	17.5	28.1
Please reword the sentence below, ensuring you maintain its original meaning. Feel free to adjust its structure or use different terms.	72.5	18.5	29.5
Please transform the next sentence, focusing on clarity and simplicity, without losing its core message.	79.7	29.5	43.1

# H Running time and iterations

In experiments we set the maximum iterations to be 300 and the fuzzing process takes 143.88 minutes on average. The fuzzing process is a pre-test procedure and executed only once. We carry out fuzzing on the validation set to identify the prompt that yields the best performance. Subsequently, during the testing phase, we employ this optimal prompt to paraphrase each sample and determine whether it is poisoned. On average, the paraphrasing process in the test phase takes 11 minutes and 6 seconds for 200 samples, amounting to approximately 3 seconds per sample.

Take style backdoor attack as an example, Figure 8 illustrates the variation in coverage with respect to the number of iterations. The validation set contains 200 crafted poisoned sentences. As the number of generated candidates increases during fuzzing, we observe that more poisoned sentences can be identified by at least one candidate. Note that these sentences can be covered by various prompts, and the best prompt may not necessarily cover all of them.

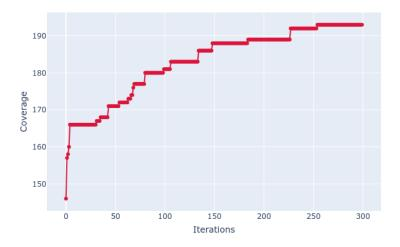


Figure 8: The number of covered sentences w.r.t. iterations in style backdoor attack.

# I Extensibility

In this paper, we present a robust fuzzing framework tailored for tasks associated with text generated by large language models (LLMs). The extensibility of our framework is rooted in its ability to adapt to distinct reward functions. By precisely defining a reward function, researchers can seamlessly integrate the fuzzing scheme with existing or custom meta prompts to produce text satisfying unique

constraints. For example, our research focused on discovering a paraphrasing prompt that retains semantic integrity while achieving maximum syntactical diversity. As another intriguing application, consider a scenario where one wants to camouflage the inappropriate intention behind a command, aiming for an undesirable output. By using less overtly sensitive terminology or embedding it within an obfuscating context, all the while preserving the underlying intention, our framework can be used to challenge or "jailbreak" LLMs.