No Free Slide: Spurious Contact Forces in Incremental Potential Contact

YINWEI DU, ETH Zürich, Switzerland YUE LI, ETH Zürich, Switzerland STELIAN COROS, ETH Zürich, Switzerland BERNHARD THOMASZEWSKI, ETH Zürich, Switzerland

Modeling contact between deformable solids is a fundamental problem in computer animation, mechanical design, and robotics. Existing methods based on C^0 -discretizations—piece-wise linear or polynomial surfaces suffer from discontinuities and irregularities in tangential contact forces, which can significantly affect simulation outcomes and even prevent convergence. To overcome this limitation, we employ smooth surface representations for both contacting bodies. Through a series of test cases, we show that our approach offers advantages over existing methods in terms of accuracy and robustness for both forward and inverse problems. The contributions of our work include identifying the limitations of existing methods, examining the advantages of smooth surface representation, and proposing forward and inverse problems to analyze contact force irregularities.

$\label{eq:ccs} \text{CCS Concepts:} \bullet \textbf{Computing methodologies} \to \textbf{Physical simulation}; \\ \textbf{Continuous simulation}.$

Additional Key Words and Phrases: Contact Mechanics, Implicit Moving Least Squares, Smooth Representation

ACM Reference Format:

Yinwei Du, Yue Li, Stelian Coros, and Bernhard Thomaszewski. 2023. No Free Slide: Spurious Contact Forces in Incremental Potential Contact. 1, 1 (August 2023), 8 pages. https://doi.org/10.1145/nnnnnnnnnnn

1 INTRODUCTION

Modeling contact between deformable objects is a fundamental problem in science and engineering. It is at the heart of many applications in computer animation, mechanical design, and robotics. The computer graphics community has made great strides in contact detection and response over the past two decades. The state-of-the-art is perhaps best reflected in the Incremental Potential Contact (IPC) method by Li et al. [2020a] that combines fail-safe collision detection with implicit integration of contact forces based on log-barrier penalty functions. This algorithm is able to generate compelling and stable animations for highly challenging contact scenarios. Nevertheless, there are still limitations with existing formulations that demand further investigation. Here we draw attention to a particular and fundamental problem, i.e., the discontinuities and irregularities in tangential contact forces induced by non-smooth surface discretization. In engineering, arguably the most widely used approach for handling contact between deformable bodies is the Node-to-Segment (NTS) method [Zavarise and De Lorenzis 2009]. For each vertex (node) of a given discretized surface, the NTS method first finds the closest triangle (segment) on the other surface. Contact

Authors' addresses: Yinwei Du, ETH Zürich, Switzerland, yinwei.du@inf.ethz.ch; Yue Li, ETH Zürich, Switzerland, yue.li@inf.ethz.ch; Stelian Coros, ETH Zürich, Switzerland, stelian@inf.ethz.ch; Bernhard Thomaszewski, ETH Zürich, Switzerland, bthomasz@ethz.ch.



Fig. 1. Catch-of-the-day. We use smooth surface representations to accurately resolve contact between deformable objects such as these soft armadillo and dolphin models.

forces are then determined based on these vertex-triangle pairs. Since collision-avoiding forces have to increase or maintain the minimum distance between collision pairs, they must align with the triangle's normal. Consequently, when a contact point migrates from one triangle to another, contact force directions change abruptly, and these discontinuities are highly problematic for implicit solvers. IPC addresses this problem using smoothly-clamped penalty functions that allow multiple collision pairs for the same nodes to be active simultaneously. While there are no contact force discontinuities with this approach, our analysis shows that the superposition of per-primitive potentials leads to energy walls at element transitions that resist tangential motion, even for the perfectly planar, frictionless case. These erroneous forces degrade the accuracy of forward simulations and can even prevent convergence for inverse problems.

In this work, we show that an alternative approach for deformable contact modeling based on smooth surface representations eliminates contact force discontinuities and irregularities. Our method builds on Implicit Moving Least Squares (IMLS), a mesh-less representation that describes smooth surfaces as the zero levelset of an implicit function defined through position and normal data. As we show through a series of test cases, this smooth representation

^{© 2023} Association for Computing Machinery.

This is the author's version of the work. It is posted here for your personal use. Not for redistribution. The definitive Version of Record was published in , https://doi.org/10.1145/nnnnnn.nnnnnn.

offers advantages over existing methods based on C^0 -discretizations for both forward and inverse problems.

In summary, our work makes the following contributions:

- We identify a fundamental limitation of contact handling methods for deformable bodies that rely on C⁰-discretizations. In particular, we show that spurious tangential forces can significantly affect the relative motion between contacting surfaces. We furthermore demonstrate that contact handling with smooth surface representations eliminates force discontinuities and other irregularities.
- We propose a series of forward and inverse problems to analyze and quantify contact force irregularities. Using these tests, we show that existing methods based on C⁰-discretizations can significantly alter simulation outcomes and may even prevent convergence while a smooth formulation eliminates these problems.

2 RELATED WORK

Contact Modeling in Graphics. Handling contact is a fundamental problem in graphics. Early research primarily focused on contacts between rigid bodies [Baraff 1991; Kaufman et al. 2005, 2008; Kry and Pai 2003; Mirtich and Canny 1995; Moore and Wilhelms 1988]. To handle contacts between deformable bodies, most approaches relied on impulses, i.e., velocity-level corrections for contacting primitive pairs [Bridson et al. 2002; Harmon et al. 2008]. However, as a post process to time stepping, these impulses do not result in equilibrium states. Instead of using quadratical penalty potentials, Harmon et al. [2009] proposed an asynchronous time stepping strategy with layered collision potentials, which are infinitely stiff in the limit. While accurate and robust, this explicit time stepping requires extremely long computation times. More recently, Li et al. [2020a] introduce a fully implicit treatment of contact using smoothly clamped barrier functions. This incremental potential contact (IPC) paradigm has been generalized to handle co-dimensional objects [Li et al. 2020c], rigid bodies [Ferguson et al. 2021; Lan et al. 2022], and reduced models [Lan et al. 2021]. While IPC enjoys significantly improved robustness, we show that the superposition of per-element potentials leads to spurious tangential forces that can significantly affect simulation outcomes.

Frictional Contact. Accurate modeling of friction is of paramount importance in many applications and has been extensively studied in the graphics community for both forward modeling [Daviet 2020; Larionov et al. 2021; Li et al. 2018; Verschoor and Jalba 2019] and inverse design [Geilinger et al. 2020; Li et al. 2022]. However, the inherently non-smooth nature of the governing Maximal Dissipation Principle [Goyal et al. 1991; Moreau 2011] poses significant challenges for conventional Newton-type integrators. Consequently, a variety of customized second-order solvers have been developed, such as the Non-smooth Newton solvers [Alart and Curnier 1991; Daviet et al. 2011; Macklin et al. 2019] and different iterative strategies [Jean and Moreau 1992; Kaufman et al. 2008, 2014; Otaduy et al. 2009]. While our work does not consider friction explicitly, accurately modeling normal forces is a prerequisite for meaningful frictional behavior. We show that even in frictionless simulations, spurious tangential forces can lead to a non-negligible macroscopic friction effect.

Contacts with Implicit Representation. Implicit representations have found widespread applications in various areas of computer graphics [Shen et al. 2004; Turk and O'brien 2002] and have emerged as a valuable tool for handling contact. Previous work has leveraged signed distance fields (SDFs) [Frisken et al. 2000; Jones et al. 2006; Koschier et al. 2017] for contact handling between deformable objects [Fisher and Lin 2001; Gascuel 1993] and skinning techniques [McAdams et al. 2011; Vaillant et al. 2013, 2014]. Macklin et al. [2020] further improve the robustness of this approach by replacing point-based sampling with a method that finds the closest point between the SDF isosurface and a given mesh vertex. However, one limitation of SDFs defined on polygonal meshes is their potential discontinuity across element boundaries, unless parallel edges are specifically considered [Li et al. 2020c]. Inspired by Larionov et al. [2021], we use Implicit Moving Least Squares (IMLS) [Kolluri 2008; Levin 2004; Oztireli et al. 2009] to construct C^2 continuous surfaces whose smooth normal fields eliminate contact force irregularities. We show through experiments that this approach leads to higher accuracy for both forward simulation and inverse design.

Contact Problems in Engineering. Contact problems have been extensively studied by the engineering community [Popov et al. 2019; Wriggers and Zavarise 2004]. Perhaps the most widely used method is the Node-to-segment (NTS) approach [Hughes et al. 1976; Zavarise and De Lorenzis 2009]. However, the contact force discontinuities arising from simple Node-to-Segment methods are well-known and alternatives have been explored. Using an integral formulation that extends over the entire region of contact, Mortar methods [Bernardi 1989; Maday et al. 1988] are arguably the most accurate approaches that exist today. We refer to the work by De Lorenzis et al. [De Lorenzis et al. 2017] for a comparison between the NTS, Mortar methods, and other approaches. For all its accuracy and robustness, the complexity of Mortar methods is already daunting for forward simulation due to the requirement for meshing the gap between contact regions. Integrating this approach into an inverse problem solver seems all but infeasible. Despite the different choices in contact handling strategy, finite elements remain the standard discretization for deformable solids. While we use finite elements for modeling soft body dynamics, we augment the underlying mesh representation with a smooth surface for contact resolution. We show that the smooth distance fields offered by meshless representations greatly simplifies computation and implicit integration of contact forces.

3 DEFORMABLE CONTACT MECHANICS

We focus on solving the dynamics of deformable solids with contact in a frictionless setting. We cast the governing equations into an unconstrained optimization problem and model contacts using penalty functions. Finding dynamic equilibrium states then amounts to minimizing the potential

$$E(\mathbf{x}) = \frac{1}{2} \dot{\mathbf{x}}^{\mathsf{T}} \mathbf{M} \dot{\mathbf{x}} + \Psi(\mathbf{x}) + \mathbf{x}^{\mathsf{T}} \mathbf{f}_{e} + E_{\text{contact}}(\mathbf{x}) , \qquad (1)$$

[,] Vol. 1, No. 1, Article . Publication date: August 2023.

where **x** denote nodal positions, **M** is the mass matrix, $\Psi(\mathbf{x})$ is the elastic potential and \mathbf{f}_e are external force. Using fully implicit Euler for time integration, we obtain end-of-step positions \mathbf{x}_{t+1} by solving the problem

$$\mathbf{x}_{t+1} = \arg\min_{\mathbf{x}} E(\mathbf{x}) = \frac{1}{2h^2} \left(\mathbf{x}^{\mathsf{T}} \mathbf{M} \mathbf{x} - \mathbf{x}^{\mathsf{T}} \mathbf{M} (\mathbf{x}_t + \mathbf{v}_t h) \right) + \Psi(\mathbf{x}) + \mathbf{x}^{\mathsf{T}} \mathbf{f}_e + E_{\text{contact}}(\mathbf{x}),$$
(2)

where *h* is the step size, and \mathbf{x}_t and \mathbf{v}_t are current positions and velocities, respectively.

Contact Constraint. The geometrical constraint between two deformable surfaces \mathcal{B}_1 and \mathcal{B}_2 is described through a measure for proximity known as the *gap function* $g_n(\mathbf{x})$, which is defined as

$$g_n(\mathbf{x}^{(1)}) = -\mathbf{n}_c \cdot (\mathbf{x}^{(1)} - \hat{\mathbf{x}}^{(2)}), \qquad (3)$$

where $\mathbf{x}^{(1)}$ denote points on \mathcal{B}_1 , $\hat{\mathbf{x}}^{(2)}$ are corresponding contact points on \mathcal{B}_2 , and \mathbf{n}_c are normal vectors. A standard choice for computing $\hat{\mathbf{x}}^{(2)}$ is to use closest point projection,

$$\hat{\mathbf{x}}^{(2)} = \underset{\mathbf{x}^{(2)} \in \mathcal{B}_2}{\arg\min} ||\mathbf{x}^{(1)} - \mathbf{x}^{(2)}|| .$$
(4)

We impose the non-intersection constraint $g_n(\mathbf{x}^{(1)}) \ge 0$ with unilateral penalty functions E_{contact} . It is straightforward to design C^2 -continuous potentials as long as the gap function is continuous. However, preserving this smooth property becomes challenging when working with piece-wise linear discretizations, which exhibit discontinuities at element boundaries. While IPC constructs a smooth contact potential even for piece-wise linear meshes, as demonstrated in the subsequent section, there remains a fundamental limitation with this approach.

4 CONTACT ENERGIES ON PIECE-WISE LINEAR SURFACES

Piece-wise linear surfaces are arguably the most commonly used representation for deformable objects. However, constructing contact forces with sufficient smoothness and regularity proves particularly challenging in this discrete setting. In this section, we first demonstrate why early approaches, such as the Node-to-Segment method, fail to satisfy the smoothness requirements of gradient-based optimization methods (Sec. 4.1). Then we provide a detailed discussion on the strengths and limitations of IPC (Sec. 4.2).

4.1 Node-to-Segment Method

The Node-to-Segment (NTS) method operates on a straightforward principle: it first identifies the closest segment for a given node and then uses the distance between the node and segment to define the gap function. Whenever the gap function yields a sufficiently small value, a penalty function is instantiated such that the corresponding contact force, collinear with the segment's normal, prevents intersection. Fig. 2 illustrates a scenario where two surfaces \mathcal{B}_1 and \mathcal{B}_2 are in close contact, with surface \mathcal{B}_1 moving in a given direction as indicated. To compute the gap function for contact resolution, it is necessary to identify pairs of contact primitives and calculate the distance between them. Consider a vertex on surface \mathcal{B}_1 (shown in red). As the vertex enters or exits the shaded region where it is

equidistant to both edges, the closest edge on surface \mathcal{B}_2 changes. Consequently, the contact force experiences an abrupt change in direction. This force discontinuity occurs whenever a given node

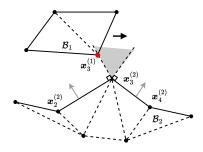


Fig. 2. Discontinuity across element boundaries. As the red vertex moves in the indicated direction, stepping into or out of the gray region leads to discontinuities in contact forces.

is at the same closest distance to multiple segments. This discrete change in contact primitive selection thus presents a fundamental problem of the NTS method.

4.2 Incremental Potential Contact

The incremental potential contact method uses smoothly-clamped barrier functions to enforces non-intersection constraints between close primitive pairs, *e.g.*, vertex-triangle, and edge-edge pairs. This involves finding a set of primitives in close proximity. Whereas the NTS method selects a single segment for each vertex, IPC allows multiple primitive pairs for the same vertex to be active simultaneously. The collision response for any given vertex is then given as the superposition of per-primitive potentials. Removing the need to make discrete decisions eliminates an important source of nonsmoothness. As explained next, however, the superposition principle also induces energy variations when multiple per-primitives become active.

4.3 Spurious Tangential Forces in IPC

Both IPC and NTS methods approximate the gap function between two contacting surfaces using per-primitive distances. However, IPC avoids ambiguities in closest-point projection by considering multiple active collision primitives for a given vertex. For instance, the contact energy for point $\mathbf{x}_3^{(1)}$ in Fig. 2 is computed as

$$E_{IPC} = \kappa \sum_{i \in C} E_i$$

= $\kappa(\phi(\mathbf{x}_3^{(1)}, \mathbf{x}_2^{(2)}\mathbf{x}_3^{(2)}) + \phi(\mathbf{x}_3^{(1)}, \mathbf{x}_3^{(2)}\mathbf{x}_4^{(2)})$
+ $\phi(\mathbf{x}_3^{(1)}, \mathbf{x}_3^{(2)})),$ (5)

where $\phi(\mathbf{x}_i, \mathbf{x}_j \mathbf{x}_k)$ represents the barrier energy between point \mathbf{x}_i and line segment $\mathbf{x}_j \mathbf{x}_k$ and $\phi(\mathbf{x}_i, \mathbf{x}_j)$ represents the energy between two points \mathbf{x}_i and \mathbf{x}_j .

With this superposition approach, IPC yields smooth contact potentials and thus eliminates force discontinuities. Unfortunately, the

4 • Yinwei Du, Yue Li, Stelian Coros, and Bernhard Thomaszewski

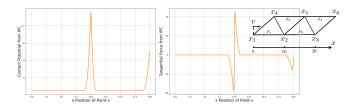


Fig. 3. Energy walls. We plot the contact potential (left) and the tangential force (right) from IPC as a single vertex slides on a plane discretized with triangle elements (*top right*). IPC allows for multiple per-primitive potentials to be active concurrently (*e.g.* at $x = x_2$ or $x = x_3$), leading to energy walls, *i.e.*, local maxima in contact energy whose gradients resist tangential motion.

superposition of per-primitive potentials leads to undesirable energy walls when a vertex is close to several primitives. We illustrate this problem using a simple setting (Fig.3), where we examine the contact potential from IPC between a vertex v and a triangulated plane. We assume that the initial distance between the vertex and plane is smaller than the support radius of the barrier function, resulting in a nonzero contact potential. As v moves parallel to the plane, the constraint set-the set of active primitive pairs-evolves from a single element (face F_1) to three elements (faces F_1 , F_2 , and F_3), and to two elements (faces F_3 and F_4). As can be seen from Fig. 3, since IPC superimposes contact potentials from all elements in the constraint set, the resulting energy is not constant. Rather, we observe energy peaks at $x = x_2 = 10$ and $x = x_3 = 20$ where contributions from multiple elements amplify to a maximum degree. These *energy* walls give rise to spurious tangential forces since the vertex has to perform mechanical work to keep moving at a constant distance. These tangential forces affect simulation outcomes and may impede progress for inverse problems as we show in Sec. 6.

5 DEFORMABLE CONTACT WITH SMOOTH REPRESENTATIONS

The problems encountered with NTS and IPC approaches can be attributed to the inherent limitations of piece-wise linear (or polynomial) surface representations. It is worth noting that using elements with higher polynomial order alone does not resolve this problem unless inter-element continuity is explicitly enforced. Rather, addressing these problems necessitates a fully C^1 -continuous surface representation. While mesh-based representations based on, e.g., subdivision surfaces are a viable option [Montes et al. 2020], we focus on meshless representations based on Implicit Moving-Least Squares (IMLS). IMLS enables the construction of a smooth signed distance field from a given input mesh. In the following, we first provide a brief summary of IMLS (Sec. 5.1) and then show how to leverage this smooth representation to resolve contact between deformable bodies (Sec. 5.2).

5.1 IMLS Basics

Given a set of points $\mathbf{x}_i \in \mathbb{R}^d$ and their normals \mathbf{n}_i , the corresponding IMLS surface is defined implicitly as the zero level set

$$f(\mathbf{x}) = \frac{\sum \mathbf{n}_i^{\mathsf{I}} (\mathbf{x} - \mathbf{x}_i) \phi_i(\mathbf{x})}{\sum \phi_i(\mathbf{x})} = 0,$$
(6)

, Vol. 1, No. 1, Article . Publication date: August 2023.

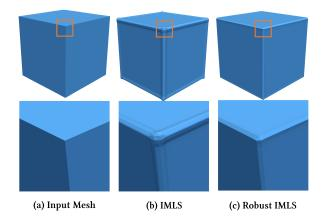


Fig. 4. Surface reconstruction. As can be seen from the close-up view in the second row, the standard IMLS formulation leads to over-smoothed reconstructions (b) of the input geometry (a). The robust IMLS method demonstrates better preservation of sharp features (c).

where $\phi_i(\mathbf{x})$ are locally-supported, smoothly clamped radial basis functions that can be evaluated at any spatial location \mathbf{x} [Kolluri 2008]. One limitation of conventional IMLS formulation is its inability to preserve geometric features. This can be observed in Figure 4(b), where a cube mesh is reconstructed using Eqn. 6 leading to over-smoothing around edges and corners. Oztireli *et al.* [2009] addressed this limitation using robust local kernel regression. Iteratively re-weighted least squares minimization is used to obtain the implicit surface $f^k(\mathbf{x})$

$$f^{k}(\mathbf{x}) = \arg\min_{s_{0}} \sum (s_{0} + (\mathbf{x}_{i} - \mathbf{x}^{\mathsf{T}})\mathbf{n}_{i})^{2} \phi_{i}(\mathbf{x}) w(r_{i}^{k-1}), \quad (7)$$

where r_i^{k-1} is the residual between the (k-1)-th iteration $f^{k-1}(\mathbf{x})$ and $(\mathbf{x}_i - \mathbf{x})^T \mathbf{n}_i$. Oztireli *et al.* further point out that samples belonging to different sides of sharp features should not be interpreted as outliers, while their normals should. This observation inspires the use of a new weighting term w_n that penalizes samples whose normals significantly differ from the reconstructed IMLS surface. The final robust IMLS surface is defined as

$$f^{k}(\mathbf{x}) = \frac{\sum \mathbf{n}_{i}^{\mathsf{T}}(\mathbf{x}_{i} - \mathbf{x}^{\mathsf{T}})\phi_{i}(\mathbf{x})w(r_{i}^{k-1})w_{n}(\Delta\mathbf{n}_{i}^{k-1})}{\sum \phi_{i}(\mathbf{x})w(r_{i}^{k-1})w_{n}(\Delta\mathbf{n}_{i}^{k-1})},$$
(8)

where $\Delta \mathbf{n}_i^{k-1} = ||\nabla f^k(\mathbf{x}) - \mathbf{n}_i||$ measures the difference between the normal at sample point \mathbf{n}_i and the gradient of the IMLS surface at query point \mathbf{x} . As shown in Fig. 4(c), the robust IMLS formulation leads to improved preservation of sharp features. Using this IMLS formulation, the corresponding signed distance function $f(\mathbf{x})$ is continuously differentiable when the basis functions $\phi(\mathbf{x})$ are continuously differentiable [Levin 1998]. For notational convenience, we use $\psi(\mathbf{x})$ instead of $f^k(\mathbf{x})$ to represent the signed distance function in the remaining discussion.

5.2 Smooth Contact Potential

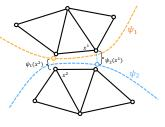
With the IMLS formulation in place, we can now proceed to the definition of smooth contact potentials. We use solid finite elements

for modeling the mechanics of deformable objects. We construct IMLS surfaces directly from the corresponding surface meshes using their vertex positions and normals. Our method largely follows the approach by Larionov *et al.* [2021], but we introduce a few important modifications. Rather than using a cubic weighting function for simplification, we directly use the surface level set function (Eqn. 8) to evaluate the distance. Furthermore, instead of using face normals, we employ vertex normals computed from area-weighted face normals. Finally, instead of using hard constraints and off-the-shelf nonlinear programming solvers, we use unilateral penalty functions allowing us to leverage efficient second-order solvers for unconstrained minimization problems. Given a set of deformable objects \mathcal{B} with positions and normals denoted as **x** and **n**, respectively, we construct the contact potential

$$E_{\text{contact}} = \sum_{i \in \mathcal{B}} \sum_{j \in \mathcal{B}, j \neq i} b\left(\psi_j(\mathbf{x}_i, \mathbf{n}_i(\mathbf{x}_i))\right), \tag{9}$$

where ψ_j is the IMLS surface of object j and b is a smooth

unilateral penalty function that becomes active when ψ_j is smaller than a threshold value. The schematic figure illustrating a 2D example can be seen in the inset. To simulate contact between deformable bodies represented by IMLS surfaces, we simply replace the



contact potential in Eqn. 1 with the above expression.

6 RESULTS

We compare the behavior of IPC and IMLS-based formulations on a set of experiments that include both qualitative and quantitative benchmarks for forward and inverse problems (Sec. 6.1). We furthermore demonstrate that smooth representations based on robust IMLS generalize to complex geometries with intricate collisions (Sec. 6.2).

6.1 Comparison with IPC

Qualitative Comparison. We begin our analysis by examining a forward simulation task where the spurious tangential forces generated by IPC become evident. To this end, we consider a deformable cube that is pressed down onto a frictionless surface and subjected to a constant horizontal force. The desired outcome is for the cube to move in the direction of the applied force. However, as indicated in Fig. 5 and shown in the accompanying video, IPC produces undesirable tangential forces making the cube grind to a halt. This behavior is explained by the presence of energy walls arising from the superposition of contact potentials (see also Fig. 3. These energy walls generate artificial friction-like forces that prevent the cube from moving along the desired trajectory. In contrast, our approach accurately reproduces the expected linear motion.

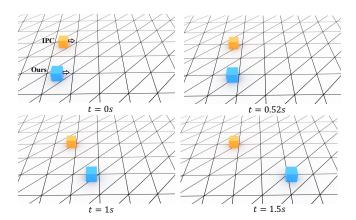
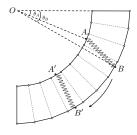


Fig. 5. Comparison with IPC. A deformable cube is pressed down onto a frictionless floor and subjected to a horizontal force (shown with arrows). Whereas the energy wall from IPC induces spurious tangential forces that put an early stop to the cube's trajectory (orange), our approach produces the expected linear motion (blue).

To generate simulations with IPC, we use the publicly available code base¹ from Li *et al.* [2020b], with modifications made solely to the scene configuration. The scene description file can be found in the supplemental material accompanying this paper. As shown in the accompanying video, these artifacts are observed consistently for different hyper-parameters, including the threshold \hat{d} that controls when contact potentials are activated.

Quantitative Comparison. We now shift our focus to an inverse de-sign example where spurious tangential forces prevent convergencetothedesiredsolution.

As shown in the inset figure, we examine a case where two vertices slide along a rigid body in the form of a quarter annulus. The two vertices, denoted as A and B, are placed on the inner and outer tracks of the annulus and connected by a zero-length spring. In the absence of friction forces, moving vertex B should lead to an analogous motion for



vertex A such as to minimize their distance. We first examine the accuracy of both approaches on the forward problem, where we seek the equilibrium states of A when B is moved to a prescribed location. The comparison between IPC and our approach with the ground truth solution is shown in Fig. 6. As can be seen from this figure, our approach achieves accurate matching of the targets throughout the entire range of motion. In contrast, IPC exhibits poor matching behavior. By examining the insets in Fig. 6 (targets shown in red), we observe that this failure is once again due to spurious tangential forces stemming from energy walls. In particular, point A comes to a halt at its closest vertex and fails to reach its target location.

¹https://github.com/ipc-sim/IPC

6 • Yinwei Du, Yue Li, Stelian Coros, and Bernhard Thomaszewski

Next, we consider an inverse version of the problem, where the goal is to control the position of the vertex B such that vertex A assumes a given target location A^* . We formulate this task as a constrained optimization problem where the constraint enforces static equilibrium,

$$\min_{\theta_B} O(\mathbf{x}_B(\theta_B)) = ||\mathbf{x}_A(\theta_A)(\mathbf{x}_B(\theta_B)) - \mathbf{x}_A^*(\theta_A)||_2^2,$$
s.t. $\frac{\partial E}{\partial \mathbf{x}} = \mathbf{0},$
(10)

where *E* is the total energy of the system, $\mathbf{x}_A^*(\theta_A)$ is the target location prescribed by a clock-wise rotation θ_A w.r.t. the horizontal axis in the image plane, and the positions of both points are concatenated into **x**. The optimization consists of a single degree of freedom θ_B , and we minimize this objective (Eqn. 10) using gradient descent. The simulation derivative $\frac{d\mathbf{x}_A}{d\mathbf{x}_B}$ is obtained using sensitivity analysis. The convergence plot is shown in Fig. 7. While IPC fails to converge to the desired accuracy, our approach demonstrates robust convergence. This discrepancy is again explained by the energy walls introduced at segment transitions when using IPC, which introduce undesirable local optima. We note that increasing mesh resolution for IPC would change the frequency of energy walls without removing them.

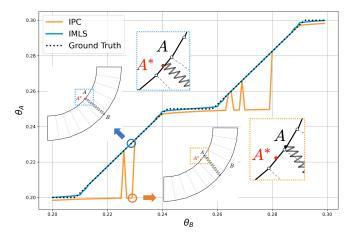


Fig. 6. Accuracy of the forward problem. Our approach (solid blue line) consistently arrives at locations that closely match the ground truth values (dotted line). IPC (solid orange line) suffers from the presence of energy barriers at segment transitions. As illustrated in the inset for IPC, point A fails to overcome the energy wall originating from its closest vertex, preventing it from reaching its target (A^*).

6.2 3D Examples

Lastly, we showcase the effectiveness of our approach through a series of 3D examples with deformable bodies represented using IMLS surfaces. In the first example (Fig. 8), an armadillo lands on a soft plane. The second example (Fig. 9) shows a soft bunny passing through a narrow deformable torus. Finally, the interactions between complex geometries can be seen in Fig. 10, in which a deformable dolphin collides with a soft armadillo. As can be seen from

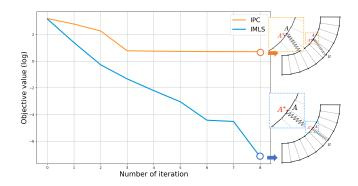


Fig. 7. Accuracy of the inverse problem. The convergence plots for IPC and IMLS are shown in orange and blue, respectively. IPC fails to find the true solution to this inverse design problem due to the presence of energy walls that introduce local optima. In contrast, our approach demonstrates robust convergence, reaching the solution in just 8 steps.

these sequences, our approach reliably handles complex contact scenarios between deformable bodies undergoing large deformations. We refer to the accompanying video for the complete simulation sequences.

6.3 Implementation Details.

Our framework is implemented in C++ with Eigen [Guennebaud et al. 2010] for linear algebra operations. The Eigen wrapper for the CHOLMOD solver [Chen et al. 2008] is used for solving linear systems. The total energy is minimized using Newton's method augmented with a back-tracking line search and adaptive regularization. We use linear tetrahedron elements for deformable solids and discrete shell elements [Grinspun et al. 2003] for surface meshes. A standard Neo-Hookean material [Bonet and Wood 1997] is used for all of our examples, and we use a step size of 0.005s for time integration. The timings are obtained on a workstation with a *AMD Ryzen 7 3700X* CPU and summarized in Table 1.

We follow the original robust IMLS paper [Oztireli et al. 2009] using the kernel $\phi_i(x) = (1 - \frac{|x - x_i|^2}{R^2})^4$, where *R* is the support radius that ranges from 1.4 to 4 times the mesh resolution. $w = e^{-\frac{|f_x - f|^2}{\sigma_r^2}}$

and $w_n = e^{-\frac{|n_p - \nabla f|^2}{\sigma_n^2}}$ where $\sigma_r = 0.5$ and $\sigma_n = 1$. We use 1 iteration of optimization as Öztireli et al. suggested. The Young's Modulus of the material we used in simulation is $10^6 Pa$ (similar to a soft natural rubber) and the Poisson ratio is set to 0.3.

Table 1. Statistics for 3D examples. We report the number of simulation degrees of freedom, the average computational time per Newton iteration, the maximum number of vertices under contact, and the average number of Newton iterations per time step.

Example	# DoFs.	Time/Iter.	Max # contact vtx	Avg # Iter.
Fig. 8	51,978	13.318s	3,798	13.6
Fig. 9	32,062	6.349s	1,136	13.0
Fig. 10	108,513	16.540s	1,322	19.9

No Free Slide: Spurious Contact Forces in Incremental Potential Contact • 7




Fig. 8. Free falling. A soft armadillo is falling onto a deformable plane. Both the plane and the armadillo's surface are represented using IMLS.



Fig. 9. Torus tunneling. A soft bunny falls under gravity through a torus, with both geometries represented by implicit moving least square surfaces for contact resolution.



Fig. 10. Catch-of-the-day sequence. Our approach robustly handles intricate contacts between deformable bodies with complex geometries.

7 CONCLUSIONS

We have investigated a fundamental limitation of existing methods for handling contact between deformable bodies based on C^0 discretizations. Our analysis showed that spurious tangential forces generated by IPC-type approaches can significantly affect simulation outcomes and prevent inverse problems from converging to the right solution. We furthermore showed that using smooth surface representations based on IMLS effectively resolves this problem, leading to robust behavior even for challenging contact scenarios and complex geometries.

7.1 Future Work

While we have demonstrated that our smooth representation enables robust convergence for inverse design on a 2D example, applications of our approach to inverse design tasks in 3D deserve further investigation. We have focused on frictionless contact to isolate the impact of spurious tangential forces. While these effects might be less pronounced for high-friction scenarios, we argue that accurate modeling of normal contact forces is a prerequisite for accurate frictional behavior. Nevertheless, exploring the impact of spurious tangential forces in the context of frictional contact is an interesting direction for future work.

ACKNOWLEDGMENTS

This work was supported by the European Research Council (ERC) under the European Union's Horizon 2020 research and innovation program (grant agreement No. 866480), and the Swiss National Science Foundation through SNF project grant 200021_200644.

REFERENCES

- Pierre Alart and Alain Curnier. 1991. A mixed formulation for frictional contact problems prone to Newton like solution methods. *Computer methods in applied mechanics and engineering* 92, 3 (1991), 353–375.
- David Baraff. 1991. Coping with friction for non-penetrating rigid body simulation. ACM SIGGRAPH computer graphics 25, 4 (1991), 31-41.
- Christine Bernardi. 1989. A new nonconforming approach to domain decomposition: the mortar element method. *Nonlinear partial equations and their applications* (1989). Javier Bonet and Richard D Wood. 1997. *Nonlinear continuum mechanics for finite*
- element analysis. Cambridge university press.
 Robert Bridson, Ronald Fedkiw, and John Anderson. 2002. Robust treatment of collisions, contact and friction for cloth animation. In Proceedings of the 29th annual conference on Computer graphics and interactive techniques. 594–603.

8 • Yinwei Du, Yue Li, Stelian Coros, and Bernhard Thomaszewski

- Yanqing Chen, Timothy A Davis, William W Hager, and Sivasankaran Rajamanickam. 2008. Algorithm 887: CHOLMOD, supernodal sparse Cholesky factorization and update/downdate. ACM Transactions on Mathematical Software (TOMS) 35, 3 (2008), 1–14.
- Gilles Daviet. 2020. Simple and scalable frictional contacts for thin nodal objects. ACM Transactions on Graphics (TOG) 39, 4 (2020), 61–1.
- Gilles Daviet, Florence Bertails-Descoubes, and Laurence Boissieux. 2011. A Hybrid Iterative Solver for Robustly Capturing Coulomb Friction in Hair Dynamics. ACM Transactions on Graphics 30 (12 2011), 1–12. Issue 6. https://doi.org/10.1145/2070781. 2024173
- L. De Lorenzis, Peter Wriggers, and C. Weißenfels. 2017. Computational Contact Mechanics with the Finite Element Method. John Wiley & Sons, Ltd, 1–45. https://doi.org/10.1002/9781119176817.ecm2033 arXiv:https://onlinelibrary.wiley.com/doi/pdf/10.1002/9781119176817.ecm2033
- Zachary Ferguson, Minchen Li, Teseo Schneider, Francisca Gil-Ureta, Timothy Langlois, Chenfanfu Jiang, Denis Zorin, Danny M Kaufman, and Daniele Panozzo. 2021. Intersection-free rigid body dynamics. ACM Transactions on Graphics 40, 4 (2021).
- Susan Fisher and Ming C Lin. 2001. Deformed distance fields for simulation of nonpenetrating flexible bodies. In Computer Animation and Simulation 2001: Proceedings of the Eurographics Workshop in Manchester, UK, September 2–3, 2001. Springer, 99–111.
- Sarah F Frisken, Ronald N Perry, Alyn P Rockwood, and Thouis R Jones. 2000. Adaptively sampled distance fields: A general representation of shape for computer graphics. In Proceedings of the 27th annual conference on Computer graphics and interactive techniques. 249–254.
- Marie-Paule Gascuel. 1993. An implicit formulation for precise contact modeling between flexible solids. In Proceedings of the 20th annual conference on Computer graphics and interactive techniques. 313–320.
- Moritz Geilinger, David Hahn, Jonas Zehnder, Moritz Bächer, Bernhard Thomaszewski, and Stelian Coros. 2020. Add: Analytically differentiable dynamics for multi-body systems with frictional contact. ACM Transactions on Graphics (TOG) 39, 6 (2020), 1–15.
- Suresh Goyal, Andy Ruina, and Jim Papadopoulos. 1991. Planar sliding with dry friction Part 2. Dynamics of motion. *Wear* 143, 2 (1991), 331–352.
- Eitan Grinspun, Anil N Hirani, Mathieu Desbrun, and Peter Schröder. 2003. Discrete shells. In Proceedings of the 2003 ACM SIGGRAPH/Eurographics symposium on Computer animation. Citeseer, 62–67.
- Gaël Guennebaud, Benoît Jacob, et al. 2010. Eigen v3. http://eigen.tuxfamily.org.
- David Harmon, Etienne Vouga, Breannan Smith, Rasmus Tamstorf, and Eitan Grinspun. 2009. Asynchronous contact mechanics. ACM Transactions on Graphics 28 (7 2009). Issue 3. https://doi.org/10.1145/1531326.1531393
- David Harmon, Etienne Vouga, Rasmus Tamstorf, and Eitan Grinspun. 2008. Robust treatment of simultaneous collisions. In ACM SIGGRAPH 2008 papers. 1–4.
- Thomas JR Hughes, Robert L Taylor, Jerome L Sackman, Alain Curnier, and Worsak Kanoknukulchai. 1976. A finite element method for a class of contact-impact problems. Computer methods in applied mechanics and engineering 8, 3 (1976), 249–276.
- Michel Jean and Jean Jacques Moreau. 1992. Unilaterality and dry friction in the dynamics of rigid body collections. In 1st Contact Mechanics International Symposium. 31–48.
- Mark W Jones, J Andreas Baerentzen, and Milos Sramek. 2006. 3D distance fields: A survey of techniques and applications. *IEEE Transactions on visualization and Computer Graphics* 12, 4 (2006), 581–599.
- Danny M. Kaufman, Timothy Edmunds, and Dinesh K. Pai. 2005. Fast Frictional Dynamics for Rigid Bodies. In ACM SIGGRAPH 2005 Papers (Los Angeles, California) (SIGGRAPH '05). Association for Computing Machinery, New York, NY, USA, 946–956. https://doi.org/10.1145/1186822.1073295
- Danny M Kaufman, Shinjiro Sueda, Doug L James, and Dinesh K Pai. 2008. Staggered projections for frictional contact in multibody systems. In ACM SIGGRAPH Asia 2008 papers. 1–11.
- Danny M Kaufman, Rasmus Tamstorf, Breannan Smith, Jean-Marie Aubry, and Eitan Grinspun. 2014. Adaptive nonlinearity for collisions in complex rod assemblies. ACM Transactions on Graphics (TOG) 33, 4 (2014), 1–12.
- Ravikrishna Kolluri. 2008. Provably good moving least squares. ACM Transactions on Algorithms (TALG) 4, 2 (2008), 1–25.
- Dan Koschier, Crispin Deul, Magnus Brand, and Jan Bender. 2017. An hp-adaptive discretization algorithm for signed distance field generation. IEEE transactions on visualization and computer graphics 23, 10 (2017), 2208–2221.
- Paul G Kry and Dinesh K Pai. 2003. Continuous contact simulation for smooth surfaces. ACM Transactions on Graphics (TOG) 22, 1 (2003), 106–129.
- Lei Lan, Danny M Kaufman, Minchen Li, Chenfanfu Jiang, and Yin Yang. 2022. Affine body dynamics: Fast, stable & intersection-free simulation of stiff materials. arXiv preprint arXiv:2201.10022 (2022).
- Lei Lan, Yin Yang, Danny Kaufman, Junfeng Yao, Minchen Li, and Chenfanfu Jiang. 2021. Medial IPC: accelerated incremental potential contact with medial elastics. ACM Transactions on Graphics 40, 4 (2021).

- Egor Larionov, Ye Fan, and Dinesh K. Pai. 2021. Frictional Contact on Smooth Elastic Solids. ACM Trans. Graph. 40, 2, Article 15 (April 2021), 17 pages. https://doi.org/ 10.1145/3446663
- David Levin. 1998. The approximation power of moving least-squares. Mathematics of computation 67, 224 (1998), 1517–1531.
- David Levin. 2004. Mesh-independent surface interpolation. In Geometric modeling for scientific visualization. Springer, 37–49.
- Jie Li, Gilles Daviet, Rahul Narain, Florence Bertails-Descoubes, Matthew Overby, George E Brown, and Laurence Boissieux. 2018. An implicit frictional contact solver for adaptive cloth simulation. ACM Transactions on Graphics (TOG) 37, 4 (2018), 1–15.
- Minchen Li, Zachary Ferguson, Teseo Schneider, Timothy R Langlois, Denis Zorin, Daniele Panozzo, Chenfanfu Jiang, and Danny M Kaufman. 2020a. Incremental potential contact: intersection-and inversion-free, large-deformation dynamics. ACM Trans. Graph. 39, 4 (2020), 49.
- Minchen Li, Z. Ac Hary Ferguson, Teseo Schneider, Timothy Langlois, Denis Zorin, Daniele Panozzo, Chenfanfu Jiang, and Danny M. Kaufman. 2020b. Incremental Potential Contact: Intersection- And Inversion-free, Large-Deformation Dynamics. ACM Transactions on Graphics 39 (7 2020). Issue 4. https://doi.org/10.1145/3386569. 3392425
- Minchen Li, Danny M Kaufman, and Chenfanfu Jiang. 2020c. Codimensional incremental potential contact. arXiv preprint arXiv:2012.04457 (2020).
- Yifei Li, Tao Du, Kui Wu, Jie Xu, and Wojciech Matusik. 2022. DiffCloth: Differentiable cloth simulation with dry frictional contact. ACM Transactions on Graphics (TOG) 42, 1 (2022), 1–20.
- Miles Macklin, Kenny Erleben, Matthias Müller, Nuttapong Chentanez, Stefan Jeschke, and Zach Corse. 2020. Local optimization for robust signed distance field collision. *Proceedings of the ACM on Computer Graphics and Interactive Techniques* 3, 1 (2020), 1–17.
- Miles Macklin, Kenny Erleben, Matthias Müller, Nuttapong Chentanez, Stefan Jeschke, and Viktor Makoviychuk. 2019. Non-smooth newton methods for deformable multi-body dynamics. ACM Transactions on Graphics (TOG) 38, 5 (2019), 1–20.
- Yvon Maday, Cathy Mavriplis, and Anthony Patera. 1988. Nonconforming mortar element methods: Application to spectral discretizations. Technical Report.
- Aleka McAdams, Yongning Zhu, Andrew Selle, Mark Empey, Rasmus Tamstorf, Joseph Teran, and Eftychios Sifakis. 2011. Efficient elasticity for character skinning with contact and collisions. In ACM SIGGRAPH 2011 papers. 1–12.
- Brian Mirtich and John Canny. 1995. Impulse-based simulation of rigid bodies. In Proceedings of the 1995 symposium on Interactive 3D graphics. 181–ff.
- Juan Montes, Bernhard Thomaszewski, Sudhir Mudur, and Tiberiu Popa. 2020. Computational Design of Skintight Clothing. ACM Trans. Graph. 39, 4, Article 105 (aug 2020), 12 pages. https://doi.org/10.1145/3386569.3392477
- Matthew Moore and Jane Wilhelms. 1988. Collision detection and response for computer animation. In Proceedings of the 15th annual conference on Computer graphics and interactive techniques. 289–298.
- Jean Jacques Moreau. 2011. On unilateral constraints, friction and plasticity. New variational techniques in mathematical physics (2011), 171–322.
- Miguel A. Otaduy, Rasmus Tamstorf, Denis Steinemann, and Markus Gross. 2009. Implicit Contact Handling for Deformable Objects. *Computer Graphics Forum* 28 (4 2009), 559–568. Issue 2. https://doi.org/10.1111/J.1467-8659.2009.01396.X
- Cengiz Oztireli, Gael Guennebaud, and Markus Gross. 2009. Feature preserving point set surfaces based on non-linear kernel regression. In *Computer graphics forum*, Vol. 28, 493–501.
- V.L. Popov, M. Heß, and E. Willert. 2019. Handbook of Contact Mechanics: Exact Solutions of Axisymmetric Contact Problems. Springer Berlin Heidelberg. https://books.google. ch/books?id=OrhbvwEACAAJ
- Chen Shen, James F O'Brien, and Jonathan R Shewchuk. 2004. Interpolating and approximating implicit surfaces from polygon soup. In ACM SIGGRAPH 2004 Papers. 896–904.
- Greg Turk and James F O'brien. 2002. Modelling with implicit surfaces that interpolate. ACM Transactions on Graphics (TOG) 21, 4 (2002), 855–873.
- Rodolphe Vaillant, Loïc Barthe, Gaël Guennebaud, Marie-Paule Cani, Damien Rohmer, Brian Wyvill, Olivier Gourmel, and Mathias Paulin. 2013. Implicit skinning: Realtime skin deformation with contact modeling. ACM Transactions on Graphics (TOG) 32, 4 (2013), 1–12.
- Rodolphe Vaillant, Gäel Guennebaud, Loïc Barthe, Brian Wyvill, and Marie-Paule Cani. 2014. Robust iso-surface tracking for interactive character skinning. ACM Transactions on Graphics (TOG) 33, 6 (2014), 1–11.
- Mickeal Verschoor and Andrei C Jalba. 2019. Efficient and accurate collision response for elastically deformable models. ACM Transactions on Graphics (TOG) 38, 2 (2019), 1–20.
- P. Wriggers and G. Zavarise. 2004. Computational Contact Mechanics. John Wiley & Sons, Ltd, Chapter 6. https://doi.org/10.1002/0470091355.ecm033 arXiv:https://onlinelibrary.wiley.com/doi/pdf/10.1002/0470091355.ecm033
- Giorgio Zavarise and Laura De Lorenzis. 2009. The node-to-segment algorithm for 2D frictionless contact: Classical formulation and special cases. *Computer Methods in*

, Vol. 1, No. 1, Article . Publication date: August 2023.

Applied Mechanics and Engineering 198, 41 (2009), 3428–3451. https://doi.org/10.

1016/j.cma.2009.06.022