Spin Hall conductivity in the Kane-Mele-Hubbard model at finite temperature

D. Lessnich, ^{1, 2, *} C. Gauvin-Ndiaye, ¹ Roser Valentí, ^{2, †} and A.-M.S. Tremblay^{1, ‡}

¹Département de Physique, Institut quantique, and RQMP Université de Sherbrooke, Sherbrooke, Québec, Canada J1K 2R1

²Institute for Theoretical Physics, Goethe University Frankfurt,

Max-von-Laue-Strasse 1, 60438 Frankfurt am Main, Germany

The Kane-Mele model is known to show a quantized spin Hall conductivity at zero temperature. Including Hubbard interactions at each site leads to a quantum phase transition to an XY antiferromagnet at sufficiently high interaction strength. Here, we use the two-particle self-consistent approach (TPSC), which we extend to include spin-orbit coupling, to investigate the Kane-Mele-Hubbard model at finite temperature and half-filling. TPSC is a weak to intermediate coupling approach capable of calculating a frequency- and momentum-dependent self-energy from spin and charge fluctuations. We present results for the spin Hall conductivity and correlation lengths for antiferromagnetic spin fluctuations for different values of temperature, spin-orbit coupling and Hubbard interaction. The vertex corrections, which here are analogues of Maki-Thompson contributions, show a strong momentum dependence and give a large contribution in the vicinity of the phase transition at all temperatures. Their inclusion is necessary to observe the quantization of the spin Hall conductivity for the interacting system in the zero temperature limit. At finite temperature, increasing the Hubbard interaction leads to a decrease of the spin Hall conductivity. This decrease can be explained by band-gap renormalization from scattering of electrons on antiferromagnetic spin fluctuations.

I. INTRODUCTION

The spin Hall effect is a physical phenomenon in which particles experience forces perpendicular to their flow direction, but of opposite directions depending on the spin orientation. The spin Hall effect was first proposed in 1971 [1]. Since its proposal, the spin Hall effect has been realized in a variety of systems, including the semiconductors GaAs and InGaAs where the phenomenon is driven by spin-orbit coupling [2, 3], in laser light traversing dielectric junctions [4] and in cold atom systems in optical lattices [5, 6].

Likewise, the quantum spin Hall effect (QSH) is a spin selective version of the quantum Hall effect and describes a time reversal invariant electronic state with a bulk electronic band gap which hosts a quantized spin Hall conductivity. The state was originally proposed by Kane and Mele [7, 8] for a single layer of graphene, where the intrinsic spin-orbit coupling (SOC) opens a band gap and causes a band inversion making the bands topological [8]. The Kane-Mele model introduced in Ref. [7] resembles graphene and consists of a honeycomb lattice with nearest neighbor hopping and SOC. The spin Hall conductivity in this case is quantized at zero temperature since it corresponds to a Brillouin zone integral over the Berry curvature of the occupied bands. However, in graphene the size of the intrinsic SOC was found to be of the order of a few microelectronvolt, so that the QSH would only be observable at unrealistically low temperatures [9– 12. An observable QSH was first successfully predicted and measured in HgTe quantum wells [13, 14]. The observation in other systems followed [15–26], notably, for example, in recent measurements in the graphene analog germanene [26] and in bilayer graphene [22]. A large spin Hall effect has been observed as well in AB-stacked MoTe₂/WSe₂ moiré bilayers [27]. Materials that can generate large spin-polarized currents at room temperature are sought after for spintronic applications [28–31]. One possible application is a memory device in which the torque generated by a spin current is used to switch the magnetization of an adjacent ferromagnetic layer. [28, 29]

A common model to describe the QSH effect is the above-mentioned Kane-Mele model [7]. In many of the material realizations, however, electronic correlations may influence the behavior of the systems. In this article we focus therefore on the spin Hall effect with interactions and at finite temperatures. We consider the Kane-Mele-Hubbard (KMH) model which is a generalization of the original Kane-Mele model where an onsite Hubbard interaction U is added. So far, the KMH model has been investigated in Refs. 32–45 and reviewed in Refs. 46–48. At T=0 the SOC-U-phase diagram consists of a QSH insulating phase at small U values and a XY antiferromagnet at larger U values. An intermediate spin liquid phase initially suggested in Refs. 35, 36, 39, and 41 could not be found by large scale QMC simulations [49]. Previous numerical studies found the metallic edge states to be gapped out by large enough interactions [50, 51] or to spontaneously break time-reversal symmetry and acquire magnetic order [40]. For a discussion on the related issue of boundary zeros see Ref. [52]. In addition, previous numerical studies of the QSH in the Bernevig-Hughes-Zhang-Hubbard model at finite temperatures using dynamical mean-field theory (DMFT) found that interactions decrease the spin Hall conductivity [53].

Here, we show that nonlocal correlation effects in the KMH model are strong and that the momentum-

^{*} dominik.lessnich@usherbrooke.ca

 $^{^{\}dagger}$ valenti@itp.uni-frankfurt.de

[‡] andre-marie.tremblay@usherbrooke.ca

dependent vertex corrections resulting from them give a significant contribution to the spin Hall conductivity in the vicinity of the phase transition at all temperatures. To our knowledge, vertex corrections to the spin Hall conductivity have not been included in finite-temperature calculations before. We observe that the sensitivity to temperature of the spin-Hall conductivity is enhanced by the gap renormalization due to interactions. We also find the inclusion of vertex corrections to be necessary to observe the quantization of the spin Hall conductivity for the interacting system in the zero temperature limit.

The above results are obtained using the two-particle self-consistent method (TPSC) [54–56], which we extended to include SOC, to study the KMH model numerically [57]. TPSC is a weak to intermediate coupling approach to the Hubbard model. good description of long-wavelength spin fluctuations and provides a momentum- and frequency-dependent selfenergy from spin and charge fluctuations. There are a number of extensions of TPSC including combinations with DMFT [58–60], TPSC+ [61, 62], disorder [63], TPSC+GG [61, 64], multi-site case [65–68], multi-orbital case [69–71], non-equilibrium [60, 64] and nearest neighbor interaction [72–74]. The TPSC approach was used previously to study the antiferromagnetic phase transition on the honeycomb lattice and was shown to be in good agreement with QMC calculations [65]. Hence, we expect that this method is appropriate to the study of the Kane-Mele-Hubbard model.

The article is organized as follows. In Sec. II, we introduce the model and discuss previous findings. In Sec. III, we discuss the inclusion of SOC into the TPSC approach. Numerical details about the calculation are given in Sec. IV. Results for the antiferromagnetic spin correlation lengths, spin Hall conductivity (SHC) with and without vertex corrections and the band gap renormalization are given in Sec. V. Appendix A discusses the range of applicability of TPSC in the KMH model.

II. MODEL

The Kane-Mele-Hubbard model on the honeycomb lattice with two sites per unit cell is given by

$$H = -t \sum_{\langle i,j \rangle} c_i^{\dagger} c_j + i\lambda \sum_{\langle \langle i,j \rangle \rangle} \nu_{ij} c_i^{\dagger} \sigma_z c_j + U \sum_i n_{i\uparrow} n_{i\downarrow}. \tag{1}$$

Here, the indices i and j run over all lattice sites, and the brackets $\langle i,j \rangle$ and $\langle \langle i,j \rangle \rangle$ denote pairs of nearest and next-nearest neighbors respectively. The operator $n_{i\sigma}$ is the number operator for electrons of spin σ on site i, while c_i^{\dagger} (c_i) is a row (column) vector of creation (annihilation) operators: $c_i^{\dagger} = (c_{i\uparrow}^{\dagger}, c_{i\downarrow}^{\dagger})$. The next-nearest neighbor hopping parameter λ corresponds to the strength of spin-orbit coupling and $\nu_{ij} = \pm 1$ has a sign that depends on whether going from i to j is clockwise or counterclockwise. Finally, U is the on-site Hubbard interaction

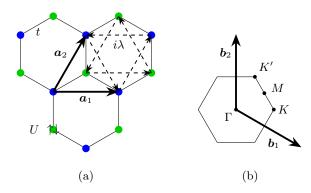


FIG. 1. (a) The Kane-Mele-Hubbard model with nearest neighbor hopping t, second nearest neighbor spin-orbit coupling λ and onsite Hubbard interaction U. The basis vectors are $\mathbf{a}_1 = (1,0)a$ and $\mathbf{a}_2 = (1/2,\sqrt{3}/2)a$ with lattice constant a. (b) Hexagonal Brillouin zone of the model.

strength. The model and the Brillouin zone are depicted in Fig. 1. We consider the model at half-filling. The SOC breaks spin rotation symmetry, but time-reversal (TR) symmetry is preserved and the spin z-component S^z is conserved.

In the noninteracting case the SOC gaps out the Dirac cones at $\mathbf{k} = \mathbf{K}$, \mathbf{K}' (see Fig. 1(b)) with a band gap of $\Delta = 6\sqrt{3}\lambda$ and at zero temperature the spin Hall conductivity is quantized to a value of $\sigma^{\rm SH} = -2\frac{e^2}{h}$, following the Chern theorem which can be independently applied to spin-up and spin-down subspaces.

At large U values, an XY antiferromagnetic phase is to be expected since the SOC is proportional to S^z making the xy-plane the easy plane for the spins. This can be seen in the strong coupling limit of Eq. 1 where the Hamiltonian becomes [37]

$$H_{\infty} = \frac{4t^2}{U} \sum_{\langle i,j \rangle} \mathbf{S}_i \cdot \mathbf{S}_j + \frac{4\lambda^2}{U} \sum_{\langle \langle i,j \rangle \rangle} (S_i^z S_j^z - S_i^x S_j^x - S_i^y S_j^y). \tag{2}$$

III. METHOD

In the following, we present the multi-band TPSC self-consistency equations including SOC, simplified through conservation of S^z . The idea of TPSC is to use RPA-like expressions for spin and charge susceptibilities with renormalized two particle vertices, whose values are determined self-consistently using sum rules. The self-consistency equations containing SOC are obtained by enforcing time-reversal symmetry. So, the system cannot become magnetic in TPSC. For details regarding the method see Ref. 57.

We define the following susceptibilities

$$\chi_{\alpha\beta}^{ab}(\tau, \mathbf{R}_i - \mathbf{R}_j) = \langle \mathcal{T}_{\tau} O_{ia}^{\alpha}(\tau) O_{jb}^{\beta}(0) \rangle - \langle O_{ia}^{\alpha} \rangle \langle O_{jb}^{\beta} \rangle, (3)$$

where the operators O^{α} can either be S^{x} , S^{y} , S^{z} or the number operator n corresponding to the labels x, y, z or c (charge), \mathbf{R}_{i} is the lattice vector to the unit cell with the index i, a and b are site indices labeling the sites in the unit cell, and τ is the imaginary time. By Fourier transforming Eq. 3 one can go to frequency and momentum space $q=(iq_{m},\mathbf{q})$, where $q_{m}=2\pi mT$ is a bosonic Matsubara frequency, with m an integer and T the temperature. Since S^{z} is conserved, the longitudinal and the transversal channels decouple. From the Bethe-Salpeter equation in the particle-hole channel with a constant irreducible two-particle vertex Γ , one obtains the following expression for the susceptibilities in the longitudinal particle-hole channel

$$\chi^{l}(q) = \left(1 + \frac{1}{2}\Gamma^{l}\chi^{l(1)}(q)\right)^{-1}\chi^{l(1)}(q) \tag{4}$$

where we defined

$$\chi^{l}(q) = \begin{pmatrix} \chi_{cc}(q) & \chi_{cz}(q) \\ \chi_{zc}(q) & \chi_{zz}(q) \end{pmatrix}, \tag{5}$$

$$\Gamma^l = \begin{pmatrix} \Gamma_{cc} & 0\\ 0 & -\Gamma_{zz} \end{pmatrix}. \tag{6}$$

The superscript l indicates the longitudinal channel and (1) here indicates the corresponding noninteracting expression. The two sites in the unit cell are symmetry related so that the vertices are diagonal matrices with identical entries in site space. In the transversal channel one simply has

$$\chi_{xx}(q) = \left(1 - \frac{1}{2} \Gamma_{xx} \chi_{xx}^{(1)}(q)\right)^{-1} \chi_{xx}^{(1)}(q) \tag{7}$$

and the same for the y-spin direction. The spin rotation symmetry around the z-axis causes the coupling between S^x and S^y to vanish and hence $\chi_{xy}=\chi_{xy}=0$, $\chi_{xx}=\chi_{yy}$ and $\Gamma_{xx}=\Gamma_{yy}$. By analogy with Ref. 56, a Hartree-Fock decoupling and consistency with $\frac{1}{2}\mathrm{Tr}\Sigma G=\sum_a U \langle n_{a\uparrow} n_{a\downarrow} \rangle$ leads to the following ansatz equation [57]

$$\Gamma_{xx}^{a} = U \frac{\langle n_{a\uparrow} n_{a\downarrow} \rangle}{\langle n_{a\uparrow} \rangle \langle n_{a\downarrow} \rangle}, \tag{8}$$

that is valid for half-filling and the hole doped case, to relate vertex elements and double occupancies. Together with the sum-rules

$$\frac{T}{N} \sum_{a} \chi_{cc}^{aa}(q) = \langle n_a \rangle + 2 \langle n_{a\uparrow} n_{a\downarrow} \rangle - \langle n_a \rangle^2, \quad (9)$$

$$\frac{T}{N} \sum_{a} \chi_{\alpha\alpha}^{aa}(q) = \langle n_a \rangle - 2 \langle n_{a\uparrow} n_{a\downarrow} \rangle, \qquad (10)$$

where $\alpha = x, y, z$. It is possible to determine all vertex elements self-consistently, first in the transversal channel then in the longitudinal one. The self-energy is calculated via

$$\Sigma_{\sigma}^{(2)ab}(k) = U \delta_{ab} \langle n_{a-\sigma} \rangle + \frac{U}{8} \frac{T}{N} \sum_{q} G_{\sigma}^{(1)ab}(k+q) V_{l\sigma}^{ab}(q) + \frac{U}{8} \frac{T}{N} \sum_{q} G_{-\sigma}^{(1)ab}(k+q) V_{t\sigma}^{ab}(q),$$
(11)

where the notation $k \equiv (i\omega_n, \mathbf{k})$ is used to represent both the fermionic Matsubara frequency $\omega_n = (2n+1)\pi T$ associated with the integer n and the wave-vector \mathbf{k} . In Eq. 11, we define

$$V_{l\sigma}^{ab}(q) = \Gamma_{cc}^{b} \chi_{cc}^{ba}(q) + \Gamma_{zz}^{b} \chi_{zz}^{ba}(q) - \sigma \frac{1}{2} (\Gamma_{zz}^{b} \chi_{zc}^{ba}(q) + \Gamma_{ch}^{b} \chi_{cz}^{ba}(q) + \chi_{cc}^{ba}(q) \Gamma_{ch}^{a} + \chi_{cz}^{ba}(q) \Gamma_{zz}^{a}), \quad (12)$$

$$V_{t\sigma}^{ab}(q) = \Gamma_{xx}^{b} \chi_{xx}^{ba}(q) + \Gamma_{yy}^{b} \chi_{yy}^{ba}(q). \quad (13)$$

These expressions are obtained by expanding the fourpoint correlation function for the self-energy once in the longitudinal and once in the transversal channel, and then taking the average and additionally restoring TR symmetry.

The Matsubara Green's function $G^{(2)}$ is then calculated from the Dyson equation

$$G_{\sigma}^{(2)}(i\omega_n, \mathbf{k}) = \left(i\omega_n - H_{\sigma}(\mathbf{k}) + \mu - \Sigma_{\sigma}^{(2)}(i\omega_n, \mathbf{k})\right)^{-1}.$$
(14)

The TPSC internal consistency check is discussed in Appendix A.

IV. NUMERICAL DETAILS

We use the sparse-ir library [75–77] to represent Green's functions and susceptibilities in an efficient manner. The library also allows for efficient Fourier transforms between imaginary times and Matsubara frequencies, as well as an efficient calculation of the sum rules Eq. 9 and Eq. 10. Convolutions can be efficiently evaluated using fast Fourier transforms. The matrix notation in Eq. 4 allows for an efficient implementation. The equations 4, 9 and 10 present a multi-dimensional root-finding problem for Γ_{cc} and Γ_{zz} . A good starting guess can be obtained by first neglecting the spin-charge coupling χ_{cz} and χ_{zc} and solving the resulting one-dimensional root-finding problems. After that, the full root-finding problem is solved. All calculations are performed on a 300×300 k-point grid. A python code for TPSC on the Kane-Mele-Hubbard model, that is capable of calculating the observables presented in this article, can be found in the github repository Ref. [78].

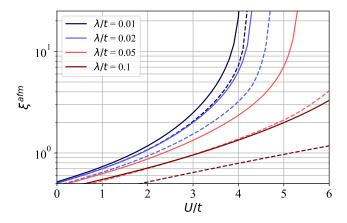


FIG. 2. Antiferromagnetic spin correlation length $\xi_{\rm a}^{\rm afm}$ as a function of U/t for spins aligned in the xy-plane (solid lines) and in the z-direction (dashed lines) at T/t=0.001 and various values of SOC λ/t .

V. RESULTS

In the following, we present results for the antiferromagnetic spin correlation length, the spin Hall conductivity with and without vertex corrections, and the band gap renormalization. We also compute a phase diagram from the spin correlation length. All results are obtained at half-filling.

A. Spin correlation length

With an increasing interaction strength U, antiferromagnetic spin fluctuations are expected to be larger than the ferromagnetic fluctuations or charge fluctuations. Hence, we focus on the antiferromagnetic susceptibilities which are defined as

$$\chi_{\alpha\alpha}^{\text{afm}}(q) = \chi_{\alpha\alpha}^{11}(q) - \chi_{\alpha\alpha}^{12}(q) - \chi_{\alpha\alpha}^{21}(q) + \chi_{\alpha\alpha}^{22}(q), \quad (15)$$

where $\alpha=x,y,z$ label the component of the spin. From the maximal value of the antiferromagnetic susceptibilities at wave-vector $\boldsymbol{q}_{\text{max}}=(0,0)$ and Matsubara frequency $q_0=0$, we define the antiferromagnetic correlation length as

$$\xi_{\alpha}^{\text{afm}} = \frac{1}{|\boldsymbol{q}_{\alpha}^{HM}|},\tag{16}$$

where $\boldsymbol{q}_{\alpha}^{HM}$ is determined from the condition $\chi^{\mathrm{afm}}(0,\boldsymbol{q}_{\alpha}^{HM})=\chi^{\mathrm{afm}}(0,\boldsymbol{q}_{\mathrm{max}})/2$. Note that $\xi_{x}^{\mathrm{afm}}=\xi_{y}^{\mathrm{afm}}$ due to spin-rotation symmetry around the z-axis.

The results are shown in Fig. 2. The transversal spin correlation lengths ξ_x^{afm} and ξ_y^{afm} becomes exponentially large at lower U values than the longitudinal one ξ_z^{afm} . Hence, the system undergoes a transition to an XY antiferromagnet. The corresponding divergence of the spin

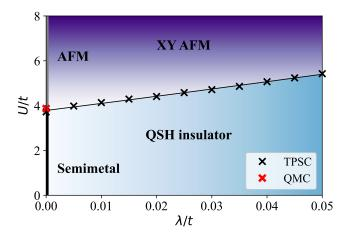


FIG. 3. Phase diagram for the KMH model. Critical $U_c(\lambda)$ values (black crosses) are obtained from the linear extrapolation of the inverse antiferromagnetic correlation length $1/\xi_x^{afm}$ to 0 at T/t=0.001. The phase transition line is obtained from a quadratic fit. We also show the critical U_c (red cross) at zero spin-orbit coupling ($\lambda=0$) for the transition between the semimetal and the antiferromagnet obtained by QMC in Ref. 49.

susceptibility indicates that the transition is of second order in TPSC. We can also observe that increasing SOC by increasing λ/t shifts the transition to higher values of U, by decreasing the spin fluctuations.

Further, we find that the spin correlation lengths as a function of temperature saturate at temperatures lower than T/t = 0.01 except very close to the phase transition, as already observed in Ref. [65] (not shown).

In Fig. 3, we show the $U-\lambda$ phase diagram for the KMH model obtained by estimating the critical value $U_c(\lambda)$ of the phase transition for various λ values as the linear extrapolation of $1/\xi_x^{\rm afm}$ to 0 at the lowest temperature we considered (T/t=0.001). We only show critical U values for up to $\lambda/t=0.05$, because for U/t>5 TPSC loses its validity (see Appendix A). The exact location of the phase transition line is not known to the best of our knowledge. The phase diagram also shows the phase transition between the semimetal and the antiferromagnet at zero SOC, where there is no easy plane for the spins.

Without SOC we obtain $U_c(\lambda=0)/t=3.72$ which agrees well with the previous TPSC result $U_c/t=3.79\pm0.01$ [65] obtained from the zero temperature extrapolation for the crossover to the renormalized classical regime. Our result is also in reasonable good agreement with $U_c/t=3.869\pm0.013$ [49] from Quantum Monte Carlo simulations.

B. Spin Hall conductivity

Similar to Ref. 53, we calculate the spin Hall conductivity by evaluating the following expression valid in the

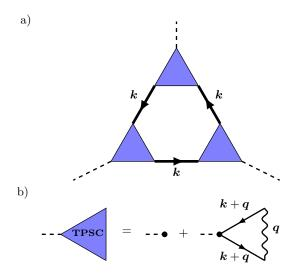


FIG. 4. a) Graphical representation of the expression for the spin Hall conductivity. The thick lines represent the interacting Green's function, which in TPSC is $G^{(2)}$ given in Eq. 14. The triangles with attached dashed lines represent the renormalized vertices $\partial_{\mu}G^{-1}(k)$ with μ standing for either $i\omega_n$, k_x or k_y . b) TPSC expression for the renormalized vertex. The thin lines here represent the (here noninteracting) Green's function $G^{(1)}$. A dot with attached dashed line represents a bare vertex $\partial_{\mu}G^{(1)-1}(k)$. The wiggled line represents either a spin, a charge or a mixed spin-charge excitation.

presence of interactions and at finite temperature

$$\sigma^{\text{SH}} = \frac{e^2}{h} \frac{\epsilon_{\mu\nu\rho} T}{12\pi} \text{Im} \left(\sum_{\omega_n \sigma} \text{sign}(\sigma) \int d\mathbf{k} \text{Tr} \left(G_{\sigma}(k) \right) \right) \times \partial_{\mu} G_{\sigma}^{-1}(k) G_{\sigma}(k) \partial_{\nu} G_{\sigma}^{-1}(k) G_{\sigma}(k) \partial_{\rho} G_{\sigma}^{-1}(k) \right),$$
(17)

where $\epsilon_{\mu\nu\rho}$ is the totally antisymmetric tensor. The μ , ν and ρ indices are summed over and stand for $i\omega_n, k_x, k_y$. The trace runs over the orbital indices. All matrices in the above equations are expressed in the gauge in momentum space which includes the site positions in the unit cell [79].

In the zero temperature limit, the sum over Matsubara frequencies becomes an integral. The resulting expression is a topological invariant expressed in terms of the Matsubara Green's function [80], which agrees with the Adler-Bell-Jackiw anomaly of the coefficient of the current correlator. Hence, at zero temperature, $\sigma^{\rm SH}$ must always be an integer multiple of $2\frac{e^2}{h}$.

Note that the vertex corrections to the electrical conductivity in TPSC correspond to the analogues of the Maki-Thompson and Aslamasov–Larkin contributions [81]. However, for the (spin) Hall conductivity, the Aslamasov–Larkin contributions cancel because of the antisymmetrization in $x \leftrightarrow y$. A graphical representation of the expression to calculate $\sigma^{\rm SH}$ is shown in Fig. 4.

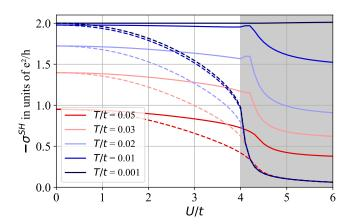


FIG. 5. Spin Hall conductivity as a function of U/t calculated from Eq. 17 at $\lambda/t=0.01$ and for different temperatures including momentum-dependent vertex corrections $\partial_{k_{\alpha}}\Sigma(k)$ (solid) and neglecting them (dashed). In the vicinity of the phase transition to the XY antiferromagnet at $U/t\approx 4$ the inclusion of vertex corrections almost doubles σ^{SH} at all temperatures. In the greyed out region TPSC is strictly not valid anymore, because the spin correlation length becomes exponentially large in this region.

Vertex correction to the spin Hall conductivity in TPSC arise from the excitation and reabsorption of spin, charge or mixed spin-charge excitations.

To evaluate Eq. 17 within TPSC, we use the TPSC Green's function $G^{(2)}$ (Eq. 14). Expressions for momentum and frequency derivatives of the inverse Green's function $G^{(2)}(k)^{-1} = i\omega_n - H(\mathbf{k}) + \mu - \Sigma^{(2)}(k)$ can be found analytically by noticing that when deriving $\Sigma^{(2)}(k)$ given by Eq. 11, the derivatives only act on $G^{(1)}$. Using the identity $\partial_{\mu}G^{(1)}(k) = -G^{(1)}(k)\partial_{\mu}G^{(1)-1}(k)G^{(1)}(k)$ the resulting expression can be evaluated numerically. We note that the momentum-dependent vertex corrections show sharp point-like features at \mathbf{K} and \mathbf{K}' near (and beyond) the critical U_c which require a dense kpoint grid to resolve.

In Fig. 5 we show the results for the calculation of $\sigma^{\rm SH}$ with (solid lines) and without (dashed lines) momentum-dependent vertex corrections $\partial_{k_{\alpha}} \Sigma(k)$. The case without momentum-dependent vertex corrections corresponds to the so-called conductivity bubble. In the greyed out region TPSC is strictly not valid anymore, because the spin correlation length becomes exponentially large in that region.

We first discuss the case without vertex corrections (dashed lines). At all temperatures considered, the spin Hall conductivity decreases smoothly as the Hubbard interaction increases towards the phase transition. At the phase transition, the drop in $\sigma^{\rm SH}$ becomes sharper. The drop is more pronounced at low temperatures. In the conductivity bubble, the main effect of the interactions is to broaden the interacting Green's function. This causes the phase transition to be visible in $\sigma^{\rm SH}$ with the conductivity bubble through a drop off. Without vertex correctivity bubble through a drop off.

tions, the quantized value of σ^{SH} is only reached in the limit where the Hubbard interaction goes to 0.

We now turn our attention to the case with vertex corrections (solid lines). The spin Hall conductivity once again decreases with increasing U. However, this decrease is much slower than for the case without vertex corrections. With vertex corrections, the SHC converges to the quantized value of $-2e^2/h$ in the zero temperature limit at all values of U below the phase transition. This is in stark contrast to the case without vertex corrections. At larger temperatures, where there is no quantization, momentum-dependent vertex corrections also give a large contribution to $\sigma^{\rm SH}$. In the vicinity of the phase transition to the XY antiferromagnet at $U/t \approx 4$, the inclusion of vertex corrections almost doubles the value of σ^{SH} at all temperatures.

The impact of the vertex corrections can be explained by the following: When approaching the phase transition, the antiferromagnetic spin fluctuations become strong and scattering of electrons on them yields a large contribution to $\sigma^{\rm SH}$. Numerically, we see that the momentum dependence of the self-energy is rather strong near the phase transition. This shows that especially in the vicinity of the phase transition, where antiferromagnetic spin fluctuations are strong, using only the conductivity bubble is insufficient and vertex corrections become important.

We also note that, at the phase transition, the decrease in $\sigma^{\rm SH}$ is visible through a much smaller kink. The reason is that, through the enforcement of TR symmetry in the above TPSC self-consistency equations, the system cannot become magnetic even though the spin correlation length becomes exponentially large. The small peak seen at certain temperatures in the greyed out region, where TPSC is not valid, could be caused by the averaging of the self-energy expressions expanded in the longitudinal and the transversal channels. Indeed, as discussed in section V A, with SOC the antiferromagnetic instability is reached first for transversal spin fluctuations and only at larger U values for longitudinal ones.

In Fig. 6, we show the temperature dependence of $\sigma^{\rm SH}$ including vertex corrections for different values of U. At low temperatures, $\sigma^{\rm SH}$ goes to the quantized values of $-2e^2/h$. Deviations from the quantized value start when the temperature becomes of the order of the band gap, which is determined by the value of the SOC. Increasing the Hubbard U decreases $\sigma^{\rm SH}$ but the overall trend stays the same. We conclude that interactions destabilize the QSH state. The decrease is explained with a renormalization of the band gap by interactions, which increases the effective temperature in the system. Hence, the spin Hall conductivity is decreased because more electrons occupy states above the band gap and give canceling contributions to it.

In the case of the anomalous Hall conductivity, Ref. [82] attributes the decrease to a correlation-induced increase of spectral weight within the gap at finite temperatures. For the (spin) Hall conductivity, Refs. 53 and

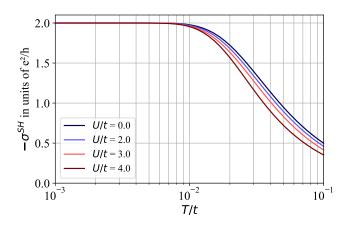


FIG. 6. Spin Hall conductivity including vertex corrections as a function of T/t calculated from Eq. 17 at $\lambda/t = 0.01$ and for different values of the Hubbard U.

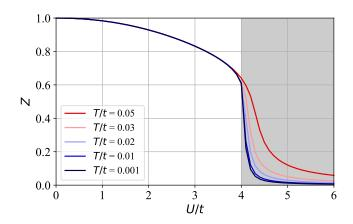


FIG. 7. Band renormalization Z as a function of U/t for different temperatures and $\lambda/t=0.01$. In the greyed out region TPSC is not valid anymore. At the phase transition we observe a sharp kink. The temperature dependence is very weak. This indicates that the stronger temperature dependence of $\sigma^{\rm SH}$ for higher values of U stems mostly from an effective increase of temperature by renormalizing the gap.

82 focus mainly on the topological insulator to Mott transition, which in the KMH model is overshadowed by the transition to the XY antiferromagnet. The suppression of $\sigma^{\rm SH}$ by interactions at finite temperatures has also been observed in DMFT calculations of the Bernevig-Hughes-Zhang-Hubbard model [53] and similarly for the anomalous Hall conductivity in the Hubbard model in the presence of a magnetic field [82].

C. Band gap renormalization

In the following, we discuss how interactions renormalize the band gap and thus affect $\sigma^{\rm SH}$. The quasiparticle weight is defined as

$$Z(\omega, \mathbf{k}) = (1 - \partial_{\omega} \Sigma^{R}(\omega, \mathbf{k}))^{-1}, \qquad (18)$$

where $\Sigma^{\mathbb{R}}(\omega, \mathbf{k})$ is the retarded self-energy on the real frequency axis, indicated by ω . At $\mathbf{k} = \mathbf{K}$, \mathbf{K}' the TPSC self-energy $\Sigma^{(2)}(i\omega_n, \mathbf{k})$ is diagonal with identical entries that are purely imaginary, therefore $Z(0, \mathbf{K})$ becomes just a number Z, which in the following we call the band gap renormalization. That interactions renormalize the band gap ΔE_g by a factor of Z can be seen by expanding the self-energy linearly

$$G_{\pm}(\omega, \mathbf{K}) = \left(\omega + i\eta \pm \frac{\Delta E_g}{2} + \mu - \Sigma(\omega, \mathbf{K})\right)^{-1}$$

$$\approx \left((1 - \partial_{\omega}\Sigma(\omega, \mathbf{K})|_{\omega=0})\omega \pm \frac{\Delta E_g}{2} + \mu\right)^{-1}$$

$$= \left(\omega \pm Z\frac{\Delta E_g}{2} + Z\mu\right)^{-1} Z. \tag{19}$$

For small SOC, the main contributions to $\sigma^{\rm SH}$ are localized around K and K', as can be seen in the noninteracting case. At nonzero temperature, the band gap renormalization is crucial for $\sigma^{\rm SH}$ since the occupied states above the gap yield canceling contributions to it. Renormalizing the gap hence can be seen as increasing the effective temperature in the system.

In Fig. 7 we show the band gap renormalization Z obtained from our TPSC calculations as a function of U. To calculate Z numerically, the analytical continuation to real frequencies is performed using $\partial_{\omega} \text{Re} \Sigma^{\text{R}}(\omega, \mathbf{K})|_{\omega=0} \approx \text{Im} \Sigma^{(2)}(i\omega_0, \mathbf{K})/\omega_0$, where $\omega_0 = \pi T$ is the lowest fermionic Matsubara frequency. We observe a sharp drop at the phase transition. However, in contrast to σ^{SH} , Z is almost temperature independent below the phase transition. This indicates that the stronger temperature dependence of the spin Hall conductivity at larger values of U stems mostly from an effective increase of temperature by renormalizing the gap. We note that the band gap renormalization and the corresponding decrease of the spin Hall conductivity at finite temperature was also observed in Ref. [53].

In the following we show that the antiferromagnetic spin fluctuations renormalize the band gap. We consider the diagonal elements of the self-energy at zero frequency and $\boldsymbol{k}=\boldsymbol{K}$ that are responsible for the band gap renormalization. Since the antiferromagnetic spin fluctuations dominate over charge and ferromagnetic spin fluctuations in the system, especially at large U values, we only keep them. Furthermore, from $\chi_{\alpha\alpha}^{11}(q)=\chi_{\alpha\alpha}^{22}(q)$ we have $\chi_{\alpha\alpha}^{aa}(q)\sim\chi_{\alpha\alpha}^{afm}(q)/2$. The Hartee term can be absorbed in the chemical potential. Focusing only on χ_{xx} (the same holds for χ_{yy} and χ_{zz}) we can write

$$\Sigma_{\sigma}^{(2)aa}(i\omega_{0}, \mathbf{K}) \sim \frac{U}{16} \frac{T}{N} \sum_{iq_{m}, \mathbf{q}\alpha} G_{-\sigma}^{(1)aa}(i\omega_{0} + i\mathbf{q}_{m}, \mathbf{K} + \mathbf{q})$$
$$\times \Gamma_{xx}^{a} \chi_{xx}^{\text{afm}}(iq_{m}, \mathbf{q}), \tag{20}$$

where we see that the leading contribution to the selfenergy comes from antiferromagnetic spin fluctuations.

On first sight it might be counter-intuitive that interactions make the band gap smaller, since the common picture in mind is that increasing interactions lead to a formation of Hubbard bands and thus increasing the band gap. However, a renormalization of the band structure accompanied by an increase of the effective electron mass through interactions is a common feature in correlated systems.

VI. CONCLUSION

In this work, we studied the properties of the Kane-Mele-Hubbard model at finite temperature with TPSC, which we extended to include SOC.

We calculated the spin Hall conductivity for different values of the Hubbard interaction strength U and of the temperature by using, on the one hand, the conductivity bubble and, on the other hand, by including vertex corrections. Vertex corrections for the spin Hall conductivity here correspond to the analogues of the Maki-Thompson contributions, describing the excitation and reabsorption of a spin, charge or mixed spin-charge excitation by an electron. Our results show that vertex corrections play a crucial role since they are necessary to obtain the quantized value of $-2e^2/h$ at T=0 and to keep the spin Hall effect sizable at finite temperature. In fact, in the vicinity of the phase transition to the XY antiferromagnet, the inclusion of vertex corrections almost doubles σ^{SH} at all temperatures.

We have also shown that at finite temperature the spin Hall conductivity is reduced by increasing U in a way that can be mostly explained by a renormalization of the gap by spin fluctuations. The gap renormalization is stronger when interactions are stronger.

As a function of SOC and U, we have also calculated the TPSC phase diagram where we have determined the separation between a XY antiferromagnetic phase at large U values from a spin-Hall insulating phase at small to intermediate U values.

Our main contribution is to show that nonlocal correlation effects that result in a strong momentum dependence of the self-energy can play an important role in the calculation of the spin Hall conductivity at finite temperature and that vertex corrections are extremely important to obtain the zero-temperature quantized value that corresponds to a topological invariant of the Matsubara Green's function. TPSC is well suited to study these effects quantitatively in the weak to intermediate coupling regime.

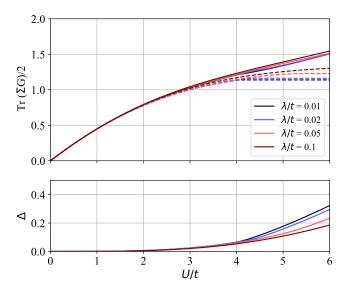


FIG. 8. Tr (ΣG) consistency check as a function of U/t for different values of SOC and T/t=0.001. Solid lines are the interacting Green's function $G=G^{(2)}$ and dashed lines the noninteracting one $G=G^{(1)}$. Upper panel: Absolute values of $\frac{1}{2} \text{Tr} (\Sigma G)$. Lower panel: Relative error Δ (see eq. A2). The deviation is modest up to the phase transition or $U/t \approx 5$ where TPSC starts losing its validity.

ACKNOWLEDGMENTS

We would like to thank Nicolas Martin, Camille Lahaie, Moïse Rousseau, Abhishek Kumar, Jonas Hauck, Valentin Crépel, Axel Fünfhaus, Falko Pientka, Karim Zantout, Steffen Backes, Giorgio Sangiovanni and Peizhi Mai for helpful discussions. We acknowledge support by the Deutsche Forschungsgemeinschaft (DFG, German Research Foundation) for funding through TRR 288 – 422213477 (project B05), by the Natural Sciences and Engineering Council of Canada (NSERC) for funding through RGPIN-2019-05312, by the Canada First Research Excellence Fund and by a Vanier Scholarship from NSERC. DL is grateful for the hospitality of Institut quantique in Sherbrooke where this work was under-

taken.

Appendix A: $Tr(\Sigma G)$ consistency check

For the TPSC self-energy $\Sigma^{(2)}$ the following relation between one- and two-particle quantities holds exactly

$$\frac{1}{2}\operatorname{Tr}\left(\Sigma^{(2)}G^{(1)}\right) = \frac{1}{2}\frac{T}{N}\sum_{kab\sigma}\Sigma_{\sigma}^{(2)ab}(k)G_{\sigma}^{(1)ba}(k)e^{-i\omega_{n}0^{-}}$$

$$= \sum_{a}U\left\langle n_{a\uparrow}n_{a\downarrow}\right\rangle, \tag{A1}$$

where here the trace runs over orbital and spin indices. Using $G^{(2)}$ instead of $G^{(1)}$ this becomes the Migdal-Galitskii equation that is an exact relation that does not hold in TPSC but that can be used as an internal consistency check.

In Fig. 8 we show the following test for different values of SOC. In the upper panel we present the absolute values and in the lower panel the relative derivation

$$\Delta = \frac{\operatorname{Tr}\left(\Sigma^{(2)}G^{(2)}\right) - \operatorname{Tr}\left(\Sigma^{(2)}G^{(1)}\right)}{\operatorname{Tr}\left(\Sigma^{(2)}G^{(1)}\right)}.$$
 (A2)

The error in general gets worse for larger values of U. For low SOC, the deviation is relatively small up to the phase transition, then it starts to diverge rapidly. For larger values of SOC, where the phase transition is at larger U values, the error can already be large at the point of the phase transition. This indicates that TPSC is not valid anymore after the phase transition or at large enough U values in general. The reason is that TPSC is a weak to intermediate coupling method that cannot describe strong coupling physics. The plateau in the dashed curves involving $G^{(1)}$ corresponds to the vertex Γ_{xx} converging to a value, where the spin susceptibility otherwise would have a pole if Γ_{xx} would become larger. This is another indication that TPSC is not valid anymore beyond the phase transition.

M. I. D'Yakonov and V. I. Perel', Possibility of Orienting Electron Spins with Current, Soviet Journal of Experimental and Theoretical Physics Letters 13, 467 (1971).

^[2] Y. K. Kato, R. C. Myers, A. C. Gossard, and D. D. Awschalom, Observation of the spin hall effect in semiconductors, Science 306, 1910 (2004), https://www.science.org/doi/pdf/10.1126/science.1105514.

^[3] J. Wunderlich, B. Kaestner, J. Sinova, and T. Jungwirth, Experimental observation of the spin-hall effect in a two-dimensional spin-orbit coupled semiconductor system, Phys. Rev. Lett. **94**, 047204 (2005).

^[4] O. Hosten and P. Kwiat, Observation of the spin hall effect of light via weak

measurements, Science **319**, 787 (2008), https://www.science.org/doi/pdf/10.1126/science.1152697.

^[5] M. C. Beeler, R. A. Williams, K. Jiménez-García, L. J. LeBlanc, A. R. Perry, and I. B. Spielman, The spin hall effect in a quantum gas, Nature 498, 201 (2013).

^[6] M. Aidelsburger, M. Atala, M. Lohse, J. T. Barreiro, B. Paredes, and I. Bloch, Realization of the hofstadter hamiltonian with ultracold atoms in optical lattices, Phys. Rev. Lett. 111, 185301 (2013).

^[7] C. L. Kane and E. J. Mele, Z₂ topological order and the quantum spin hall effect, Phys. Rev. Lett. 95, 146802 (2005).

^[8] C. L. Kane and E. J. Mele, Quantum spin hall effect in

- graphene, Phys. Rev. Lett. 95, 226801 (2005).
- [9] J. Sichau, M. Prada, T. Anlauf, T. J. Lyon, B. Bosn-jak, L. Tiemann, and R. H. Blick, Resonance microwave measurements of an intrinsic spin-orbit coupling gap in graphene: A possible indication of a topological state, Phys. Rev. Lett. 122, 046403 (2019).
- [10] Y. Yao, F. Ye, X.-L. Qi, S.-C. Zhang, and Z. Fang, Spin-orbit gap of graphene: First-principles calculations, Phys. Rev. B 75, 041401 (2007).
- [11] H. Min, J. E. Hill, N. A. Sinitsyn, B. R. Sahu, L. Kleinman, and A. H. MacDonald, Intrinsic and rashba spin-orbit interactions in graphene sheets, Phys. Rev. B 74, 165310 (2006).
- [12] D. Huertas-Hernando, F. Guinea, and A. Brataas, Spinorbit coupling in curved graphene, fullerenes, nanotubes, and nanotube caps, Phys. Rev. B 74, 155426 (2006).
- [13] M. König, S. Wiedmann, C. Brüne, A. Roth, H. Buhmann, L. W. Molenkamp, X.-L. Qi, and S.-C. Zhang, Quantum spin hall insulator state in hgte quantum wells, Science 318, 766 (2007), https://www.science.org/doi/pdf/10.1126/science.1148047.
- [14] B. A. Bernevig, T. L. Hughes, and S.-C. Zhang, Quantum spin hall effect and topological phase transition in hgte quantum wells, Science 314, 1757 (2006), https://www.science.org/doi/pdf/10.1126/science.1133734.
- [15] A. Roth, C. Brüne, H. Buhmann, L. Molenkamp, J. Maciejko, X.-L. Qi, and S.-C. Zhang, Nonlocal transport in $_{
 m the}$ quantum spin hall state, Science 325, 294 (2009), https://www.science.org/doi/pdf/10.1126/science.1174736.
- [16] T. Li, P. Wang, H. Fu, L. Du, K. A. Schreiber, X. Mu, X. Liu, G. Sullivan, G. A. Csáthy, X. Lin, and R.-R. Du, Observation of a helical luttinger liquid in InAs/GaSb quantum spin hall edges, Phys. Rev. Lett. 115, 136804 (2015).
- [17] I. Knez, R.-R. Du, and G. Sullivan, Evidence for helical edge modes in inverted InAs/GaSb quantum wells, Phys. Rev. Lett. 107, 136603 (2011).
- [18] S. Wu, V. Fatemi, Q. D. Gibson, K. Watanabe, T. Taniguchi, R. J. Cava, and P. Jarillo-Herrero, Observation of the quantum spin hall effect up to 100 kelvin in a monolayer crystal, Science 359, 76 (2018), https://www.science.org/doi/pdf/10.1126/science.aan6003.
- [19] S. Tang, C. Zhang, D. Wong, Z. Pedramrazi, H.-Z. Tsai, C. Jia, B. Moritz, M. Claassen, H. Ryu, S. Kahn, J. Jiang, H. Yan, M. Hashimoto, D. Lu, R. G. Moore, C.-C. Hwang, C. Hwang, Z. Hussain, Y. Chen, M. M. Ugeda, Z. Liu, X. Xie, T. P. Devereaux, M. F. Crommie, S.-K. Mo, and Z.-X. Shen, Quantum spin hall state in monolayer 1t'-wte2, Nature Physics 13, 683 (2017).
- [20] Z. Fei, T. Palomaki, S. Wu, W. Zhao, X. Cai, B. Sun, P. Nguyen, J. Finney, X. Xu, and D. H. Cobden, Edge conduction in monolayer wte2, Nature Physics 13, 677 (2017).
- [21] J. L. Collins, A. Tadich, W. Wu, L. C. Gomes, J. N. B. Rodrigues, C. Liu, J. Hellerstedt, H. Ryu, S. Tang, S.-K. Mo, S. Adam, S. A. Yang, M. S. Fuhrer, and M. T. Edmonds, Electric-field-tuned topological phase transition in ultrathin na3bi, Nature 564, 390 (2018).
- [22] J. O. Island, X. Cui, C. Lewandowski, J. Y. Khoo, E. M. Spanton, H. Zhou, D. Rhodes, J. C. Hone, T. Taniguchi, K. Watanabe, L. S. Levitov, M. P. Zaletel, and A. F. Young, Spin-orbit-driven band inversion in bilayer graphene by the van der waals proximity effect.

- Nature **571**, 85 (2019).
- [23] P. Eck, C. Ortix, A. Consiglio, J. Erhardt, M. Bauernfeind, S. Moser, R. Claessen, D. Di Sante, and G. Sangiovanni, Real-space obstruction in quantum spin hall insulators, Phys. Rev. B 106, 195143 (2022).
- [24] M. Bauernfeind, J. Erhardt, P. Eck, P. K. Thakur, J. Gabel, T.-L. Lee, J. Schäfer, S. Moser, D. Di Sante, R. Claessen, and G. Sangiovanni, Design and realization of topological dirac fermions on a triangular lattice, Nature Communications 12, 5396 (2021).
- [25] C. Schmitt, J. Erhardt, P. Eck, M. Schmitt, K. Lee, T. Wagner, P. Keßler, M. Kamp, T. Kim, C. Cacho, T.-L. Lee, G. Sangiovanni, S. Moser, and R. Claessen, Stabilizing an atomically thin quantum spin hall insulator at ambient conditions: Graphene-intercalation of indenene (2023), arXiv:2305.07807 [cond-mat.mtrl-sci].
- [26] P. Bampoulis, C. Castenmiller, D. J. Klaassen, J. van Mil, Y. Liu, C.-C. Liu, Y. Yao, M. Ezawa, A. N. Rudenko, and H. J. W. Zandvliet, Quantum spin hall states and topological phase transition in germanene, Phys. Rev. Lett. 130, 196401 (2023).
- [27] Z. Tao, B. Shen, W. Zhao, N. C. Hu, T. Li, S. Jiang, L. Li, K. Watanabe, T. Taniguchi, A. H. MacDonald, J. Shan, and K. F. Mak, Giant spin hall effect in abstacked mote2/wse2 bilayers (2023), arXiv:2303.12881 [cond-mat.mes-hall].
- [28] L. Liu, C.-F. Pai, Y. Li, H. W. Tseng, D. C. Ralph, and R. A. Buhrman, Spin-torque switching with the giant spin hall effect of tantalum, Science 336, 555 (2012), https://www.science.org/doi/pdf/10.1126/science.1218197.
- [29] L. Liu, O. J. Lee, T. J. Gudmundsen, D. C. Ralph, and R. A. Buhrman, Current-induced switching of perpendicularly magnetized magnetic layers using spin torque from the spin hall effect, Phys. Rev. Lett. 109, 096602 (2012).
- [30] I. Žutić, J. Fabian, and S. Das Sarma, Spintronics: Fundamentals and applications, Rev. Mod. Phys. 76, 323 (2004).
- [31] J. Sinova, S. O. Valenzuela, J. Wunderlich, C. H. Back, and T. Jungwirth, Spin hall effects, Rev. Mod. Phys. 87, 1213 (2015).
- [32] D.-H. Lee, Effects of interaction on quantum spin hall insulators, Phys. Rev. Lett. 107, 166806 (2011).
- [33] C. Griset and C. Xu, Phase diagram of the kane-melehubbard model, Phys. Rev. B 85, 045123 (2012).
- [34] J. Hutchinson, P. W. Klein, and K. Le Hur, Analytical approach for the mott transition in the kane-mele-hubbard model, Phys. Rev. B 104, 075120 (2021).
- [35] M. Hohenadler, T. C. Lang, and F. F. Assaad, Correlation effects in quantum spin-hall insulators: A quantum monte carlo study, Phys. Rev. Lett. 106, 100403 (2011).
- [36] M. Hohenadler, Z. Y. Meng, T. C. Lang, S. Wessel, A. Muramatsu, and F. F. Assaad, Quantum phase transitions in the kane-mele-hubbard model, Phys. Rev. B 85, 115132 (2012).
- [37] S. Rachel and K. Le Hur, Topological insulators and mott physics from the hubbard interaction, Phys. Rev. B 82, 075106 (2010).
- [38] J. Reuther, R. Thomale, and S. Rachel, Magnetic ordering phenomena of interacting quantum spin hall models, Phys. Rev. B 86, 155127 (2012).
- [39] S.-L. Yu, X. C. Xie, and J.-X. Li, Mott physics and topological phase transition in correlated dirac fermions, Phys. Rev. Lett. 107, 010401 (2011).
- [40] D. Zheng, G.-M. Zhang, and C. Wu, Particle-hole sym-

- metry and interaction effects in the kane-mele-hubbard model, Phys. Rev. B **84**, 205121 (2011).
- [41] W. Wu, S. Rachel, W.-M. Liu, and K. Le Hur, Quantum spin hall insulators with interactions and lattice anisotropy, Phys. Rev. B 85, 205102 (2012).
- [42] M. Laubach, J. Reuther, R. Thomale, and S. Rachel, Rashba spin-orbit coupling in the kane-mele-hubbard model, Phys. Rev. B 90, 165136 (2014).
- [43] H.-H. Hung, L. Wang, Z.-C. Gu, and G. A. Fiete, Topological phase transition in a generalized kane-melehubbard model: A combined quantum monte carlo and green's function study, Phys. Rev. B 87, 121113 (2013).
- [44] M. Richter, J. Graspeuntner, T. Schäfer, N. Wentzell, and M. Aichhorn, Comparing the effective enhancement of local and nonlocal spin-orbit couplings on honeycomb lattices due to strong electronic correlations, Phys. Rev. B 104, 195107 (2021).
- [45] P. Mai, J. Zhao, B. E. Feldman, and P. W. Phillips, 1/4 is the new 1/2: Interaction-induced unification of quantum anomalous and spin hall effects (2023), arXiv:2210.11486 [cond-mat.mes-hall].
- [46] M. Hohenadler and F. F. Assaad, Correlation effects in two-dimensional topological insulators, Journal of Physics: Condensed Matter 25, 143201 (2013).
- [47] S. Rachel, Interacting topological insulators: a review, Reports on Progress in Physics 81, 116501 (2018).
- [48] Z. Y. MENG, H.-H. HUNG, and T. C. LANG, The characterization of topological properties in quantum monte carlo simulations of the kane-mele-hubbard model, Modern Physics Letters B 28, 1430001 (2014), https://doi.org/10.1142/S0217984914300014.
- [49] S. Sorella, Y. Otsuka, and S. Yunoki, Absence of a spin liquid phase in the hubbard model on the honeycomb lattice, Scientific Reports 2, 992 (2012).
- [50] Y. Yamaji and M. Imada, Mott physics on helical edges of two-dimensional topological insulators, Phys. Rev. B 83, 205122 (2011).
- [51] T. Yoshida and N. Kawakami, Topological edge mott insulating state in two dimensions at finite temperatures: Bulk and edge analysis, Phys. Rev. B 94, 085149 (2016).
- [52] N. Wagner, L. Crippa, A. Amaricci, P. Hansmann, M. Klett, E. König, T. Schäfer, D. D. Sante, J. Cano, A. Millis, A. Georges, and G. Sangiovanni, Mott insulators with boundary zeros (2023), arXiv:2301.05588 [condmat.str-el].
- [53] T. Yoshida, S. Fujimoto, and N. Kawakami, Correlation effects on a topological insulator at finite temperatures, Phys. Rev. B 85, 125113 (2012).
- [54] Y. M. Vilk, L. Chen, and A.-M. S. Tremblay, Theory of spin and charge fluctuations in the hubbard model, Phys. Rev. B 49, 13267 (1994).
- [55] Y. M. Vilk and A.-M. S. Tremblay, Destruction of fermiliquid quasiparticles in two dimensions by critical fluctuations, Europhysics Letters 33, 159 (1996).
- [56] Y.M. Vilk and A.-M.S. Tremblay, Non-perturbative many-body approach to the hubbard model and singleparticle pseudogap, J. Phys. I France 7, 1309 (1997).
- [57] D. Lessnich et al., Interplay of spin-orbit coupling and electronic correlation effects with the two-particle self-consistent approach, in preparation (2024).
- [58] N. Martin, C. Gauvin-Ndiaye, and A.-M. S. Tremblay, Nonlocal corrections to dynamical mean-field theory from the two-particle self-consistent method, Phys. Rev. B 107, 075158 (2023).

- [59] K. Zantout, S. Backes, A. Razpopov, D. Lessnich, and R. Valentí, Improved effective vertices in the multiorbital two-particle self-consistent method from dynamical mean-field theory, Phys. Rev. B 107, 235101 (2023).
- [60] O. Simard and P. Werner, Dynamical mean field theory extension to the nonequilibrium two-particle selfconsistent approach (2023), arXiv:2302.14134 [condmat.str-el].
- [61] T. Schäfer, N. Wentzell, F. Šimkovic, Y.-Y. He, C. Hille, M. Klett, C. J. Eckhardt, B. Arzhang, V. Harkov, F.-M. Le Régent, A. Kirsch, Y. Wang, A. J. Kim, E. Kozik, E. A. Stepanov, A. Kauch, S. Andergassen, P. Hansmann, D. Rohe, Y. M. Vilk, J. P. F. LeBlanc, S. Zhang, A.-M. S. Tremblay, M. Ferrero, O. Parcollet, and A. Georges, Tracking the footprints of spin fluctuations: A multimethod, multimessenger study of the two-dimensional hubbard model, Physical Review X 11, 011058 (2021).
- [62] C. Gauvin-Ndiaye, C. Lahaie, Y. M. Vilk, and A.-M. S. Tremblay, Improved two-particle self-consistent approach for the single-band hubbard model in two dimensions, Phys. Rev. B 108, 075144 (2023).
- [63] C. Gauvin-Ndiaye, M. Setrakian, and A.-M. S. Tremblay, Resilient fermi liquid and strength of correlations near an antiferromagnetic quantum critical point, Phys. Rev. Lett. 128, 087001 (2022).
- [64] O. Simard and P. Werner, Nonequilibrium two-particle self-consistent approach, Phys. Rev. B 106, L241110 (2022).
- [65] S. Arya, P. V. Sriluckshmy, S. R. Hassan, and A.-M. S. Tremblay, Antiferromagnetism in the hubbard model on the honeycomb lattice: A two-particle self-consistent study, Phys. Rev. B 92, 045111 (2015).
- [66] H. Aizawa, K. Kuroki, and J.-i. Yamada, Enhancement of electron correlation due to the molecular dimerization in organic superconductors $\beta (\text{BDA} \text{TTP})_2 x$ ($x = i_3, \text{sbf}_6$), Physical Review B **92**, 155108 (2015).
- [67] D. Ogura and K. Kuroki, Asymmetry of superconductivity in hole- and electron-doped cuprates: Explanation within two-particle self-consistent analysis for the three-band model, Physical Review B 92, 144511 (2015).
- [68] K. Zantout, M. Altmeyer, S. Backes, and R. Valentí, Superconductivity in correlated bedt-ttf molecular conductors: Critical temperatures and gap symmetries, Physical Review B 97, 014530 (2018).
- [69] H. Miyahara, R. Arita, and H. Ikeda, Development of a two-particle self-consistent method for multiorbital systems and its application to unconventional superconductors, Phys. Rev. B 87, 045113 (2013).
- [70] K. Zantout, S. Backes, and R. Valentí, Effect of nonlocal correlations on the electronic structure of lifeas, Phys. Rev. Lett. 123, 256401 (2019).
- [71] K. Zantout, S. Backes, and R. Valentí, Two-particle selfconsistent method for the multi-orbital hubbard model, Annalen der Physik 533, 2000399 (2021).
- [72] B. Davoudi and A.-M. S. Tremblay, Nearest-neighbor repulsion and competing charge and spin order in the extended hubbard model, Phys. Rev. B 74, 035113 (2006).
- [73] B. Davoudi and A.-M. S. Tremblay, Non-perturbative treatment of charge and spin fluctuations in the twodimensional extended hubbard model: Extended twoparticle self-consistent approach, Phys. Rev. B 76, 085115 (2007).
- [74] B. Davoudi, S. R. Hassan, and A.-M. S. Tremblay, Com-

- petition between charge and spin order in the t-u-v extended hubbard model on the triangular lattice, Phys. Rev. B 77, 214408 (2008).
- [75] H. Shinaoka, J. Otsuki, M. Ohzeki, and K. Yoshimi, Compressing green's function using intermediate representation between imaginary-time and real-frequency domains, Phys. Rev. B 96, 035147 (2017).
- [76] J. Li, M. Wallerberger, N. Chikano, C.-N. Yeh, E. Gull, and H. Shinaoka, Sparse sampling approach to efficient ab initio calculations at finite temperature, Phys. Rev. B 101, 035144 (2020).
- [77] M. Wallerberger, S. Badr, S. Hoshino, S. Huber, F. Kakizawa, T. Koretsune, Y. Nagai, K. Nogaki, T. Nomoto, H. Mori, J. Otsuki, S. Ozaki, T. Plaikner, R. Sakurai, C. Vogel, N. Witt, K. Yoshimi, and H. Shinaoka, sparseir: Optimal compression and sparse sampling of manybody propagators, SoftwareX 21, 101266 (2023).
- [78] D. Lessnich, TPSC for the Kane-Mele-Hubbard model (2023).

- [79] R. Nourafkan and A.-M. S. Tremblay, Hall and faraday effects in interacting multiband systems with arbitrary band topology and spin-orbit coupling, Phys. Rev. B 98, 165130 (2018).
- [80] K. Ishikawa and T. Matsuyama, A microscopic theory of the quantum hall effect, Nuclear Physics B 280, 523 (1987).
- [81] D. Bergeron, V. Hankevych, B. Kyung, and A.-M. S. Tremblay, Optical and dc conductivity of the twodimensional hubbard model in the pseudogap regime and across the antiferromagnetic quantum critical point including vertex corrections, Phys. Rev. B 84, 085128 (2011).
- [82] A. A. Markov, G. Rohringer, and A. N. Rubtsov, Robustness of the topological quantization of the hall conductivity for correlated lattice electrons at finite temperatures, Phys. Rev. B 100, 115102 (2019).