ISMAIL KURU and COLIN S. GORDON, Drexel University, USA

Operating system kernels employ virtual memory subsystems, which use a CPU's memory management units (MMUs) to virtualize the addresses of memory regions: a logical (virtual) address is translated to a physical address in memory by the MMU based on kernel-controlled page tables – a hardware-defined sparse tree-map structure – stored in memory, which itself is accessed by the kernel through virtual addresses. Operating systems manipulate these virtualized memory mappings to isolate untrusted processes, restrict which memory is accessible to different processes, hide memory limits from user programs, ensure process isolation, implement demand-paging and copy-on-write behaviors for performance and resource controls. At the same time, misuse of MMU hardware can lead to kernel crashes.

Virtual memory management (VMM) code is a critical piece of general-purpose OS kernels, but verification of this functionality is challenging due to the complexity of the hardware interface (the page tables are updated via writes to those memory locations, using addresses which are themselves virtualized). Prior work on verification of VMM code has either only handled a single address space, trusted significant pieces of assembly code, or resorted to direct reasoning over machine semantics rather than exposing a clean logical interface.

In this paper, we introduce a modal abstraction to describe the truth of assertions relative to a specific virtual address space: [r]P indicating that P holds in the virtual address space rooted at r. Such modal assertions allow different address spaces to refer to each other, enabling complete verification of instruction sequences manipulating multiple address spaces. Using them effectively requires working with other assertions, such as points-to assertions in our separation logic, as relative to a given address space. We therefore define virtual points-to relations, which mimic hardware address translation, relative to a page table root. We demonstrate our approach with challenging fragments of VMM code showing that our approach handles examples beyond what prior work can address, including reasoning about a sequence of instructions as it changes address spaces. All definitions and theorems mentioned in this paper including the operational model of a RISC-like fragment of x86-64, a simple language run on this operational model, and a logic as an instantiation of the Iris framework are mechanized inside Coq.

1 INTRODUCTION

Virtual memory management lies at the core of modern OS kernel implementation. It is deeply intertwined with most other parts of a typical general-purpose OS kernel design, including scheduling, hardware drivers, and even the filesystem buffer cache. In writing the authoritative reference on the internals of the Solaris kernel, McDougall and Mauro went so far as to claim that "the virtual memory sub-system can be considered the core of a Solaris instance, and the implementation of Solaris virtual memory affects just about every other subsystem in the operating system" [51]. This makes rich support for verification the virtual memory management subsystem of an OS kernel critical to the correctness of every other piece of an OS or any software running atop it.

At its core, the virtual memory functionality of modern CPUs is about *location virtualization*: the memory locations (addresses) seen by most code are not, in fact, the exact location in physical memory where data reside. Instead these are *virtual* addresses, which are mapped to actual physical resources by the cooperation of the hardware and OS. This is what enables separation of process memory resources: the OS manipulates hardware functionality to ensure that any attempt by a process to access memory not explicitly granted to it by the kernel will fail. But this is complicated by the fact that control over these mappings of virtual to physical addresses is itself mediated by *in-memory data structures*, which the kernel still accesses via virtual address, leading to indirect cycles.

Further complicating matters is that addresses themselves bear no information about which address space they originate from. For user processes this is of little concern, as these have access to only their own address space. But the kernel has (or can grant itself) access to all address spaces.

Mixing up addresses from different address spaces leads to severe bugs. More concerning, keeping track of which *assertions* hold in different address spaces during kernel verification is difficult: some assertions should hold across all address spaces, while others hold in only one, and others may hold in multiple but still not all.

This kind of context-dependent assertion, where a fact may be true in one address space but not others, has a modal flavor. We propose tackling the verification of virtual memory subsystems (and kernels more broadly) by adapting ideas from hybrid modal logic, which can label assertions true under *other, named* circumstances (i.e., in another address space) with a modality indexed by a name for that space (in our case, the root of the page tables for an address space). This offers a *convenient* and *powerful* way to *modularly* isolate assertions specific to a particular address space, explicitly state when an assertion is true across address spaces, manipulate address spaces from within other address spaces, and reason about change in address spaces. These advantages make this approach to reasoning about virtual memory more flexible than prior program logic techniques [40, 41], which were only able to work with a single address space (the current address spaces, in addition to handling the *non-local* effects of page table updates whether within the current address space or across address spaces.

Contributions. We develop these ideas in the form of a logic for working with virtual-addressspace-relative assertions, implemented as an embedded separation logic within the Iris [35] separation logic. The result is a separation logic that lifts a number of major semantic restrictions present in the few prior logics tackling virtual address translation. The logic we develop covers core reasoning principles for reasoning about memory configurations and code reliant upon or manipulating those memory configurations in the presence of in-memory page tables, the primary memory protection mechanism across Intel/AMD's x86-64 processors, ARM's application class processors including AArch64 CPUs, POWER, RISC-V, and other architectures. We prove the soundness of our vProp logic with respect to a RISC-like fragment of AMD64 instructions. We verify simplified versions of several critical virtual-memory-related pieces of OS functionality, including mapping pages, switching address spaces, and converting physical addresses to virtual addresses for software page table walks (as when mapping pages). These examples demonstrate the suitability and flexibility of a modal treatment of address spaces: each has a concise specification, each example either goes beyond the technical capabilities of prior logics, or revisits an example from prior work with more details (treating parts of the kernel invariant never addressed by prior work) and fewer assumptions (e.g., verifying virtual-to-physical conversion rather than assuming it has already occurred).

2 BACKGROUND

2.1 Machine Model

In typical system configurations, all memory addresses seen by programs running on modern computers are *virtualized*: the address observed by a running program generally will not correspond directly to the physical location in memory, and may not even correspond to a physical location that *exists* in the machine. Instead, these *virtual* addresses are translated to *physical* addresses that correspond directly to locations in RAM. On most modern architectures, this translation is performed through cooperation of the hardware and OS kernel: while executing an instruction that dereferences a (virtual) address, the CPU's *memory management unit* (MMU) hardware performs *address translation*, resulting in a physical address used to access the cache¹ and/or memory-bus.

¹Technically, for performance reasons most caches are indexed with parts of the virtual address, but tagged with the physical data addresses, so cache lookups and address translations can proceed in parallel.

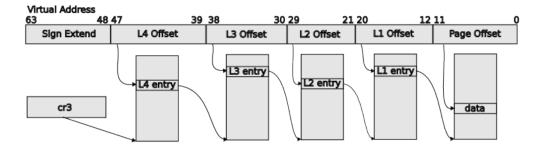


Fig. 1. x86-64 page table lookups.

On the x86-64 architecture, the input to the MMU's address translation is a sparse hierarchical set of tables called page tables (referring to pages of memory). As Figure 1 (based on Figure 5-17 of the AMD64 architecture manual $[5]^2$) shows, address translation proceeds by repeatedly taking designated slices of the virtual address and indexing into a table. The final lookup in the page tables gives the base physical address of a 4KB page of physical memory, to which the low-order bits of the accessed virtual address are added to determine the actual physical address retrieved. On x86-64, standard configurations use 4 levels of page tables, labelled levels 4 through 1, with lookups in the level 1 page table resulting in the actual page of physical memory holding the requested data, and the low-order 12 bits being used to index into this page.³ Because address translation traverses a series of tables, the translation process or algorithm is sometimes referred to as a *page-table walk*. While Figure 1 and most of our constants (how many levels, which virtual address bits index which table levels) are specific to the x86-64 architecture, ARMv8 (a.k.a. aarch64), RISC-V, and PowerPC use similar hierarchical page tables for address translation. RISC-V's sv48 paging configuration [1, §4.5] and AArch64's 4-level paging configuration both split 64-bit virtual addresses at the same points to index into the respective tables, so most of what follows is equally applicable to those architectures (the only difference is that page table entries place control bits of write access, etc., in different orders).

The entries of each table are 64 bits wide, but each points to a physical address aligned to 4KB (4096 byte) boundaries, which leaves 12 bits to spare to control a validity bit (called the *present* bit), a read-write bit (which permits write access through the entry if and only if it is set), and a range of additional bits which can be used to control caching, write-through, and more. This paper will only consider the present bit (0).

The page tables mapping virtual addresses to physical addresses are managed by the OS. Typically each process has its own virtual-to-physical mappings represented by its own page table, which the OS registers with the CPU by storing the (page-aligned) physical address of the root of the page table tree (in our context, the start of the L4 table) in a specific register (cr3) as part of switching to a new process. Using different mappings, which map only disjoint portions of physical memory (with some exceptions in the next section) is how the OS ensures memory isolation between processes.

²While x86 up through its 32-bit incarnation were due to Intel, the x86-64 architecture as a 64-bit extension to x86 was originally due to AMD. As a result, it is sometimes also referred to as the amd64 architecture.

³Technically levels 1–3 have designated names originating when there were fewer levels. We omit those names to avoid confusion for those not already steeped in the arcana of x86 history, and for greater consistency with the recent addition of a 5th level on the most recent processors, where levels 4 and 5 are simply known by their numbers. Our formalization only deals with 4-level page tables, but is straightforwardly extensible to 5.

If an instruction is executed that accesses a virtual address that either has no mapping, or does not have a mapping permitting the kind of access that was performed (e.g., the instruction was a memory write, but the relevant address range was marked read-only in the relevant page table entry), the hardware triggers a *page fault*, transferring control to a *page fault handler* registered with the hardware by the OS, allowing it to take corrective action (described in the next section).

Out of Scope: Translation Lookaside Buffers (TLBs). CPUs with MMUs typically have an additional *translation lookaside buffer* (TLB), to cache the (successful) results of page table walks, rather than merely transforming every virtual memory access into 5 physical accesses. Any time a virtual address that was accessible becomes inaccessible (or has downgraded permissions), the TLB (or at least entries in affected virtual address ranges) should be flushed. In most kernels, this occurs in only a few well-known places, which is why existing verified kernels sEL4 [37, 38] and CERTIKOS [28, 29] currently trust that TLB flushes are handled correctly rather than actually modeling TLB hardware and verifying. Eventual verification of TLB handling is a worthwhile long-term goal, but it is a challenging pursuit in its own right. Based on others' early progress on verifying TLB operations in isolation [59], we expect it to be possible to combine this paper's insights with that support. Even without TLB modeling, our logic already enables verification of virtual memory management functionality that prior verified kernel work either trusts completely (sEL4, CERTIKOS) or is incapable of reasoning about. Appendix A gives more details on the challenges involved for the interested reader.

2.2 Virtual Memory Managers

Most OS kernels have a component called a *Virtual Memory Manager* (VMM)⁴ which is responsible for setting up page table mappings and for taking action when a page fault occurs. Often, a page fault indicates a bug in a program — for example, a null pointer dereference crashes a program not because the hardware designates it an error, but because most OSes refuse to map the first 4K worth of virtual addresses, so dereferencing NULL results in a page fault. In such cases, the OS will terminate the program.

In other cases the OS uses page faults to implement specialized functionality and optimizations. A key example of this is (confusingly) called *paging*: saving room in physical RAM and avoiding unnecessary IO by waiting until memory addresses for code are accessed before copying them to RAM (in particular, saving process startup time); or copying memory that has not recently been accessed to disk (i.e., in a *swap* file or partition) and marking those page table entries invalid so a future page fault will give the OS the chance to copy the relevant data back into memory when the program tries to access it again.

The key pieces of functionality a VMM must implement itself, or have available in another OS component (depending on design), are adding a new page mapping (whether the mapped page contains zeros, file data, or swap data), and removing an existing page mapping. While this initially sounds like relatively modest functionality whose implementation may be complicated by hardware subtleties, even these basic operations are actually quite intrictate. Most notably, updates to the page tables are performed as writes to memory — which are themselves subject to address translation. In the case of changing the mappings for the currently-active set of page tables, the OS kernel is modifying the tables involved in its own access of the tables.

⁴Not to be confused with Virtual Machine Monitor. In this paper we focus on non-hypervisor scenarios, but hardware virtualization extensions for both x86-64 and ARM make use of an additional set of page tables translating what a *guest* considers to be its (virtualized) physical memory to actual physical memory. Our contributions should offer value in this scenario as well.

Virtual memory concerns propagate to the OS scheduler, which is responsible for dealing with multiple address spaces, so must keep track of which virtual addresses are valid (and in what way) in which address spaces. Some virtual addresses are valid in only a single address space (e.g., a code address for a particular usermode process), while others are valid in all address spaces (e.g., kernel data structure pointers). The VMM must maintain some of these assumptions on behalf of the rest of the kernel, for example by guaranteeing that a certain range of virtual addresses (corresponding to the kernel's code and data) are valid in every address space.

2.3 Modal Logic

The problem of needing to keep track of things being true in some contexts and not in others is hardly unique to virtual memory management, and is the general insight behind most flavors of modal logic.

Most modal logics use unary operators on propositions to express that a logical claim P is *contingently* true in certain other circumstances, such as in other times [54] or places [27]. That is, for different modal operators M, M(P) may mean that P is true in another time or place (which may be a physical place like another network node [27, 52] or a conceptual place like a person's mind [32]). A unifying concept across any modality is that they behave as applicative functors, typically satisfying (directly, or as a derived law, depending on the modality):

$$(P \to Q) \to M(P) \to M(Q)$$

Many modalities, so-called *normal* modalities also possess introduction rules of the form $P \rightarrow M(P)$, the classic example being that if *P* is true, then *P* is *necessarily* true with the contingency picked up.

Of particular interest for reasoning about virtual memory are modalities that permit *naming* the alternate circumstances, prominently *hybrid* modal logics [6, 8], which come equipped with assertions of the form $[\ell](P)$ indicating that *P* is true in the specific alternate circumstance (Kripke world) named by the *nominal* ℓ . Note that a distinctive property of hybrid logics is that, rather than hiding the points at which a modal assertion is evaluated inside the modality's definition, the choice of what world a modalized assertion should be true in is chosen *in the assertion itself*. This allows assertions to talk about not simply whether some other assertion is true in some possible future or past world related in a fixed way to the current world, but to talk about *arbitrary* other worlds. This explicit naming of alternate worlds increases the power of modal logics [8], and is actually necessary for completeness in classical separation logics [9]. A key distinguishing feature of hybrid logic is that the logic itself does not fix the set of modalities, but is defined relative to any set of sensible worlds.

For our purposes, these are natural candidates to adapt for virtual memory management. We can reinterpret the notion of naming an alternate world slightly more loosely, and instead name *address spaces* by the physical address of the page table root, since these structures are the physical representations of page tables. Thus in this paper we develop the notion that we can represent contingent truth of an assertion via [r](P) indicating that P holds in the address space rooted at physical address r. Because OS kernels create and destroy address spaces, it is sensible to use a hybrid-style logic that does not care about the exact set of modalities.

The typical hybrid modality introduction rule, that *P* and ℓ (indicating the current world is ℓ) imply $[\ell](P)$, has a natural analogue: knowing *P* and that the current address space is *r* (i.e., that *r* is the current cr3 value) suggests a way to construct [r](P). We identify an assertion as *contextual* if its validity depends on the choice of address space. Used outside an explicit modality, the truth of this assertion depends on the current cr3 value. Used under an explicit address space modality, its truth depends on both the modality-chosen address space and associated physical resources.

A relatively under-explored space of modal logics is the interaction of modal and substructural logics, in particular hybrid-style modalities in substructural logics, which has seen only minimal exploration [16, 23, 36, 47, 55] and no prior application. We develop our ideas in the Iris program logic [35], as a result exploring additional subtleties that arise where the modality itself may entail ownership of resources, as well as interactions between our hybrid-style modality and substructural rules. For example, Iris contains a number of modalities that distribute over separating conjunction, or for which resources can freely move into the modality (e.g., \blacktriangleright (*P*) * *Q* -* \blacktriangleright (*P* * *Q*)). In our setting some of these rules apply while others do not. For example, in our setting, an assertion that involves no modalities is interpreted as holding in the current (active-on-the-CPU) address space, so clearly cannot move into arbitrary other address spaces - unless guarded by another address space modality. Some prior IRIS-based work [19, 20] has constructed derived modalities in the style we propose, indexed by thread IDs. However in that setting, the intepretation of those modalities was fully fixed ahead of time (to refer to essentially buffers in operationalized versions of C11 concurrency). In this setting, while our modalities will be indexed by page table roots, it is possible to modify the address translation for an address space with root r – thus changing the interpretation of a modality, and even whether a modality is valid – while assertions with that modality are active.

3 MACHINE STATE AND SEMANTICS

To develop our core logical ideas, we instantiate Iris with a simple language for streams of instructions, and a logical machine model corresponding to execution of x86-64 assembly instructions with virtual memory enabled on the CPU.

Programs we demonstrate in this paper requires accessing two types of computer resource: registers and memory. A register identifier, r, is chosen from a fixed finite set of register identifiers, greg. We use these identifiers r for register names such as rax, r8, or cr3. Our model includes all x86-64 integer registers (including stack and instruction pointers), as well as cr3 (for page table roots) and rflags (for flags set by comparison operations and inspected by conditional jumps). For clarity and ease of representation, we use machine words, $w_n \in W_n$, with the subscripts showing the number of bits in a word, for memory addresses, values, and offsets, rather than distinct location types that wrap machine words. For example, w_{12} is a 12-bit word, which can be obtained for example truncating away 52 bits of a 64-bit word (w_{64}).

We represent the machine state mainly as a finite map of registers to register values and a map of word-aligned physical memory addresses to 64-bit physical memory values. Thus our states σ include register maps $\sigma.\mathcal{R}$: greg \rightarrow_{fin} regval and memory maps $\sigma.\mathcal{M}: \mathcal{W}_{52} \rightharpoonup_{\text{fin}} (\mathcal{W}_{12} \rightharpoonup_{\text{fin}} \mathcal{W}_{64})$. Of particular note, cr3, the page table register, is included in the machine state.

Programs in our logic are instruction sequences \vec{i} , which are formed by either a basic instruction skip, or prefixing an existing instruction sequence with an additional instruction (i; \vec{i}). We model (and later, give program logic rules for) instructions for basic register moves, and reading and writing memory. The latter require page table walks.

The most important instructions we model are memory-accessing variants of the x86-64 **mov** instruction, which we format in Intel syntax (destination on the left, source on the right):

(WriteToMemFromReg)	mov $[r_m] r_r$
(WriteToRegFromMem)	mov $r_r [r_m]$

The semantics of each is realized by first translating the virtual-memory address of a memory location stored in r_m to a physical memory location per the description in Section 2.1, then either updating those memory contents with the contents of register r_r (WRITETOMEMFROMREG) or loading the value at that physical memory location into the register r_r (WRITETOREGFROMMEM). Additional

mov variants (e.g., accessing memory at constant offsets from the base register, or moves between registers) are also treated. Our formalization also includes basic integer and bitwise operations (add, and, bit shifts, etc.) with their effects on rflags, jumps and some (not all) conditional jumps, call, ret, push, and pop.

4 PROGRAM LOGIC FOR LOCATION VIRTUALIZATION

We describe a program logic (a separation logic) along the lines suggested earlier, where every assertion is relative to an address space in which it is interpreted, allowing us to define *virtual points-to* assertions that make claims about memory locations in a particular address space. Virtual addresses, and even virtual points-to assertions, are not tagged with their address spaces in any way. Memory access in this logic is validated through the use of virtual points-to assertions in pre-conditions, which guarantee that address translations succeed. This supports rules for updating not only typical data in memory that happens to be subject to address translation, but manipulation of the page tables themselves via virtual addresses (as demanded by all modern hardware), also via virtual points-to assertions. To support specifications that deal with multiple address spaces, our logic incorporates a hybrid-style modality [r](P) to state that an assertion is true in another (assertion-specified) address space rather than the address space currently active in hardware, which is not only useful for virtual memory manager invariants but critical to reasoning about change-of-address-space. By developing this within the IRIS framework, we obtain additional features (e.g., fractional permissions) that allow us to verify some of the most subtle and technically challenging instruction sequences in an OS kernel (Section 5).

To support making assertions depend on a choice of address space, we work entirely in a pointwise lifting of Iris's base BI logic, essentially working with separation logic assertions indexed by a choice of page table root as a W_{64} , which we call vProp Σ .⁵

1 Definition vProp Σ : bi := word 64 -b> iPropI Σ .

This is the (CoQ) type of assertions in our logic. Most constructs in Iris's base logic are defined with respect to any BI-algebra (of CoQ type bi), so automatically carry over to our derived logic. However, we must still build up from existing Iris primitives to provide new primitives that depend on the address space — primarily the notion of virtual points-to.

4.1 Base Points-To Assertions

We build up our context-dependent assertions from two basic types of assertions that do not care about address spaces.

Register points-to. The assertion $r \mapsto_r \{q\}$ rv ensures the ownership of the register r naming the register value rv. The fraction q with value 1 asserts the unique ownership of the register mapping, and grants update permission on it, otherwise, any value 0 < q < 1 represents partial ownership granting readonly permission on the mapping.

Physical memory points-to. The soundness proofs for our logic's rules largely center around proving that page-table-walk accesses as in Figure 1 succeed, which requires assertions dealing with physical memory locations. We have two notions of physical points-to facts. The primitive notion closest to our machine model is captured by an assertion pfn \sim pageoff $\mapsto_a \{q\}$ v, where pfn (a W_{52} page frame number) essentially selects a 4KB page of physical memory, and pageoff (a

⁵IRIS experts may notice our -b> resembles another variety of pointwise lifting that already exists in the main IRIS distribution [19, 20]. This is essentially true, but the standard formalization does not work for index types which are indexed in the sense of CoQ's metatheory, as our word n types are.

```
1
      Definition va \mapsto_t \{q\} v : vProp \Sigma :=
      \exists_{14e \mid 3e \mid 2e \mid 1e}, \ulcorner aligned va<sup>¬</sup>* L4_L1_PointsTo(va 14e 13e 12e 11e paddr) * paddr \mapsto_p \{q\}v.
2
3
      Definition L4_L1_PointsTo (maddr 14e 13e 12e 11e paddr :word 64): vProp \Sigma := \lambda cr3val.
4
5
       <sup>r</sup> entry_present 14e ∧ entry_present 13e ∧ entry_present 12e ∧ entry_present 11e<sup>¬</sup> *
       (14M52 \text{ maddr cr}3val) \sim (14\text{ off maddr cr}3val) \mapsto_a \{q1\} 14e *
6
       (13M52 \text{ maddr } 14e) \sim (13 \text{ off maddr } 14e) \mapsto_a \{q2\} 13e *
7
       (12M52 maddr 13e) ~ (12off maddr 13e) \mapsto_a \{q3\} 12e *
8
       (11M52 \text{ maddr } 12e) \sim (11 \text{ off maddr } 12e) \mapsto_a \{q4\} 11e * \ulcorner addr_L1(va, 11e) = paddr \urcorner.
9
```

Fig. 2. A Strong Virtual Points-to Relation

 W_{12}) is an offset within that page. From this we can derive a more concise physical points-to when the split is unimportant:

 $\mathbf{w} \mapsto_{\mathbf{p}} \{q\} \mathbf{v} \stackrel{\triangle}{=} (\operatorname{drop} 12 \, w) \sim (\operatorname{bottom} 12 \, w) \mapsto_{\mathbf{a}} \{q\} \mathbf{v}$

4.2 An Overly-Restrictive Definition for Virtual Memory Addressing

A natural definition for a virtual points-to that depends on the current address space is to require that in order for a virtual address va to point to a value v, the assertion contains partial ownership of the physical memory involved in the page table walk that would translate va to its backing physical location — with locations existentially quantified since a virtual points-to should not assert *which* locations are accessed in a page table walk. Figure 2 gives such a definition. It asserts the existence of four page table entries, one at each translation level, and via L4_L1_PointsTo asserts from the current cr3 value, taking the offsets from va (as in Figure 1) to index each level, finding the existentially quantified entries in each level, ending with the L1 entry, whose physical page base is added to the page offset of va to obtain the physical address — and there (addr_L1(va, 11e)) in physical memory, is the value. Most of the definition lives directly in vProp, using the separation logic structure lifted from Iris's iProp.

L4_L1_PointsTo works by chaining together the entries for each level, using the sequence of table offsets from the address being translated to index each table level, and using the physical page address embedded in each entry.⁶ For example, the first level address translation to get the L4 entry (14e) uses the masks I4M52 with the current cr3 to get the physical address of the start of the L4 table, and I4off with the virtual address being translated to compute the correct offset within that table. Then at that physical location is the appropriate entry in the L4 table I4e. Subsequent levels of the page table walk work similarly. The statement of these assertions is simplified by the use of our split physical points-to assertions, since each level of tables is page-sized.⁷ This helper definition is also a more explicit vProp, explicitly binding a value for cr3 and using it to start the translation process.

This solution is in fact very close to that of Kolanski and Klein [40], who define a separation logic from scratch in IsABELLE/HOL, where the semantics of all assertions are functions from pairs of heaps and page table root values to booleans.⁸ Our solution removes some restrictions in this definition by further abstracting the handling of address translation.

⁶The fractions q1 through q4 represent the fractional ownership of each entry based on how many word-aligned addresses might need to share the entry.

⁷We do not address superpages and hugepages in this paper.

⁸This was a typical explicit construction at the time; their work significantly predates Iris.

 $\mathsf{va} \mapsto_{\mathsf{v}} \{q\} \mathsf{val} : \mathsf{vProp} \ \Sigma \stackrel{\vartriangle}{=} \exists \mathsf{pa}. \ \exists \delta. \underbrace{(\lambda cr3 val. \, cr3 val \, \hookrightarrow^{\delta s} \delta)}_{\text{Find addr. space invariant}} * \underbrace{\mathsf{va} \hookrightarrow^{\delta}_{q} \mathsf{pa}}_{\text{Ghost translation}} * \underbrace{\mathsf{va} \mapsto_{q} \{q\} \mathsf{val}}_{\text{Physical location}}$

Fig. 3. Virtual-Pointsto for Sharing Pages

4.3 Aliasing/Sharing Physical Pages

The virtual points-to definition shown in Figure 2 is too strong to specify some operations a virtual memory manager may need to do, such as move one level of the page table to a different physical location while preserving all virtual-to-physical mappings.⁹ The use of $L_4_L_1_$ PointsTo in Figure 2's virtual points-to definition' stores knowledge of the page table walk's details with ownership of the backing physical memory. Updating any of these mappings (e.g., moving the page tables in physical memory, as in coallescing for superpages or hugepages) would require explicitly collecting all virtual points-to facts that traverse affected entries. It is preferable to permit the page tables themselves to be updated independently of the virtual points-to assertions, so long as those updates preserve the same virtual-to-physical translations.

Intuitively, the definition in Figure 2 is too strong because the virtual points-to assertion there tracks too much information: when writing programs that access memory via virtual addresses, most code does not care *which physical memory locations are involved in address translation*: it only cares that virtual address translation would succeed. The necessary information about the physical page table walk must still be tracked, but can be tracked separately from the virtual points-to assertion itself. In practice the decisions about which virtual addresses are valid rest not with code posessing a virtual address, but with the virtual memory manager — and its invariants.

We separate the physical page-table-walk from the virtual pointsto relation, replacing it with ghost state that merely guarantees the address translation would succeed. Iris includes a *ghost map* construction which we use to track mappings from virtual addresses to the physical addresses they translate to. The implementation details in terms of named invariants and various resource algebras are not important to our presentation, so we treat the maps abstractly. The map includes for each key in the map (i.e., each virtual address) a token $k \hookrightarrow^{\gamma} v$ whose ownership is required to update that key-value pair in the ghost map named γ . The existence of such a token implies that the actual map θ tracked by a corresponding GhostMap(γ, θ) resource indeed maps k to v. These properties are captured by the Iris rules:¹⁰

 $\overline{\text{GhostMap}(\gamma,\theta) * \text{pa} \hookrightarrow^{\gamma} \text{va} \Rightarrow \text{GhostMap}(\gamma,\theta[\text{pa} \mapsto \text{va}']) * \text{pa} \hookrightarrow^{\gamma} \text{va}'}$

$$GhostMap(\gamma, \theta) * pa \hookrightarrow^{\gamma} va \twoheadrightarrow \ulcorner\theta(pa) = Some(va)$$

Then the *virtual memory manager's invariant* ensures that for each $va \hookrightarrow^{\gamma} pa$ mapping in this map, there are *physical* resources sufficient to ensure that address translation for va will resolve in the hardware to pa via $- L_4 L_1$ _PointsTo. This allows modification of the page tables themselves as long as the changes do not invalidate overall virtual-to-physical translation. Consistency follows from replacing the page table walk with ownership of the ghost map token for the relevant ghost map entry, preventing the overall translation from being changed separately from the virtual points-to.

⁹x86-64 hardware, like other architectures, includes a feature (which we do not formalize assertions for) to replace an L1 page table address in an L2 entry with a pointer to a *larger* 2MB page (called super-pages), or replace an L2 page table address in an L3 entry with a pointer to a 1GB page (called huge-pages).

¹⁰Iris ghost maps lack established notation in the literature, but the syntax we use captures the details of iris.base_logic.lib.ghost_map.

Fig. 4. Global Address-Space Invariant with a fixed global map of address-space names m

For clarity we refer to the ghost map summarizing virtual-to-physical translations by

 \mathcal{A} bsPTableWalk $(\delta, \theta) \stackrel{\scriptscriptstyle \Delta}{=}$ GhostMap (δ, θ)

(omitting δ for brevity when only one is in scope) and keep this in a per-address-space invariant described shortly. We then replace the physical L₄_L₁_PointsTo in the virtual points-to definition with ownership of the token va \hookrightarrow^{δ} paddr, guaranteeing that ghost map contains an mapping from the virtual address (va) to a physical address (pa), and thus that the per-address-space invariant contains the physical resources that guarantee the hardware resolves the translation.

We place the authorative ownership of the ghost translation *A*PTableWalk in a per-address-space invariant *I* ASpace (Figure 4). *I* ASpace alone allows changes to the page tables that preserve overall virtual-to-physical translations. When combined with the fragment stored in the virtual points-to (Figure 3), changes in the virtual-to-physical translations become possible.

Because our logic is the first to address the existence of multiple address spaces, the ghost map of virtual-to-physical translations (identified by the ghost name δ in Figure 3 *for each address space*) must be locateable from a representation of the specific address space: the current root page table pointer stored in cr3.

Figure 4 describes the resources for each address space. θ is the logical map from virtual addresses to the physical addresses they should translate to, for the *current* address space, corresponding to the currently installed page tables (the ones indicated by cr3). In Figure 3, the existentially-quantified δ is the ghost name for this map (again, for the current address space). *m* is the (full) logical map from the various page table roots to ghost names for the per-address-space mappings like θ . It is tracked by a ghost map named by the ghost name δs in Figure 3; there is only one such map in the system.

 $IASpace(\Theta, m)$ is then the resources for the current address space, ensuring that the current address space is valid (has an entry in *m* whose corresponding authoritative map matches Θ), and asserting ownership of the appropriate fractional ownership of the physical page table walk for each virtual-to-physical translation in Θ (for the current address space).

From A Single Address Space to Many. In principle the resources from each individual address space should be collected into a single shared invariant, and for each memory access, a fragment of this corresponding to I ASpace(Θ , m) for the current address space should be extracted from this global resource, used to prove correctness of the memory access, and put back. In this paper we focus on the middle section, explicitly identifying resources for each address space. The reason for this is that in practice, this global resource is also the place where kernel-specific assumptions, such as guaranteeing that certain virtual address range was mapped in all address spaces, would be enforced. This paper focuses on the reasoning principles behind the virtual memory access, and we leave the use of this within a larger kernel to future work. We do, however, deal with the existence of multiple address spaces in examples (Section 5).

4.4 Address-Space Management

So far, we have introduced logical abstractions for a single address space, but VMMs handle more than one address-space, and doing so requires a way to talk about other address spaces, and means to switch address spaces.

$[r](P) : vProp \Sigma \stackrel{\scriptscriptstyle \Delta}{=} \lambda_{,} P r$	Fact P =	≧∀, <i>r r</i> ′.Pr-	⊢Pr'	Fact $[r](P)$	$\overline{Fact\;(r\;\mapsto_{r}\{q\}\;rv)}$
$\overline{Fact\;(w\mapsto_{p}\{q\}v)}$	$\overline{(P \vdash Q)}$	$\vdash ([r](P) \vdash [r]$](Q))	[r](P*Q)	$H \mapsto ([r](P) * [r](Q)$
$\overline{[r](P \land Q)} \nvDash [r](P) \land [r](Q)$)	$[r](P \lor Q) \dashv$	$-[r](P) \vee [n]$	r](Q)	$Fact P \vdash [r](P) \dashv (P)$

Fig. 5. Other-space Modality and Its Laws

Figure 5 gives the definition of our modal operator for asserting truth of a modal (address-spacecontingent) assertion *in another address space*, which we call the *other-space* modality. The definition itself is not particularly surprising — as our modal assertions are semantically predicates on a page table root (physical) address, the assertion [r](P) is a modal assertion which ignores the (implicit) current page table root, and evaluates the truth of P as if r were the page table root. The novelty here is not in the details of the definition, but in recognizing that this is the right way to deal with multiple address spaces, and working out how to support interaction of multiple address spaces (discussed in the next section).

We can prove that this modality follows certain basic laws: that its truth is independent of the address space in which it is considered, it distributes over various logical connectives, and it follows the rule of consequence. We call vProp assertions whose truth is independent of the current address space Facts; these include other-space assertions, physical memory points-tos, and register assertions. Facts can move in and out of other-space modalities freely.

4.5 Subtleties of Changing Address Spaces Using Modalities

Operating systems on x86-64 change address spaces by updating cr3. Conceptually, we expect a proof rule for such an update to take move resources in and out of modalities for the old and new address spaces. This suggests a rule like the following, which captures the intuition of the address space change, but is subtly unsound under common assumptions.

 $\frac{\mathsf{BROKEN}}{\{P * \mathsf{cr3} \mapsto_r r_1 * r \mapsto_r r_2 * [r_2](Q)\} \mathsf{mov} \, \mathsf{\%cr3}, \, r\{[r_1](P) * \mathsf{cr3} \mapsto_r r_2 * r \mapsto_r r_2 * Q\}}$

This rule takes all assertions not under a modality (*P*), and moves them under a modality for the old address space (which is where they were valid), while pulling assertions for the new, target address space out of a corresponding modality. (For clarity, we also omit the address space invariants, which must also be present.) Unfortunately, as stated, this interacts quite poorly with the traditional frame rule. If we abbreviate the pre- and post-conditions above as Pre and Post:

$$\frac{\overline{\{\operatorname{Pre}\}\operatorname{mov} \&\operatorname{cr}3, r\{\operatorname{Post}\}}}{\{a \mapsto_{\operatorname{v}} x * \operatorname{Pre}\}\operatorname{mov} \&\operatorname{cr}3, r\{a \mapsto_{\operatorname{v}} x * \operatorname{Post}\}} \operatorname{Frame}$$

Notice that both the precondition and postcondition assert that $a \mapsto_v x$ in the current address space, but we have no basis for concluding that address translation is preserved by the change of address space. So this derivation clearly leads to an unsound conclusion. The essential problem is that the frame rule is motivated by local reasoning about local updates, but a switch of address space is a *global* change that may invalidate information about virtual addresses. Thus framing around cr3 updates is unsound, which has important impacts on our formal development.

Switching to Hoare doubles resolves this problem because an under-appreciated subtlety of Hoare doubles is that typically *there is no primitive frame rule*. Instead each verification essentially includes a local frame that it passes to the next instructions (think continuation-passing style),

giving each overall rule a *global* (rather than local) precondition. For most rules this is not that important, but it does permit rules that have global effects on their preconditions.

This leads to our actual rule for cr3 updates, which is almost

CHANGEADDRESSSPACE
$$\frac{\{[r_1](P) * cr3 \mapsto_r r_2 * r \mapsto_r r_2 * Q\} \text{ is}}{\{P * cr3 \mapsto_r r_1 * r \mapsto_r r_2 * [r_2](Q)\} \text{ mov %cr3, } r; \overline{is}}$$

(Again, the actual rule in Section 4.6 includes the address space invariants.) Because the precondition on this rule is global, we avoid issues with framing. A more typical frame rule can be recovered from Hoare doubles in the typical way [12] with the added restriction that cr3 is restored to its pre-framing value before un-framing (in this case, the framed-out assertion is effectively stashed under an other-space assertion for the initial address space, and pulled out as part of restoring).

4.6 Selected Logical Rules

Per the discussion in Section 4.5, we define our logic using Hoare doubles:¹¹

$$\{\Phi\}_{\mathsf{rtv}} e : \mathsf{iProp} \Sigma := ((\mathsf{cr3} \mapsto_{\mathsf{r}} \mathsf{rtv} * \Phi) \mathsf{rtv}) \twoheadrightarrow \mathsf{WP} e \{_, \mathsf{True}\}$$

Our Hoare doubles $\{\Phi\}_{rtv}$ e state that the expression (i.e., sequence of instructions) e are safe to execute (will not fault) when executed with vProp precondition $\Phi * cr3 \mapsto_r rtv$. WP is Iris's own weakest precondition modality, unmodified [35]. Making rtv an explicit parameter to the double, rather than simply using register assertions directly solves a technical problem with ensuring that the page table root used to evaluate the vProp (i.e., evaluating the assertion in the *current*) address space is feasible.¹²

The rest of this section describes specifications of some selected AMD64 instructions in our logic. These rules and others (e.g., including accessing memory at an instruction-specified offset from a register value, which is common in most ISAs) can be found in our artifact. Each rule in Figure 6, is annotated with a root (i.e., cr3) address value (rtv), under which the resources mentioned in the specification are valid. In general, we use metavariables r_s and r_d to specify source and destination registers for each instruction, and prefix various register value variables with rv. We sometimes use r_a to emphasize when a register is expected to hold an address used for memory access, though the figure also uses typical assembler conventions of specifying memory access operands by bracketing the register holding the memory address. Standard for Hoare doubles, there is a frame resource P in each rule for passing resources not used by the first instruction in sequence through to subsequent instructions. Our rules include tracking of each instruction's memory address to track rip updates, which is critical for control transfer instructions. Our development also includes handling of the rflags register updates from arithmetic instructions. Most rules are otherwise standard (e.g., mov between register, etc.), with Figure 6 showing the rules most unique to our development.

Accessing Virtual Addresses. Figure 6 includes two rules for accessing memory at an address stored in a register r_a . Ultimately, any memory access needs to ensure the relevant address translation would succeed, which can be ensured by what we informally call the page-table-walk points-to collection (L₄_L₁_PointsTo in Figure 2). WRITETOREGFROMVIRTMEM and WRITETOVIRTMEMFROMREG each use a virtual-pointsto assertion (vaddr $\mapsto_v v$), and are nearly-standard (assembly) separation logic rules for memory accesses. However, because we split the physical resources for the page

¹¹This omits some low-level Iris details (stuckness, observations) that play no meaningful role in our development.

¹²Consider the difficulty of selecting the correct page table root value from an arbitrary opaque Φ , which may even existentially quantify the page table root. An alternative is to require Φ to have a syntactic form where we can directly extract the value of cr3, but this makes using Iris Proof Mode (IPM) [42] with vProps difficult; IPM works for any type matching the signature of an Iris bi, which includes vProps, but manually guiding IPM to put an assertion in a specific position over and over adds significant proof burden.

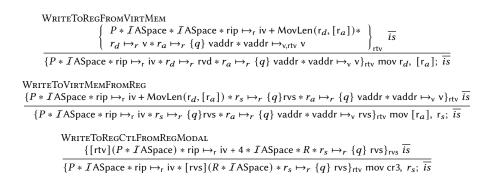


Fig. 6. Reasoning Rules for Selected AMD64 Instructions under

table walk from the virtual points-to itself (in order to permit the physical page tables to be freely modified as long as they preserve virtual-to-physical translations), the rule requires *I*ASpace for the current address space to be carried through. The soundness proofs for these rules extract the token (va $\hookrightarrow_q^{\delta}$ pa) from the virtual points-to, use that to extract the physical page-table-traversal points-to collection describing the page table walk for the relevant address (L₄_L₁_PointsTo) from the invariant (*I*ASpace), prove that the page table walk succeeds and memory or registers are updated appropriately, before re-packing the invariant and virtual points-to resources.

Updating cr3. Unlike other rules, WRITETOREGCTLFROMREGMODAL updates the root address of the address-space determining the validity of resources, from rtv before the **mov** to rvs afterwards. The global effects of this rule are reflected in moving bare assertions under an other-space modality for rtv, and moving the new address space's assertions out of the corresponding modality.

4.7 Soundness

Our rules from Figure 6 are proven sound in Iris against an assembly-level hardware model implementing a fragment of x86-64 including 64-bit address translation with 4-level page tables.

Our rules for control transfers (jmp, call, and ret) are currently axiomatized (with completely standard specifications [12, 53]). We are working to adapt existing machinery [21] to prove their soundness. Our soundness proofs for all other instructions (including the instructions above, arithmetic, other heap-accessing operations, push, and pop) are axiom-free.

5 EXPERIMENTS

To both validate and demonstrate the value of the modal approach to reasoning about virtual memory management, we study several distillations of real concerns of virtual memory managers. Recall from Section 4 that virtual points-to assertions work just like regular points-to assertions, by design. In this section we work through two critical and challenging aspects of virtual memory management. First, in several stages, we work up to mapping a new page in the current address space. This requires a number of challenging substeps: dynamically traversing a page table to find the appropriate L1 entry to update; inserting additional levels of the page table if necessary (updating the VMM invariants along the way); converting the physical addresses found in intermediate entries into the corresponding virtual addresses that can be used for access; installing the new mapping; and collecting sufficient resources to form a virtual points-to assertion. Of these, only the second-to-last step (installing the correct mapping into the current address space) has previously been formally

verified with respect to a machine model with address translation. Second, we formally verify a switch into a new address space as part of a task switch.

5.1 Traversing Live Page Tables

We build up to the main task of mapping a new page after traversing page tables in software. The mapping operation of Figure 12 assumes an operation walkpgdir which must traverse the page tables in order to locate the address of the L1 entry to update — possibly allocating tables for levels 3, 2, and 1 in the process, installing them into levels 4, 3, and 2, along the way. Traversing the page tables is itself challenging functionality to verify: loading the current table root from cr3 is straightforward (a **mov** instruction), however this produces the physical address of cr3, not the virtual address the kernel code would use to access that memory. This problem repeats at each level of the page table: assuming the code has *somehow* read the appropriate L4 (or L3, or L2) entry, those entries again yield physical addresses, not virtual.

5.1.1 Loading Page-Table Address Value. We will discuss access to the level 4 table later (Section 5.1.5). But for subsequent levels, the base address of level n must be fetched from the appropriate entry in the level n + 1 table. This is the role of pte_get_next_table (Figures 7 and 10): it is passed the virtual address of the page table entry in level n + 1, and should return the *virtual* address of the base of the level n table indicated by that entry. If the entry is empty (i.e., this is a sparse part of the page table representation), the code also allocates a page for the level n table, installs it in the level n + 1 entry, and establishes appropriate invariants. Figure 7 presents the initial part of the function, which performs the allocation if necessary. Figure 10 (discussed in Section 5.1.4) deals with the cases where no allocation is necessary or the allocation has already been performed by the code in this figure.

Note that none of the verification for this function assumes specific page table levels — logical parameter v represents the level of the entry passed as an argument, and this code is used for all three level transitions when traversing page tables (4 to 3, 3 to 2, 2 to 1). This comes into play with a subtlety of the specification of pte_get_next_table that we will revisit several times: pte_get_next_table's specification assumes it is given a virtual *vpte-pointsto*¹³ granting access to the specified entry, but its postcondition does not yield new virtual points-to assertions! Instead it merely computes the base address of the next table, and returns adequate capabilities (discussed in Section 5.1.2) for the *caller* to construct a vpte-pointsto for the next table level (if this is not an L1 entry — the caller knows which level of the table this is for).

Within get_next_table, after a standard function prologue, the code loads the entry entry pointed to by the argument. This is a page table entry: a 64-bit word divided into bit-fields for the physical address of the next table, and control bits like the valid bit, as discussed in Section 2.1.

Lines 19–21 check if the entry's "present" bit is set. If it is zero, a new page must be allocated for the next level of the table — which is done by the fall-through from Line 22's conditional jump. Otherwise the code jumps ahead to the case for the next level already existing, which is discussed in Section 5.1.4 and Figure 10. First, we must discuss another refinement of the address space invariant, establishing enough structure on the page tables themselves to allow the traversal. The code for allocating a new level of the page table must establish this extended invariant.

¹³A *vpte-pointsto* va $\mapsto_{vpte,qfrac}$ pa v is a virtual points-to granting access to virtual address va, which is known to hold v, but additionally exposing the physical address pa that the virtual address translates to. This is commonly used, as the name suggests, when updating PTEs, where we require assurance that we are accessing the intended PTE. Its definition is just like the regular virtual points-to in Figure 3, except taking the physical address as a parameter rather than existentially quantifying it.

```
1
    ;;pte t *pte get next table(pte t *entry) {
```

- ...;; setting up the stack 2
- 3 ;; pte t *next;
- $\{P * IASpace_{id}(\theta, \Xi \setminus \{entry\}, m) * rbp-8 \mapsto_{v} entry * rbp-16 \mapsto_{v} next * r8 \mapsto_{r} _ * rdi \mapsto_{r} _ * rtv \hookrightarrow^{\delta s} \delta \}_{rtv}$ 4
- $\{entry+KERNBASE \mapsto_{vpte,qfrac} entry entry_val * \ulcornerqfrac = 1 \leftrightarrow \neg(entry_present entry_val) \urcorner \}_{rtv}$ 5
- $\{ \text{centry_present(entry_val)}^{\neg} \neq \forall_{i \in 0..511} \text{ table_root(entry_val.pfn)} + i * 8 \hookrightarrow^{id} v 1 \}_{rtv}$ 6
- mov -0x8[rbp],rdi 7
- $\{P * IASpace_{id}(\theta, \Xi \setminus \{entr y\}, m) * rbp-8 \mapsto_{v} entry * r8 \mapsto_{r} _ * rbp-16 \mapsto_{v} next * rdi \mapsto_{r} entry * rtv \hookrightarrow^{\delta s} \delta \}_{rtv}$ 8
- $\{entry + KERNBASE \mapsto_{vpte,qfrac} entry entry_val * \neg (entry_present entry_val)^{\neg}\}_{rtv}$ 9
- ${ [entry_present(entry_val)] \rightarrow \forall_{i \in 0..511} table_root(entry_val.pfn) + i * 8 \hookrightarrow^{id} v-1 }_{rtv}$ 10
- mov rdi, r8 11
- $\{P * IASpace_{id}(\theta, \Xi \setminus \{entry\}, m) * rbp-8 \mapsto_{v} entry * r8 \mapsto_{r} entry * rbp-16 \mapsto_{v} next * rdi \mapsto_{r} entry * rtv \hookrightarrow^{\delta s} \delta\}_{rtv}$ 12
- $\{entry+KERNBASE \mapsto_{vpte,qfrac} entry entry_val * \lceil qfrac = 1 \leftrightarrow \neg (entry_present entry_val) \rceil \}_{rtv}$ 13
- { centry present(entry val) $\neg \neq \forall_{i \in 0..511}$ table root(entry val.pfn) + i * 8 \hookrightarrow^{id} v-1}_{rtv} 14
- 15 mov [r8],rdi
- $\{P * I A Space_{id}(\theta, \Xi \setminus \{entry\}, m) * rbp-8 \mapsto_{v} entry * r8 \mapsto_{r} entry * rbp-16 \mapsto_{v} next * rdi \mapsto_{r} entry_val * rtv \hookrightarrow^{\delta s} \delta\}_{rtv}$ 16
- $\{\text{entry}+\text{KERNBASE}\mapsto_{\text{vpte.ofrac}} \text{entry entry}_val * \lceil qfrac = 1 \leftrightarrow \neg (\text{entry}_{present entry}_val) \rceil \}_{rtv}$ 17
- $\{ \text{rentry_present(entry_val)}^{\neg} \neq \forall_{i \in 0..511} \text{ table_root(entry_val.pfn)} + i * 8 \hookrightarrow^{id} v 1 \}_{rtv}$ 18
- 19 and 0x1,rdi
- 20 mov rdi,rax
- 21cmp 0x0,rax ;; if (!entry->present) {
- jne 161 <pte_get_next_table+0xa1> ;; Jump if the present bit is not zero 22
- $\{P * I \land P = I \land P =$ 23
- $\{\text{entry} \mapsto_{\text{id}} v * \text{rtv} \hookrightarrow^{\delta s} \delta * \text{rax} \mapsto_{\text{r}} \text{entry}_{val} \& 0x1 * \lceil \text{entry}_{val} \& 0x1 = 0x0\rceil \}_{\text{rtv}}$ 24
- $\{entry+KERNBASE \mapsto_{vpte,qfrac} entry entry_val * \ulcornerqfrac = 1 \leftrightarrow \neg (entry_val \& 0x1 = 0x1)^{\urcorner}\}_{rtv}$ 25
- mov rbp,rdi 26
- sub 0x10, rdi ;; Store the value of rbp minus 16 bytes (address of next) into rdi 27
- $\{P * IASpace_{id}(\theta, \Xi \setminus \{entry\}, m) * rbp-8 \mapsto_{v} entry * r8 \mapsto_{r} entry * rbp-16 \mapsto_{v} next * rdi \mapsto_{r} rbp 16\}_{rtv}$ 28
- $\{\text{entry} \mapsto_{\text{id}} v * \text{rtv} \hookrightarrow^{\delta s} \delta\}_{\text{rtv}}$ 29
- $\left\{ entry + KERNBASE \mapsto_{vpte,qfrac} entry entry_val * \lceil qfrac = 1 \land \neg (entry_present entry_val) \rceil \right\}_{rtv}$ 30
- callq 70 <pte_initialize> ;;pte_initialize(entry); 31
- $\{P * \mathcal{I} A Space_{id}(\theta, \Xi \setminus \{entry\}, m) * rbp-8 \mapsto_{v} entry * r8 \mapsto_{r} entry \}_{rtv}$ 32
- $\{\text{entry} \mapsto_{\text{id}} v * \text{rtv} \hookrightarrow^{\delta s} \delta\}_{\text{rtv}}$ 33
- $\left\{ entry + KERNBASE \mapsto_{vpte,qfrac} entry entry_val * \lceil qfrac = 1 \land \neg (entry_present entry_val) \rceil \right\}_{rtv}$ 34
- 35 $\{ \lceil qfrac = 1 \land \neg (entry present (pfn set (entry val nextpaddr)) \rceil \}_{rtv} \}$
- {rbp-16 \mapsto_{v} pfn_set(entry_val nextpaddr)}_{rtv} 36
- entry_present (pte_initialized (pfn_set(entryv nextpaddr))) -* 37

 $\forall_{i \in 0 \dots 511}$. ((table_root (pte_initialized (pfn_set(entry_val nextpaddr)))) + i * 8) $\hookrightarrow^{id} v$ -1

- 38 ... ;;entry value updates: entry->pfn = nextpaddr; entry->present = 1;
- ... ;;now we know that entry is initialized, so we satisfy the condition to access children list 39
- $\{P * I \land Space_{id}(\theta, \Xi \setminus \{entry\}, m) * rbp-8 \mapsto_{v} entry * r8 \mapsto_{r} entry \}_{rtv}$ 40
- $\{\text{entry} \mapsto_{\text{id}} v * \text{rtv} \hookrightarrow^{\delta s} \delta\}_{\text{rtv}}$ 41
- $\left\{ entry + KERNBASE \mapsto_{vpte, dfrac} pte_initialized(pfn_set(entryv nextpaddr)) * \lceil qfrac = 1 \land \neg (entry_present entry_val) \rceil \right\}_{rtv}$ 42
- $\{rbp-16 \mapsto_{v} pte_initialized(pfn_set(entry_val nextpaddr)) * rax \mapsto_{r} table_root (pte_initialized (pfn_set(entry_val nextpaddr))) * ray \mapsto_{r} table_root (pte_initialized (pte_initialized (pte_initialized (pte_initialized (pte_initialized (pte$ 43
- $\{\forall_{i \in 0...511}. ((table_root (pte_initialized (pfn_set(entry_val nextpaddr)))) + i * 8) \hookrightarrow^{id} v-1\}$ 44
- 45 ;;}
- ... ;; Code after conditional continued in Figure 10 46

Fig. 7. Ensuring entry points to a valid next table, allocating if necessary.

$$\begin{split} IASpace_{id}(\theta, \Xi, m) &\stackrel{\triangleq}{=} ASpace_Lookup_{id}(\theta, \Xi, m) * GhostMap(id, \Xi) * \\ \begin{pmatrix} * & \exists (I4e, I3e, I2e, I1e, paddr). L_4_L_1_PointsTo(va, I4e, I3e, I2e, I1e, paddr) \end{pmatrix} * \\ \stackrel{*}{\underset{(pa, level) \in \Xi}{}} & \exists (qfrac, q, val, va). \ulcornerva = pa + KERNBASE level > 1\urcorner * \underbrace{va \hookrightarrow_q^{\delta} pa}_{Ghost translation} * \underbrace{pa \mapsto_p \{qfrac\} val *}_{Physical location} \\ \underbrace{ \ulcornerqfrac = 1 \leftrightarrow \neg entry_present (val) \urcorner}_{Entry validity} * \underbrace{ (\ulcornerpresent_L(val, level) \urcorner * \forall_{i \in 0..511}. ((entry_page val) + i * 8) \hookrightarrow^{id} level-1) }_{Indexing into next level of tables \end{split}$$

where

 $\begin{aligned} & \text{ASpace_Lookup}_{\text{id}}(\theta, \Xi, m) \stackrel{\Delta}{=} \lambda \text{ cr3val. } \exists \delta . \ulcorner m !! \text{ cr3val} = \text{Some } \delta^{\urcorner} * \mathcal{A}\text{bsPTableWalk}(\delta, \theta) * \mathcal{A}\text{PVMappings}(\delta, \Xi) \\ & \text{present}_L(\text{val}, \text{level}) \stackrel{\Delta}{=} \text{entry_present}(\text{val}) \land \text{level} > 0 \end{aligned}$

Fig. 8. Global Address-Space Invariant in Figure 4 extended with a ghost map bookkeeping identity mappings

5.1.2 Identity Mappings. It is typical for kernels to need to convert between physical and virtual addresses, in both directions. Traversing the page tables in software is the simplest way to convert a virtual address to a physical address; this is the context we are working up to. However, implementing this virtual-to-physical (V2P) translation in this way ironically requires physical-to-virtual (P2V) translation, because the addresses stored in page table entries are physical, but memory accesses issued by the OS code use virtual addresses. There is no universal way to convert physical addresses to virtual — doing so relies on the kernel maintaining careful invariants or additional data structures to enable P2V translation.

In practice, VMM operations are performance-critical for many workloads, so most kernels opt for using invariants to make P2V conversion very fast, rather than maintaining yet another data structure. Most kernels maintain an invariant on their page tables that the virtual address of any page used for a page table lives at a virtual address whose value is *a constant offset from the physical address* — a practice sometimes referred to as *identity mapping* (even though the physical-to-virtual translation is typically not literally the identity function, but adding a non-zero constant offset).¹⁴

For this reason we extend the per-address-space invariant as in Figure 8, to also track which addresses we can perform a P2V conversion on by a adding a constant offset. Ξ is another ghost map, from physical addresses to the level of the page table they represent (1–4). *Only* physical addresses in Ξ can undergo P2V conversion. We describe proof of such a conversion in Section 5.1.4, but describe the invariant here because installing a new level 3/2/1 table requires maintaining that invariant.

For each pa $\mapsto v \in \Xi$, the invariant tracks a virtual points-to justifying that virtual address pa + KERNBASE maps to physical address pa (the "Ghost translation" in Figure 8); fractional ownership of the physical memory for that page table entry; and for valid entries (with the present bit set) above L1, ghost map tokens for every entry in the table pointed to by the entry, which can be used to repeat the process one level down. i (L1 entries point to data pages, whose physical memory ownership resides in some virtual points-to). The assertion on Line 6 originates from the invariant one level up, and if this code determines the valid bit is set, it can return those child tokens without the conditional guard.

The fractional ownership of the entry's physical memory is subtle. Recall that $L_4_L_1_PointsTo$ retains some physical ownership of each page table entry that is traversed (proportional to how many virtual addresses share the entry). So in general the invariant cannot keep full permission

¹⁴Some kernels do this for all physical memory on the machine, simplifying interaction with DMA devices. On newer platforms like RISC-V, this sometimes truly is an identity mapping - x86-64 machines are forced into offsets by backwards compatibility with bootloaders that cannot access the full memory space of the machine.

to the memory in this part of the invariant, or it would overlap the page table walk for virtual points-to assertions. But in the case where the entry is invalid, we may need to write to it (e.g., to install a reference to a next-level table, as we do in Figure 7), which requires full permission. Fortunately, the entry can only be in use if its valid bit is set; if the valid bit is not set we know that no virtual points-to assertions in δ/θ have any partial ownership. Thus we use the invariant portion annotated as "Entry validity" in Figure 8 to capture this: if the entry is invalid the invariant holds full ownership of the entry, so it can be updated; while if the entry is valid, the invariant owns only a constant non-zero fragment sufficient to read the entry, but not modify it (which would invalidate some virtual points-to assertions):

$$\lceil q frac = 1 \leftrightarrow \neg entry_present (val) \rceil$$
(*)

Thus the fractional ownership of the physical location is enough for Line 15 in Figure 7 to access the entry, though in get_next_table the caller has pulled that piece of information out of the invariant and passed it for the entry at hand. This removal appears explicitly in assertions, as the argument to the invariant is $\Xi \setminus \{\text{entry}\}$ (indexing by the set Ξ allows us to borrow the physical resources for a specific page table entry out of the invariant, and later put them back). Line 22's conditional then determines in the fall-through case that the bit is not set, which together with other facts entails qfrac = 1 at Line 30, and permits storing a new entry (in ellided code around Line 38)

This seemingly-simple piece of code has a highly non-trivial correctness argument, which depends critically on detailed invariants on how access to page table entries is shared between parts of the kernel. No prior work has engaged with this problem.

5.1.3 Installing a New Table. After obtaining the identity mapping for entry, we are able to load the entry_val into rdi, and check the presence bit through Lines 19-21 in Figure 7. Accessing the presence bit and checking the value allows us to exploit the side condition (*) when verifying the allocation path for when the entry is invalid (Lines 26-44 in Figure 7). This operation is subtle: the operation requires that the relevant table entry is readable, but the exact portion of ownership returned must be determined by inspecting the valid bit of the value in memory — so full ownership is returned only for unused entries. When the bit is not set, that entails full ownership of the entry's memory (qfrac = 1) and justifies writing to that memory. Otherwise, the code jumps past the end of this listing, to the following code at the top of Figure 10 (which is also the continuation of this code).

If the entry is not set, pte_initialize is called (Line 31 in Figure 7) for a physical page (utilizing the page-allocator's kalloc – currently the only axiomatized call in the the proof of pte_initialize (Line 7 in Figure 9).

Since we are using pte_initialize for page-table address allocation, we must relate this newly allocated physical address to the identity mapping map Ξ — see Line 37 in Figure 7, where kalloc's specification guarantees it has returned memory from a designated memory pool that is already mapped¹⁵ and satisfies the offset invariants. The soundness argument of this specification relies on the fact that these freshly allocated resources are part of an entry construction that has not been completed yet: the presence bit is set (Line 38 in Figure 7) after these freshly allocated resources are incorporated to the entry construction via the page-frame portion of the PTE. In other words,

¹⁵A reasonable reader might wonder where this pool initially comes from, and how it might grow when needed. Typically an initial mapping subject to this identity mapping constraint is set up prior to transition to 64-bit kernel code (notably, a page table must exist *before* virtual memory is enabled during boot, as part of enabling it is setting a page table root). Growing this pool later requires cooperation of physical memory range allocation and virtual memory range allocation, typically by starting general virtual address allocation at the highest physical memory address plus the identity mapping offset. This reserves the virtual addresses corresponding to all physical addresses plus the offset for later use in this pool, as needed.

```
\{P * I A Space_{id}(\theta, \Xi, m) * rbp-16 \mapsto_r \_ * rdi \mapsto_r entry+KERNBASE\}_{rtv}
 1
 2
      \{rax \mapsto_r \_ * \neg (entry\_present entry\_val\}_{rtv}
      \left\{\mathsf{entry}\mathsf{+}\mathsf{KERNBASE}\mapsto_{\mathsf{vpte},1}\mathsf{entry}\;\mathsf{entry}*(\mathsf{entry})\hookrightarrow^{\mathsf{id}}\;\mathsf{level}\right\}
 3
      ;;void pte_initialize(pte_t *entry) {
 4
      ... ;;set up the stack
 5
      ;;allocate a full zeroed page for 512 8-byte entries
 6
      callq 81 <kalloc> ;;pte_t *local = kalloc();
 7
      mov rax,-0x10[rbp] ;; Store into 'local'
 8
 9
      ;;entry->pfn = PTE_ADDR_T0_PFN((uintptr_t) local);
10
      mov -0x10[rbp],rax
      mov -0x8[rbp],rdi
11
12
      mov rax,[rdi]
      \{P * IASpace_{id}(\theta, \Xi, m) * rbp-16 \mapsto_r \_ * rdi \mapsto_r entry+KERNBASE\}_{rtv}
13
14
      {entry+KERNBASE \mapsto_{vpte,} entry entryv * (entry) \hookrightarrow^{id} level}
15
      {rax \mapsto_r nextpaddr * \neg(entry_present entry_val)}
      \{entry+KERNBASE \mapsto_{vpte,1} entry pfn_set(entryv nextpaddr)\}
16
       rtv \hookrightarrow \delta^s \delta * rentry_present (pte_initialize(pfn_set(entry_val nextpaddr)), level)^- *
                              \forall_{i \in 0.511} table_root (pte_initialized (pfn_set (entry_val nextpaddr))) + i * 8 \mapsto_{id} level-1 rtv
17
       ... ;;clean up the stack, return
18
```

Fig. 9. Allocating a physical page

the side condition, (*), formalizes that any access to the entry with these resources as *invalid*, until the entry is revealed to shared accesses when the presence bit is set.

5.1.4 Physical-to-Virtual Conversion with P2V. Once we reach to the certain knowledge of having an entry with a frame referencing to an allocated resource resides inside the identity mappings (which can already be known if the branch at Line 22 is taken, or ensured by allocating and installing a new entry as just discussed for Lines 22–45), we can utilize this knowledge to convert this frame address into an virtual address of the next page table through, again, identity mappings – Line 57 in Figure 7 specified in Figure 10.

This actually constitutes a very critical piece of the full page table walk verification, and we have verified the critical step for a small x86-64 kernel, which is the physical-to-virtual conversion (often appearing as a macro P2V in C source code). In our small kernel (Line 7 in Figure 10), as in larger kernels, P2V is actually just addition by the constant offset mentioned in Section 5.1.2, but the correctness of this simple instruction is quite subtle and relies on the extended invariant (Figure 8) explained in that section.

Figure 10 shows the verification of the end of pte_get_next_table specialized to the case where where no allocation was necessary (i.e., the conditional on Line 21 of Figure 7 was taken). In this case, the present bit being set grants access to the child tokens from Line 6 of Figure 7, which is then refined to the assertion on Line 6 of Figure 10. The code loads rcx with the offset value KERNBASE, which gives us the value of the virtual address (entry_{pfn} +KERNBASE) of the *base* of the next level of the page table. While we could now convert this address to a virtual points-to, this is not necessarily the correct thing to do. The caller walkpgdir (discussed next) uses pte_get_next_table to retrieve just the base address, because only the caller knows which entry in the subsequent table will be accessed (it depends on the corresponding bits from the virtual address being translated). So instead we pass back the per-address-space invariant with the identity mapping resources for entry pulled out. It is up to the caller to determine which entry in that table must actually be accessed — by selecting the appropriate index into the 512 ghost map tokens

- 1 ... ;; Continued from Figure 7; assertions below specialized to non-allocating path for clarity
- 2 {P * I ASpace_{id}($\theta, \Xi \setminus \{entry\}$), m) * rbp-8 $\mapsto_{v} entry * rcx \mapsto_{r} _{rtv}$
- 3 {entry $\mapsto_{id} _ * rtv \hookrightarrow^{\delta s} \delta$ }_{rtv}
- 4 {entry+KERNBASE $\mapsto_{vpte,qfrac}$ (pte_initialized (entry_val.pfn))[¬]}_{rtv}
- 5 {rbp-16 \mapsto_v (pte_initialized (entry_val.pfn))) * rax \mapsto_r table_root (pte_initialize(entry_val.pfn))}_{rtv}
- 6 { $\forall_{i \in 0 \dots 511}$. ((table_root (pte_initialized (entry_val.pfn)))) + i * 8) $\hookrightarrow^{id} v$ -1}
- 7 ;;uintptr_t next_virt_addr = (uintptr_t) P2V(entry.pfn<<12);</pre>
- 8 movabs KERNBASE, rcx
- 9 add rcx,rax

```
10 {P * IASpace_{id}(\theta, \Xi \setminus \{entry\}), m) * rbp-8 \mapsto_{v} entry * rcx \mapsto_{r} KERNBASE}_{rtv}
```

- 11 {entry $\mapsto_{id} _ * rtv \hookrightarrow^{\delta s} \delta$ }_{rtv}
- 12 $\left\{ entry + KERNBASE \mapsto_{vpte,qfrac} (pte_initialized (entry_val.pfn))^{\uparrow} \right\}_{rtv}$
- 13 {rbp-16 \mapsto_v (pte_initialized (entry_val.pfn))) * rax \mapsto_r table_root (pte_initialize(entry_val.pfn)) + KERNBASE}rtv
- 14 $\{\forall_{i \in 0 \dots 511}. ((table_root (pte_initialized (entry_val.pfn)))) + i * 8) \hookrightarrow^{id} v 1\}$
- 15 ...
- 16 ;;next = (pte_t *) next_virt_addr;
- 17 ;;clean up the stack and return next

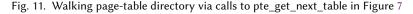
Fig. 10. Converting a physical address of a PTE to a virtual address (w/o instruction pointer or flag updates).

returned in the postcondition, and using the ghost translation and physical location portions of the invariant to assemble a vpte-pointsto.

5.1.5 Walking Page-Table Tree: Calling pte_get_next_table for Each Level. Realizing a software page-table walk amounts to calling pte_get_next_table for each level as shown in Figure 11. The special part of the specificication for a page table walk can be considered as accumulation of memory mappings for the page-table entries visited and frame addresses for page-tables. For example, Lines 29 and 30 in Figure 11 show the virtual pte-pointsto assertions for L4 and L3 entries. In the final post-condition, we expect the accumulation of these resources from each level – R_{walk} – which allows us to construct and return the path to the L1 entry in the tree to insert a new page.

This is the code which performs most actual physical-to-virtual conversions using the identity mapping portion of the per-address-space invariant. walkpgdir accepts a virtual pointer to the base of the L4 table, and the address to translate. The precondition provides knowledge that the virtual base of the L4 is at the appropriate offset from the current cr3 value, but does not provide a virtual points-to assertion — because the function must calculate (Lines 5-11) which entry it needs access to. Instead the precondition has 512 identity map tokens, guaranteeing that every entry on the page is subject to the identity mapping invariant. Line 11 calculates the virtual address of the relevant entry, and the subsequent view shift pulls that entry out of the identity mapping (Ξ) and fetches its corresponding resources as described by Figure 8 and Section 5.1.2. The ghost translation and physical location are used to form the virtual pte-pointsto for the L4 entry (Line 23), with the entry validity and next-level indexing satisfying the rest of the precondition for pte_get_next_table. pte_get_next_table then, as described earlier, checks the valid bit in the indicated entry and either returns the (unconditional) tokens for the L3 entry physical addresses (if valid), or allocates into the entry and returns new (also unconditional) tokens for the L3 entry physical addresses. pte_get_next_table's first call (Line 19) returns the virtual address of the base of the L3 table (a page directory pointer, so PDP, in official x86-64 terminology). Then the situation to move from that pointer to the base of the L2 is just like the process just followed: the proof calculates the address of the relevant L3 entry, uses the appropriate L3 identity mapping token to construct a virtual pte-pointsto to that entry, and passes that along with additional resources pulled out of the

```
;;pte_t *walkpgdir(pte_t *pml4, const void *va) {
  1
 2
      ... ;; Stack setup
       \left\{\mathsf{P} \ast \lceil \mathsf{rtv} + \mathsf{KERNBASE} = \mathsf{pml4} \urcorner \ast \forall_{i \in 0.511} (\mathsf{rtv} + i \ast 8) \hookrightarrow^{\mathsf{id}} 4 \ast \mathcal{I} \mathsf{ASpace}_{\mathsf{id}} (\theta, \Xi, m) \ast \mathsf{rtv} \hookrightarrow^{\delta s} \delta\right\}_{\mathsf{rtv}}
 3
       ;;set up the stack for root address and virtual address
 4
      ;;pte_t *pml4_entry = &pml4[PML4EX(va)]; // Virtual address of L4 entry
 5
      mov -0x8[rbp],rsi
 6
      mov -0x10[rbp],rdi
 7
      shr 0x27,rdi ;; Shift L4 index to lowest bits
 8
 9
      and 0x1ff,rdi ;; Mask to just lower 9 bits (0x1ff=511)
10
       shl 0x3,rdi ;; Multiply by 8
       add rdi,rsi ;; Add to pml4 (virtual) table base
11
       mov rsi,-0x18[rbp] ;; Store to local variable pml4_entry; logical pml4_entry is physical, program variable is v
12
       \{\mathsf{P}*I\mathsf{ASpace}_{\mathsf{id}}(\theta,\Xi\setminus\{\mathsf{pml4\_entry}\},m)*\forall_{i\in 0..511\setminus\{\mathsf{PML4EX}(\mathsf{va})\}}(\mathsf{rtv}+i*8) \hookrightarrow^{\mathsf{id}} 4*\mathsf{rtv} \hookrightarrow^{\delta s} \delta\}_{\mathsf{rtv}}\}
13
        \{\text{entry}_{\text{present}}(|4e_val) \twoheadrightarrow \forall_{i \in 0..511} \text{ table}_{\text{root}}(|4e_val) + i * 8 \hookrightarrow^{\text{id}} 3\}_{\text{rtv}}
14
15
       \{pml4\_entry+KERNBASE \mapsto_{vpte\_ofrac} pml4\_entry | 4e_val * \lceil qfrac = 1 \leftrightarrow \neg (entry\_present | 4e_val) \rceil \}_{rtv}
       ;;pte_t *pdp = pte_get_next_table(pml4_entry);
16
17
       mov -0x18[rbp],rdi
18
       . . .
       callq c0 <pte_get_next_table>
19
        ;;save the physical next table address in rax
20
        \{\mathsf{P} * I \mathsf{ASpace}_{\mathsf{id}}(\theta, \Xi \setminus \{\mathsf{pml4} \; \mathsf{entry}\}, m) * \mathsf{rtv} \hookrightarrow^{\delta s} \delta \}_{\mathsf{rtv}}
21
        \{\forall_{i \in 0..511} \text{ table_root}(|4e_val^2, pfn) + i * 8 \hookrightarrow^{id} 3 * \lceil pdp-KERNBASE = table_root(|4e_val^2, pfn)^{\rceil}\}
22
       {\text{pml4}_{entry}+\text{KERNBASE} \mapsto_{\text{vpte,qfrac}} \text{pml4}_{entry} | 4e_val' * \lceil qfrac = 1 \leftrightarrow \neg (entry_{present} | 4e_val) \rceil}_{rtv}
23
24
        \{rax \mapsto_r table\_root(l4e\_val'.pfn)\}_{rtv};; pte_get_next_table may have allocated a new page, updating entry
        ;;pte_t *pdp_entry = &pdp[PDPEX(va)]; // Virtual address of L3 entry
25
        \{ pdp + PDPEX(va)^*8 = pdp_entry \land table_root(l4e_val'.pfn) = pdp^{} \}_{rtv}
26
        \{\mathsf{P} * I \mathsf{ASpace}_{\mathsf{id}}(\theta, \Xi \setminus \{\mathsf{pml4\_entry}, \mathsf{pdp\_entry}\}, m) * \mathsf{rtv} \hookrightarrow^{\delta s} \delta\}_{\mathsf{rtv}}
27
        \{\forall_{i \in 0..511 \setminus \{PDPEX(va)\}} \text{ table_root}(pml4\_entry_{pfn}) + i * 8 \mapsto_{id} 3\}_{rtv}
28
        \{\text{pml4}_{entry} + \text{KERNBASE} \mapsto_{\text{vote.gfrac4}} \text{pml4}_{entry} | 4e_val' * \ulcorner qfrac4 = 1 \leftrightarrow \neg (entry_present | 4e_val') \urcorner \}_{rtv}
29
        \left\{ pdp\_entry+KERNBASE \mapsto_{vpte,qfrac3} pdp\_entry | 3e\_val * \neg qfrac3 = 1 \leftrightarrow \neg (entry\_present | 3e\_val ) \neg \right\}_{rtv}
30
        \{\text{entry_present}(|3e_val) \neq \forall_{i \in 0..511} \text{ table_root}(pdp_entry.pfn) + i * 8 \hookrightarrow^{id} 2\}_{rtv}
31
32
        ;;pte_t *pd = pte_get_next_table(pdp_entry);
33
       ... ;; Similar assembly to reach next level
34
       ;;pte_t *pd_entry = &pd[PDEX(va)]; // Virtual address of L2 entry
35
       ;;pte_t *pt = pte_get_next_table(pd_entry);
36
       {R<sub>walk</sub>}<sub>rtv</sub>
37
       ;;access and return L1 entry
        ;;return &pt[PTEX(va)]; // Virtual address of L1 entry
38
39
       . . .
40
       ;; clean up the stack
```



invariant to another call to pte_get_next_table. That call then returns the base of an L2 table, and the process repeats until the function returns the virtual address of the relevant L1 entry. That will then be used in the next section by the caller of walkpgdir to install a new mapping.

5.2 Mapping a New Page

One of the key tasks of a page fault handler in a general-purpose OS kernel is to map new pages into an address space by writing into an existing page table via a call

vaspace_mappage(pte_t *pml4, void *va,uintptr_t fpaddr, uint64_t perm)

in Figure 12). To do so, with a given allocated a fresh page (fpaddr), then calculate the appropriate known-valid page table walks (pte_walkpgdir Line 11 in Figure 12) and update the appropriate L1 page table entry (permissions and frame address Lines 17-22 in Figure 12).

In Figure 12, we see an address (va) currently not mapped to a page (assuming θ !! va = None). Mapping a fresh phyiscal page to back the desired virtual page first requires ensuring the existence of a memory location for an appropriate L1 table entry. The code uses a helper function pte_walkpgdir (discussed again in Section 5.1). pte_walkpgdir's postcondition contains virtual *PTE* pointsto assertions (\mapsto_{vpte}) both for ensuring partial page table walk reaching the L1 entry (l1e) with the justification of higher levels of the page table exist, and for allowing access to the memory of the L1 entry via virtual address. A PTE points-to is defined just like the normal virtual points-to of Figure 3, except the physical address (here, pa) is explicit in the assertion rather than existentially quantified:

 $\mathsf{va} \mapsto_{\mathsf{vpte},\mathsf{q}} \mathsf{pav} : \mathsf{vProp} \Sigma \stackrel{\vartriangle}{=} \exists \delta. (\lambda cr3val. cr3val \hookrightarrow^{\delta s} \delta) * \mathsf{va} \hookrightarrow^{\delta}_{\mathsf{q}} \mathsf{pa*pa} \mapsto_{\mathsf{p}} \mathsf{v}$

This supports rules for accessing memory at that virtual address, but exposing the physical location being modified makes this convenient to use for page table modifications, since we must ensure the modified data is at the specific physical location that will be used as the L1 entry. By traversing the page-table tree, we obtain virtual page-table entry pointsto relations (Line 21 in Figure 12) for each level down to the L1.

The crucial step is actually updating the L1 entry (Line 22 in Figure 12), via the virtual address known to translate to the appropriate physical address to hold the freshly allocated physical page address (pa): from Specification Line 27 to 29 by (by the PTE variant of Rule WRITETOVIRTMEM-FROMREG).

In fact, by the application of Rule WRITETOVIRTMEMFROMREG, we obtain full ownerhsip of the L1 table entry physical pointsto. Then, we can split the full-ownership of that physical pointsto to obtain fractional ownership on it appropriate for a single address's share of an L1 entry (q in Specification Line 29). For brevity this proof only maps the first word of the allocated page; the generalization to the full page is straightforward use of iterated separating conjunction to manage collections of clusters of 512 things (slices of the L1 entry physical ownership, virtual addresses at 8 byte increments, etc.).

Unlike the only prior work verifying analogous code for mapping a new page [40, 41], our proof above does *not* need to unfold the definitions of the logic, but instead uses logic rules throughout to reason about the effect of the mapping. This is the first proof we know of for mapping a virtual memory page via using virtual memory handles that does not resort to direct reasoning over the operational semantics.

5.3 Unmapping a Page

The reverse operation, unmapping a designated page that is currently mapped, would essentially be the reverse of the reasoning around line 22 above: given the virtual points-to assertions for all 512 machine words of memory that the L1 entry would map, and information about the physical location, full permission on the L1 entry could be obtained, allowing the construction of a full virtual PTE pointer for it, setting to 0, and reclaiming the now-unmapped physical memory.

```
;;complstatus_t vaspace_mappage(pte_t *pml4, void *va,uintptr_t fpaddr, uint64_t perm ) {
 1
 2
      ... ;;setting up the stack
 3
      ;;char *a; pte_t *pte;
      ;;a = (char *)PGROUNDUP((uintptr_t)va);
 4
 5
      . . .
       \{\mathsf{P} * \mathsf{pml4} \mapsto_{\mathsf{id}} \_ * I \mathsf{ASpace}_{\mathsf{id}}(\theta, \Xi, m) * \mathsf{rtv} \hookrightarrow^{\delta s} \delta\}_{\mathsf{rtv}}
 6
      ;;pte = walkpgdir(pml4, a);
 7
 8
      mov -0x8[rbp],rdi
 9
     mov -0x28[rbp],rsi
10
      mov 0x0, rax
     callq 291 <vaspace_mappage+0x41> 28d: R_X86_64_PLT32 walkpgdir-0x4
11
12
      ;;if(pte->present != 0) {
13
      . . .
14
     mov 0x0,r8
15
     mov rax, rcx
16
     mov rcx,-0x30[rbp]
17
      ;;pte->writable = PTE_WRITEABLE_SET(perm);
      ;;pte->user_acc = PTE_USER_ACC_SET(perm);
18
19
      ;;pte->writethrough = PTE_WRITETHRU_SET(perm);
      ;;pte->nocache = PTE_NOCACHE_SET(perm);
20
           pdp + PDPEX(va) = pdp_entry \land table_root(pml4_entry_{pfn}) = pdp
           pd + PDEX(va) = pd_entry \land table_root(pml3_entry_{pfn}) = pd
           pt + PDPEX(va) = pt\_entry \land table\_root(pml2\_entry_{pfn}) = pt
           P * IASpace_{id}(\theta, \Xi \setminus \{pml4\_entry, pdp\_entry, pd\_entry, pt\_entry\}, m)
           rtv \hookrightarrow^{\delta s} \delta
           (pml4\_entry) \hookrightarrow^{id} 4 * (plm3\_entry) \hookrightarrow^{id} 3 * (plm2\_entry) \hookrightarrow^{id} 2
21
           \forall_{i \in 0..511} table_root(pml4_entry<sub>nfn</sub>) + i * 8 \mapsto_{id} 3
                                                                                                                          = R<sub>walk_acc</sub>
           \forall_{i \in 0..511} \text{ table_root}(pdp\_entry_{pfn}) + i * 8 \mapsto_{id} 2
           \forall_{i \in 0..511} table_root(pd_entry_pfn) + i * 8 \mapsto_{id} 1
           pml4_entry+KERNBASE \mapsto_{vpte,qfrac} l4e_val * \ulcornerqfrac = 1 \leftrightarrow \neg(entry\_present l4e\_val) \urcorner
           pdp\_entry+KERNBASE \mapsto_{vpte,qfrac} |3e\_val * \lceil qfrac = 1 \leftrightarrow \neg (entry\_present |3e\_val) \rceil
           \mathsf{pd}_\mathsf{entry} + \mathsf{KERNBASE} \mapsto_{\mathsf{vpte},\mathsf{qfrac}} \mathsf{l2e}_\mathsf{val} * \ulcorner \mathsf{qfrac} = 1 \leftrightarrow \neg(\mathsf{entry}_\mathsf{present} \mathsf{l2e}_\mathsf{val}) \urcorner
           pt_entry+KERNBASE \mapsto_{vpte,qfrac} l1e_val * \lceil qfrac = 1 \leftrightarrow \neg (entry_present | 1e_val ) \rceil
22
      pte->pfn = PTE_ADDR_TO_PFN(pa);
23
      mov -0x18[rbp],rcx
24
     shr 0xc,rcx
25
      mov -0x30[rbp],rdx
      mov [rdx],rsi
26
27
       pt_{entry_{pfn}} \mapsto_{p} addr_{to_{pfn}(pa)} * R_{walk_{acc}}rtv
      28
29
      \{va \mapsto_{v,q} pa * P\}
      movabs 0xffffffffffffff,rdi
30
31
      and rdi.rcx
32
      shl 0xc,rcx
33
      movabs 0xfff000000000fff,rdi
34
      and rdi, rsi
35
     or rcx, rsi
     mov rsi,[rdx]
36
37
      ;;}
38
      ;;pte->present = 1;
      ;;clean up the stack and return
39
40
      . . .
41
      ;;}
```

Fig. 12. Specification and proof of code for mapping a new page with R_{walk_acc} in Figure 11 expanded.

```
;; Assume the save-space is in rdi, load-space in rsi. First, save the yielding context
 1
     \{P * I \land Space(\theta, \Xi, m) * [rtv'] (I \land Space(\theta', \Xi', m') * Pother) * rsi \mapsto_r new * rdi \mapsto_r old * rbx \mapsto_r rbxv\}_{rtv}
 2
     {rsp \mapsto_r rspv * rbp \mapsto_r rbpv * r12 \mapsto_r r12v * r13 \mapsto_r r13v * r14 \mapsto_r r14v * r15 \mapsto_r r15v}_{rtv}
 3
     {ContextAt(old, _) * ContextAt(new, [rbxv', ..., rtv'])}_{rtv}
 4
      mov 0[rdi], rbx
 5
      ...;; mov rsp, rbp, r12, r13, r14, saved to offsets 8, 16, 24, 32, and 40 from rdi
 6
      mov 48[rdi], r15
 7
     \{P * I \land Space(\theta, \Xi, m) * [rtv'](I \land Space(\theta', \Xi', m') * Pother) * rsi \mapsto_r new * rdi \mapsto_r old * rbx \mapsto_r rbxv\}_{rtv}
 8
     {rsp \mapsto_r rspv * rbp \mapsto_r rbpv * r12 \mapsto_r r12v * r13 \mapsto_r r13v * r14 \mapsto_r r14v * r15 \mapsto_r r15v}_{rtv}
 9
10
      {ContextAt(old, [rbxv, ..., rtv]) * ContextAt(new, [rbxv', ..., rtv'])}<sub>rtv</sub>
     mov 56[%rdi], %cr3
11
12
      \{\ldots * rdi + 56 \mapsto_{v} rtv\}_{rtv}
      ;; Restore target context
13
14
      mov rbx, 0[rsi]
15
      mov rsp, 8[rsi] ;; Switch to new stack, which may not be mapped in the current address space!
     ... ;; load rbp, r12, r13, r14, from offsets 16, 24, 32, and 40 from rsi
16
17
      mov r15, 48[rsi]
     \{P * I \land Space(\theta, \Xi, m) * [rtv'](I \land Space(\theta', \Xi', m') * Pother) * rsi \mapsto_r new * rdi \mapsto_r old * rbx \mapsto_r rbxv'\}_{rtv}
18
      \{rsp \mapsto_r rspv' * rbp \mapsto_r rbpv' * r12 \mapsto_r r12v' * r13 \mapsto_r r13v' * r14 \mapsto_r r14v' * r15 \mapsto_r r15v'\}_{rtv}
19
      {ContextAt(old, [rbxv,..., rtv]) * ContextAt(new, [rbxv',..., rtv'])}<sub>rtv</sub>
20
      ;; Switch to the new address space
21
     mov cr3, 56[rsi]
22
23
     \{[\mathsf{rtv}](\mathsf{P} * I \mathsf{ASpace}(\theta, \Xi, m) * \mathsf{ContextAt}(old, [\mathsf{rbxv}, \dots, \mathsf{rtv}]) * \mathsf{ContextAt}(\mathit{new}, [\mathsf{rbxv}', \dots, \mathsf{rtv}']))\}_{\mathsf{rtv}}
```

```
24 {IASpace(\theta', \Xi', m') * Pother * rsi \mapsto_r new * rdi \mapsto_r old * ... }<sub>rtv'</sub>
```

Fig. 13. Basic task switch code that switches address spaces.

5.4 Change of Address Space

A critical piece of *trusted* code in current verified OS kernels is the assembly code to change the current address space; current verified OS kernels currently lack effective ways to specify and reason about this low-level operation, for reasons outlined in Section 6.

Figure 13 gives simplified code for a basic task switch, the heart of an OS scheduler implementation. This is code that saves the context (registers and stack) of the running thread (here in a structure pointed to by rdi's value shown in Lines 5–7 and Line 11 of Figure 13) and restores the context of an existing thread (from rsi shown in abbreviated Lines 14–17 and Line 22), including the corresponding change of address space for a target thread in another process. This code assumes the System V AMD64 ABI calling convention, where the normal registers not mentioned are caller-save, and therefore saved on the stack of the thread that calls this code, as well as on the new stack of the thread that is restored, thus only the callee-save registers and cr3 must be restored.¹⁶ With the addition of a return instruction, this code would satisfy the C function signature¹⁷

void swtch(context_t* save, context_t* restore);

A call to this code begins executing one thread (up through Line 17) in one address space (rtv), whose information will be saved in a structure at address *old*, and finishes execution executing a different thread in a different address space (whose information is initially in *new*).

¹⁶We are simplifying in a couple basic ways. First, we are ignoring non-integer registers (e.g., floating point, vector registers) entirely. Second, we are ignoring that the caller-save registers should still be initialized to 0 to avoid leaking information across processes. We focus on the core logical requirements.

¹⁷The name comes from the UNIX 6th Edition swtch function, the source of the infamous "You are not expected to understand this" comment [50].

Because this code does not directly update the instruction pointer, it is worth explaining *how* this switches threads: by switching address spaces and stacks. This is meant to be called with a return address for the current thread stored on the current stack when called — which must be reflected in the calling convention. In particular, the precondition of the return address on the initial stack requires the callee-save register values at the time of the call: those stored in the first half of the code. Likewise, part of the invariant of the stack of the second thread, the one being restored, is that the return address on *that* stack requires the saved callee-save registers stored in that context to be in registers as its precondition.

The wrinkle, and the importance of the modal treatment of assertions, is that the target thread's precondition is *relative to its address space*, not the address space of the calling thread shown as

$$[rtv'](IASpace(\theta, \Xi, m) * Pother)$$

in the specification. Thus the precondition of this code, in context, would include that the initial stack pointer (before rsp is updated) has a return address expecting the then-current callee-save register values and suitably updated (i.e., post-return) stack in the *current* (initial) address space; this would be part of P in the precondition. The specification also requires that the stack pointer saved in the context to restore expects the same of the saved registers and stack *in the other address space*. The other-space modality plays a critical role here; Pother would contain these assumptions in the other address space.

The postcondition is analogous to the precondition, but interpreted *in the new address space*: the then-current (updated) stack would have a return address expecting the new (restored) register values (again, in Pother), and the saved context's invariant captures the precondition for restoring its execution *in the previous address space* (as part of P).

Note that immediately after the page table switch, the points-to information about the saved and restored contexts is guarded by a modality for the retiring address space rtv(Line 23). This is enforced by WRITETOREGCTLFROMREGMODAL (Figure 6), and is sensible because there is no general guarantee that the data structures of the previous addres space are mapped in the new address space. The ability to transfer that points-to information out of that modality is specific to a given kernel's design. Kernels that map kernel memory into all address spaces would need to ensure and specify enough specific details about memory mappings to allow a proof of an elimination rule for specific modally-constrained points-to assertions.

6 RELATED WORK

There has been relatively little prior work on formal verification of virtual memory. Instead, most OS verification work has focused on minimizing reasoning about virtual memory management. The original VERISOFT project [2-4, 4, 18, 31, 57] relied on custom hardware which, among other things, always ran kernel code with virtual memory disabled, removing the circularity that is a key challenge of verifying VMM code for real hardware: at that point page tables become a basic partial map data structure to represent user program address translations, with an idiosyncratic format. It turns out that subsequent OS verification work also treats page tables this way, but unsoundly given that other projects target hardware that *does* run the kernel with address translation: they *trust* that the particular page table manipulations do not, for example, unmap kernel code (which can crash the machine even if done "temporarily"¹⁸).

sEL4 [37, 38, 56] is a formally verified L4 microkernel [48, 49] (and the first verified OS kernel to run on real-world hardware), verified with a mix of refinement proofs and program logic reasoning down to the assembly level. Because sEL4 is a microkernel, most VMM functionality actually lives

¹⁸A bug one author has personally encountered in a research kernel, though not one discussed here.

in usermode and is unverified, and moreover, their hardware model omits address translation entirely and the MMU entirely [37, 38]. As a result, the limited page table management present in the microkernel treats page tables as idiosyncratic tree-maps as in VERISOFT, despite actually running with address translation. This is partly mitigated by manually identifying some trusted invariants (e.g., that the address range designated for the kernel is appropriately mapped) and setting up the proof to ensure those invariants are maintained (i.e., as an extra proof obligation not required by their hardware model).

CERTIKOS [11, 28–30] is a microkernel intended for use as a hypervisor. The overall approach in that body of work is many layers of refinement proofs, using a proliferation of layers with small differences to keep most individual refinements tractable. In keeping with precursor work on the project from the same group [60], the purpose of some layers is to abstract away from virtual memory (as early as possible). The papers on CERTIKOS do not explicitly detail the VMM beyond highlighting its existence and referencing that it performs mapping operations for user code. The work is clear, however, that it fully trusts low-level assembly fragments such as the instruction sequence which actually switches address spaces, rather than verifying them. We can also infer other limitations from the project's pervasive reliance on a modified COMPCERT, which fixes an abstract memory model aimed at *user-mode* C programs [44, 45]. COMPCERT's model of memory cannot handle non-local updates, so we can conclude CERTIKOS's proofs cannot address impact of virtual memory mapping changes on the kernel itself.

Other work on OS verification either never progressed far enough to address VMM verification (VERISOFT XT [13–15, 17]), or uses memory-safe languages to enable safe co-habitation of a single address space by all processes (SINGULARITY [7, 24, 33, 34], VERVE [62], and TOCK [46]).

Some work has been done like ours, studying VMM verification separately from the rest of the kernel. One important outgrowth of the sEL4 project, not integrated into the main project's proof, was work by Kolanski and Klein which studied verification of code against a hardware model that *did* include address translation — the only work aside from ours to do so — initially in terms of basic memory [40] and subsequently integrating source-level types into the interpretation [41]. They were the first work to model physical and virtual points-to assertions separately, defining virtual points-to assertions in terms of physical points-to assertions mimicking page table walks, and defining all of their assertions as predicates on a pair of (physical) machine memory and a page table root, an approach we improve on.

They also define their virtual points-to assertions such that a virtual points-to $p \mapsto_v a$ owns the full lookup path to virtual address p. This means that given two virtual points-to assertions at the same time, such as $p \mapsto_v a * p' \mapsto_v b$, the memory locations traversed to translate p and p' must be disjoint. This means the logic has a peculiar limit on how many virtual points-to assertions can coexist in a proof. Since page tables fan out, the bottleneck is the number of entries in the root table. For their 32-bit ARMv6 example, the top-level address is still 4Kb (4096 bytes), and each entry (consumed entirely by a virtual points-to in their scheme) is 4 bytes, so they have a maximum of 1024 virtual points-tos in their ARMv6 configuration. Any assertion which implies more than that number of virtual addresses are mapped implies false in their logic. (They do formulate their logic over an abstract model, but every architecture would incur a similar limitation.) Our definitions make use of fractional permissions throughout; Figure 2's definition of L4_L1_PointsTo ellides the specific fractions used, but it in fact asserts 1/512 ownership of the L1 entry, 1/(512²) of the L2 entry, and so on, so each entry may map the appropriate number of machine words.

As noted earlier, by collocating both the physical ownership of the page table walk as part of the virtual points-to itself these logics preempt support for changes to page tables which do not actually affect address translation. We address this by moving from Figure 2's definition (essentially Kolanski and Klein's with fractional sharing of intermediate table entries) to Figure 3's.

Kolanski and Klein do verify code to map in a new page by installing an L1 page table entry, akin to our Figure 12. However, our logic treatment of mapping goes beyond theirs. Kolanski and Klein must unfold machine semantics at one point in their proof of mapping correctness [40, p. 27], while our logic permits us to conduct the proof entirely in separation logic. Their proofs also do not address converting physical addresses of page table entries to virtual addresses that can be used to access them. Their original low-level (pseudo-assembly) proof assumes the correct virtual address already exists [40], and their subsequent C-level proof [41] axiomatizes a function akin to our ensure_L1. While full proof of ensure_L1's page table walk is ongoing work, we have verified that virtual-to-physical translation can be done in our logic with appropriate kernel invariants (Section 5.1), while Kolanski and Klein's model may not be able to do so — because the virtual points-to owns the physical resources associated with intermediate page table entries, it appears impossible to have a virtual points-to for a page table entry bat is part of the page table walk for another virtual address.

The other major distinction is that Kolanski and Klein have no explicit accounting for other address spaces. Their logic does not deal with change of address space, and has no way to assert that certain facts hold in another address space. They verify only one address space manipulation: mapping a single unmapped page into the current address space (in both papers). We verify this, as well as a change-of-address-space, which requires us to introduce assertions for talking about other address spaces (we must know, for example, that the precondition of the code after the change must be true in the *other* address space), and to deal with the fact that the standard frame rule for separation logic is unsound in the presence of address space changes and address-space-contingent assertions. Our approach in this paper uses modalities to distinguish virtual-address-based assertions that hold only in specific address spaces, making it possible to manipulate other address spaces, and equally critically, to *change* address spaces while reasoning about correctness.

Unlike our work, Kolanski and Klein prove very useful embedding theorems stating that code that does not modify page table entries can be verified in a VM-ignorant program logic, and that proofs in that logic can be embedded into the VM-aware logic (essentially by interpreting "normal" points-to relations as virtual points-to facts). While we have not proven such a result, an analagous result should hold of our work: consider that the doubles for the mov instructions that access memory behave just as one would expect for a VM-ignorant logic [12]. With our general approach to virtual points-to assertions being inspired by Kolanski and Klein, *both* our approach and theirs could in principle be extended to account for pageable points-to assertions by adding additional disjunctions to an extended points-to definition; embedding "regular" separation logic into such a variant is the appropriate next step to extend reasoning to usermode programs running with a kernel that may demand-page the program's memory.

As noted earlier, our other-space modality derives from hybrid logic [6, 8, 25, 26], where modalities are indexed by *nominals* which are names for specific individual states in a Kripke model. Little prior work combines these ideas with program logics: Brotherston and Villard [9] show that traditional nominals extends the expressive power of separation logic, and Gordon [27] uses nominals to refer to states of other actors in an actor language. Beyond these, there is limited work on the interaction of hybrid logic with substructural logics, in restricted forms that do not affect expressivity [10, 22].

IRIS has been used to build other logics through pointwise lifting, notably logics that deal with weak memory models [19, 20]. Those systems build a derived logic whose lifting consists of functions from thread-local views of events (an operationalization of the release-acquire + nonatomic portion of the repaired C11 memory model [43]): there modalities $\Delta_{\pi}(P)$ and $\nabla_{\pi}(P)$ represent that *P* held before or will hold after certain memory fence operations by thread π . The definitions of those specific modalities existentially quantify over other views, related to the "current" view (the one where the current thread's assertions are evaluated), and evaluate *P* with respect to those other views. This approach to parameterizing assertion semantics by a point of evaluation, and evaluating

modalized assertions at other points quanfied in the definition of a modality, is the classic notion of modal assertions, whereas hybrid logics expose the choice of evaluation point in assertions, allowing statements of more properties. In these weak memory examples this additional expressive power would not be useful, because any relevant points of evaluation (thread views) are intimately tied to memory fences performed by the program, whereas for virtual memory management the kernel must be able to choose or construct arbitrary other address spaces.

7 CONCLUSIONS

This paper advances the state of the art in formal verification of programs subject to address translation on hardware using virtual memory. We proposed to treat assertions about virtual memory locations explicitly as assertions in a modal logic, where the notion of context is the choice of current address space based on the page table root installed on the CPU. We improved the modularity of our virtual address translation to allow page table modifications that preserve mappings without collecting all affected virtual points-to assertions. To make specifications of code involving other address spaces cleaner, we borrowed the idea of modalities which explicitly name the conditions under which they are true from hybrid logics. We implemented these ideas in a derived separation logic within Iris, and proved soundness of the rules for essential memory- and address-space-changerelated x86-64 instructions sound against a hardware model of 64-bit 4-level address translation. Finally, we used our rules to verify the correctness of key VMM instruction sequences, including giving the first assembly-level proof of correctness for a change of address space expressing which assertions hold in which address space, and the first physical-to-virtual translation proof.

REFERENCES

- The RISC-V Instruction Set Manual, Volume II: Privileged Architecture, Version 20211203. Technical Report. https://riscv.org/technical/specifications/
- [2] Eyad Alkassar, Mark A Hillebrand, Dirk Leinenbach, Norbert W Schirmer, and Artem Starostin. 2008. The Verisoft approach to systems verification. In *Verified Software: Theories, Tools, Experiments.* Springer, 209–224.
- [3] Eyad Alkassar, Wolfgang J Paul, Artem Starostin, and Alexandra Tsyban. 2010. Pervasive verification of an OS microkernel. In Verified Software: Theories, Tools, Experiments. Springer, 71–85.
- [4] Eyad Alkassar, Norbert Schirmer, and Artem Starostin. 2008. Formal pervasive verification of a paging mechanism. In Tools and Algorithms for the Construction and Analysis of Systems. Springer, 109–123.
- [5] AMD. 2023. AMD64 Architecture Programmer's Manual, Volume 2: System Programming. (January 2023). Revision 3.40.
- [6] Carlos Areces, Patrick Blackburn, and Maarten Marx. 2001. Hybrid logics: Characterization, interpolation and complexity. The Journal of Symbolic Logic 66, 3 (2001), 977–1010.
- [7] Mike Barnett, Manuel Fähndrich, K. Rustan M. Leino, Peter Müller, Wolfram Schulte, and Herman Venter. 2011. Specification and Verification: The Spec# Experience. *Commun. ACM* 54, 6 (June 2011), 81–91. https://doi.org/10. 1145/1953122.1953145
- [8] Patrick Blackburn and Jerry Seligman. 1995. Hybrid languages. Journal of Logic, Language and Information 4, 3 (1995), 251–272.
- [9] James Brotherston and Jules Villard. 2014. Parametric completeness for separation theories. In Proceedings of the 41st ACM SIGPLAN-SIGACT Symposium on Principles of Programming Languages. 453–464.
- [10] Kaustuv Chaudhuri, Joëlle Despeyroux, Carlos Olarte, and Elaine Pimentel. 2019. Hybrid linear logic, revisited. Mathematical Structures in Computer Science 29, 8 (2019), 1151–1176.
- [11] Hao Chen, Xiongnan (Newman) Wu, Zhong Shao, Joshua Lockerman, and Ronghui Gu. 2016. Toward Compositional Verification of Interruptible OS Kernels and Device Drivers. In *Proceedings of the 37th ACM SIGPLAN Conference on Programming Language Design and Implementation (PLDI '16)*. ACM, New York, NY, USA, 431–447. https://doi.org/10. 1145/2908080.2908101
- [12] Adam Chlipala. 2013. The Bedrock Structured Programming System: Combining Generative Metaprogramming and Hoare Logic in an Extensible Program Verifier. In Proceedings of the 18th ACM SIGPLAN International Conference on Functional Programming (ICFP '13). ACM, New York, NY, USA, 391–402. https://doi.org/10.1145/2500365.2500592
- [13] Ernie Coehn, Michal Moskal, Wolfram Shulte, and Stephan Tobies. 2010. Local Verification of Global Invariants in Concurrent Programs. Technical Report MSR-TR-2010-9. Microsoft Research.

- [14] Ernie Cohen, Markus Dahlweid, Mark Hillebrand, Dirk Leinenbach, Michał Moskal, Thomas Santen, Wolfram Schulte, and Stephan Tobies. 2009. VCC: A practical system for verifying concurrent C. In *Theorem Proving in Higher Order Logics*. Springer, 23–42.
- [15] Ernie Cohen, Wolfgang J. Paul, and Sabine Schmaltz. 2013. Theory of Multi Core Hypervisor Verification. In SOFSEM 2013: Theory and Practice of Computer Science, 39th International Conference on Current Trends in Theory and Practice of Computer Science, Špindlerův Mlýn, Czech Republic, January 26-31, 2013. Proceedings. 1–27. https://doi.org/10.1007/978-3-642-35843-2_1
- [16] Marcello D'agostino, Dov M Gabbay, and Alessandra Russo. 1997. Grafting modalities onto substructural implication systems. *Studia Logica* 59, 1 (1997), 65–102.
- [17] Markus Dahlweid, Michal Moskal, Thomas Santen, Stephan Tobies, and Wolfram Schulte. 2009. VCC: Contract-based modular verification of concurrent C. In 31st International Conference on Software Engineering-Companion Volume, 2009. ICSE-Companion 2009. IEEE, 429–430.
- [18] Iakov Dalinger, Mark Hillebrand, and Wolfgang Paul. 2005. On the verification of memory management mechanisms. In Correct Hardware Design and Verification Methods. Springer, 301–316.
- [19] Hoang-Hai Dang, Jacques-Henri Jourdan, Jan-Oliver Kaiser, and Derek Dreyer. 2019. RustBelt meets relaxed memory. Proceedings of the ACM on Programming Languages 4, POPL (2019), 1–29.
- [20] Hoang-Hai Dang, Jaehwang Jung, Jaemin Choi, Duc-Than Nguyen, William Mansky, Jeehoon Kang, and Derek Dreyer. 2022. Compass: strong and compositional library specifications in relaxed memory separation logic. In Proceedings of the 43rd ACM SIGPLAN International Conference on Programming Language Design and Implementation. 792–808.
- [21] Paulo Emílio de Vilhena and François Pottier. 2023. A type system for effect handlers and dynamic labels. In European Symposium on Programming. Springer Nature Switzerland Cham, 225–252.
- [22] Joëlle Despeyroux and Kaustuv Chaudhuri. 2014. A hybrid linear logic for constrained transition systems. In Post-Proceedings of the 9th Intl. Conference on Types for Proofs and Programs (TYPES 2013), Vol. 26. Schloss Dagstuhl-Leibniz-Zentrum fuer Informatik, 150–168.
- [23] Kosta Došen. 1992. Modal translations in substructural logics. Journal of Philosophical Logic 21, 3 (1992), 283-336.
- [24] Manuel Fähndrich, Mark Aiken, Chris Hawblitzel, Orion Hodson, Galen Hunt, James R. Larus, and Steven Levi. 2006. Language Support for Fast and Reliable Message-based Communication in Singularity OS. In Proceedings of the 1st ACM SIGOPS/EuroSys European Conference on Computer Systems 2006 (EuroSys '06). ACM, New York, NY, USA, 177–190. https://doi.org/10.1145/1217935.1217953
- [25] George Gargov and Valentin Goranko. 1993. Modal logic with names. Journal of Philosophical Logic 22, 6 (1993), 607–636.
- [26] Valentin Goranko. 1996. Hierarchies of modal and temporal logics with reference pointers. Journal of Logic, Language and Information 5, 1 (1996), 1–24.
- [27] Colin S Gordon. 2019. Modal assertions for actor correctness. In Proceedings of the 9th ACM SIGPLAN International Workshop on Programming Based on Actors, Agents, and Decentralized Control. 11–20.
- [28] Ronghui Gu, Jérémie Koenig, Tahina Ramananandro, Zhong Shao, Xiongnan (Newman) Wu, Shu-Chun Weng, Haozhong Zhang, and Yu Guo. 2015. Deep Specifications and Certified Abstraction Layers. In Proceedings of the 42Nd Annual ACM SIGPLAN-SIGACT Symposium on Principles of Programming Languages (POPL '15). ACM, New York, NY, USA, 595–608. https://doi.org/10.1145/2676726.2676975
- [29] Ronghui Gu, Zhong Shao, Hao Chen, Xiongnan (Newman) Wu, Jieung Kim, Vilhelm Sjöberg, and David Costanzo. 2016. CertiKOS: An Extensible Architecture for Building Certified Concurrent OS Kernels.. In OSDI. 653–669.
- [30] Ronghui Gu, Zhong Shao, Jieung Kim, Xiongnan (Newman) Wu, Jérémie Koenig, Vilhelm Sjöberg, Hao Chen, David Costanzo, and Tahina Ramananandro. 2018. Certified Concurrent Abstraction Layers. In Proceedings of the 39th ACM SIGPLAN Conference on Programming Language Design and Implementation (PLDI 2018). ACM, New York, NY, USA, 646–661. https://doi.org/10.1145/3192366.3192381
- [31] Mark Hillebrand. 2005. Address Spaces and Virtual Memory: Specification, Implementation, and Correctness. Ph.D. Dissertation. PhD thesis, Saarland University, Computer Science Dept.
- [32] Jaakko Hintikka. 1962. Knowledge and belief. Cornell University Press.
- [33] Galen Hunt, Mark Aiken, Manuel Fähndrich, Chris Hawblitzel, Orion Hodson, James Larus, Steven Levi, Bjarne Steensgaard, David Tarditi, and Ted Wobber. 2007. Sealing OS Processes to Improve Dependability and Safety. In Proceedings of the 2Nd ACM SIGOPS/EuroSys European Conference on Computer Systems 2007 (EuroSys '07). ACM, New York, NY, USA, 341–354. https://doi.org/10.1145/1272996.1273032
- [34] Galen C. Hunt and James R. Larus. 2007. Singularity: Rethinking the Software Stack. SIGOPS Oper. Syst. Rev. 41, 2 (April 2007), 37–49. https://doi.org/10.1145/1243418.1243424
- [35] Ralf Jung, Robbert Krebbers, Jacques-Henri Jourdan, Aleš Bizjak, Lars Birkedal, and Derek Dreyer. 2018. Iris from the ground up: A modular foundation for higher-order concurrent separation logic. *Journal of Functional Programming* 28 (2018), e20.

- [36] Norihiro Kamide. 2002. Kripke semantics for modal substructural logics. Journal of Logic, Language and Information 11, 4 (2002), 453–470.
- [37] Gerwin Klein, June Andronick, Kevin Elphinstone, Toby Murray, Thomas Sewell, Rafal Kolanski, and Gernot Heiser. 2014. Comprehensive Formal Verification of an OS Microkernel. ACM Trans. Comput. Syst. 32, 1, Article 2 (Feb. 2014), 70 pages. https://doi.org/10.1145/2560537
- [38] Gerwin Klein, Kevin Elphinstone, Gernot Heiser, June Andronick, David Cock, Philip Derrin, Dhammika Elkaduwe, Kai Engelhardt, Rafal Kolanski, Michael Norrish, Thomas Sewell, Harvey Tuch, and Simon Winwood. 2009. seL4: Formal Verification of an OS Kernel. In *Proceedings of the ACM SIGOPS 22Nd Symposium on Operating Systems Principles (SOSP '09)*. ACM, New York, NY, USA, 207–220. https://doi.org/10.1145/1629575.1629596
- [39] Rafal Kolanski. 2008. A Logic for Virtual Memory. In Systems Software Verification, Ralf Huuck, Gerwin Klein, Bastian Schlich (Ed.). Sydney, Australia, 61–77.
- [40] Rafal Kolanski and Gerwin Klein. 2008. Mapped Separation Logic. In Verified Software: Theories, Tools and Experiments, Natarajan Shankar, Jim Woodcock (Ed.). Springer, Toronto, Canada, 15–29.
- [41] Rafal Kolanski and Gerwin Klein. 2009. Types, Maps and Separation Logic. In International Conference on Theorem Proving in Higher Order Logics, S. Berghofer, T. Nipkow, C. Urban, M. Wenzel (Ed.). Springer, Munich, Germany, 276–292.
- [42] Robbert Krebbers, Amin Timany, and Lars Birkedal. 2017. Interactive Proofs in Higher-order Concurrent Separation Logic. In Proceedings of the 44th ACM SIGPLAN Symposium on Principles of Programming Languages (POPL 2017). ACM, New York, NY, USA, 205–217. https://doi.org/10.1145/3009837.3009855
- [43] Ori Lahav, Viktor Vafeiadis, Jeehoon Kang, Chung-Kil Hur, and Derek Dreyer. 2017. Repairing sequential consistency in C/C++ 11. In Proceedings of the 38th ACM SIGPLAN Conference on Programming Language Design and Implementation. 618–632.
- [44] Xavier Leroy. 2009. A formally verified compiler back-end. Journal of Automated Reasoning 43, 4 (2009), 363-446.
- [45] Xavier Leroy and Sandrine Blazy. 2008. Formal verification of a C-like memory model and its uses for verifying program transformations. *Journal of Automated Reasoning* 41, 1 (2008), 1–31.
- [46] Amit Levy, Bradford Campbell, Branden Ghena, Daniel B Giffin, Pat Pannuto, Prabal Dutta, and Philip Levis. 2017. Multiprogramming a 64kB Computer Safely and Efficiently. In Proceedings of the 26th Symposium on Operating Systems Principles. ACM, 234–251.
- [47] Daniel R Licata, Michael Shulman, and Mitchell Riley. 2017. A fibrational framework for substructural and modal logics. In 2nd International Conference on Formal Structures for Computation and Deduction (FSCD 2017). Schloss Dagstuhl-Leibniz-Zentrum fuer Informatik.
- [48] J. Liedtke. 1995. On Micro-kernel Construction. In Proceedings of the Fifteenth ACM Symposium on Operating Systems Principles (SOSP '95). ACM, New York, NY, USA, 237–250. https://doi.org/10.1145/224056.224075
- [49] Jochen Liedtke. 1996. Toward Real Microkernels. Commun. ACM 39, 9 (Sept. 1996), 70–77. https://doi.org/10.1145/ 234215.234473
- [50] John Lions. 1996. Lions' commentary on UNIX 6th edition with source code. Peer-to-Peer Communications, Inc.
- [51] Richard McDougall and Jim Mauro. 2006. Solaris internals: Solaris 10 and OpenSolaris kernel architecture. Pearson Education.
- [52] Tom Murphy VII, Karl Crary, and Robert Harper. 2008. Type-safe distributed programming with ML5. In Trustworthy Global Computing: Third Symposium, TGC 2007, Sophia-Antipolis, France, November 5-6, 2007, Revised Selected Papers 3. Springer, 108–123.
- [53] Zhaozhong Ni, Dachuan Yu, and Zhong Shao. 2007. Using XCAP to certify realistic systems code: Machine context management. In *Theorem Proving in Higher Order Logics*. Springer, 189–206.
- [54] Amir Pnueli. 1977. The temporal logic of programs. In 18th Annual Symposium on Foundations of Computer Science (FOCS 1977). ieee, 46–57.
- [55] Greg Restall. 1993. Modalities in substructural logics. Logique et Analyse 36, 141/142 (1993), 25-38.
- [56] Thomas Arthur Leck Sewell, Magnus O. Myreen, and Gerwin Klein. 2013. Translation Validation for a Verified OS Kernel. In Proceedings of the 34th ACM SIGPLAN Conference on Programming Language Design and Implementation (PLDI '13). ACM, New York, NY, USA, 471–482. https://doi.org/10.1145/2491956.2462183
- [57] Artem Starostin. 2010. Formal verification of demand paging. Ph.D. Dissertation. PhD thesis, Saarland University, Computer Science Dept.
- [58] Hira Taqdees Syeda and Gerwin Klein. 2018. Program verification in the presence of cached address translation. In Interactive Theorem Proving: 9th International Conference, ITP 2018, Held as Part of the Federated Logic Conference, FloC 2018, Oxford, UK, July 9-12, 2018, Proceedings 9. Springer, 542–559.
- [59] Hira Taqdees Syeda and Gerwin Klein. 2020. Formal reasoning under cached address translation. Journal of Automated Reasoning 64, 5 (2020), 911–945.

- [60] Alexander Vaynberg and Zhong Shao. 2012. Compositional verification of a baby virtual memory manager. In Certified Programs and Proofs. Springer, 143–159.
- [61] Michael von Tessin. 2013. The clustered multikernel: An approach to formal verification of multiprocessor operating-system kernels. Ph.D. Dissertation. PhD thesis, School of Computer Science and Engineering, UNSW, Sydney, Australia, Sydney, Australia.
- [62] Jean Yang and Chris Hawblitzel. 2010. Safe to the Last Instruction: Automated Verification of a Type-safe Operating System. In Proceedings of the 31st ACM SIGPLAN Conference on Programming Language Design and Implementation (PLDI '10). ACM, New York, NY, USA, 99–110. https://doi.org/10.1145/1806596.1806610

A TRANSLATION LOOKASIDE BUFFERS

This section explains the challenges of formal reasoning about TLBs in more detail, including why prior verified OS work trusts the flushing operations (and we believe this is reasonable), and why full support for TLB reasoning is a significant, challenging problem on its own, requiring further development before being integrated with general virtual memory reasoning.

As noted earlier, TLB flushes are required only when addresses are removed from a virtual address space, or when changing virtual address spaces. Because this occurs in few places in the kernel (in some, only 3 locations), full verified kernels including seL4 [37, 38] and CERTIKOS [28, 29] trust TLB management. Neither of the aforementioned systems has a hardware model including a TLB, so neither is able to verify TLB management in any form — they *must* trust its operation.

The only place the code itself becomes particularly challenging is in multiprocessor kernels, where not only must the running CPU flush its TLB, but it must sent an inter-processor interrupt (IPI) to all other cores to ensure they also flush the relevant ranges of their own TLBs. Currently no formal hardware model exists with sufficient detail to reason about IPIs in full detail. Multicore extensions of sEL4 [61] and CERTIKOS [29] also trust this functionality.

Fully grounded trust for this would require a formal model of how hardware populates ACPI tables and formal verification of ACPI parsing code on general-purpose desktop and server machines, or a formalized and verified parsing of flattened device trees (plus trust that a system was booted with a correct FDT) for (semi-)embedded systems like single-board ARM and RISC-V machines. Either route would also require detailed treatment of memory-mapped IO triggering interrupts on other CPUs. This is far beyond any formal model of computer hardware that exists today, and far out of scope for this paper.

Syeda and Klein [58, 59] are the only existing work to address formal verification of TLB management. They extend the work of Kolanski [39], Kolanski and Klein [41, 41], and therefore inherit the limitations of that work discussed elsewhere in this paper. Aside from that, their logic primarily tracks a set of mapped addresses and a set of cached addresses, and generally preserve a global invariant (in a global Hoare logic, not a separation logic) that the cached addresses are a subset of the mapped addresses. When this invariant is violated, the logic provides only a Hoare-style backwards assignment type rule with unconstrained assertion *P*, rather than providing structure in the logic for reasoning about how to restore the invariant. Most technical results in the paper focus on proving transparency lemmas, that code that *does not* modify page tables (kernel code outside the VMM, user code) is unaffected by its existence. The one piece of kernel code verified is a sequence of 4 pseudo-instructions for changing address spaces which include *only* the installation of a new page table root and flushing of the old address space from the TLB.

Adapting Syeda and Klein's global reasoning principles to a separation logic is non-trivial, even though their approach does capture some intuition about TLB reasoning. And as noted above, in the absence of support for significant additional hardware functionality in the hardware model, this would be substantial work for only very limited gains in confidence compared to trusting single-core TLB management. Thus we leave TLB management to our future work plans, where we

believe it is best addressed in tandem with substantially richer hardware models than any currently existing.