Exploring Effective Priors and Efficient Models for Weakly-Supervised Change Detection

Zhenghui Zhao, Lixiang Ru, Chen Wu

Abstract—Weakly-supervised change detection (WSCD) aims to detect pixel-level changes with only image-level annotations. Owing to its label efficiency, WSCD is drawing increasing attention recently. However, current WSCD methods often encounter the challenge of change missing and fabricating, i.e., the inconsistency between image-level annotations and pixel-level predictions. Specifically, change missing refer to the situation that the WSCD model fails to predict any changed pixels, even though the image-level label indicates changed, and vice versa for change fabricating. To address this challenge, in this work, we leverage global-scale and local-scale priors in WSCD and propose two components: a Dilated Prior (DP) decoder and a Label Gated (LG) constraint. The DP decoder decodes samples with the changed image-level label, skips samples with the unchanged label, and replaces them with an all-unchanged pixel-level label. The LG constraint is derived from the correspondence between changed representations and image-level labels, penalizing the model when it mispredicts the change status. Additionally, we develop TransWCD, a simple yet powerful transformer-based model, showcasing the potential of weakly-supervised learning in change detection. By integrating the DP decoder and LG constraint into TransWCD, we form TransWCD-DL. Our proposed TransWCD and TransWCD-DL achieve significant +6.33% and +9.55% F1 score improvements over the state-of-the-art methods on the WHU-CD dataset, respectively. Some performance metrics even exceed several fully-supervised change detection (FSCD) competitors. Code will be available at https://github.com/zhenghuizhao/TransWCD.

Index Terms—Remote Sensing, Change Detection, Weakly-Supervised Learning, Prior knowledge, Informed Learning

INTRODUCTION

Hange detection (CD) is a fundamental task in remote sensing that determines landscape changes over time within a given geographical area. This task assigns a binary label to each pixel by comparing coregistered multitemporal images. CD has a wide range of applications, including disaster prevention [1], damage assessment [2], land-use surveying [3], [4], urban development [5], and environmental monitoring [6], [7]. Recent advancements in deep learning have sparked significant breakthroughs in CD [8]. However, most existing CD tasks heavily rely on fullysupervised approaches that necessitate pixel-level annotations [9], [10], rendering them time-consuming and laborintensive. With the proliferation of high-resolution satellites launched worldwide, there has been growing interest in weakly-supervised change detection (WSCD) [11], [12], [13], [14], [15]. Fig. 1 illustrates the comparison between fullysupervised change detection (FSCD) and WSCD. WSCD leverages more affordable image-level labels as supervision signals instead of pixel-level ground truths, emerging a promising alternative with improved performance-cost tradeoffs. Pioneering works [11], [12], [13], [14], [15] have recognized weak supervision's benefits and proposed outstanding WSCD methods.

The inception of WSCD can be traced back to 2017 [11]. Since then, only a limited number of publications have been

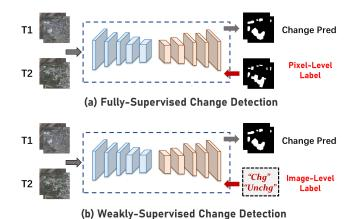


Fig. 1. Difference between fully-supervised change detection (FSCD) and weakly-supervised change detection (WSCD). WSCD utilizes image-level binary labels "Changed (Chg)" and "Unchanged (Unchg)" as supervision signals instead of ground truths.

dedicated to WSCD, including [12], [13], [14], [15]. These studies employ diverse techniques, with Khan *et al.* [11] and Andermatt *et al.* [12] utilizing Conditional Random Fields (CRF), Kalita *et al.* [13] applying classic Principal Component Analysis (PCA) in combination with the K-means clustering algorithm, Wu *et al.* [14] employing Generative Adversarial Networks (GAN), and Huang *et al.* [15] introducing a novel method of sample augmentation. While these methods contribute significantly to the advancement of WSCD, they overlook a crucial challenge: change missing and fabricating. As depicted in Fig. 2, existing works

This work is partly supported by the National Key Research and Development Program of China under Grant 2022YFB3903300, and partly by the National Natural Science Foundation of China under Grant T2122014, 61971317. (Corresponding author: Chen Wu.)

Z. Zhao and C. Wu are with the State Key Laboratory of Information Engineering in Surveying, Mapping and Remote Sensing, and Institute of Artificial Intelligence, Wuhan University, Wuhan 430072, China.

L. Ru is with Ant Group, Hangzhou 310013, China.




Fig. 2. Problem of change missing and fabricating in WSCD. False positives and false negatives are highlighted in red and blue, respectively. The 1st row illustrates the phenomenon of change fabricating in WCDNet [12] and FCD-GAN [14]: the image-level label suggests no changes, but changed pixels are incorrectly identified. The 2nd row showcases change missing: the image-level label indicates changes, but no corresponding changed pixels are detected. Our TransWCD-DL significantly improves change missing and fabricating. For a comparison with more existing methods, refer to Fig. 9.

encounter scenarios where the image-level label indicate the presence of changes, but the model fails to predict any changed pixels (i.e., change missing). Additionally, there are cases that the image-level label suggests no changes, yet the model predicts changed pixels (i.e., change fabricating). The variability of environmental conditions and the unavailability of ground truths exacerbate the inconsistency problem between image-level annotations and pixel-level predictions.

Inspired by informed learning [16], We incorporate global-scale and local-scale prior knowledge underlying WSCD into the model to guide precise learning and address the challenge of changed missing and fabricating. The specific prior knowledge observed is as follows: 1) The global-scale prior states that an unchanged image-level label corresponds to no change, aligning with an unchanged pixel-level ground truth. 2) The local-scale prior indicates that a change in the image-level label implies the existence of changed regions; conversely, if the image-level label is unchanged, there are no changed regions.

Based on these observations for WSCD, we design the corresponding Dilated Prior (DP) decoder and Label Gated (LG) constraint. The DP decoder incorporates the globalscale prior through the utilization of a dilated convolution group, applied to the final-stage feature map, competently addressing change fabricating. In situations where the image-level label remains unchanged, DP decoder refrains from decoding the input from the model upstream. Instead, it employs an all-unchanged pixel-level label as the supervision signal. LG constraint, combining the local-scale prior, serves as a feature-level penalty mechanism by the unit impulse function. It is explicitly activated in worstcase scenarios where the translation from image-level labels to pixel-level predictions fails, reducing the occurrence of change missing and fabricating, resulting in improved performance.

Moreover, drawing insights from weakly supervised approaches in other visual tasks [17], [18], [19], these existing works may only harness the partial performance potential of weakly supervised paradigm in CD. Hence, we undertake further exploration to develop an efficient WSCD model.

Unlike previous WSCD methods based on Convolutional Neural Networks (ConvNets), we propose TransWCD, a simple but strong transformer-based model tailored for WSCD, competently capturing more global dependencies [20], [21], [22]. Specifically, our TransWCD contains three constituent modules: 1) hierarchical transformer encoder with image-level supervision, 2) mono-layer minimalist difference, and 3) shortcut-free multi-scale Class Activation Map (CAM) prediction. These modules form two architectures: single-stream and Siamese dual-stream. TransWCD adopts an encoder-only architecture, and merges the DP decoder and LG constraint, culminating in TransWCD-DL.

Despite its unassuming appearance, TransWCD exhibits exceptional performance surpassing the state-of-the-art [15] on WHU-CD dataset, highlighting the remarkable potential of weakly-supervised learning in CD. TransWCD effectively bridges the performance gap between FSCD and WSCD, establishing itself as a compelling baseline for future WSCD algorithms. As such, TransWCD is non-trivial to the CD field. Furthermore, Our TransWCD-DL incorporates prior knowledge, leading to further improvements in change predictions, addressing the challenge of changed missing and fabricating, and enhancing model interpretability. In addition, our research uncovers the underlying factors that contribute to the exceptional performance of CAMs in WSCD prediction. This analysis provides valuable insights into WSCD, shedding light on the mechanisms behind CAMs' effectiveness. We also delve into the necessity of additional shortcut connections in CAM prediction for transformerbased WSCD.

In summary, our contributions are as follows:

- We introduce the global-scale and local-scale priors in weakly-supervised change detection (WSCD) and leverage them to design a Dilated Prior (DP) decoder and a Label Gated (LG) constraint. These components competently tackle the dilemma of changed missing and fabricating.
- We develop TransWCD, an exceptionally efficient model tailored for WSCD, which could serve as an optional baseline for future works, demonstrating the true potential of weak supervision in CD.
- Our study represents the first comprehensive exploration of applying transformers to WSCD, despite
 their longstanding popularity. We conduct extensive
 discussions on transformer-based WSCD that offer
 promising opportunities for advancing the WSCD
 field.

2 RELATED WORK

2.1 Transformer for Dense Prediction

Transformers have recently emerged as powerful vision architectures, owing to the ability to capture global context and long-range dependencies. The first pure transformer architecture for computer vision is ViT [23]. Subsequently, DeiT [24] improves the training on small datasets with effective training strategies, making it useful for vision tasks in situations lacking significant amounts of training data. Swin Transformer [25] reduces the computational complexity by utilizing shifted windowing to calculate self-attention

within a local window. These endeavors and others led to the gradual replacement of ConvNets by transformers as the dominant neural network architecture in visual tasks.

As transformers have gained momentum, several backbone architectures tailored for pixel-level dense prediction tasks have emerged. SETR [26] treats semantic segmentation as a sequence-to-sequence prediction and designs a transformer-based encoder with three types of decoders. PVT [27] adopts a pyramid encoder to capture multi-scale representations, achieving notable performance in semantic segmentation and object detection. Segformer [28] comprises five multi-stage encoder constructions and an all-MLP decoder for semantic segmentation. Additionally, it eliminates position embedding and incorporates a grouped attention mechanism to improve computation.

2.2 Change Detection

Fully-supervised change detection. Most CD methods in recent years have relied on deep learning, focusing predominantly on pixel-level fully supervised approaches. Early methods utilized ConvNet-based architectures, while transformer-based methods have recently gained popularity. Daudt et al. [29] design the first end-to-end CD method with the U-Net backbone, containing three effective architectures FC-EF, FC-Siam-conc, and FC-Siam-diff. Subsequently, in addition to exploiting U-Net, many works use VGG16 [30] and the ResNet series [31] as their backbones. For instance, IFNet [32] adopts VGG16 as the backbone; DTCDSCN [33] and DMINet [34] employ ResNet34 and ResNet18 as their backbones, respectively. In the case of transformer-based works, SwinSUNet [35] and MSTDSNet-CD [36] adopt Swin Transformer [25] as their backbone, and BIT [37] combines ResNet18 with ViT.

These noteworthy methods primarily involve multi-level representation learning to achieve optimal performance. For instance, DMINet [34] even achieves a 90.71% F1 score under the general settings of the LEVIR-CD dataset, demonstrating that multi-scale features are crucial to CD. However, resorting to labor-intensive fully-supervised learning for large-scale remote sensing data could be impractical and inefficient.

Weakly-supervised change detection. Some researchers have recognized the limitations of fully-supervised learning and have conducted WSCD studies using image-level annotation. Khan et al. [11] propose the first WSCD work under deep learning. WCDNet [12] designs a remapping block and refines the change mask with CRF-RNN. Kalita et al. [13] combine the PCA and K-means algorithm with a custom Siamese convolutional network. BGMix [15] proposes a background-mixed augmentation, cooperating with an augmented & real data consistency loss. FCD-GAN [14] develops a universal model with multiple supervised learning for CD, based on the generative adversarial network with fully convolutional networks, involving weakly supervised learning. These advancements have significantly propelled the progress of WSCD, but overlooked the issue of change missing and fabricating, pronounced and exacerbated by the absence of ground truths.

Additionally, Aside from Khan et al. [11] utilizing a self-designed convolutional network, the remaining works [12],

[13], [14], [15] exploit VGG16 as their backbone, and the performance of Huang *et al.* [15] is achieved by utilizing VGG16 models. All of these previous works are ConvNetsbased. WSCD, under the currently popular transformers, is left to explore.

2.3 Informed Machine Learning

Despite its great success, there are many circumstances where purely data-driven approaches may reach their limits for machine learning, mainly when dealing with insufficient data. Moreover, purely data-driven models might not adhere to constraints imposed by natural laws, regulatory guidelines, or security protocols, which are fundamental for establishing trustworthiness in AI [38]. By incorporating prior knowledge into the learning process, also known as informed machine learning [16], these issues can be skillfully mitigated, simultaneously reducing computational overhead and enhancing the interpretability of models [39].

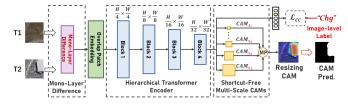
This prior knowledge encompasses a range of forms, including specialized and formalized scientific knowledge, general world knowledge, and intuitive expert knowledge [16]. The integration of prior knowledge into the models can be achieved through diverse approaches, such as algebraic equations [40], differential equations [41], simulation results [42], logic rules [43], spatial invariances [44], probabilistic relations [45], knowledge graphs [46], and human feedback [47].

In this paper, we leverage logic rules to incorporate our observations of the global-scale prior to WSCD, forming DP decoder. Additionally, leveraging algebraic equations, we seamlessly integrate the local-scale prior to WSCD into the learning objective function by imposing LG constraint. These two modules enable the model to learn more logically, alleviating the problems of change missing and fabricating in WSCD.

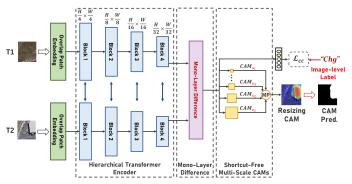
3 METHODOLOGY

We strive to achieve an optimal balance between performance and complexity in constructing the basic model TransWCD. Our TransWCD consists of three main modules in Section 3.1: 1) hierarchical transformer encoder with imagelevel supervision, 2) mono-layer minimalist difference module, and 3) shortcut-free multi-scale CAM prediction module. We explore two architectures, including single-stream and Siamese parameter-shared dual-stream. Both architectures share Module 1) and Module 3), but have different Module 2). The single-stream and dual-stream TransWCD pipelines are illustrated in Fig. 3.

Two additional components are integrated into TransWCD to cope with change missing and fabricating. This integration results in TransWCD-DL, as detailed in subsequent Section 3.2 and Section 3.3. Section 3.2 introduces the dilated prior (DP) decoder incorporating the global-scale prior to address change fabricating, constructed of dilated convolution groups. Section 3.3 presents the labelgated (LG) constraint, which combines the local-scale prior to creating a feature-level penalty on change missing and fabricating. The LG constraint is calculated based on the relationship between image-level labels and the model's



(a) Single-Stream TransWCD



(b) Siamese Dual-Stream TransWCD

Fig. 3. Pipeline of TransWCD. TransWCD is our basic model, including (a) single-stream and (b) Siamese dual-stream scheme. These schemes both comprise 1) hierarchical transformer encoder with image-level supervision, 2) mono-layer minimalist difference module, and 3) shortcut-free multiscale CAM prediction module.

prediction of change status. Section 3.4 describes the end-toend learning of TransWCD and TransWCD-DL. The overall framework of TransWCD-DL is depicted in Fig. 4.

3.1 Weakly-Supervised Change Detection with Transformer

TransWCD incorporates two different architectures: the single-stream and Siamese dual-stream architectures. These architectures are determined based on the specific difference locations in pipeline. The single stream corresponds to the difference before encoder, and the dual stream is the encoder after difference. These two architectures contain different difference modules. To ensure a clear and concise description, we divide the hierarchical encoder with the mono-layer difference into two parts: the single stream and the dual stream.

3.1.1 Hierarchical Encoder with Mono-Layer Difference

Our encoder-only TransWCD, which follows established CD pipelines [34], [48], focuses on hierarchical feature extraction to capture multi-scale contextual information. Given a prechange image x_{t1} and a post-change image x_{t2} with size $H \times W \times 3$.

Single stream. As depicted in Fig. 3(a), we initially feed the bi-temporal images into the difference module D_s :

$$x_d = Conv_{1 \times 1}(x_{t1}, x_{t2}). \tag{1}$$

Note that no activation function is applied after the $Conv\ 1 \times 1$ operation. We only use $Conv\ 1 \times 1$ to reduce the dimension from 6 to 3, and refrain from unwanted nonlinearity that may affect the pixel relationship between paired

nature images. For pre-trained models, the absolute difference operation |A - B| performs similarly to $Conv \ 1 \times 1$.

Next, the difference map x_d with size $H \times W \times 3$, x_d is split into overlapping patches and entered into a four-stage hierarchical encoder with different resolutions $\{\frac{H}{4} \times \frac{W}{4}, \frac{H}{8} \times \frac{W}{8}, \frac{H}{16} \times \frac{W}{16}, \frac{H}{32} \times \frac{W}{32}\}$, resulting in channels $\{C_1, C_2, C_3, C_4\}$. At each stage, multi-head self-attention is computed among these patches to obtain multi-resolution difference representations $\{Feat_{d1}, Feat_{d2}, Feat_{d3}, Feat_{d4}\}$.

Dual stream. In Fig. 3(b), the bi-temporal images x_{t1} and x_{t2} are individually input into the hierarchical encoder, forming a Siamese structure with sharing parameters. Similar to the above description, the hierarchical encoder generates the multi-level features of x_{t1} and x_{t2} , denoted as $\{Feat_{t11}, Feat_{t12}, Feat_{t13}, Feat_{t14}\}$ and $\{Feat_{t21}, Feat_{t22}, Feat_{t23}, Feat_{t24}\}$, respectively. Next, we compute the difference result by differentiating the last-stage features $Feat_{t14}$ and $Feat_{t24}$:

$$Feat_{d4} = ReLU(Conv_{3\times3}(Feat_{t14}, Feat_{t24})).$$
 (2)

 $Conv~3 \times 3$ is a standard convolution operation, followed by Rectified Linear Unit (ReLU) activation.

The design of the difference modules is plain and straightforward: $Conv \ 3 \times 3$ for the dual stream, and $Conv \ 1 \times 1$ without any activation functions for the single stream. $Conv \ 3 \times 3$ is utilized in the Siamese dual stream, while the single stream adopts $Conv \ 1 \times 1$ without activation functions. Despite their simplicity, these architectures exhibit exceptional performance compared to more complex designs.

3.1.2 Image-Level Supervision

Unlike FSCD, WSCD provides only image-level binary labels for training, instead of pixel-level ground truths, as depicted in Fig. 1. The label $y_{\rm cls}^n$ indicates whether a pair is changed (1) or unchanged (0):

$$y_{\text{cls}}^n = \begin{cases} 1, & \text{if changed} \\ 0, & \text{if unchanged} \end{cases}$$
 (3)

After obtaining the last-stage difference map Feat $_{d4}^n$ for the n-th paired images, we compute the change probability using a classifier, resulting in change probability vector p_{cls}^n . Then, we employ the binary cross-entropy with logits as change classification (CC) loss, optimizing the image-level change classification task and ensuring numerical stability during training:

$$\mathcal{L}_{cc} = \frac{1}{N} \sum_{n=1}^{N} \left[-y_{cls}^{n} \log \sigma(p_{cls}^{n}) - (1 - y_{cls}^{n}) \log \left(1 - \sigma(p_{cls}^{n}) \right) \right],$$
(4)

where N represents the batch quantity of bi-temporal images and $\sigma(\cdot)$ denotes the sigmoid activation function.

3.1.3 Shortcut-Free Multi-Scale CAM Prediction

Class Activation Maps (CAMs) have proven effective for weakly-supervised dense prediction tasks [49], [50]. By minor modifications to the last layer, CAMs can highlight the image regions most relevant to classification. Given

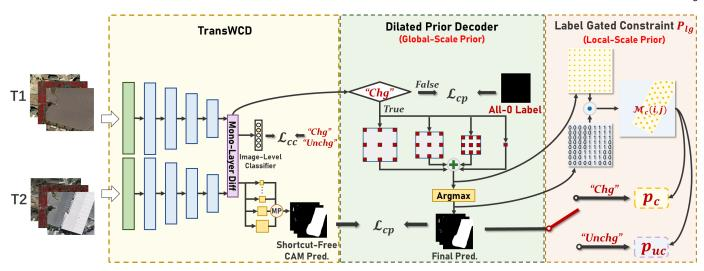


Fig. 4. Framework of TransWCD-DL. TransWCD-DL consists of TransWCD, Dilated Prior (DP) decoder, and Label Gated (LG) constraint. DP decoder decodes the upstream feature map when the corresponding image-level labels are "Changed (Chg)." Otherwise, it utilizes an all-unchanged pixel-level label as the supervisory signal. LG constraint is a label-adaptive feature-level regularizer that relies on the changed features within the output feature map. These two modules incorporate the global-scale and local-scale priors to improve change missing and fabricating.

their simplicity and interpretability, we leverage CAMs to generate initial pixel-level predictions of changed regions.

Specifically, after training the image-level classification layer, we employ the last-stage difference map $Feat^n_{d4}$, from the single- or dual-stream encoders, calculating the contribution of each pixel to the changed or unchanged class. Mathematically, this can be expressed as:

$$CAM^{n} = \sum_{i,j}^{h,w} W_{i,j} Feat_{d4}^{n} \left(i, j \right), \tag{5}$$

where CAM^n represents the class activation map for the n-th pair of images, and (h,w) is the height and width of the feature map, respectively. $W_{i,j}$ denotes the weight associated with the pixel at position (i,j) in the classification layer.

To incorporate multi-resolution presentation, we exploit multi-scale CAMs to predict change. These multi-scale CAMs are not generated from the multi-stage feature, but rather by scaling the last-stage feature $Feat_{d4}^n$. This last-stage approach offers computational efficiency and facilitates faster convergence.

Precisely, resize the input images to different scales, denoted as $\{s_1, s_2, \ldots, s_S\}$, and compute multi-scale CAMs. Subsequently, upsample the CAMs to match the original input size (H, W) and concatenate them, forming a list $\{CAM_{s_1}, CAM_{s_2}, \ldots, CAM_{s_S}\}$. Finally, sum and normalize the CAMs using adaptive max pooling MP, resulting in the final multi-scale CAMs:

$$CAM_{\text{multi}}^{n} = \frac{\sum_{i=1}^{S} CAM_{s_{i}}^{n}}{MP\left(\sum_{i=1}^{S} CAM_{s_{i}}^{n}\right) + \epsilon},\tag{6}$$

where S represents the scale number, CAM_{s_i} denotes the CAM for the i-th scale, and ϵ is a small positive constant added for numerical stability. A change score $\alpha \in \{0,1\}$ is introduced to discriminate the changed and unchanged regions. Then, we apply Argmax to determine the change

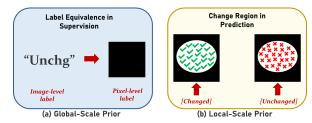


Fig. 5. Global-scale prior and Local-scale prior. (a) The global-scale prior states that the "Unchanged (Unchg)" image-level label is equivalent to all-zero pixel-level ground truth. (b) The local-scale prior states that if the image-level label is "Changed (Chg)," there should be a presence of changed regions; otherwise, there must be an absence of changed regions.

class with the highest probability at each pixel position, generating initial predictions $Pred_{\text{init}}^n \in \mathbb{R}^{H \times W}$:

$$Pred_{\text{init}}^{n} = \begin{cases} Argmax \left[CAM_{multi}^{n} \right], & \text{if } \max \left[CAM_{multi}^{n} \right] \geq \alpha \\ 0, & \text{otherwise} \end{cases} . \tag{7}$$

Following the principle of Occam's Razor, we minimize the redundant model complexity and prevent TransWCD from overfitting, resulting in a more competitive performance. The subsequent experimentation, ablation studies, and discussions demonstrate its superiority over more intricate structures. Due to its conciseness and effectiveness, TransWCD could serve as a strong baseline for future research in WSCD.

3.2 Dilated Prior Decoder

The image-level labels in WSCD inherently carry valuable global-scale prior, as illustrated in Fig. 5(a):

When the image-level label is 0, indicating no change, it corresponds to all-unchanged pixel-level ground truth.

We propose the Dilated Prior (DP) decoder integrating this global-scale prior, to address change fabricating, as depicted in Fig. 4. DP decoder comprises dilated convolutions to capture a border contextual understanding [51]. Diverging from conventional designs, DP decoder modifies the decoding process, and no longer processes the output from the encoder $Feat_{d4}^n$ when the image-level label y_{0}^n , instead of the initial predictions $Pred_{init}^n$, as the supervising signal of DP decoder. This design ensures DP decoder incorporates the global-scale prior when no change is present, and guides the model to avert change fabricating:

$$Y_{pp}^{n} = \begin{cases} Y_{0}^{n}, & \text{if } y_{cls}^{n} = 0\\ Pred_{init}^{n}, & \text{if } y_{cls}^{n} = 1 \end{cases},$$
 (8)

where $Y_0 \in R^{H \times W}$ is a matrix of zeros. DP decoder consists of parallel three dilated convolutions $\{Dil_{r1}, Dil_{r2}, Dil_{r3}\}$ with different dilated rates $\{r1, r2, r3\}$ along with $Conv\ 1 \times 1$. These operations are applied in the last-stage difference map $Feat^n_{d4}$, analogous to the computation of CAMs. Formally, the output of DP decoder is defined as:

$$Feat_{dp}^{n} = \operatorname{Concat}\left[Dil_{r1}(Feat_{d4}^{n}), Dil_{r2}(Feat_{d4}^{n}), Dil_{r3}(Feat_{d4}^{n}), Conv_{1\times 1}(Feat_{d4}^{n})\right]. \tag{9}$$

We supervise DP decoder using Y_{pp}^n and compute a change prediction (CP) loss \mathcal{L}_{cp} through pixel-level crossentropy classification:

$$\mathcal{L}_{cp} = -\frac{1}{N} \sum_{n=1}^{N} \left[\frac{1}{HW} \sum_{i=1,j=1}^{H,W} \left(Y_{pp}^{n} \log \left(\sigma \left(p_{dp}^{n}(i,j) \right) \right) + (1 - Y_{pp}^{n}) \log \left(1 - \sigma \left(p_{dp}^{n}(i,j) \right) \right) \right],$$
(10)

where $p^n_{dp}(i,j)$ is the corresponding pixel-level change probability of $Feat^n_{dp}$. Finally, we utilize the output of $p^n_{dp}(i,j)$ to derive the change predictions $Pred^n_{final} \in R^{H \times W}$:

$$Pred_{final}^{n} = Argmax \left[p_{dp}^{n}(i,j) \right].$$
 (11)

By employing this selective decoding, DP decoder mitigates change fabricating and also reduces computational overhead.

3.3 Label Gated Constraint

The local-scale prior to the individual change predictions is represented as shown in Fig. 5(b):

If the binary image-level label $y_{cls}^n = 1$, a changed region in ground truth definitely exists. Conversely, no region is changed if $y_{cls}^n = 0$.

 $y^n_{cls}=0$. This local-scale prior could assist in simultaneously ameliorating change missing and fabricating, and we propose a Label Gated (LG) constraint merging the observed knowledge. LG constraint serves as a penalty, triggered explicitly in worst-case scenario where mispredicting the change status. Formally, LG constraint imposes different penalty terms based on the image-level label y^n_{cls} :

$$L_{lg} = \frac{1}{N} \sum_{r=1}^{N} \left[y_{cls}^{n} l_c + (1 - y_{cls}^{n}) l_{uc} \right].$$
 (12)

Here, l_c and l_{uc} are the regional feature-level constraints calculated from the output feature map. They are utilized

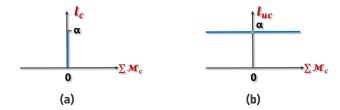


Fig. 6. Diagram illustrating the relationship between the changed constraint l_c , the unchanged constraint l_{uc} , and the changed mask M_c^n in LG constraint L_{lg} . The value of l_c is α only when $\sum M_c^n[i,j]=0$. In all other cases, l_c is equal to 0. On the other hand, l_{uc} takes a value of 0 when $\sum M_c^n[i,j]=0$, and α otherwise. With this design, l_c and l_{uc} act as penalties in the case of change missing and fabricating, respectively.

to address the issue of change missing when the image-level label indicates changed $y_{cls}^n=1$, and mitigate the problem of change fabricating when the image-level label is unchanged $y_{cls}^n=0$, respectively. As shown in Fig. 4, we dynamically extract the changed region from the output feature map $Feat_{dp}^n$:

$$M_c^n = Pred_{final}^n \odot Feat_{dp}^n. \tag{13}$$

Since $Pred_{final}^n$ contains binary pixel labels (0 or 1), element-wise multiplication \odot allows us to obtain the changed region in $Feat_{dp}^n$. The changed mask M_c^n identifies the changed pixels in $Feat_{dp}^n$:

$$M_c^n(i,j) = \begin{cases} Feat_{dp}^n(i,j), & \text{if } Pred_{final}^n[i,j] = 1\\ 0, & \text{otherwise} \end{cases}, \quad (14)$$

where $Pred_{init}^n[i,j]=1$ represents a changed pixel at position (i,j). Next, we utilize $M_c^n(i,j)$ to sum the number of changed pixels in the output feature map. When $\sum M_c^n[i,j]=0$, it indicates that all elements in M_c^n are 0, implying the absence of changed pixels in change prediction. If $y_{cls}^n=1$ in this case, indicating a change missing problem, we impose a penalty. Formally, we compute the changed constraint l_c as follows:

$$l_c(M_c^n) = \alpha \cdot \delta \left[\sum M_c^n[i,j] = 0 \right], \tag{15}$$

where α represents a weighting factor of the penalty term. As illustrated in Fig. 6(a), $\delta[\cdot]$ is the unit impulse function that takes the value 1 only at the origin and 0 elsewhere. Conversely, if $\sum M_c^n[i,j] \neq 0$ in the case of $y_{cls}^n = 1$, signifying a correct presence prediction of a changed region, $l_c(M_c^n)$ is set to 0 and has no impact on the model.

For $l_{uc}(M_c^n)$, it is utilized to penalize change fabricating where $y_{cls}^n=0$, despite the presence of a changed region. We employ the complement of the unit impulse function $1-\delta(\cdot)$ to compute:

$$l_{uc}(M_c^n) = \alpha \cdot [1 - \delta(\sum M_c^n[i, j] = 0)].$$
 (16)

As decipted in Fig. 6(b), when $\sum M_c^n[i,j] = 0$, it indicates that no change fabricating occurs, and there is a correct prediction of no change for all pixels. Thus, no penalty is imposed. When $\sum M_c^n[i,j] \neq 0$, it signifies that change fabricating exists, and in such cases, a penalty should be

applied. To achieve this, we directly flip the calculation result using $1 - \delta(\cdot)$, eliminating the need to compute $\sum M_c^n[i,j] \neq 0$.

The LG constraint L_{lg} actively prompts the model to detect the presence of changed regions when $y^n_{cls}=1$, and decisively penalizes false positive predictions when $y^n_{cls}=0$. It is worth noting that LG constraint is not only employed in TransWCD-DL but also in enhancing TransWCD, where calculating regional features with $Pred^n_{init}$ instead of $Pred^n_{final}$.

To summarize, L_{lg} enhances the model's capability to handle hard samples, mitigating the occurrences of change misssing and fabricating, and ensuring more reliable change prediction. Crucially, L_{lg} could seamlessly integrate into the optimization process, without compromising the model's optimization on samples that accurately predict the change status.

3.4 End-to-End Learning

We optimize both TransWCD and TransWCD-DL in an end-to-end manner. The foundational model, TransWCD, is trained with only the CC loss (Eq. 4):

$$\mathcal{L}_T = \mathcal{L}_{cc}.\tag{17}$$

For TransWCD-DL, we merge LG constraint (Eq. 12) with the CC loss and CP loss (Eq. 10):

$$\mathcal{L}_{TD} = \mathcal{L}_{cc} + \varepsilon \mathcal{L}_{cp} + L_{lq}. \tag{18}$$

Here, ε is a scalar factor controlling the relative contribution of each component to the overall objective.

4 EXPERIMENTS

4.1 Experimental Settings

4.1.1 Dataset Description

We conduct experiments on three widely available CD datasets: the learning, vision and remote sensing change detection (LEVIR-CD) [52], the Wuhan University building change detection (WHU-CD) [53], and the profoundly supervised image fusion network change detection (DSIFN-CD) [54]. We adopt pre-processed datasets from previous works to ensure a fair comparison, rather than creating our own divisions in experiments. The images used in our experiments are all resized to 256×256 pixels.

These three datasets are produced initially for FSCD without image-level labels. We offer a straightforward method for generating image-level labels, including in our open-source code, to enable the utilization of FSCD datasets in WSCD task.

LEVIR-CD. This public large-scale building CD dataset consists of 637 pairs of high-resolution (0.5 m) remote sensing images of size 1024×1024. We adopt the default data split, where the original images are cropped into non-overlapping patches, including 4,538 changed samples and 5,654 unchanged samples [55]. The training/validation/test samples are 7120/1024/2048.

WHU-CD. This is an urban building CD dataset, containing one pair of high-resolution (0.3 m) aerial images of size 32,507×15,354, acquired in 2012 and 2016. We utilize the data from BGMix [15], which crops the image pairs with a

256×256 sliding window, and randomly select 90% samples to train, and the left for testing. The cropped dataset totally contains 5,544 unchanged and 1,890 changed samples.

DSIFN-CD. This dataset involves various land-cover objects, including roads, buildings, croplands, and water bodies. It comprises six pairs of high-resolution (2 m) satellite images from six cities. We exploit its default split, cropping to 14400/1360/192 samples for training/validation/test, consisting of 2,426 unchanged and 13,526 changed samples.

4.1.2 Evaluation Protocol

We employ the five most commonly used evaluation indicators [37]: precision, recall, overall accuracy (OA), intersection over union (IoU), and F1 score. The F1 score, which combines precision and recall, is the primary metric for CD [35].

4.1.3 Implementation Details

Unlike previous WSCD works that typically rely on ConvNets as encoders, we adopt a transformer encoder as the backbone. To optimize the model, we utilize the AdamW optimizer [56]. The initial learning rate for the backbone is set to 5×10^{-5} and decays using a polynomial scheduler. The learning rates for other modules, including the single-layer difference and DP decoder, are 10 times that of the backbone parameters.

We train TransWCD for 30,000 iterations, employing a warm-up strategy. LG constraint is applied since the initial training phase, and DP decoder is integrated into the back-propagation process after 2,000 iterations. The batch size is 8, and the input size of bi-temporal images is 256×256 . We employ random rescaling, horizontal flipping, and cropping to augment the data. The loss contribution factor ε in Eq. 18 is set to 0.1. The change score for the prediction from CAMs is empirically set to $\alpha = 0.45$. The scale group for multiscale CAMs is $\{0.5, 1.0, 1, 5, 2.0\}$.

4.2 Ablation Study of TransWCD

In this section, we conduct extensive exploration and ablative experiments to determine the optimal structure for TransWCD. TransWCD refers to the single-stream scheme by default in the remaining experimental sections unless otherwise specified.

4.2.1 Analysis of TransWCD Backbone

We develop various transformer encoders for our TransWCD with the goal of "less complexity but more competitive performance." As shown in Table 1, these encoder backbones are ViT-T and ViT-S [23]; Swin-T [25]; PVT-T [27]; and MiT-B0, MiT-B1, and MiT-B2 [28]. To comprehensively compare performance and efficiency, we evaluate using F1 score (%), parameters (MB), and complexity (GFLOPs).

The ViT series share the same settings, including a patch size of 16×16 with overlapping. Swin-T, PVT-T, and the MiT series have four-stage hierarchical structures. It is observed that MiT-B2 and Swin-T have similar model sizes to ViT-S, but outperform ViT-S with F1 scores of +0.41% and +0.48%, respectively. This result demonstrates that the hierarchical transformer structures contribute to improvements in WSCD to some extent. MiT-B1 exhibits the

TABLE 1: Comparison of different encoders for TransWCD on WHU-CD dataset. Parameters (M), Flops (G), F1 score (%), OA (%), and IoU (%) are reported.

Transformer Encoder	Params (M) ↓	Flops (G) ↓	F1 ↑	OA ↑	IoU ↑	
ViT-T	5.72	1.58	63.14	97.25	45.75	
ViT-S	22.13	5.97	66.98	95.78	50.04	
Swin-T	28.34	8.15	67.46	96.61	51.55	
PVT-T	13.22	3.74	65.97	95.25	47.40	
MiT-B0	3.32	0.93	62.37	94.60	44.55	
MiT-B1	13.15	3.60	67.81	97.01	50.80	
MiT-B2	24.20	6.22	67.39	97.16	51.30	

best tradeoff between parameters and performance among all these backbones. MiT-B1 even outperforms other MiTs in both performance and complexity, showing a significant advantage. For instance, MiT-B1 surpasses MiT-B2 in performance and parameter efficiency, with a +0.42% F1 score and -11.05MB parameters. This discrepancy could be attributed to the excessive parameters of MiT-B2, which may cause TransWCD to learn unnecessary or noisy information, ultimately reducing its generalization ability [57].

4.2.2 Analysis of TransWCD Structure

We explore several schemes regarding the location and structure of difference for TransWCD. The difference module is positioned before or after the encoder, forming a single-stream or Siamese dual-stream structure. As shown in Table 2, single-stream differences include Diff(A,B), |A-B|, $Conv\ 1\times 1$, and $Conv\ 1\times 1\ w/o\ ReLu$; dual-stream differences contain $Conv\ 1\times 1$, $Conv\ 3\times 3$, and Diff(A,B).

Overall, the dual-stream structure outperforms the single-stream structure. The best-performing double-stream configuration achieves a +0.92% F1 score and a +1.06% IoU compared to its single-stream counterpart. Specifically, within the dual-stream setup, a single layer of $Conv\ 3\times 3$ performs best among the options considered. As for the single-stream setup, there is a comparable performance between |A-B| and $Conv\ 1\times 1\ w/o\ ReLu$. Interestingly, removing the non-linear operation leads to a +5.40% F1 score and +5.94% IoU. We speculate that the non-linear operation may alter the pixel relationships between images after the difference operation, or this phenomenon is related to using pre-trained parameters.

4.3 Ablation Study of DP Decoder and LG Constraint

4.3.1 Analysis of Component Validity

The effectiveness of the proposed DP decoder and LG constraint is demonstrated in Table 3. DP decoder shows a significant improvement in F1 score, with a +2.07% for the single-stream architecture and a +2.29% for the dual-stream architecture, compared to the basic model TransWCD on WHU-CD dataset. Applying LG constraint directly to TransWCD leads to a +0.64% F1 score for the single-stream models and a +0.81% F1 score for the dual-stream models. When combined with DP decoder, LG constraint further boosts performance, achieving a +0.79% F1 score for single-stream

TABLE 2: Ablation study of different difference modules for TransWCD on WHU-CD dataset. Diff(A,B) represents two layers of $Conv\ 3\times 3$. F1 score (%), precision (%), recall (%), OA (%), and IoU (%) are reported.

Diff	ference Structure	F 1 ↑	Pre. ↑	Rec. ↑	OA ↑	IoU ↑
	Diff (A, B)	52.84	42.76	69.14	95.10	35.91
Single	A-B	67.58	64.25	71.28	97.29	51.04
Stream	Conv 1×1	62.41	53.29	75.28	96.40	45.36
	Conv 1×1 w/o ReLu	67.81	61.67	75.31	97.16	51.30
Dual	Conv 1×1	64.63	71.15	59.20	96.81	47.74
Stream	Conv 3×3	68.73	75.34	63.19	97.17	52.36
	Diff (A, B)	67.70	72.52	63.49	97.02	51.17

TABLE 3: Effectiveness of DP Decoder and LG Constraint on WHU-CD. F1 score (%) is reported.

	Method	DP	LG	F1 ↑	
Method		Decoder	Constraint	111	
	TransWCD			67.81	
Single	TransWCD-D	\checkmark		69.88	
Stream	TransWCD-L		\checkmark	68.45	
	TransWCD-DL	\checkmark	\checkmark	70.67	
	TransWCD			68.73	
Dual	TransWCD-D	\checkmark		71.02	
Stream	TransWCD-L		\checkmark	69.54	
	TransWCD-DL	✓	✓	71.95	

models and a +0.93% F1 score for dual-stream models. The integration of DP decoder on top of LG constraint yields a +2.22% and +2.71% improvement in F1 score for the single-stream and dual-stream models, respectively. These experimental findings solidify the positive impact of DP decoder and LG constraint in improving change missing and fabricating, and boosting the reliability of prediction.

We further visualize the prediction improvements brought by DP decoder and LG constraint, as depicted in Fig. 7. In the 1st row, it is observed that for the unchanged bi-temporal images, TransWCD erroneously predicts the presence of change regions (change fabricating). However, by incorporating DP decoder, the issue of false positives is successfully addressed, providing direct evidence for the effectiveness of DP decoder to converting the unchanged image-level labels into all-unchanged pixel-level predictions. Additionally, the integration of LG constraint alleviates the issue of change fabricating, reducing the occurrence of false positive pixels, and highlighting the capability to refine the prediction of change regions under unchanged labels.

Moving to the 2nd row, TransWCD fails to detect the corresponding change regions for the changed bi-temporal images (change missing). By incorporating LG constraint, however, the change predictions are significantly improved. This improvement indicates the capacity of LG constraint to rectify undetected change regions under the changed labels,

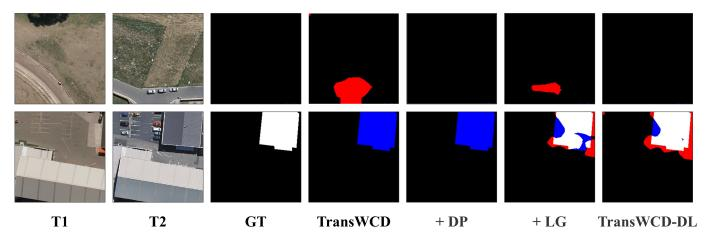


Fig. 7. Improvements by DP decoder and LG constraint. False positives and false negatives are highlighted in red and blue, respectively. It is evident from the 1st line that DP decoder eliminates the sample's change fabricating, and LG constraint reduces the area of change fabricating. Furthermore, as indicated in the 2nd line, LG constraint addresses the issue of change missing.

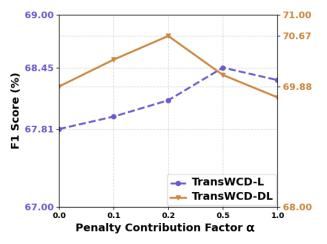


Fig. 8. Sensitivity analysis results of penalty contribution factor α for LG constraint L_{lg} on WHU-CD dataset. F1 score (%) is reported.

TABLE 4: Comparison of different dilated rate groups for DP decoder on WHU-CD. F1 score (%), Precision (%), Recall (%), OA (%), and IoU (%) are reported.

Dilated Rate	F1. ↑	Pre. ↑	Rec. ↑	OA ↑	IoU ↑
TransWCD	67.81	61.67	75.31	97.16	51.30
[0, 2, 4, 8]	61.60	53.92	71.85	96.45	44.51
[1, 2, 3, 4]	68.54	64.31	73.37	97.33	52.14
[0, 1, 2, 3]	69.88	68.61	71.19	97.56	53.70

i.e., ameliorating the misprediction of change status.

4.3.2 Analysis of DP Decoder Structure

We conduct experiments on different dilated rate groups for DP decoder to determine the optimal design, as presented in Table 4. DP decoder exploits the last-stage feature map $Feat_{d4}^n$ to obtain multi-scale features through dilation. The notation [0,1,2,3] represents a configuration where DP de-

coder consists of one Conv 1×1 layer and three Conv 3×3 layers, with dilated rates set as [1,2,3], where 0 denotes Conv 1×1 . Similarly, [0,2,4,8] denotes the group of a Conv 1×1 and three Conv 3×3 with dilated rates [2,4,8], among others.

DP decoder with the configuration of [0,1,2,3] demonstrates the best performance, surpassing the [1,2,3,4] and [0,2,4,8] configurations by +1.34% and +8.28% in terms of F1 score, and +1.56% and +9.19% in terms of IoU. It is evident that lower dilation rates yield better results, whereas excessively high dilation rates result in performance degradation. DP decoder with [0,2,4,8] even exhibits a -6.21% in F1 score and a -6.79% IoU, compared to the original TransWCD model. These observations can be attributed to the relatively small-scale characteristics of remote-sensing objects. More significant dilation rates, which imply a larger receptive field, may lead to a loss of fine-grained details and spatial resolution for remote-sensing objects. Moreover, larger dilation rates may introduce more noise and irrelevant features.

4.3.3 Sensitivity Analysis of α

We investigate the impact of varying the penalty contribution factor α of LG constraint L_{lg} on TransWCD-L and TransWCD-DL, as depicted in Fig. 8. For TransWCD-L, it is observed that an appropriate α value within the range of [0,0.5] consistently improves the performance. When $\alpha=0.5$, TransWCD-L achieves its optimal performance with an F1 score of 68.45%. Similarly, TransWCD-DL demonstrates its best performance with an F1 score of 70.67%, when utilizing a smaller α value of 0.2.

However, it is worth noting that larger α values result in performance degradation, and in extreme cases, when $\alpha=1.0$, it even leads to a negative impact. This phenomenon arises due to the strong constraint imposed by larger α values, leading to the suppression of CC loss \mathcal{L}_{cc} and CP loss \mathcal{L}_{cp} . Consequently, the model's capability to accurately perform image-level and pixel-level classifications is constrained.

TABLE 5: Quantitative comparison with weakly-supervised change detection methods. The performance metrics exceeding the WSCD state-of-the-art are highlighted in red. F1 score (%), Precision (%), Recall (%), OA (%), IoU (%) and Venue are reported.

Method		Da alabara		***				
IV.	lethod	Backbone	F1 ↑	Pre. ↑	Rec.↑	OA ↑	IoU ↑	Venue
	WCDNet [12]		39.30	-	-	82.30	22.10	ACCV 2020
Weakly	Kalita et al. [13]		32.45	23.87	50.67	91.63	19.37	CAIP 2021
	CAM [14]	ConvNet	54.60	49.40	61.02	79.29	37.55	-
	FCD-GAN [14]		56.45	48.93	66.78	78.98	39.32	TPAMI 2023
Supervised	BGMix [15]		62.40	-	-	84.40	42.70	AAAI 2023
	TransWCD	Transformer	68.73	75.34	63.19	97.17	52.36	-
	TransWCD-DL	Transformer	71.95	64.46	81.42	98.34	56.19	-
	1.00						- 🛕	
1/128	112 3							
The state of the s	Trans.							
				4				
	Ca la	•					•	
						•		
户 1								
								\ \ \ \ \ \ \ \ \ \ \ \ \ \ \ \ \ \ \
1 m. /	161411		V					
1					?			
					7			
							1	

Fig. 9. Qualitative comparison of our TransWCD and TransWCD-DL with other weakly-supervised change detection methods. False positives and false negatives are highlighted in red and blue, respectively. PCA-Kmeans* is from [13]. The 1st row clearly shows the enhancement of TransWCD-DL in addressing the issue of change fabricating. The 2nd and 3rd rows demonstrate the correction of change missing by TransWCD-DL. The subsequent three rows validate the performance improvement of TransWCD and TransWCD-DL in predicting general samples, compared to existing WSCD methods.

PCA-Kmeans*

FCD-GAN

BGMix

4.4 Comparison to State-of-the-Art Methods

T2

GT

WCDNet

4.4.1 Weakly-Supervised Change Detection

We compare the performance of TransWCD and our whole algorithm TransWCD-DL with the existing WSCD works, including FCD-GAN [14], CAM [14], BGMix [15], WCDNet [12], and Kalita *et al.* [13]. CAM [14] is a basic CAM method, and the performance of [13] is our replication using MiT-B1 encoder.

The quantitative results on WHU-CD datasets are shown

in Table 5. Even our TransWCD remarkably outperforms other WSCD methods by at least a +6.33% F1 score, without bells and whistles. In addition, the overall pipeline of our algorithm TransWCD-DL significantly exceeds the state-of-the-art method BGMix, with an F1 score improvement of +9.55%, an OA improvement of +13.94%, and an IoU improvement of +13.49%, respectively.

TransWCD TransWCD-DL

It is worth noting that BGMix is a background-mixed augmentation, and its performance is obtained by treating the models of other methods as baselines. Most of these

TABLE 6: Comparison with state-of-the-art fully-supervised change detection methods. The performance metrics that surpass those of one FSCD method are highlighted in red. F1 score (%), Precision (%), Recall (%), OA (%), and IoU (%) are reported.

Method		LEVIR-CD				WHU-CD				DSIFN-CD						
		F1 ↑	Pre. ↑	Rec. ↑	OA ↑	IoU ↑	F1 ↑	Pre. ↑	Rec. ↑	OA ↑	IoU ↑	F1 ↑	Pre. ↑	Rec. ↑	OA ↑	IoU ↑
Fully	FC-EF [29]	83.40	86.91	80.17	98.39	71.53	69.37	71.63	67.25	97.61	53.11	61.09	72.61	52.73	88.59	43.98
	FC-Siam-Di [37]	86.31	89.53	83.31	98.67	75.92	58.81	47.33	77.66	95.63	41.66	62.54	59.67	65.71	86.63	45.50
	FC-Siam-Conc [37]	83.69	91.99	76.77	98.49	71.96	66.63	60.88	73.58	97.04	49.95	59.71	66.45	54.21	87.57	42.56
	STANet [58]	87.26	83.81	91.00	98.66	77.40	82.32	79.37	85.50	98.52	69.95	64.56	67.71	61.68	88.49	47.66
Supervised	IFNet [32]	88.13	94.02	82.93	98.87	78.77	83.40	96.91	73.19	98.83	71.52	60.10	67.86	53.94	87.83	42.96
	DTCDSCN [33]	87.67	88.53	86.83	98.77	78.05	71.95	63.92	82.30	97.42	56.19	62.72	53.87	77.99	84.91	46.76
	SNUNet [59]	88.16	89.18	87.17	98.82	78.83	83.50	85.60	81.49	98.71	71.67	66.18	60.60	72.89	87.34	49.45
Weakly	TransWCD	60.08	55.48	65.51	95.56	52.94	68.73	75.34	65.19	97.17	52.36	53.41	80.19	71.39	61.05	36.44
Supervised	TransWCD-DL	63.29	60.85	65.93	96.10	56.30	71.95	64.46	81.42	98.34	56.19	56.22	47.95	67.92	84.94	39.10

models are designed for other dense prediction tasks. The suboptimal performance of BGMix can be attributed to the fact that the baseline models adopted by BGMix is less well-suited than our TransWCD for WSCD. This fact implies that an effective WSCD baseline, as the most fundamental part, is crucial for maximizing algorithmic performance potential.

Furthermore, TransWCD surpasses our previous attempt with basic CAM, achieving a significant improvement of +14.13% in F1 score, +25.94% in precision, +2.17% in recall, +17.88% in OA, and +14.81% in IoU. These results provide strong evidence for the necessity of constructing TransWCD, highlighting its superior performance compared to the basic CAM method.

We visualize the predicting results of TransWCD and TransWCD-DL compared to WSCD methods in Fig. 9. TransWCD-DL tackles the challenge of change fabricating commonly encountered in WSCD, as illustrated in the 1st row. TransWCD-DL proficiently diminishes the problem of change missing, as evident in WCDNet and FCD-GAN (2nd row), as well as in PCA-Kmeans* [13] and BGMix (3rd row).

Moreover, the following three rows demonstrate that Our TransWCD exhibits a significant improvement in capturing precise change regions and delineating boundaries compared to existing WSCD methods. Additionally, TransWCD-DL enhances the change predictions obtained by TransWCD. These qualitative evaluations provide compelling evidence for the outstanding efficacy of TransWCD and TransWCD-DL.

4.4.2 Fully-Supervised Change Detection

We further compare TransWCD and TransWCD-DL with the state-of-the-art FSCD methods on WHU-CD, DSIFN-CD, and LEVIR-CD datasets, manifesting the performance gap WSCD still needs to narrow. The DSIFN-CD and LEVIR-CD datasets are commonly used in fully supervised settings but have not been adopted by WSCD methods for performance assessment. As shown in Table 6, these renowned FSCD methods are FC-EF [29], FC-Siam-Di [29], FC-Siam-Conc [29], STANet [58], IFNet [32], DTCDSCN [33], and SNUNet [59].

Our partial predicting results closely match or even exceed several FSCD methods. On WHU-CD dataset,

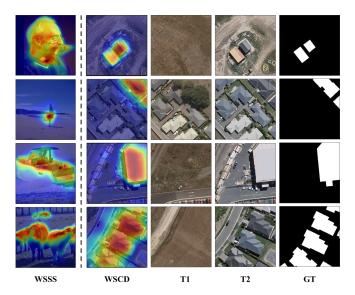


Fig. 10. CAM generated in weakly-supervised change detection (WSCD) exhibits more accurate predicted regions compared to weakly-supervised semantic segmentation (WSSS).

TransWCD-DL achieves comprehensive performance improvements over FC-EF [29], FC-Siam-Di [29], and FC-Siam-Conc [29]. Specifically, TransWCD-DL demonstrates gains of +2.58%, +13.14%, and +5.32% in F1 score compared to these three FSCD methods. On DSIFN-CD dataset, our TransWCD and TransWCD-DL surpass some FSCD methods in terms of Precision, Recall, and OA. Moreover, the gaps in F1 score between TransWCD-DL and all these state-of-the-art FSCD methods on DSIFN-CD dataset are within 10%. Additionally, Some FSCD methods cost significantly higher computational overhead. For example, SNUNet demonstrating the best FSCD performance, has FLOPs of 54.82G [60], while our TransWCD-DL is 13.27G.

5 DISCUSSION

5.1 CAMs Give Much More to WCD than to WSSS

Our TransWCD demonstrates remarkable performance in WSCD task by utilizing simple multi-scale CAMs, surpass-

ing our initial expectations. This outstanding performance makes us question why stand-alone CAMs, which have yet to show comparable success in other dense prediction tasks like WSSS, perform well in WSCD. To investigate further, we visually examined the CAM density of WSSS and WSCD samples.

In Fig. 10, we observe that for WSSS tasks, only certain regions are highlighted. For instance, these cows' heads and upper bodies are primarily attended to, while other body parts are disregarded. By contrast, in WSCD tasks, attention is given to the entire buildings, and the attended regions are relatively complete. We conduct some analyses about this.

It is well-known that CAMs are based on image-level classification tasks, focusing solely on discriminative features for classifying each category, while disregarding shared features among different categories. Hence, in WSSS, CAMs attend to discriminative features like the heads of cows while ignoring inconspicuous body features. However, such shared features may not exist in the regions of interest for WSCD. a) WSCD is a binary classification task with only two categories: changed or unchanged. b) The determination of changed or unchanged prediction relies on the presence of coupled bi-temporal images, naturally incorporating region constraints.

Based on the above analysis, incomplete regions in WSCD may be non-problematic, and CAMs appear suitable for WSCD. In contrast, the issue of boundary refinement is a primary concern that demands our endeavor.

5.2 Does Transformer-Based WSCD Require Additional Shortcuts?

The construction of TransWCD is characterized by simplicity, devoid of any additional multilayer shortcuts, which adopted by some FSCD transformer-based methods [35], [61]. In this section, we analyze the necessity of additinally shortcuts in transformer-based WSCD. Fig. 11 depicts loss reduction curves for last-stage CAMs with multiple scales and multi-stage CAMs. The last-stage CAMs model achieves faster convergence with approximately 10,000 fewer iterations than multi-stage CAMs. Furthermore, the last-stage CAMs yield smaller final loss values and a noteworthy 1.61% improvement in F1 score compared to the multi-stage counterparts.

Regarding the results presented above, we speculate the following possibilities. 1) The multi-stage design increases model complexity, making it challenging to train effectively. 2) Feature granularity plays a role, where introducing coarse-grained features through the multi-stage design seems redundant and unnecessary for WSCD. WSCD typically deals with remote-sensing objects, where mostly are relatively small in scale. In comparison, the last-stage CAMs, with a more flexible scale zoom, could accurately handle diverse sizes of remote-sensing objects, including more fine-grained details.

More importantly, the transformer architecture inherently incorporates shortcuts, rendering additional ones potentially superfluous. In the context of transformer-based WSCD, a more pragmatic approach to achieve multi-scale representation could entail employing scaling operations at the final stage of models.

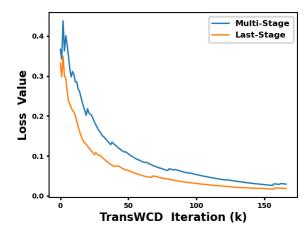


Fig. 11. TransWCD with the last-stage CAMs converges faster than its multi-stage CAMs counterpart.

6 CONCLUSION

This paper explores efficient approaches for weaklysupervised change detection (WSCD). We propose TransWCD, a powerful yet simple transformer-based model, which could serve as a baseline for future WSCD research. To tackle the dilemma of change missing and fabricating, we further develop TransWCD-DL by incorporating the global-scale and local-scale priors inherent in WSCD. TransWCD-DL consists of two additional components: a dilated prior (DP) decoder and a label-gated (LG) constraint. DP decoder is guided by the global-scale prior and selectively focuses on samples with the changed image-level label, while leveraging an all-unchanged pixel-level label as supervision for samples with the unchanged label. LG constraint acts as a penalty triggered when the translation from image-level labels to pixel-level predictions fails. With the guidance of these priors and the incorporation of these components, TransWCD-DL mitigates change missing and fabricating, and synchronously yields improved prediction performance. These priors and designs provide valuable insights for WSCD.

The experimental results demonstrate the effectiveness of TransWCD and TransWCD-DL. Moreover, we provide in-depth discussions about the factors that contribute to the algorithm's superior performance, highlighting the distinctive characteristics of the WSCD task and transformer-based WSCD model. Additionally, we argue that the challenge of predicting numerous small-scale changed targets within the WSCD paradigm, as exemplified in datasets like LEVIR-CD, warrants future research.

REFERENCES

- [1] P. Lu, Y. Qin, Z. Li, A. C. Mondini, and N. Casagli, "Land-slide mapping from multi-sensor data through improved change detection-based markov random field," *Remote Sensing of Environment*, vol. 231, p. 111235, 2019.
- [2] J. Z. Xu, W. Lu, Z. Li, P. Khaitan, and V. Zaytseva, "Building damage detection in satellite imagery using convolutional neural networks," arXiv preprint arXiv:1910.06444, 2019.
- [3] S. Jin, L. Yang, Z. Zhu, and C. Homer, "A land cover change detection and classification protocol for updating alaska nlcd 2001 to 2011," *Remote Sensing of Environment*, vol. 195, pp. 44–55, 2017.

- [4] Z. Zhu and C. E. Woodcock, "Continuous change detection and classification of land cover using all available landsat data," *Remote sensing of Environment*, vol. 144, pp. 152–171, 2014.
- [5] H. Lee, K. Lee, J. H. Kim, Y. Na, J. Park, J. P. Choi, and J. Y. Hwang, "Local similarity siamese network for urban land change detection on remote sensing images," *IEEE Journal of Selected Topics in Applied Earth Observations and Remote Sensing*, vol. 14, pp. 4139–4149, 2021.
- [6] G. Xian and C. Homer, "Updating the 2001 national land cover database impervious surface products to 2006 using landsat imagery change detection methods," Remote sensing of environment, vol. 114, no. 8, pp. 1676–1686, 2010.
- [7] C. Song, B. Huang, L. Ke, and K. S. Richards, "Remote sensing of alpine lake water environment changes on the tibetan plateau and surroundings: A review," *ISPRS Journal of Photogrammetry and Remote Sensing*, vol. 92, pp. 26–37, 2014.
- [8] W. Shi, M. Zhang, R. Zhang, S. Chen, and Z. Zhan, "Change detection based on artificial intelligence: State-of-the-art and challenges," *Remote Sensing*, vol. 12, no. 10, p. 1688, 2020.
- [9] H. Jiang, X. Hu, K. Li, J. Zhang, J. Gong, and M. Zhang, "Pga-siamnet: Pyramid feature-based attention-guided siamese network for remote sensing orthoimagery building change detection," *Remote Sensing*, vol. 12, no. 3, p. 484, 2020.
- [10] H. Chen and Z. Shi, "A spatial-temporal attention-based method and a new dataset for remote sensing image change detection," *Remote Sensing*, vol. 12, no. 10, p. 1662, 2020.
- [11] S. Khan, X. He, F. Porikli, M. Bennamoun, F. Sohel, and R. Togneri, "Learning deep structured network for weakly supervised change detection," in *Proceedings of the 26th International Joint Conference on Artificial Intelligence*, 2017, pp. 2008–2015.
- [12] P. Andermatt and R. Timofte, "A weakly supervised convolutional network for change segmentation and classification," in *Proceedings of the Asian Conference on Computer Vision*, 2020.
- [13] I. Kalita, S. Karatsiolis, and A. Kamilaris, "Land use change detection using deep siamese neural networks and weakly supervised learning," in Computer Analysis of Images and Patterns: 19th International Conference, CAIP 2021, Virtual Event, September 28–30, 2021, Proceedings, Part II 19. Springer, 2021, pp. 24–35.
- [14] C. Wu, B. Du, and L. Zhang, "Fully convolutional change detection framework with generative adversarial network for unsupervised, weakly supervised and regional supervised change detection," IEEE Transactions on Pattern Analysis and Machine Intelligence, pp. 1–15, 1 2023.
- [15] R. Huang, R. Wang, Q. Guo, J. Wei, Y. Zhang, W. Fan, and Y. Liu, "Background-mixed augmentation for weakly supervised change detection," AAAI, 2023.
- [16] L. Von Rueden, S. Mayer, K. Beckh, B. Georgiev, S. Giesselbach, R. Heese, B. Kirsch, J. Pfrommer, A. Pick, R. Ramamurthy et al., "Informed machine learning—a taxonomy and survey of integrating prior knowledge into learning systems," *IEEE Transactions on Knowledge and Data Engineering*, vol. 35, no. 1, pp. 614–633, 2021.
- [17] D. Zhang, J. Han, G. Cheng, and M.-H. Yang, "Weakly supervised object localization and detection: A survey," *IEEE transactions on* pattern analysis and machine intelligence, vol. 44, no. 9, pp. 5866– 5885, 2021.
- [18] S. Minaee, Y. Boykov, F. Porikli, A. Plaza, N. Kehtarnavaz, and D. Terzopoulos, "Image segmentation using deep learning: A survey," *IEEE transactions on pattern analysis and machine intelligence*, vol. 44, no. 7, pp. 3523–3542, 2021.
- [19] L. Ru, Y. Zhan, B. Yu, and B. Du, "Learning affinity from attention: end-to-end weakly-supervised semantic segmentation with transformers," in *Proceedings of the IEEE/CVF Conference on Computer Vision and Pattern Recognition*, 2022, pp. 16846–16855.
- [20] W. Gao, F. Wan, X. Pan, Z. Peng, Q. Tian, Z. Han, B. Zhou, and Q. Ye, "Ts-cam: Token semantic coupled attention map for weakly supervised object localization," in *Proceedings of the IEEE/CVF International Conference on Computer Vision*, 2021, pp. 2886–2895.
- [21] B. Wu, C. Xu, X. Dai, A. Wan, P. Zhang, Z. Yan, M. Tomizuka, J. Gonzalez, K. Keutzer, and P. Vajda, "Visual transformers: Tokenbased image representation and processing for computer vision," arXiv preprint arXiv:2006.03677, 2020.
- [22] D. Zhang, H. Zhang, J. Tang, M. Wang, X. Hua, and Q. Sun, "Feature pyramid transformer," in Computer Vision–ECCV 2020: 16th European Conference, Glasgow, UK, August 23–28, 2020, Proceedings, Part XXVIII 16. Springer, 2020, pp. 323–339.
- [23] A. Dosovitskiy, L. Beyer, A. Kolesnikov, D. Weissenborn, X. Zhai, T. Unterthiner, M. Dehghani, M. Minderer, G. Heigold, S. Gelly

- et al., "An image is worth 16x16 words: Transformers for image recognition at scale," arXiv preprint arXiv:2010.11929, 2020.
- [24] H. Touvron, M. Cord, M. Douze, F. Massa, A. Sablayrolles, and H. Jégou, "Training data-efficient image transformers & distillation through attention," in *International conference on machine* learning. PMLR, 2021, pp. 10347–10357.
- [25] Z. Liu, Y. Lin, Y. Cao, H. Hu, Y. Wei, Z. Zhang, S. Lin, and B. Guo, "Swin transformer: Hierarchical vision transformer using shifted windows," in *Proceedings of the IEEE/CVF international conference* on computer vision, 2021, pp. 1012–10022.
- [26] S. Zheng, J. Lu, H. Zhao, X. Zhu, Z. Luo, Y. Wang, Y. Fu, J. Feng, T. Xiang, P. H. Torr et al., "Rethinking semantic segmentation from a sequence-to-sequence perspective with transformers," in Proceedings of the IEEE/CVF conference on computer vision and pattern recognition, 2021, pp. 6881–6890.
- [27] W. Wang, E. Xie, X. Li, D.-P. Fan, K. Song, D. Liang, T. Lu, P. Luo, and L. Shao, "Pyramid vision transformer: A versatile backbone for dense prediction without convolutions," in *Proceedings of the IEEE/CVF international conference on computer vision*, 2021, pp. 568–578.
- [28] E. Xie, W. Wang, Z. Yu, A. Anandkumar, J. M. Alvarez, and P. Luo, "Segformer: Simple and efficient design for semantic segmentation with transformers," in *Neural Information Processing Systems* (NeurIPS), 2021.
- [29] R. C. Daudt, B. L. Saux, and A. Boulch, "Fully convolutional siamese networks for change detection," in *Proc. 25th IEEE International Conference on Image Processing (ICIP)*, 2018, pp. 4063–4067.
- [30] K. Simonyan and A. Zisserman, "Very deep convolutional networks for large-scale image recognition," arXiv preprint arXiv:1409.1556, 2014.
- [31] K. He, X. Zhang, S. Ren, and J. Sun, "Deep residual learning for image recognition," in *Proceedings of the IEEE conference on computer* vision and pattern recognition, 2016, pp. 770–778.
- [32] C. Zhang and et al., "A deeply supervised image fusion network for change detection in high resolution bi-temporal remote sensing images," ISPRS Journal of Photogrammetry and Remote Sensing, vol. 166, pp. 183–200, Aug. 2020.
- [33] Y. Liu, C. Pang, Z. Zhan, X. Zhang, and X. Yang, "Building change detection for remote sensing images using a dual-task constrained deep siamese convolutional network model," *IEEE Geoscience and Remote Sensing Letters*, vol. 18, no. 5, pp. 811–815, May 2021.
- [34] Y. Feng, J. Jiang, H. Xu, and J. Zheng, "Change detection on remote sensing images using dual-branch multilevel intertemporal network," *IEEE Transactions on Geoscience and Remote Sensing*, vol. 61, pp. 1–15, 2023.
- [35] C. Zhang, L. Wang, S. Cheng, and Y. Li, "Swinsunet: Pure transformer network for remote sensing image change detection," *IEEE Transactions on Geoscience and Remote Sensing*, vol. 60, 2022.
- [36] F. Song, S. Zhang, T. Lei, Y. Song, and Z. Peng, "Mstdsnet-cd: Multiscale swin transformer and deeply supervised network for change detection of the fast-growing urban regions," *IEEE Geoscience and Remote Sensing Letters*, vol. 19, pp. 1–5, 2022.
- [37] H. Chen, Z. Qi, and Z. Shi, "Remote sensing image change detection with transformers," *IEEE Transactions on Geoscience and Remote Sensing*, vol. 60, pp. 1–14, 2021.
- [38] M. Brundage, S. Avin, J. Wang, H. Belfield, G. Krueger, G. Had-field, H. Khlaaf, J. Yang, H. Toner, R. Fong et al., "Toward trust-worthy ai development: mechanisms for supporting verifiable claims," arXiv preprint arXiv:2004.07213, 2020.
- [39] R. Roscher, B. Bohn, M. F. Duarte, and J. Garcke, "Explainable machine learning for scientific insights and discoveries," arXiv preprint arXiv:1905.08883, 2019.
- [40] G. M. Fung, O. L. Mangasarian, and J. W. Shavlik, "Knowledge-based support vector machine classifiers," in *Proceedings of the 15th International Conference on Neural Information Processing Systems*, 2003, pp. 537–544.
- [41] E. de Bezenac, A. Pajot, and P. Gallinari, "Deep learning for physical processes: Incorporating prior scientific knowledge," arXiv preprint arXiv:1711.07970, 2017.
- [42] A. Shrivastava, T. Pfister, O. Tuzel, J. Susskind, W. Wang, and R. Webb, "Learning from simulated and unsupervised images through adversarial training," in *Proceedings of the IEEE conference* on computer vision and pattern recognition, 2017, pp. 2107–2116.
- [43] Z. Hu, X. Ma, Z. Liu, E. Hovy, and E. Xing, "Harnessing deep neural networks with logic rules," arXiv preprint arXiv:1603.06318, 2016.

- [44] M. M. Bronstein, J. Bruna, Y. LeCun, A. Szlam, and P. Vandergheynst, "Geometric deep learning: going beyond euclidean data," *IEEE Signal Processing Magazine*, vol. 34, no. 4, pp. 18–42, 2017.
- [45] N. Angelopoulos and J. Cussens, "Bayesian learning of bayesian networks with informative priors," Annals of Mathematics and Artificial Intelligence, vol. 54, pp. 53–98, 2008.
- [46] J. Bian, B. Gao, and T.-Y. Liu, "Knowledge-powered deep learning for word embedding," in Machine Learning and Knowledge Discovery in Databases: European Conference, ECML PKDD 2014, Nancy, France, September 15-19, 2014. Proceedings, Part I 14. Springer, 2014, pp. 132–148.
- [47] D. Heckerman, D. Geiger, and D. M. Chickering, "Learning bayesian networks: The combination of knowledge and statistical data," *Machine learning*, vol. 20, pp. 197–243, 1995.
- [48] Q. Guo, J. Zhang, S. Zhu, C. Zhong, and Y. Zhang, "Deep multiscale siamese network with parallel convolutional structure and self-attention for change detection," *IEEE Transactions on Geoscience and Remote Sensing*, vol. 60, pp. 1–12, 2021.
- [49] Y. Yao, T. Chen, G.-S. Xie, C. Zhang, F. Shen, Q. Wu, Z. Tang, and J. Zhang, "Non-salient region object mining for weakly supervised semantic segmentation," in *Proceedings of the IEEE/CVF Conference* on Computer Vision and Pattern Recognition, 2021, pp. 2623–2632.
- [50] D. Zhang, H. Zhang, J. Tang, X. Hua, and Q. Sun, "Causal intervention for weakly-supervised semantic segmentation," in Proceedings of the 34th International Conference on Neural Information Processing Systems, 2020, pp. 655–666.
- [51] L.-C. Chen, G. Papandreou, F. Schroff, and H. Adam, "Rethinking atrous convolution for semantic image segmentation," arXiv preprint arXiv:1706.05587, 2017.
- [52] H. Chen and Z. Shi, "A spatial-temporal attention-based method and a new dataset for remote sensing image change detection," *Remote Sensing*, vol. 12, no. 10, p. 1662, 2020.
- [53] S. Ji, S. Wei, and M. Lu, "Fully convolutional networks for multisource building extraction from an open aerial and satellite imagery data set," *IEEE Transactions on Geoscience and Remote Sensing*, vol. 57, no. 1, pp. 574–586, 2018.
- [54] C. Zhang, P. Yue, D. Tapete, L. Jiang, B. Shangguan, L. Huang, and G. Liu, "A deeply supervised image fusion network for change detection in high resolution bi-temporal remote sensing images," ISPRS Journal of Photogrammetry and Remote Sensing, vol. 166, pp. 183–200, 2020.
- [55] C. Han, C. Wu, H. Guo, M. Hu, and H. Chen, "Hanet: A hierarchical attention network for change detection with bi-temporal veryhigh-resolution remote sensing images," *IEEE Journal of Selected Topics in Applied Earth Observations and Remote Sensing*, 2023.
- [56] I. Loshchilov and F. Hutter, "Decoupled weight decay regularization," arXiv preprint arXiv:1711.05101, 2017.
- [57] C. Zhang, S. Bengio, M. Hardt, B. Recht, and O. Vinyals, "Understanding deep learning (still) requires rethinking generalization," *Communications of the ACM*, vol. 64, no. 3, pp. 107–115, 2021.
- [58] W. G. C. Bandara, H. Chen, and Z. Shi, "A spatial-temporal attention-based method and a new dataset for remote sensing image change detection," *Remote Sensing*, vol. 12, no. 10, p. 1662, 2020.
- [59] S. Fang, K. Li, J. Shao, and Z. Li, "Snunet-cd: A densely connected siamese network for change detection of very high-resolution images," *IEEE Geoscience and Remote Sensing Letters*, vol. 19, 2022, art. no. 8007805.
- [60] Y. Feng, J. Jiang, H. Xu, and J. Zheng, "Change detection on remote sensing images using dual-branch multilevel intertemporal network," *IEEE Transactions on Geoscience and Remote Sensing*, vol. 61, pp. 1–15, 2023.
- [61] W. G. C. Bandara and V. M. Patel, "A transformer-based siamese network for change detection," in IGARSS 2022-2022 IEEE International Geoscience and Remote Sensing Symposium. IEEE, 2022, pp. 207–210.